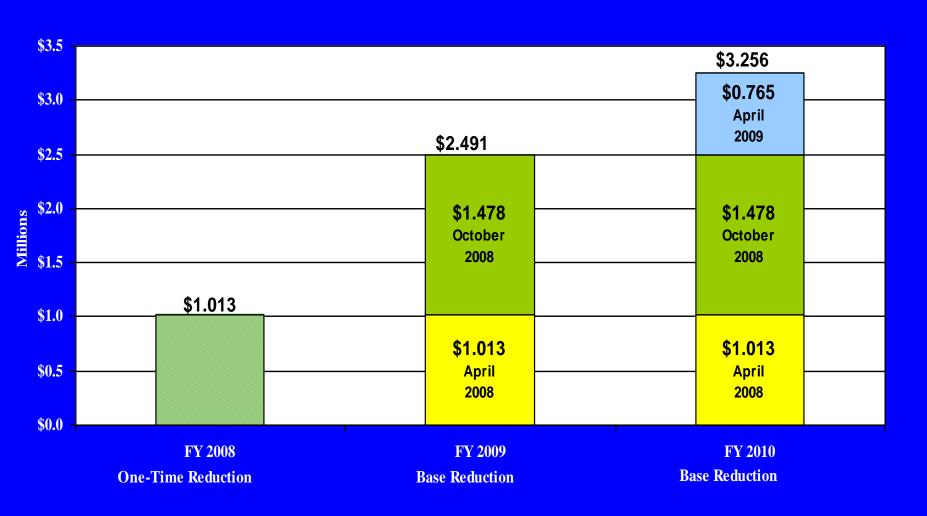
FY 2009-10 Operating Budget Virginia Institute of Marine Science

Board of Visitors of the College of William and Mary in Virginia

April 16, 2009

Virginia Institute of Marine Science

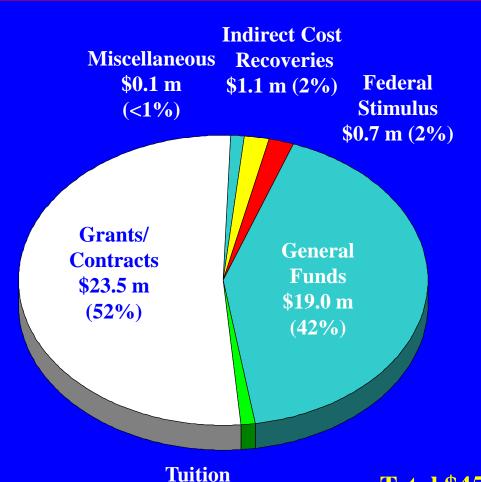
Reduced State Support for Operations (2008-2010)



Budget Balancing Actions

•	Federal Stimulus Funds	\$660,000
•	Shift Funding from GF to NGF	\$700,000
•	Interest Income/Rebates	\$300,000
•	Eliminate/Defer Hiring for Faculty Positions	\$800,000
•	Eliminate/Defer Hiring for Support Positions	\$300,000
•	Reduce Operating Funds	\$300,000
•	Reduce Support for Targeted Research	\$160,000
•	Reduce Allocations for Library Materials	\$ 20,000
•	Reconfigure Internet Connections	<u>\$ 16,000</u>
		\$3,256,000

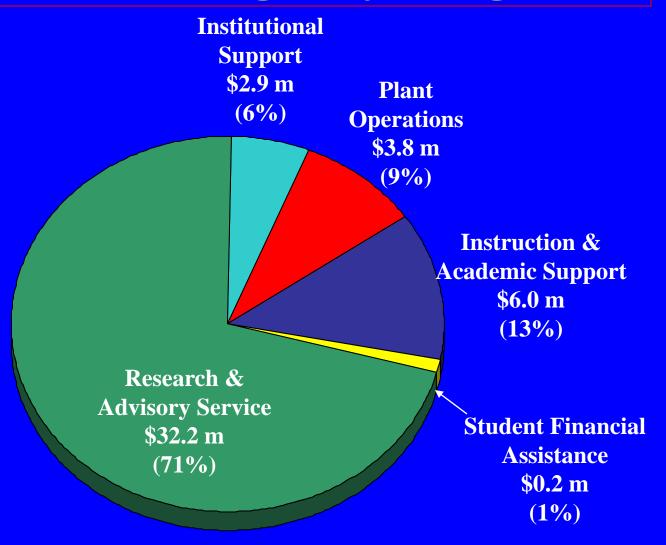
Sources of Revenue FY 2009-10



(2%)

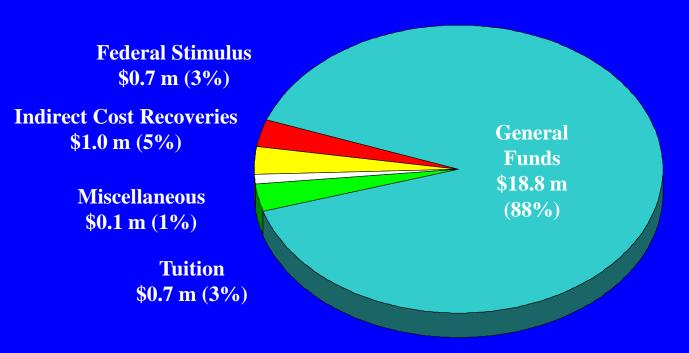
\$0.7 m Total \$45.1 million

FY 2009-10 Budget by Program



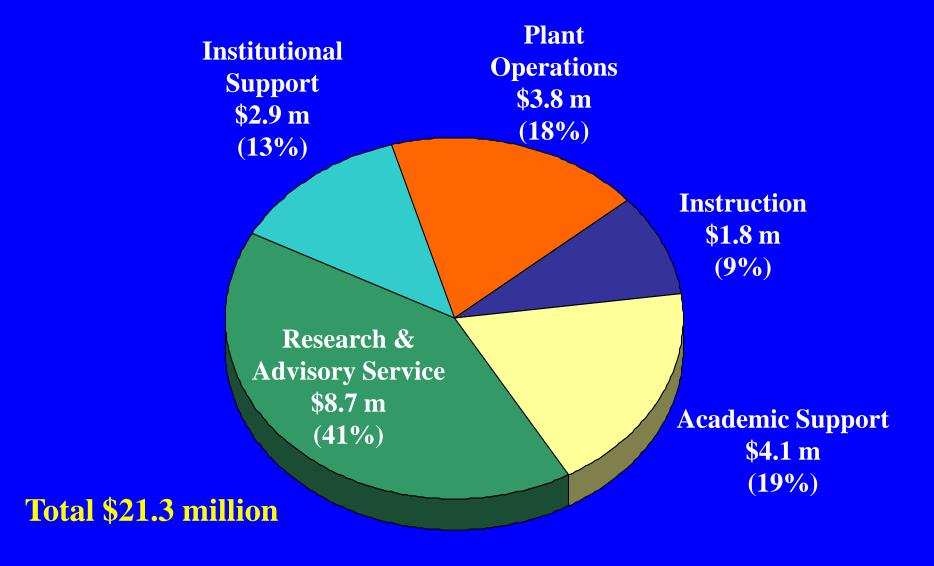
Total \$45.1 million

Sources of E&G Revenue FY 2009-10



Total \$21.3 million

E&G Budget by Program FY 2009-10



Institutional Funding Over Time

(\$ in millions)

	FY	FY	FY	FY	FY
	2006	2007	2008	2009	2010
General Funds	\$18.7	\$19.3	\$21.9	\$19.8	\$19.0
Non-General Funds	\$25.2	\$26.0	\$24.6	\$25.0	\$26.1
Total	\$43.9	\$45.3	\$47.0	\$44.8	\$45.1