

TABLE OF CONTENTS

TABLE OF CONTENTS

WILLIAM AND MARY BASKETBALL

Table of Contents/Quick Facts	2
Kaplan Arena at William and Mary Hall	3
Speed, Strength and Conditioning	4
Sports Medicine	5
This Is Tribe Basketball	5-7
TV/Radio Spot Chart	8

PREVIEW

2006-07 Roster Breakdown	10
2006-07 Season Preview11-	·12

STAFF

Head Coach Tony Shaver	14
Assistant Coach Dee Vick	17
Assistant Coach Antwon Jackson	
Assistant Coach Ben Wilkins	19
Support Staff	

THE TRIBE

Corey Cofield	. 22
Corey CofieldAdam Payton	. 24
Adam Trumbower	. 26
Kyle Carrabine	. 28
Laimis Kisielius	. 30
Nathan Mann	. 32
Chris Stratton	. 34
Chris Darnell	. 36
Alex Smith 🛛	38
Peter Stein 🛛	40
Peter Stein 🛛 Marcus Barnett	. 42
Steven Hess	. 43
Matt McFadden	. 44
David Schneider	. 45
Danny Sumner	. 46
2006-07 Opponents	
Opponent Quick Facts and Schedules	. 48
2006-07 Opponent Series History	. 56
Opponent Quick Facts and Schedules	. 48 . 56

ZUUJ-UU JEASUN IN NEVIEW	
2005-06 Season Notes	60
2005-06 Season Statistics	62
2005-06 Box Scores	63

HISTORY

All-Time Coaching Records	68
Honors	69
W&M Players Currently in the Professional Ranks	71
NBA Draft Picks and Retired Jerseys	72
1,000-Point Scorers	73
W&M vs. Ranked Opponents	74
W&M Hall Records and the Kraze Award	75
Opponent Series History	76
Year-by-Year Results	77
All-Time Roster	85

RECORDS

III OVINDO	
Scoring 🛛	88
Rebounding	90
Assists	91
Field Goals 🛛	92
Free Throws	93
3-Point Shots	94
Steals	95
Blocked Shots	96

THE COLLEGE

President Gene R. Nichol	98
Chancellor Sandra Day O'Connor	
Athletics Director Terry Driscoll	100
Athletics Staff	101
The Tribe Club	103
Tribe Athletics	104
The College "At a Glance"	106
Athletic Facilities	108

MEDIA

2

W&M Sports Information	
W&M Media Outlets	
CAA Composite Schedule	

QUICK FACTS

GENERAL INFORMATION School Name......The College of William and Mary Founded 1693 (second oldest college in America) Undergraduate Enrollment 5,700 Colors......Green, Gold and Silver Arena (capacity) Kaplan Arena at William and Mary Hall (8,600) Affiliation NCAA Division I Conference Colonial Athletic Association PresidentGene R. Nichol (Oklahoma State, 1973) Chancellor Sandra Day O'Connor (Stanford, 1950) Director of Athletics Terry Driscoll (Boston College, 1969) Sr. Assoc. AD/SWA Barbara Blosser (Ohio State, 1975) Athletics Depertment Phone(757) 221-3400

Men's Basketball Information

Head Coach	Tony Shaver (North Carolina, 1976)
Record at W&M	
Career Record	
Assistant Coaches	Dee Vick (Hampden-Sydney, 1994)
A	Antwon Jackson (Pikeville College, 1993)
	Ben Wilkins (North Carolina State, 2001)
2005-06 Record	
2005-06 Conference Record/F	inish
CAA Tournament Record	
Starters Returning/Lost	
Letterwinners Returning/Lost	
First Year of Basketball	
All-Time Record	
NCAA Tournament Appearance	:es None
NIT Appearances	
Last Postseason Opponent	Virginia Tech (3/17/83), L 79-85

MEDIA INFORMATION

Associate Director/Men's Basketball Contact Office Phone	(757) 221-3368
Cell Phone	
E-Mail	-
Assistant AD, Media Relations	Pete Clawson
Office Phone	(757) 221-3369
E-Mail	pmclaw@wm.edu
Associate Director	Rob Turner
Office Phone	(757) 221-3370
E-Mail	rrturn@wm.edu
Sports Information Main Phone	(757) 221-3344
Sports Information Fax	(757) 221-3412
Website	www.TribeAthletics.com
Mailing Address	PO Box 399
	Williamsburg, VA 23187
Overnight Shipping Address	William and Mary Hall
	One Campus Drive
	Williamsburg, VA 23185

CREDITS

Credits: The 2006-07 William and Mary men's basketball media guide is a production of the Sports Information Office. It was written, edited and designed by Kris Sears. Cover designs by Mollie McClure of Shot in the Dark Photography. Photography by John Aronson, Pete Clawson and Bob Keroack. Printed by Colonial Printing of Richmond, Va.

PREVIEW

ETB

STAFF

RECORDS

Kaplan Arena *K* Milliam & Mary H

This year the Tribe enters its 33rd season in William and Mary Hall, home of varsity basketball and the Tribe Athletics Program. On the concourse and lower levels of the building are coaching and staff offices housing the William and Mary athletics department. The broad-based program offers 23 intercollegiate varsity sports to William and Mary undergraduates.

The 2005-06 season saw a new addition to the facility. The basketball gymnasium became known as Kaplan Arena in honor of athletics department donors, Jim and Jane Kaplan. The name was officially approved in a special session of the W&M Board of Visitors inside the newly named facility prior to the 2005 W&M Tip-Off Classic tournament banquet.

Kaplan Arena was named in recognition of the longtime support of the Kaplans, who most recently announced a commitment of \$7 million in support of the Tribe men's basketball team. They are also sponsoring the Tribe's Tip-Off Classic men's basketball tournament for the third consecutive season.

Inducted into the W&M Athletics Department Hall of Fame in 1987, Jim Kaplan graduated from the College in 1957 following a stellar basketball career, in which he was a captain and three-year starter, scoring 863 points with 341 rebounds. Jim and his wife, Jane, who graduated from W&M in 1956, have served as co-chairs of the Athletic Campaign Committee since 2001. A member of the W&M Endowment Association since 1997, Jim Kaplan was a board member of the W&M Society of the Alumni from 1995-2000, has been an executive partner with the College's business school since 2000 and has been a member of the Campaign for William and Mary steering committee since 2001. Jane Kaplan served as co-chair of the Lord Botetourt Auction in 2003 and 2004, an annual event that raises money for the Tribe Club. A recipient of the W&M Alumni Medallion in 2002, Jim is the owner of Cornell Dubilier Electronics, the world's oldest manufacturer of electronic capacitors.

Total capacity of the arena is about 8,600 for basketball, but by using bleachers in the open end and chairs on the floor, capacity can be expanded to 11,300 for convocations, concerts or theater-in-the-round.

The building features a medical suite, seminar room, a gymnastics workout area and another room for other sports usages. The facility houses 12 locker room areas with adjoining showers. In addition, the Joseph W. Montgomery Strength and Training Center 5,000 is located in W&M Hall.

The Hall, completed in 17 months by the Southeastern Construction Company of Charlotte, N.C., opened for the inaugural game between the Tribe and the University of North Carolina Tar Heels. Financed by state revenue bonds, the total cost of the structure was \$5.3 million.

Some of the proudest moments in Tribe basketball featured John Lowenhaupt (#42), Keith Cieplicki (#14), and Chet Giermak (#32) having their jersey numbers retired. In 1990, Jeff Cohen's jersey (#52) was retired posthumously. In 1993, Bill Chambers (#32) was also recognized as a W&M all-time great. The women to have her jersey retired was Lynn Norenberg (#22). Banners signifying those great memories hang in the Hall today.

Other sporting events held here have included the Harlem Globetrotters and the Roller Derby. Fans in the Williamsburg area have seen auto shows, dog shows, Prince Charles, Glenn Close, a Billy Graham crusade, Bette Midler, Billy Joel, speeches by presidential candidates Jimmy Carter and Gerald Ford, the Shakespeare Players, a three-ring circus, and even a Howdy Doody show.

The first concert held was Sly and the Family Stone held in 1971. The largest crowd for a concert was 13,514 for the Police in February 1982. Other performers in the Hall included R.E.M., Sting, the Grateful Dead, Bruce Hornsby, 10,000 Maniacs, Beach Boys, Chicago, Stone Temple Pilots and many more.

Spencer Milne serves as director of William and Mary Hall and Ticket Services. Robb Dunn serves as Associate Athletics Director for Internal Affairs and is responsible for the operation of W&M Hall.





John Sauer Director of Speed, Strength and Conditioning

Head Speed, Strength and Conditioning Coach John Sauer comes into his 19th year as the director at William and Mary. He is responsible for all aspects of strength and

conditioning for the Tribe's 23 varsity sports.

During the summer of 2005, Sauer was one of seven coaches nationwide recognized as a Master Strength and Conditioning Coach (MSCC). The title of MSCC is the highest honor that can be achieved as a strength and conditioning coach. It represents professionalism, knowledge, experience, expertise, as well as longevity in the field. For these reasons, all applicants must be a full-time collegiate and/or professional strength and conditioning coach for a minimum of 12 years in order to be considered for this distinction.

In 1995, Sauer designed the Joseph W. Montgomery Strength Training Center located in the lower level of William and Mary Hall. This 5,000-square foot facility was upgraded in the spring of 2006, primarily with new Power Lift and Sorinex equipment. The room now contains 16,000 pounds of free weights, over 7,000 pounds of dumbbells and 6,000 pounds of rubber bumper plates. In addition, it has 24 custom-built Olympic platforms, 18 multipurpose power racks and a fully-equipped plyometric area.



Daniel Kohn Assistant Coach

Daniel Kohn is entering his second year as assistant speed, strength and conditioning coach. Kohn works primarily with men's and women's basketball, men's and women's track and field, women's volleyball and gymnastics.

Kohn came to William and Mary from the University of Washington, where he was a part-time assistant strength coach 2004-2005. He assisted in the development, coordination and implementation of strength and conditioning programs for football, men's and women's basketball and women's volleyball.

Kohn earned a B.S. in Kinesiology from California State University-Fullerton in 2002. In 2004, Kohn received his M.A. in sports management from California State University-Long Beach.

Kohn is a member of the NSCA, Collegiate Strength and Conditioning Coaches Association (C.S.C.C.a) and is recognized as a Certified Strength and Conditioning Specialist and Strength and Conditioning Coach Certified. Kohn also is a Level 1 Club Coach from U.S.A. Weightlifting.



Joseph W. Montgomery Strength Training Center At a Glance

- 16,000 pounds of free weights
- 7,000 pounds of dumbbells
- 6,000 pounds of rubber bumper plates
- 20 dynamax medicine balls
- 24 custom-built Olympic platforms
- 18 multipurpose power racks with adjustable benches
- 10 dumbbell benches
- 6 glute-ham benches
- 4 adjustable abdominal benches
- 6 dip bars
- 2 power squats
- 2 ground-based jammers
- Fully-equipped plyometric area
- Wide variety of selectorized machines





Steve Cole, Assistant Athletic Director for Health Services, enters his 24th year at the helm of the William and Mary Sports Medicine pro- sociate athletic trainer. A William and Mary alumnus and former Tribe gram. Cole, who is familiar with the logistics and scope of the sports medicine field on all levels, Cole has a comprehensive knowledge of the broad discipline and all its components.

Under the direction of Cole, Tribe athletes have the luxury of rehabilitating and treating injuries in a state-of-the-art athletic training facility. There are seven full-time certified athletic trainers and two graduate assistants from the post-graduate athletic training educational program at Old Dominion University on staff. In addition, a group of undergraduate students serve as athletic training aides and assist in the daily operation of the sports medicine program.

A certified athletic trainer (BOC) and strength and conditioning specialist (NSCA), Cole graduated from West Virginia University in 1976 with a bachelor's degree in physical education and athletic training. He subsequently earned a master's degree in sports medicine in 1978 from the University of Virginia.

This past summer, the National Athletic Trainers Association (NATA) recognized Cole as the College/University National Athletic Trainer of the Year. In 1997, Cole received his 25-year membership pin from NATA. He was also recognized for his service to the profession, receiving the Athletic Trainer Service Award, one of only three recipients from the Mid-Atlantic Region. In 2000, Cole was honored by the College for his many years of service to William and Mary with the recognition as an honorary alumnus.

A true fitness buff, Cole is an exemplary model for all the athletes. He is an avid competitor who has participated in a variety of triathlons resides in Williamsburg with his wife Lonna, 8-year-old daughter Sydney Janaé, and 3-year-old daughter Jahnessa Yaxin.

With 23 sports under his supervision, Cole receives plenty of assistance from his skilled, BOC-certified staff.

Renee Cork, a graduate of lowa State, is beginning her 15th year with the staff. She holds the title of senior associate athletic trainer. In 1999, Cork received the Sport Safety Training Award from the American Red Cross and is in charge of the CPR training for all William and Mary coaches. In 2002, the governor of Virginia appointed Cork to the Athletic Training Advisory Board under the Board of Medicine. She is the only collegiate athletic trainer and the only female representative on the Advisory Board. Cork is very involved in the athletic training profession, serving on several athletic training committees at the state and regional levels.

Andy Carter joined the William and Mary staff in 2000 as an asstudent athletic trainer, he is in his third year year as the head football athletic trainer, overseeing the sports medicine services for the team. He and his wife, Kristina, reside in Williamsburg.

John Knaul, a graduate of Alfred University, is in his seventh year as a Senior Assistant Athletic Trainer. He and his wife, Katie, reside In Williamsburg. Lisa Shook of Salisbury University and Michele Swaney of California University of Pennsylvania return for a second year as Assistant Athletic Trainers. Shook is the athletic trainer for the men's basketball program. Also, the two graduate assistants from the post professional graduate athletic training program at ODU who will be serving on the Tribe's staff are Carla Boelte and Nicole Neumann. Boelte is a graduate of Bridgewater College, while Neumann attended Marietta College.

In addition to the full-time athletic trainers, the sports medicine staff consists of a team physician and a network of physicians and medical specialists from the local community.

A presence on the Tribe sideline for the past 40 years, retired Dr. George Oliver now holds the title of W&M's team physician emeritus. Oliver was recognized by the College as an honorary alumnus in 2002.

Michael Potter is in his fourth year on the staff as the team physician. The team physician oversees the full-time athletic training staff and has overall responsibility for supervising the sports medicine program. A family practice/sports medicine specialist, Potter earned his medical degree from Texas A&M. He completed his residency at the Riverside Family Practice in Newport News and his sports medicine fellowship at Wake Forest University. Potter is in private practice with the Virginia Censince 1980, spending countless hours of his spare time in training. Cole ter of Athletic Medicine (VCAM) of Tidewater Physicians Multispecialty Group (TPMG).

> Ed Wilhelm and Alex Lambert, surgeons at Virginia Orthopedics and Sports Medicine (VOSM), provide the team's orthopedics care. Each brings a vast amount of experience to their positions, having worked and traveled on the international level as sports medicine physicians. Also assisting the Tribe are chiropractors Bob Pinto and Brian Mc-Gaughran.

> John Mitrovic, a former Tribe football player who graduated in 1983, is the owner/director of Williamsburg Physical Therapy Center. He is a licensed physical therapist, a certified strength and conditioning specialist and a certified athletic trainer. Mitrovic works with the program as a physical therapy consultant.

> William and Mary's "team approach" to health care allows the sports medicine program to offer a wide range of comprehensive service to the student-athletes in a caring, cooperative manner.













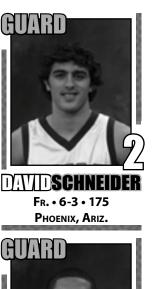





2006-07


RADIO/TV ROSTER








Jr. • 6-2 • 195 Hampton, Va.




Fr. • 6-7 • 190 Fairfax, Va.







Sr. • 6-3 • 190 Roanoke, Va.



Jr. • 6-8 • 210 Vilnius, Lithuania




DARNELL So. • 6-8 • 210 Fredericksburg, Va.




Sr. • 6-5 • 245 Newton, Mass.



So. • 6-5 • 250 GREENVILLE, S.C.



So. • 6-9 • 220 Bellaire, Texas



SR. • 6-3 • 195 Burlington, N.J.



FOURTH SEASON AT W&M 31st Season Overall

8

BASKETBAL

W&M

PREVIEW

STAFF

THE TRIBE

OPPONENTS

2005-06 REVIEW

HISTORY

RECORDS

THE COLLEGE



2006-07

Pos. El./Cl. Ht.

Ģ	I	3)	

H

	ΝυΜ	ERICAL R OSTER
q	No.	Name
5	00	Steven Hess
3	2	David Schneider
1	3	Adam Trumbower
2	4	Alex Smith
G	11	Nathan Mann
	10	Manaus Dawa att

00	Steven Hess	F/C	Fr./Fr.	6-10	225	Charlotte, N.C./Gaston Day School
2	David Schneider	G	Fr./Fr.	6-3	175	Phoenix, Ariz./Brophy Prep
3	Adam Trumbower	G	Sr./Sr.	6-3	190	Roanoke, Va./Cave Spring
4	Alex Smith	F	So./So.	6-5	250	Greenville, S.C./Oak Hill Academy (Va.)
11	Nathan Mann	G	Jr./Jr.	6-2	190	Overland Park, Kan./St. Thomas Aquinas
12	Marcus Barnett	G	Jr./Jr.	6-2	195	Hampton, Va./Phoebus
13	Laimis Kisielius	F	Jr./Jr.	6-8	210	Vilnius, Lithuania/Miller School (Va.)
15	Peter Stein	F	So./So.	6-9	225	Houston, Texas/Westbury Christian
20	Kyle Carrabine	G	Jr./Jr.	6-7	205	Naperville, Ill./Neuqua Valley
22	Danny Sumner	F	Fr./Fr.	6-7	190	Fairfax, Va./Paul VI
23	Chris Darnell	F	So./So.	6-8	210	Fredericksburg, Va./North Stafford
24	Adam Payton	G	5th/Sr.	6-3	195	Burlington, N.J./The Lawrenceville School
25	Chris Stratton	F	Jr./Jr.	6-6	205	Burke, Va./Lake Braddock
31	Matt McFadden	G	Fr./Fr.	6-2	175	Medford, N.J./Shawnee
45	Corey Cofield	F	Sr./Sr.	6-5	245	Newton, Mass./Roxbury Latin

Wt.

Hometown/High School

ALPHABETICAL ROSTER No. Name

No.	Name	Pos.	El./Cl.	Ht.	Wt.	Hometown/High School
12	Marcus Barnett	G	Jr./Jr.	6-2	195	Hampton, Va./Phoebus
20	Kyle Carrabine	G	Jr./Jr.	6-7	205	Naperville, Ill./Neuqua Valley
45	Corey Cofield	F	Sr./Sr.	6-5	245	Newton, Mass./Roxbury Latin
23	Chris Darnell	F	So./So.	6-8	210	Fredericksburg, Va./North Stafford
00	Steven Hess	F/C	Fr./Fr.	6-10	225	Charlotte, N.C./Gaston Day School
13	Laimis Kisielius	F	Jr./Jr.	6-8	210	Vilnius, Lithuania/Miller School (Va.)
11	Nathan Mann	G	Jr./Jr.	6-2	190	Overland Park, Kan./St. Thomas Aquinas
31	Matt McFadden	G	Fr./Fr.	6-2	175	Medford, N.J./Shawnee
24	Adam Payton	G	5th/Sr.	6-3	195	Burlington, N.J./The Lawrenceville School
2	David Schneider	G	Fr./Fr.	6-3	175	Phoenix, Ariz./Brophy Prep
4	Alex Smith	F	So./So.	6-5	250	Greenville, S.C./Oak Hill Academy (Va.)
15	Peter Stein	F	So./So.	6-9	225	Houston, Texas/Westbury Christian
25	Chris Stratton	F	Jr./Jr.	6-6	205	Burke, Va./Lake Braddock
22	Danny Sumner	F	Fr./Fr.	6-7	190	Fairfax, Va./Paul VI
3	Adam Trumbower	G	Sr./Sr.	6-3	190	Roanoke, Va./Cave Spring

Head Coach

Tony Shaver (North Carolina, 1976), Fourth season

Assistant Coaches

Dee Vick (Hampden-Sydney, 1994), Fourth season Antwon Jackson (Pikeville College, 1993), Second season Ben Wilkins (N.C. State, 2001) First season

CARE - uh - byne
LIE-muss kiss-ILL-ee-us
STYNE
•

ROSTER BREAKDOWN

POSTER

BY POSITION

Guard: Adam Payton, Kyle Carrabine, Nathan Mann, Adam Trumbower, Marcus Barnett, Matt McFadden, David Schneider Forward: Corey Cofield, Laimis Kisielius, Chris Darnell, Alex Smith, Peter Stein, Christ Startton, Steven Hess, Danny Sumner Center: Steven Hess

BY HEIGHT

6-10: Steven Hess 6-9: Peter Stein 6-8: Chris Darnell, Laimis Kisielius 6-7: Kyle Carrabine, Danny Sumner 6-6: Christ Stratton 6-5: Corey Cofield, Alex Smith 6-3: Adam Payton, Adam Trumbower, David Schneider 6-2: Nathan Mann, Marcus Barnett, Matt McFadden

BY CLASS

Seniors (3): Corey Cofield, Adam Payton, Adam Trumbower

Juniors (5): Marcus Barnett, Kyle Carrabine, Laimis Kisielius, Nathan Mann, Chris Stratton

Sophomores (3): Chris Darnell, Alex Smith, Peter Stein

Freshmen (4): Steven Hess, Matt McFadden, David Schneider, Danny Sumner

BY STATE

Arizona (1): David Schneider Illinois (1): Kyle Carrabine Kansas (1): Nathan Mann Massachusetts (1): Corey Cofield New Jersey (2): Matt McFadden, Adam Payton North Carolina (1): Steven Hess South Carolina (1): Alex Smith Texas (1): Peter Stein Virginia (5): Marcus Barnett, Chris Darnell, Chris Statton, Danny Sumner, Adam Trumbower

BY COUNTRY

Lithuania (1): Laimis Kisielius

10

In the fourth season of the Tony Shaver

"Our off-season has really been a great one," head coach Tony Shaver said. "I think this summer and this early fall period have been one

W&M will not be lacking in the depth department. Of the 10 returning playing, nine have starting experience over their Tribe careers. Last season, seven of the 10 returning players averaged nearly 10 minutes per contest. Sprinkle in the athletic and gritty newcomers and the Tribe may have the recipe for a breakout-type of sea-

"For the years I've been here, this has been the best mix of young players and upperclassmen with some playing experience that we've had in our program," Shaver said. "Again, we hope that will pay dividends for us. I think we have some experience that will lead these young players in the right direction, because

we have some freshman we think can make an

ADAMPAYITON

of the best stretches in the few years that I've been at William & Mary. I think our seniors have done a great job of leading these guys in the offseason and getting better. We are a much stronger team than we were a year ago. I think our conditioning is good right now. We are going to have a little bit of experience, which I hope will

era, there is excitement and anticipation surrounding the William and Mary program. The Tribe will have its most dynamic mixture of youth and experience. After vigorous and beneficial off-season workouts, the 2006-07 season could entail a breakout season for the Tribe. The College returns 10 lettermen, while bringing in

a class of five newcomers.

benefit our team this year."

son.

impact."

SENIORGUARD

2006-07

2006-07 SCHEDULE

Day	Date	Opponent	Location	Time
Wed.	Nov. 1	BARTON COLLEGE (exhibition)	WILLIAMSBURG	7 p.m.
Sat.	Nov. 11	at Kansas State	Manhattan, Kan.	TBA
Mon.	Nov. 20	WAGNER	WILLIAMSBURG	7 p.m.
Sat.	Nov. 25	at Holy Cross	Worcester, Mass.	2 p.m.
Tues.	Nov. 28	at Navy	Annapolis, Md.	7 p.m.
		THIRD ANNUAL W&M TIP-OFF CLAS	SIC	
Fri.	Dec. 1	Cornell vs. VMI	Williamsburg	6 p.m.
Fri.	Dec. 1	JACKSONVILLE STATE	WILLIAMSBURG	8:30 p.m.
Sat.	Dec. 2	Jacksonville State vs. Cornell or VMI	Williamsburg	6 p.m.
Sat.	Dec. 2	CORNELL OR VMI	WILLIAMSBURG	8:30 p.m.
Tues.	Dec. 5	TOWSON (TV - CSN-MA; CSN-P) *	WILLIAMSBURG	8 p.m.
Fri.	Dec. 8	NORTH FLORIDA	WILLIAMSBURG	7 p.m.
Fri.	Dec. 22	UMBC	WILLIAMSBURG	7 p.m.
Thurs.	Dec. 28	HAMPTON	WILLIAMSBURG	7 p.m.
Sun.	Dec. 31	RICHMOND	WILLIAMSBURG	2 p.m.
Wed.	Jan. 3	at George Mason *	Fairfax, Va.	7 p.m.
Sat.	Jan. 6	NORTHEASTERN (TV - CN8) *	WILLIAMSBURG	12 p.m.
Mon.	Jan. 8	at Georgia State *	Atlanta, Ga.	6 p.m.
Wed.	Jan. 10	VCU *	WILLIAMSBURG	7 p.m.
Sat.	Jan. 13	at Delaware *	Newark, Del.	7 p.m.
Tues.	Jan. 16	GEORGE MASON (TV - ESPN Regional)*	WILLIAMSBURG	7 p.m.
Sat.	Jan. 20	at Hofstra *	Hempstead, N.Y.	4 p.m.
Wed.	Jan. 24	at Old Dominion *	Norfolk, Va.	7 p.m.
Sat.	Jan. 27	GEORGIA STATE *	WILLIAMSBURG	7 p.m.
Mon.	Jan. 29	at VCU *	Richmond, Va.	7:30 p.m.
Wed.	Jan. 31	JAMES MADISON *	WILLIAMSBURG	7 p.m.
Sat.	Feb. 3	UNC-WILMINGTON (TV - UNCW-TV) *	WILLIAMSBURG	7 p.m.
Wed.	Feb. 7	at James Madison *	Harrisonburg, Va.	7 p.m.
Sat.	Feb. 10	at UNC-Wilmington *	Wilmington, N.C.	7 p.m.
Wed.	Feb. 14	DREXEL *	WILLIAMSBURG	7 p.m.
Sat.	Feb. 17	ESPN Bracket Buster	Away	TBA
Wed.	Feb. 21	at Drexel *	Philadelphia, Pa.	7:30 p.m.
Sat.	Feb. 24	OLD DOMINION *	WILLIAMSBURG	2 p.m.
Fri.	March 2-5	5 CAA Tournament Tournament	Richmond, Va.	

* Colonial Athletic Association game

Home games in BOLD CAPS and are played at Kaplan Arena at William and Mary Hall Dates and times are subject to change

• Three Tribe starters return from last season in seniors Corey Cofield and Adam Payton, along with junior Laimis Kisielius. The College returns the bulk of its scoring from last season with four of its top five scorers. W&M also returns over 60 percent of its rebounding from 2005-06.

"There is some excitement in our program," Shaver said. "I think we all feel, from our staff to our players, that we are really close to making big strides in this program. Whether it will come in November, February or next year, we are really close to breaking through."

BACKCOURT

The most important position on the floor to run Shaver's preferred up-tempo style of play, this group has both experience and youth that provide with the College with an exciting blend as the program continues to grow. W&M will have a pair of players who have been through the wars of starting in the CAA, but the coaching staff is also excited about the potential of a pair of rookies.

The backcourt will be led by Payton, who started 25 of 28 games a season ago. The senior Vanderbilt transfer was one of the top defensive players in the CAA in 2005-06 and topped the Tribe in steals with 1. 61 per contest, which ranked eighth in the CAA. The Burlington, N.J., native added a dynamic mix to the guard position with his ability to score off the dribble and in transition, while also being able to find the open teammate and rebound. Payton averaged 7.0 points, 2.5 rebounds and 1.8 assists per game as a junior. His assist total ranked third on the team. He shot 48.3 percent from the floor and 46.7 percent from behind the arc.

Junior sharpshooter Nathan Mann also returns as one of the top guards for the College. The Overland Park, Kan., native ranked third in the CAA a season ago in 3-point field goal percentage hitting on 41.1 percent (51-of-124) from downtown. In just two seasons in the Green and Gold, he has already established himself as one of the top 3-point shooters in the history of the College. Mann ranks eighth in the school annals in career 3-point percentage, while coming in at No. 6 in the 3-point field goals per game list at 1.54 over his two-year career. Despite only starting seven games, he averaged 21.8 minutes per contest and ranked third on the team at 7.8 points per game. Mann topped double-digits

2006-07

on nine occasions in 2005-06, leading W&M in scoring on six occasions.

"We think both (Adam and Nathan) will have great seasons," Shaver said. "Our backcourt is probably the best mix of youth and experience. Our point guards will probably be freshman. You look at the two-guard spot, and we have some experience in Adam and Nathan. Those guys have to lead us. I have always thought the keys to success were the play of the juniors and seniors. These guys have been very dedicated in the off-season. Physically, when you look at them, you will see a difference. And they are also excited and ready to have good years."

Senior Adam Trumbower and junior Kyle Carrabine add an important dimension of leadership and depth. A former walk-on, Trumbower has been a key cog in the Tribe lineup each of the last two seasons. As a junior in 2005-06, the Roanoke, Va., native played in all 28 contests, starting a pair. Last season, Trumbower came off the bench in 21 affairs. Carrabine is a lanky shooting guard who has worked hard in the weight room over the last two seasons to bulk up. In 2005-06, he averaged 1.1 points per game as a reserve for the College.

The Tribe coaching staff is excited about the addition of a pair of freshman point guards in David Schneider and Matt McFadden. Both players come from basketball bloodlines as Schneider's father, Jeff, played at Virginia Tech before being drafted by the Houston Rockets in the fifth round of the 1982 NBA Draft, while McFadden's father, John, was a four-year letterwinner at Rutgers.

"(David and Matt) are very capable young players," Shaver said. "I think normally, in coaching, if you were counting on playing freshman at the point, you would be pretty nervous about it. I think our point guard position is going to be stronger than it has been in the last couple of years. David and Matt both are guys who have a really good understanding of the game. They are point guards with a 'pass first, score second' mentality, but both are very capable scorers. They are young guys who can run a team."

Schneider was an all-state player at Brophy College Prep in Phoenix, Ariz. He garnered firstteam all-region accolades his final two years of high school, averaging 18 points, six rebounds and six assists as a senior.

McFadden was a two-time all-conference honoree, and as a senior, was a Second-Team New Jersey All-Group 4 choice. He averaged nearly five assists a game in each of his final two seasons at Shawnee High School in Medord, N.J. McFadden is a floor general with deceptive speed and a workman-like mentality.

Junior Marcus Barnett earned his way on to the Tribe roster, impressing the coaching staff during a workout period. Barnett lettered as a combo guard at Phoebus High School in Hampton, Va.

FRONTCOURT

Much like the backcourt, the Tribe will have a nice mix of youth and experience in the frontcourt. Topping the list of returners is threeyear starter Corey Cofield. In 2005-06, Cofield joined an exclusive list of 14 W&M players that have registered 1,000 career points and 500 career rebounds. He enters his senior campaign 25th on the Tribe's career scoring list with 1,039 points. Over his three-year career, Cofield has averaged 12.1 points and 6.1 rebounds per contest.

In his first three seasons in the Green and Gold, Cofield has played in every contest (85), making 63 starts. In fact, he has only played fewer than 12 minutes in a game on one occasion (the second game of his career), while averaging 22.4 per contest. Cofield ranks sixth on the career field goal percentage list at the College, hitting on 53 percent of his attempts (357-of-674). The two-time All-CAA performer has 12 career double-doubles. Cofield has notched 51 games with double-digit points and 14 with double-digit rebounds.

"For us to have a great season, Corey has to have a great year," Shaver said. "We need Corey to be consistent in every phase of the game; offensively, defensively and as a leader. I really



feel that he has had a different level of off-season committment than he's had in the past. I have told these guys many times that you win titles and championships in the off-season. So I think our players have approached this off-season in a really positive way."

Junior Laimis Kisielius returns for the Green and Gold after enjoying success on the international front over the summer. Kisielius averaged double figures for Lithuania in helping the squad to the silver medal at the Global Games in Dallas, Texas, June 19-24. He tallied his best game in pool play against Argentina scoring 17 points on four three-point field goals to go along with seven rebounds and three assists in a team-high 38 minutes in an 80-77 victory.

Over his first two seasons with the College, the 6-8, 210-pounder has averaged 7.9 points and 3.3 rebounds, while playing in 56 games and starting 45. As a freshman in 2004-05, Kisielius earned CAA All-Rookie team honors.

Junior Chris Stratton also returns in the Tribe frontcourt. The walk-on appeared in nine games as a sophomore. During his freshman campaign, Stratton earned his first career start against Hofstra on Jan. 31.

A trio of sophomores in Chris Darnell, Alex Smith and Peter Stein return to the fold after seeing significant minutes as rookies a season ago. Smith appeared in 27 of 28 contests, while making three starts. He averaged 2.6 points and 2.1 rebounds per game.

Stein averaged 14.8 minutes a game as a rookie, playing in 25 games. He finished the year shooting 57.7 percent from the floor, while averaging four points and two rebounds a game. Stein turned in his best performance of the year against James Madison in which he scored 16 points on a perfect 4-of-4 from the field and 8-of-11 from the free throw line.

Darnell finished his freshman season at 2.6 points and 2.2 rebounds per game. The Stafford, Va., native averaged 11.3 minutes per game, appearing in 21 contests. His lone start came against Hofstra on Feb. 20, after he turned in his best performance of the season against Delaware five days before with eight points and seven rebounds.


The Tribe's freshman class includes a pair of frontcourt players in Danny Sumner and Steven Hess. Sumner enters as the Tribe's most heralded freshman having earned *Washington Post* First-Team All-Metro and Virginia Independent Schools State Player of the Year honors as a senior. He averaged 19.3 points and 8.6 rebounds per game at Paul VI Catholic in 2006.

Hess was a McDonald's All-America nominee last season after averaging 13.1 points and nine rebounds per game at Gaston Day School. He earned all-conference accolades as a junior and a senior. During his junior campaign, the 6-10, 230-pounder helped his team reach the semifinals of the state tournament in North Carolina's largest independent-school classification.

HISTORY

THE COLLEGI

MEDIA



PREVIEW

HEAD COACH

TONY SHAVER

TONY SHAVER

FOURTH SEASON AT W&M

31st Season in Coaching

The Shaver File

Personal Born: January 28, 1954 Hometown: High Point, N.C. Wife: Ann Shaver Children: Christopher (25), Austin (22), Jackson (15)

Education North Carolina, 1976 **Coaching Career** Episcopal High School 1977-86

Hampden-Sydney College 1987-2003

William and Mary 2004-present

William and Mary head coach Tony Shaver is in his fourth season at the helm of the Tribe men's basketball program and his 31st overall in coaching. Shaver has coached at the collegiate level for the last 19 years and was officially hired as the 31st head men's basketball coach in the history of the College on May 2, 2003.

"Bringing a coach and person the caliber of a Tony Shaver into the William and Mary program certainly makes this an exciting day for the College," said director of athletics Terry Driscoll at the time of the hire. "His resume speaks for itself in terms of his coaching abilities, but beyond that, I believe that he possesses all the intangible qualities that will make him a perfect fit for our school and program."

The Green and Gold continue to make strides under the direction of Shaver. W&M started the 2005-06 season 4-1, marking the best start for a Tribe since opening the 1992-93 campaign with a 6-1 record. During that season, however, two of the team's first four wins were against non-Division I teams Virginia Wesleyan and Shenandoah, which means the 4-1 start for the 2005-06 squad was the first time in school history that the Tribe has opened a year with at least four wins in its first five games against current Division I opponents. Included in those four victories was a 70-60 win at Hampton, who went on to make the NCAA Tournament.

Prior to the start of the 2005-06 season, Shaver was inducted into the Episcopal High School Hall of Fame in a ceremony at the school on Nov. 11. He led EHS for 10 seasons from 1977-86. With his inception into the Episcopal Hall of Fame, Shaver has been inducted into the Hall of Fame at both of his head coaching stops prior to taking over the reigns at William and Mary.

"It was a great thrill to return to the Episcopal High School campus for the induction ceremony," Shaver said. "EHS is a special place to my family, as it was home for us for 10 years. The highlight of the day was seeing several former players in attendance at the banquet. Lifelong friendships and memories make coaching all the more enjoyable."

In his second season at the helm, W&M immediately started the season on a high note, defeating Radford and Hartford to win the inaugural W&M Tip-Off Classic, the first regular season tournament title for the College since 1981. The Tribe defeated James Madison in the first round of the Colonial Athletic Association Tournament for W&M's first postseason win since 1997, and just the third in the last 20 years.

Shaver began his Tribe career with a 91-64 pounding of Liberty on Nov. 23, 2003. He also won his first ever Colonial Athletic Association contest, as the Tribe knocked off two-time defending league champion UNC Wilmington, 67-66, in overtime on Dec. 4, 2003. In the Tribe's first contest against a nationally ranked opponent under Shaver's direction, W&M performed well, leading No. 15 Pittsburgh by 10 points midway through the first half, before the Panthers, who attempted 28 more free throws than the Tribe, won 70-55.







2006-07 WILLIAM AND MARY MEN'S BASKETBALL MEDIA GUIDE

THE TRIBE

THE COLLEGI

HEAD COACH

TONY SHAVER

REVIEW

Shaver's Coaching Career

HAMPDEN-SYDNEY				
Year	Overall Record		ODAC	NCAA Postseason
1986-87	12-13 (.480)			
1987-88	12-13 (.480)			
1988-89	21-8 (.724)		Champion	Regional Semifinals
1989-90	15-11 (.577)			
1990-91	21-6 (.778)			
1991-92	24-6 (.800)		Champion	Sectional Semifinals
1992-93	12-13 (.480)			
1993-94	22-6 (.786)		Sectional Semifinals	
1994-95	28-3 (.903)		Champion	Sectional Championship
1995-96	17-9 (.654)	Contraction of the second		
1996-97	21-7 (.750)		Champion	First Round
1997-98	23-6 (.793)	- C.	Champion	Sectional Semifinals
1998-99	29-3 (.906)	(marine	Champion	Championship Game
1999-00	26-2 (.929)	1.000	Runner-up	Second Round
2000-01	24-5 (.828)		Champion	Second Round
2001-02	23-6 (.793)		Champion	Second Round
2002-03	28-4 (.875)		Runner-up	Final Four
Totals	358-121 (.747)		Eight ODAC Titles	11 Appearances
WILLIAM AND MARY				
Year	Overall Record	CAA Record	CAA	NCAA Postseason
2003-04	7-21 (.250)	4-14 (.222)		
2004-05	8-21 (.276)	3-15 (.167)		
2005-06	8-20 (.286)	3-15 (.167)		
Totals	23-62 (.271)	10-44 (.185)		
Career	381-183 (.676)	1000		

CAREER HIGHLIGHTS

• Eight ODAC Championships (1989, 1992, 1995, 1997, 1998, 1999, 2001, 2002)

- 12 20-Win Seasons (1989, 1991, 1992, 1994, 1995, 1997, 1998, 1999, 2000, 2001, 2002, 2003)
- 11 NCAA Tournament Appearances (1989, 1992, 1994, 1995, 1997, 1998, 1999, 2000, 2001, 2002, 2003)

Three-Time ODAC Coach of the Year (1995, 1999, 2000)

- Three-Time South Region Coach of the Year (1995, 1999, 2000)
- Three-Time VaSID Division II-III Coach of the Year (1997, 1999, 2000)

There have been individual successes as well for the Green and Gold under Shaver's reign. 2004 graduate Adam Hess, currently playing professionally in Germany, became the first player in school history to lead the CAA in scoring. An outstanding student and athlete, Hess was named the CAA Male Scholar-Athlete of the Year (for all sports) and was a First-Team Academic All-American and all-conference selection as a senior. Current senior Corey Cofield was voted the 2004 CAA Rookie of the Year, leading all freshmen in the league in points, rebounds and field goal percentage. Cofield earned his second straight selection to the All-CAA third team in 2005, while current junior Laimis Kisielius earned a spot on the CAA All-Rookie team in 2005.

Shaver came to W&M after coaching 17 seasons at Hampden-Sydney, compiling a record of 358-121 (.747). He turned the Tigers into a Division III national powerhouse, leading the men's basketball team to eight Old Dominion Athletic Conference titles, 12 20win seasons and 11 NCAA Division III Tournament appearances. The winningest basketball coach in the program's history, he was named the ODAC and South Region Coach of the Year in 1995, 1999 and 2000, and was picked as the Virginia Sports Information Directors Division II-III Coach of the Year in 1997, 1999 and 2000.

In 2003, Shaver took the Tigers to the NCAA Division III Final Four, as his team finished with a record of 28-4, tied for the secondmost wins in the program's history. In 1999, Shaver led H-SC to the



MEDIA

HEAD COACH

TONY SHAVER

national championship game, where the Tigers lost by one point in double-overtime to Wisconsin-Platteville. The team finished 29-3, setting a school record for most wins in a season.


Shaver also has a firm commitment to his players' success in the classroom. In 1999, one of his charges, Jack Jirak, was named the ODAC Scholar-Athlete of the Year and was also awarded the Gammon Cup as the top-student-athlete at the college. Two of Shaver's players, David Hobbs (1999) and Russell Turner (1992) earned Academic All-America honors. A number of his players have been named to the Academic All-ODAC squad, including six student-athletes in 1998.

Shaver first led the Tigers to the national postseason in 1988-89, just his third season as the team's head coach. That year, H-SC won the ODAC championship, ending the season with a 21-8 record.

Prior to taking over at Hampden-Sydney for the 1986-87 campaign, Shaver spent 10 years as the head boys' basketball coach at Episcopal High School in Alexandria, Virginia. He was named the Virginia State Private School Coach of the Year in 1986, and was twice picked as the Alexandria Coach of the Year, while winning 73 percent of his games.

A 1976 graduate of North Carolina, Shaver was a guard on the Tar Heel men's basketball team from 1972-75 under head coach Dean Smith. Originally a walk-on, he earned a scholarship his rookie season, when he was awarded the prestigious Butch Bennett Award, presented to the freshman who exemplifies determination, sportsmanship and sacrifice for the team. Shaver was voted the honoree by his teammates. During his four years in Chapel Hill, UNC went 95-26, including a pair of trips to the NCAA Tournament in 1975 and 1976. During the 1975 season, the Tarheels won the ACC Tournament and advanced to the Sweet 16. During the 1973 and 1974 season, North Carolina made the National Invitational Tournament.

A native of High Point, North Carolina, Shaver and his wife, Ann, are the parents of three sons: Christopher (25), a former standout pitcher on the Tribe's baseball team, who is currently pitching with the Chicago Cubs organization, Austin (22) and Jackson (15).



The Shaver family (back): Jackson, Tony and Ann, (front): Chris and Austin.



What They're Saying About Tony Shaver...

"Having coached Tony at the University of North Carolina and followed his teams over the years, I have been very proud of his accomplishments. Tony's teams rose to the top of Division III because he instilled in his players the value of hard work. He is very deserving of the chance to build a program at William and Mary. I have great confidence that he will establish an exciting and winning program."

- Legendary North Carolina head coach **Dean Smith**, the winningest men's basketball coach in NCAA history

"My son Ryan made an outstanding choice to play for Tony Shaver. Ryan was able to learn, experience success and grow as a person during his time with Coach Shaver. Tony is very passionate about the game and pays great attention to detail. Success will follow him." "Coach Shaver runs a big-time program. The players learn how to play basketball, develop their individual skills and win. There is little more to ask for anywhere."

- Golden State Warriors assistant coach and former All-American as a player under Tony Shaver, **Russell Turner**

"My family was impressed with Coach Shaver's long-standing reputation. It was important for us to send our son to play basketball for a program that produces winners on and off the court. Coach Shaver's attentiveness to David as an athlete and as a person was invaluable to David's college experience and to his future."

- Kentucky assistant coach David Hobbs

- South Carolina head coach Dave Odom

RECORDS

MEDIA

ASSISTANT COACH

ग्रेस//मर

DPPONENTS

2005-06 REVIEW

HISTORY

RECORDS

THE COLLEGI

DEEVIOK

Fourth Season at W&M

13th Season in Coaching

The Vick File

Personal

Born: May 10, 1971 Hometown: Raleigh, N.C. Wife: Krissy Vick Children: Ellie (6), Sallie (5) and Ran (3)

Coaching Career William and Mary

2004-06 College of Charleston 2003 South Carolina 2002 East Carolina 2000-01 Hampden-Sydney 1995-99



Education Hampden-Sydney, 1994

Dee Vick is in his fourth season at W&M, after rejoining his college head coach, Tony Shaver, in May of 2003. Vick has been instrumental in the strides the Tribe has taken over the last three seasons.

"The growth and positive change in our program can be attributed to many things, but the most important contributor has been Dee Vick," head coach Tony Shaver said. "His leadership skills and vision for the future are so meaningful. We have been fortunate to add some exciting young recruits to our program in the last two years. Dee has organized our recruiting efforts and helped raise our level of expectation. I have been a college coach for 20 years and my most prized possession of those years has been my relationship with Dee and his family."

Vick came to Williamsburg from the College of Charleston, where he was as an assistant coach in 2002-03 under Tom Herrion. The Cougars had a record of 25-8 and advanced to the National Invitation Tournament. Before that, Vick served as a special assistant to Dave Odom at the University of South Carolina for the 2001-02 season, when USC went to the championship game of the NIT. Prior to his time with the Gamecocks, Vick was an assistant coach at East Carolina University for two seasons.

"William and Mary is a great school in a great conference located in an incredible community," Vick said. "But the No. 1 reason I decided to join the program was the opportunity to work with Coach Shaver again. It is difficult to put into words how much he has meant to me as a coach, mentor, competitor and, most important ly, a friend. I love him and his family very much. Their support and love for he has been invaluable toward my development as a coach and as a father."

Vick played basketball at Hampden-Sydney, graduating in 1994 with a degree in psychology. In his four years as a player under Shaver's tutelage, Vick was a three-year starter at shooting guard while helping to lead the

team to a combined record of 79-31 (.718), which included a pair of Old Dominion Athletic Conference championships and two appearances in the NCAA Division III Sweet 16.

Upon his graduation, Vick joined Shaver's staff and promptly picked up where he left off as a player, helping the Tigers to a record of 118-28 (.808) and four Division III NCAA Tournament berths. That included a 29-3 campaign in 1999, when Hampden-Sydney made it all the way to the national championship game before losing to Wisconsin-Platteville in double overtime.

A native of Raleigh, N.C., Vick was a standout basketball player at Broughton High School. He and his wife, Krissy, a native of Chesapeake, Va., have two daughters, Ellie (6) and Sallie (5) and a son, Ran (3).



The Vick family: Krissy, Ellie, Sallie, Dee and Ran.



Off the Court Team I would like added to the schedule: Virginia

Favorite pre-game meal: The Backfin

Favorite all-time NBA player: Terry Driscoll

Something most people do not know about me: I love to hunt and fish

Favorite piece of sports memorabilia: Signed North Carolina State basketball from the 1983 Championship team

Last book I read: 12 Irrefutable Laws of Leadership by John Maxwell

Best basketball arena/facility that I have played or coached in: Bud Walton Arena (Arkansas) and O'Connell Center (Florida)

Best player I ever saw, coached or played against: Anfernee Hardaway (played against)

I came to W&M: To build a program, coach STUDENTathletes and work with the best coach in the nation

Favorite Coach Shaver saving: "You sure would look good in a Tribe uniform."

One word, to describe my coaching style: Confident

What is your best non-coaching and non-athletic talent: Calling a gobbler (spring gobbler hunting)

What is the most interesting class you took in college: Sports Psychology

PREVIEW

Assistant Coach

ANTWON JACKSON

ANTWON JACKSON

SECOND SEASON AT W&M

SIXTH SEASON IN COACHING

The Jackson File

Born: May 14, 1968 Hometown: Washington, D.C. Wife: Stephanie Jackson Children: Melanie (11), Elijah (3)

Education Pikeville College, 1993

Coaching Career Bishop McNamara HS 2001-04 Paul VI HS 2004-05 William and Mary 2005-06

Off the Court Favorite all-time NBA player: Michael Jordan

I most admire:

My parents because they taught me the value of hard work and determination

The last book I read:

Make the Big Time Where You Are by Frosty Westering

Who got you started in coaching?

Todd Bozemann (head coach at Morgan State University) and Kevin Sutton (head coach at Montverde Academy in Florida)

A famous person I have met is: Pete Newell

My favorite childhood pastime: Playing electronic football

My dream job is: To coach at the highest level of Division I men's basketball

Favorite Coach Shaver saying:

"Come on guys, let's get together in here for a few minutes."

One word to describe my coaching style is: Detailed

I came to W&M because:

It is a great academic institution, a chance to work with good people, to help build a successful program in the CAA and to help prepare me to coach at the highest level of Division I men's basketball.

One thing I wish I were better at: Keeping track of how many times the Dallas Cowboys beat the Washington Redskins

My best non-coaching and non-athletic talent is: Doing laundry

Most interesting class I took in college was: Appalachian Studies

Antwon Jackson is entering his second season with the Tribe as an assistant coach. Jackson's duties with the Tribe include recruting, team travel and working with the Tribe's post players.

"Antwon has a year of experience under his belt and is a much more comfortable and confident coach," head coach Tony Shaver said. "He is a very aggressive and eager recruiter. He loves the world of recruiting and has helped us find some exciting players. Antwon is a big asset to our program here at William and Mary."

Jackson came to W&M for his first college coaching position, after spending four years as an assistant boys' basketball coach in the high school ranks. Two years ago, he was at Paul VI High School in Fairfax, Va., where he helped lead the team to an 18-8 record and an appearance in the Virginia Independent Schools championship game. Prior to that, Jackson was an assistant for three years at Bishop Mc-Namara High School in Forestville, Maryland. In the last two years he has also served as an assistant coach for the successful DC Assault and Maryland Select AAU teams. Typically one of the top AAU teams in the nation, DC Assault has produced many Division I and NBA players and coaches. Jackson also has worked at some of the top summer basketball camps in the country, including the adidas Superstar Camp last summer, and the last five years at the Five Star Basketball Camp.

Along with his coaching positions, Jackson has spent the last 11 years at KPMG, LLP in Washington, D.C., and McLean, Va., most recently holding the position of senior associate in the company's real estate and mortgage division. Jackson graduated in 1993 from Pikeville College in Pikeville, Ky., with a degree in business management and accounting. A Kentucky Intercollegiate Athletic Conference honorable mention selection as a junior in 1991-92 and as a senior in 1992-93. Jackson also led his team in assists each of those seasons.

Jackson and his wife Stephanie live in Williamsburg with their children, Melanie (11), and Elijah (3).



The Jackson family: Antwon, Stephanie, Elijah and Melanie



THE TRIBE **OPPONENTS**

RECORDS

THE COLLEGI

18

Personal

Assistant Coach

BEN WILKINS

BEN WILKINS

FIRST SEASON AT W&M

FIFTH SEASON IN COACHING

The Wilkins File

Education

Personal Born: Sept. 26, 1978 Hometown: Mt. Pleasant, Pa.

North Carolina State, 2001

Coaching CareerApex High School2001-2003Barton College2003-05N.C. State2005-2006William and Mary2006



Ben Wilkins enters his first season as an assistant coach on the men's basketball staff. He joins the program after spending the 2005-06 season as the video coordinator at North Carolina State University.

"Ben has a very diverse basketball background, which is a very attractive asset," head coach Tony Shaver said. "He has proven himself as a successful recruiter at Barton College. He worked with Coach Herb Sendek at N.C. State, and brings a lot of new ideas to our program. I really feel like he is a total package that can help better the William and Mary program."

The Wolfpack advanced to the second round of the NCAA Tournament in 2005-06, while amassing an overall record of 22-10. N.C. State also went 10-6 in Atlantic Coast Conference (ACC) action. During the season, Wilkins was involved with various aspects of the Wolfpack program including film editing, player housing, player financial services and he organized a past player reunion. He also served as the liaison for sports marketing, handled office and player tickets and was an assistant camp director.

After graduating from N.C. State in 2001, Wilkins served as the junior varsity coach for Apex High School in Apex, N.C. He guided the Cougars to a 17-1 mark and a first-place showing in conference play. As an assistant for the boys' varsity squad, Wilkins helped guide Apex to the state playoffs.

Wilkins served as the first assistant and recruiting coordinator for Barton College in Wilson, N.C., during the 2003-04 and 2004-05 seasons. The Bulldogs compiled a 35-21 mark over those two seasons, including a thirdplace finish in the Carolinas-Virginia Athletics Conference (CVAC) during his final campaign. In his time at Barton, Wilkins' primary responsibilities centered around recruiting, scouting reports, both practice and in-game coaching, development of the perimeter players and film exchange. Wilkins also assisted in the organization and operation of the Barton Basketball Camp and served as the game day manager during both men's and women's basketball games.

Wilkins graduated Magna Cum Laude with a Bachelor of Arts in history in December of 2001. During his time at N.C. State, he was also a team manager.

Off the Court Team I would like added to the schedule: North Carolina State

Favorite all-time NBA player: Michael Jordan

Something that most people do not know about me: I learned to tie my shoes in Hawaii

Favorite piece of sports memorabilia: Terrible Towel

Person I most admire: Tiger Woods and his ability to always demand the most out of himself

Last book I read: Fred Factor

Basketball arena/facility I would most like to coach in: Reynolds Coliseum (former N.C. State facility)

Best player I have ever seen, coached or played against: Shane Battier

If I could be a freshman in college again, I would: Eat at El Rodeo more

I came to W&M because: It is an incredible institution with amazing people and a great coaching staff.

In 10 years, I will be: Somewhere smiling

One word to describe my coaching style: Passionate

One thing I wish I were better at: Remembering things

Most interesting class I took in college: Sociology of the family

Celebrity I most look like: Ernie Els

2006-07

SUPPORT STAFF



Claudette Canady Men's Basketball Secretary

Claudette Canady, a former all-district basketball player and MVP at West Point High School in Virginia, has been the secretary for Tribe coaches for 18 years. She is a 1976 graduate of Rappahannock Community College.

Canady comes from an athletic family, where both parents played basketball and

her father, Charles, also played football at Huntington High School and in the U.S. Army. Her brother "Duke" Thorpe played pro basketball oversees after an outstanding career at Virginia Tech. Her sister, Lisa, also had a fine basketball career at West Point High. The tradition continued as Canady's daughter, Leslie, and nephew, Andre, graduates of the University of Richmond and Bridgewater College, respectively, both played basketball, while Andre also played football and ran track.

Canady has traveled with the Tribe to Hawaii (1991 and 1999), New Orleans, Kansas, Texas, California, Arizona and New Mexico.

Canady's duties also include assisting Steve Cole with the sports medicine program. Outside of basketball, she is the clerk and secretary of her church and sings in the church choirs.





Tracey Hiller Academic Coordinator Tracey Hiller is in her

Tracey Hiller is in her first year at the College as Coordinator of Academic Support.

With the assistance of interns from the Graduate School of Education, she works to monitor academic progress of studentathletes. The office of academic support organizes tutorial and study programs, leads a

freshman transition program, teaches sessions on enhancing study and test-taking skills, and serves as a point of referral to various campus resources.

A graduate of the College of William and Mary, Hiller was a member of the varsity cheerleading team. Earning a bachelor's degree in kinesiology in 2003, she continued her education at the college and received a master's degree in educational policy, planning and leadership in 2005.



Lisa Shook Athletic Trainer

Lisa Shook begins her second season working with the W&M men's basketball program. Shook joined the staff of the Division of Sports Medicine in 2005.

Before coming to William and Mary, she worked as a graduate assistant Athletic Trainer at Western Carolina University while complet-

ing her master's degree. She earned her Masters in Health Science with a concentration in Education in 2005. Prior to Western Carolina, Shook attended Salisbury University, where she earned a Bachelor's of Science in Athletic Training in 2003.

At the College, Shook works primarily with women's soccer, cheerleading and men's basketball. She also works with the jumpers and sprinters on the track team.


She enjoys going to the beach, painting, and playing with her dog in her free time. A Towson, Md., native, Shook resides in Williamsburg.

PREVIEW

MEDIA

20

RECORDS



SENIOR FORWARD

COREY COFIELD

COREY COFIELD

Senior • Forward • 6-5 • 245

NEWTON, MASS./ROXBURY LATIN

COFIELD'S CAREER HIGHS 27 at Virginia Commonwealth (2/23/05) Points Field Goals 10 at Hofstra (1/24/04) Field Goal Attempts 18 at Northeastern (2/2/06 Three-Point Field Goals None **Three-Point Field Goal Attempts** None Free Throws 13 at Virginia Commonwealth (2/23/05) Free Throw Attempts 17 vs. Delaware (2/11/04) Rebounds 13, three times, most recently at Towson (2/26/05) Assists 4, two times, most recently vs. Towson (2/18/04) Steals 3, four times, most recently vs.VCU (2/25/06) **Blocked Shots** 3 at UNC Greensboro (12/20/04) Minutes 40 vs. George Mason (2/12/05)

Junior Year (2005-06)

Appeared in all 28 game with 15 starts ... Topped W&M in rebounding and field-goal percentage for the second straight season with 4.7 per contest and .554 (112-of-202), respectively ... His .554 field-goal percentage ranked sixth in school history, behind his .563 percentage of 2004-05 ... Ranked second on the team in scoring at a 10.3 clip ... Led the team in rebounding on a team-high 11 occasions, while topping the squad in points on six occasions ... Recorded 16 double-digit scoring games, including a season-high 21 points against Longwood (11/28) ... Finished the contest against Longwood (11/28), 7-of-11 from the field and 7-of-8 from the charity stripe ... Notched his 12th career double-double with 19 points and 11 rebounds at Northeastern (2/2) ... Equaled a career-high with three steals against VCU (2/25) ... Opened the season with a 19-point, nine-rebound effort against Maine (11/18) ... Connected on a season-high nine field goals against the Black Bears ... Registered 17 points in 22 minutes on 8-of-13 from the field vs. JMU (1/28) ... Capped the season with a 17-point effort against VCU (3/3) in the CAA Tournament.

Sophomore Year (2004-05)

Voted to the All-CAA third team for the second straight season ... Named the Most Valuable Player of the W&M Tip-Off Classic and named the CAA Player of the Week for his performance in the tournament ... Dramatically improved his free throw accuracy, shooting .804 from the line after making just 63.4 percent as a freshman ... Made 144 free throws, 10th-most in a season at W&M ... His .804 free throw percentage is 17th-best in a single season at W&M ... Scored 382 points and had 200 rebounds, the 14th-most in a season at W&M since 1973 ... Ended the season in the top 15 in the CAA in scoring (13.2 ppg, 13th), rebounding (6.9 rpg, fifth), field goal percentage (.480, sixth) and free throw percentage (.804, fourth) ... Had five double-doubles on the season ... Scored 24 points and had 10 rebounds the next day against Radford ... Had 10 rebounds against Hampton (12/30) ... Scored 22 points with 12 rebounds at VCU (1/22) ... Scored 21 points and had 12 rebounds at UNC Wilmington (2/9) ... Scored 24 points on 7-9 shooting from the field and 10-of-11 from the free throw line against JMU (2/16) ... Scored rearer high 27 points, including making 13-of-16 free throws, in just 27 minutes at VCU (2/23) ... Set a career high with 13 rebounds and scored 11 points at Towson (2/26) ... Scored 15 points and pulled down 10 rebounds in CAA Tournament win over JMU (3/4).

Freshman Year (2003-04)

2004 CAA Rookie of the Year ... Third Team All-CAA ... CAA Rookie of the Week on three occasions (1/12, 1/26 and 2/9) ... Second on the team in scoring (13.2) and rebounding (6.6) ... Shot .563 (126-224) from the field, a W&M rookie record and the fifth-best field goal percentage in school history ... Led all CAA rookies in scoring, rebounding and field goal percentage ... Ranked 11th in the league in scoring, sixth in rebounding, and fourth in field goal percentage ... Ranked 11th in the league in scoring, sixth in rebounding, and fourth in field goal percentage ... Led team with six double-doubles ... Scored in double figures 18 times and had 10 or more rebounds seven times ... Played in all 28 games and started the last 21 ... Scored a 25 points and tied for the third-best shooting game in school history with 9-of-9 performance against JMU (2/4) ... Led all scorers with 24 points on 10-of-13 shooting at Hofstra (1/24) ... Scored 18 points and set a career high with 13 rebounds at Drexel (2/7) ... Sixth double-double overall and fourth in five games with 18 points and 11 rebounds vs. Towson (2/18).


Prep Career

Played for coach Brad Rerheim ... Three-time ISL All-American ... Had 1,181 points and 784 rebounds in his career, both school records ... Averaged a double-double each of his last three years, including 19 points and 16 rebounds as a senior and 18 points and 13 rebounds as a junior ... First player from Roxbury Latin to play Division I basketball ... Leading rebounder for the Metro Boston/Lena Park AAU team.

Personal

Full name is Corey Lee Cofield ... Son of Gerald Cofield and Kimberly Smith-Cofield ... Born Oct. 17, 1984 in Natick, Mass. ... Majoring in sociology.

COFIELD'S C	areer Stati	STICS														
Season	G-GS	Min-Avg	FG-A	Pct	3FG-A	Pct	FT-A	Pct	OR-DR	Reb-Avg	PF-FO	Α	то	Blk	St	Pts-Avg
2003-04	28-21	782-27.9	126-224	.563	0-0	.000	118-186	.634	72-113	185-6.6	61-0	37	70	9	29	370-13.2
2004-05	29-27	833-28.7	119-248	.480	0-0	.000	144-179	.804	79-121	200-6.9	72-3	26	88	17	21	382-13.2
2005-06	28-15	625-22.3	112-202	.554	0-0	.000	63-92	.685	61-71	132-4.7	56-1	28	57	5	25	287-10.3
Career	85-63	2240-26.4	357-674	.530	0-0	.000	325-457	.711	212-305	517-6.1	189-4	91	215	31	75	1039-12.1



Favorite sport besides basketball: Baseball

Favorite sports movie: Coach Carter

People would be surprised to know I: Know both Latin and Greek

Worst fear: Not being able to provide for my family

When I was younger, I wanted to be: A vet

Who would play me in a movie about my life: Denzel Washington

Best basketball arena/facility I have played in:

Rupp Arena (Kentucky)

Best friend on another college team: Dorian Brown (Jacksonville State)

CD or song currently in my CD player or IPod: "Best Kept Secret" – Jody Breeze

Favorite artist/band: Rick Ross

Favorite Website: PickYourShoes.com

One thing I cannot live without: Family

Summer job I enjoyed the most: Home Depot

Favorite Coach Shaver saying: "Ball club."

Pets:

22

Pit Bull named Dakota and a snake named Patience

RECORDS

2006-07 WILLIAM AND MARY MEN'S BASKETBALL MEDIA GUIDE

SENIOR FORWARD

18

ost-gazet

COREY COFIELD



STAFF



OPPONENTS

MEDIA



-		21	100	31	Re	8					10		κ.	4	ē	
-	201 B	64 . C														
2005	06 Game-by-Ga		taticti.	ee ()	nior)											
Date	Opponent				3FG-A	Pct	FT-A	Pct	0-D	Tot	PF	A	то	в	s	Pts
N18	Maine	23	9-14	.643	0-0	.000	1-4	.250	4-5	9	1	1	2	0	1	19
N19	 Holy Cross 	20	3-7	.429	0-0	.000	7-10	.700	0-5	5	3	0	4	0	0	13
N24	 at Hampton 	24	3-8	.375	0-0	.000	0-0	.000	0-4	4	2	2	1	0	0	6
N26	Campbell	28	3-7	.429	0-0	.000	0-1	.000	1-8	9	3	1	2	0	0	6
N28	at Longwood	28	7-11	.636	0-0	.000	7-8	.875	4-3	7	3	2	3	0	0	21
N20	UNCW	22	4-5	.800	0-0	.000	2-2	1.000	1-2	3	3	2	1	1	2	10
D3	 at Towson 	14	0-2	.000	0-0	.000	2-4	.500	2-2	4	0	0	1	0	0	2
D17	 at UMBC 	15	4-7	.571	0-0	.000	2-2	1.000	0-0	0	4	0	4	0	1	10
D21	UNCG	24	6-6	1.000	0-0	.000	-2	1.000	6-0	6	4	0	0	1	1	14
D27	at Virginia Tech	28	7-10	.700	0-0	.000	0-0	.000	2-4	6	5	2	5	1	0	14
D31	at Richmond	21	3-7	.429	0-0	.000	3-5	.600	-2	6	1	0	2	0	0	9
J5	Drexel	20	0-7	.000	0-0	.000	0-2	.000	2-1	3	1	1	1	0	0	0
J7	at UNCW	19	1-2	.500	0-0	.000	3-4	.750	2-1	3	1	0	2	0	1	5
J12	GMU	19	3-5	.600	0-0	.000	2-2	1.000	1-3	4	1	3	3	0	2	8
J14	at GSU	28	5-10	.500	0-0	.000	2-2	1.000	4-4	8	4	0	1	0	2	12
J19	at VCU	20	3-5	.600	0-0	.000	1-2	.500	1-1	2	2	3	2	1	1	7
J21	• ODU	33	1-3	.333	0-0	.000	0-0	.000	2-2	4	2	2	4	0	0	2
J26	 at GMU 	30	4-8	.500	0-0	.000	3-6	.500	4-1	5	2	2	2	0	2	11
J28	• JMU	22	8-13	.615	0-0	.000	1-2	.500	3-3	6	3	0	2	1	1	17
F2	 at Northeaster 	n 28	7-18	.389	0-0	.000	5-6	.833	6-5	11	0	1	2	0	2	19
F4	• GSU	20	5-6	.833	0-0	.000	5-6	.833	0-3	3	3	3	2	0	2	15
F9	at ODU	21	2-4	.500	0-0	.000	0-0	.000	0-1	1	2	1	1	0	1	4
F11	at JMU	24	5-7	.714	0-0	.000	2-3	.667	3-2	5	2	1	2	0	0	12
F15	Delaware	19	1-2	.500	0-0	.000	1-2	.500	3-3	6	0	0	0	0	0	3
F20	Hofstra	13	4-6	.667	0-0	.000	0-0	.000	1-0	1	0	0	1	0	0	8
F23	at Drexel	14	4-4	1.000	0-0	.000	3-5	.600	0-1	1	1	0	2	0	1	11
F25	VCU	24	3-9	.333	0-0	.000	6-8	.750	1-4	5	2	0	1	0	3	12
M3	vs. VCU (CAA)	24	7-9	.778	0-0	.000	3-4	.750	4-1	5	1	1	4	0	2	17
												-			_	

2004-05 Game-by-Game Statistics (Sophomore)

Date	Opponent	Min	FG-A	Pct	3FG-A	Pct	FT-A	Pct	0-D	Tot	PF	Α	то	В	s	Pts
N19	Hartford	34	7-12	.583	0-0	.000	6-6	1.000	1-5	6	1	2	3	1	0	20
N20	Radford	33	7-9	.778	0-0	.000	10-14	.714	3-7	10	3	0	2	1	2	24
N23	 at Campbell 	21	2-6	.333	0-0	.000	3-4	.750	3-1	4	3	1	1	0	0	7
N28	Virginia Tech	26	3-7	.429	0-0	.000	8-8	1.000	3-4	7	1	0	2	1	0	14
D1	 Longwood 	24	4-6	.667	0-0	.000	0-0	.000	3-5	8	2	1	2	0	0	8
D4	 at ODU 	33	6-10	.600	0-0	.000	1-3	.333	3-5	8	2	1	7	0	1	13
D20	 at UNCG 	25	0-3	.000	0-0	.000	0-0	.000	1-1	2	5	0	0	3	0	0
D22	 at Kentucky 	25	0-4	.000	0-0	.000	0-0	.000	0-6	6	1	1	3	0	1	0
D30	Hampton	26	2-8	.250	0-0	.000	3-5	.600	2-8	10	5	3	4	1	0	7
J2	at UNC	28	6-9	.667	0-0	.000	4-4	1.000	0-2	2	3	0	2	0	0	16
J5	Hofstra	27	1-8	.125	0-0	.000	6-6	1.000	2-3	5	1	0	5	0	0	8
J8	Delaware	30	5-11	.455	0-0	.000	3-3	1.000	4-2	6	4	1	3	0	0	13
J12	 at JMU 	31	3-7	.429	0-0	.000	5-6	.833	1-5	6	1	0	5	2	1	11
J15	at Drexel	25	5-10	.500	0-0	.000	10-12	.833	3-6	9	3	0	1	1	2	20
J19	UNCW	31	3-6	.500	0-0	.000	2-4	.500	3-1	4	3	1	6	0	1	8
J22	•VCU	36	6-10	.600	0-0	.000	10-12	.833	6-6	12	4	1	1	2	2	22
J26	Towson	35	5-6	.833	0-0	.000	9-11	.818	2-4	6	2	3	3	1	3	19
J29	at GMU	26	5-9	.556	0-0	.000	2-3	.667	3-3	6	0	0	3	1	1	12
J31	at Hofstra	16	1-7	.143	0-0	.000	2-2	1.000	2-0	2	4	0	5	0	0	4
F2	Drexel	25	5-12	.417	0-0	.000	0-0	.000	1-6	7	1	0	3	1	0	10
F5	 at Delaware 	25	4-9	.444	0-0	.000	3-4	.750	1-3	4	3	0	2	0	0	11
F9	 at UNCW 	33	7-12	.583	0-0	.000	7-8	.875	7-5	12	4	2	3	0	1	21
F12	• GMU	40	7-13	.538	0-0	.000	5-6	.833	6-3	9	5	3	3	1	1	9
F16	• JMU	31	7-9	.778	0-0	.000	10-11	.909	3-5	8	3	2	4	0	3	24
F19	• ODU	26	2-6	.333	0-0	.000	5-5	1.000	2-6	8	1	1	2	0	1	9
F23	at VCU	27	7-11	.636	0-0	.000	13-16	.813	2-2	4	1	0	1	0	0	27
F26	at Towson	35	2-11	.182	0-0	.000	7-11	.636	4-9	13	2	3	4	0	0	11
M4	• v. JMU (CAA)	28	4-10	.400	0-0	.000	7-11	.636	5-5	10	4	0	5	1	1	15
M5	 v. ODU (CAA) 	31	3-7	.429	0-0	.000	3-4	.750	3-3	6	0	0	3	0	0	9

2003-04 Game-by-Game Statistics (Freshman)

Date	Opponent	Min	FG-A Pct	3FG-A	Pct FT-A	Pct	O-D Tot	PF A	TO B S Pt
N23	Liberty	12	1-2 .500	0-0	.000 0-2	.000	2-1 3	2 1	1 0 2 2
N24	at Radford	6	1-1 1.000	0-0	.000 0-0	.000	0-1 1	0 0	0 0 0 2
N28	v. St.Francis	16	3-6 .500	0-0	.000 2-3	.667	1-2 3	0 0	0 0 0 8
N29	at Geo. Wash.	12	3-3 1.000	0-0	.000 2-2	1.000	2-0 2	2 1	0 0 0 8
D4	UNCW	32	7-11 .636	0-0	.000 3-3	1.000	2-1 3	1 1	2 1 1 17
D6	at VCU	14	1-3 .333	0-0	.000 0-0	.000	1-0 1	2 0	3 0 2 2
D19	Hampton	26	4-7 .571	0-0	.000 5-10	.500	4-1 5	2 3	1 0 2 13
D23	 at VA Tech 	26	2-3 .667	0-0	.000 4-10	.400	2-9 11	3 1	4 0 0 8
D30	 Campbell 	24	6-10 .600	0-0	.000 4-5	.800	3-3 6	4 1	6 1 2 16
J3	 at Pittsburgh 	33	2-7 .286	0-0	.000 0-0	.000	4-2 6	3 1	1 0 3 4
J5	 at Virginia 	30	7-12 .583	0-0	.000 3-8	.375	3-4 7	2 4	0 1 0 17
J7	 at UNCW 	35	7-10 .700	0-0	.000 0-1	.000	2-6 8	3 1	2 0 1 14
J10	• GMU	32	8-11 .727	0-0	.000 6-8	.750	1-1 2	2 0	4 2 1 22
J14	 at Towson 	33	1-6 .167	0-0	.000 3-6	.500	3-6 9	23	2 0 2 5
J17	 Drexel 	33	5-11 .455	0-0	.000 7-10	.700	2-3 5	3 2	5 0 1 17
J21	 at Delaware 	38	7-12 .583	0-0	.000 7-11	.636	2-9 11	1 1	3 0 2 21
J24	 at Hofstra 	31	10-13.769	0-0	.000 4-7	.571	1-6 7	2 0	5 0 1 24
J26	• ODU	33	6-13 .462	0-0	.000 3-5	.600	5-5 10	3 1	3 0 1 15
J28	 at JMU 	31	6-10 .600	0-0	.000 6-8	.750	2-3 5	2 2	
J31	 at GMU 	22	2-4 .500	0-0	.000 0-2	.000	1-5 6	3 1	3 0 0 4
F4	• JMU	35	9-9 1.000	0-0	.000 7-10	.700	4-6 10	4 3	
F7	 at Drexel 	34	5-11 .455	0-0	.000 8-8	1.000		2 0	
F11	 Delaware 	32	1-6 .167	0-0	.000 11-17	.647	2-6 8	3 1	3 1 0 13
F14	 Hofstra 	31	4-8 .500	0-0	.000 5-10	.500	4-9 13	1 0	3 0 2 13
F18	 Towson 	34	5-8 .625	0-0	.000 8-11	.727	7-4 11	14	
F25	 at ODU 	34	5-11 .455	0-0	.000 8-10	.800	2-4 6	3 1	4 0 0 18
F28	• VCU	31	3-7 .429	0-0	.000 3-6	.500	3-4 7	2 3	3 0 1 9
M5	• v. Towson (CA	A) 32	5-9 .556	0-0	.000 9-13	.692	2-4 6	3 1	3 0 0 19

Games started

Adam Payton

ADAM PAYTON

Senior \cdot Guard \cdot 6-3 \cdot 195

BURLINGTON, N.J./THE LAWRENCEVILLE SCHOOL

PAYTON'S CAREER HIGHS

r, two times, most recently at Virginia Tech (12/27/05) 9, two times, most recently at UNCW (1/7/06) 3 at Drexel (2/23/06) apts 4 at Drexel (2/23/06)
3 at Drexel (2/23/06)
4 at Drexel (2/23/06)
7 at Hampton (11/22/05)
9 at Hampton (11/22/05)
7, two times, most recently vs. Campbell (11/26/05)
8 vs. Campbell (11/26/05)
two times, most recently at James Madison (2/11/06)
1, two times, most recently vs. Holy Cross (11/19/05)
33 vs. Drexel (1/5/06)
1

Junior Year (2005-06)

Started 25 of 28 games ... 25 starts ranked second on the team ... Averaged 7.0 points, 2. 5 rebounds, 1.8 assists and 1.6 steals per game ... His steals total topped the Tribe and ranked eighth in the CAA (all games) ... Ranked third on the team in assists with 50 ... Led W&M with a career-high 20 points at Virginia Tech (12/27) ... Hit on 7-of-9 (.778) from the field, including a perfect 5-of-5 from the free throw line against Virginia Tech (12/27) ... Racked in a career-high seven rebounds in back-to-back games against Hampton (11/22) and Campbell (11/26) ... Had an impressive game against Campbell and closed in on a triple-double with 13 points, eight assists and seven rebounds ... The eight assists were a W&M season-high as well as a careerhigh ... Registered a career-high four steals on a pair of occasions at James Madison (2/11) and at Longwood (11/28) ... Turned in a 19-point performance on 7-of-8 (.875) from the field, including a perfect 2-of-2 from three-point range and an unblemished 3-of-3 from the free-throw line ... Knocked down 3-of-4 (.750) from three-point range to go along with a team-high six rebounds at Drexel (2/23).

Redshirt Junior Year (2004-05)

Sat out season per NCAA regulations after transferring from Vanderbilt in the summer of 2004.

Sophomore Year (2003-04 at Vanderbilt)

Played in 29 games with 64 points, 21 rebounds and 22 assists ... Career high eight points on 3-4 shooting to go with four rebounds against Belmont (11/21) ... Scored four points in 12 minutes against eventual national champion Connecticut in the third round of the NCAA Tournament (3/25) ... Seven points on 3-of-3 shooting against Georgia (2/11) ... Two points and career high five rebounds against Appalachian State (12/22).

Freshman Year (2003-04)

Played in 23 games with 29 points, five rebounds and 12 assists ... Season high seven points in just eight minutes against Connecticut (12/1) ... Six points in 16 minutes at Mississippi State (2/5).

Prep Career

Set school scoring record with 1,390 points in just three seasons ... Averaged 22 points, seven rebounds and 3.5 assist per game as a senior ... Named Prep Player of the Year by the Newark Star-Ledger and Trenton Times ... Led team to 18-8 record and Class A state championship as a junior.

Personal

Full name is Adam Karron Payton ... Son of Alton and Dianne Payton ... Born on Feb. 10, 1984 in Trenton, N.J. ... Majoring in psychology.

	ы.
	Mar.
	E
	603
	-

W&M BASKETBALI

PREVIEW

THE TRIBE

Off the Court

fan)

Fat Albert

Above the Rim

playing in Cuba

played in:

to play in:

resembles:

against:

Gilbert Arenas

bounces

Worst fear:

God

Favorite sport aside from basketball:

Women's tennis (big Serena Williams

Favorite cartoon growing up:

Greatest basketball moment:

Kaplan Arena (William and Mary)

Best basketball arena/facility I have

Basketball arena/facility I would like

Just give me a hoop and a ball that

NBA player that my game most

Toughest player I have played

Participate in the running of the bulls

Whatever Jay-Z album I listen to last

I will spend my first paycheck after

Funniest player on the team:

My brother, Alton L. Payton III

Craziest ambition:

Favorite album:

Nicknames: A.P. and And 1

Nathan Mann

college on: A vacation

Favorite sports movie:

PAYTON'S C	GAREER STATIS	STICS														
Season	G-GS	Min-Avg	FG-A	Pct	3FG-A	Pct	FT-A	Pct	OR-DR	Reb-Avg	PF-FO	Α	то	Blk	St	Pts-Avg
2002-03	23-0	179-7.8	10-28	.357	6-12	.500	3-12	.250	0-5	5-0.2	14-0	12	13	0	8	29-1.3
2003-04	29-0	252-8.7	25-46	.543	5-12	.417	9-18	.500	0-21	21-0.7	14-0	22	25	1	8	64-2.2
2005-06	28-26	675-24.1	70-145	.483	14-30	.467	42-63	.667	23-48	71-2.5	41-1	50	53	1	45	196-7.0
Career	80-26	1106-13.8	105-219	.479	25-54	.463	54-93	.581	23-74	97-1.2	69-1	84	91	2	61	289-3.6

24

18

ADAM PAYTON

PREVIEW

STAFF

THE TRIBE

OPPONENTS

2005-06 REVIEW

HISTORY

RECORDS

THE COLLEGE

MEDIA

2 644







Date N18	Opponent Maine	Min 20	FG-A 0-2	Pct .000	3FG-A 0-0	Pct FT-A .000 3-6	Pct .500	0-D Tot 1-2 3		ато з 1	D B 0	5 Pts 1 3
N19	Holy Cross	20	1-2	.500	0-0	.000 3-8	.000	0-1 1		1 2		2 2
N22	 at Hampton 	30	5-6	.833	1-1	1.000 7-9	.778	2-5 7		32		3 18
N26	 Campbell 	31	4-7	.571	0-0	.000 5-8	.625	3-4 7		85		3 13
N28	at Longwood	24	7-8	.875	2-2	1.000 -3	1.000	1-2 3		1 2		4 19
N30	• UNCW	25 19	4-4	1.000	1-1	1.000 1-2	.500	2-1 3		21 03		1 10
D3 D17	at Towson at UMBC	24	2-6 3-7	.333	0-0	.000 1-1	1.000	2-0 2 0-2 2		03 31	0	0 5
D21	• UNCG	30	3-7	.375	0-0	.000 0-2	.000	1-0 1		3 5		2 6
D27	at Virginia Tech		7-9	.778	1-2	.500 5-5	1.000	1-2 3		0 2		3 20
D31	• at Richmond	31	3-7	.429	0-1	.000 2-4	.500	0-4 4		0 0		3 8
J5	Drexel	33	4-6	.667	0-0	.000 1-2	.500	0-1 1		1 3		2 9
J7	 at UNCW 	30	2-9	.222	0-1	.000 0-1	.000	1-3 4	3	36	0	3 4
J12	• GMU	22	2-5	.400	1-3	.333 1-2	.500	1-0 1	1	02	0	2 6
J14	 at GSU 	22	2-3	.667	0-0	.000 3-6	.500	3-1 4		13		0 7
J19	 at VCU 	26	1-2	.500	0-1	.000 2-2	1.000	0-4 4		30		3 4
J21	• ODU	25	2-5	.400	0-1	.000 1-2	.500	0-0 0		2 0		0 5
J26	at GMU	7	2-5	.400	1-2	.500 0-0	.000	0-1 1		2 0		2 5
J28 F2	JMU at Northeaster	23	2-4 2-3	.500	0-1	.000 0-0 .000 0-0	.000	2-1 3 0-0 0		2 1 1 0	0	1 4
F4	• GSU	21	1-3	.333	0-0	.000 2-2	1.000	0-0 0		3 2		1 4
F9	• at ODU	25	2-4	.500	1-2	.500 2-2	1.000	0-2 2		1 1	0	1 7
F11	at JMU	22	1-6	.167	0-1	.000 1-2	.500	2-0 2		0 1	0	4 3
F15	 Delaware 	18	2-8	.250	0-1	.000 0-0	.000	0-1 1	0	0 1	0	2 4
F20	 Hofstra 	20	0-3	.000	0-0	.000 0-0	.000	1-0 1	0	24	0	0 0
F23	 at Drexel 	26	3-7	.429	3-4	.750 0-0	.000	0-6 6		34	0	19
F25	VCU	20	2-3	.667	1-1	1.000 0-0	.000	0-2 2		21	0	0 5
M3	vs. VCU (CAA)	14	1-3	.333	1-2	.500 0-0	.000	0-0 0	0	0 0	0	03
2002	04 Game by Ga		tatisti.	cc (So	nhome	are)						
Date	04 Game-by-Ga Opponent		FG-A		3FG-A	Pct FT-A	Pct	O-D Tot	PF	А ТО	ΣВ	S Pts
N21	at Belmont	14	3-4	.750	2-3	.667 0-0	.000	0-4 4		0 1	0	0 8
N24	Indiana	3	1-1	1.000	0-0	.000 0-2	.000	0-1 14		0 0		0 2
N29	UT-Martin	16	1-4	.250	0-2	.000 2-4	.500	0-1 1	1	3 0	0	14
D3	IUPUI	4	1-1	1.000	0-0	.000 0-0	.000	0-0 0		01		0 2
D6	Michigan	15	1-2	.500	1-1	1.000 0-0	.000	0-0 0		2 0		0 3
D10	Tennessee State		1-2	.500	0-0	.000 1-2	.500	0-0 0		1 3		0 3
D13 D20	Tennessee Tech Wofford	11 18	2-2	1.000	1-1	1.000 0-0	.000	0-0 0		21 34		2 5 0 4
D20	Appalachian Sta		1-2	.500	0-0	.000 2-3	.000	0-5 5		1 0		0 4
D30	Lehigh	16	1-3	.333	0-0	.000 0-1	.000	0-0 0		2 0		1 2
J3	Texas Christian	15	0-3	.000	0-2	.000 4-4	1.000	0-2 2		1 1	0	0 4
J7	Auburn	6	1-2	.500	0-1	.000 0-0	.000	0-2 2	1	20	0	0 2
J10	at Kentucky	11	1-3	.333	0-0	.000 0-0	.000	0-1 1		1 1		0 2
J14	at Tennessee	2	0-0	.000	0-0	.000 0-0	.000	0-0 0		0 0		0 0
J17	Florida	4	0-1	.000	0-1	.000 0-0	.000	0-0 0		0 0		0 0
J24 J28	at Arkansas South Carolina	1	0-0	3.00	0-0	.000 0-0 .000 0-0	.000	0-0 0		00		0 0
J31	Kentucky	11	0-0	.000	0-0	.000 0-0	.000	0-2 2		0 0		0 0
F7	at Florida	2	0-0	.000	0-0	.000 0-0	.000	0-0 0		0 0		0 0
F11	Georgia	14	3-3	1.000	1-1	1.000 0-0	.000	0-0 0		0 5		1 7
F14	at South Carolir	na 5	0-1	.000	0-0	.000 0-0	.000	0-1 1	0	0 1	0	0 0
F18	at Alabama					DNP						
F21	Louisiana State	6	2-3	.667	0-0	.000 0-0	.000	0-0 0		0 0		1 4
F25	at Mississippi	1	0-0	.000	0-0	.000 0-0	.000	0-0 0		0 0		0 0
F28 M3	Mississippi State Tennessee	e 2	0-0	.000	0-0	.000 0-0 DNP	.000	0-0 0	0	0 1	0	0 0
M6	at Georgia	9	1-1	1.000	0-0	.000 0-0	.000	0-0 0	1	1 2	0	1 2
M11	v. Ole Miss. (SEC		1-2	.500	0-0	.000 0-0	.000	0-1 1		2 2		1 2
M12	v. Mississippi St		EC)			DNP						
M13	v. Florida (SEC)	1	0-0	.000	0-0	.000 0-0	.000	0-0 0	0	0 0	0	0 0
M19	v. W. Mich. (NIT)		1-1	1.000	0-0	.000 0-0	.000	0-0 0	0	0 1	0	0 2
M21	v. NC State (NIT)					DNP						
M25	v. UConn (NIT)	12	2-2	1.000	0-0	.000 0-0	.000	0-1 1	1	1 1	0	0 4
2002-	03 Game-by-Ga	me S	tatisti	cs (Fre	shmar)						
Date			FG-A		3FG-A	Pct FT-A	Pct	O-D Tot	PF	A TO	ΟВ	S Pts
F7	 at Drexel 	34	5-11	.455	0-0	.000 8-8	1.000	5-8 13		03		1 18
N22	SE Louisiana	13	2-4	.500	0-0	.000 0-0	.000	0-0 0		02		14
N24	Alabama A&M	12	0-3	.000	0-2	.000 0-0	.000	0-0 0		3 3		0 0
N26	Georgia Southe		0-1	.000	0-0	.000 1-3	.333	0-1 1		2 1		0 1
D1 D4	Connecticut	8	2-2	1.000	1-1	1.000 2-2	1.000	0-2 2		0 0		0 7
D4 D7	East Tenn. State Tulane	5	0-1	.000	0-1 0-1	.000 0-0 .000 0-0	.000	0-1 1		20 00		0 0
D9	at Indiana	5	0-1	.000	0-0	.000 0-0	.000	0-0 0		1 0		0 0
D15	High Point	7	1-2	.500	1-1	1.000 0-0	.000	0-0 0		0 0		1 3
	at Michigan	12	1-1	1.000	1-1	1.000 0-0	.000	0-0 0		0 0		2 3
			0-2	.000	0-1	.000 0-0	.000	0-0 0	1.	21	0	0 0
D21	at Notre Dame	11		.000	0-1	.000 0-0	.000	0-0 0	0	0 0	0	0 0
D21 D30	at Notre Dame Coll. of Charlesto		0-1			DNP	-					
D21 D30 J2 J8	Coll. of Charlesto at Auburn	on 3	5.00		1.1			0-0 0	0	01	0	0 0
D21 D30 J2 J8 J11	Coll. of Charlesto at Auburn Alabama	on 3 3	0-0	.000	0-0	.000 0-0	.000					
D21 D30 J2 J8 J11 J14	Coll. of Charlesto at Auburn Alabama Kentucky	on 3 3 6	0-0 0-1	.000	0-0	.000 0-0 .000 0-2	.000	0-0 0	1	1 1		0 0
D21 D30 J2 J8 J11 J14 J18	Coll. of Charlesto at Auburn Alabama Kentucky at Tennessee	on 3 3 6 7	0-0 0-1 0-1	.000. .000	0-0 0-0	.000 0-0 .000 0-2 .000 0-0	.000 .000	0-0 0 0-1 1	1	01	0	2 0
D21 D30 J2 J8 J11 J14 J18 J29	Coll. of Charlesto at Auburn Alabama Kentucky at Tennessee Georgia	on 3 3 6 7 3	0-0 0-1 0-1 0-0	.000 .000 .000	0-0 0-0 0-0	.000 0-0 .000 0-2 .000 0-0 .000 0-0	.000 .000 .000	0-0 0 0-1 1 0-0 0	1 0 1	0 1 0 0	0	2 0 0 0
D21 D30 J2 J8 J11 J14 J18 J29 F1	Coll. of Charlesto at Auburn Alabama Kentucky at Tennessee Georgia Mississippi	on 3 3 6 7 3 4	0-0 0-1 0-1 0-0 0-0	.000 .000 .000 .000	0-0 0-0 0-0 0-0	.000 0-0 .000 0-2 .000 0-0 .000 0-0 .000 0-0	.000 .000 .000 .000	0-0 0 0-1 1 0-0 0 0-0 0	1 0 1	0 1 0 0 0 0	0 0 0	2 0 0 0 0 0
D21 D30 J2 J8 J11 J14 J18 J29 F1 F5	Coll. of Charlesto at Auburn Alabama Kentucky at Tennessee Georgia Mississisppi at Mississippi St	on 3 3 6 7 3 4	0-0 0-1 0-1 0-0 0-0 2-3	.000 .000 .000 .000 .667	0-0 0-0 0-0 0-0 2-2	.000 0-0 .000 0-2 .000 0-0 .000 0-0 .000 0-0 .000 0-0 .000 0-0	.000 .000 .000 .000 .000	0-0 0 0-1 1 0-0 0 0-0 0 0-0 0	1 0 1 1 1	0 1 0 0 0 0	0 0 0	2 0 0 0 0 0 1 6
D21 D30 J2 J8 J11 J14 J18 J29 F1 F5 F8	Coll. of Charlesto at Auburn Alabama Kentucky at Tennessee Georgia Mississippi at Mississippi St South Carolina	on 3 3 6 7 3 4 4 5. 16 6	0-0 0-1 0-1 0-0 0-0 2-3 1-1	.000 .000 .000 .000 .667 1.000	0-0 0-0 0-0 2-2 0-0	.000 0-0 .000 0-2 .000 0-0 .000 0-0 .000 0-0 .000 0-0 .000 0-1 .000 0-1	.000 .000 .000 .000 .000	0-0 0 0-1 1 0-0 0 0-0 0 0-0 0 0-0 0 0-0 0	1 0 1 1 1 2	0 1 0 0 0 0 0 0 0 0	0 0 0 0	2 0 0 0 1 6 1 2
D21 D30 J2 J8 J11 J14 J18 J29 F1 F5 F8 F12 F15	Coll. of Charlesto at Auburn Alabama Kentucky at Tennessee Georgia Mississisppi at Mississippi St	on 3 3 6 7 3 4 4 :. 16	0-0 0-1 0-1 0-0 0-0 2-3	.000 .000 .000 .000 .667	0-0 0-0 0-0 0-0 2-2	.000 0-0 .000 0-2 .000 0-0 .000 0-0 .000 0-0 .000 0-0 .000 0-1 .000 0-1 .000 0-0 .000 0-0 .000 0-1 .000 0-0 .000 0-0	.000 .000 .000 .000 .000	0-0 0 0-1 1 0-0 0 0-0 0 0-0 0	1 0 1 1 1 2 0	0 1 0 0 0 0	0 0 0 0 0	2 0 0 0 0 0 1 6
D21 D30 J2 J8 J11 J14 J18 J29 F1 F5 F8 F12 F15 F15 F12 F15 F22	Coll. of Charlesto at Auburn Alabama Kentucky at Tennessee Georgia Mississippi at Mississippi St South Carolina at LSU	on 3 3 6 7 3 4 5. 16 6 7	0-0 0-1 0-1 0-0 0-0 2-3 1-1 0-0	.000 .000 .000 .667 1.000 .000	0-0 0-0 0-0 2-2 0-0 0-0	.000 0-0 .000 0-2 .000 0-0 .000 0-0 .000 0-0 .000 0-0 .000 0-1 .000 0-1 .000 0-1 .000 0-0 .000 0-0 .000 0-0 .000 0-0 .000 0-0 .000 0-0	.000 .000 .000 .000 .000 .000	O-O O O-1 1 O-O 0	1 0 1 1 1 2 0	0 1 0 0 0 0 0 0 0 0 0 1	0 0 0 0 0	2 0 0 0 1 6 1 2 0 0
D21 D30 J2 J8 J11 J14 J18 J29 F1 F5 F8 F12 F15 F12 F15 F12 F15 F22 F26	Coll. of Charlesto at Auburn Alabama Kentucky at Tennessee Georgia Mississippi St South Carolina at LSU at Georgia Florida Arkansas	on 3 3 6 7 3 4 4 . 16 6 7 3	0-0 0-1 0-0 0-0 2-3 1-1 0-0 0-0	.000 .000 .000 .667 1.000 .000	0-0 0-0 0-0 2-2 0-0 0-0 0-0	.000 0-0 .000 0-2 .000 0-0 .000 0-0 .000 0-0 .000 0-0 .000 0-1 .000 0-1 .000 0-0 .000 0-0 .000 0-0 .000 0-0 .000 0-0 .000 DNP DNP DNP	.000 .000 .000 .000 .000 .000 .000	0-0 0 0-1 1 0-0 0 0-0 0 0-0 0 0-0 0 0-0 0 0-0 0 0-0 0 0-0 0	1 0 1 1 2 0 0	0 1 0 0 0 0 0 0 0 0 0 0 0 1 0 0	0 0 0 0 0	2 0 0 0 1 6 1 2 0 0 0 0
D21 D30 J2 J8 J11 J14 J18 J29 F1 F5 F8 F12 F15 F22 F26 M1	Coll. of Charlesto at Auburn Alabama Kentucky at Tennessee Georgia Mississippi St South Carolina at LSU at Georgia Florida Arkansas at South Carolin	on 3 3 6 7 3 4 3 4 5. 16 6 7 3 3	0-0 0-1 0-0 2-3 1-1 0-0 0-0 0-0	.000 .000 .000 .667 1.000 .000 .000 1.000	0-0 0-0 0-0 2-2 0-0 0-0 0-0 0-0 1-1	.000 0-0 .000 0-2 .000 0-0 .000 0-0 .000 0-0 .000 0-1 .000 0-1 .000 0-1 .000 0-1 .000 0-1 .000 0-0 .000 0-0 .000 0-0 .000 0-0 .000 DNP 1.000 0-0	.000 .000 .000 .000 .000 .000 .000	0-0 0 0-1 1 0-0 0 0-0 0 0-0 0 0-0 0 0-0 0 0-0 0 0-0 0 0-0 0 0-0 0 0-0 0 0-0 0	1 0 1 1 2 0 0 0	0 1 0 0 0 0 0 0 0 0 0 0 0 1 0 0	0 0 0 0 0	2 0 0 0 1 6 1 2 0 0 0 0 0 0
D21 D30 J2 J8 J11 J14 J18 J29 F1 F5 F8 F12 F15 F8 F12 F15 F22 F26 M1 M5	Coll. of Charlesto at Auburn Alabama Kentucky at Tennessee Georgia Mississippi St South Carolina at LSU at Georgia Florida Arkansas at South Carolin at Kentucky	on 3 3 6 7 3 4 4 3 4 5 16 6 7 3 3 11	0-0 0-1 0-0 0-0 2-3 1-1 0-0 0-0 1-1 1-1 0-0	.000 .000 .000 .667 1.000 .000 .000 1.000 .000	0-0 0-0 0-0 2-2 0-0 0-0 0-0 0-0 0-0 1-1 0-0	.000 0-0 .000 0-2 .000 0-0 .000 0-0 .000 0-0 .000 0-1 .000 0-1 .000 0-1 .000 0-1 .000 0-1 .000 0-1 .000 0-0 .000 0-0 .000 0-0 .000 0-0 .000 0-0 .000 0-0 .000 0-0	.000 .000 .000 .000 .000 .000 .000 .00	0-0 0 0-1 1 0-0 0 0-0 0 0-0 0 0-0 0 0-0 0 0-0 0 0-0 0 0-0 0 0-0 0 0-0 0 0-0 0	1 0 1 1 2 0 0 0	0 1 0 0 0 0 0 0 0 0 0 1 0 0 0 1 1 1	0 0 0 0 0 0	2 0 0 0 1 6 1 2 0 0 0 0 0 0 0 0
D21 D30 J2 J8 J11 J14 J18 J29 F1 F5 F8 F12 F15 F22 F15 F22 F26 M1 M5 M8	Coll. of Charlesto at Auburn Alabama Kentucky at Tennessee Georgia Mississippi at Mississippi St South Carolina at LSU at Georgia Florida Arkansas at South Carolir at Kentucky Tennessee	on 3 3 6 7 3 4 16 6 7 3 16 16 16 16 16 18	0-0 0-1 0-0 2-3 1-1 0-0 0-0 0-0	.000 .000 .000 .667 1.000 .000 .000 1.000	0-0 0-0 0-0 2-2 0-0 0-0 0-0 0-0 1-1	.000 0-0 .000 0-2 .000 0-0 .000 0-0 .000 0-0 .000 0-1 .000 0-1 .000 0-1 .000 0-0 .000 0-0 .000 0-0 .000 0-0 .000 0-0 .000 0-0 .000 0-1 .000 0-1 .000 0-1 .000 0-2	.000 .000 .000 .000 .000 .000 .000	0-0 0 0-1 1 0-0 0 0-0 0 0-0 0 0-0 0 0-0 0 0-0 0 0-0 0 0-0 0 0-0 0 0-0 0 0-0 0	1 0 1 1 2 0 0 0	0 1 0 0 0 0 0 0 0 0 0 0 0 1 0 0	0 0 0 0 0 0	2 0 0 0 1 6 1 2 0 0 0 0 0 0
D21 D30 J2 J8 J11 J14 J18 J29 F1 F5 F8 F12 F15 F22 F26 M1 M5 M8 M13	Coll. of Charlesto at Auburn Alabama Kentucky at Tennessee Georgia Mississippi S at Mississippi St South Carolina at LSU at Georgia Florida Arkansas at South Carolin at Kentucky Tennessee v. Alabama (SEC	on 3 3 6 7 3 4 4 5 7 3 16 6 7 3 10 8 11 8 2)	0-0 0-1 0-0 0-0 2-3 1-1 0-0 0-0 1-1 1-1 0-0	.000 .000 .000 .667 1.000 .000 .000 1.000 .000	0-0 0-0 0-0 2-2 0-0 0-0 0-0 0-0 0-0 1-1 0-0	.000 0-0 .000 0-2 .000 0-0 .000 0-0 1.000 0-1 .000 0-1 .000 0-0 .000 0-0 DNP DNP 1.000 0-0 .000 0-0 .000 0-1 .000 0-2 DNP	.000 .000 .000 .000 .000 .000 .000 .00	0-0 0 0-1 1 0-0 0 0-0 0 0-0 0 0-0 0 0-0 0 0-0 0 0-0 0 0-0 0 0-0 0 0-0 0 0-0 0	1 0 1 1 2 0 0 0	0 1 0 0 0 0 0 0 0 0 0 1 0 0 0 1 1 1	0 0 0 0 0 0	2 0 0 0 1 6 1 2 0 0 0 0 0 0 0 0
D21 D30 J2 J8 J11 J14 J18 J29 F1 F5 F8 F12 F15 F22 F15 F22 F26 M1 M5 M8	Coll. of Charlesto at Auburn Alabama Kentucky at Tennessee Georgia Mississippi at Mississippi St South Carolina at LSU at Georgia Florida Arkansas at South Carolir at Kentucky Tennessee	on 3 3 6 7 3 4 4 5 7 3 16 6 7 3 10 8 11 8 2)	0-0 0-1 0-0 0-0 2-3 1-1 0-0 0-0 1-1 1-1 0-0	.000 .000 .000 .667 1.000 .000 .000 1.000 .000	0-0 0-0 0-0 2-2 0-0 0-0 0-0 0-0 0-0 1-1 0-0	.000 0-0 .000 0-2 .000 0-0 .000 0-0 .000 0-0 .000 0-1 .000 0-1 .000 0-1 .000 0-0 .000 0-0 .000 0-0 .000 0-0 .000 0-0 .000 0-0 .000 0-1 .000 0-1 .000 0-1 .000 0-2	.000 .000 .000 .000 .000 .000 .000 .00	0-0 0 0-1 1 0-0 0 0-0 0 0-0 0 0-0 0 0-0 0 0-0 0 0-0 0 0-0 0 0-0 0 0-0 0 0-0 0	1 0 1 1 2 0 0 0	0 1 0 0 0 0 0 0 0 0 0 1 0 0 0 1 1 1	0 0 0 0 0 0	2 0 0 0 1 6 1 2 0 0 0 0 0 0 0 0 0 3 0 0

2006-07 WILLIAM AND MARY MEN'S BASKETBALL MEDIA GUIDE

Adam Trumbower

ADAM TRUMBOWER Senior • Guard • 6-3 • 190

ROANOKE, VA./CAVE SPRING

TRUMBOWER'S CAREER HIGHS

Points	8, two times, most recently vs. Campbell (12/30/03)
Field Goals	3, two times, most recently vs. Campbell (12/30/03)
Field Goal Attempts	7, two times, most recently vs. Campbell (12/30/03)
Three-Point Field Goals	2, three times, most recently at UNCG (12/20/04)
Three-Point Field Goal Attem	6 at Radford (11/24/03)
Free Throws	5 at Virginia Tech (12/23/03)
Free Throw Attempts	6 at Virginia Tech (12/23/03)
Rebounds	7 at Radford (11/24/03)
Assists	5 at Delaware (1/21/04)
Steals	2 at Drexel (2/7/04)
Blocked Shots	1, two times, most recently vs. Drexel (2/2/05)
Minutes	36 at Delaware (1/21/04)

Junior Year (2005-06)

Played in 21 contests, averaging five minutes per game ... Finished season with averages of 0.6 points, 0.3 rebounds and 0.2 assists per game ... Shot .778 (7-of-9) from the free throw line ... Scored a season-high seven points vs. Virginia Commonwealth (1/19) in a season-high 16 minutes ... Knocked down his lone three-point field goal of the season against the Rams ... Recorded four points in the Tribe's season-opening victory over Maine (11/18) ... Had season bests of two rebounds at Towson (12/3) and two assists vs. Delaware (2/15) ... Registered steals against Delaware (2/15), Georgia State (2/4) and at Virginia Commonwealth (1/19).

Sophomore Year (2004-05)

Played in 15 games, scoring 26 points ... Started and played a season-high 16 minutes at Hofstra (1/31), finishing with five points and two assists ... Scored a season-high six points at UNC Greensboro (12/20) ... Not available to play against No. 8 Kentucky (12/22) after suffering a concussion at UNCG ... Four points and three rebounds in six minutes at Delaware (2/5).

Freshman Year (2003-04)

Played all 28 games, including two starts ... First walk-on to start for W&M since 1996-97 ... Scored 63 points with 42 rebounds and 36 assists ... Scored the game-tying three pointer with 2.8 seconds left in regulation against UNCW (12/4), his only points of the game ... Eight points and seven rebounds off the bench at Radford (11/24) ... Tied a career-high with eight points and had three assists against Campbell (12/30) ... Set a career high with five assists in start at Delaware (1/21) ... Five points and three rebounds at No. 15 Pittsburgh (1/3) ... Seven points and two assists at Virginia Tech (12/23) ... Played 25 minutes with six points, three rebounds and two assists against Liberty (11/23) in his first career game.

Prep Career

Played four years for coach Billy Hicks, where he was teammates with current Orlando Magic player and the ACC's all-time leading scoers J.J. Redick, who played collegiately at Duke ... Averaged 18.8 points per game as a senior, as he helped lead his team to the state Group AA title game ... Roanoke Metro Player of the Year, first team all-state, all-region and all-district ... Selected to Blue Ridge District All-Tournament team ... Cave Spring Athlete of the Year ... Wendy's High School Heisman nominee ... Team won AAA state championship his junior year ... Class valedictorian with a 4.0 GPA ... Named "Knight," his high school's highest honor.

Personal

Full name is Adam Richard Trumbower ... Son of David and Vicki Trumbower ... Born Dec. 10, 1984 in Salem, Va. ... Father played baseball and basketball at Hampden-Sydney, where he still holds the career rebounding record (1,324) and is the school's ninth-leading scorer (1,386) ... Brother, David, played baseball at Longwood ... Member of FCA, Finance Academy, National Society of Collegiate Scholars and Student Athletic Advisory Committee ... Enjoys playing poker and listening to country music ... Majoring in finance and plans to pursue a career in investment banking after graduation.

PF-FO

32-0

5-0

13-0

50-0

то

28

43

Blk

Pts-Avg

63-2.3

26-1.2

12-06

101-1.6

TRUMBOWE	r's Career S	STATISTICS								
Season	G-GS	Min-Avg	FG-A	Pct	3FG-A	Pct	FT-A	Pct	OR-DR	Reb-Avg
2003-04	28-2	482-17.2	19-74	.257	9-55	.164	16-24	.667	14-28	42-1.5
2004-05	15-1	90-6.0	6-18	.333	3-10	.300	11-11	1.000	4-10	14-0.9
2005-06	21-0	106-5.0	2-18	.111	1-9	.111	7-9	.778	2-5	7-0.3
Career	64-3	678-10.6	27-110	.245	13-74	.176	34-44	.773	20-43	63-1.0

Off the Court

Grey's Anatomy

Eagles fan

to play in:

against:

Ebay.com

past summer

Shaver:

Bible

Craziest ambition:

Favorite Website:

A weatherman

Career aspirations:

junior year of high school

The Palestra (Philadelphia, Pa.)

Toughest player I have played

Chris Paul (New Orleans Hornets)

To own the Philadelphia Eagles

One thing I cannot live without:

Summer job I enjoyed the most:

Summer job I disliked the most:

Dedicated, inspiring, motivated

Three words that best describe Coach

Umpiring in high school

My internship at Goldman Sachs this

Favorite TV show:

Last good book I read:

Mere Christianity by C.S. Lewis

People would be surprised to know I:

Am a diehard Philadelphia Phillies and

When I was younger, I wanted to be:

Work for Goldman Sachs in New York Greatest basketball moment:

Winning the state championships my

Basketball arena/facility I would like

W&M BASKETBALI

PREVIEW

STAFF

RECORDS

THE COLLEGI

MEDIA

180







Adam Trumbower

PREVIEW

STAFF

2.44

Date	Opponent	Min	FG-A	Pct	3FG-A	Pct	FT-A	Pct	O-D	Tot	PF	Α	то	в	s	Pts
N18	Maine	11	1-3	.333	0-0	.000	2-2	1.000	0-0	0	1	0	0	0	0	4
N19	Holy Cross	1	0-2	.000	0-1	.000	0-0	.000	1-0	1	0	0	0	0	0	0
N22	at Hampton						DNP									
N26	Campbell	2	0-0	.000	0-0	.000	0-0	.000	0-0	0	1	0	1	0	0	0
N28	at Longwood						DNP									
N30	UNCW						DNP									
D3	at Towson	11	0-3	.000	0-2	.000	0-0	.000	1-1	2	1	0	2	0	0	0
D17	at UMBC	1	0-1	.000	0-1	.000	0-0	.000	0-0	0	1	0	0	0	0	0
D21	UNCG						DNP									
D27	at Virginia Tech	1	0-0	.000	0-0	.000	0-0	.000	0-0	0	0	0	0	0	0	0
D31	at Richmond	3	0-0	.000	0-0	.000	0-0	.000	0-0	0	1	0	0	0	0	0
J5	Drexel						DNP									
J7	at UNCW	1	0-0	.000	0-0	.000	0-0	.000	0-0	0	0	0	0	0	0	0
J12	GMU	8	0-1	.000	0-1	.000	0-0	.000	0-0	0	1	0	1	0	0	0
J14	at GSU			101			DNP									
J19	at VCU	16	1-2	.500	1-2	.500	4-5	.800	0-1	1	1	0	1	0	1	7
J21	ODU	4	0-0	.000	0-0	.000	0-0	.000	0-0	0	2	0	0	0	0	0
J26	at GMU	4	0-0	.000	0-0	.000	0-0	.000	0-0	0	1	1	0	0	0	0
J28	JMU	7	0-2	.000	0-1	.000	0-0	.000	0-1	1	1	1	0	0	0	0
F2	at Northeastern	3	0-1	.000	0-1	.000	0-0	.000	0-0	0	0	0	0	0	0	0
F4	GSU	1	0-0	.000	0-0	.000	1-2	.500	0-0	0	0	0	0	0	1	1
F9	at ODU	6	0-0	.000	0-0	.000	0-0	.000	0-0	0	0	1	1	0	0	0
F11	at JMU	2	0-0	.000	0-0	.000	0-0	.000	0-0	0	1	0	0	0	0	0
F15	Delaware	12	0-3	.000	0-0	.000	0-0	.000	0-1	1	0	2	1	0	1	0
F20	Hofstra	6	0-0	.000	0-0	.000	0-0	.000	0-0	0	1	0	0	0	0	0
F23	at Drexel	5	0-0	.000	0-0	.000	0-0	.000	0-1	1	0	0	1	0	0	0
F25	VCU	1	0-0	.000	0-0	.000	0-0	.000	0-0	0	0	0	0	0	0	0
M3	vs. VCU (CAA)						DNP								-	

Date	Opponent				3FG-A		FT-A	Pct	O-D	Tot	PF	Α	то	В	s	Pts
N19	Hartford	100	-				DNP									
N20	Radford	-					DNP									
N23	at Campbell	9	0-0	.000	0-0	.000	3-3	1.000	0-1	1	0	0	0	0	0	3
N28	Virginia Tech	2	0-0	.000	0-0	.000	0-0	.000	0-1	1	0	0	0	0	0	0
D1	Longwood	3	0-1	.000	0-1	.000	0-0	.000	0-1	1	1	0	0	0	0	0
D4	at ODU						DNP									
D20	at UNCG	10	2-3	.667	2-3	.667	0-0	.000	0-1	1	0	1	2	0	1	6
D22	at Kentucky	51					DNP									
D30	Hampton						DNP									
J2	at UNC	4	0-3	.000	0-2	.000	0-0	.000	2-0	2	0	1	0	0	0	0
J5	Hofstra						DNP									
J8	Delaware						DNP									
J12	at JMU	7	0-0	.000	0-0	.000	0-0	.000	0-0	1	0	0	0	0	0	0
J15	at Drexel	4	0-0	.000	0-0	.000	0-0	.000	0-0	0	0	0	0	0	0	0
J19	UNCW		· · · · ·				DNP									
J22	VCU						DNP									
J26	Towson						DNP									
J29	at GMU	9	1-2	.500	0-1	.000	2-2	1.000	0-0	0	1	1	0	0	0	4
J31	 at Hofstra 	16	2-3	.667	1-2	.500	0-0	.000	0-0	0	0	2	2	0	1	5
F2	Drexel	5	0-1	.000	0-0	.000	0-0	.000	1-1	2	0	0	0	1	0	0
F5	at Delaware	6	1-3	.333	0-1	.000	2-2	1.000	1-2	3	1	1	0	0	0	4
F9	at UNCW						DNP									
F12	GMU						DNP									
F16	JMU	5	0-0	.000	0-0	.000	2-2	1.000	0-0	0	1	0	0	0	0	2
F19	ODU						DNP									
F23	at VCU	6	0-1	.000	0-0	.000	2-2	1.000	0-2	2	0	0	2	0	0	2
F26	at Towson						DNP									
M4	v. JMU (CAA)	1	0-0	.000	0-0	.000	0-0	.000	0-0	0	0	0	0	0	0	0
M5	v. ODU (CAA)	3	0-1	.000	0-0	.000	0-0	.000	0-1	1	0	0	1	0	1	0

2003-04 Game-by-Game Statistics (Freshman)

Date	Opponent	Min			3FG-A		T-A	Pct	0-D	Tot	PF	Δ	то	R	5	Dte
N23	Liberty	25	2-4	.500	2-4		0-0	.000	0-3	3	2	2	2	0	0	6
N24	at Radford	20	3-7	.429	2-6		0-0	.000	4-3	7	2	1	1	0	1	8
N28	v. St. Francis	16	0-1	.000	0-1		1-2	.500	0-2	2	1	1	3	0	0	1
N29	at Geo. Wash.	16	0-3	.000	0-3		0-0	.000	1-3	4	1	1	0	0	0	0
D4	UNCW	20	1-6	.167	1-5		0-0	.000	0-2	2	3	1	1	0	0	3
D4	at VCU	19	0-2	.000	0-2		0-0	.000	0-1	1	2	0	0	0	0	0
D19	Hampton	23	0-2	.000	0-1		0-0	.000	0-2	2	2	2	1	0	0	0
D23	at VA Tech	23	1-5	.200	0-3		5-6	.833	1-0	1	1	2	1	0	1	7
D30	Campbell	22	3-7	.429	0-4		2-3	.667	0-1	1	1	3	3	0	0	8
J3	at Pittsburgh	23	2-3	.667	1-2		0-0	.000	1-2	3	0	1	0	0	0	5
J5	at Virginia	20	1-4	.250	0-2		1-2	.500	0-4	4	0	0	0	0	0	3
J7	at UNCW	16	0-2	.000	0-1		0-1	.000	0-0	0	0	1	1	0	0	0
J10	GMU	13	1-1	1.000			1-2	.500	1-0	1	1	0	0	0	0	4
J14	at Towson	9	1-3	.333	0-2		0-0	.000	0-0	0	1	0	1	1	0	2
J17	Drexel	24	0-0	.000	0-0		2-2	1.000	1-1	2	2	2	0	0	0	2
J21	at Delaware	36	0-5	.000	0-4		1-2	.500	0-0	0	2	5	2	0	0	1
J24	at Hofstra	21	0-5	.000	0-2	.000	1-2	.500	0-0	0	2	3	1	0	1	1
J26	ODU	10	1-2	.500	1-2	.500	0-0	.000	1-1	2	1	1	1	0	0	3
J28	at JMU	20	0-1	.000	0-1	.000	2-2	1.000	1-1	2	1	1	0	0	0	2
J31	at GMU	18	1-2	.500	0-1	.000	0-0	.000	1-0	1	1	1	0	0	0	2
F4	JMU	15	0-0	.000	0-0	.000	0-0	.000	0-1	1	1	2	1	0	0	0
F7	at Drexel	21	0-3	.000	0-3	.000	0-0	.000	1-1	2	3	2	3	0	2	0
F11	Delaware	15	1-2	.500	0-1	.000	0-0	.000	1-0	1	1	2	2	0	0	2
F14	Hofstra	9	0-0	.000	0-0	.000	0-0	.000	0-0	0	1	1	1	0	0	0
F18	Towson	4	0-0	.000	0-0	.000	0-0	.000	0-0	0	0	0	1	0	0	0
F25	at ODU	7	0-1	.000	0-1	.000	0-0	.000	0-0	0	0	0	1	0	0	0
F28	VCU	1	0-0	.000	0-0	.000	0-0	.000	0-0	0	0	0	0	0	0	0
M5	v. Towson (CAA)	16	1-3	.333	1-3	.333	0-0	.000	0-0	0	0	1	1	0	0	3

Games started

THE TRIBE

JUNIOR GUARD

Kyle Carrabine

KYLE CARRABINE

JUNIOR • GUARD • 6-7 • 205

NAPERVILLE, ILL./NEUQUA VALLEY

CARRABINE'S CAREER HIGHS

Field Goal Attempts 5 at Towson (12/3/05) Three-Point Field Goals 1, three times, most recently at Old Dominion (2/9/06) Three-Point Field Goal Attempts 4 at Towson (12/3/05) Free Throws 2 at Old Dominion (2/9/06) Free Throw Attempts 3 at Old Dominion (2/9/06) Rebounds 3 vs. Maine (11/18/05) Sasists 1, three times, most recently at Virginia Commonwealth (2/23/05) Steals 1, three times, most recently at Virginia Commonwealth (2/23/05)	Points		5 at Old Dominion (2/9/06)
Three-Point Field Goals 1, three times, most recently at Old Dominion (2/9/06) Three-Point Field Goal Attempts 4 at Towson (12/3/05) Free Throws 2 at Old Dominion (2/9/06) Free Throw Attempts 3 at Old Dominion (2/9/06) Rebounds 3 vs. Maine (11/18/05) Assists 1, three times, most recently vs. Old Dominion (3/5/05) Steals 1, three times, most recently at Virginia Commonwealth (2/23/05)	Field Goals		2 at Hofstra (1/31/05)
Three-Point Field Goal Attempts 4 at Towson (12/3/05) Free Throws 2 at Old Dominion (2/9/06) Free Throw Attempts 3 at Old Dominion (2/9/06) Rebounds 3 vs. Maine (11/18/05) Assists 1, three times, most recently vs. Old Dominion (3/5/05) Steals 1, three times, most recently at Virginia Commonwealth (2/23/05)	Field Goal Atten	npts	5 at Towson (12/3/05)
Free Throws 2 at Old Dominion (2/9/06) Free Throw Attempts 3 at Old Dominion (2/9/06) Rebounds 3 vs. Maine (11/18/05) Assists 1, three times, most recently vs. Old Dominion (3/5/05) Steals 1, three times, most recently at Virginia Commonwealth (2/23/05)	Three-Point Fiel	d Goals	1, three times, most recently at Old Dominion (2/9/06)
Free Throw Attempts 3 at Old Dominion (2/9/06) Rebounds 3 vs. Maine (11/18/05) Assists 1, three times, most recently vs. Old Dominion (3/5/05) Steals 1, three times, most recently at Virginia Commonwealth (2/23/05)	Three-Point Fiel	d Goal Att	empts 4 at Towson (12/3/05)
Rebounds 3 vs. Maine (11/18/05) Assists 1, three times, most recently vs. Old Dominion (3/5/05) Steals 1, three times, most recently at Virginia Commonwealth (2/23/05)	Free Throws		2 at Old Dominion (2/9/06)
Assists 1, three times, most recently vs. Old Dominion (3/5/05) Steals 1, three times, most recently at Virginia Commonwealth (2/23/05)	Free Throw Atte	mpts	3 at Old Dominion (2/9/06)
Steals 1, three times, most recently at Virginia Commonwealth (2/23/05)	Rebounds		3 vs. Maine (11/18/05)
	Assists		1, three times, most recently vs. Old Dominion (3/5/05)
Blocked Shots None	Steals	1, three ti	mes, most recently at Virginia Commonwealth (2/23/05)
	Blocked Shots		None
Minutes 11 at Drexel (1/15/05)	Minutes		11 at Drexel (1/15/05)

Sophomore Year (2004-05)

Played in eight games for the Tribe and averaged 1.1 points and 0.5 rebounds per contest ... Knocked down his lone three-point field goal on the season on his way to scoring a career-high five points at Old Dominion (2/9) ... Pulled down a career-high three rebounds in the season-opening victory over Maine (11/18) ... Played a season-high 10 minutes at Towson (12/3).

Freshman Year (2004-05)

Played in 15 games with 15 points ... Career-high four points at Hofstra (1/31) ... First career points came on a three-pointer at No. 8 Kentucky (12/22) ... Three points and a steal at Virginia Commonwealth (2/23) ... Two points and an assist against Old Dominion in the CAA Tournament (3/5).

Prep Career

as a senior ... McDonald's All-America nominee ... All-conference and academic all-conference in basketball and golf ... Second team all-area in basketball ... Played for Illinois Wolves AAU team.

Personal

Full name is Kyle Patrick Carrabine ... Son of Cary and Kathy Carrabine ... Born Oct. 10, 1985 in Norman, Okla. ... Father (basketball) and mother (swimming) were both varsity athletes at Oklahoma ... Grandfather, Gene Carrabine, played football at Notre Dame ... Majoring in kinesiology.

HETRIB

Off the Court

of high school

played in:

resembles:

against:

Lil Wayne

Nicknames: Conc, Napoleon

Shaver:

college on: Plasma TV

Season

2004-05

2005-06

Career

28

CARRABINE'S CAREER STATISTICS

G-GS

15-0

8-0

23-0

about your life: John Heder

Favorite artist/band:

Money and my family

Best basketball arena/facility I have

Best friend on another college team:

Shaun Livingston (Los Angeles Clippers)

NBA player that my game most

Kyle Korver (Philadelphia 76ers) Toughest player I have played

Who would play you in a movie

One thing I cannot live without:

Three words that best describe Coach

Min-Avg

75-5.0

30-3.8

105-4.6

FG-A

6-16

3-11

9-27

Knowledgeable, intense, old school I will spend my first paycheck after

Hinkle Fieldhouse (Butler)

Steve Holdren (Illinois)

Golf

W&M BASKETBALI

PREVIEW

MEDIA

2006-07 WILLIAM AND MARY MEN'S BASKETBALL MEDIA GUIDE

Pct

.500

.667

600

OR-DR

2-4

0-4

2-8

PF-FO

5-0

5-0

Blk

0

Pts-Avg

15-1.0 9-1.1

24-1.0

Reb-Avg

6-0.4

4-0.5

10-0.4

Favorite sport besides basketball: Career aspirations : Successful financial career Favorite class at W&M: Anything I get an 'A' in

Greatest basketball moment: Game-winner vs. DeKalb my senior year

Played four years for coach Todd Sutton ... Averaged 13 points, five rebounds and three assists per game

3FG-A

2-10

1-6

3-16

273

.333

Pct

.200

.167

.186

FT-A

3-5

JUNIOR GUARD

THE CAL



רווב ה אישוביני הנוונא

Kyle Carrabine

 Min
 FG-A
 Pct
 3FG-A
 Pct
 FT-A
 Pct
 O-D
 Tot
 PF
 A
 TO
 B
 S
 Pts

 N18
 Maine
 7
 0-3
 .000
 0-1
 .000
 0-0
 .000
 0-3
 3
 0
 0
 2
 0
 0
 0
 .000
 .000
 .000
 .000
 .03
 3
 0
 0
 2
 0
 0
 .000
 .000
 .000
 .000
 .000
 .000
 .000
 .000
 .000
 .000
 .000
 .000
 .000
 .000
 .000
 .000
 .000
 .000
 .000
 .000
 .000
 .000
 .000
 .000
 .000
 .000
 .000
 .000
 .000
 .000
 .000
 .000
 .000
 .000
 .000
 .000
 .000
 .000
 .000
 .000
 .000
 .000
 .000
 .000
 .000
 .000
 .000
 .000
 .000
 .000
 .000
 .0

0-4

10 1-5 .200

0-0 .000 0-0

0-0 .000 0-0

1-1 1.000 0-0

1-1 1.000 1-1

0-1 .000 0-0

0-0 .000 0-0

0-0 .000 0-0

0-1 .000 0-1

1-1 1.000 0-0

0-1 .000 0-1 2-2 1.000 0-0 0-1 .000 0-0

0-1 .000 0-1

1-1 1.000 1-1

0-1 .000 0-1 0-0 .000 0-0

1-3 .333

0-0 .000

11 0-1 .000 0-1 .000 0-0

0-0

0-1

4 0-1 .000 0-1

1-2 .500 1-2 .500 0-0

0

0

2004-05 Game-by-Game Statistics (Freshman)

6

9

DNF

DNF

DNF

DNF

DNP

DNP DNP

DNP

DNF

DNF DNF

DNP DNP

DNP

DNP

DNP 0 0-0 000. 0-0 000.

DNP

DNP

DNP

DNP

DNF

DNP

DNP

DNP

DNF

DNF

DNP

DNF

DNF

DNF

DNF

DNP

.000 0-0

 Diameter
 Diameter

1.000 0-0 .000 0-0 0

0 0-0 000. 0-0 000.

.000 0-0

Min FG-A Pct 3FG-A Pct FT-A Pct O-D Tot PF A TO B S Pts DNP

1.000 2-3 DNP

.000 0-0

.000 0-0

.000 0-1 1

Date Opponent N18 Maine

Holy Cross

Campbell

at Hampton

at Longwood at Longwo UNCW at Towson at UMBC UNCG

at Virginia Tech

at Richmond

Drexel

at GSU at VCU

ODU

at GMU JMU

at ODU at JMU

Delaware Hofstra

at Drexe VCU

Date Opponent N19 Hartford

Radford

at Campbell

Longwood at ODU

D1 Longwood D4 at ODU D20 at UNCG D22 at Kentucky D30 Hampton J2 at UNC

Hofstra

at JMU

VCU

Towson at GMU

Drexel

at Hofstra

at Delaware

at Towson v. JMU (CAA)

v. ODU (CAA)

at UNCW GMU

JMU

Games started

ODU at VCU

Delaware

at Drexel UNCW

Virginia Tech

vs. VCU (CAA)

at Northeastern GSU

at UNCW GMU

N19

N22

N26

N28

N30 D3

D17 D21

J5 J7

J14 J19

J21 J26

J28

F2 F4

F9

F11

F23

M3

N20 N23 N28 D1

J8

J22 J26

F5

F12

F19

F23

F26 M4

M5

13.5 2

0 0 0 0 0

0 0 0 0 0 2

.000 0-0 0 0 0 0-0 000.

.667 0-0 0 0 0 0 0 0 5

0 0 0 0 0 0 0 0 0 0 0 0 0 0 0 0 0

0 0 0 0 0 0 0 0 0 0 0 0 0 0 0 0 0 0

 .000
 0-0
 .000
 0-0
 0
 0
 0
 0
 0
 0
 0
 0
 0
 0
 0
 0
 0
 0
 0
 0
 0
 0
 0
 0
 0
 0
 0
 0
 0
 0
 0
 0
 0
 0
 0
 0
 0
 0
 0
 0
 0
 0
 0
 0
 0
 0
 0
 0
 0
 0
 0
 0
 0
 0
 0
 0
 0
 0
 0
 0
 0
 0
 0
 0
 0
 0
 0
 0
 0
 0
 0
 0
 0
 0
 0
 0
 0
 0
 0
 0
 0
 0
 0
 0
 0
 0
 0
 0
 0
 0
 0
 0
 0
 0
 0
 0
 0
 0
 0
 0
 0
 0
 0
 0
 0
 0
 <th

.000 0-0 .000 0-0 0 0 0 0 0 1 0

.000 0-1

.000 0-0 0 0 1 0 0 1 3

.000 0-0 0 0 0 0 0 0 0

.000 0-1 1 0 0 0 0 0 0

 .000
 0
 0.000
 0-0
 0
 0
 0
 0
 0
 0
 0
 0
 0
 0
 0
 0
 0
 0
 0
 0
 0
 0
 0
 0
 0
 0
 0
 0
 0
 0
 0
 0
 0
 0
 0
 0
 0
 0
 0
 0
 0
 0
 0
 0
 0
 0
 0
 0
 0
 0
 0
 0
 0
 0
 0
 0
 0
 0
 0
 0
 0
 0
 0
 0
 0
 0
 0
 0
 0
 0
 0
 0
 0
 0
 0
 0
 0
 0
 0
 0
 0
 0
 0
 0
 0
 0
 0
 0
 0
 0
 0
 0
 0
 0
 0
 0
 0
 0
 0
 0
 0
 0
 0
 0
 0
 0

2 0 1 0 0 2

0 0 0 0 0 0 1 0 0 0 0 4

0 0 0 0 0 1

0 0 0 0 0 0

1 0 0 0 1 3

1 1 0 0 0 2

ł				2	
i		i	i	j	
1					
i	i		i	ī	
1					
1			ì		

STAFF



OPPONENTS

HISTORY

MEDIA

2006-07 WILLIAM AND MARY MEN'S BASKETBALL MEDIA GUIDE

JUNIOR FORWARD

Laimis Kisielius

LAIMIS KISIELIUS

JUNIOR • FORWARD • 6-8 • 210

VILNIUS, LITHUANIA/MILLER SCHOOL (VA.)

KISIELIUS' CAREER HIGHS

Points	23 at UNC Wilmington (2/9/05)
Field Goals	7 at UNC Wilmington (2/9/05)
Field Goal Attempts	15 at UNC Wilmington (2/9/05)
Three-Point Field Goals	3, two times, most recently at UNC Wilmington (2/9/05)
Three-Point Field Goal At	ttempts 8 at UNC Wilmington (2/9/05)
Free Throws	8 vs. James Madison (2/16/05)
Free Throw Attempts	11 vs. James Madison (2/16/05)
Rebounds	9 at UMBC (12/17/05)
Assists	5, two times, most recently at Northeastern (2/2/06)
Steals	2, eight times, most recently at Drexel (2/23/06)
Blocked Shots	2 at Delaware (2/5/05)
Minutes	35, three times, most recently at Towson (2/26/05)

Sophomore Year (2005-06)

Led the Tribe in scoring on two occasions and rebounding on four occasions ... Narrowly missed his first career double-double with 11 points and eight rebounds in a 70-60 victory over Campbell (11/26) ... Notched double figures in scoring in nine games, including four straight at Hampton (11/22), vs. Campbell (11/26), at Longwood (11/28) and vs. UNC Wilmington (11/30) ... Poured in a season-high 19 points in an 88-75 win over Longwood (11/28) ... Had eight games of five or more rebounds, including a career-high nine at Towson (12/3/05) ... Ranked fourth on the team in scoring and third (7.1 per game) on the squad in rebounding (3.5 per game) ... Played in all 28 games , making 25 starts ... Had 41 assists and 14 steals on the year ... Notched a pair of steals in four different games ... Tied a career-high with five assists at Northeastern (2/2) ... Played for Lithuania in the Global Games over the summer ... Helped his squad to a silver medal in the tournament ... Tallied 17 points on four three-point field goals to go along with seven rebounds and three assists in a team-high 38 minutes in an 80-77 victory over Argentina.

Freshman Year (2004-05)

Selected to the CAA All-Rookie team ... Named CAA Rookie of the Week on Feb. 21 ... Played in 28 games with 20 starts, including 14 of last 16 games ... Team's second-leading scorer with 8.7 points per game ... Also had 53 assists and 87 rebounds ... Ranked ninth in the CAA with .767 free throw percentage ... Missed CAA Tournament quarterfinal game vs. Old Dominion (March 5) after suffering an injury early the day before against James Madison ... Scored 10 points against Hartford (Nov. 19) in his first career game ... Had 11 points the next day against Radford ... Four points, seven rebounds and four assists at Campbell (Nov. 23) ... Scored 15 points at UNC Greensboro (Dec. 20) ... Scored 14 points and had four rebounds against Delaware (Jan. 8) ... Had 10 points, five rebounds and four assists against Virginia Commonwealth (Jan. 22) ... Scored 14 points against Towson (Jan. 26) ... Fourteen points in 23 minutes off the bench at Hofstra (Jan. 31) ... Career-high 23 points, along with five assists, at UNC Wilmington (Feb. 9) ... Scored 12 points and had six rebounds against James Madison (Feb. 16) ... Had 16 points three days later against Old Dominion (Feb. 19) ... Set a career high with eight rebounds and had 15 points at Towson (Feb. 26) in final regular season game.

Prep Career

Played two years at Miller School in Charlottesville, Virginia for head coach Fred Warner ... Played on the Lithuania Junior National Team ... All-state, All-Virginia Independent Conference and all-conference tournament pick as a senior ... All-conference and conference tournament MVP as a junior ... Played for the Richmond Squires AAU team ... Also an all-conference selection in cross country ... Vice-president of the International Student Association.

Personal

Full name is Laimonas Kisielius ... Son of Arunas Kisielius and Rita Kisieliene ... Born Jan. 24, 1985 in Vilnius, Lithuania ... Enjoys watching movies and going to the beach ... Majoring in business.

K ISIELIUS'	CAREER STAT	ISTICS														
Season	G-GS	Min-Avg	FG-A	Pct	3FG-A	Pct	FT-A	Pct	OR-DR	Reb-Avg	PF-FO	Α	то	Blk	St	Pts-Avg
2004-05	28-20	710-25.4	78-203	.384	19-63	.302	69-90	.767	22-65	87-3.1	55-3	53	60	4	14	244-8.7
2005-06	28-25	634-22.6	68-198	.343	12-60	.200	51-68	.750	30-67	97-3.5	53-2	41	64	1	14	199-7.1
Career	56-45	1344-24.0	146-401	.364	31-123	.252	120-158	.759	52-132	184-3.3	108-5	94	124	5	28	443-7.9

Off the Court

Favorite sport aside from basketball: Futball, and by that I mean soccer

Favorite sports movie: Love & Basketball

Favorite TV show: MTV Cribs

Last good book I read: Angels & Demons by Dan Brown

People would be surprised to know I: Dyed my hair for a reason

When I was younger, I wanted to be: An astronaut

Career Aspirations: Be Rich

Favorite class at W&M: Marketing with Dr. Herbst

Greatest basketball moment: Yet to come

Who would play me in a movie about my life: Owen Wilson

Best friend on another college team: Greta Luksyte (UNC Wilmington women's team) or Valdas Vasylius (ODU)

NBA player that my game most resembles: Mike Miller (Memphis Grizzlies), Andres Nocioni (Chicago Bulls)

Craziest ambition: Earn first million dollars before age 25

Favorite Website: www.pazintys.lt

Funniest player on the team: Coaches

PREVIEW

STAFF

2006-07 WILLIAM AND MARY MEN'S BASKETBALL MEDIA GUIDE



HISTORY

RECORDS

THE COLLEGI

JUNIOR FORWARD

(IB)

LAIMIS KISIELIUS



STAFF



MEDIA

	F26 • a M4 • v M5 v.
	• Games s
13 50	
CO DE DO	
6	
and the second second	
2006-07 WILLIAM AND MARY MEN	I'S BASKETBA

62.6

the state limit

2005-06 Game-by-Game Statistics (Sophomore)
 Min
 FG-A
 Pct
 FI-A
 Pct
 O-D
 Tot
 PF
 A
 D
 S
 Pts

 16
 4-7
 571
 1-2
 .500
 0-0
 .000
 2-5
 7
 3
 3
 3
 0
 2
 9

 30
 1-7
 .143
 0-4
 .000
 3-4
 .750
 1-2
 3
 2
 2
 0
 0
 5

 31
 4-6
 .667
 2-3
 .667
 1-2
 .500
 .88
 8
 3
 1
 3
 0
 0
 1

 21
 4-9
 .444
 0-1
 .000
 5-6
 .833
 2.5
 4
 1
 2
 0
 0
 13

 33
 5-12
 .417
 2-7
 .286
 .875
 1-4
 5
 1
 4
 2
 0
 0
 19

 18
 5.10
 .500
 1-2
 .502
 .2
 .2
 .2
 .2
 .2
 < Date Opponent N18 • Maine N19 Holy Cross N22 at Hampton N26 Campbell N28 at Longwood
 35
 372
 417
 27

 18
 5-10
 .500
 1-2

 17
 2-4
 .500
 0-2

 25
 0-4
 .000
 0-0

 .500
 2-2
 1.000
 0-0
 0
 3
 0
 4
 0
 1
 5

 .000
 1-2
 .500
 0-0
 0
 0
 1
 4
 0
 1
 5

 .000
 0-0
 0.0
 1
 4
 0
 1
 5

 .000
 0-0
 0.0
 1
 2
 2
 0
 1
 0
 N30 • UNCW 3 0 4 0 0 13 • at Towson • at UMBC • UNCG 17 D17 D21 •UNCG 29 5-14 .357 0-4 •at Virginia Tech 24 3-8 .375 1-2 .000 2-4 .500 0-3 3 .500 2-2 1.000 3-5 8 1 1 4 0 2 12 3 0 0 9 1 1 tat Richmond
 Drexel 0-1 .000 0-0 4-14 .286 0-2 .000 0-2 .000 0-0 0 .000 3-4 .750 0-3 3 0 0 0 0 0 0 2 1 1 0 0 11 D31 9 J5 J7 J12 J14 33
 .500
 2-4
 .500
 2-5
 7

 .000
 3-4
 .750
 2-0
 2

 .000
 0-0
 .000
 1-0
 1
 at UNCW
 GMU 3-8 .375 1-2 1 0 1 0 1 9 12 0-7 .000 0-2 1 0 2 1 0 3 at GSU • at VCU 10 0-1 .000 0-1 4 0 2 0 0 0
 .000
 1-2
 .500
 0-2
 2

 .333
 5-6
 .833
 0-3
 3

 .500
 0-0
 .000
 2-1
 3

 .000
 4-4
 1.000
 0-2
 2
 1-8.1250-35-10.5001-3
 3
 2
 1
 0
 1
 3

 5
 1
 2
 0
 0
 16
 J19 J21 J26 J28 F2 F4 • ODU 5-10 .500 • at GMU • JMU 29 3-9 .333 1-2 0-2 .000 0-1 0 4 2 0 2 7 1 1 2 0 1 4 17 • at Northeastern 30 2-10 .200 0-2 • GSU 24 5-7 .714 1-2 .000 0-0 .000 3-1 4 .500 3-4 .750 0-3 3 2 5 3 0 0 4 3 3 4 0 0 14 F9 F11 .000 2-2 1.000 0-1 1 .000 2-2 1.000 3-2 5 at ODU 1-2 .500 0-1 1 0 2 0 0 4 4-11 .364 0-1 2 0 1 10 at JMU 5 1
 25
 4-1
 .364
 0-1
 .000
 2-2
 1.000
 3-2
 5

 7
 1-4
 .250
 1-2
 .500
 2-2
 1.000
 1-0
 1

 19
 2-6
 .333
 0-1
 .000
 1-2
 .500
 0-1
 1

 29
 1-6
 .167
 0-2
 .000
 0-0
 .000
 2-2
 4

 27
 1-6
 .167
 0-5
 .000
 0-0
 .000
 2-1
 3

 26
 2-5
 .400
 0-1
 .000
 0-0
 .000
 1-3
 4
 F15 Delaware 1 0 2 0 0 5
 3
 1
 2
 0
 0
 5

 2
 3
 2
 0
 2
 2

 0
 2
 0
 0
 0
 2

 0
 1
 5
 0
 0
 4
 F20 F23 F25 Hofstra at Drexel VCU M3 • vs. VCU (CAA) 26 2004-05 Game-by-Game Statistics (Freshman)

Date	Opponent	Min	FG-A	Pct	3FG-A	Pct	FT-A	Pct	0-D	Tot	PF	Α	то	В	S P	ts
N19	 Hartford 	32	3-5	.600	0-1	.000	4-4	1.000	0-3	3	2	3	2	0	2 1	0
N20	Radford	27	3-8	.375	1-3	.333	4-6	.667	1-2	3	1	3	2	0	1 1	1
N23	at Campbell	25	2-9	.222	0-4	.000	0-0	.000	2-5	7	5	4	4	0	0 4	4
N28	 Virginia Tech 	21	0-5	.000	0-3	.000	0-0	.000	0-1	1	1	0	3	0	1 (5
D1	Longwood	20	2-7	.286	0-2	.000	4-6	.667	0-1	1	2	1	2	0	1 8	
D4	at ODU	17	1-5	.200	0-0	.000	3-3	1.000	2-5	7	4	1	2	0		5
D20	 at UNCG 	26	6-11	.545	3-6	.500	0-0	.000	1-2	3	1	2	2	0	2 1	5
D22	at Kentucky	16	1-4	.250	1-3	.333	0-0	.000	0-0	0	1	0	2	0		3
D30	Hampton	26	3-5	.600	1-2	.500	1-3	.333	1-2	3	1	3	1	0	1 8	
J2	at UNC	8	1-3	.333	0-2	.000	2-2	1.000	0-3	3	5	1	2	0		4
J5	 Hofstra 	21	1-5	.200	0-0	.000	6-6	1.000	2-1	3	2	2	4	0	0 8	
J8	Delaware	30	5-12	.417	0-1	.000	4-5	.800	0-4	4	2	2	4	0		4
J12	at JMU	30	1-4	.250	0-1	.000	2-2	1.000	0-2	2	1	2	3	0		4
J15	 at Drexel 	26	1-4	.250	0-0	.000	3-4	.750	0-2	2	3	1	4	0		5
J19	UNCW	15	1-3	.333	1-1	1.000	1-2	.500	0-3	3	2	1	1	0		4
J22	•VCU	34	5-8	.625	0-2	.000	0-0	.000	1-4	5	5	4	4	1	0 1	0
J26	 Towson 	32	3-5	.600	1-2	.500	7-8	.875	0-3	3	2	2	1	1		4
J29	 at GMU 	27	3-6	.500	1-2	.500	2-2	1.000	0-0	0	1	3	2	0	0 9	
J31	at Hofstra	23	5-10	.500	1-2	.500	3-6	.500	1-1	2	2	1	1			4
F2	 Drexel 	26	5-10	.500	2-3	.667	0-0	.000	2-3	5	4	1	4	0		2
F5	 at Delaware 	35	3-13	.231	0-2	.000	1-1	1.000	2-4	6	1	1	2			7
F9	 at UNCW 	35	7-15	.467	3-8	.375	6-6	1.000	1-2	3	1	5	2			3
F12	• GMU	31	1-9	.111	0-1	.000	2-2	1.000	0-1	1	1	2	0	0	1 4	
F16	• JMU	26	2-3	.400	0-1	.000	8-11	.727	2-4	6	1	2	2			2
F19	• ODU	34	5-11	.455	2-6	.333	4-6	.667	0-2	2	3	2	1			б
F23	 at VCU 	27	2-10	.200	1-3	.333	0-0	.000	0-1	1	0	2	1	-	0 5	
F26	 at Towson 	35	6-10	.600	1-1	1.000	2-5	.400	4-4	8	0	2	1			5
M4	• v. JMU (CAA)	5	0-1	.000	0-1	.000	0-0	.000	0-0	0	1	0	1	0	0 0)
M5	v. ODU (CAA)						DNP									

started

JUNIOR GUARD

Nathan Mann

IN A Y A H A ANNA NA ANNA NA ANNA NA ANNA NA ANNA A JUNIOR • GUARD • 6-2 • 190

Overland Park, Kan./St. Thomas Aquinas

Mann's Career Highs

Points	25 vs. George Mason (2/12/05)
Field Goals	10 vs. George Mason (2/12/05)
Field Goal Attempts	19 vs. George Mason (2/12/05)
Three-Point Field Goals	5, four times, most recently at Georgia State (1/14/06)
Three-Point Field Goal At	ttempts 11 vs. George Mason (2/12/05)
Free Throws	4, four times, most recently at Drexel (2/23/06)
Free Throw Attempts	6 vs. Hampton (12/30/04)
Rebounds	6, three times, most recently at Richmond (12/31/05)
Assists	6 vs. Towson (1/26/05)
Steals	5, two times, most recently vs. Maine (11/18/05)
Blocked Shots	1, three times, most recently vs. James Madison (3/4/05)
Minutes	41 vs. George Mason (2/12/05)

Sophomore Year (2005-06)

The Tribe's top three-point threat, hitting on .411 (51-of-124) from downtown ... Ranked third in the CAA (all games) in three-point field-goal percentage and 12th in three-point field-goals made ... Shot .420 (34of-81) from behind the arc in conference games, ranking third in percentage and ninth in three-pointers made ... His three-point field-goal percentage for the season was the sixth-best mark in school history ... Ranked third on the team in points per game at 7.8 ... Appeared in all 28 games, making seven starts ... Averaged 2.3 rebounds and 1.6 assists per contest ... Hit on .767 (23-of-30) from the free throw line ... Averaged 21.8 minutes per contest and finished the year with 21 steals, ranking fourth on the team ... Had nine games in double-figure scoring ... Notched his second career 20-plus point game with a season-high 21 at Georgia State (1/14) ... Shot over 80 percent from the floor (.857 on 6-of-7), three-point line (.833 on 5-of-6) and charity stripe (.800 on 4-of-5) at Georgia State ... Knocked down four, or more, three-pointers on six occasions, including three contests of five trifectas ... Equaled a career-high with five three-point field goals at UMBC (12/17), vs. UNC Greensboro (12/21) and at Georgia State (1/14) ... Tied a career-high in the season-opener with five steals against Maine (11/18) ... Had back-to-back 19-point performances against UMBC (12/17) and UNC Greensboro (12/21) ... Registered a season-high and team-high five assists in an 86-68 victory over James Madison (1/28) ... Led the Tribe in scoring on six occasions.

Freshman Year (2004-05)

Played in 29 games with 18 starts ... Led team with 76 assists and finished 12th in the CAA with 2.62 assists per game ... Fourth on the team in scoring 7.8 points per game and second with 25 assists ... Led team in three-point field goals made (37) and attempted (121) ... Career-high 25 points, shooting 10-19 overall and 5-11 from the three-point line, along with four assists in 41 minutes in double-overtime game against George Mason (2/12) ... Scored 14 points and had four rebounds and five assists against Radford (11/20) ... Had 11 points with four assists against Virginia Tech (11/28) ... Twelve points, four assists and career-high five steals against Longwood (12/1) ... Scored 13 points against Hofstra (1/5) ... Scored 15 points and had five assists and just one turnover against Virginia Commonwealth (1/22) ... Had a career-high six assists, 10 points and no turnovers against Towson (1/26) ... Scored 15 points, three rebounds and three assists at George Mason (1/29).

Prep Career

Played four years for head coach Sean Reilly ... Averaged 19 points, five assists and four rebounds per game as a senior ... Two-time All-Johnson County and All-Eastern Kansas League selection ... Averaged 16.7 points and 4.0 assist per game, while leading the league in steals as a junior ... All-metro selection as a senior ... Played for the Kansas City 76ers AAU team.

Personal

Full name is Nathan Lee Mann ... Son of Michael and Connie Mann ... Born July 17, 1985 in Kansas City, Mo. ... Majoring in accounting.

A boxer named Jake

Mann's Ca	REER STATIST	rics														
Season	G-GS	Min-Avg	FG-A	Pct	3FG-A	Pct	FT-A	Pct	OR-DR	Reb-Avg	PF-FO	Α	то	Blk	St	Pts-Avg
2004-05	29-18	696-24.0	82-226	.363	37-121	.306	25-36	.694	10-58	68-2.3	37-0	76	67	3	25	226-7.8
2005-06	28-7	611-21.8	72-196	.367	51-124	.411	23-30	.767	7-56	63-2.3	46-0	46	31	0	21	218-7.8
Career	57-25	1307-22.9	154-422	.360	88-245	.359	48-66	.727	10-58	131-2.3	83-0	122	98	3	46	444-7.8



W&M BASKETBALI

Off the Court

Favorite sports movie:

Favorite TV show:

Career aspirations:

Allen Fieldhouse (Kansas)

Best friend on another college team: Lance Brandenburgh (Nebraska

Toughest player I have played

Notorious B.I.G. - "Ready to Die"

One thing I cannot live without:

Summer job I enjoyed the most:

Funniest player on the team:

against: Raymond Felton (Charlotte

Soccer

Pistol Pete

Entourage

Worst fear:

CPA

my life:

Tom Phillips

played in:

football)

Bobcats)

Favorite album:

Favorite Website:

Huskers.com

Coca-Cola

Jayhawk Plastics

Adam Payton

Pets:

32

Favorite sport besides basketball:

William and Mary parking services

Who would play me in a movie about

Best basketball arena/facility I have


RECORDS

JUNIOR GUARD

12







NATHAN MANN

 2005-06 Game-by-Game Statistics (Sophomert)

 Date
 Opponent
 Min
 FG-A
 Pct
 SFG-A
 Pct
 FT-A
 Pct
 O-D
 To
 P
 A
 TO
 B
 S
 Pts

 N18
 Maine
 17
 4.10
 4.00
 2.5
 4.00
 1.2
 5.00
 0.2
 2
 1
 2
 1
 0
 5
 11

 N19
 Holy Cross
 23
 0.3
 .000
 0.2
 .000
 0.0
 0.00
 0.2
 2
 3
 3
 0
 0
 0
 0
 0
 0
 0
 0
 0
 0
 0
 0
 0
 0
 0
 0
 0
 0
 0
 0
 0
 0
 0
 0
 0
 0
 0
 0
 0
 0
 0
 0
 0
 0
 0
 0
 0
 0
 0
 0
 0
 0
 0
 0
 0
 0
 0
 0
 <td

.250 0-0 .000 0-0 0 .000 0-0 .000 0-2 2

 .000
 0-0
 .000
 0-2
 2

 .625
 0-0
 .000
 0-1
 1

 .714
 2-2
 1.000
 0-3
 3

 .200
 0-0
 .000
 0-1
 1

 .000
 0-0
 .000
 0-1
 1

 .000
 0-0
 .000
 0-1
 1

 .000
 0-0
 .000
 0-1
 1

 .000
 0-0
 .000
 0-1
 1

.000 0-0 .000 0-0 0 .000 0-0 .000 0-0 0

 .000
 0-0
 .000
 0-0

 .833
 4-5
 .800
 0-3

 .500
 0-0
 .000
 0-1

 .444
 2-2
 1.000
 0-2

 .429
 0-0
 .000
 1-0

 .000
 4-4
 1.000
 0-3

 .000
 4-4
 1.000
 0-3

 .600
 0-0
 0.00
 0-2

 .500
 0-0
 0.00
 0-1

 .250
 0-0
 0.00
 2-0

 .250
 0-4
 0.00
 0-1

 .250
 0-4
 0.00
 0-2

 .250
 0-4
 0.00
 0-3

 .400
 2-2
 1.000
 0-3

 .400
 0-2
 1.000
 0-3

 .500
 4-5
 8.00
 0-5

 .667
 0-0
 .000
 0-1

 .143
 0-0
 .000
 0-1

 .000
 1-2
 .500
 0-3
 3

 .444
 2-2
 1.000
 1-3
 4

 .200
 1-2
 .500
 1-2
 3

 .750
 0-0
 .000
 0-0
 0

 .375
 1-2
 .500
 0-4
 4

 .000
 0-0
 .000
 0-4
 3

 .000
 0-0
 .000
 0-0
 0

 .000
 0-0
 .000
 0-0
 0

 .000
 0-0
 .000
 0-0
 0

 .000
 0-0
 .000
 0-0
 0

.333 4-6 .667 0-4 4 .500 0-0 .000 0-0 0

 500
 0-0
 0.000
 0-2
 2

 333
 0-0
 0.00
 0-4
 4

 .000
 0-0
 .000
 2-1
 3

 .000
 2-2
 1.000
 0-1
 1

 .333
 2-2
 1.000
 0-1
 1

 .333
 2-2
 1.000
 0-1
 1

 .286
 1-4
 .250
 1-2
 3

 .500
 0-0
 .000
 0-1
 1

 .143
 0-0
 .000
 0-1
 1

 .143
 0-0
 .000
 0-3
 3

.143 0-0 .000 0-3 1.000 2-2 1.000 0-2

.200 2-2 1.000 0-3 .000 1-2 .500 0-1

 .000
 0-0
 .000
 0-1

 .455
 0-1
 .000
 1-2

 .200
 3-3
 1.000
 2-2

.000 0-0 0

 .200
 3-3
 1.000
 2-2

 .000
 0-0
 .000
 0-0

 .667
 0-0
 .000
 0-2

 .000
 3-4
 .750
 1-5

 .250
 0-0
 .000
 1-4

 .333
 0-0
 .000
 0-1

0 0 0 101010

0 0 0 19 1 0 1 19
 0
 0
 2
 0
 0
 3

 1
 0
 3
 0
 1
 6

 0
 0
 0
 0
 0
 0

1 0 0 0 1 0 0 0

0 0 0 14

3 0 1 13 1 0 0 6

2 0 1 8 1 0 1 5

2 0 0 14

 2
 0
 3
 12

 2
 0
 1
 16

 3
 0
 3
 3

3 0 2 6

 3
 0
 0
 11

 3
 0
 5
 12

 3
 0
 0
 4

 1
 0
 1
 4

 5
 0
 0
 2

 2
 0
 1
 9

 2
 0
 0
 8

1 0 0 13

2 0 1 5

0 0 0 10

1 1 0 15

1 0 1 15 2 0 1 7

2 0 1

4 0 0 0 4 0 1 25

0 2 8

 3
 0
 1
 2

 0
 0
 2
 8

 3
 0
 1
 5

 3
 1
 1
 5

1 0 10 0 16

2 1 1 0 0 0 0 0 0 0

2 3 0 0 0 8 3 2 2 0 3 12

9

4 2 0 0 0 2 1 0 1 0 0 5

10100

0 0 0

4 1

0 5 0 0 0 Δ

0 1

14

0 0

0 0 0 2

0 2

1 3

4

1 0

1 5 3 0 2 9

0 4

2 2 4 4

0 3

4 1 1 4

1 3 4 0 1

 2-7
 .286
 1-4

 0-5
 .000
 0-3

 0-5
 .000
 0-3

 7-11
 .636
 5-8

 6-9
 .667
 5-7

 1-7
 .143
 1-5

 3-8
 .375
 0-3

 0-3
 .000
 0-2

0-0 .000 0-0 0-2 .000 0-1

6-7 .857 5-6 2-3 .667 1-2

2-3 .667 1-2 4-10 .400 4-9 3-8 .375 3-7 0-2 .000 0-1 5-10 .500 3-5 2-6 .333 2-4 3-13 .231 2-8 2-7 .286 1-4 4.14 .396 4.10

 2-7
 .286
 1-4

 4-14
 .286
 4-10

 3-10
 .300
 2-5

 3-7
 .429
 2-4

 6-10
 .600
 4-6

 1-8
 .125
 1-7

 0-3
 .000
 0-2

 4-9
 .444
 4-9

 2-7
 .286
 1-5

 4-7
 .571
 3-4

 4-11
 .364
 3-8

 2-7
 .286
 0-3

 2-3
 .667
 0-0

 2-3
 .667
 0-0

 1-2
 .333
 0-2

 2-6
 .333
 1-3

 3-7
 .429
 2-4

 5-8
 .625
 3-5

 2-7
 .286
 1-3

 1-7
 .143
 0-2

 0-2
 .000
 0-1

 3-8
 .375
 2-6

 6-13
 .462
 2-7

 6-13
 .462
 2-7

 4-8
 .500
 2-4

 7-14
 .500
 1-7

 2-4
 .500
 1-1

 3-9
 .333
 1-5

 2-8
 .250
 0-4

 0-7
 .000
 0-3

 10-19
 526
 5-11

 0-7
 .000
 0-3

 10-19
 .526
 5-11

 2-9
 .222
 1-5

 3-6
 .500
 2-3

 1-4
 .250
 0-2

 2-11
 .182
 1-4

1-10 .100

4-9 .444

41

6-13 .462

2-7 2-4

0-!

1-3

 Min
 Min
 FGA
 Pct
 SFGA
 Pct
 O-D Tot
 PF
 A TO
 B
 S Pts

 Date
 Opponent
 Min
 FG-A
 Pct
 3FG-A
 Pct
 FT-A
 Pct
 O-D Tot
 PF
 A TO
 B
 S Pts

 N19
 +Hartford
 22
 0-3
 0.00
 0-2
 .000
 1-2
 .500
 0-3
 3
 4
 4
 0
 1
 1

 0
 444
 4-9
 .444
 2-2
 1,000
 1-3
 4
 2
 5
 0
 0
 14

19

26

32

at Longwc UNCW at Towson at UMBC • UNCG

at UNCW

GMU

ODU

JMU

at ODU at JMU

Hofstra

at Drexe VCU

Delaware

at GSU • at VCU

at GMU

at Northeastern GSU

• vs. VCU (CAA)

Radford
 at Campbell

Virginia Tech

Longwood
 at ODU

at Kentucky

at UNCG

Hampton at UNC

Hofstra

Delaware

at JMU
 at Drexel

UNCW

• at GMU

at Hofstra

Drexel

at UNCW
 GMU

• JMU

Games started

• at VCU

• at Towson • v. JMU (CAA)

• v. ODU (CAA)

at Delaware

VCU

J5 J7

J12

J14 J19

J21 J26 J28 F2 F4

F9

F15

F20 F23 F25

M3

N23

N28 D1 D4 D20 D22

D30

J2 J5

J8

J22 J26 J29 J31

F16

F19 ODU

F23

F26 M4

M5

• at Virginia Tech • at Richmond Drexel

W&M BASKETBALI

PREVIEW

STAFF



MEDIA

JUNIOR FORWARD

CHRIS STRATTON

JUNIOR • FORWARD • 6-6 • 205

BURKE, VA./LAKE BRADDOCK

1, six times, most recently at Towson (12/3/05) 3 at UNC Greensboro (12/20/04)

2, two times, most recently vs. Hofstra (2/20/06)

1, three times, most recently vs. Hofstra (2/20/06)

1, two times, most recently at Old Dominion (2/9/06)

4 vs. Longwood (12/1/04)

1 at George Mason (1/29/05)

4 at UNC Greensboro (12/20/04)

2 vs. Longwood (12/1/04)

1 vs. Hofstra (2/20/06)

18 at Hofstra (1/31/05)

None

Off the Court Favorite sports movie: Rudy

Favorite TV: Scrubs

Last good book I read: The Screwtape Letters

Worst fear: Letting people down

When I was younger, I wanted to be: A pilot

Favorite class at W&M: Marketing with Dr. Herbst

Greatest basketball moment: Making the team at W&M

Best basketball arena/facility I have played in: Dean Smith Center (North Carolina)

Basketball arena/facility I would like to play in: RCA Dome (Indianapolis, Ind.)

NBA player that my game most resembles: Mark Madsen (Minnesota Timberwolves)

CD or song currently in my CD player or IPod: MMHMM – Relient K

Summer job I enjoyed the most: Swim coach

Summer job I disliked the most: **Building decks**

Nicknames: El Diablo

Funniest player on the team: Peter Stein

STRATTON'S	CAREER STA	TISTICS														
Season	G-GS	Min-Avg	FG-A	Pct	3FG-A	Pct	FT-A	Pct	OR-DR	Reb-Avg	PF-FO	Α	то	Blk	St	Pts-Avg
2004-05	14-1	82-5.9	5-9	.556	0-1	.000	2-2	1.000	7-7	14-1.0	6-0	2	5	0	1	12-0.9
205-06	9-0	24-2.7	1-3	.333	0-0	.000	1-2	.500	2-4	6-0.7	1-0	1	1	1	2	3-0.3
Career	23-1	106-4.6	6-12	.500	0-1	.000	3-4	.750	9-11	20-0.9	7-0	3	6	1	3	15-0.7

W&M BASKETBALI

PREVIEW

STAFF

RECORDS

34

2006-07 WILLIAM AND MARY MEN'S BASKETBALL MEDIA GUIDE



Sophomore Year (2005-06)

Appeared in nine games ... Averaged 0.3 points and 0.7 rebounds per game on the season ... Notched a season-high two points in six minute of action at Towson (12/3) ... Pulled down a season-high three rebounds in the season-opening victory over Maine (11/18) ... Registered an assist at Old Dominion (2/9).

Three-Point Field Goal Attempts

STRATTON'S CAREER HIGHS

Field Goal Attempts Three-Point Field Goals

Free Throw Attempts

Points

Field Goals

Free Throws

Rebounds

Blocked Shots

Assists

Steals

Minutes

Freshman Year (2004-05)

Played in 14 games as a walk-on ... Started at Hofstra (1/31) ... Scored four points against Longwood (12/1) ... Four rebounds, including three offensive, at UNC Greensboro (12/20).

Prep Career

Played three years for coach Brian Metress ... Averaged 16 points, eight rebounds and two blocks a game as a senior ... First team all-district and Patriot District all-tournament team as a senior ... Named to 2003 Lake Braddock Tournament of Champions all-tournament team ... Member of National Honor Society and FCA .

Personal

Full name is Christopher Matthew Stratton ... Born Sept. 29, 1985 in Bilthoven, The Netherlands ... Son of Bob and Patty Stratton ... Brother, Robert, was on the swim team at Albright College ... Majoring in business ... Enjoys watching sports, movies and playing poker.

JUNIOR FORWARD

(IB)





CHRIS STRATTON

PREVIEW

STAFF

THE TRIBE

OPPONENTS

2005-06 REVIEW

			phomo								-		_	
			3FG-A								10	в	2	Pts
6	0-1	.000	0-0	.000	0-0	.000	2-1	3	0	0	0	0	0	0
					DNP									
					DNP									
					DNP									
					DNP									
					DNP									
6	1-1	1.000	0-0	.000	0-0	.000	0-0	0	0	0	0	0	1	2
					DNP									
					DNP									
					DNP									

N28	at Longwood					DNP									
N30	UNCW					DNP									
D3	at Towson	6	1-1	1.000	0-0	.000 0-0	.000	0-0	0	0	0	0	0	1	2
D17	at UMBC					DNP									
D21	UNCG					DNP									
D27	at Virginia Tech					DNP									
D31	at Richmond					DNP									
J5	Drexel					DNP									
J7	at UNCW					DNP									
J12	GMU					DNP									
J14	at GSU					DNP									
J19	at VCU					DNP									
J21	ODU					DNP									
J26	at GMU	1	0-1	.000	0-0	.000 0-0	.000	0-0	0	0	0	0	0	0	0
J28	JMU	0	0-0	.000	0-0	.000 0-0	.000	0-0	0	0	0	0	0	0	0
F2	at Northeastern	1	0-0	.000	0-0	.000 0-0	.000	0-0	0	1	0	0	0	0	0
F4	GSU	1	0-0	.000	0-0	.000 0-0	.000	0-0	0	0	0	0	0	0	0
F9	at ODU	3	0-0	.000	0-0	.000 0-0	.000	0-1	1	0	1	0	0	0	0
F11	at JMU	_				DNP									
F15	Delaware					DNP	-	~	1						
F20	Hofstra	6	0-0	.000	0-0	.000 1-2	.500	0-1	1	0	0	1	1	1	1
F23	at Drexel					DNP	11	1.1	1						
F25	VCU	0	0-0	.000	0-0	.000 0-0	.000	0-1	1	0	0	0	0	0	0
M3	vs. VCU (CAA)					DNP									

N20 Radford N23 at Campl DNP at Campbell Virginia Tech .000 0-0 .000 0-1 1 .000 2-2 1.000 1-0 1 DNP N28 D1 0 0 0 0 0 0 0 0 0 0 0 4 0-0 .000 0-0 Longwood at ODU 1-1 1.000 0-0 D4 D20 D22 D30 J2 J5 J8 J12 J15 at UNCG at Kentucky Hampton at UNC 0-3 .000 0-0 1-1 1.000 0-0 .000 0-0 .000 3-1 4 0 1 0 0 10 2 0 0 0 1 0 0 2 .000 0-0 .000 0-1 DNP 0-0 .000 0-0 .000 0-0 .000 0-0 0 0 1 0 0 0 0 At UNC Hofstra Delaware at JMU at Drexel UNCW DNP DNP DNP 3 J19 J22 J26 J29 J31 F2 F5 F9 F12 F16 F19 F23 F26 M4 VCU DNP Towson at GMU DNP 1-2 .500 0-1 0-0 .000 0-0 0-0 .000 0-0 .000 0.00 0.00 0.00 0 2 0 0 1 2 .000 0.00 0.00 0.1 1 3 0</td q • at Hofstra 18 Drexel 0-0 .000 0-0 at Delaware at UNCW GMU JMU DNP DNP 1-1 1.000 0-0 .000 0-0 .000 0-1 1 0 0 0 0 0 2 ODU at VCU DNP 000 0-0 0.000 0-1 1 0 < DNP 0-0 .000 0-0 at Towson v. JMU (CAA) 0-0 .000 0-0 M5 v. ODU (CAA) 1-1 1.000 0-0

Games started

2005-06 Game-by-Gar

Holy Cross at Hampton Campbell at Longwood

Date Opponent N18 Maine

N19

N22 N26 N28

RECORDS

HISTORY

SOPHOMORE FORWARD

CHRIS DARNELL

CHRIS DARNELL Sophomore • Forward • 6-8 • 210

STAFFORD, VA./NORTH STAFFORD

DARNELL'S CAREER HIGHS

Points	8 vs. Delaware (2/15/06)
Field Goals	3, three times, most recently vs. Delaware (2/15/06)
Field Goal Attempts	6, two times, most recently vs. Georgia State (2/4/06)
Three-Point Field Goals	2 vs. Maine (11/18/05)
Three-Point Field Goal Atte	mpts 3 at Towson (12/3/05)
Free Throws	2 vs. Hofstra (2/20/06)
Free Throw Attempts	2, three times, most recently vs. Hofstra (2/20/06)
Rebounds	7 vs. Delaware (2/15/06)
Assists	3 vs. Delaware (2/15/06)
Steals	1, three times, most recently vs. Hofstra (2/20/06)
Blocked Shots	1, three times, most recently vs. Hofstras (2/20/06)
Minutes	21 vs. Delaware (2/15/06)

eshman Year (2005-06)

nned his first career start against Hofstra (2/20) ... Played in 21 games ... Averaged 2.6 points and 2.2 bounds per game in 11.3 minutes per contest ... In his first career game against Maine (11/18), knocked wwn a pair of three-point field goals on his way to six points, four rebounds and two assists in 15 mines ... Tallied a season-high eight points on 3-of-5 from the field to go along with a career-best seven bounds against Delaware (2/15) ... Pulled down five rebounds on a pair of occasions against Virgina Commonwealth (1/19) and Campbell (11/26) ... Led the team in rebounding on three occasions, including back-to-back games with seven boards against Delaware (2/15) and four vs. Hofstra (2/20) ... Dished out a season-high three assists against Delaware (2/15).

Prep Career

Played four years for head coach Michael Darnell, his father ... Selected to the Virginia Group AAA all-state second team by the Associated Press ... Played in the Virginia High School Coaches Association East-West All-Star game ... Free-Lance Star and district player of the year as a senior ... Set North Stafford High School's career scoring record with 1,464 points ... Averaged 24 points and 10 rebounds a game as a senior ... Also holds school records in rebounds and blocks ... Played on the DC Blue Devils and Virginia Legends AAU teams ... Member of FCA and FBLA.

Personal

Full name is Christopher Michael Darnell ... Son of Michael and Robyn Darnell ... Born Dec. 3, 1986 in Jacksonville, N.C. ... Majoring in business.

W&M BASKETBALI

PREVIEW

Last good book I read: Green Eggs and Ham

Greatest basketball moment:

Comcast Center (Maryland)

Alley-oop dunk vs. Delaware last season

Best basketball arena/facility I have

Basketball arena/facility I would like

Martell Webster (Portland Trailblazers)

CD or song currently in my CD player

Lil Wayne and Juelz Santana – "Blow"

One thing I cannot live without:

Funniest player on the team:

I will spend my first paycheck after

Cameron Indoor Stadium (Duke)

Toughest player I have played

The Wire

played in:

to play in:

against:

or IPod:

Music

Adam Payton

Favorite album: "The Blueprint" – Jay-Z **Favorite Website:** Facebook.com

MEDIA

college on: Clothes

36

Darnell's Career Statistics																
Season	G-GS	Min-Avg	FG-A	Pct	3FG-A	Pct	FT-A	Pct	OR-DR	Reb-Avg	PF-FO	Α	то	Blk	St	Pts-Avg
2005-06	21-1	237-11.3	23-60	.383	4-18	.222	5-8	.625	14-32	46-2.2	5-0	13	13	3	3	55-2.6
Career	21-1	237-11.3	23-60	.383	4-18	.222	5-8	.625	14-32	46-2.2	5-0	13	13	3	3	55-2.6

2006-07 WILLIAM AND MARY MEN'S BASKETBALL MEDIA GUIDE

23 WW V	
Off the Court Favorite sport aside from basketball: Soccer	Fre Ear reb
Favorite sports movie: He Got Game	do ute reb
Favorite TV show:	Co

SOPHOMORE FORWARD

12





CHRIS DARNELL

 8
 0-0
 .000
 0-0
 .000
 0-0
 .000
 0-1
 1

 10
 0-1
 .000
 0-0
 .000
 0-0
 .000
 0-1
 1

2-4 .500 0-1 2-4 .500 0-1

0-3 .000 0-2

 3-6
 .500
 0-2

 1-2
 .500
 0-1

 1-3
 .333
 0-0

1-1 1.000 0-0

0-1 .000 0-0 2-3 .667 0-0

1-3 .333 0-0 3-6 .500 0-0

1-3 .333 1-1 0-1 .000 0-1

04 .000 0-1

0-1 .000 0-0 1-2 .500 0-1

1-1

3-5 .600

15 0-5 .000 0-3

 Min
 FG-A
 Pct
 FT-A
 Pct
 O-D
 Tot
 PF
 A
 TO
 B
 S
 Pts

 15
 2-2
 1.000
 2-2
 1.000
 0.000
 1-3
 4
 1
 2
 1
 0
 0
 6

DNP DNP

DNP

.500 1-2

.000 0-0 .000 1-0 1 .000 0-0 .000 1-0 1

.000 0-0 .000 1-0 1 .000 0-1 .000 1-3 4

1.000 0-0 .000 1-2 3 .000 0-0 .000 1-0 1

.000 2-2 1.000 1-3 4 DNP

0.000 0-0 0.000 0-0 0.00 0.000 0-0 0.000 0-0 0.00

.500 4-3

0 1 0 0 0 0

0 1 0 0 0 0

0 0 0 0 0 0 0 0

0 1 0 0 0 2 0 2 1 1 1 6 1 0 1 0 0 3

0 0 0 0 0 0

0 1 2 1 1 2

0 0 0 0 0 0 0 0 0 0 0 2

3

1 0 0 4

1 1 1 8

 .000
 0-0
 .000
 1-4
 5
 1
 0
 2
 0
 0
 4

 .000
 0-0
 .000
 0-0
 0
 0
 0
 0
 0
 4

000 0-0 000 0-2 2 0 1 1 0 0 0 .000 1-2 .500 0-1 1 0 0 1 0 0 1 DNP

 DNP

 DNP

 0.001

 0.001

 0.001

 0.001

 0.001

 0.001

 0.001

 0.001

 0.001

 0.001

 0.001

 0.001

 0.001

 0.001

 0.001

 0.001

 0.001

 0.001

 0.001

 0.001

 0.001

 0.001

 0.001

 0.001

 0.001

 0.001

 0.001

 0.001

 0.001

 0.001

 0.001

 0.001

 0.001

 0.001

 0.001

 0.001

 0.001

 0.001

 0.001

 0.001

 0.001

 0.001

 0.001

 0.001

 0.001

 0.001

 0.001

2005-06 Game-by-Game Statistics (Freshman)

13

9

18

14

6 18

14

17

Date Opponent N18 Maine

N30 UNCW D3 at Tows

Holy Cross

at Hampton

at Longwood

at Towson at UMBC UNCG at Virginia Tech

at Richmond Drexel

at UNCW GMU

at GSU at VCU

at GMU JMU

at JMU

Delaware

Hofstra

at Drexel

VCU vs VCU (CAA)

Games started

at Northeastern GSU at ODU

ODU

Campbell

N19

N22

N26

N28

D17 D21 D27

D31

J5 J7

J12 J14 J19 J21

J26 J28

F2 F4

F9 F11 F15

F20 F23 F25 M3

W&M BASKETBALL

PREVIEW

STAFF



OPPONENTS

2005-06 REVIEW

2006-07 WILLIAM AND MARY MEN'S BASKETBALL MEDIA GUIDE

SOPHOMORE FORWARD

ALEX SMITH

ALEXSMITH Sophomore • Forward • 6-5 • 250

GREENVILLE, S.C./OAK HILL ACADEMY (VA.)

SMITH'S CAREER HIGHS

Points	10 vs. Maine (11/18/05)
Field Goals	3, two times, most recently vs. Georgia State (2/4/06)
Field Goal Attempts	8 vs. Maine (11/18/05)
Three-Point Field Goals	None
Three-Point Field Goal Attem	pts 1 at Virginia Commonwealth (1/19/06)
Free Throws	4 vs. Maine (11/18/05)
Free Throw Attempts	6 vs. Maine (11/18/05)
Rebounds	6 at Old Dominion (2/9/06)
Assists	1, four times, most recently vs. Georgia State (2/4/06)
Steals	2 at Towson (12/3/05)
Blocked Shots	3 vs. Maine (11/18/05)
Minutes	18 vs. Maine (11/18/05)

Freshman Year (2005-06)

Started three contests, while appearing in 27 ... Made his first career start against Campbell (11/26) before making starts in the following two contests at Longwood (11/28) and vs. UNC Wilmington (11/30) ... Averaged 2.6 points and 2.1 rebounds per game ... Scored a career-high 10 points in his first career game against Maine (11/18) ... Played a season-high 18 minutes against the Black Bears, adding five rebounds ... Pulled down a career-high and team-high six rebounds at Old Dominion (2/9) ... Shot a perfect 3-of-3 from the floor on his way to seven points and four rebounds in a win over Georgia State (2/4).

Prep Career

Played for national power Oak Hill Academy in 2004-05, which ended the season ranked No. 1 in the nation in the USA Today Super 25 Boys' Basketball Rankings and finished the season with a record of 34-2 ... Attended J.L. Mann High School in Greenville, South Carolina before attending Oak Hill, where he averaged 19 points and 14 rebounds a game and was a South Carolina first team all-state selection ... Member of National Honor Society.

Personal

3FG-A

0-1

0-1

Pct

.000

.000

FT-A

23-35

Pct

.451

.451

Full name is Desmond Alexis Smith ... Son of Dr. Desmond and Maggie Smith ... Born Nov. 24, 1986 in Plainfield, N.J. ... Majoring in biology.

Off the Court

Any Given Sunday

Favorite TV show:

I can ride a unicycle

Career aspirations:

Adventure Games

Orthopedic specialist

Favorite class at W&M:

Flavor of Love

A dancer

my life:

played in:

to play in:

resembles: **Charles Barkley** Favorite Website: YouTube.com

My brain

Nicknames:

Shaq, Sasquatch

Everyone is funny

Smith's Career Statistics

G-GS

27-3

Season

2005-06

Career

Favorite sports movie:

People would be surprised to know:

When I was younger, I wanted to be:

Who would play me in a movie about

Best basketball arena/facility I have

Dean Smith Center (North Carolina) Basketball arena/facility I would like

One thing I cannot live without:

Summer job I disliked the most:

Black Mamba, Al-bo, Big Boot, Baby

Min-Avg

252-9.3

FG-A

23-51

Funniest player on the team:

Pernigo Vitamin Plant

Darius McCray (Eddie Winslow)

Comcast Center (Maryland) NBA player that my game most

W&M BASKETBALI

PREVIEW

RECORDS

≿	
8	
E	
Ĩ	

Ξ.

2006-07 WILLIAM AND MARY MEN'S BASKETBALL MEDIA GUIDE

Pct

.657

.65

OR-DR

16-40

16-40

Reb-Avg

56-2.1

56-2.1

PF-FO

25-1

то

Blk

Pts-Avg

69-2.6

69-2.6

18





N18 Maine 18 3-8 3.75 0-0 .000 4-6 .667 3-2 5 0 0 0 3 1 N19 Holy Cross 13 1-3 333 0-0 .000 1-1 1.00 1 3 0 0 X2 at Hampton 10 0-0 000 0-0 .000 1-1 2 1 0 1 0	2005-	06 Game-by-Ga															
N19 Holy Cross 13 1-3 333 0-0 000 1-1 1.000 1-2 3 1 0 3 0 0 N19 Holy Cross 13 1-3 333 0-0 0.000 1-1 1.000 1-2 3 1 0 0 0 N22 at Hampton 10 0-0 0.00 0-0 0.00 2-4 5.00 0-1 1 0 1 0 <t< th=""><th>Date</th><th>Opponent</th><th></th><th></th><th></th><th></th><th></th><th></th><th></th><th></th><th></th><th></th><th></th><th></th><th></th><th></th><th></th></t<>	Date	Opponent															
N22 at Hampton 10 0-0 .000 0-1 2 .500 0-1 1 3 0 3 0 0 N26 -Campbell 11 1-2 .500 0-0 .000 2-4 .500 1-1 2 1 0 0 0 N26 +Campbell 11 1-2 .500 0-0 .000 2-4 .500 1-3 4 2 1 0 0 0 N30 -UNCW 17 2-2 1.000 0-0 .000 2-4 .500 1-3 4 2 1 0	N18	Maine					.000		.667			-	0	-	3	- ·	10
N26 •Campbell 11 1-2 .500 0-0 .000 2-4 .500 1-1 2 1 0 1 0 0 N28 •at Longwood 14 2-4 .500 0-0 .000 2-2 1.000 0-3 3 1 1 0 0 N28 •at Longwood 14 2-4 .500 0-0 0.00 2-2 1.000 0-3 3 1 1 0 <t< td=""><td>N19</td><td>Holy Cross</td><td>13</td><td>1-3</td><td>.333</td><td>0-0</td><td>.000</td><td>1-1</td><td>1.000</td><td>1-2</td><td>3</td><td></td><td></td><td></td><td>0</td><td></td><td>3</td></t<>	N19	Holy Cross	13	1-3	.333	0-0	.000	1-1	1.000	1-2	3				0		3
N28 •at Longwood 14 2.4 500 0-0 .000 2.2 1.000 0-3 3 1 1 1 0 0 N30 •UNCW 17 2.2 1.000 0-0 .000 2.4 .500 1.3 4 2 1 0 0 0 at UMSWon 15 1.1 1.00 0.0 0.00 3.4 7.2 1.2 3 1 1 0	N22	at Hampton	10	0-0	.000	0-0	.000	1-2	.500	0-1		3	0	3	0	0	1
N30 • UNCW 17 2-2 1.000 0-0 0.000 2-4 .500 1-3 4 2 1 0 0 0 D3 at Towson 15 1-1 1.000 0-0 .000 2-4 .500 1-3 4 2 1 0	N26	Campbell	11	1-2	.500	0-0	.000	2-4	.500	1-1	2	1	0	1	0	0	4
33 at Towson 15 1-1 1.000 0-0 .000 3-4 .750 1-2 3 1 0 0 2 D17 at UMBC 9 0-3 .000 0-0 .000 0-4 .750 1-2 3 1 0 0 0 1 0 0 0 1 0 0 0 1 0 0 0 1 0 0 0 1 0 0 0 1 0 0 0 1 0 <td>N28</td> <td> at Longwood </td> <td>14</td> <td>2-4</td> <td>.500</td> <td>0-0</td> <td>.000</td> <td>2-2</td> <td>1.000</td> <td>0-3</td> <td>3</td> <td>1</td> <td>1</td> <td>1</td> <td>0</td> <td>0</td> <td>6</td>	N28	 at Longwood 	14	2-4	.500	0-0	.000	2-2	1.000	0-3	3	1	1	1	0	0	6
D17 at UMBC 9 0-3 .000 0-0 .000 0-12 3 0 0 1 0 D D17 at UMGC 4 0-0 .000 0-0 .000 1-2 3 0 0 1 1 0 D D21 UNCG 4 0-0 .000 0-0 .000 0-0 .000 0-0 0 0 1 1 0 0 D D D D D D D D D 0	N30	UNCW	17	2-2	1.000	0-0	.000	2-4	.500	1-3		2	1	0	0		6
D21 UNCG 4 0-0 000 0-0 000 0-0 000 0-0 000 0-0 000 0-0 0	D3	at Towson	15	1-1	1.000	0-0	.000	3-4	.750	1-2	3	1	0	0	0	2	5
D27 at Virginia Tech 4 0-0 .000 0-0 .000 0-0 0.00 0-0 0	D17	at UMBC	9	0-3	.000	0-0	.000	0-0	.000	1-2	3	0	0	0	1	0	C
D31 at Richmond 4 1-1 1.000 0-0 .000 0-0 .000 0-1 1 0 0 0 0 J5 Drexel 5 1-3 .333 0-0 .000 0-0 .000 2-0 2 1 0 <td>D21</td> <td>UNCG</td> <td>4</td> <td>0-0</td> <td>.000</td> <td>0-0</td> <td>.000</td> <td>0-0</td> <td>.000</td> <td>0-0</td> <td>0</td> <td>0</td> <td>0</td> <td>1</td> <td>0</td> <td>0</td> <td>(</td>	D21	UNCG	4	0-0	.000	0-0	.000	0-0	.000	0-0	0	0	0	1	0	0	(
J5 Drexel 5 1-3 .333 0-0 .000 0-0 .000 2-0 2 1 0 0 0 0 17 atUNCW 8 0-2 .000 0-0 .000 2-2 1.00 0 </td <td>D27</td> <td>at Virginia Tech</td> <td>4</td> <td>0-0</td> <td>.000</td> <td>0-0</td> <td>.000</td> <td>0-0</td> <td>.000</td> <td>0-0</td> <td>0</td> <td>1</td> <td>1</td> <td>0</td> <td>0</td> <td>0</td> <td>(</td>	D27	at Virginia Tech	4	0-0	.000	0-0	.000	0-0	.000	0-0	0	1	1	0	0	0	(
J7 at UNCW 8 0-2 .000 0-0 .000 2-2 1.000 1-2 3 0 0 0 0 1 J12 GMU 11 1-1 1.000 0-0 .000 2-2 1.000 1-2 3 0 0 0 0 1 J14 at GSU 8 0-2 .000 0-0 .000 0-2 .000 0-1 1 0	D31	at Richmond	4	1-1	1.000	0-0	.000	0-0	.000	0-1	1	0	0	0	0	0	2
$ \begin{array}{c ccccccccccccccccccccccccccccccccccc$	J5	Drexel	5	1-3	.333	0-0	.000	0-0	.000	2-0	2	1	0	0	0	0	2
J14 at GSU 8 0-2 .000 0-2 .000 0-1 1 1 0 0 0 J19 at VCU 9 1-4 .250 0-1 .000 0-2 1.000 0-1 1 1 0 0 0 0 0 J10 at VCU 9 1-4 .250 0-1 .000 0-2 1.000 0-2 0 0 0 0 0 0 0 0 0 J20 ODU 8 1-2 .500 0-0 .000 0-0 .000 0-2 2 5 0 2 0 <t< td=""><td>J7</td><td>at UNCW</td><td>8</td><td>0-2</td><td>.000</td><td>0-0</td><td>.000</td><td>2-2</td><td>1.000</td><td>1-2</td><td>3</td><td>0</td><td>0</td><td>0</td><td>0</td><td>0</td><td>2</td></t<>	J7	at UNCW	8	0-2	.000	0-0	.000	2-2	1.000	1-2	3	0	0	0	0	0	2
119 at VCU 9 1-4 .250 0-1 .000 2-2 1.000 1-1 2 0 0 1 0 0 121 ODU 8 1-2 .500 0-0 .000 0-0 .000 0-2 2 5 0 0 0 0 126 at GMU 9 1-2 .500 0-0 .000 0-0 0.00 0.00 0-0 0.00 0-0 0.0	J12	GMU	11	1-1	1.000	0-0	.000	0-0	.000	0-0	0	0	0	0	1	0	2
121 ODU 8 1-2 500 0-0 000 0-2 2 5 0 2 0 126 at GMU 9 1-2 500 0-0 000 0-0 000 0-2 2 5 0 2 0 126 at GMU 9 1-2 500 0-0 000 0-0 000 0-0 0 1 1 2 0 0 128 JMU 10 1-3 333 0-0 0.00 0-0 0.00 0-3 3 1 0 0 0 0 128 JMU 10 1-3 333 0-0 0.00 0-1 000 0-0 0.00 0 <td>J14</td> <td>at GSU</td> <td>8</td> <td>0-2</td> <td>.000</td> <td>0-0</td> <td>.000</td> <td>0-2</td> <td>.000</td> <td>0-1</td> <td>1</td> <td>1</td> <td>0</td> <td>0</td> <td>0</td> <td>0</td> <td>(</td>	J14	at GSU	8	0-2	.000	0-0	.000	0-2	.000	0-1	1	1	0	0	0	0	(
126 at GMU 9 1-2 500 0-0 1000 0-0 000 0-0 0.00 0-0 0.00 0-0 0 1 0 2 0 0 128 JMU 10 1-3 333 0-0 000 0-0 000 0-3 3 1 0 0 0 72 at Northeastern 5 1-1 1.000 0-0 000 0-1 0.00 0-0 0.00 0-1 0.00 0-1 0	J19	at VCU	9	1-4	.250	0-1	.000	2-2	1.000	1-1	2	0	0	1	0	0	2
128 JMU 10 1-3 .333 0-0 .000 0-0 .000 0-3 3 1 0	J21	ODU	8	1-2	.500	0-0	.000	0-0	.000	0-2	2	5	0	2	0	0	2
F2 at Northeastern 5 1-1 1.000 0-0 .000 0-1 .000 0-0 0 1 0 0 0 F4 GSU 14 3-3 1.000 0-0 .000 1-1 1.000 1-3 4 2 1 0 0 F9 at ODU 17 0-1 .000 0-0 .000 1-2 1.000 1-3 4 2 1 0 0 F11 at JMU 3 0-0 .000 0-0 .000 1-2 .500 0-0 0 <th< td=""><td>J26</td><td>at GMU</td><td>9</td><td>1-2</td><td>.500</td><td>0-0</td><td>.000</td><td>0-0</td><td>.000</td><td>0-0</td><td>0</td><td>1</td><td>0</td><td>2</td><td>0</td><td>0</td><td>2</td></th<>	J26	at GMU	9	1-2	.500	0-0	.000	0-0	.000	0-0	0	1	0	2	0	0	2
F4 GSU 14 3-3 1.000 0-0 .000 1-1 1.000 1-3 4 2 1 1 0 0 F9 at ODU 17 0-1 .000 0-0 .000 2-1 1.00 1.0 0 F1 at JMU 3 0-0 .000 0-0 .000 2-2 1.00 0 </td <td>J28</td> <td>JMU</td> <td>10</td> <td>1-3</td> <td>.333</td> <td>0-0</td> <td>.000</td> <td>0-0</td> <td>.000</td> <td>0-3</td> <td>3</td> <td>1</td> <td>0</td> <td>0</td> <td>0</td> <td>0</td> <td>2</td>	J28	JMU	10	1-3	.333	0-0	.000	0-0	.000	0-3	3	1	0	0	0	0	2
F9 at ODU 17 0-1 .000 0-0 .000 2-2 1.000 1-5 6 2 0 3 1 F11 at JMU 3 0-0 .000 0-0 .000 1-2 .500 0-0 0 </td <td>F2</td> <td>at Northeastern</td> <td>15</td> <td>1-1</td> <td>1.000</td> <td>0-0</td> <td>.000</td> <td>0-1</td> <td>.000</td> <td>0-0</td> <td>0</td> <td>1</td> <td>0</td> <td>1</td> <td>0</td> <td>0</td> <td>2</td>	F2	at Northeastern	15	1-1	1.000	0-0	.000	0-1	.000	0-0	0	1	0	1	0	0	2
F11 at JMU 3 0-0 .000 0-0 .500 0-0 0	F4	GSU	14	3-3	1.000	0-0	.000	1-1	1.000	1-3	4	2	1	1	0	0	7
F15 Delaware 7 1-1 1.000 0-0 .000 0-0 1-3 4 0 <td>F9</td> <td>at ODU</td> <td>17</td> <td>0-1</td> <td>.000</td> <td>0-0</td> <td>.000</td> <td>2-2</td> <td>1.000</td> <td>1-5</td> <td>6</td> <td>2</td> <td>0</td> <td>3</td> <td>1</td> <td>0</td> <td>2</td>	F9	at ODU	17	0-1	.000	0-0	.000	2-2	1.000	1-5	6	2	0	3	1	0	2
F15 Delaware 7 1-1 1.000 0-0 .000 0-0 1-3 4 0 <td>F11</td> <td>at JMU</td> <td>3</td> <td>0-0</td> <td>.000</td> <td>0-0</td> <td>.000</td> <td>1-2</td> <td>.500</td> <td>0-0</td> <td>0</td> <td>0</td> <td>0</td> <td>0</td> <td>0</td> <td>0</td> <td>1</td>	F11	at JMU	3	0-0	.000	0-0	.000	1-2	.500	0-0	0	0	0	0	0	0	1
F20 Hofstra 8 0-0 .000 0-0 .000 1-2 3 0 0 0 1 F23 at Drexel DNP DNP 0	F15		7	1-1	1.000	0-0	.000	0-0	.000	1-3	4	0	0	0	0	0	2
F25 VCU 6 0-1 .000 0-0 .000 0-0 .000 0-0 0 0 0 1 0 0	F20		8	0-0	.000	0-0	.000	0-0	.000	1-2	3	0	0	0	0	1	C
F25 VCU 6 0-1 .000 0-0 .000 0-0 .000 0-0 0 0 0 1 0 0	F23	at Drexel			-			DNP									
	F25	VCU	6	0-1	.000	0-0	.000	0-0	.000	0-0	0	0	0	1	0	0	(
	M3	vs. VCU (CAA)	5	1-1	1.000	0-0	.000	0-0	.000	0-1	1	1	0	1	0	1	2

Games started

ALEX SMITH

MEDIA

2006-07 WILLIAM AND MARY MEN'S BASKETBALL MEDIA GUIDE

SOPHOMORE FORWARD

Pater Stein

W&M BASKETBALI

PREVIEW

	Va.e	11	1
R	1/		
15	IRE		

Off the Court Favorite sport besides basketball: Soccer

Favorite sports movie: Rudy

Favorite TV show: Entourage

Worst fear: Sleeping through life

Career aspirations: Investment banker/trader

Who would play me in a movie about my life: Will Ferrell

Best basketball arena/facility I have played in:

Target Center (Minnesota Timberwolves)

Basketball arena/facility I would like to play in:

Cameron Indoor Stadium (Duke)

Best friend on another college team: Jeremy Barr (USC)

Craziest ambition: To go sky diving

One thing I cannot live without: Sleep

Three words that best describe Coach Shaver: Tenacious, intense, noble

Funniest player on the team: Kyle Carrabine

I will spend my first paycheck after college on: The stock market

Stein's Career Statistics																
Season	G-GS	Min-Avg	FG-A	Pct	3FG-A	Pct	FT-A	Pct	OR-DR	Reb-Avg	PF-FO	Α	то	Blk	St	Pts-Avg
2005-06	25-3	371-14.8	41-71	.577	0-6	.000	19-32	.594	19-30	49-2.0	44-1	18	33	4	9	101-4.0
Career	25-3	371-14.8	41-71	.577	0-6	.000	19-32	.594	19-30	49-2.0	44-1	18	33	4	9	101-4.0



PETER STEIN

Sophomore • Forward • 6-9 • 220

Bellaire, Texas/Westbury Christian

Stein's Career Highs

Points	16 vs. James Madison (1/28/06)
Field Goals	6 vs. Campbell (11/26/05)
Field Goal Attempts	7, three times, most recently at Drexel (2/23/06)
Three-Point Field Goals	None
Three-Point Field Goal Attempts	1, six times, most recently vs.VCU (2/25/06)
Free Throws	8 vs. James Madison (1/28/06)
Free Throw Attempts	11 vs. James Madison (1/28/06)
Rebounds	6 vs. Delaware (2/15/06)
Assists	3, three times, most recently vs. Hofstra (2/20/06)
Steals	2, two times, most recenlty vs. Hofstra (2/20/06)
Blocked Shots	2 at Old Dominion (2/9/06)
Minutes	24 vs. Delaware (2/15/06)

Freshman Year (2005-06)

Played in 25 contests, while making a trio of starts ... Started the opening two games of the season against Maine (11/18) and Holy Cross (11/19) ... Also started at Drexel (2/23) ... Averaged 14.8 minutes per game, while shooting .577 (41-of-71) from the field ... Finished the season with averages of 4.0 points and 2.0 rebounds per game ... Scored in double figures on three occasions ... Had a career high 16 points on a perfect 4-of-4 from the field and 8-of-11 from the free throw line in an 86-68 victory over James Madison (1/28) ... Scored 12 points on 6-of-7 shooting against Campbell (11/26) ... Pulled down a career-high six rebounds against Delaware (2/15) ... Blocked a pair of shots against Old Dominion (2/9) ... Dished out three assists on three occasions against Campbell (11/26), James Madison (1/28) and Hofstra (2/20).

Prep Career

Played four years for head coach Greg Glenn at Westbury Christian School ... Two-time all-state selection ... Helped team win three Texas Private School state championships, including his senior season, when the team went 34-6 ... Averaged 12 points and eight rebounds a game as a senior ... McDonalds All-America nominee ... Played on Houston Select AAU team ... Also lettered two years in soccer.

Personal

Full name is Peter Cooper Stein ... Son of Michael Stein and Allison Scott ... Born Oct. 20, 1986 in Houston, Texas ... Majoring in business.

MEDIA

Sophomore Forward

AB(


PETER STEIN

W&M BASKETBALL

PREVIEW

STAFF

2.144



11

5

181 15

Date	Opponent	Min	FG-A	Pct	3FG-A	Pct	FT-A	Pct	0-D	Tot	PF	Α	то	В	s	Pts
N18	Maine	16	0-2	.000	0-0	.000	0-0	.000	0-1	1	1	0	0	0	1	0
N19	 Holy Cross 	9	0-1	.000	0-0	.000	0-0	.000	1-0	1	2	0	2	0	0	0
N22	at Hampton	15	3-5	.600	0-1	.000	1-2	.500	1-1	2	2	0	1	0	0	7
N26	Campbell	22	6-7	.857	0-0	.000	0-0	.000	1-3	4	3	3	1	0	2	12
N28	at Longwood	12	1-2	.500	0-0	.000	0-0	.000	0-5	5	4	1	2	0	0	2
N30	UNCW	12	1-1	1.000	0-0	.000	0-0	.000	0-2	2	0	0	1	0	0	2
D3	at Towson	12	0-0	.000	0-0	.000	0-0	.000	1-1	2	0	0	3	1	1	0
D17	at UMBC	12	1-1	1.000	0-0	.000	0-0	.000	0-1	1	0	0	3	0	0	2
D21	UNCG						DNP									
D27	at Virginia Tech						DNP									
D31	at Richmond	3	0-0	.000	0-0	.000	0-0	.000	0-0	0	0	1	0	0	0	0
J5	Drexel	13	2-4	.500	0-1	.000	0-0	.000	0-3	3	3	1	1	0	0	4
J7	at UNCW	15	0-0	.000	0-0	.000	3-4	.750	2-0	2	0	1	2	0	1	3
J12	GMU	12	0-3	.000	0-1	.000	0-0	.000	0-1	1	2	1	1	0	0	0
J14	at GSU						DNP									
J19	at VCU	7	0-0	.000	0-0	.000	0-0	.000	0-0	0	2	1	2	0	0	0
J21	ODU	18	3-4	.750	0-0	.000	2-4	.500	2-1	3	2	1	1	0	0	8
J26	at GMU	17	2-5	.400	0-1	.000	0-0	.000	0-1	1	3	0	2	0	0	4
J28	JMU	19	4-4	1.000	0-0	.000	8-11	.727	1-1	2	4	3	0	0	1	16
F2	at Northeastern	15	2-3	.667	0-0	.000	0-0	.000	1-0	1	0	0	0	0	0	4
F4	GSU	16	1-1	1.000	0-0	.000	0-0	.000	0-0	0	2	0	2	0	0	2
F9	at ODU	16	1-2	.500	0-0	.000	0-0	.000	0-1	1	1	0	1	2	0	2
F11	at JMU	18	1-3	.333	0-0	.000	1-2	.500	3-0	3	5	1	1	1	0	3
F15	Delaware	24	2-4	.500	0-0	.000	0-0	.000	2-4	6	3	1	4	0	0	4
F20	Hofstra	20	4-7	.571	0-1	.000	1-1	1.000	0-1	1	1	3	0	0	2	9
F23	 at Drexel 	19	4-7	.571	0-0	.000	2-6	.333	2-2	4	0	0	2	0	1	10
F25	VCU	17	1-3	.333	0-1	.000	1-2	.500	2-1	3	3	0	1	0	0	3
M3	vs VCU (CAA)	12	2-2	1.000	0-0	.000	0-0	.000	0-0	0	1	0	0	0	0	4

TRIBI

Games started

OPPONENTS

THE TRIBE

HISTORY

RECORDS

THE COLLEGE

MEDIA

JUNIOR GUARD

Marcus Barnett

MARCUS BARNETT JUNIOR • GUARD • 6-2 • 195

HAMPTON, VA./PHOEBUS

Prep Career

A three-year letterwinner as a point and shooting guard for coach Mark Casseri and coach David Blizzard at Phoebus ... A 2004 Basketball Zooms Scholar-Athlete Award winner ... Was the Phoebus team captain in 2003-04 ... Played in the Boo Williams AAU League ... Involved in National Honor Society, Spanish Honor Society, Spanish Club, Key Club, Math Honor Society, Principal's Advisory Committee and SCA in high school ... Also ran track and cross country in high school ... Earned two letters in track and field, running the mile and competing in the high jump ... Earned three letters in cross country.

Personal

Full name is Marcus Ryan Barnett ... Born May 21, 1986 in Bethesda, Md. ... The son of Lavonne and Doreen Barnett ... Enjoys basketball, listening to music, watching movies, lifting weights and hanging out with friends ... Majoring in kinesiology.



PREVIEW

W&M BASKETBALI

STAFF

MEDIA

42

Favorite Website:

One thing I cannot live without: Mom

Pets: Dog named Chewy and a ferret named Roadkill

Off the Court Favorite sport aside from basketball: Boxing

Favorite cartoon growing up: Rugrats

Favorite sports movie: He Got Game

Favorite TV show: The Jamie Foxx Show

People would be surprised to know: I used to live and grew up in Italy

Worst fear: Spiders

Favorite class at W&M: Motor learning

Who would play me in a movie about my life: **Denzel Washington**

Best basketball arena/facility I have played in: Greensboro Coliseum

Basketball arena/facility I would like to play in: Staples Center (Los Angeles Lakers)

NBA player that my game most resembles: Kobe Bryant (Los Angeles Lakers)

CD or song currently in my CD player or IPod: Trae - Restless

Favorite album: All Eyes on Me - Tupac

Google.com

FRESHMAN CENTER

STEVEN HESS

STLEVEN HESS Freshman • Center • 6-10 • 230

CHARLOTTE, N.C./GASTON DAY SCHOOL

Prep Career


A three-year letterwinner for Shaun Wiseman at Gaston Day ... A McDonald's All-America nominee ... Garnered All-Southern Piedmont Athletic Association honors as a junior and senior ... Averaged 13.1 points and nine rebounds as a senior ... Averaged 16 points and nine rebounds as a junior in 2005 ... Named Hardest Working Player during his senior season at Gaston Day ... As a junior, helped his team reach the semifinals of the state tournament in North Carolina's largest independent-school classification ... Played AAU for the Charlotte Royals ... President of Mu Alpha Theta in high school.

Personal

Full name is Steven Parker Hess ... Born March 3, 1987in Charlotte, N.C. ... The son of Bill and Karen Hess ... Enjoys watching movies and playing ping-pong ... Learning to play the guitar ... Intends to major in government.







Off the Court Favorite sport besides basketball: Tennis

Favorite cartoon growing up: Doug

Favorite TV show: The Colbert Report

Last good book I read: Kite Runner by Khaled Hosseini

When I was younger, I wanted to be: A policeman

Favorite class at W&M: The Supreme Court and the Constitution (freshman seminar)

Best basketball arena/facility I have played in: Dean Smith Center (North Carolina)

Best friend on another college team: Brandis Raley-Ross (South Carolina)

I came to W&M because: Education and play in a tough conference like the CAA

Favorite album: "Get Lifted" – John Legend

Favorite Website: ComedyCentral.com

One thing I cannot live without: Internet access

Nicknames: Grits 'n Gravy

Three words that best describe Coach Shaver: Passionate, intelligent, trustworthy

Funniest player on the team: Chris Darnell

Pets: Golden retriever named Chase

I will spend my first paycheck after college on: Celebration dinner

MEDIA

FRESHMAN GUARD

Matt McFadden

PREVIEW

W&M BASKETBALL

STAFF

RECORDS





Off the Court Favorite sport aside from basketball: Football

Favorite sports movie: Cinderella Man

Favorite TV show: Pardon the Interruption

Last good book I read: The Bible

When I was younger, I wanted to be: A chef

Who would play me in a movie about my life: Adam Sandler

Best basketball arena/facility I have played in: The Palestra (Philadelphia)

Best friend on another college team: Dan Werner (Florida)

NBA player that my game most resembles: Jason Williams

Toughest player I have played against: O.J. Mavo

CD or song currently in my CD player or IPod: Jimmy Buffet's Greatest Hits

Favorite Website: ebaumsworld.com

One thing I cannot live without: My cell phone and Bible

Three words that best describe Coach Shaver: Sincere, caring, thoughtful

Funniest player on the team: Cory Cofield

I will spend my first paycheck after college on: Pic-a-lilli wings



FRESHMAN • GUARD • 6-2 • 175

Medford, N.J./Shawnee

Prep Career

A four-year letterwinner as a shooting and point guard at Shawnee ... A three-time team captain ... Earned All-Olympic Conference honors as a junior and senior ... A second-team All-Group 4 selection ... Averaged 15.1 points, 4.4 assists and 2.3 rebounds as a senior after averaging 13 points, five assists, four rebounds and 2.5 steals per game as a junior ... Led Shawnee to the South Jersey Group 4 Championship and to the semifinals of the state tournament ... Team finished his junior season with a 25-2 overall record ... Played AAU with Troy Murphy's Jersey Shore Warriors.

Personal

Born Oct. 28, 1987 in Mt. Laurel, N.J. ... The son of John and Debbie McFadden ... Father, John, played four years of basketball at Rutgers ... Enjoys basketball, the beach and hanging out with friends ... Intends to major in finance.





2006-07 WILLIAM AND MARY MEN'S BASKETBALL MEDIA GUIDE

MEDIA

FRESHMAN GUARD

DAVID SCHNEIDER

W&M BASKETBALL

MEDIA

DAVID SCHNEIDER Freshman • Guard • 6-3 • 175

PHOENIX, ARIZ./BROPHY PREP

Prep Career


Earned honorable mention 5A All-State honors at Brophy College Prep ... Garnered first-team all-region accolades in 2005 and 2006 ... As a senior at Brophy Prep, averaged 18 points, six rebounds, six assists and two steals ... Lettered three years as a point and shooting guard for coach Mark Granger ... Played AAU for High Five America and Schneiderallstars.com ... Also lettered in volleyball in high school.

Personal

Born May 18, 1987 in Toledo, Ohio ... The son of Jeff Schneider and Gloria Collier ... Father, Jeff, played basketball at Virginia Tech (1978-82) and was drafted by the Houston Rockets in the fifth round of the 1982 NBA Draft ... Honored with the Ethics Award and the St. Ignatius of Loyola Award for being religious in high school ... Enjoyed playing the guitar and swimming ... Intends to major in economics.







Off the Court Favorite sport aside from basketball: Tennis

Last good book I read: Romeo & Juliet/Bible

People would be surprised to know I: Write songs and sing them

Career aspirations: To be a lawyer or history teacher

Favorite class at W&M: English: Reading the Romance

Greatest basketball moment: Playing my sophomore year of high school with my older brother (Kevin)

Best basketball arena/facility I have played in: Wells Fargo Arena (Arizona State)

Basketball arena/facility I would like to play in: United Airways Arena (Phoenix Suns)

Best friend on another college team: Kevin Schneider (Hawaii – Pacific)

NBA player that my game most resembles: Steve Nash (Phoenix Suns)

Craziest ambition: Flying a plane

Favorite Website: www.ultimateguitar.com

Summer job I disliked the most: Blockbuster (CSR)


Three words that best describe Coach Shaver: Passionate, caring, tough (always wanting you to be your best in life and basketball)

Funniest player on the team: All of them are unique in their own ways

2006-07 WILLIAM AND MARY MEN'S BASKETBALL MEDIA GUIDE

FRESHMAN FORWARD

DANNY SUMNER



Off the Court Favorite sport besides basketball: Football

Favorite sports movie: Love and Basketball

Favorite TV show: Fresh Prince of Bel-Air

Last good book I read: Hoop Dreams

Worst fear: God

When I was younger, I wanted to be: A firefighter

Greatest basketball moment: Winning Virginia State AAU Championship when I was 11

Best basketball arena/facility I have played in: MCI Center (Washington Wizards)

Basketball arena/facility I would like to play in: Any NBA arena

Best friend on another college team: Daryl Proctor (UMBC)

NBA player that my game most resembles: Tracy McGrady (Houston Rockets)

Favorite Website: Google.com

One thing I cannot live without: God

Nicknames: D-Money

Three words that best describe Coach Shaver: Honest, compassionate, funny

I will spend my first paycheck after college on: House

DANNY SUMNER Freshman • Forward • 6-7 • 190

• FURWARD • U-*1* • 190

FAIRFAX, VA./PAUL VI

Prep Career

Named to the *Washington Post* First-Team All-Metro squad as a senior ... Honored with the Ron Johnson Award as the Five Star Most Promising Guard Prospect ... A First-Team *D.C. Examiner* and WCACA All-Conference selection ... Named the Virginia Independent Schools State Player of the Year in 2006 ... Averaged 19.3 points, 8.6 rebounds, 2.0 assists and 2.0 blocks per game as a senior at Paul VI Catholic ... Finished with averages of 14 points and 10 rebounds in 2005 ... Led team to the Virginia Independent Schools Division I State final in 2004 and 2005, while advancing to the semifinals in 2006 ... A honorable mention *Washington Post* All-Metro pick as a junior ... Played AAU with the Prince William Pacers, Richmond Squires and Metro Players ... Also participated in peer mentoring in high school.

Personal

Born Dec. 6, 1987 in Elizabethtown, Ky. ... The son of Danny and Kents Sumner ... Enjoys spending time with family, watching movies and traveling ... First W&M player from Paul VI since David Cully, who graduated from W&M in 1996 as the College's all-time blocked shots leader (248) ... Intends to major in sociology.





2006-07 WILLIAM AND MARY MEN'S BASKETBALL MEDIA GUIDE


PREVIEW

THE TRIBU

RECORDS

46

MEDIA



Opponents

Kansas State Wildcats

Nov. 11 • Manhattan. Kan. • TBA

University Information

Location: Manhattan, Kan. Enrollment: 23,151 Founded: 1863 Colors: Purple and White Conference: Big 12 Nickname: Wildcats Arena (Capacity): Bramlage Coliseum (13,344) President: Dr. Jon Wefald (Pacific Lutheran '59) Athletics Director: Tim Weiser (Emporia State '81)

Basketball Information

Head Coach: Bob Huggins (West Virginia, 1977) Record at Kansas State: First Season Overall Record: 567-199 (24 seasons) Assistant Coaches: Frank Martin (FIU, 1993) Dalonte Hill (Charlotte, 2001) Erik Martin (Cincinnati, 1993) Lettermen Returning/Lost: 7/8 Starters Returning/Lost: 3/1 2005-06 Record: 15-13 2005-06 Conference Record/Finish: 6-10/T7th 2005-06 Postseason: None

Series Information

Series Record: First Meeting First Meeting: First Meeting Last Meeting: First Meeting

Sports Information

Basketball Contact: Tom Gilbert Office Phone: (785) 532-7979 Fax: (785) 532-6093 Press Row Phone: (785) 539.3423 Email: tgilbert@k-state.edu Mailing Address: 1800 College Avenue, Bramlage Coliseum, Suite 37, Manhattan, KS 66502 Website: www.kstatesports.com

2006-07 Schedule

2000-07 50	ieuuie	
Nov. 11	WILLIAM AND MARY	TBA
Nov. 15	at Rutgers	6:30 PM
Nov. 18	TENNESSEE TECH	TBA
Nov. 21	at New Mexico	7:00 PM
Nov. 25	COPPIN STATE	TBA
Nov. 29	at California	TBA
Dec. 2	at Colorado State	4:00PM
Dec. 5	CLEVELAND STATE	TBA
Dec. 9	at North Dakota State	7:00 PM
Dec. 17	#Kennesaw (Ga.) State	1:00 PM
Dec. 19	#Maryland-Eastern Shore	7:00 PM
Dec. 22	#USC	5:00 PM
Dec. 23	Las Vegas Holiday Classic	TBA
Jan. 3	at Xavier	6:00 PM
Jan. 6	at Texas A&M *	7:00 PM
Jan. 8	TEXAS TECH *	9:00 PM
Jan. 13	at Missouri *	3:00 PM
Jan. 17	BAYLOR *	TBA
Jan. 20	at lowa State *	12:30 PM
Jan. 22	CHICAGO STATE	TBA
Jan. 27	NEBRASKA *	TBA
Jan. 31	MISSOURI *	8:00 PM
Feb. 3	at Texas *	2:30 PM
Feb. 7	at Kansas *	8:00 PM
Feb. 10	COLORADO *	5:00 PM
Feb. 13	at Nebraska *	7:05 PM
Feb. 17	IOWA STATE *	5:00 PM
Feb. 19	KANSAS *	9:00 PM
Feb. 24	at Colorado *	3:00 PM
Feb. 27	at Oklahoma State *	8:00 PM
Mar. 3	OKLAHOMA *	2:30 PM
Mar. 8-11	Big 12 Tournament	

- Las Vegas Holiday Classic * - Big 12 Games

WAGNER SEAHAWKS

Nov. 20 • Williamsburg. Va. • 7 pm

University Information

Location: Staten Island, N.Y. Enrollment: 2.000 Founded: 1883 Colors: Green and White Conference: Northeast Nickname: Seahawks Arena (Capacity): Spiro Sports Center (2,100) President: Dr. Richard Guarasci (Fordham, 1967) Athletics Director: Walt Hameline (Brockport St., 1975)

Basketball Information

Head Coach: Mike Deane (Potsdam St., 1974) Record at Wagner: 40-46 (Three seasons) Overall Record: 383-266 (22 seasons) Assistant Coaches: Kenyon Spears (Lamar, 2001) Marloyn Sears (Newman, 2001) John Pugliese (UW-Platteville, 2006) Lettermen Returning/Lost: 9/4 Starters Returning/Lost: 4/1 2005-06 Record: 13-14 2005-06 Conference Record/Finish: 6-12/10th 2005-06 Postseason: None

Series Information

Series Record: W&M leads, 2-0 First Meeting: W&M won, 77-65 (12/14/74) at W&M Last Meeting: W&M won, 80-52 (1/3/76) at W&M

Sports Information

Basketball Contact: Todd Vatter Office Phone: (718) 390-3227 Fax: (718) 390-3347 Press Row Phone: (718) 420-4433 Email: tvatter@wagner.edu Mailing Address: One Campus Rd., Spiro Sports Center, Staten Island, NY 10301 Website: www.wagnerathletics.edu

2

2006-07 S	chedule	
Nov. 10	LAFAYETTE	TBA
Nov. 14	at Manhattan	TBA
Nov. 18	at UMES	TBA
Nov. 20	at William and Mary	7 PM
Nov. 25	VERMONT	TBA
Nov. 28	BROWN	TBA
Dec. 2	YALE	TBA
Dec. 5	at Columbia	TBA
Dec. 9	ROBERT MORRIS *	TBA
Dec. 15	UNION	TBA
Dec. 19	at Purdue	TBA
Dec. 21	at Indiana State	TBA
Jan. 4	at Monmouth *	7:00 pm
Jan. 6	at Fairleigh Dickinson *	TBA
Jan. 11	at St. Francis (N.Y.) *	7:00 pm
Jan. 13	QUINNIPIAC *	4:00 pm
Jan. 18	LONG ISLAND *	TBA
Jan. 10		
Jan. 20	ST. FRANCIS (N.Y.) *	4:00 pm
Jan. 20 Jan. 25	ST. FRANCIS (N.Y.) * at Mount St. Mary's *	4:00 pm 7:00 pm
Jan. 20	ST. FRANCIS (N.Y.) * at Mount St. Mary's * SAINT FRANCIS (PA) *	4:00 pm 7:00 pm TBA
Jan. 20 Jan. 25 Jan. 27 Feb. 1	ST. FRANCIS (N.Y.) * at Mount St. Mary's * SAINT FRANCIS (PA) * SACRED HEART *	4:00 pm 7:00 pm TBA TBA
Jan. 20 Jan. 25 Jan. 27 Feb. 1 Feb. 3	ST. FRANCIS (N.Y.) * at Mount St. Mary's * SAINT FRANCIS (PA) * SACRED HEART * at Long Island *	4:00 pm 7:00 pm TBA TBA 4:00 pm
Jan. 20 Jan. 25 Jan. 27 Feb. 1 Feb. 3 Feb. 8	ST. FRANCIS (N.Y.) * at Mount St. Mary's * SAINT FRANCIS (PA) * SACRED HEART * at Long Island * MONMOUTH *	4:00 pm 7:00 pm TBA TBA 4:00 pm 7:00 pm
Jan. 20 Jan. 25 Jan. 27 Feb. 1 Feb. 3 Feb. 8 Feb. 10	ST. FRANCIS (N.Y.) * at Mount St. Mary's * SAINT FRANCIS (PA) * SACRED HEART * at Long Island * MONMOUTH * at Sacred Heart *	4:00 pm 7:00 pm TBA TBA 4:00 pm 7:00 pm TBA
Jan. 20 Jan. 25 Jan. 27 Feb. 1 Feb. 3 Feb. 8 Feb. 10 Feb. 15	ST. FRANCIS (N.Y.) * at Mount St. Mary's * SAINT FRANCIS (PA) * SACRED HEART * at Long Island * MONMOUTH * at Sacred Heart * at Robert Morris *	4:00 pm 7:00 pm TBA 4:00 pm 7:00 pm TBA 7:00 pm
Jan. 20 Jan. 25 Jan. 27 Feb. 1 Feb. 3 Feb. 8 Feb. 10 Feb. 15 Feb. 17	ST. FRANCIS (N.Y.) * at Mount St. Mary's * SAINT FRANCIS (PA) * SACRED HEART * at Long Island * MONMOUTH * at Sacred Heart * at Robert Morris * at Saint Francis (Pa.) *	4:00 pm 7:00 pm TBA 4:00 pm 7:00 pm TBA 7:00 pm 7:00 pm
Jan. 20 Jan. 25 Jan. 27 Feb. 1 Feb. 3 Feb. 8 Feb. 10 Feb. 15 Feb. 17 Feb. 22	ST. FRANCIS (N.Y.) * at Mount St. Mary's * SAINT FRANCIS (PA) * SACRED HEART * at Long Island * MONMOUTH * at Sacred Heart * at Robert Morris * at Saint Francis (Pa.) * MOUNT ST. MARY'S *	4:00 pm 7:00 pm TBA TBA 4:00 pm 7:00 pm 7:00 pm 7:00 pm TBA
Jan. 20 Jan. 25 Jan. 27 Feb. 1 Feb. 3 Feb. 8 Feb. 10 Feb. 15 Feb. 15 Feb. 17 Feb. 22 Feb. 24	ST. FRANCIS (N.Y.) * at Mount St. Mary's * SAINT FRANCIS (PA) * SACRED HEART * at Long Island * MONMOUTH * at Sacred Heart * at Robert Morris * at Saint Francis (Pa.) * MOUNT ST. MARY'S * FAIRLEIGH DICKINSON *	4:00 pm 7:00 pm TBA TBA 4:00 pm 7:00 pm 7:00 pm TBA TBA TBA
Jan. 20 Jan. 25 Jan. 27 Feb. 1 Feb. 3 Feb. 8 Feb. 10 Feb. 15 Feb. 17 Feb. 17 Feb. 22 Feb. 24 Feb. 26	ST. FRANCIS (N.Y.) * at Mount St. Mary's * SAINT FRANCIS (PA) * SACRED HEART * at Long Island * MONMOUTH * at Sacred Heart * at Robert Morris * at Saint Francis (Pa.) * MOUNT ST. MARY'S * FAIRLEIGH DICKINSON * at CCSU *	4:00 pm 7:00 pm TBA TBA 4:00 pm 7:00 pm 7:00 pm 7:00 pm TBA
Jan. 20 Jan. 25 Jan. 27 Feb. 1 Feb. 3 Feb. 8 Feb. 10 Feb. 15 Feb. 15 Feb. 17 Feb. 22 Feb. 24	ST. FRANCIS (N.Y.) * at Mount St. Mary's * SAINT FRANCIS (PA) * SACRED HEART * at Long Island * MONMOUTH * at Sacred Heart * at Robert Morris * at Saint Francis (Pa.) * MOUNT ST. MARY'S * FAIRLEIGH DICKINSON *	4:00 pm 7:00 pm TBA TBA 4:00 pm 7:00 pm 7:00 pm TBA TBA TBA

* Northeast Conference Games

HOLY CROSS CRUSADERS

Nov. 25 • Worcester. Mass. • 2 pm

University Information

Location: Worcester, Mass. Enrollment: 2,788 Founded: 1843 Colors: Royal Purple Conference: Patroit League Nickname: Crusaders Arena (Capacity): Hart Center (3.600) President: Rev. Michael C. McFarland, S.J. (Cornell, 1969) Athletics Director: Richard M. Regan, Jr. (Holy Cross, 1976)

Basketball Information

Head Coach: Ralph Willard (Holy Cross, 1967) Record at Holy Cross: 134-80 (Seven Seasons) Overall Record: 278-204 (16 Seasons) Assistant Coaches: Andrew Sachs (Salisbury State, 1990) Mark Jerz (Holy Cross, 2003) Guillermo Sanchez (Holy Cross, 2002) Lettermen Returning/Lost: 10/2 Starters Returning/Lost: 4/1 2005-06 Record: 20-12 2005-06 Conference Record/Finish: 11-3/2nd 2005-06 Postseason: None

Series Information

Series Record: Holy Cross leads, 4-0 First Meeting: Holy Cross won, 83-78 (1/4/93) at W&M Last Meeting: Holy Cross won, 67-55 (11/19/05) at W&M

Sports Information

Basketball Contact: Charles Bare Office Phone: (508) 793-2583 Fax: (508) 793-2309 Press Row Phone: (508) 793-3980 Email: cbare@holycross.edu Mailing Address: 1 College Street, Worcester, MA, 01610 Website: www.GoHolyCross.com

2006-07 Schedule

2006-07 Sch	ieaule	
Nov. 12	FAIRFIELD	4:00 PM
Nov. 15	HAMPTON	7:00 PM
Nov. 18	SIENA	3:00 PM
Nov. 21	at Harvard	7:00 PM
Nov. 25	WILLIAM AND MARY	2:00 PM
Nov. 27	at Syracuse	7:00 PM
Nov. 29	at Yale	7:00 PM
Dec. 2	at Dayton	TBA
Dec. 6	at Duke	7:00 PM
Dec. 19	at Providence	7:30 PM
Dec. 21	GEORGE MASON	7:00 PM
Dec. 28	# La Salle	6:00 PM
Dec. 29	# Niagara	8:00 PM
Dec. 30	# Delaware	4:00 PM
Jan. 3	at Boston University	7:00 PM
Jan. 6	at Lafayette *	4:00 PM
Jan. 10	ARMY *	7:00 PM
Jan. 13	BUCKNELL *	TBA
Jan. 17	NAVY *	7:00 PM
Jan. 20	at American *	3:00 PM
Jan. 24	at Colgate *	7:00 PM
Jan. 27	LEHIGH *	3:30 PM
Jan. 31	AMERICAN *	7:00 PM
Feb. 3	LAFAYETTE *	3:30 PM
Feb. 7	at Army *	7:00 PM
Feb. 10	at Bucknell *	7:00 PM
Feb. 14	at Navy *	7:00 PM
Feb. 17	ESPN BracketBusters	TBA
Feb. 21	COLGATE *	7:00 PM
Feb. 25	at Lehigh *	1:00 PM
Feb. 28-Mar. 9	Patriot League Tournament	

- Explorer Classic (Philadelphia, PA)

* - Patroit League Games

48

PREVIEW

HISTORY

RECORDS

THE COLLEGI

OPPONENTS

2006-07

NAVY MIDSHIPMEN

Nov. 28 • Annapolis. Md. • 7 pm

University Information

Location: Annapolis, Md. Enrollment: 4,000 Founded: 1845 Colors: Navy Blue and Gold Conference: Patriot League Nickname: Midshipmen or Mids Arena: Alumni Hall (5,710) Superintendent Vice: Adm. Rodney P. Rempt, USN Director of Athletics: Chet Gladchuk

Basketball Information

Head Coach: Billy Lange (Rowan, 1994) Record at Navy: 20-36 (Two Seasons) Overall Record: 59-55 (Four Seasons) Assistant Coaches: Joe Burke (Ursinus, 1996) John Krikorian (Penn, 1996) Eugene Burroughs (Richmond, 1994) Matt Sladky (Navy, 1998) Jason Crafton (Nyack, 2003) Lettermen Returning/Lost: 7/5 Starters Returning/Lost: 4/1 2005-06 Record: 10-18 2005-06 Conference Record/Finish: 3-11 /7th 2005-06 Postseason: None

Series Information

Series Record: Navy leads, 38-19 First Meeting: Navy won, 85-69 (12/22/00) at Navy Last Meeting: Navy won, 48-20 (12/17/27) at Navy

Sports Information

Basketball Contact: Chris Forman Office Phone: (410) 293-8774 Fax: (410) 293-8954 Press Row Phone: (410) 263-3929 Email: forman@usna.edu Mailing Address: 566 Brownson Road, Annapolis, MD 21402 Website: www.navysports.com

2006-07 Schedule

2000-07 30	leuule	
Nov. 10	# Loyola (Md.)	6:00 PM
Nov. 11	# at St. John's/North Florida	TBD
Nov. 14	BROWN	7:00 PM
Nov. 16-17	# Semifinals and Finals	TBD
Nov. 19	at Stony Brook	TBA
Nov. 21	MARYLAND-EAST. SHORE	7:00 PM
Nov. 25	at Villanova	TBA
Nov. 28	WILLIAM AND MARY	7:00 PM
Dec. 1	at Longwood	7:00 PM
Dec. 4	HOWARD	7:30 PM
Dec. 7	PENNSYLVANIA	7:00 PM
Dec. 17	DELAWARE VALLEY	3:30 PM
Dec. 20	WASHINGTON (MD.)	7:00 PM
Dec. 23	at Georgetown	TBA
Dec. 30	YALE	7:00 PM
Jan. 2	at NJIT	7:00 PM
Jan. 6	at Bucknell *	7:00 PM
Jan. 10	LEHIGH *	7:00 PM
Jan. 13	LAFAYETTE *	3:30 PM
Jan. 17	at Holy Cross *	7:00 PM
Jan. 20	at Army *	1:00 PM
Jan. 24	at American *	TBA
Jan. 27	COLGATE *	3:30 PM
Feb. 3	BUCKNELL *	3:30 PM
Feb. 7	at Lehigh *	7:00 PM
Feb. 10	at Lafayette *	1:00 PM
Feb. 14	HOLY CROSS *	7:00 PM
Feb. 17	ARMY *	1:00 PM
Feb. 21	AMERICAN *	7:00 PM
Feb. 24	at Colgate *	1:00 PM
Eab 28-Mar Q	Patriot League Tournament	

Feb. 28-Mar. 9 Patriot League Tournament

- Coaches vs. Cancer Classic

* - Patroit League Games

JACKSONVILLE STATE GAMECOCKS

DEC. 1 • WILLIAMSBURG. VA. • 8:30 PM

University Information

Location: Jacksonville, Ala. Enrollment: 9.061 Founded: 1883 Colors: Red and White Conference: Ohio Valley Nickname: Gamecocks Arena (Capacity): Pete Mathews Coliseum (5,500) President: Dr. William A. Meehan Athletics Director: Jim Fuller

Basketball Information

Head Coach: Mike LaPlante (Maine, 1989) Record at JSU: 79-94 (Six Seasons) Overall Record: 11-19 (One Season) Assistant Coaches: Don Moye (Framingham St., 1980) Joel VanMeter (Morehead St., 2000) Lettermen Returning/Lost: 6/8 Starters Returning/Lost: 2/3 2005-06 Record: 16-13 2005-06 Conference Record/Finish: 12-8/4th 2005-06 Postseason: None

Series Information

Series Record: First Meeting First Meeting: First Meeting Last Meeting: First Meeting

Sports Information

Basketball Contact: Mike LaPlante Office Phone: (256) 782-5915 Fax: (256) 782-5958 Press Row Phone: (256) 782-5528 Email: underwood@jsu.edu Mailing Address: 700 Pelham Road North, Jacksonville, AL 36265 Website: www.jsugamecocksports.com

2006-07 Schedule

2000-07 Schedule				
at New Orleans	TBA			
WOFFORD	TBA			
REINHARDT	TBA			
MASSACHUSETTS	TBA			
# at William and Mary	8:30 PM			
# Cornell or VMI	TBD			
SAMFORD	TBA			
TENNESSEE-MARTIN	TBA			
at Southeast Missouri	TBA			
at Murray State	TBA			
^ at Wisconsin-Green Bay	7:30 PM			
^ Bowling Green	5:00 PM			
^ Michigan Tech	5:00 PM			
AUSTIN PEAY *	TBA			
at Samford *	2:00 PM			
at Tennessee Tech *	TBA			
at Tennessee State *	TBA			
EASTERN KENTUCKY *	TBA			
MOREHEAD STATE *	TBA			
at Austin Peay *	TBA			
at Tennessee-Martin *	TBA			
TENNESSEE STATE *	TBA			
at Eastern Illinois *	TBA			
MURRAY STATE *	TBA			
TENNESSEE TECH *	TBA			
at Morehead State *	TBA			
	TBA			
	TBA			
EASTERN ILLINOIS *	TBA			
SOUTHEAST MISSOURI *	TBA			
Ohio Valley Tournament				
	at New Orleans WOFFORD REINHARDT MASSACHUSETTS # at William and Mary # Cornell or VMI SAMFORD TENNESSEE-MARTIN at Southeast Missouri at Murray State ^ at Wisconsin-Green Bay ^ Bowling Green ^ Michigan Tech AUSTIN PEAY* at Samford * at Tennessee State * EASTERN KENTUCKY * MOREHEAD STATE * at Austin Peay * at Tennessee-Martin * TENNESSEE STATE * at Eastern Illinois * MURRAY STATE * TENNESSEE TECH * at Morehead State * at Eastern Kentucky * EASTERN KENTUCKY *			

William & Mary Tipoff (Williamsburg, VA) ^ Oneida Casino Holiday Classic (Green Bay, WI) * - Ohio Valley Conference Games

VMI Keydets

DEC. 2 • WILLIAMSBURG. VA. • 8:30 PM

University Information Location: Lexington, Va. Enrollment: 1,250 Founded: 1839 Colors: Red, White and Yellow Conference: Big South Nickname: Kevdets Arena (Capacity): Cameron Hall (5,029) Superintendent: Gen. J.H. Binford Peavy III Athletics Director: Donny White

Basketball Information

Head Coach: Duggar Baucom (Charlotte, 1995) Record at VMI: 7-20 (One season) Overall Record: 44-39(Three seasons) Assistant Coaches: Daniel Willis (Lenoir-Rhyne, 2001) Jason Allison (Liberty, 1999) David Jandrew (Charlotte, 1996) Lettermen Returning/Lost: 11/4 Starters Returning/Lost: 5/0 2005-06 Record: 7-20 2005-06 Conference Record/Finish: 2-14/9th 2005-06 Postseason: None

Series Information

Series Record: W&M leads, 76-39 First Meeting: VMI won, 24-13 (1914-15) Last Meeting: W&M won, 90-49 (1/17/96) at W&M

Sports Information

Basketball Contact: Wade Branner Office Phone: (540) 464-7253 Fax: (540) 464-7583 Press Row Phone: (540) 463-6725 Email: brannerwh@vmi.edu Mailing Address: Smith Hall, Room 116, Lexington, VA 24450 Website: www.vmikeydets.com

2006-07 Schedule

2000-07 50	ieuuie	
Nov. 10	at Ohio State &	TBA
Nov. 11	BCA Classic &	TBD
Nov. 12	BCA Classic &	TBD
Nov. 15	VIRGINIA INTERMONT	7 p.m.
Nov. 20	SOUTHERN VIRGINIA	7 p.m.
Nov. 22	at James Madison	TBA
Nov. 25	at Howard	TBA
Nov. 28	at Army	TBA
Dec. 1	vs. Cornell%	TBA
Dec. 2	W&M Tip-Off Classic	TBD
Dec. 6	LEES-McRAE	7 p.m.
Dec. 9	MERCER	1 p.m.
Dec. 11	SOUTH CAROLINA STATE	7 p.m.
Dec. 20	at Richmond	TBA
Dec. 30	at Penn State	TBA
Jan. 6	at Winthrop *	TBA
Jan. 10	HIGH POINT *	7 p.m.
Jan. 13	CHARLESTON SOUTHERN *	1 p.m.
Jan. 15	COASTAL CAROLINA *	7 p.m.
Jan. 18	BRIDGEWATER	7 p.m.
Jan. 22	at UNC Asheville *	TBA
Jan. 25	RADFORD *	7 p.m.
Jan. 27	at Liberty *	TB A
Jan. 31	WINTHROP *	7 p.m.
Feb. 3	at Coastal Carolina *	TBA
Feb. 5	at Charleston Southern *	TBA
Feb. 10	UNC ASHEVILLE *	1 p.m.
Feb. 14	at Radford *	TBA
Feb. 21	LIBERTY *	7 p.m.
Feb. 24	at High Point *	TBA
Feb. 27-Mar.3	Big South Tournament	

%- W&M Tip-Off Classic

& - BCA Classic

* - Big South Games

TAFF

IISTORY

RECORDS

THE COLLEGI

CORNELL BIG RED

DEC. 2 • WILLIAMSBURG. VA. • 8:30 PM

University Information

Location: Ithaca, N.Y. Enrollment: 13,700 Founded: 1865 Colors: Carnelian Red and White Conference: Ivy League Nickname: Big Red Arena (Capacity): Newman Arena (4,473) President: David J. Skorton Athletics Director: J. Andrew Noel Jr.

Basketball Information

Head Coach: Steve Donahue (Ursinus, 1984) Record at Cornell: 58-105(Six seasons) Overall Record: 58-105(Six seasons) Assistant Coaches: Zach Spiker (Ithaca, 2000) Nat Graham (Pennsylvania, 1997) Lettermen Returning/Lost: 7/3 Starters Returning/Lost: 3/2 2005-06 Record: 13-15 2005-06 Conference Record/Finish: 8-6/3rd 2005-06 Postseason: None

Series Information

Series Record: First Meeting First Meeting: First Meeting Last Meeting: First Meeting

Sports Information

Basketball Contact: Jeremy Hartigan Office Phone: (607) 255-9788 Fax: (607) 255-9791 Press Row Phone: (607) 255-3532 Email: jh295@cornell.edu Mailing Address: Athletic Communications Office, Teagle Hall, Campus Road, Ithaca, NY 14853-6501 Website: www.CornellBigRed.com

2006-07 Schedule at Northwestern TBA Nov. 10 7:00 p.m. STONY BROOK Nov. 13 at Lehigh Nov. 17 TBA Nov. 21 at Army TBA at Binghamton Nov. 25 TBA HARTFORD Nov. 28 7:00 p.m. # VMI Dec. 1 6:00 PM Dec. 2 # at W&M or Jacksonville State TBD Dec. 16 BUCKNELL 3:30 p.m. ALBANY 7:00 p.m. Dec. 22 Dec. 30 at lowa TBA at Colgate TBA Jan. 3 ITHACA COLLEGE 7:00p.m. Jan. 5 2:00 p.m. NEW JERSEY TECH Jan. 7 PENNSYLVANIA Jan. 12 TBA Jan. 13 **PRINCETON** TBA Jan. 20 at Columbia * TBA Jan. 27 COLUMBIA * тва Feb. 2 at Dartmouth * TBA at Harvard TBA Feb. 3 Feb. 9 **BROWN*** 7:00 p.m. Feb. 10 YALE * 7:00 p.m. at Princeton * Feb. 16 TBA Feb. 17 at Pennsylvania * TBA Feb. 23 at Yale * TBA at Brown * Feb. 24 TBA Mar. 2 HARVARD * 7:00 p.m. **DARTMOUTH *** . 7:00 p.m. Mar. 3

- William & Mary Tipoff * - Ivy League Games

Towson Tigers

DEC. 5 • WILLIAMSBURG. VA. • 8 PM

University Information

Location: Towson, Md. Enrollment: 18.011 Founded: 1866 Colors: Gold, White and Black Conference: Colonial Athletic Association Nickname: Tigers Arena (Capacity): Towson Center (5,000) President: Dr. Robert Caret Athletics Director: Mike Hermann

Basketball Information

Head Coach: Pat Kennedy (King's College, 1975) Record at Towson: 17-40 (Two seasons) Overall Record: 433-351 (26 seasons) Assistant Coaches: Eric Skeeters (Coppin State, 1997) Jay Eck (Xavier, 1976) Jim Meil (Lehigh, 1982) Lettermen Returning/Lost: 12/1 Starters Returning/Lost: 4/1 2005-06 Record: 12-16 2005-06 Conference Record/Finish: 8-10/T7th 2005-06 Postseason: None

Series Information

Series Record: W&M leads, 9-6 First Meeting: W&M won, 94-31 (1948-49) at W&M) Last Meeting: Towson won, 76-45 (12/3/05) at Towson

Sports Information

Basketball Contact: Peter Schlehr Office Phone: (410) 704-2232 Fax: (410) 704-3861 Press Row Phone: Email: pschlehr@towson.edu Mailing Address: Towson University, 8000 York Road, Towson, MD 21252-0001 Website: www.towsontigers.com

2006-07 Schedule Nov

2000-07 50	leuule	
Nov. 13	HARTFORD	7:00 PM
Nov. 16	SAMFORD	7:00 PM
Nov. 19	# at Kansas	7:00 PM
Nov. 21	# at Western Kentucky	TBA
Nov. 24	# Tennessee-Chattanooga	2:00 PM
Nov. 25	# Las Vegas Invite	TBD
Dec. 1	VERMONT	7:00 PM
Dec. 5	at William and Mary *	7:00 PM
Dec. 16	TEMPLE	4:00 PM
Dec. 20	at Georgetown	7:30 PM
Dec. 29	WINSTON-SALEM STATE	7:00 PM
Jan. 3	VIRGINIA COMMONWEALTH	
Jan. 6	at Georgia State *	2:00 PM
Jan. 8	at Delaware *	7:00 PM
Jan. 10	GEORGE MASON *	7:00 PM
Jan. 13	at Virginia Commonwealth *	7:30 PM
Jan. 15	at Loyola	4:00 PM
Jan. 17	at Hofstra *	7:00 PM
Jan. 20	UNC WILMINGTON *	4:00 PM
Jan. 24	DELAWARE *	7:00 PM
Jan. 27	HOFSTRA *	4:00 PM
Jan. 29	at James Madison *	7:00 PM
Jan. 31	NORTHEASTERN *	7:00 PM
Feb. 3	at Drexel *	TBA
Feb. 7	at Northeastern *	7:00 PM
Feb. 10	GEORGIA STATE *	4:00 PM
Feb. 14	JAMES MADISON *	7:00 PM
Feb. 17	ESPN BracketBusters	TBA
Feb. 21	at Old Dominion *	TBA
Feb. 24	DREXEL *	4:00 PM
Mar. 2-5	CAATournament	

- 6th Annual Findlay Toyota Las Vegas Invitational - CAA Games

North Florida Ospreys

DEC. 8 • WILLIAMSBURG. VA. • 7 PM

University Information

Location: Jacksonville, FLa. Enrollment: 15,420 Founded: 1965 Colors: Navy Blue and Gray Conference: Atlantic Sun Nickname: Ospreys Arena (Capacity): UNF Arena (5,800) President: John Delaney Athletics Director: Dr. Richard Grooper

Basketball Information

Head Coach: Matt Kilcullen (Lehman College, 1976) Record at North Florida: 84-112 (Seven Seasons) Overall Record: 205-259 (17 Seasons) Assistant Coaches: Mike Summey (N.C. State, 1997) Dom Annunziata (American International, 1969) Anthony Candelino (St. Peter's, 1991) Lettermen Returning/Lost: 6/8 Starters Returning/Lost: 2/3 2005-06 Record: 6-22 2005-06 Conference Record/Finish: 3-17/10th 2005-06 Postseason: None

Series Information

Series Record: First Meeting First Meeting: First Meeting Last Meeting: First Meeting

Sports Information

Basketball Contact: Tom Strother Office Phone: (904) 620-4026 Cell Phone: (904) 710-9673 Fax: (904) 620-2821 Press Row Phone: (904) 620-1902 Email: tstrothe@unf.edu Mailing Address: 4567 St. Johns Bluff Road South, Jacksonville, FL 32224-2672 Website: www.unfospreys.com

2006-07 Schedule

2006-07 Schedule		
Nov. 10	# at St. John's	8:00 PM
Nov. 11	# Navy/Loyola (Md.)	TBD
Nov. 14	at Florida	7:00 PM
Nov. 16-17	# Semifinals and Finals	TBD
Nov. 19	CONCORDIA (N.Y.)	1:00 PM
Nov. 22	FLORIDA ATLANTIC	7:00 PM
Nov. 25	at Northwestern	2:00 PM
Nov. 30	at Belmont	8:30 PM
Dec. 2	at Lipscomb	5:00 PM
Dec. 8	at William and Mary	7:00 PM
Dec. 18	BINGHAMTON	7:00 PM
Dec. 20	FLORIDA A&M	7:00 PM
Dec. 28	SKIDMORE	7:00 PM
Jan. 2	CAMPBELL *	4:00 PM
Jan. 4	GARDNER-WEBB *	7:00 PM
Jan. 9	JACKSONVILLE *	7:00 PM
Jan. 13	at East Tennessee State *	4:00 PM
Jan. 15	at Kennesaw State *	2:00 PM
Jan. 18	STETSON *	7:00 PM
Jan. 20	MERCER *	4:00 PM
Jan. 25	at Campbell *	8:00 PM
Jan. 27	at Gardner-Webb *	TBA
Jan. 30	at Savannah State *	7:00 PM
Feb. 3	at Jacksonville *	6:00 PM
Feb. 8	KENNESAW STATE *	7:00 PM
Feb. 10	EAST TENNESSEE STATE *	4:00 PM
Feb. 15	at Stetson *	7:00 PM
Feb. 18	at Mercer *	2:00 PM
Feb. 22	LIPSCOMB *	7:00 PM
Feb. 24	BELMONT *	4:00 PM
Mar. 1-3	Atlantic Sun Tournament	

- Coaches vs. Cancer Classic

* - Atlantic Sun Games

STAFF

THE COLLEGI

RECORDS

OPPONENTS

2006-07

BASKETBALI Wall

UMBC Retrievers

DEC. 22 • WILLIAMSBURG. VA. • 7 PM

University Information

Location: Baltimore, Md. Enrollment: 12,000 Founded: 1966 Colors: Black and Gold with Red Conference: America East Nickname: Retrievers Arena (Capacity): Retriever Activities Center (RAC) Arena (4,000)President: Dr. Freeman Hrabowski Athletics Director: Dr. Charles Brown

Basketball Information

Head Coach: Randy Monroe (Cheyney (Pa.), 1987) Record at UMBC: 21-38 (Two Seasons) Overall Record: 21-38 (Two Seasons) Assistant Coaches: Kevin Baggett (St. Joseph's, 1989) Don Anderson (Roanoke, 2003) Nate Stewart (Roanoke, 2003) Lettermen Returning/Lost: 9/2 Starters Returning/Lost: 3/2 2005-06 Record: 10-19 2005-06 Conference Record/Finish: 5-11/8th 2005-06 Postseason: None

Series Information

Series Record: W&M trails, 0-1 First Meeting: UMBC won, 64-60 (12/17/05) at UMBC Last Meeting: UMBC won, 64-60 (12/17/05) at UMBC

Sports Information

Basketball Contact: Steve Levy Office Phone: (410) 455-2197 Fax: (410) 410) 455-3840 Press Row Phone: (410) 455-3840 Email: slevy@umbc.edu Mailing Address: 307 RAC Arena, UMBC, 1000 Hilltop Circle, Baltimore, MD, 21250 Website: www.umbcretrievers.com

2006-07 Schedule

2006-07 Schedule			
at St. Peter's	2:00 PM		
LOYOLA (MD.)	7:30 PM		
at Hampton	1:00 PM		
LAFAYETTE	7:30 PM		
	2:00 PM		
	7:00 PM		
	7:30 PM		
	4:00 PM		
	7:05 PM		
	7:30 PM		
at Marquette	2:00 PM		
at William and Mary	7:00 PM		
	7:00 PM		
	7:00 PM		
	TBA		
	7:00 PM		
VERMONT *	7:00 PM		
at Maine *	7:30 PM		
HARTFORD *	7:00 PM		
at Boston University *	1:00 PM		
NEW HAMPSHIRE *	7:00 PM		
BINGHAMTON *	4:00 PM		
at Albany *	7:00 PM		
STONY BROOK *	7:00 PM		
at Vermont *	7:00 PM		
at Hartford *	7:00 PM		
BOSTON UNIVERSITY *	4:00 PM		
MAINE *	7:00 PM		
at New Hampshire *	TBA		
America East Tournament			
	at St. Peter's LOYOLA (MD.) at Hampton LAFAYETTE at Michigan at Morgan State at St. John's (NY) LONG BEACH STATE at La Salle at George Washington at Marquette at William and Mary CENTRAL CONN. STATE at Binghamton * at Stony Brook * ALBANY * VERMONT * at Maine * HARTFORD * at Boston University * NEW HAMPSHIRE * BINGHAMTON * at Albany * STONY BROOK * at Vermont * at Hartford * BOSTON UNIVERSITY * MAINE * at New Hampshire *		

* - America East Games

HAMPTON PIRATES

DEC. 28 • WILLIAMSBURG. VA. • 7 PM

University Information

Location: Hampton, Va. Enrollment: 6,156 Founded: 1868 Colors: Royal Blue and White Conference: Mid-Eastern Athletic Nickname: Pirates Arena (Capacity): Hampton University Convocation Center (7,200) President: Dr. William R. Harvey Interim Athletics Director: Joseph Taylor

Basketball Information

Head Coach: Kevin Nickelberry (Va. Wesleyan, 1986) Record at Hampton: First Season Overall Record: First Season Assistant Coaches: Darryl Hilliard (Maine-Farmington, 1988) Chris Pompey (Pittsburgh, 1984) Brian Merritt (Towson, 2003) Lettermen Returning/Lost: 6/8 Starters Returning/Lost: 0/5 2005-06 Record: 16-16 2005-06 Conference Record/Finish: 10-8/5th 2005-06 Postseason: None

Series Information

Series Record: W&M leads, 7-4 First Meeting: Hampton won, 84-76 (12/20/95) at W&M Last Meeting: W&M won, 70-60 (11/22/05) at Hampton

Sports Information

Basketball Contact: Jamar Ross Office Phone: (757) 727-5757 Cell Phone: (757) 871-9475 Fax: (757) 728-5813 Press Row Phone: (757) 728-6889 Email: jamar.ross@hamptonu.edu Mailing Address: 194 Holland Hall, Hampton, VA 23668 Website: www.hamptonu.edu/athletics

20

2006-07 Schedule			
Nov. 7	# at Maryland	TBA	
Nov. 8	#Vermont/New Orleans	TBD	
Nov. 15	at Holy Cross	7:00 PM	
Nov. 18	UMBC	1:00 PM	
Nov. 21	GEORGE MASON	7:00 PM	
Nov. 25	at Virginia Commonwealth	7:00 PM	
Nov. 28	at Norfolk State	7:00 PM	
Nov. 30	UNC GREENSBORO	7:00 PM	
Dec. 2	^ Howard (New York, NY)	8:30 PM	
Dec. 16	at Virginia	7:00 PM	
Dec. 20	at St. Bonaventure	7:00 PM	
Dec. 28	at William and Mary	7:00 PM	
Jan. 6	at Bethune-Cookman *	TBA	
Jan. 8	at Florida A&M *	TBA	
Jan. 13	MORGAN STATE *	TBA	
Jan. 15	COPPIN STATE *	TBA	
Jan. 20	at Delaware State *	TBA	
Jan. 22	at Longwood	7:00 PM	
Jan. 27	at South Carolina State *	TBA	
Jan. 29	at North Carolina A&T *	TBA	
Feb. 3	BETHUNE-COOKMAN *	TBA	
Feb. 5	FLORIDA A&M *	TBA	
Feb. 10	at Morgan State *	TBA	
Feb. 12	at Coppin State *	TBA	
Feb. 17	DELAWARE STATE *	TBA	
Feb. 21	NORFOLK STATE *	TBA	
Feb. 24	SOUTH CAROLINA STATE *	TBA	
Feb. 26	NORTH CAROLINA A&T *	TBA	
Feb. 28	MARYLAND-EASTERN SHOP	RE* TBA	
# - 2K Sports College Hoops Classic at Maryland			

K Sports College Hoops Classic at Maryland ^ - Big Apple Challenge

RICHMOND SPIDERS

DEC. 31 • WILLIAMSBURG. VA. • 2 PM

University Information Location: Richmond, Va. Enrollment: 2,950 Founded: 1830 Colors: Red and Blue Conference: Atlantic 10 Nickname: Spiders Arena (Capacity): Robins Center (9,071) President: Dr. William E. Cooper Athletics Director: Jim Miller

Basketball Information

Head Coach: Chris Mooney (Princeton, 1994) Record at UR: 13-17 (One Season) Overall Record: 55-56 (Four Seasons) Associate Head Coach: Mike McKee (Lehigh, 1994) Assistant Coaches: Kevin McGeehan (Gettysburg, 1995) Carlin Hartman (Tulane, 1994) Lettermen Returning/Lost: 9/3 Starters Returning/Lost: 2/3 2005-06 Record: 13-17 2005-06 Conference Record/Finish: 6-10/11th 2005-06 Postseason: None

Series Information

Series Record: Richmond leads, 97-95 First Meeting: W&M won, 34-15 (1912-13) Last Meeting: UR won, 52-50 (12/31/05) at UR

Sports Information

2

Basketball Contact: Mark Kwolek Office Phone: (804) 289-8320 Cell Phone: (804) 349-3353 Fax: (804) 289-8820 TM Press Row Phone: (804) 289-8806 Email: mkwolek@richmond.edu Mailing Address: One Robins Center Way, University of Richmond, VA 23173 Website: www.richmondspiders.com

2006-07 Sch	edule	
Nov. 14	EAST CAROLINA	TBA
Nov. 17	AMERICAN	TBA
Nov. 20	LONGWOOD	TBA
Nov. 25	at Old Dominion	TBA
Nov. 29	RADFORD	TBA
Dec. 2	MARIST	TBA
Dec. 5	at South Florida	TBA
Dec. 9	# VIRGINIA COMMONWEALTH	TBA
Dec. 20	VMI	TBA
Dec. 22	at Wake Forest	TBA
Dec. 28	TULANE	TBA
Dec. 31	at William and Mary	TBA
Jan. 3	at Virginia Tech	TBA
J an. 6	FORDHAM *	TBA
Jan. 10	at St. Bonaventure *	TBA
Jan. 13	CHARLOTTE *	TBA
Jan. 17	GEORGE WASHINGTON *	TBA
Jan. 20	at Dayton *	TBA
Jan. 24	at La Salle *	TBA
Jan. 27	ST. BONAVENTURE *	TBA
Jan. 31	TEMPLE *	TBA
Feb. 3	at Massachusetts *	TBA
Feb. 7	at Charlotte *	TBA
Feb. 14	DUQUESNE *	TBA
Feb. 17	at Xavier *	TBA
Feb. 21	at George Washington *	TBA
Feb. 24	SAINT JOSEPH'S *	TBA
Feb. 28	at Saint Louis *	TBA
Mar. 3	RHODE ISLAND *	TBA
Mar. 7-10	Atlantic 10 Tournament	

- Farm Bureau Insurance Black and Blue Classic

* - Atlantic 10 Games

2006-07 WILLIAM AND MARY MEN'S BASKETBALL MEDIA GUIDE

^{* -} MEAC Games

GEORGE MASON PATRIOTS

JAN. 3 • FAIRFAX. VA. • 7 PM

JAN. 16 • WILLIAMSBURG, VA. • 7 PM

University Information

Location: Fairfax, Va. Enrollment: 29,728 Founded: 1957 Colors: Green and Gold Conference: Colonial Athletic Associatiton Nickname: Patriots Arena (Capacity): Patriot Center (10,000) President: Dr. Alan G. Merten Athletics Director: Thomas J. O'Connor

Basketball Information

Head Coach: Jim Larranaga (Providence, 1971) Record at GMU: 166-104 (Nine Seasons) Overall Record: 363-275 (22 Seasons) Assistant Coaches: Chris Caputo (Westfield State, 2002) Scott Cherry (North Carolina, 1993) James Johnson (Ferrum, 1993) Lettermen Returning/Lost: 9/3 Starters Returning/Lost: 2/3 2005-06 Record: 28-7 2005-06 Conference Record/Finish: 15-3/T1st 2005-06 Postseason: Final Four

Series Information

Series Record: George Mason leads, 31-25 First Meeting: W&M won, 94-73 (2/4/78) at W&M Last Meeting: GMU won, 81-58 (1/26/06) at GMU

Sports Information

Basketball Contact: Richard Coco Office Phone: (703) 993-3264 Fax: (703) 993-3259 Press Row Phone: (703) 993-3044 Email: rcoco@gmu.edu Mailing Address: MSN 3A5/Sports Information, George Mason University, 4400 University Drive, Fairfax, VA 22030 Website: www.gomason.com

2006-07 Schedule Nov. 11 at Cleveland State Nov Nov

52

1101.11		5.001101
Nov. 18	WICHITA STATE	4:00 PM
Nov. 21	at Hampton	7:00 PM
Nov. 25	at Creighton	2:00 PM
Nov. 27	FLORIDA INTERNATIONAL	7:00 PM
Dec. 3	#Bucknell	TBA
Dec. 6	at Radford	7:00 PM
Dec. 9	at Duke	12:00 PM
Dec. 21	at Holy Cross	7:00 PM
Dec. 28	at Drexel *	7:30 PM
Dec. 30	MISSISSIPPI STATE	12:00 PM
Jan. 3	WILLIAM AND MARY *	7:00 PM
Jan. 6	at Old Dominion *	7:00 PM
Jan. 8	UNC WILMINGTON *	7:00 PM
Jan. 10	at Towson *	7:00 PM
JAN. 13	JAMES MADISON *	2:00 PM
Jan. 17	at William and Mary *	7:00 PM
Jan. 20	NORTHEASTERN *	4:00 PM
Jan. 24	VIRGINIA COMMONWEALTH	*7:00 PM
Jan. 27	at James Madison *	7:00 PM
Jan. 29	at UNC Wilmington *	7:00 PM
Jan. 31	DELAWARE *	7:00 PM
Feb. 3	OLD DOMINION *	4:00 PM
Feb. 7	at Virginia Commonwealth *	7:30 PM
Feb. 10	HOFSTRA *	4:00 PM
Feb. 14	at Delaware *	7:00 PM
Feb. 17	ESPN Bracket Busters	TBA
Feb. 21	GEORGIA STATE *	7:00 PM
Feb. 24	at Northeastern *	1:00 PM
Mar. 2-5	CAATournament	

#- BB&T Classic

* - CAA Games

Northeastern Huskies

JAN. 6 • WILLIAMSBURG. VA. • 12 PM

University Information

Location: Boston, Mass. Enrollment: 14,482 Founded: 1898 Colors: Red and Black Conference: Colonial Athletic Association Nickname: Huskies Arena (Capacity): Matthews Arena (6,000) President: Dr. Joseph Aoun Athletics Director: Dave O'Brien

Basketball Information

Head Coach: Bill Coen (Hamilton, 1983) Record at NU: First Season **Overall Record: First Season** Assistant Coaches: Jim McCarthy (Hamilton, 2001) Uka Agbai (Boston College, 2004) Lettermen Returning/Lost: 7/6 Starters Returning/Lost: 2/3 2005-06 Record: 19-11 2005-06 Conference Record/Finish: 12-6/5th 2005-06 Postseason: None

Series Information

Series Record: NU leads, 1-0 First Meeting: NU won, 84-69 (2/2/06) at NU Last Meeting: NU won, 84-69 (2/2/06) at NU

Sports Information

Basketball Contact: Mark Harris Office Phone: (617) 373-4154 Fax: (617) 373-3152 Press Row Phone: (617) 373-5561 Email: harris@gonu.com Mailing Address: 238 Saint Botolph St., 111 Matthews Arena, Boston, MA 02115 Website: www.gonu.com

2006-07 Schedule

2006-07 Schedule			
Nov. 15	at Syracuse	7:00 PM	
No.v. 17	# at Pittsburgh	TBA	
Nov. 18	# Oakland	TBA	
Nov. 19	# Massachusetts	TBA	
Nov. 21	BOSTON UNIVERSITY	7:00 PM	
Nov. 25	at Rider	TBA	
Dec. 2	UNC WILMINGTON *	1:00 PM	
Dec. 6	at Connecticutt	TBA	
Dec. 18	NEW HAMPSHIRE	7:00 PM	
Dec. 22	at Detroit	TBA	
Dec. 27	at Louisville	TBA	
Dec. 31	at Boston College	4:00 PM	
Jan. 3	OLD DOMINION *	7:00 PM	
Jan. 6	at William and Mary *	2:00 PM	
Jan. 8	at Virginia Commonwealth *	TBA	
Jan. 10	GEORGIA STATE *	7:00 PM	
Jan. 13	HOFSTRA *	1:00 PM	
Jan. 17	at Drexel *	TBA	
Jan. 20	at George Mason *	4:00 PM	
Jan. 24	JAMES MADISON *	7:00 PM	
Jan. 27	DELAWARE *	1:00 PM	
Jan. 29	DREXEL *	7:00 PM	
Jan. 31	at Towson *	7:00 PM	
Feb. 3	at Hofstra *	TBA	
Feb. 7	TOWSON *	7:00 PM	
Feb. 10	at James Madison *	TBA	
Feb. 14	at Georgia State *	7:00 PM	
Feb. 17	ESPN BracketBusters	TBA	
Feb. 21	at Delaware *	7:00 PM	
Feb. 24	GEORGE MASON *	1:00 PM	
Mar. 2-5	CAA Tournament		
	Pittsburgh Tournament		
* - CAA Games	;		

Georgia State Panthers

JAN. 8 • ATLANTA. GA. • 6 PM

JAN. 27 • WILLIAMSBURG. VA. • 7 PM

University Information

Location: Atlanta, Ga. Enrollment: 26,000 Founded: 1913 Colors: Blue and White Conference: Colonial Athletic Association Nickname: Panthers Arena (Capacity): GSU Sports Arena (4,500) President: Dr. Carl Patton Athletics Director: Mary McElroy

Basketball Information

Head Coach: Michael Perry (Richmond, 1981) Record at GSU: 51-55 (Four Seasons) **Overall Record: Same** Assistant Coaches: Drew Catlett (Randolph-Macon, 1985) Mark Macon (Temple, 1991) Mark Dannhoff (Wisconsin-LaCrosse, 1991) Lettermen Returning/Lost: 6/5 Starters Returning/Lost: 3/2 2005-06 Record: 7-22 2005-06 Conference Record/Finish: 3-15/10th 2005-06 Postseason: None

Series Information

Series Record: Tied, 1-1 First Meeting: GSU won, 79-70 (1/14/06) at GSU Last Meeting: W&M won, 90-73 (2/4/06) at W&M

Sports Information

Basketball Charlie Taylor Office Phone: (404) 651-2071 Fax: (404) 651-3204 Press Row Phone: (404) 651-0563 Email: ctaylor@gsu.edu Mailing Address: GSU Sports Arena, 125 Decatur Street, Suite 130, Atlanta, GA 30303 Website: www.georgiastatesports.com

2.00 PM

	the second se	
2006-07 Schedule		
Nov. 11	CHARLESTON	
Nov. 16	at Georgia Tech	
Nov 10	WINCTON-CA	

NOV. 11	CHARLESTON	2:00 PM
Nov. 16	at Georgia Tech	6:00 PM
Nov. 19	WINSTON-SALEM STATE	2:00 PM
Nov. 21	ALABAMA STATE	7:00 PM
Nov. 25	at Charlotte	7:00 PM
Nov. 30	SAVANNAH STATE	7:00 PM
Dec. 2	at Hofstra *	4:00 PM
Dec. 7	FLORIDA STATE	7:00 PM
Dec. 16	at Alabama State	8:00 PM
Dec. 20	at lowa	8:00 PM
Dec. 31	at Clemson	2:00 PM
Jan. 3	DREXEL *	12:00 PM
Jan. 6	TOWSON *	2:00 PM
Jan. 8	WILLIAM AND MARY *	6:00 PM
Jan. 10	at Northeastern *	7:00 PM
Jan. 13	at UNC Wilmington *	7:00 PM
Jan. 17	at Delaware *	7:00 PM
Jan. 20	JAMES MADISON *	7:00 PM
Jan. 24	HOFSTRA *	7:00 PM
Jan. 27	at William and Mary *	7:00 PM
Jan. 29	at Old Dominion *	7:00 PM
Jan. 31	UNC WILMINGTON *	7:00 PM
Feb. 3	at Virginia Commonwealth *	7:30 PM
Feb. 7	OLD DOMINION *	7:00 PM
Feb.10	at Towson *	4:00 PM
Feb. 14	Northeastern *	7:00 PM
Feb. 17	ESPN Bracket Busters	2:00 PM
Feb. 21	at George Mason *	7:00 PM
Feb. 24	VIRGINIA COMMONWEALTH	l *2:00 PM
Mar. 2-5	CAA Tournament	

* - CAA Games

2006-07 WILLIAM AND MARY MEN'S BASKETBALL MEDIA GUIDE

3:00 PM

STAFF

REVIEW

2005-06 REVIEW

HISTORY

RECORDS



UNC WILMINGTON SEAHAWKS

FEB. 3 • WILLIAMSBURG. VA. • 7 PM

FEB. 10 • WILMINGTON. N.C. • 7 PM

University Information

Location: Wilmington, N.C. Enrollment: 12,000 Founded: 1947 Colors: Teal, Gold and Navy Blue Conference: Colonial Athletic Association Nickname: Seahawks Arena (Capacity): Trask Coliseum (6,100) President: Dr. Rosemary DePaolo Athletics Director: Mike Capaccio

Basketball Information

Head Coach: Benny Moss (UNC Charlotte, 1992) Record at UNCW: First Season **Overall Record: First Season** Assistant Coaches: Joe Redmond (Pittsburg State, '96) Kirk Earlywine (Campbell, '87) Justin Furr (Wingate, '99) Lettermen Returning/Lost: 7/4 Starters Returning/Lost: 2/3 2005-06 Record: 25-8 2005-06 Conference Record/Finish: 15-3/T1st 2005-06 Postseason: NCAA First Round

Series Information

Series Record: UNCW leads, 33-14 First Meeting: UNCW won, 61-55 (1/4/84) at W&M Last Meeting: UNCW won, 63-56 (1/7/06) at W&M

Sports Information

Basketball Contact: Joe Browning Office Phone: (910) 962-3236 Fax: (910) 962-3686 Press Row Phone: (910) 962-3095 SN Email: browningj@uncw.edu Mailing Address: UNCW Sports Information 601 South College Road, Wilmington, NC 28403 Website: UNCWsports.com

2006-07 Schedule

2000-07 Schedule			
Nov. 13	# Belmont	10:30 PM	
Nov. 14	# Tennessee/Fordham	TBD	
Nov. 20	at Campbell	TBA	
Nov. 22, 24	# Semifinals, Championship	TBD	
Nov. 26	at College of Charleston	2:00 PM	
Nov. 29	COLORADO	7:00 PM	
Dec. 2	at Northeastern *	1:00 PM	
Dec. 5	EAST CAROLINA	7:00 PM	
Dec. 9	MISSOURI STATE	7:00 PM	
Dec. 16	at Toledo	7:00 PM	
Dec. 30	at North Carolna State	12:00 PM	
Jan. 3	HOFSTRA *	7:00 PM	
Jan. 6	at Drexel *	4:00 PM	
Jan. 8	at George Mason *	7:00 PM	
Jan. 10	JAMES MADISON *	7:00 PM	
Jan. 13	GEORGIA STATE *	7:00 PM	
Jan. 17	at Virginia Commonwealth *	7:30 PM	
Jan. 20	at Towson *	7:00 PM	
Jan. 24	DREXEL *	7:00 PM	
Jan. 27	OLD DOMINION *	7:00 PM	
Jan. 29	GEORGE MASON *	7:00 PM	
Feb. 3	at William and Mary *	7:00 PM	
Feb. 7	at Delaware *	7:30 PM	
Feb. 10	WILLIAM AND MARY *	7:00 PM	
Feb. 14	VIRGINIA COMMONWEALTH	1*7:00 PM	
Feb. 17	ESPN BracketBusters	TBA	
Feb. 21	at Hofstra *	7:00 PM	
Feb. 24	DELAWARE *	7:00 PM	
Mar. 2-5	CAA Tournament		

NIT Tipoff * - CAA Games

VIRGINIA COMMONWEALTH RAMS

Jan. 10 • Williamsburg. Va. • 7 pm

JAN. 29 • RICHMOND. VA. • 7:30 PM

University Information Location: Richmond, Va.

Enrollment: 30,300 Founded: 1838 Colors: Black and Gold Conference: Colonial Athletic Association Nickname: Rams Arena (Capacity): Alltel Pavilion at Stuart C. Siegel Center (7.500)President: Dr. Eugene P. Trani Athletics Director: Norwood Teague

Basketball Information

Head Coach: Anthony Grant Record at VCU: First Season **Overall Record: First Season** Assistant Coaches: Tony Pujol (Sterling, 1989) John Brannen (Marshall, 1996) Allen Edwards (Kentucky, 2002) Lettermen Returning/Lost: 8/4 Starters Returning/Lost: 3/2 2005-06 Record: 19-10 2005-06 Conference Record/Finish: 11-7/6th 2005-06 Postseason: None

Series Information

Series Record: VCU leads, 25-10 First Meeting: W&M won, 55-54 (11/25/77) at neutral site Last Meeting: VCU won, 62-59 (3/3/06) at neutral site

Sports Information

Basketball Contact: Phil Stanton Office Phone: (804) 828-3340 Fax: (804) 828-9428 Press Row Phone: (804) 827-1010 Email: pdstanton@vcu.edu Mailing Address: P.O. Box 842003, Richmond, VA 23284 Website: www.vcurams.vcu.edu

2006-07 Schedule

2006-07 Scr	ieaule	
Nov. 17	# Xavier	6:00 PM
Nov. 18 or 19	# Villanova or Coll. of Char	leston TBD
Nov. 20	# Third Round	TBD
Nov. 25	HAMPTON	7:30 PM
Nov. 28	at Elon	7:00 PM
Dec. 2	HOUSTON	7:30 PM
Dec. 6	at Albany	7:00 PM
Dec. 9	at Richmond	TBA
Dec. 16	UAB	7:30 PM
Dec. 20	DELAWARE *	7:30 PM
Dec. 30	APPALACHIAN STATE	7:30 PM
Jan. 3	at Towson *	7:00 PM
Jan. 6	at James Madison *	7:00 PM
Jan. 8	NORTHEASTERN *	7:00 PM
Jan. 10	at William and Mary *	7:00 PM
Jan. 13	TOWSON *	7:30 PM
Jan. 17	UNC WILMINGTON *	7:30 PM
Jan. 20	OLD DOMINION *	7:30 PM
Jan. 24	at George Mason *	7:00 PM
Jan. 27	at Drexel *	7:00 PM
Jan. 29	WILLIAM AND MARY *	7:30 PM
Jan. 31	at Hofstra *	7:00 PM
Feb. 3	GEORGIA STATE *	7:30 PM
Feb. 7	GEORGE MASON *	7:30 PM
Feb. 10	at Old Dominion *	TBA
Feb. 14	at UNC Wilmington *	7:00 PM
Feb. 16 or 17	ESPN BracketBusters	TBA
Feb. 21	JAMES MADISON *	7:30 PM
Feb. 24	at Georgia State *	2:00 PM
Mar. 2-5	CAA Tournament	
	m (U.S. Virgin Islands)	
* - CAA Games		

Delaware Blue Hens

JAN. 13 • NEWARK. DEL. • 7 PM

University Information Location: Newark, Del. Enrollment: 16,000 Founded: 1743 Colors: Royal Blue and Gold Conference: Colonial Athletic Association Nickname: Blue Hens Arena (Capacity): Frank Aciermo Arena (5,000) President: David P. Roselle Athletics Director: Edgar N. Johnson

Basketball Information

Head Coach: Monte Ross (Winston-Salem State, 1992) Record at Delaware: First Season **Overall Record: First Season** Assistant Coaches: R.C. Kehoe (Shippensburg, 2004) Ryan Iversen (Delaware, 2003) Stephen Stewart (Coppin State, 2002) Lettermen Returning/Lost: 8/2 Starters Returning/Lost: 4/1 2005-06 Record: 9-21 2005-06 Conference Record/Finish: 4-14/9th 2005-06 Postseason: None

Series Information

Series Record: Delaware leads, 12-6 First Meeting: Delaware won, 37-33 (1915-16) Last Meeting: Delaware won, 57-52 (OT) (2/15/06) at W&M

Sports Information

Basketball Contact: Kevin Tritt Office Phone: (302) 831-2186 Cell Phone: (302) 602-0641 Fax: (302) 831-8653 Press Row Phone: (302) 831-8715 Email: ktritt@udel.edu Mailing Address: Bob Carpenter Center (BCC), South College Avenue, University of Delaware, Newark, DE 19716 Website: www.udel.edu/sportsinfo

2006-07 Schedule					
Nov. 14	MARIST	7:00 PM			
Nov. 17	at Albany	7:00 PM			
Nov. 21	RIDER	7:00 PM			
Nov. 26	CLEVELAND STATE	1:00 PM			
Nov. 29	at Loyola (MD)	7:00 PM			
Dec. 3	VERMONT	1:00 PM			
Dec. 6	at Central Connecticut	7:00 PM			
Dec. 20	at Virginia Commonwealth *	7:30 PM			
Dec. 23	at UNC Greensboro	2:00 PM			
Dec. 28	#Niagara	7:00 PM			
Dec. 29	#at La Salle	5:00 PM			
Dec. 30	#Holy Cross	7:00 PM			
Jan. 3	at James Madison *	7:00 PM			
Jan. 6	at Hofstra *	4:00 PM			
Jan. 8	TOWSON *	7:00 PM			
Jan. 10	at Old Dominion *	TBA			
Jan. 13	WILLIAM AND MARY *	7:00 PM			
Jan. 17	GEORGIA STATE *	7:00 PM			
Jan. 20	DREXEL *	7:00 PM			
Jan. 24	at Towson *	7:00 PM			
Jan. 27	at Northeastern *	1:00 PM			
Jan. 29	HOFSTRA *	7:00 PM			
Jan. 31	at George Mason *	7:00 PM			
Feb. 3	JAMES MADISON *	7:00 PM			
Feb. 7	UNC WILMINGTON *	7:00 PM			
Feb. 10	at Drexel *	4:00 PM			
Feb. 14	GEORGE MASON *	7:00 PM			
Feb. 17	ESPN Bracket Buster	TBA			
Feb. 21	NORTHEASTERN *	7:00 PM			
Feb. 24	at UNC Wilmington *	TBA			
Mar. 2-5	CAA Tournament				
# La Calla Cla	ssie				

- La Salle Classic *- CAA Games

PREVIEW

2006-07

Opponents

Hofstra Pride

JAN. 20 • HEMPSTEAD, N.Y. • 4 PM

University Information

Location: Hempstead, N.Y. Enrollment: 13,000 Founded: 1935 Colors: Gold, White and Blue Conference: Colonial Athletic Association Nickname: Pride Arena (Capacity): Hofstra Arena (5,045) President: Stuart Rabinowitz Athletics Director: Jack Hayes

Basketball Information

Head Coach: Tom Pecora (Adelphi, 1983) Record at Hofstra: 81-72 (Five Seasons) Overall Record: Same Assistant Coaches: Van Macon (Southampton, 1994) David Duke (Albany, 1997) Michael Kelly (Haverford, 2005) Lettermen Returning/Lost: 10/3 Starters Returning/Lost: 3/2 2005-06 Record: 26-7 2005-06 Conference Record/Finish: 14-4/3rd 2005-06 Postseason: NIT Quarterfinals

Series Information Series Record: Hofstra leads, 8-2

First Meeting: Hofstra won, 68-59 (1/19/02) at Hofstra Last Meeting: Hofstra won, 82-57 (2/20/06) at W&M

Sports Information

Basketball Contact: Jeremy Kniffin Office Phone: (516) 463-6764 Cell Phone: (516) 523-6185 Fax: (516) 463-5033 Press Row Phone: (516) 463-7725 Email: athjzk@hofstra.edu Mailing Address: Physical Fitness Center, 230 Hofstra University, Hempstead, NY 11549-2300 Website: www.hofstra.edu/athletics

2006-07 Schedule

2000 07 500	caule	
Nov. 11	at UNC Charlotte	4:00 PM
Nov. 18	at Manhattan College	2:00 PM
Nov. 23	#Hawaii	9:30 PM
Nov. 24-25	Great Alaska Shootout	TBA
Nov. 29	at Siena	7:00 PM
Dec. 2	GEORGIA STATE *	4:00 PM
Dec. 5	at Stony Brook	7:00 PM
Dec. 12	SAINT FRANCIS (NY)	8:00 PM
Dec. 22	at Syracuse	7:00 PM
Dec. 28	*St. Joseph's	TBA
Dec. 29	Panasonic Holiday Festival	TBA
Jan. 3	at UNC Wilmington *	7:00 PM
Jan. 6	DELAWARE *	4:00 PM
Jan. 8	OLD DOMINION *	7:00 PM
Jan. 10	at Drexel *	7:00 PM
Jan. 13	at Northeastern *	1:00 PM
Jan. 17	TOWSON *	7:00 PM
Jan. 20	WILLIAM AND MARY *	4:00 PM
Jan. 24	at Georgia State *	7:00 PM
Jan. 27	at Towson *	4:00 PM
Jan. 29	at Delaware *	7:00 PM
Jan. 31	VIRGINIA COMMONWEALTH	*7:00 PM
Feb. 3	NORTHEASTERN *	4:00 PM
Feb. 7	DREXEL *	7:00 PM
Feb. 10	at George Mason *	4:00 PM
Feb. 14	at Old Dominion *	7:00 PM
Feb. 17	ESPN Bracket Busters	TBA
Feb. 21	UNC WILMINGTON *	7:00 PM
Feb. 24	at James Madison *	4:00 PM
Mar. 2-5	CAA Tournament	

- Great Alaska Shootout

* - Panasonic Holiday Festival

* - CAA Games

OLD DOMINION MONARCHS

JAN. 24 • NORFOLK, VA. • 7 PM

FEB. 24 • WILLIAMSBURG, VA. • 2 PM

University Information

Location: Norfolk, Va. Enrollment: 21,200 Founded: 1930 Colors: Slate Blue, Silver and Light Blue Conference: Colonial Athletic Association Nickname: Monarchs Arena (Capacity): Ted Constant Convocation Center (8,650) President: Dr. Roseann Runte Athletics Director: Dr. Jim Jarrett

Basketball Information

Head Coach: Blaine Taylor (Montana, 1981) Record at ODU: 94-59 (Six Seasons) Overall Record: 236-124 (12 Seasons) Assistant Coaches: Jim Corrigan (Duke, 1980) Rob Wilkes (Stetson, 1993) Travis DeCuire (Montana, 1994) Lettermen Returning/Lost: 9/2 Starters Returning/Lost: 3/2 2005-06 Record: 24-10 2005-06 Conference Record/Finish: 13-5/4th 2005-06 Postseason: NIT Semifinals

Series Information

Series Record: ODU leads, 55-13 First Meeting: ODU won, 80-65 (2/11/69) at W&M Last Meeting: ODU won, 81-60 (2/9/06) at ODU

Sports Information

Basketball Contact: Carol Hudson, Jr. Office Phone: (757) 683-3372 Fax: (757) 683-3119 Press Row Phone: (757) 683-5596 Email: chudson@odu.edu Mailing Address: Room124/Athletic Admin. Bldg., Norfolk, VA 23529 Website: www.odusports.com

2006-07 Schedule

C

2006-07 Sch	edule	
Nov. 10	# MONMOUTH (N.J.)	TBA
Nov. 11	# ARKANSAS STATE	TBA
Nov. 12	# CLEMSON	TBA
Nov. 17	FLORIDA ATLANTIC	TBA
Nov. 19	at Georgetown	TBA
Nov. 25	RICHMOND	TBA
Nov. 29	at Marist	TBA
Dec. 2	JAMES MADISON *	TBA
Dec. 6	at Virginia Tech	TBA
Dec. 16	SOUTH CAROLINA STATE	TBA
Dec. 18	UAB	TBA
Dec. 29	WINTHROP	TBA
lan. 3	at Northeastern *	7:00 PM
lan. 6	GEORGE MASON *	TBA
lan. 8	at Hofstra *	TBA
lan. 10	DELAWARE *	TBA
lan. 13	DREXEL *	TBA
lan. 17	at James Madison *	TBA
lan. 20	at Virginia Commonwealth *	7:30 PM
lan. 24	WILLIAM AND MARY *	TBA
lan. 27	at UNC-Wilmington *	7:00 PM
lan. 29	GEORGIA STATE *	TBA
lan. 31	at Drexel *	7:30 PM
eb. 3	at George Mason *	TBA
eb. 7	at Georgia State *	TBA
Feb. 10	VIRGINIA COMMONWEALTH	
Feb. 14	HOFSTRA *	TBA
eb. 17	ESPN BracketBusters	TBA
eb. 24	at William and Mary *	TBA
Mar. 2-5	CAA Tournament	

^{# -} Cox Classic at Old Dominion * - CAA Games

JAMES MADISON DUKES

JAN. 31 • WILLIAMSBURG, VA. • 7 PM

FEB. 7 • HARRISONBURG, VA. • 7 PM

University Information

Location: Harrisonburg, Va. Enrollment: 16,200 Founded: 1908 Colors: Purple and Gold Conference: Colonial Athletic Association Nickname: Dukes Arena (Capacity): JMU Convocation Center (7,156) President: Dr. Linwood H. Rose Athletics Director: Jeff Bourne

Basketball Information

Head Coach: Dean Keener (Davidson, 1988) Record at JMU: 11-45 (Two seasons) Overall Record: 11-45 (Two seasons) Assistant Coaches: John Babul (Georgia Tech 2001) Michael Kelly (St. Joseph's, Maine 1993) Jake Morton (Miami, Fla., 1993) Lettermen Returning/Lost: 8/4 Starters Returning/Lost: 2/3 2005-06 Record: 5-23 2005-06 Conference Record/Finish: 2-16/12th 2005-06 Postseason: None

Series Information

Series Record: JMU leads, 39-28 First Meeting: JMU won, 68-66 (2/11/78) at W&M Last Meeting: W&M won, 72-70 (2/11/06) at JMU

Sports Information

Basketball Contact: Gary Michael Office Phone: (540) 568-6154 Fax: (540) 568-3703 Press Row Phone: (540) 568-6710 Email: michaegl@jmu.edu Mailing Address: MSC 2303 Sports Media Relations, James Madison University, Harrisonburg, Va. 22807 Website: www.jmusports.com

2006-07 Schedule

	2006-07 50	neaule	
	Nov. 11	at Wake Forest	TBA
	Nov. 14	at Mount St. Mary's	TBA
	Nov. 22	VMI	TBA
	Nov. 25	WOFFORD	TBA
	Nov. 28	EASTERN KENTUCKY	TBA
	Dec. 2	at Old Dominion *	TBA
	Dec. 5	at Georgetown	TBA
	Dec. 10	DARTMOUTH	TBA
	Dec. 19	YOUNGSTOWN STATE	TBA
	Dec. 29	# Texas-Pan American	TBA
	Dec. 30	# at Central Florida/NJIT	TBD
	J an. 3	DELAWARE *	TBA
	Jan. 6	VIRGINIA COMMONWEALTH	
	Jan. 8	DREXEL *	TBA
	Jan. 10	at UNC Wilmington *	TBA
	Jan. 13	at George Mason *	TBA
	Jan. 17	OLD DOMINION *	TBA
	Jan. 20	at Georgia State *	TBA
	Jan. 24	at Northeastern *	7:00 PM
	Jan. 27	GEORGE MASON *	TBA
	Jan. 29	TOWSON *	7:00 PM
	Jan. 31	at William and Mary *	TBA
	Feb. 3	at Delaware *	TBA
	Feb. 7	WILLIAM AND MARY *	TBA
	Feb. 10	NORTHEASTERN *	TBA
	Feb. 14	at Towson *	7:00 PM
	Feb. 17	ESPN BracketBusters	TBA
	Feb. 21	at Virginia Commonwealth *	
	Feb. 24	HOFSTRA *	TBA
	Mar. 2-5	CAA Tournament	
I			

- UCF Classic at University of Central Florida * - CAA Games

2006-07 WILLIAM AND MARY MEN'S BASKETBALL MEDIA GUIDE

54

MEDIA

STAFF

2005-06 REVIEW

HISTORY

RECORDS

THE COLLEGI



DREXEL DRAGONS

FEB. 14 • WILLIAMSBURG. VA. • 7 PM

FEB. 21 • PHILADELPHIA. PA. • 7:30 PM

University Information

Location: Philadelphia, Pa. Enrollment: 18,500 Founded: 1891 Colors: Navy Blue and Gold Conference: Colonial Athletic Association Nickname: Dragons Arena (Capacity): Daskalakis Athletic Center (2,500) President: Dr. Constantine N. Papadakis Athletics Director: Dr. Eric Zillmer

Basketball Information

Head Coach: Bruiser Flint (Saint Joseph's, 1987) Record at Drexel: 83-65 (five seasons) Overall Record: 169-137 (10 seasons) Associate Head Coach: Geoff Arnold (Saint Joseph's '86) Assistant Coaches: Mike Connors (Ithaca '83) Tony Chiles (Columbia '89) Lettermen Returning/Lost: 10/4 Starters Returning/Lost: 4/1 2005-06 Record: 15-16 2005-06 Conference Record/Finish: 8-10/T7th 2005-06 Postseason: None GODS

Series Information

Series Record: Drexel leads, 13-2 First Meeting: Drexel won, 60-59 (1/23/84) at Drexel Last Meeting: Drexel won, 61-56 (2/23/06) at Drexel

Sports Information

Basketball Contact: Mike Tuberosa Office Phone: (215) 895-1591 Fax: (215) 895-2038 Press Row Phone: (215) 895-2041 Email: tuberosa@drexel.edu Mailing Address: Department of Athletics, 3141 Chestnut St., Philadelphia, PA 19104 Website: www.drexeldragons.com

2006-07 Schedule

2000 07 50	cuuic	
Nov. 15	FLORIDA GULF COAST	7:30 PM
Nov. 18	at Vermont	2:00 PM
Nov. 21	at Penn	TBA
Nov. 27	at Rider	7:30 PM
Nov. 29	TOLEDO	7:30
Dec. 2	at Saint Joseph's	TBA
Dec. 5	FAIRLEIGH DICKINSON	7:30
Dec. 9	at Villanova	TBA
Dec. 19	at Syracuse	7:00 PM
Dec. 22	at Temple	7:00 PM
Dec. 28	GEORGE MASON *	7:30 PM
Jan. 3	at Georgia State *	7:00 PM
Jan. 6	UNC WILMINGTON *	4:00 PM
Jan. 8	at James Madison *	TBA
Jan. 10	HOFSTRA *	7:30 PM
Jan. 13	at Old Dominion *	TBA
Jan. 17	NORTHEASTERN *	7:30 PM
Jan. 20	at Delaware *	7:00 PM
Jan. 24	at UNC Wilmington *	7:00 PM
Jan. 27	VIRGINIA COMMONWEALTH	*4:00 PM
Jan. 29	at Northeastern *	7:00 PM
Jan. 31	OLD DOMINION	7:30 PM
Feb. 3	TOWSON *	2:00 PM
Feb. 7	at Hofstra *	7:00 PM
Feb. 10	DELAWARE *	4:00 PM
Feb. 14	at William and Mary *	7:00 PM
Feb. 17	ESPN Bracket Busters	TBA
Feb. 21	WILLIAM AND MARY *	7:30 PM
Feb. 24	at Towson *	4:00 PM
Mar. 2-5	CAATournament	

* - CAA Games

ESPN BRACKETBUSTERS

Feb. 16-17 • Away

Information

Years: Fifth year of ESPN BracketBusters Teams Competing: 102 Conferences Competing: 16 CAA Teams Competing: 12 Dates: Feb. 16-17 Games on TV: Six on ESPN2 Five on FSPNU Two on ESPN360 Pairing Date: Jan. 29, 2007

As part of the agreement, all home squads will play a "return" game at their opponent's facility next season.

CAA and BracketBusters History

Eight CAA teams participated in BracketBusters in 2005 06, posting a 6-2 record. The conference gained national attention by winning all three of its nationally-televised contests as VCU edged Albany, 70-67, Old Dominion defeated Marist, 84-71 and George Mason downed Wichita State, 70-67.

The CAA is a perfect 4-0 in televised BracketBusters games with Drexel having posted a 74-70 win at Ball State in 2005.

The inaugural BracketBusters in 2003 featured 18 teams and the 2004 event grew to 46 teams, including 2003 CAA champion UNC Wilmington. Three CAA teams -Drexel, George Mason and VCU - were among 64 participating squads in 2005 and the event grew to 100 teams a year ago. This season's BracketBusters pool boasts a total of 70 team appearances in the last five NCAA Tournaments.

2006-07

Commissioner: Thomas E. Yeager

ment: Robert Goodman

Kathleen Batterson

Peter Hock

23229

Schedule

Rob Washburn

Information

March 2-5 • Richmond, Va.

Deputy Commissioner for Basketball: Ron Bertovich

Senior Associate Commissioner - Internal Operations:

Associate Commissioner - Broadcast Services:

Assistant Commissioner - Communications:

Men's Basketball Contact: Rob Washburn

Defending Champion: UNC Wilimington

Monday, March 5 - Championship Game

Office Phone: (804) 754-1616

Website: CAASports.com

Location: Richmond, Va.

Facility: Richmond Coliseum

Friday, March 2 - First Round

Sunday, March 4 - Semifinals

Satruday, March 3 - Quarterfinals

Email: rwashburn@caasports.com

Senior Associate Commissioner - Marketing & Develop-

Mailing Address: 8625 Patterson Avenue, Richmond, VA

CAA TOURNAMENT

Senior Corey Cofield was the 2004 CAA Freshman of the Year and on two occasions was named an All-CAA Third-Team selection.

2006-07 OPPONENT

Ala A

States.	2010	to de la						
DELAWARE BLUE HENS Overall Series: W&M trails, 6-12 (.333) In Williamsburg: 3-5 In Newark: 3-7 Neutral Sites: 1-0								
1915-16 12/18/29 12/27/68 3/2/83 1/30/85 1/7/88 12/10/88 12/2/89 1/5/02 2/20/02 1/8/03 2/1/03 2/1/04 2/11/04 2/11/04 1/8/05 2/15/06 1-East Caroli		L LL LLLLL	33-37 38-22 82-76 68-65 72-61 69-77 63-81 56-72 59-53 72-82 72-74 57-91 82-93 (ot) 68-73 59-69 47-76 52-57 (ot)					
DREXEL DRAG Overall Serie In Willliamsb In Philadelph Neutral Sites	s: W&M tra ourg: 2-5 nia: 0-7	ails, 2-13 (.	133)					
1/23/84 12/1/84 12/30/85 12/30/86 2/19/87 1/7/02 1/15/03 2/22/03 1/17/04 1/15/05 2/22/05 1/5/06 2/23/06 1-First Tulsa	A H I-N A H A A H A A H A Classic	L W W L L L L L L L L	59-60 81-65 57-52 58-60 76-82 56-58 61-78 51-67 62-78 76-80 72-83 65-91 48-60 46-57 56-61					
George Mas Overall Serie In Willliamsb In Fairfax: 9- Neutral Sites	s: W&M tra ourg: 16-12 17	ails, 25-31	(.446)					
2/4/78 2/7/80 1/26/81 2/28/81 2/4/82 2/25/82 1/8/83 1/25/84 1/25/84 1/25/84 1/25/84 1/25/84 1/20/86 2/3/86 2/3/86 2/3/86 2/3/86 2/1/19/87 2/22/87 1/20/88 2/17/88 3/6/88 1/25/89 2/22/89 2/22/89 2/22/89 2/15/90 1/15/92 2/15/90 1/15/92 2/15/97 1/26/94 2/25/97 1/21/98 2/25/97 1/21/98 2/25/97 1/21/98 2/25/97 1/21/98 2/25/97 1/21/99 2/10/99 2/10/99 2/15/00 1/25/07 1/21/99 2/10/99 2/15/00 1/27/00 1/27/00 1/27/00 1/27/00 1/27/00 1/27/00 1/27/03 1/10/04 1/31/04 1/31/04 1/29/05 2/12/05 2/12/05	ННАНАННААНАННААН ¹ НА ¹ НААННАНАНАНАНАННААННАНАНААНАННААН	\$\$\$\$\$\$\$\$ \$\$ \$\$ \$\$ \$\$ \$\$ \$ \$\$\$\$\$ \$\$ \$ \$\$\$\$ \$\$	94-73 84-62 64-45 68-53 88-68 53-47 (ot) 47-46 63-62 74-73 (ot) 54-67 46-69 64-70 69-82 86-68 86-68 876-95 50-69 64-91 72-75 80-89 78-83 73-70 73-76 92-77 78-65 92-89 82-78 80-89 78-83 73-70 73-76 92-77 78-65 92-89 82-78 85-82 85-82 85-82 85-82 85-82 85-82 85-82 85-82 85-82 85-82 85-82 85-82 (ot) 67-70 89-85 84-66 81-80 (ot) 67-78 70-82 85-82 (ot) 67-77 89-85 84-66 81-80 (ot) 67-78 70-82 85-82 (ot) 61-73 71-80 54-51 58-67 71-80 54-51 58-51 58-51 58-51 58-51 58-51 58-51 58-51 58-51 58-51 58-51 58-51 58-51 58-51 58-51 58-51 58-515					

1/12/06 1/26/06 1-CAA Tournan	H A nent		L L	46-65 58-81					
GEORGIA STATE PANTHERS Overall Series: Tied, 1-1 (.500) In Williamsburg: 1-0 In Atlanta: 0-1 Neutral Sites: 0-0									
1/14/06 2/4/06	A H	w	L	70-79 90-73					
HAMPTON PIRAT Overall Series: ' In Willliamsbur In Hampton: 4- Neutral Sites: 0	W&M lead g: 3-3 1	ds, 7-	4 (.636)						
12/20/95 11/25/96 12/1/97 11/28/98 12/4/99 1/15/01 2/6/02 2/3/03 12/19/03 12/19/03 12/30/04 11/22/05	H A H A H A H H A	W W W	L L L	76-84 67-63 69-54 83-62 67-65 63-71 59-64 64-62 72-79 60-51 70-60					
Hofstra Pride Overall Series: In Willliamsbur In Hempstead, Neutral Sites: 0	W&M trail g: 1-4 NY: 1-3	ls, 2-8	8 (.200)						
1/19/02 2/16/02 1/22/03 2/8/03 3/7/03 1/24/04 2/14/04 1/5/05 1/31/05 2/20/06	A H A 1-N A H H A H	w w		59-68 61-57 51-66 79-69 64-74 71-98 69-78 59-71 51-72 57-82					
1-CAA Tournan	nent								
Hoty Cross Ci Overall Series: In Williamsburg In Worcester: 0 Neutral Sites: 0	W&M trail g: 0-3 -1	ls, 0-4	4 (.000)						
1/4/93 1/5/94 2/22/95 11/19/05 1-W&M Tipoff	H A H 1-H	L	L L 55-67	78-83 74-80 87-92					
James Madisol Overall Series: In Willliamsbur In Harrisonburg	W&M trail	ls, 28	-39 (.418)						
In Harrisonbur, Neutral Sites: 1 2/11/78 1/6/79 2/6/79 2/5/80 2/16/80 1/17/81 3/6/81 1/17/81 2/20/82 3/5/82 1/18/82 2/20/82 3/5/82 1/18/82 2/4/84 2/29/83 2/19/83 2/19/83 2/19/83 2/19/83 2/2/85 2/28/85 2/28/85 2/28/85 2/18/85 1/18/86 1/17/87 2/14/87 1/16/88 2/13/88 1/17/87 2/14/87 1/16/88 2/13/88 1/17/87 2/14/87 1/16/88 2/13/88 1/17/87 2/14/87 1/16/93 1/12/91 2/2/91 1/22/92 3/7/92 1/16/93 2/13/93 1/12/94 2/13/95	;;;-8 ННААННА1-АН-1-НААН-1-АННАНААННА2-АННА2-НААНА - 1-1-1-1-1-1-1-1-1-1-1-1-1-1-1-1-1-1-1	<pre>\$ \$\$ \$\$ \$\$ \$</pre>	L L L L L L L L L L L L L L L L L L L	66-68 55-56 57-70 49-52 44-42 60-72 42-44 55-56 49-64 49-64 45-54 46-44 58-59 71-61 78-96 53-50 71-61 78-96 53-50 71-61 78-92 63-87 71-92 63-87 71-92 63-87 72-90 63-87 72-90 65-89 85-89 85-89 82-73					

67-73 50-73 96-71 68-51 2/8/95 H 2-N H H A A H Т 2/8/95 3/4/95 1/6/96 1/31/96 Ē W W W W W W W 64-61 82-74 89-60 53-52 59-75 67-61 71-76 1/4/97 2/19/97 1/14/98 2/11/98 2/11/98 1/20/99 2/17/99 1/19/00 A H A 2-N H L W L 2/17/00 3/3/00 1/24/01 2/21/01 64-70 73-84 71-58 56-67 T Ľ w A H A 2-N L 1/23/02 2/4/02 3/1/02 w 77-59 63-58 67-78 61-59 75-72 99-86 76-83 47-55 80-54 68-54 Ŵ L w 1/29/03 A H A H 1/29/03 3/1/03 1/28/04 2/4/04 W W L 2/4/04 1/12/05 2/16/05 3/4/05 1/28/06 2/11/06 A H 2-N H L W W W W 86-68 2/11/06 A W 72-70 1-ECAC South Tournament; 2-CAA Tournament UMBC RETRIEVERS Overall Series: W&M trails, 0-1 (.000) In Williamsburg: 0-0 In Baltimore: 0-1 Neutral Sites: 0-0 12/17/05 А L 60-64 Navy Midshipmen Overall Series: W&M trails, 19-38 (.333) In Willliamsburg: 10-8 In Annapolis: 7-29 Neutral Sites: 2-1 12/17/27 L 20-48 19-33 19-30 28-46 24-52 22-43 22-51 42-40 29-52 42-52 32-51 42-40 56-77 90-78 36-50 56-77 77-71 84-80 70-56 70-62 68-63 70-56 70-62 71-60 12/19/28 12/14/29 12/10/30 12/14/32 L L 2/(4/)35 1/29/36 2/10/37 2/9/38 2/15/39 2/24/40 2/15/41 2/14/42 2/24/43 12/18/46 1/5/55 2/8/58 2/8/61 2/10/62 2/6/71 L L W L Ē W L W W W W W 2/0/71 12/15/73 1/29/77 2/7/78 2/3/79 1/16/80 1/31/81 1/30/82 L W W W W 47-46 (ot) 79-55 75-55 55-60 (2ot) 3/4/82 2/21/83 1/21/84 71-73 57-67 59-70 60-84 2/18/84 2/18/84 3/9/84 1/19/85 2/16/85 А 1-Н L 3/8/85 1/25/86 2/17/86 1/23/87 83-89 68-76 51-66 59-82 52-63 52-63 67-65 A [18] A H 2-N A H H A H H A H H A H Í. 2/16/87 2/28/87 1/13/88 Ē W L 61-63 (ot) 72-59 70-73 (ot) 59-80 2/10/88 2/10/88 1/18/89 2/15/89 1/13/90 W L L 59-80 61-83 76-73 82-73 82-77 (ot) 2/10/90 1/12/91 2/9/91 11/30/91 Ē W W W W 77 (01) 58-53 62-68 70-86 69-48 63-74 83-68 72-80 1/6/93 1/3/94 1/3/95 AH A H A H L 1/15/96 1/13/97 1/12/98 W L W 1/31/00 А L 12/22/00 A L 69-85 1-ECAC South Tournament; 2-CAA Tournament 1/30/93 2/27/93 2/2/94

SERIES HISTORY

			- 2
UNC WILMING Overall Series: In Willliamsbu In Wilmington Neutral Sites: (W&M trai rg: 7-16 : 7-16		(.298)
1/4/84 1/17/85 2/9/84 1/17/85 2/25/85 1/11/86 2/8/86 1/10/87 2/9/87 1/23/88 2/20/88 1/9/89 1/24/90 1/21/91 1/25/92 2/20/93 1/25/92 2/20/93 1/25/92 2/20/93 1/25/92 2/20/93 1/25/92 2/20/93 1/25/92 2/20/93 1/25/92 2/20/93 1/25/92 2/20/93 1/25/92 2/20/93 1/25/92 2/20/93 1/25/92 2/20/95 1/20/96 1/20/96 1/20/96 1/28/98 2/1/99 1/21/90 1/22/90 1/21/90 1/23/90 1/21/90 1/23/90 1/21/90 1/23/90 1/21/90 1/23/90 1/21/90 1/23/90 1/21/90 1/23/90 1/23/90 1/21/90 1/23/90 1/23/90 1/21/90 1/23/90 1/21/90 1/23/90 1/21/90 1/23/90 1/23/90 1/23/90 1/23/90 1/27/01 1/7/04 1/7/04 1/7/06 1-CAA Tournau	H A H A H A A H A H A A H A H A H A A H ¹ H A A H H A A H A H A H A H A H A H A	××× × × × × × × × × × × ×	$\begin{array}{c} 55-61\\ 76-52\\ 79-68\\ 67-59\\ 55-82\\ 58-80\\ 67-76\\ 74-84\\ 52-91\\ 62-58\\ 75-76\\ 74-84\\ 52-91\\ 62-58\\ 75-76\\ 103-85\\ 57-61\\ 76-78\\ 200\\ 64-68\\ 103-85\\ 57-61\\ 77-70\\ 47-66\\ 57-64\\ 54-67\\ 55-63\\ 53-56\\ 63-65\\ 55-63\\ 53-56\\ 63-65\\ 55-63\\ 53-56\\ 63-55\\ 56-58\\ 58-53\\ 74-54\\ 58-53\\ 74-54\\ 58-53\\ 58-58\\ 58$
Northeastern Overall Series: In Willliamsbu In Boston: 0-1 Neutral Sites: 0	W&M trai rg: 0-0	ls, 0-1 (.0	00)
2/2/06	А	L	69-84
OLD DOMINION Overall Series: In Williamsbu In Norfolk: 3-2 Neutral Sites: 0	W&M trai rg: 10-23 7		(.191)
2/11/69 2/16/70 2/16/74 1/4/75 1/13/76 2/5/76 2/5/77 2/21/77 1/28/78 2/25/78 1/20/79 2/24/79 1/26/80 2/24/79 1/26/80 2/23/80 1979-80 1/24/81 2/21/81 1/23/82 2/12/83 1/24/81 1/23/82 2/12/83 1/23/83 2/22/84 1/28/87 1/28/87 1/28/87 1/28/87 11/28/87 11/28/87 11/29/88 11/29/88 11/29/88 11/29/88 11/29/88 11/29/88 11/29/88 11/29/88 11/29/88 11/29/88 11/29/89 12/5/90 2/1/92 2/2/94 2/26/94	НН А Н А Н А Н А Н А Н ^N A Н Н А А Н А Н Н А Н А Н А Н А Н А Н Н А А Н А Н А Н А Н А Н А Н А Н А Н А А Н А А Н	** ** ** *****************************	65-80 89-80 70-68 55-61 73-77 74-61 71-73 68-82 63-64 75-64 42-48 56-57 51-60 69-71 (ot) 59-75 51-76 59-60 60-59 (ot) 45-66 65-71 57-62 58-72 44-75 44-75 44-75 44-75 54-56 55-60 69-72 44-75 54-56 55-60 69-72 44-75 54-56 55-60 69-72 44-75 54-56 55-60 69-72 44-75 54-56 55-60 69-72 44-75 54-56 55-60 69-72 44-75 54-56 55-60 69-72 44-75 54-56 55-60 69-78 62-70 62-70 62-70 62-77 62-77 62-77 62-77 62-77 62-77 62-77 62-77 62-70 62-70 62-70 62-70 62-70 62-70 62-70 62-70 62-71 63-74 63-71 57-62 58-72 54-56 55-60 69-72 44-75 55-50 60-71 57-62 58-72 57-76 57-76 57-76 57-76 57-76 57-76 58-72 58-72 58-72 58-72 58-72 58-72 58-72 58-72 58-72 58-72 58-72 58-72 58-72 58-72 58-72 58-72 58-72 59-78 62-70 62-70 62-70 62-70 62-70 62-70 62-71 62-71 62-77 72-76 72-76 72-76 72-705 70-94

STAFF

RECORDS

56

2006-07 WILLIAM AND MARY MEN'S BASKETBALL MEDIA GUIDE

2006-07 OPPONENT

12

SERIES HISTORY

W&M BASKETBALL

3/5/94 2-N 1/21/95 H 2/25/95 A 1/27/96 H 2/21/96 A	L L L	58-83 73-83 55-60 82-86 86-91	2/24/51 1/19/52 2/23/52 1/17/53 2/28/53	A H A H	W W L L	76-58 86-70 61-80 78-82 70-76	12/5/98 2/20/99 1/15/00 2/19/00 1/20/01	H A H A	W L L W	56-55 65-82 64-77 60-71 60-57	1937-38 1938-39 1938-39 1939-40 1939-40	H L H L A W H W	30-35 43-48 31-45 42-32 59-36	EW
1/22/97 A 2/5/97 H 3/1/97 2-N 1/24/98 H 2/3/98 A 1/23/99 H	W W V U W W	61-55 80-52 62-70 69-53 68-58 50-65	1/16/54 2/27/54 1/15/55 2/26/55 3/3/55 12/29/55	A A [13] A A 2-A 3-A	L L W L	73-85 63-68 71-92 93-78 75-90 60-72	2/3/01 12/31/05 1-Cavalier A Tournamen ment; 5-Tim South Tourr	t; 3-UR Invit ies-Dispatcl	ational; 4-B Invitation	ig 5 Tourna- al; 6-ECAC	1940-41 1940-41 1941-42 1941-42 1942-43 1942-43	H W H L A W H W A L H L	43-35 36-43 47-42 33-32 38-41 33-41	PREVIEW
2/13/99 A 1/22/00 H 2/12/00 A 1/10/01 A 2/17/01 H	L L L W	48-70 60-74 62-71 54-74 72-62	1/14/56 2/25/56 3/1/56 1/12/57 3/2/57	A H 2-A A H	W L	53-75 79-77 62-79 55-68 73-82	Towson Tie Overall Serie In Williamst	es: W&M lea	ıds, 9-6 (.60	0)	1944-45 1945-46 1945-46 1946-47 1946-47	U W A W U W A W H W	43-24 39-28 60-32 63-56 66-32	
3/3/01 2-N 1/26/02 A 2/23/02 H 1/11/03 A		47-53 (ot) 52-68 53-81 64-76	1/11/58 3/1/58 1/10/59 2/21/59	A H H A	W L	72-66	In Towson, I Neutral Site 1948-49	MD: 2-5 s: 0-1 H	w	94-31	1940-47 1947-48 1947-48 1948-49 1948-49	H W A W A W H W	53-39 53-52 77-54 75-37	STAFF
2/5/03 H 1/26/04 H 2/25/04 A 12/4/04 A		69-53 86-77 76-79 56-69 66-82	2/26/59 12/30/59 1/9/60 2/20/60	2-A 3-A A H 3-A	W W W	87-69 65-71 90-76 64-42	12/30/83 11/23/85 1/7/87 1/16/89 2/2/02	H A H A H	W W L W	63-45 56-66 65-52 78-98 62-45	1949-50 1949-50 2/10/51 2/20/51	A W H W H W A W H W	68-43 74-57 87-67 76-43 80-53	ST
2/19/05 H 3/5/05 2-N 1/21/06 H 2/9/06 A 1-ECAC South Tourn	L	51-64 56-65 60-81	12/30/61 1/7/61 2/25/61 1/6/62 2/24/62	A H A H	W W W W	63-60 105-84	2/9/02 1/4/03 2/12/03 1/14/04	A H A A	W W L	58-61 74-55 59-52 67-73	1951-52 2/19/52 1952-53 1952-53 1953-54	A W H W A W H W	86-71 88-64 88-54 71-67	
RICHMOND SPIDERS			12/29/62 1/5/63 2/23/63	3-A A H	W W	76-59 55-59 75-39	2/18/04 3/5/04 1/26/05	H 1-N H	W L W	74-68 65-70 83-65	1953-54 1954-55 2/12/55	A L A W H W	62-81 88-68 89-66	B
Overall Series: W&M In Williamsburg: 53- In Richmond: 33-60 Neutral Sites: 4-4	-30	.495)	1/11/64 2/22/64 1/16/65 2/20/65	A H A H	W W W	52-53 84-53 61-59 87-77	2/26/05 12/3/05 1-CAA Tourn	A A nament	W L	57-50 45-76	1955-56 1955-56 2/14/57 2/18/57	A W H W H W A W	81-72 89-78 83-66 65-58	THE TRIBE
1912-13 U 2/18/14 H	W	34-15 32-26	1/15/66 2/19/66	H A	ŴĻ	71-65 63-76	VIRGINIA CO Overall Serie	es: W&M tra		286)	1957-58 1957-58	A W H W	79-61 96-78	
3/4/14 A 2/13/15 A	L	15-31 17-22	1/14/67 2/24/67 1/13/68	A H H	W	78-90 79-69 98-92 (ot)	In Williamsk In Richmon Neutral Site	d: 3-13			12/15/58 1958-59 1959-60	H W A W A W	82-69 86-60 79-78	1000
3/3/15 H 2/9/16 H 2/16/16 A	W W W	29-27 38-33 33-22	2/24/68 12/21/68 1/18/69	A 4-N A	L	81-108 62-106 75-80	11/25/77	1-N	w	55-54	1959-60 1960-61 1960-61	H W H W A W	89-67 66-58 86-77	S
2/7/17 H 2/21/17 A 2/13/18 H	L L W	16-28 17-37 34-25	2/22/69 12/11/69	H (BG) H	w	80-96 81-74	2/1/78 12/29/78 1/24/79	H 2-A A	L	62-73 62-64 46-67	1961-62 2/17/62	A L H W	71-74 102-84	OPPONENTS
2/27/18 A 2/8/19 A	w	30-46 33-17	2/21/70 12/1/70 12/3/70	A 4-N 4-N	W W	60-78 69-68 97-84	12/8/79 2/12/80 12/3/80	H A A	L L L	54-57 56-64 58-77	1/15/63 2/15/63 12/6/63	H W A W A W	80-71 75-65 56-51	DPPO
2/15/19 H 2/11/20 A 2/21/20 H	W W L	20-19 22-20 39-42 (ot)	1/9/71 2/27/71	A H	W W	72-69 103-82	2/24/81 1/11/82	H A	L	67-68 (ot) 62-63 (ot)	2/15/64 12/17/64	A L H W	65-70 66-63	
2/12/21 H 2/22/21 A	WW	45-20 38-23	3/5/71 1/8/72 2/26/72	2-N A H	W W	64-66 73-68 (ot) 85-62	2/23/82 1/31/83 12/6/83	H H A	L	63-65 49-50 38-41	2/10/65 1/8/66 2/12/66	A L A L H W	57-61 74-89 94-67	1. T. S. S. S.
2/4/22 H 2/18/22 A 1/27/23 A	W L	26-13 20-22 15-31	3/2/72 1/6/73	2-N H	W W		1/30/86 12/4/86	A H	Ĺ	44-60 64-73	2/7/67 2/17/67	HW AL HW	64-57 67-81	IEW
2/24/23 H 1923-24 A	W L	32-22 20-32	2/24/73 12/11/73 2/23/74	A H A	W W	66-64 73-71 (ot) 81-88	1/4/96 2/7/96 1/20/97	H A H	L L W	47-70 68-83 69-61	12/20/67 2/5/68 1/30/69	A L A L	96-82 62-68 71-72	2005-06 REVIEW
1/23/25 A 2/25/25 H 1/15/26 U	L	33-42 26-27 19-30	2/6/75 2/22/75 1/31/76	A H H	W L	75-84 72-60 72-80	2/1/97 2/28/97	A 3-A	W	50-77 77-63	2/15/69 12/19/69 2/10/70	H (BG) W 1-N W A L	83-78 75-64 68-74	5-06
3/2/26 U 1/18/27 A 2/26/27 H	L L W	23-30 18-20 25-14	2/21/76 3/3/76	A 2-N	WL	107-102 78-84	1/3/98 2/23/98 1/25/99	H A A	W W L	67-53 72-67 69-88	2/14/70 12/19/70	H W H (BG) W	77-58 75-49	200
1/17/28 U 2/4/28 U	WW	25-22 41-27	1/15/77 2/19/77 1/14/78	A H H	W W	67-62 77-78 75-43	2/6/99 1/12/00 2/5/00	H A H	W W	67-83 73-65 85-56	2/16/71 1970-71 1/25/72	A W 2-N W H W	85-69 69-65 76-59	
1/19/28 A 2/21/29 H 1/18/30 H	W W	32-36 34-30 31-22	2/18/78 12/30/78	A 5-N	WL	59-48 62-64 (ot)	1/13/01 2/8/01	H A	WL	65-63 59-70	2/22/72 1/31/73	A L H W A L	35-37 77-59	
2/22/30 A 2/9/31 U	WW	34-22 48-38	1/13/79 2/17/79 1/19/80	A H H	W	72-83 68-64 82-81	1/12/02 2/25/03 1/18/03	H A H	W L W	92-81 60-68 88-83 (2ot)	2/20/73 1/22/74 2/6/74	A L A W A W	64-66 85-68 67-65	STORY
2/21/31 U 2/6/32 H 2/20/32 A	W W W	40-10 31-22 47-33	2/9/80 2/26/80 1/14/81	A 6-H A	W W W	83-74 78-77 44-42	2/19/03 12/6/03	A A	L	73-93 60-71	1/22/75 2/19/75 1/21/76	A L H W [20] A L	69-71 67-66 78-84	HIST
2/4/33 A 2/23/33 H	WW	49-25 40-37	2/11/81 1/20/82	Ĥ	w	51-53 70-47	2/28/04 1/22/05 2/23/05	H H A	L L L	59-74 77-79 (ot) 69-91	2/7/76 1/12/77	H W A L	68-62 79-92	
2/3/34 A 2/20/34 H 2/8/35 H	WL	24-27 27-25 20-46	2/6/82 1/26/83 2/23/83	A H A	W W	55-60 76-68 49-47	1/19/06 2/25/06 3/3/06	A H 3-N	L L	60-69 59-77 59-62	2/16/77 2/15/78 2/4/81	[19] H W H L A W	86-84 59-60 75-63	
2/26/35 H 2/25/36 H 3/2/36 A	L	39-58 39-59 21-65	1/28/84 3/3/84	A H	w	60-69 83-65	1-Spider Cla	assic; 2-Time	_	Invitational;	12/2/81 2/16/83	H W A W	84-57 77-65	
2/4/37 H 2/17/37 A	Ĺ	22-48 21-40	1/26/85 3/2/85 1/4/86	H A A	L	76-82 (ot) 58-68 36-52	3-CAA Tour				1/18/84 2/6/85 1/22/86	HW AL HW	73-55 48-50 71-64	BDS
2/14/38 A 2/26/38 H 2/11/39 H	L	28-43 42-46 37-39	2/1/86 3/1/86	[20] H 7-A H	L	47-67 50-61	VIRGINIA MI Overall Serie In Williamst	es: W&M lea			2/11/87 1/11/88	A L H W	68-76 69-59	RECORDS
2/23/39 A 1/10/40 A	Ĺ 	31-40 33-35	1/3/87 1/31/87 1/30/88	A H	L L	66-68 50-70 69-77	In Lexington Neutral Site	n: 28-24			2/6/89 2/5/90 1/23/91	A L H L A W	64-66 66-86 58-46	<u>~</u>
2/19/40 H 2/3/41 H 2/20/41 A	W W L	43-38 37-32 41-46	2/27/88 1/28/89 2/25/89	A A H	L	65-73 60-76 68-76	1914-15 1915-16	U U	L	13-24 18-45	2/18/92 2/3/93 2/9/94	H L A W H W	68-76 77-67 79-68	
1/13/42 1-N 2/17/42 H 1/12/43 H	N W W W	47-33 42-29 40-27	1/27/90 2/24/90	H A	Ĺ	66-71 54-72	1916-17 1917-18	Ŭ U	L	20-42 24-53	1/26/95 1/17/96	N W H W	95-86 90-49	
2/2/43 A 1/15/44 A	ŴW	40-20 58-55 (ot)	1/26/91 2/23/91 1/18/92	A H A	WL	63-80 71-69 65-82	1918-19 1923-24 1928-29	U A A	L L L	6-66 20-38 19-32	1-Big 5 Tourna Tournament	ament; 2-Southern C	Conference	TEGE
2/18/44 H 1/12/45 U 1/19/46 A	L	42-47 37-58 38-39	2/15/92 1/20/93	H A	Ĺ	54-83 53-54	1929-30 1930-31 1931-32	A A	W W W	40-22 29-28 28-10	WAGNER SEAF	IAWKS : W&M leads, 2-0 (1.0	1001	THE COLLEGE
2/10/46 H 1/11/47 A	WW	44-40 47-45	2/22/93 1/17/94 2/5/94	H A H	W L	66-63 63-85 73-105	1932-33 1933-34	A H A	ŴL	27-21 19-23	In Williamsbu In Staten Islar	rg: 2-0 nd, NY: 0-0	,00)	IHE
1/18/47 H 1/17/48 A 2/28/48 H	W W	34-40 50-47 52-47	1/24/95 2/4/95	A H	W L	75-71 64-66	1933-34 1934-35 1934-35	H A H	W W	26-32 27-23 43-36	Neutral Sites: Current Strea	0-0 k: 2W (since 12/14/7-	4)	
2/9/49 H 2/26/49 A	WW	61-47 82-53	1/10/96 2/3/96 1/11/97	A H A	WL		1935-36 1935-36	A H	W	37-41 50-48	12/14/74 1/3/76	H W H W	77-65 80-52	
2/4/50 A 2/25/50 H 1/20/51 H	W W W	50-47 81-54 64-46	2/8/97 1/19/98 2/7/98	H A H	W L	57-50 59-70 73-70	1936-37 1936-37 1937-38	A H A	L L L	39-42 26-49 26-29				-
			2///70		vv	/3-/0	1		-	20 27	I			DIA

2006-07 WILLIAM AND MARY MEN'S BASKETBALL MEDIA GUIDE

57

MEDIA

Coming off one of the most successful seasons in its 21-year history, the Colonial Athletic Association continues to enhance its reputation as one of the nation's top collegiate conferences.

With a geographic footprint that stretches from Boston to Atlanta, the CAA encompasses five of the nation's nine largest metropolitan areas. On the playing field, the conference has produced 16 national team champions in five different sports, 33 individual national champions, 12 national players of the year, 11 national coaches of the year and 12 Honda Award winners. Even more impressive, however, are the honors accumulated away from competition, which include five Rhodes Scholars and 19 NCAA post-graduate scholars. In 2005-06, the CAA had 11 ESPN the Magazaine Academic All-Americans and more than 1,500 of our 4,000 student-athletes posted at least a 3.2 grade point average while lettering in a varsity sport and received the CAA Commissioner's Academic Award.

The landscape of the conference stretches along the majority of the East Coast, and includes six of the nation's top 25 media markets – New York (1), Philadelphia (4), Boston (5), Washington, D.C. (8), Atlanta (9) and Baltimore (23). The number of television homes in the CAA market exceeds 19 million.

The CAA conducts championships in 21 sports. Male athletes compete for championships in baseball, basketball, cross country, golf, lacrosse, soccer, swimming & diving, tennis, track & field and wrestling. Female athletes battle for conference titles in basketball, cross country, field hockey, golf, lacrosse, soccer, softball, swimming & diving, tennis, track & field and volleyball. The CAA will also begin sponsorship of a 12-team Division I-AA football league in the fall of 2007.

The conference made its presence known nationally in men's basketball, with four teams advancing to post-season play for the second year in a row. George Mason became the first mid-major program since 1979 to reach the Final Four, knocking off powerhouses Michigan State, North Carolina, Wichita State and Connecticut along the way. The Patriots were ranked #8 in the final ESPN/USA Today Top 25 poll, which was the highest ever for a CAA team. UNC Wilmington claimed its third league title in the past five years before dropping an overtime decision in the NCAA Tournament. ODU became the first conference team to reach the final four of the NIT, defeating league member Hofstra in the quarterfinals. Drexel was the first CAA squad to make the final four of the NIT Pre-Season Tip-Off Tournament, where

CAA LINEUP							
School	Joined CAA						
George Mason	1985						
James Madison	1985						
UNC Wilmington	1985						
WILLIAM AND MARY	1985						
Old Dominion	1991						
Virginia Commonwealth	1995						
Delaware	2001						
Drexel	2001						
Hofstra	2001						
Towson	2001						
Georgia State	2005						
Northeastern	2005						

it dropped close decisions to national powers Duke and UCLA. The CAA was ranked eighth out of 31 conferences in the final RPI with six teams among the top 88 in the country.

In women's basketball, the CAA had a leaguerecord four teams earn post-season berths and was ranked #8 in the final RPI. Perennial power Old Dominion, which claimed its 15th consecutive conference title, has a storied history that includes three national championships (1979, 1980, 1985) and a national runner-up finish in 1997. Delaware, James Madison and Hofstra received berths in the 2006 WNIT.

The conference also excels in many other sports. CAA squads have won 10 field hockey national titles since the championship began in 1981 and Old Dominion advanced to the national semifinals in 2005. In baseball, James Madison's Kellen Kulbacki was chosen as the Co-National Player of the Year and the league had 28 players chosen in the 2006 Major League Baseball draft. The CAA is annually ranked among the nation's top 10 conferences in men's and women's soccer, and traditionally sends multiple teams to the NCAA Tournament. Hofstra's men's lacrosse team was ranked #2 in the nation last season and tied an NCAA record with 17 victories while CAA women's tennis players Megan Moulton-Levy of W&M and Tatsiana Uvarova of VCU both earned All-America honors after facing off in the quarterfinals of the NCAA Championship. In 2005-06, 21 league teams earned NCAA Tournament berths in 16 sports. There were 37 CAA student-athletes who earned All-America honors.

CAA member institutions are committed to excellence in the classroom. The Colonial Academic Alliance was created in 2002 by the league's presidents with a goal of expanding their partnership to all aspects of university life outside of intercollegiate athletics. Among the programs already established are an undergraduate research conference, coordination of study abroad programs and granting visiting academic status to student-athletes traveling to an away contest so that they have access to libraries, academic resource centers and computer labs.

In 2002, two faculty members from CAA institutions were awarded academia's most coveted distinction – the Nobel Prize. John B. Fenn, a research professor in the Department of Chemistry at Virginia Commonwealth University, received the Nobel Prize for chemistry, and Vernon Smith, a professor of economics and law at George Mason University, shared the Nobel Prize in economic sciences.

CAA Dominance

H, N

Overall, William and Mary has won a total of 84 Colonial Athletic Association championships, more than 20% of all league titles awarded and far more than any other conference school.

School	CAA Titles
WILLIAM AND MARY	84
James Madison	53
Old Dominion	42
George Mason	41
Virginia Commonwealth	30
East Carolina	24
UNC Wilmington	23
Navy	21
Richmond	19
Hofstra	14
American	8
Loyola	8
Towson	5
Georgia State	2
Virginia Tech	2
Delaware	1

Commissioner Thomas E. Yeager has guided the CAA since its inception. Long-time members George Mason University, James Madison University, the University of North Carolina at Wilmington, Old Dominion University, Virginia Commonwealth University and the College of William & Mary were joined by the University of Delaware, Drexel University, Hofstra University and Towson University in 2001. Georgia State University and Northeastern University became members of the conference on July 1, 2005.

The CAA traces its roots back to 1983 when three of its current members- George Mason, James Madison, and William and Mary - were aligned with East Carolina University, the United States Naval Academy and the University of Richmond as a basketball league (ECAC South). During the next two years, the league added 11 sports, acquired two new members (UNC Wilmington and American University) and decided to form a new association. The transformation from ECAC South to CAA took place on June 6, 1985. Old Dominion became a member of the CAA in 1991-92 and VCU joined the conference prior to the 1995-96 season.

From all-star athletes to Nobel Prize winning faculty, the CAA takes great pride in producing performers who stand out both on the playing field and in the classroom.




PREVIEW

HISTORY

58

THE COLLEGI



GETTING OFF ON THE RIGHT FOOT

The Tribe opened the 2005-06 season with its first 4-1 start since the 1992-93 campaign. It also marked the first time in school history that W&M opened a year with four wins in its first five games against Division I opponents. After splitting the first two games at the W&M Tip-Off Classic, the Tribe won three straight over NCAA Tournament participant Hampton, Campbell and Longwood.

COFIELD NOTCHES CAREER MILESTONES

Forward Corey Cofield set a pair of career milestones during the 2005-06 season, scoring his 1,000th career point on Feb. 23, 2006 at Drexel just eight days after pulling down his 500th career rebound against Delaware (Feb. 15, 2006). He is the 28th 1,000point scorer in W&M history and just the 14th to do it in less than three full seasons. Cofield is just the 14th W&M player to have 1,000 points and 500 rebounds. He is the Tribe's top returning scorer and rebounder at 10.3 points and 4.7 rebounds per game. He has finished in the top two on the team in both categories during each of his three years at William and Mary. Cofield sits in 25th place on the William and Mary career points list with 1,039 tallies.

MANN ON THE MARK

Junior guard Nathan Mann has connected on 35.9 percent (88-of-245) during his William and Mary career, a percentage that ranks eighth on the school's career list. The 88 made three point field goals is tied for 11th on the career list. During the 2005-06 season, Mann knocked down three pointers at a 41.1 percent (51-of-124) clip. The percentage ranked third in the Colonial Athletic Association (CAA) and sixth on the W&M single season list. Mann also tied for 11th in the CAA, knocking down 1.81 three-point field goals per game.

PAYTON STEALING THE SHOW

Senior guard Adam Payton made an immediate impact at William and Mary following his transfer from Vanderbilt. Payton started every contest at the guard position in 2005-06 and ranked among the Colonial Athletic Association (CAA) leaders in steals. The Burlington, N.J., native finished the year tied for eighth in the conference at 1.61 swipes per contest. His 45 steals during the campaign tied for fourth on the College's single season list. Payton will be the lone transfer on the roster in 2006-07, after he averaged 7.0 points per game during his first season with the Tribe.

TEAM OF THIEVES

In 2005-06, the Tribe proved to be one of the most successful team in school history when it came to steals. Led by guard Adam Payton, the Tribe posted 196 steals on the year, a total that ranks eighth in school history. It was the most steals for a Tribe team since the 1997-98 team had 215. The average of seven per contest ranked 10th in the program's annals. Four W&M players had over 20 swipes on the season, while a pair, including Payton, had over 40.

CAA HONORS

Two William and Mary basketball players received All-Colonial Athletic Association honors at the league's annual awards banquet in 2006. Point guard Calvin Baker was voted to the conference's all-rookie team, while forward Hawley Smith was named to the league's all-academic team. It marked the fifth straight season that W&M has had both an all-rookie and all-academic selection.

W&M'S BASKETBALL GYMNASIUM NAMED KAPLAN ARENA


On Nov. 17, W&M's basketball gymnasium was officially named Kaplan Arena, in honor of the longtime support of W&M graduates Jim and Jane Kaplan. The sponsors of the W&M Tip-Off Classic for the second straight season, the Kaplans also announced a \$7 million commitment in support of the Tribe men's basketball team.

TRIBE ON TARGET VS. GEORGIA STATE

W&M shot an impressive 63.3 percent from the field in its 90-73 win over Georgia State (2/4). The is the Tribe's most accurate performance from the field since making 37 of 58 field goals (63.8%) in a 101-69 win over Elon on Dec. 22, 1998 at the Stanford Invitational. W&M made an incredible 73.9 percent (17-23) of its shots in the second half against GSU, after making 14 of 26 (.538) in the first.

HITTING THE BOARDS

For the fifth straight season, including all three under head coach Tony Shaver, the Tribe outrebounded its opponents in 2005-06. The College held an advantage of 947 (33.8 average) to 929 (33.2 average). The rebounding defensive stat is the best for the College in nearly 20 years. The last time W&M held its opponents to a lower average and few total rebounds was during the 1986-87 season. The Tribe held its opponents to 869 total and a 32.2 average during that season.



2005-06 William and Mary Tribe

Back: Assistant Coach Chad Warner, Head Coach Tony Shaver, Assistant Coach Antwon Jackson, Laimis Kisielius, Brian Hutt, Nate Loehrke, Peter Stein, Chris Darnell, Taylor Mokris, Assistant Coach Dee Vick, Director of Operations Chuck Thomas, Manager Brendan McShea. Front: Calvin Baker, Adam Trumbower, Alex Smith, Chris Stratton, Hawley Smith, Corey Cofield, Kyle Carrabine, Adam Payton, Nathan Mann.

2006-07 WILLIAM AND MARY MEN'S BASKETBALL MEDIA GUIDE

HISTORY

STARTING LINEUPS

Head coach Tony Shaver used 12 different starting lineups last season. Against Hofstra (2/20), freshman Chris Darnell became the fifth W&M player to earn his first career start last season. Junior Adam Payton and freshmen Calvin Baker and Peter Stein each earned their first career starts in the season opener against Maine, while rookie Alex Smith earned his first career start against Campbell (11/26), In total, 12 different players started at least one game and no player started every game.

Starting Lineup Combinations

Starters (Game Number)	Record
Cofield, Kisielius, Stein, Baker, Payton (1-2)	1-1
Cofield, Kisielius, Hutt, Baker, Payton (3, 7, 12)	1-2
Kisielius, A. Smith, Hutt, Baker, Payton (4-6)	2-1
Cofield, Kisielius, Loehrke, Baker, Payton (8)	0-1
Kisielius, Hutt. Baker, Mann, Payton (9-11, 13, 16)	1-4
Kisielius, H. Smith, Hutt, Baker, Payton (14)	0-1
H. Smith, Hutt. Baker, Mokris, Payton (15)	0-1
Cofield, Kisielius, H. Smith, Baker, Payton (17-24)	3-5
Cofield, Darnell. Mann, Mokris, Payton (25)	0-1
Kisielius, H. Smith, Stein, Baker, Payton (26)	0-1
Hutt, H. Smith, Loehrke, Baker, Mokris (27)	0-1
Hutt, Kisielius, H. Smith, Baker, Mann (28)	0-1

SCORING FOR SHAVER

Under head coach Tony Shaver's fast-paced style of play, the Tribe has scored 80 or more points in 19 of his 84 games including six times in 2005-06.

80-Point Games Under Shaver

11/23/03	Liberty1	W 91-64
11/24/03	at Radford	L 86-89
11/28/03	vs. St. Francis (NY)2	W 80-60
12/30/03	Campbell	W 82-67
1/21/04	 at Delaware 	L 82-93 (ot)
1/26/04	 Old Dominion 	W 86-77
1/28/04	 at James Madison 	W 99-86
11/19/04	Hartford3	W 84-71
11/20/04	Radford3	W 81-76
12/1/04	Longwood	W 90-60
1/26/05	 Towson 	W 83-65
2/12/05	 George Mason 	L 99-104 (2ot)
2/16/05	 James Madison 	W 80-54
11/18/05	Maine3	W 89-55
11/26/05	Campbell	W 93-79
11/28/05	at Longwood	W 88-75
12/21/05	UNC Greensboro	W 83-73
1/28/06	 James Madison 	W 86-68
2/4/06	 Georgia State 	W 90-73

· CAA game; 1-Tony Shaver's first game at W&M; 2-Red Auerbach Colonial Classic (at George Washington); 3-W&M Tip-Off Classic

FACILITY UPGRADES

During the summer of 2005, W&M Hall underwent a major renovation project with the installation of a new hardwood floor. The \$750,000 project included a wall-to-wall, 16,900 square foot permanent wood floor, large enough for two full basketball courts when the arena's bleachers are retracted. The floor was manufactured by Connor Sports Flooring Corporation and was installed by Recreation Plus of Hopewell, Virginia.

KISIELIUS. LITHUANIA CLAIM SLIVER AT GLOBAL GAMES

Forward Laimis Kisielius helped lead the Lithuania to the silver medal at the Global Games in Dallas, Texas, June 19-24. Kisielius started every game for the Lithuania side that won its group with a perfect 3-0 mark before falling in the Championship Game against Russia on June 24. Kisielius turned in his top performance in an 80-

2005-06

2005-06

Record: 8				
	i, 10th place (tie)			
N18	Maine1	W		89-55
N19	Holy Cross1		L	55-67
N22	at Hampton	W		70-60
N26	Campbell	W		93-79
N28	at Longwood	W		88-75
N30	 UNC Wilmington 		L	66-75
D3	 at Towson 		L	45-76
D17	at UMBC		L	60-64
D21	UNC Greensboro	W		83-73
D27	at Virginia Tech		L	64-74
D31	at Richmond		L	50-52
J5	• Drexel		L	46-57
J7	 at UNC Wilmington 		L	56-63
J12	 George Mason 		L	46-65
J14	 at Georgia State 		L	70-79
J19	• at VCU		L	60-69
J21	 Old Dominion 		L	56-65
J26	 at George Mason 		L	58-81
J28	 James Madison 	W		86-68
F2	 at Northeastern 		L	69-84
F4	 Georgia State 	W		90-73
F9	 at Old Dominion 		L	60-81
F11	 at James Madison 	W		72-70
F15	 Delaware (ot) 		L	52-57
F20	 Hofstra 		L	57-82
F23	 at Drexel 		L	56-61
F25	• VCU		L	59-77
M3	vs.VCU 2		L	59-62

1-W&M Tip-Off Classic, Williamsburg, VA (W&M Hall); 2-CAA Tournament, Richmond, VA (Richmond Coliseum)

77 victory over Argentina on June 22 with 17 points, including four three-point field goals in the win. He also added six rebounds and three assists while playing a team-high 38 minutes.

The Global Games is the pre-eminent international basketball event played in the United States. The Global Games exist to highlight the rising stars in the world of international basketball and to promote the growth of international basketball in the United States. This goal is validated and reinforced every year by the large number of NBA scouts, basketball fans, and coaches attending the Global Games. A total of 11 players from the 2005 event were drafted into the NBA in 2005. Some of the event alums currently playing in the NBA include Yao Ming, Carlos Boozer, Darko Millicic and Chris Bosh.

In his first two seasons with William and Mary, Kisielius averaged 7.9 points and 3.3 rebounds per game. He has played in 56 games during his career and started 45 of those contests. He scored in double figures during 21 combined games during his freshman and sophomore seasons at the College. As a freshman in 2005, Kisielius earned Colonial Athletic Association (CAA) All-Rookie Team honors as he averaged 8.7 points and 3.1 rebounds per game.

WILLIAM AND MARY

2005-06 OVERALL SEASON STATISTICS

##				TOTA	۱L	3-P	TS			REBO	UNDS						
	Player	GP/GS	Min-Avg	FG-FGA	Pct	3FG-FGA	Pct	FT-FTA	Pct	Off-Def	Tot-Avg	PF-FO	Α	то	Blk	Stl	Pts-Avg
01	Baker, Calvin	28/27	879-31.4	108-333	.324	43-156	.276	65-87	.747	16-60	76-2.7	57-0	100	88	2	43	324-11.6
45	Cofield, Corey	28/15	625-22.3	112-202	.554	0-0	.000	63-92	.685	61-71	132-4.7	56-1	28	57	5	25	287-10.3
11	Mann, Nathan	28/7	611-21.8	72-196	.367	51-124	.411	23-30	.767	7-56	63-2.3	46-0	46	31	0	21	218-7.8
13	Kisielius, Laimis	28/25	634-22.6	68-198	.343	12-60	.200	51-68	.750	30-67	97-3.5	53-2	41	64	1	14	199-7.1
24	Payton, Adam	28/26	675-24.1	70-145	.483	14-30	.467	42-63	.667	23-48	71-2.5	41-1	50	53	1	45	196-7.0
22	Mokris, Taylor	27/3	401-14.9	52-106	.491	10-28	.357	25-35	.714	21-39	60-2.2	49-1	35	24	4	9	139-5.1
12	Hutt, Brian	21/15	355-16.9	39-62	.629	2-3	.667	22-43	.512	45-44	89-4.2	55-2	19	17	13	2	102-4.9
15	Stein, Peter	25/3	371-14.8	41-71	.577	0-6	.000	19-32	.594	19-30	49-2.0	44-1	18	33	4	9	101-4.0
21	Smith, Hawley	24/13	335-14.0	23-49	.469	6-12	.500	16-23	.696	24-39	63-2.6	42-1	20	18	1	15	68-2.8
23	Darnell, Chris	21/1	237-11.3	23-60	.383	4-18	.222	5-8	.625	14-32	46-2.2	5-0	13	13	3	3	55-2.6
04	Smith, Alex	27/3	252-9.3	23-51	.451	0-1	.000	23-35	.657	16-40	56-2.1	25-1	4	21	6	5	69-2.6
00	Loehrke, Nate	16/2	90-5.6	10-21	.476	0-0	.000	13-15	.867	8-12	20-1.3	11-0	3	7	6	0	33-2.1
20	Carrabine, Kyle	8/0	30-3.8	3-11	.273	1-6	.167	2-3	.667	0-4	4-0.5	0-0	0	2	0	0	9-1.1
03	Trumbower, Adam	21/0	106-5.0	2-18	.111	1-9	.111	7-9	.778	2-5	7-0.3	13-0	5	8	0	3	12-0.6
25	Stratton, Chris	9/0	24-2.7	1-3	.333	0-0	.000	1-2	.500	2-4	6-0.7	1-0	1	1	1	2	3-0.3
ΤМ	TEAM									52-56	108-3.9	1-0			4		
	Total	28		647-1526	.424	144-453	.318	377-545	.692	340-607	947-33.8	499-10	383	441	47	196	1815-64.8
	Opponents	28		701-1528	.459	189-547	.346	353-519	.680	309-620	929-33.2	506-10	422	423	109	239	1944-69.4

2005-06 CAA STATISTICS

-																	
				тот	AL	3-P	TS			REBO	UNDS						
##	Player	GP/GS	Min-Avg	FG-FGA	Pct	3FG-FGA	Pct	FT-FTA	Pct	Off-Def	Tot-Avg	PF-FO	Α	то	Blk	Stl	Pts-Avg
01	Baker, Calvin	18/17	557-30.9	63-206	.306	25-102	.245	30-41	.732	8-33	41-2.3	27-0	70	53	0	27	181-10.1
45	Cofield, Corey	18/11	390-21.7	60-116	.517	0-0	.000	38-56	.679	36-39	75-4.2	29-0	19	30	3	20	158-8.8
11	Mann, Nathan	18/3	365-20.3	45-124	.363	34-81	.420	16-22	.727	4-29	33-1.8	26-0	26	18	0	8	140-7.8
13	Kisielius, Laimis	18/15	390-21.7	40-125	.320	6-36	.167	31-40	.775	18-27	45-2.5	37-2	25	38	1	9	117-6.5
22	Mokris, Taylor	18/3	286-15.9	41-85	.482	6-20	.300	19-25	.760	14-22	36-2.0	34-1	21	17	3	7	107-5.9
24	Payton, Adam	18/17	413-22.9	36-86	.419	8-20	.400	15-24	.625	14-26	40-2.2	28-1	28	33	0	24	95-5.3
12	Hutt, Brian	11/8	168-15.3	20-30	.667	1-2	.500	10-21	.476	24-15	39-3.5	25-1	5	12	6	2	51-4.6
15	Stein, Peter	17/1	270-15.9	28-51	.549	0-5	.000	18-30	.600	16-19	35-2.1	31-1	13	24	4	6	74-4.4
21	Smith, Hawley	18/12	271-15.1	18-38	.474	5-10	.500	15-21	.714	16-34	50-2.8	36-1	17	14	1	12	56-3.1
00	Loehrke, Nate	9/1	53-5.9	8-15	.533	0-0	.000	9-11	.818	5-8	13-1.4	6-0	1	4	4	0	25-2.8
23	Darnell, Chris	15/1	174-11.6	16-47	.340	2-13	.154	5-8	.625	12-23	35-2.3	3-0	9	10	3	3	39-2.6
04	Smith, Alex	17/1	160-9.4	14-29	.483	0-1	.000	13-20	.650	10-27	37-2.2	17-1	2	11	2	3	41-2.4
20	Carrabine, Kyle	7/0	23-3.3	3-8	.375	1-5	.200	2-3	.667	0-1	1-0.1	0-0	0	0	0	0	9-1.3
03	Trumbower, Adam	15/0	87-5.8	1-12	.083	1-7	.143	5-7	.714	1-5	6-0.4	9-0	5	7	0	3	8-0.5
25	Stratton, Chris	8/0	18-2.3	1-2	.500	0-0	.000	1-2	.500	0-3	3-0.4	1-0	1	1	1	2	3-0.4
TM	TEAM									32-39	71-3.9	1-0			2		
	Total	18		394-974	.405	89-302	.295	227-331	.686	210-350	560-31.1	310-8	242	274	28	126	1104-61.3
	Opponents	18		460-958	.480	129-349	.370	234-332	.705	200-417	617-34.3	324-5	293	284	72	147	1283-71.3

2005-06 TEAM AND PLAYER GAME HIGHS

PLAYER

3

Smith, Alex vs Maine (11/18)

	Points	93	vs Campbell (11/26/05)	Points	28	Baker, Calvin vs Campbell (11/26)
	Field Goals Made	33	vs Campbell (11/26/05)	FG Made	9	Baker, Calvin vs Campbell (11/26)
	Field Goals Attempted	72	at Northeastern (2/2/06)		9	Cofield, Corey vs Maine (11/18)
	Field Goal Percentage	.633 (31-49)	vs Georgia State (2/4/06)	FG Attempted	18	Cofield, Corey at Northeastern (2/2)
	3-Point Field Goals Made	10	vs Maine (11/18/05)	FG Pct. (min 5 made)	1.000 (6-6)	Cofield, Corey vs UNCG (12/21)
	3-Point Field Goals Attempted	25	at Towson (12/3/05)	3-Pt. FG Made	5	Baker, Calvin vs JMU (1/28)
	3-Point Field Goal Percentage	.556 (10-18)	vs Maine (11/18/05)		5	Mann, Nathan at GSU (1/14)
	Free Throws Made	24	vs Holy Cross (11/19/05)		5	Mann, Nathan vs UNCG (12/21)
	Free Throws Attempted	33	vs Campbell (11/26/05)		5	Mann, Nathan at UMBC (12/17)
-		33	vs Holy Cross (11/19/05)	3-Pt. FG Att	10	Mann, Nathan vs Delaware (2/15)
	Free Throw Percentage	.889 (8-9)	at Virginia Tech (12/27/05)		10	Baker, Calvin at Virginia Tech (12/27)
	Rebounds	51	vs Maine (11/18/05)	Free Throws Made	9	Baker, Calvin vs Holy Cross (11/19)
	Assists	25	vs Georgia State (2/4/06)		8	Baker, Calvin vs Georgia State (2/4)
	Steals	13	vs Maine (11/18/05)		8	Stein, Peter vs James Madison (1/28)
	Blocked Shots	6	vs Maine (11/18/05)	Free Throws Attempted	11	Stein, Peter vs James Madison (1/28)
	Turnovers	23	at Towson (12/3/05)		11	Baker, Calvin vs Holy Cross (11/19)
	Fouls	29	vs Old Dominion (1/21/06)	Rebounds	11	Cofield, Corey at Northeastern (2/2)
_					11 H	Hutt, Brian vs UNC Greensboro (12/21)
				Assists	8	Payton, Adam vs Campbell (11/26/05)
				Steals	5	Mann, Nathan vs Maine (11/18)

M

W&M BASKETBALL

PREVIEW

62

MEDIA

Block Shots

BOXSCORES

12

Game #1 • Nov. 18, 2005 William and Mary 89, Maine 55 Williamsburg, Va. • Kaplan Arena

Maine Petkus f Ahvenniemi i Turner g Sheets g Bruff Hight Scales Cavanaugh TEAM Totals	0-1 f 5-6 2-13 7-14 1-7 0-1 0-4 0-2 6-10	3fg-a 0-1 0-0 0-4 4-7 1-4 0-0 0-2 0-0 1-2 6-20	ft-a 0-0 1-3 2-4 2-2 0-1 0-0 0-0 0-0 7-14	o-d 0-0 3-3 0-5 0-2 0-3 0-3 0-1 0-1 2-4 4-4 9-26	0 6 5 2 3 3 1 1 6 8	1 5 4 3 4 1 0 0 3	.0 11 6 20 5 0 0 13	a 0 4 3 4 0 1 0 1 13	t 323243200 19	b 1 3 1 0 0 1 0 1 1 8	0 0 1 1 0 0 2 0 2	min 17 26 30 28 22 18 15 10 34 200	
W&M Kisielius f Stein f Cofield f Baker g Payton g Loehrke Trumbower Smith Mann Hutt Carrabine Mokris Darnell Stratton TEAM Totals	4-7 0-2 9-14 5-12 0-2 0-1 1-3 3-8 4-10 0-0 0-3 2-2 2-2 0-1	3fg-a 1-2 0-0 0-0 4-7 0-0 0-0 0-0 0-0 0-0 0-0 0-0 0	ft-a 0-0 1-4 2-2 3-6 2-2 2-2 4-6 1-2 2-6 0-0 2-2 0-0 0-0 19-32	2-5 0-1 4-5 0-3 1-2 2-1 0-0 3-2 0-2 0-0 0-3 1-2 1-3 2-1 3-2	719333052033435	31132110110310	pt 9 0 19 16 3 2 4 10 11 2 0 7 6 0 89	a 30143200210320 210320210320	t 3 0 2 2 1 1 0 0 1 0 2 1 1 0 1 4	b 0 0 0 1 0 1 0 3 0 1 0 0 0 0 6	s 211210015000000133	min 16 23 25 20 11 11 18 17 4 7 11 15 6 200	

Halftime: W&M 45-23.FG%: W&M.448, UM.362.3FG%: W&M.556, UM.300.FT%: W&M.594, UM.500. Officials: Joey Cauthers, Mike Cowart, Mark Chafin. Attendance: 2,896.

Game #2 • Nov. 19, 2005 Holy Cross 67, William and Mary 55 Williamsburg, Va. • Kaplan Arena

Holy Cross Vander Baan Hyland f Thomas g Simmons g Hamilton g Clifford Dixon Cruze Doherty TEAM Totals	f 2-2 0 3-4 0 4-10 0 5-10 2 4-14 2 1-3 0 2-6 2 0-0 0 0-6 0	g-a ft-a -0 0-0 -0 0-0 -2 7-10 -4 4-4 -8 8-8 -0 0-0 -5 0-0 -0 0-0 -0 0-0 -4 0-0 -23 19-22	0-2 3-2 0-3 2-7 1-3 1-3 0-0 1-1 0-3	2 5 5 3 9 4 4 0 2 3	5 4 3 6 4 15 2 16 4 18 2 2 4 6 0 0 0 0	0 2 1 4 10 1 0 2 2 1 0 2 0 1 0 0 2 1	0 0 0 0 0 0 0 0 0 0 0 0 0 0 0 0 0 0 0 0	s min) 14 3 25 4 37 2 38) 26) 17) 19) 1) 23 9 200
W&M Kisielius f Stein f Cofield f Baker g Payton g Loehrke Trumbower Smith Mann Hutt Mokris Darnell TEAM Totals	1-7 0 0-1 0 3-7 0 1-5 0 0-0 0 0-2 0 1-3 0 0-3 0 5-7 0 1-2 1 0-0 0	g-a ft-a -4 3-4 -0 0-0 -0 7-10 -0 9-11 -0 0-0 -0 0-0 -1 0-0 -0 1-1 -0 0-0 -0 3-5 -2 1-2 -0 0-0 -15 24-33	1-2 1-0 0-5 1-2 0-1 0-0 1-0 1-2 1-4 1-2 1-3 0-1 3-1	3 1 5 3 1 0 1 3 5 3 4 1 4	2 5 2 0 3 13 3 15 0 2 0 0 0 0 1 3 0 0 1 3 1 3 1 4 0 0	$\begin{array}{c} 2 \\ 0 \\ 2 \\ 0 \\ 4 \\ 1 \\ 2 \\ 1 \\ 2 \\ 0 \\ 0 \\ 0 \\ 0 \\ 3 \\ 0 \\ 1 \\ 0 \\ 2 \\ 1 \\ 1 \\ 0 \end{array}$		s min) 30) 9) 20 2 36 2 26) 3) 1) 13) 23) 1) 13) 23) 17 1 14) 8 5 200

Halftime: HC 39-18. FG%: W&M .306, HC .382. 3FG%: W&M .067, HC .261. FT%: W&M .727, HC .864. Officials: Joey Caruthers, Mike Cowart, Carl Blair. Attendance: 1,810.

Game #3 • Nov. 19, 2005 William and Mary 70, Hampton 60 Hampton, Va. • HU Convocation Center

W&M	fg-a	3fg-a		o-d		f	pt	а	t	b		min
Kisielius f	4-6	2-3	1-2	0-8	8	3	11	1	3	0	0	31
Cofield f	3-8	0-0	0-0	0-4	4	2	б	2	1	0	0	24
Hutt c	2-4	0-0	0-0	3-6	9	5	4	0	1	2	0	25
Baker g	7-14	3-6	4-6	0-8	8	2	21	1	7	0	4	36
Payton g	5-6	1-1	7-9	2-5	7	0	18	3	2	0	3	30
Loehrke	1-3	0-0	0-0	0-1	1	1	2	0	0	0	0	4
Smith	0-0	0-0	1-2	0-1	1	3	1	0	3	0	0	10
Mann	0-4	0-1	0-0	0-2	2	3	0	2	0	0	0	15
Stein	3-5	0-1	1-2	1-1		2	7	0	1	0	0	15
Darnell	0-1	0-0	0-0	0-1	1	0	0	1	0	0	0	10
TEAM	25.54	< 10		0-2	2	~ 1				2	-	200
Totals	25-51	6-12	14-21	6-39	45	21	70	10	18	2	/	200
Hampton	fa-a	3fg-a	ft-a	o-d	reh	f	nt	а	t	h	s	min
Hampton Woodard f		3fg-a 1-3		o-d 3-3	reb 6		pt 9	a 1	t 0	b 0	s 4	min 26
Woodard f	4-10	1-3	ft-a 0-0 1-7	o-d 3-3 3-7	6	2	9	1	0	0	4	26
Woodard f Brown c			0-0	3-3								
Woodard f Brown c Williams g	4-10 6-12	1-3 0-0	0-0 1-7	3-3 3-7	6 10	2 2	.9 13	1 2 1 1	03	0 4	4 0	26 34
Woodard f Brown c	4-10 6-12 2-5	1-3 0-0 1-4	0-0 1-7 2-4	3-3 3-7 1-3	6 10 4 1 4	2 2 3 3 3	.9 13 7 12 3	1 2 1 1 3	0 3 3 0 1	0 4 0	4 0 0	26 34 26
Woodard f Brown c Williams g Granger g	4-10 6-12 2-5 4-16	1-3 0-0 1-4 3-11	0-0 1-7 2-4 1-1	3-3 3-7 1-3 0-1	6 10 4 1	2 2 3 3	.9 13 7 12	1 2 1 1	0 3 3 0	0 4 0 0	4 0 0 3	26 34 26 28
Woodard f Brown c Williams g Granger g Spencer g	4-10 6-12 2-5 4-16 1-3	1-3 0-0 1-4 3-11 0-0	0-0 1-7 2-4 1-1 1-1	3-3 3-7 1-3 0-1 0-4	6 10 4 1 4	2 2 3 3 3	.9 13 7 12 3	1 2 1 1 3 3 0	0 3 3 0 1	0 4 0 0 0	4 0 0 3 0	26 34 26 28 22 26 1
Woodard f Brown c Williams g Granger g Spencer g West	4-10 6-12 2-5 4-16 1-3 2-10 0-0 0-1	1-3 0-0 1-4 3-11 0-0 1-5	0-0 1-7 2-4 1-1 1-1 1-2 0-0 0-1	3-3 3-7 1-3 0-1 0-4 0-0 0-0 1-0	6 10 4 1 4 0 0	2 3 3 2 0 1	.9 13 7 12 3 6 0 0	1 2 1 1 3 3 0 1	0 3 3 0 1 0 0 0	0 4 0 0 0 0 0 0 0 0 0	4 0 0 3 0 0 0 1	26 34 26 28 22 26 1 5
Woodard f Brown c Williams g Granger g Spencer g West Bean Laney Mattox	4-10 6-12 2-5 4-16 1-3 2-10 0-0 0-1 1-3	1-3 0-0 1-4 3-11 0-0 1-5 0-0 0-1 0-1	0-0 1-7 2-4 1-1 1-1 1-2 0-0 0-1 0-0	3-3 3-7 1-3 0-1 0-4 0-0 0-0 1-0 0-2	6 10 4 1 4 0 1 2	2 2 3 3 3 2 0 1 3	.9 13 7 12 3 6 0 2	1 2 1 1 3 3 0 1 1	0 3 3 0 1 0 0 1	040000000000000000000000000000000000000	4 0 0 3 0 0 0 1 3	26 34 26 28 22 26 1 5 13
Woodard f Brown c Williams g Granger g Spencer g West Bean Laney Mattox Pehoua	4-10 6-12 2-5 4-16 1-3 2-10 0-0 0-1	1-3 0-0 1-4 3-11 0-0 1-5 0-0 0-1	0-0 1-7 2-4 1-1 1-1 1-2 0-0 0-1	3-3 3-7 1-3 0-1 0-4 0-0 0-0 1-0	6 10 4 1 4 0 1 2 2	2 2 3 3 3 2 0 1 3 2	.9 13 7 12 3 6 0 0 2 8	1 2 1 1 3 3 0 1 1 2	0 3 3 0 1 0 0 1 3	040000000000000000000000000000000000000	4 0 0 3 0 0 0 1 3 1	26 34 26 28 22 26 1 5 13 17
Woodard f Brown c Williams g Granger g Spencer g West Bean Laney Mattox Pehoua Brantley	4-10 6-12 2-5 4-16 1-3 2-10 0-0 0-1 1-3	1-3 0-0 1-4 3-11 0-0 1-5 0-0 0-1 0-1	0-0 1-7 2-4 1-1 1-1 1-2 0-0 0-1 0-0	3-3 3-7 1-3 0-1 0-4 0-0 0-0 1-0 0-2 1-1 0-1	6 10 4 1 4 0 0 1 2 2 1	2 2 3 3 3 2 0 1 3	.9 13 7 12 3 6 0 2	1 2 1 1 3 3 0 1 1	0 3 3 0 1 0 0 1	040000000000000000000000000000000000000	4 0 0 3 0 0 0 1 3	26 34 26 28 22 26 1 5 13
Woodard f Brown c Williams g Granger g Spencer g West Bean Laney Mattox Pehoua	4-10 6-12 2-5 4-16 1-3 2-10 0-0 0-1 1-3 4-5 0-0	1-3 0-0 1-4 3-11 0-0 1-5 0-0 0-1 0-1 0-1 0-0	0-0 1-7 2-4 1-1 1-1 1-2 0-0 0-1 0-0 0-0 0-0 0-0	3-3 3-7 1-3 0-1 0-4 0-0 0-0 1-0 0-2 1-1 0-1 0-2	6 10 4 1 4 0 0 1 2 2 1 2	2 3 3 2 0 1 3 2 0	.9 13 7 12 3 6 0 0 2 8	1 2 1 3 3 0 1 1 2 0	0 3 0 1 0 0 0 1 3 0	0 4 0 0 0 0 0 0 0 0 0 0 0 0	4 0 0 3 0 0 0 1 3 1 0	26 34 26 28 22 26 1 5 13 17

Halftime: W&M, 40-32, FG%: W&M.490, HU.369.3FG%: W&M.500, HU.240.FT%: W&M.667, HU.375.Officials: Bill Covington, Sr., Sean Cassidy, Bill Clark. Attendance: 1,042.

Game #4 • Nov. 26, 2005
William and Mary 93, Campbell 79
Williamshurg Va • Kanlan Arena

Campell Latham f Aguiar c Pringle g Smith g Eackles g Wohlfeil Bishop Gibson Jones Fagbenle Hunt Poole TEAM Totals	6-18 2-7 6-14 8-14 2-8 1-3 0-1 0-1 2-3 0-0 0-3 1-1	3fg-a 2-7 0-0 1-6 6-12 0-5 0-2 0-1 0-1 1-1 0-0 0-0 0-0 0-0 10-35	1-3 0-2 1-1 6-8 2-5 1-2 0-0 0-0 2-5 0-0 0-0 0-0 0-0	1-2 5-0 0-2 1-3 3-2 1-0 0-0 0-0 1-1 0-2 0-1 1-2 6-0	3524510022136	2 4 2 4 4 0 0 1 2 3 2 1	pt 15 4 14 28 6 3 0 7 0 0 7 0 0 2 79	a 2 0 1 1 4 0 3 0 0 1 1 0 1 3	t 103320201121 16	b 1 0 0 0 0 0 0 0 0 0 1 2	1 1 2 2 0 0 0 0 1 2 1	min 36 15 26 36 2 7 5 7 12 6 9 14 200	
W&M Smith f Kisielius f Hutt c Baker g Payton g Loehrke Trumbower Mann Stein Mokris Darnell Cofield TEAM Totals	fg-a 1-2 4-9 0-1 9-11 4-7 0-0 0-0 3-6 6-7 1-2 2-4 3-7 33-56	3fg-a 0-0 0-1 0-0 3-4 0-0 0-0 0-0 1-2 0-0 0-0 0-1 0-0 0-1 0-0 4-8	ft-a 2-4 5-6 0-0 7-8 2-2 0-0 2-2 0-0 0-2 0-0 0-1 23-33	1-1 2-3 0-0 0-3 3-4 0-0 0-0 1-5 1-3 0-0 1-4 1-8 0-4	2503700640594	1 4 3 4 1 0 1 3 0 1 3	pt 4 13 0 28 13 2 0 9 12 2 4 6 93	a 0 1 0 2 8 0 0 4 3 1 0 1 20	t 1 2 1 3 5 0 1 3 1 0 2 2 2 1	b 000000000000000000000000000000000000	0 0 1 3 0 0 2 2 0 0 0	min 11 21 7 29 31 4 25 22 7 13 28 200	

Halftime: W&M 48-34. FG%: W&M.589, CU.384.3FG%: W&M.500, CU.286. FT%: W&M.697, CU.500. Officials: Steve Gordon, Alan Spainhour, Ray Natili. Attendance: 1,649.

Game #5 • Nov. 28, 2005 William and Mary 88, Longwood 75 Farmville, Va. • Willett Hall

W&M Smith, A. f Kisielius f Hutt c Baker g Payton g Loehrke Mann Stein Smith, H. Mokris Darnell Cofield TEAM Totals	
Longwood Morgan f Sumter f Barrett f Butler g Jefferson g Williams Giles Smith Pistoljevic TEAM Totals	$ \begin{array}{cccccccccccccccccccccccccccccccccccc$

Halftime:W&M,41-27.FG%:W&M.483,LU.460.3FG%:W&M.438, LU.278.FT%:W&M.793,LU.667.Officials:Les Jones,Duke Edsall, Curtis Blair.Attendance: 1,528.

Game #6 • Nov. 30, 2005 UNC Wilmington 75, William and Mary 66 Williamsburg, Va. • Kaplan Arena

UNCW Laue f Wyrick f Kuljanin c Goldsberry g Soyebo g Carter Fountain Lay Miller Grkovic Hendley TEAM Totals	3-6 3-7 1-3 4-4 2-7 2-3 0-1 0-1 2-3 7-11	3fg-a 0-1 0-0 4-4 2-3 0-1 2-3 0-1 2-3 0-1 0-0 0-0 0-2 8-16	1-1 3-5 0-0 3-4 4-4 0-0 0-0 0-0 2-2 2-2 2-2 0-0	1-0 1-4 0-1 1-4 3-4 0-1 0-0 0-0 1-3 3-0 1-2 0-4	151571004334	42423100023	pt 7 9 2 15 10 4 6 0 2 6 14 75	$1 \\ 0 \\ 4 \\ 2 \\ 4 \\ 3 \\ 1 \\ 1 \\ 0 \\ 1$	t 0 2 1 2 3 1 1 2 0 1 2 15	b 0 0 0 0 0 0 0 1 0 0 0 1 1 0 0 0 1 1	s 1 0 1 0 0 0 0 0 0 1 1 4	min 18 32 8 34 24 15 7 7 21 27 200	
W&M Smith, A. f Kisielius f Hutt c Baker g Payton g Loehrke Mann Stein Smith, H. Mokris Darnell Cofield TEAM Totals	2-2 5-10 1-2 4-15 4-4 0-0 2-7 1-1 0-2 1-3 0-3 4-5	3fg-a 0-0 1-2 0-0 0-6 1-1 0-0 1-4 0-0 0-1 0-2 0-0 3-16	2-4 2-2 1-2 4-5 1-2 2-2 0-0 0-0 1-2 0-0 0-0 2-2	1-3 0-0 1-0 2-1 0-0 0-0 0-2 1-0 2-1 0-2 1-2 2-2	4011300213234	231340100103	pt 6 13 3 12 10 2 5 2 1 2 0 10 66	1 0 0 2 0 2 0 0 0 1 2	t 0 4 0 1 1 0 0 1 0 0 1 1 9	b 0 0 2 0 0 0 0 0 0 0 0 1 3	0 0 2 1 0 0 0 1 0 0 2	min 17 18 10 34 25 4 25 12 14 11 8 22 200	

Halftime: UNCW,42-24.FG%: W&M.444, UNCW.520.3FG%: W&M .188, UNCW .500. FT%: W&M .714, UNCW .833. Officials: Manny Upton, Earl Walton, Bobby Pennington. Attendance: 2,459.



2005-06

Adam Payton dished out a career-high eight assists in the Tribe's victory over Campbell.

Game #7 • Dec. 3, 2005 Towson 76, William and Mary 45 Towson, Md. • Towson Center

W&M fg Kisielius f 2- Cofield f 0- Hutt c 0- Baker g 2-1 Payton g 2- Trumbower 0- Smith, A. 1- Mann 0- Carabine 1- Smith, H. 0- Mokris 0- Darnell 0- Stratton 1- TeAM 1-	2 0-0 0 0-0 11 2-9 6 0-0 6 0-0 3 0-2 1 0-0 5 0-3 0 0-0 5 0-4 1 0-1 1 0-1 5 0-3	1-2 2-4 4-6 2-4 1-1 0-0 0-0 3-4 0-0 0-0 1-2 0-0 1-2 0-0 1-2 0-0	0-0 2-2 4-0 0-2 2-0 2-1 1-1 1-2 0-2 1-1 0-3 0-2 0-1 0-2 0-1 0-2 2-2 (15-2)	0 4 4 2 2 3 2 3 2 2 1 3 2 1 0 4 0 35	0 2 1 2 1 1 1 1 0 0 0 1 0 0 1 0 0	5 2 4 8 5 10 0 5 0 0 2 1 0 1 2 45	$ \begin{array}{c} 1 \\ 0 \\ 2 \\ 0 \\ 1 \\ 0 \\ 0 \\ 0 \\ 0 \\ 0 \\ 7 \end{array} $	4 1 3 2 2 0 1 3 0 2 0 1 0 2 0 1 0 2 3 2 2 0 1 3 0 2 0 1 0 2 0 1 0 2 0 2 0 1 0 1 0 2 0 2	$\begin{array}{c} 0 \\ 0 \\ 1 \\ 0 \\ 0 \\ 0 \\ 0 \\ 0 \\ 0 \\ 0 \\$	$ \begin{array}{c} 1 \\ 0 \\ 1 \\ 0 \\ 0 \\ 2 \\ 1 \\ 0 \\ 0 \\ 0 \\ 1 \\ 7 \end{array} $	17 14 10 23 19 12 11 15 15 15 15 15 15 6 200
Pratt f 1- Hamm f 13- Abraham f 1- Jackson g 2- Crossin g 7- Coleman 1- Barb 0- Tubbs 3- Hibbert 0- Raboin 3- Plack 0- Dublin 0- TEAM	15 0-0 8 0-3 6 1-2 8 5-6 4 0-1 0 0-0 7 0-0 0 0-0 8 1-5 0 0-0 8 1-5 0 0-0 64 7-19 2-20. FG %	0-0 3-3 2-2 0-0 0-0 0-0 0-0 0-0 0-0 0-0	1.000	5,TO . Off	3 5 3 0 0 3 0 2 2 0 24 W.	484	. 3F	G9	6:V	2 4 1 2 6 3 0 1 0 0 0 1 9 19 V&l	

Game #8 • Dec. 17, 2005 UMBC 64, William and Mary 60 Baltimore, Md. • RAC Arena

W&M Kisielius f Cofield f Loehrke c Baker g Payton g Trumbower Smith, A. Mann Hutt Stein Smith, H. Mokris TEAM Totals	fg-a 0-4 4-7 0-1 5-15 3-7 0-1 0-3 7-11 3-4 1-1 0-0 1-2 24-56	3fg-a 0-0 0-0 1-5 1-2 0-1 0-0 5-8 0-0 0-0 0-0 1-2 8-18	0-0 2-2 0-0 0-1 2-2 0-0 0-0 0-0 0-1 0-0 0-0 0-0	o-d 2-7 0-0 2-2 0-2 0-2 0-0 1-2 0-1 3-5 0-1 0-0 2-2 3-2 13-26	9024203181045	1 4 1 2 2 1 0 3 2 0 0 0	pt 0 10 0 11 9 0 0 19 6 2 0 3 60	a 2 0 0 3 3 0 0 1 4 0 0 3 16	t 2 4 2 4 1 0 0 0 3 0 1 17	b 0 0 1 0 0 1 0 1 0 0 3	s 1 1 0 0 0 0 0 0 0 0 0 3	min 25 15 8 34 24 1 9 29 24 12 4 15 200	
UMBC Zito f Housman f Dinkins g Pugh g Hodges g Seaborn Bilal Timba TEAM Totals Halftime: UM	8-17 2-6 9-11 1-7 3-9 0-1 1-3 0-0 24-54		3-4 1-1 2-4 0-0 4-5 0-0 0-0 0-0 10-14	2-4 0-0 2-2 0-7 0-3 0-0 1-2 0-0 0-3 5-21	6 0 4 7 3 0 3 0 3 26	2 2 2 3 2 0 2 2 15	pt 20 5 22 3 12 0 2 0 64			b 1 0 0 1 1 0 0 3	1 2 2 0 0 0 0 0 0	min 34 26 37 33 36 2 27 5 200	

Halftime: UMBC 33-30.FG%: W&M.429, UMBC.444.3FG%: W&M. 444, UMBC.353.FT%: W&M.667, UMBC.714.Officials: Jeff Plunkett, Jim Luchansky, John Gwynn. Attendance: 1,422. PREVIEW

STAFF

THE TRIBE

OPPONENTS

REVIEW

HISTORY

THE COLLEGE

BOX SCORES

2005-06



Nathan Mann connected on five 3-pointers on three different occasions in 2005-06, including a 5-of-6 performance against Georgia State (1/14).

s min

34 12

s min

13 2 12

7

	Game (el 57 Amsb	, Will	iam a	and	Ma	ary		
fg-a	3fg-a	ft-a	o-d	reb	f	pt	а	t
5-11	1-1	2-3	0-3	3	2	13	1	3
0-0	0-0	0-0	0-1	1	2	0	0	1
7-7	0-0	3-6	1-5	6	4	17	0	2
3-8	1-4	4-4	0-5	5	2	11	2	4
2-10	1-8	0-0	0-4	4	0	5	0	5
0-0	0-0	0-0	0-0	0	0	0	1	2
1-1	1-1	2-4	1-1	2	3	5	1	2
2-2	0-0	0-0	6-6	12	3	4	2	2
1-3	0-1	0-0	0-0	0	1	2	0	1
			1-2	3				
21-42	4-15	11-17	9-27	36	17	57	7	22

36 17 57 7 22 13 1 200

4-9 12-16 28 18 46 8 14 1 5 200

F

¢

fg-a 4-14 0-7 6-7

3-12 4-6 1-3 0-3 2-4 0-0 0-2 0-0

20-58 2-9

fg-a 3-8 2-3 7-16 0-0 2-9 0-0 0-2 0-0 0-0 2-4 3-6 1-2 **3fg-a** 1-2 0-1 2-9 0-0 0-1 0-0 0-0 0-0 0-0 0-0 0-2 0-2 0-2 0-0

20-50

fg-a 6-12 0-4 4-9 4-9 4-8 0-3 3-7 **3fg-a** 0-2 0-1 0-4 2-7 1-2 0-1 1-4 0-0 0-1 0-0 ft-a 3-3 2-4 0-0 4-5 1-3 0-0 3-4 0-0 0-0 2-2 o-d 3-1 6-4 0-3 2-6 0-3 0-3 2-1 0-0 0-0 1-1 0-1 **reb**4
10
3
8
3
3
0
0
2
1

0-0 0-1 1-2

3fg-a 0-2 0-0 0-0 2-4 0-0 0-0 0-2 0-1 0-0 0-0 0-0

ft-a

3-4 0-2 0-1 0-0 1-2 0-0 0-0 0-0 0-0 0-0 0-0

0-0

o-d 0-3 2-1 4-6 2-0 0-1 2-0 0-0 0-3 0-0 0-1 0-0

2-1

Halftime: DU, 23-18. FG%: W&M. 345, DU. 500. 3FG%: W&M. 222, DU. 267. FT%: W&M. 444, DU. 647. Officials: Ray Natili, Mike Eades, Bobby Pennington. Attendance: 1,916.

Game #13 • Jan. 7, 2006 UNC Wilmington 63, William and Mary 56 Wilmington, N.C. • Trask Coliseum

o-d reb f

752040321133435

19 56 5 17 0 8 200

 3fg-a
 ft-a
 o-d

 1-2
 2.4
 2.5

 0-1
 0.0
 1.4

 2.9
 0.0
 0.2

 0.0
 0.0
 0.0

 0.0
 0.0
 0.0

 0.0
 0.0
 0.0

 0.0
 0.2
 1.2

 0.0
 3.4
 2.0

 0.0
 0.0
 0.1

 0.0
 0.2
 1.2

 0.0
 3.4
 2.0

 0.2
 1.1
 0.3

 0.0
 3.4
 2.1

 1.3
 1.3

ft-a 2-4

Drexel

Sanchez f

Oveneke f Elegar c Mason g

Mejia g Rodgers Hampton Crawford

Stevenson TEAM Totals

W&M

Hutt c Baker g Payton g Smith, A.

Mann

TFAM

Totals

W&M

Hutt c Baker g Mann a Payton g Trumbower Smith, A.

Stein Smith, H. Mokris Darnell Cofield TEAM Totals

UNCW

Hendley Wyrick f

Carter o Goldsberry g Soyebo g Fountain

Lay Gardner Grkovic Kuljanin TEAM

Totals

Kisielius f

Stein Carrabine Smith, H. Mokris

Kisielius f Cofield f

Game #14 • Jan. 12, 2006 George Mason 65, William and Mary 46 Williamsburg, Va. • Kaplan Arena 3fa-a ft-a o-d reb f nt a t b c min

GMU		3tg-a					pt		t	b		mın
Thomas f	5-7	0-0	4-6		7	0	14	0	4	1	0	35
Lewis f	3-5	0-0	1-2	1-5	6	2	7	0	3	1	1	24
Skinn g	8-12	3-4	0-0	0-2	2	1	19	4	2	0	1	32
Butler g	3-11	3-6	1-2	0-2	2	1	10	0	1	0	1	28
Campbell g	0-1	0-0	2-2	0-4	4	3	2	4	3	1	0	22
Carter	0-0	0-0	0-0	0-0	0	0	0	0	0	0	0	2
Norwood	1-3	1-1	0-0	0-2	2	2	3	2	2	0	1	24
Burns	2-2	2-2	0-0	0-1	1	0	б	1	0	0	1	15
Makings	0-0	0-0	0-0	0-0	0	0	0	0	0	0	0	1
Fleming	1-1	0-0	0-0	1-0	1	0	2	0	0	0	0	5
Hernandez	1-1	0-0	0-0	1-1	2	0	2	0	0	1	0	12
TEAM				1-1	2							
Totals	24-43	9-13	8-12	7-22	29	9	65	11	15	4	5	200
W&M	fg-a	3fg-a	ft-a	o-d	reb	f	pt	а	t	b	s	min
Kisielius f	Ō-7	0-2	3-4	2-0	2	1	3	0	2	1	0	12
Kisielius f Smith, H. f	0-3	0-2 0-0	1-2	2-0 3-2	5	1	1	2	0	1 0	2	15
	0-3 1-2		1-2 0-0		5 0	1 3	1 2	2 3	0 0		2 1	15 18
Smith, H. f Hutt c Baker g	0-3 1-2 3-11	0-0 0-0 1-5	1-2 0-0 0-0	3-2 0-0 1-1	5 0 2	1 3 1	1	2 3 0	0 0 1	0 0 0	2 1 1	15 18 34
Smith, H. f Hutt c	0-3 1-2 3-11 2-5	0-0 0-0 1-5 1-3	1-2 0-0 0-0 1-2	3-2 0-0	5 0 2 1	1 3 1 1	1 2 7 6	2 3 0 0	0 0 1 2	0 0 0 0	2 1 1 2	15 18 34 22
Smith, H. f Hutt c Baker g Payton g Loehrke	0-3 1-2 3-11	0-0 0-0 1-5	1-2 0-0 0-0 1-2 0-0	3-2 0-0 1-1 1-0 0-1	5 0 2 1 1	1 3 1 1 0	1 2 7 6 2	2 3 0 0 0	0 0 1 2 0	0 0 0 0 0	2 1 1 2 0	15 18 34 22 4
Smith, H. f Hutt c Baker g Payton g	0-3 1-2 3-11 2-5 1-2 0-1	0-0 0-0 1-5 1-3	1-2 0-0 0-0 1-2 0-0 0-0	3-2 0-0 1-1 1-0 0-1 0-0	5 0 2 1 1 0	1 3 1 1 0 1	1 2 7 6 2 0	2 3 0 0 0 0 0	0 1 2 0 1	0 0 0 0 0 0 0	2 1 1 2 0 0	15 18 34 22 4 8
Smith, H. f Hutt c Baker g Payton g Loehrke Trumbower Smith, A.	0-3 1-2 3-11 2-5 1-2 0-1 1-1	0-0 0-0 1-5 1-3 0-0 0-1 0-0	1-2 0-0 0-0 1-2 0-0 0-0 0-0	3-2 0-0 1-1 1-0 0-1 0-0 0-0	5 0 2 1 1 0 0	1 3 1 1 0 1 0	1 2 7 6 2 0 2	2 3 0 0 0 0 0 0 0	0 1 2 0 1 0	0 0 0 0 0 0 1	2 1 1 2 0 0 0	15 18 34 22 4 8 11
Smith, H. f Hutt c Baker g Payton g Loehrke Trumbower Smith, A. Mann	0-3 1-2 3-11 2-5 1-2 0-1 1-1 0-2	0-0 0-0 1-5 1-3 0-0 0-1 0-0 0-1	1-2 0-0 0-0 1-2 0-0 0-0 0-0 0-0	3-2 0-0 1-1 1-0 0-1 0-0 0-0 0-0 0-0	5 0 2 1 1 0 0	1 3 1 1 0 1 0 0	1 2 7 6 2 0 2 0	2 3 0 0 0 0 0 0 0 0 0	0 1 2 0 1 0 1	0 0 0 0 0 0 0 1 0	2 1 1 2 0 0 0 0 0	15 18 34 22 4 8 11 7
Smith, H. f Hutt c Baker g Payton g Loehrke Trumbower Smith, A. Mann Stein	0-3 1-2 3-11 2-5 1-2 0-1 1-1 0-2 0-3	0-0 0-0 1-5 1-3 0-0 0-1 0-0 0-1 0-1	1-2 0-0 0-0 1-2 0-0 0-0 0-0 0-0 0-0 0-0	3-2 0-0 1-1 1-0 0-1 0-0 0-0 0-0 0-0 0-1	5 0 2 1 1 0 0 0	1 3 1 1 0 1 0 2	1 2 7 6 2 0 2 0 0 0	2 3 0 0 0 0 0 0 1	0 1 2 0 1 0 1 1	0 0 0 0 0 0 0 0 0 0 0	2 1 1 2 0 0 0 0 0 0 0	15 18 34 22 4 8 11 7 12
Smith, H. f Hutt c Baker g Payton g Loehrke Trumbower Smith, A. Mann Stein Mokris	0-3 1-2 3-11 2-5 1-2 0-1 1-1 0-2 0-3 6-7	0-0 0-0 1-5 1-3 0-0 0-1 0-0 0-1 0-1 1-1	1-2 0-0 0-0 1-2 0-0 0-0 0-0 0-0 0-0 0-0 0-0	3-2 0-0 1-1 1-0 0-1 0-0 0-0 0-0 0-1 2-2	5 0 2 1 0 0 0 1 4	1 3 1 0 1 0 2 0	1 2 7 6 2 0 2 0 0 13	2 3 0 0 0 0 0 0 1 2	0 1 2 0 1 0 1 1 0	0 0 0 0 0 0 0 0 0 0 0 0 0 0 0 0 0 0 0	2 1 1 2 0 0 0 0 0 1	15 18 34 22 4 8 11 7 12 20
Smith, H. f Hutt c Baker g Payton g Loehrke Trumbower Smith, A. Mann Stein Mokris Darnell	0-3 1-2 3-11 2-5 1-2 0-1 1-1 0-2 0-3 6-7 1-2	0-0 0-0 1-5 1-3 0-0 0-1 0-0 0-1 0-1 1-1 0-1	1-2 0-0 0-0 1-2 0-0 0-0 0-0 0-0 0-0 0-0 0-0 0-0	3-2 0-0 1-1 1-0 0-1 0-0 0-0 0-0 0-1 2-2 0-0	5 0 2 1 1 0 0 0 1 4 0	1 3 1 1 0 1 0 2 0 0	1 2 7 6 2 0 2 0 0 13 2	2 3 0 0 0 0 0 0 0 1 2 1	0 1 2 0 1 0 1 1 0 1	0 0 0 0 0 0 0 0 0 0 0 0 0 0 0 0 0 0	2 1 1 2 0 0 0 0 0 1 0	15 18 34 22 4 8 11 7 12 20 18
Smith, H. f Hutt c Baker g Payton g Loehrke Trumbower Smith, A. Mann Stein Mokris Darnell Cofield	0-3 1-2 3-11 2-5 1-2 0-1 1-1 0-2 0-3 6-7	0-0 0-0 1-5 1-3 0-0 0-1 0-0 0-1 0-1 1-1	1-2 0-0 0-0 1-2 0-0 0-0 0-0 0-0 0-0 0-0 0-0	3-2 0-0 1-1 1-0 0-1 0-0 0-0 0-0 0-0 0-1 2-2 0-0 1-3	5 0 2 1 1 0 0 0 1 4 0 4	1 3 1 0 1 0 2 0	1 2 7 6 2 0 2 0 0 13	2 3 0 0 0 0 0 0 1 2	0 1 2 0 1 0 1 1 0	0 0 0 0 0 0 0 0 0 0 0 0 0 0 0 0 0 0 0	2 1 1 2 0 0 0 0 0 1	15 18 34 22 4 8 11 7 12 20
Smith, H. f Hutt c Baker g Payton g Loehrke Trumbower Smith, A. Mann Stein Mokris Darnell Cofield TEAM	0-3 1-2 3-11 2-5 1-2 0-1 1-1 0-2 0-3 6-7 1-2 3-5	0-0 0-0 1-5 1-3 0-0 0-1 0-0 0-1 0-1 1-1 0-1 0-0	1-2 0-0 0-0 1-2 0-0 0-0 0-0 0-0 0-0 0-0 0-0 2-2	3-2 0-0 1-1 1-0 0-1 0-0 0-0 0-0 0-1 2-2 0-0 1-3 1-3	5 0 2 1 1 0 0 0 1 4 0 4 4	1 3 1 1 0 1 0 2 0 0 1	1 2 7 6 2 0 2 0 0 13 2 8	2 3 0 0 0 0 0 0 0 1 2 1 3	0 0 1 2 0 1 0 1 0 1 3	0 0 0 0 0 0 0 0 0 0 0 0 0 0 0 0	2 1 1 2 0 0 0 0 0 0 1 0 2	15 18 34 22 4 8 11 7 12 20 18 19
Smith, H. f Hutt c Baker g Payton g Loehrke Trumbower Smith, A. Mann Stein Mokris Darnell Cofield	0-3 1-2 3-11 2-5 1-2 0-1 1-1 0-2 0-3 6-7 1-2 3-5	0-0 0-0 1-5 1-3 0-0 0-1 0-0 0-1 0-1 1-1 0-1	1-2 0-0 0-0 1-2 0-0 0-0 0-0 0-0 0-0 0-0 0-0 2-2	3-2 0-0 1-1 1-0 0-1 0-0 0-0 0-0 0-1 2-2 0-0 1-3 1-3	5 0 2 1 1 0 0 0 1 4 0 4 4	1 3 1 1 0 1 0 2 0 0 1	1 2 7 6 2 0 2 0 0 13 2 8	2 3 0 0 0 0 0 0 0 1 2 1 3	0 0 1 2 0 1 0 1 0 1 3	0 0 0 0 0 0 0 0 0 0 0 0 0 0 0 0	2 1 1 2 0 0 0 0 0 0 1 0 2	15 18 34 22 4 8 11 7 12 20 18

Halftime: GMU, 29-20. FG%: W&M .353, GMU .558. 3FG%: W&M .200, GMU .692. FT%: W&M .700, GMU .667. Officials: Les Jones, Roger Ayers, Manny Upton. Attendance: 2,024.

Game #15 • Jan. 14, 2006 Georgia State 79, William and Mary 70 Atlanta, Ga. • GSU Sports Arena

W&M fg-a 3fg-a ft-a o-d reb f pt a t b s min Smith, H, Ht 0-1 0-0 2-2 0-2 2 1 2 0 0 1 4 Baker 3-15 1-8 3-4 1-0 1 3 0 0 1 1 3 0 1 3 1 3 1 3 1 3 1 3 1 1 3 0 1 2 3 0 1 3 0 1 2 3 0 1 3 0 1 2 3 0 0 1 1 1 0 0 0 0 2 2 0 0 0 2 2 0 0 0 0 0 0 0 0 0 0 0 0 0 1 1 0 0														
GSU fg-a 3fg-a ft-a o-d reb f pt a t b s min Billingslea 1 2-5 0-0 0-0 0-3 3 5 4 0 2 1 0 2 1 0 2 1 0 2 1 0 2 1 0 2 1 0 2 1 0 2 1 0 2 1 0 2 1 0 2 1 0 2 1 0 2 1 0 2 1 0 2 1 0 2 1 0 3 3 0 3 0 3 3 1 1 0 3 3 1	Smith, H. f Hutt c Baker g Mokris g Payton g Smith, A. Mann Kisielius Darnell Cofield TEAM	0-1 4-8 3-15 2-8 2-3 0-2 6-7 0-1 1-3 5-10	0-0 0-0 1-8 0-2 0-0 0-0 5-6 0-1 0-0 0-0	2-2 1-2 3-4 3-4 3-6 0-2 4-5 0-0 0-0 2-2	0-2 9-1 0-5 1-0 3-1 0-1 0-3 1-0 1-1 4-4 1-0	2 10 5 1 4 1 3 1 2 8 1	1 3 3 5 1 4 4 0 4	2 9 10 7 7 0 21 0 2 12	2 0 5 1 0 2 0 0 0	0 3 4 3 0 0 2 1 1	0 1 0 0 0 0 0 0 0 0 0	0 1 4 1 0 0 0 0 0 2	14 31 23 22 8 19 10 8 28	
Halftimer CELL 26 20 ECO(+W/9 M 207 CELL E71 2ECO(+W/9 M 2E)	GSU Billingslea f Dickerson f Manier g Copeland g Favors g Chase Perique Cartwright TEAM Totals	fg-a 2-5 1-2 8-13 3-6 5-11 4-4 1-1 0-0 24-42	3fg-a 0-0 2-6 2-4 2-7 1-1 0-0 0-0 7-18	ft-a 0-0 3-3 0-1 5-6 6-9 6-8 1-4 3-4 24-35	o-d 0-3 1-5 0-2 0-2 1-1 2-2 1-3 1-1 0-1 56-20	reb 3 6 2 2 2 4 4 2 1 26	f 5 2 4 0 4 5 1 3 24	pt 4 5 18 13 18 15 3 3 79	a 0 3 4 3 0 1 1	t 2 2 3 2 4 1 1 1 16	b 1 2 0 0 0 3 1 2 9	s 0 0 3 0 2 1 0 1 7	min 25 14 30 39 37 23 12 20 200	

Halftime: GSU, 36-20.FG%: W&M.397, GSU.571.3FG%: W&M.353, GSU.389.FT%: W&M.667, GSU.686. Officials: Les Jones, Roger Ayers, Manny Upton. Attendance: 728.

Game #9 • Dec. 21, 2005 William and Mary 83, UNC Greensboro 73 Williamsburg, Va. • Kaplan Arena

					-							
UNCG	fg-a	3fg-a	ft-a	o-d				а	t	b	s	min
Tooms f	0-4	0-2	0-0	0-2	2	1	0	0	1	0	1	10
Hines f	7-13	1-2	0-0	3-6	9	0	15	4	2	2	3	35
Johnson g	1-3	0-1	0-0	2-2	4	2	2	5	3	0	0	32
Hickman g	7-12	3-5	1-4	2-0	2	3	18	2	5	0	2	32
Oleksiak g	7-16	4-8	3-4	3-2	5	3	21		2	0	7	33
Simmons	1-2	1-2	0-0	2-2	4				2	0	0	18
Akinosho	2-4	0-0	3-3	3-0	3	1	7	0	1	0	0	12
McClenny	2-5	0-1	0-0	1-1	2	1	4	0	2	0	0	17
Beckford	1-4	0-0	1-2	1-0	1	3	3	0	0	0	0	11
TEAM				2-0	2							
Totals	28-63	9-21	8-13	19-15	34	15	73	12	18	2	13	200

W&M	fg-a	3fg-a	ft-a	o-d	reb	f	pt	а	t	b	s	min
Kisielius f	5-14	0-4	2-4	0-3	3	1	12	1	4	0	2	29
Hutt c	2-4	0-0	1-2	5-6	11	3	5	2	0	1	0	25
Baker g	5-12	3-6	6-6	1-3	4	2	19	3	3	0	3	30
Mann g	6-9	5-7	2-2	0-3	3	1	19	2	1	0	1	32
Payton g	3-8	0-0	0-2	1-0	1	1	б	3	5	0	2	30
Smith, A.	0-0	0-0	0-0	0-0	0	0	0	0	1	0	0	4
Smith, H.	0-0	0-0	0-0	0-0	0	0	0	0	1	0	1	8
Mokris	3-3	1-1	1-2	1-4	5	1	8	2	1	0	0	18
Cofield	6-6	0-0	2-2	6-0	6	4	14	0	0	1	1	24
TEAM						1						
Totals	30-56	9-18	14-20	14-19	933	13	83	13	17	2	10	200

Halftime: W&M 40-35, FG%: W&M .536, UNCG .444, 3FG%: W&M 500, UNCG .429, FT%: W&M .700, UNCG .615. Officials: Mike Eades, Roger Ayers, Curtis Blair. Attendance: 1,901.

Game #10 • Dec. 27, 2005
Virginia Tech 74, William and Mary 64
Blacksburg, Va. • Cassell Coliseum

W&M Kisielius f Hutt c Baker g Mann g Payton g Trumbower Smith. A.	fg-a 3-8 0-2 4-17 1-7 7-9 0-0 0-0	3fg-a 1-2 0-0 2-10 1-5 1-2 0-0 0-0	ft-a 2-2 0-0 0-0 0-0 5-5 0-0 0-0	o-d 3-5 0-5 0-0 0-1 1-2 0-0 0-0	reb 8 5 0 1 3 0 0	f 1 4 4 0 2 0 1	pt 9 10 3 20 0	a 1 4 0 0 1	t 3 0 4 2 0 0	b 0 1 0 0 0 0 0 0 0	s 0 1 0 3 0 0	min 24 20 34 29 32 1 4
Smith, H.	3-3	1-1	1-2	4-0	4	2	8	1	1	0	1	14
Mokris Cofield TEAM	0-3 7-10	0-0 0-0	0-0 0-0	0-3 2-4 3-1	3 6 4	3 5	0 14	0 2	0 5	0 1	0 0	14 28
Totals	25-59	6-20	8-9	13-21		22	64	10	17	2	5	200
Virginia Tech	n fg-a	3fg-a	ft-a	o-d	reb	f	pt	а	t	b	s	min
Virginia Tech Washington		3fg-a 0-0	ft-a 3-5	o-d 2-2	reb 4	f 2	pt 15	a 0	t 3	b 1	s 0	min 36
Washington I Sailes f Collins c	f 6-13 2-4 9-15	0-0 0-1 0-0	3-5	2-2	4 2 11	2 1 2	15 5 21	0 6 1	3 0 2	1 1 2	0 2 0	36 32 38
Washington I Sailes f Collins c Dowdell g	f 6-13 2-4	0-0 0-1	3-5 1-2 3-8 4-4	2-2 1-1	4 2 11 3	2 1 2 3	15 5 21 18	0 6 1 4	3 0 2 5	1 1	0 2 0 3	36 32
Washington I Sailes f Collins c	f 6-13 2-4 9-15	0-0 0-1 0-0	3-5 1-2 3-8	2-2 1-1 6-5	4 2 11	2 1 2	15 5 21	0 6 1	3 0 2	1 1 2	0 2 0	36 32 38
Washington I Sailes f Collins c Dowdell g	f 6-13 2-4 9-15 5-13	0-0 0-1 0-0 4-8	3-5 1-2 3-8 4-4	2-2 1-1 6-5 0-3	4 2 11 3	2 1 2 3	15 5 21 18	0 6 1 4	3 0 2 5	1 1 2 0	0 2 0 3	36 32 38 40
Washington f Sailes f Collins c Dowdell g Gordon g Harris Diakite	f 6-13 2-4 9-15 5-13 4-6	0-0 0-1 0-0 4-8 0-0 0-0 0-0	3-5 1-2 3-8 4-4 0-2	2-2 1-1 6-5 0-3 1-7	4 2 11 3 8 0 0	2 1 2 3 4	15 5 21 18 8 0 0	0 6 1 4 3 0 0	3 0 2 5 3	1 1 2 0 0	0 2 0 3 3	36 32 38 40 30 1 1
Washington I Sailes f Collins c Dowdell g Gordon g Harris Diakite Vassallo	f 6-13 2-4 9-15 5-13 4-6 0-0	0-0 0-1 0-0 4-8 0-0 0-0 0-0 1-2	3-5 1-2 3-8 4-4 0-2 0-0	2-2 1-1 6-5 0-3 1-7 0-0	4 2 11 3 8 0 0 2	2 1 2 3 4 0	15 5 21 18 8 0 7	0 6 1 4 3 0 2	3 0 2 5 3 0 0 0	1 1 2 0 0 0 0 0 0 0	02033000	36 32 38 40 30 1 1 17
Washington f Sailes f Collins c Dowdell g Gordon g Harris Diakite	f 6-13 2-4 9-15 5-13 4-6 0-0 0-0	0-0 0-1 0-0 4-8 0-0 0-0 0-0 1-2 0-0	3-5 1-2 3-8 4-4 0-2 0-0 0-0	2-2 1-1 6-5 0-3 1-7 0-0 0-0 1-1 0-0	4 2 11 3 8 0 0 2 0 0-3	2 1 2 3 4 0 1 0 3	15 5 21 18 0 7 0 7	0 6 1 4 3 0 0 2 0	3 0 2 5 3 0 0 0 1	1 1 2 0 0 0 0 0	0 2 0 3 3 0 0	36 32 38 40 30 1 1

Halftime: VT, 46-28. FG%: W&M .424, VT .500. 3FG%: W&M .300, VT .455. FT%: W&M .889, VT .600. Officials: Gary Maxwell, Mike Wood,

Alan Spainhour. Attendance: 9,847.
Game #11 • Dec. 31, 2005 Richmond 52, William and Mary 50 Richmond, Va. • Robins Center

W&M	fg-a	3fg-a	ft-a	o-d	reb	f	pt	а	t	b	s	min
Kisielius f	0-1	0-0	0-2	0-0	0	0	0	0	0	0	0	9
Hutt c	3-4	0-0	2-2	5-2	7	2	8	1	2	0	0	29
Baker g	3-13	0-3	3-4	1-0	1	3	9	3	2	0	2	35
Mann g	3-8	0-3	0-0	1-5	6	1	6	0	3	0	1	27
Payton g	3-7	0-1	2-4	0-4	4	4	8	0	0	0	3	31
Loehrke	1-1	0-0	0-0	1-0	1	2	2	0	0	0	0	5
Trumbower	0-0	0-0	0-0	0-0	0	1	0	0	0	0	0	3
Smith, A.	1-1	0-0	0-0	0-1	1	0	2	0	0	0	0	4
Stein	0-0	0-0	0-0	0-0	0	0	0	1	0	0	0	3
Smith, H.	1-3	0-0	0-0	3-3	6	2	2	1	0	0	1	18
Mokris	2-4	0-2	0-0	0-0	0	3	4	1	0	0	0	15
Cofield	3-7	0-0	3-5	4-2	6	1	9	0	2	0	0	21
TEAM				1-0	1				1			
Totals	20-49	0-9	10-17	16-1	733	19	50	7	10	0	7	200
Richmond	fg-a	3fg-a	ft-a	o-d	reb	f	pt	а	t	b	s	min
Giddings f	4-7	3-5	0-0	0-0	0	3	11	1	0	0	1	13
Bucknor f	3-5	3-4	2-4	2-4	6	2	11	0	3	0	0	23
Steenberge c	0-1	0-1	0-1	0-1	1	2	0	2	0	1	0	12
Sylla g	2-6	0-2	2-3	0-3	3	0	6	2	1	0	2	37
Thomas g	1-5	0-2	1-2	0-0	0	2	3	4	1	0	1	34
McLean	0-0	0-0	0-0	0-0	0	1	0	0	1	0	0	10
Sanders	3-6	1-3	1-2	2-3	5	0	8	0	1	1	0	18
Moliva	2-3	0-0	3-5	3-4	7	3	7	1	2	1	0	27
Crank	1-5	0-1	4-4	2-2	4	0	6	1	1	0	0	26
Crank TEAM Totals	1-5			0-1	1	-	-	Ċ	1 1 11	0	0	26 200

Halftime: UR, 30-25. FG%: W&M.408, UR.421.3FG%: W&M.000, UR .389. FT%: W&M.588, UR.619. Officials: Duke Edsall, Rob Tyburski, Tracy Woodson. Attendance: 3,607.

22	
6	
¢	
Ġ	
3	

PREVIEW

STAFF

THE TRIBI

OPPONENTS

MEDIA

22-55 4-22 15-2114-23 37 21 63 13 15 1 12 200

Halftime:UNCW, 30-20. FG%: W&M. 400, UNCW. 400. 3FG%: W&M. 176, UNCW. 182. FT%: W&M. 722, UNCW. 714. Officials: Duke Edsall, Sean Hull, Charles Robinson. Attendance: 5,365.

BOX SCORES

Game #16 • Jan. 19, 2006 VCU 69, William and Mary 60 Richmond, Va. • Alltell Pavilion

0-2 0-0 1-2 0-1 0-4

1-2 0-0 2-2 0-0 2-2 4-5 2-2 0-0 2-2 4-6 0-0 1-2

10-13 0-0 3-4 0-0 0-0 0-0 1-2 1-2 0-0 1-2 3-0 0-1 2-1 0-8 0-0 3-0 2-1 0-1 3 3 1 3 8 0 3 1 1 3 3 0 4 1 2 2 0 0

2-2 0-4 4-5 0-1 2-2 1-1 0-0 0-0 2-2 0-0 4-6 2-1 0-0 0-5 1-2 1-1 2-5 18-237-23

0-3

2-5 1-2 0-1 1-2 0-1 0-0

0-1 0-1 0-0 0-0 0-1 5-6 1-1

> 3fo ft-a o-d reh

0-0 4-9 2-3 1-2 1-2 1-4 0-0

3-5 19-41 4-16

1-3 5-12 3-7 1-3 1-2 1-6 1-5 2-4 0-0 3-7 1-5 0-1 0-0 0-1 0-0 1-3 eb 2031412003527

41

30 20 60 13 18 1 6 200

23-57 8-22 15-2113-1528 15 69 14 11 1 9 200

Halftime: VCU, 38-25. FG%: W&M. 463, VCU. 404. 3FG%: W&M. 250, VCU. 364. FT%: W&M. 783, VCU. 714. Officials: Jeff Clark, Roger Ayers, Tim Clougherty. Attendance: 5,512.

Game #17 • Jan. 21, 2006 Old Dominion 65, William and Mary 56 Williamsburg, Va. • Kaplan Arena

o-d 1-1 1-8 5-0 1-1

0-3 0-3 1-1 0-1 0-2 0-0 0-1 4-7

reb

3

20-50 5-20 11-177-21 28 29 56 16 16 0 2 200

Halftime: W&M, 30-25. FG%: W&M. 400, ODU. 432. 3FG%: W&M. .250, ODU .294. FT%: W&M. 647, ODU .595. Officials: Raymond Styons, Manny Upton, Bobby Pennington. Attendance: 3,347.

5322125423

3fg-; 0-0 0-1 3-7 1-2 0-1 0-0 0-1 1-5 0-0 0-0 ft-a 3-4 6-7 3-8 5-8 2-4 1-2 0-0 2-2 0-0 0-2 0-0 0-2 0-0

3fgft-a o-d

0-0 0-0 0-5 0-1 0-0 0-0 4-9 0-0 0-2

5-6 0-0 0-1 1-2 0-0 0-0 2-2 2-4 1-2 0-3 0-1 2-2 1-3 0-0 0-0 0-2 0-2 2-1 0-2

3-8 4-5 7-13

3-4 0-1 0-1 0-1 1-6 0-1

0-0

19-44 5-17 22-37 13-2841 22 65 19 4 8 200

fg-a 5-10

1-1 1-3 2-11

2-5 0-0 1-2

4-10 3-4 1-4

b 0

b 1

0 Ō

6 1 1

õ 1

min

W&M Kisielius f Hutt c

Baker g Mann g Payton g Trumbow Smith, A. Stein

Smith, H. Mokris Darnell Cofield TEAM

Totals vcu

George f Faulk f Walker g

Harper g Maynor Anderson Davis Shuler TEAM

ODU Dahi f Loughton f Vasylius f

Hunter g Williamson g Morris Johnson Lidonde

Henderson Thompson Adams TEAM Totals

W&M

Kisielius f Smith, H. f Cofield f Baker g

Payton g Trúmbov Smith, A. Mann Stein Mokris TEAM Totals

Totals

Pellot-Rosa g

Game #18 • Jan. 21, 2006 George Mason 81, William and Mary 58 Fairfax, Va. • Patriot Center

W&M Kisielius f Smith, H.f Cofield f Baker g Payton g Trumbower Smith, A. Mann Stein Mokris Darnell Stratton TEAM Totals	fg-a 3fg-a 3-9 1-2 2-2 1-1 4-8 0-0 5-13 3-8 2-5 1-2 0-0 0-0 1-2 0-0 1-2 0-0 3-8 3-7 2-5 0-1 0-2 0-1 0-1 0-0 2-2 0-1 0-1 0-0 22-56 9-22	ft-a o-d 0-0 2-1 0-0 2-2 3-6 4-1 2-2 0-4 0-0 0-1 0-0 0-0 0-0 0-1 0-0 0-1 0-0 0-1 0-0 1-0 0-0 1-0 0-0 5-8	$\begin{array}{cccccccccccccccccccccccccccccccccccc$	
GMU Thomas f Lewis f Skinn g Butler g Campbell g Carter Konate Norwood Burns Makings Fleming Hernandez TEAM Totals	fg-a 3fg-a 3-5 0-0 9-10 1-2 3-7 1-4 3-7 2-5 3-3 2-2 1-3 0-1 1-1 0-0 2-2 1-1 1-2 1-2 0-0 0-0 2-2 0-0 1-2 1-1 29-44 9-18	$\begin{array}{ccccc} 0.0 & 1.1 \\ 3.3 & 2.9 \\ 5.5 & 0.2 \\ 2.2 & 0.1 \\ 0.0 & 0.1 \\ 0.0 & 0.2 \\ 0.0 & 0.1 \\ 0.0 & 0.0 \\ 0.0 & 0.0 \\ 0.0 & 1.1 \\ 2.2 & 0.0 \\ 2.2 & 0.4 \\ 0.1 \end{array}$	reb f pt a t 2 3 6 1 2 3 1 1 2 2 3 1 1 1 2 3 1 1 2 1 3 0 1 3 0 1 1 0 3 0 1 1 8 3 5 2 0 2 0 1 1 5 0 2 1 1 1 1 1 1 1 1 1 1 1 1 1 1 1 1 1 1	

JMU Swanston f James f Chami c Belfor g Freeman g Posey Clarke Lampley Santos Barbosa TEAM Totals	fg-a 3-8 7-13 1-9 3-5 1-4 0-0 2-2 1-2 6-11 25-57	3fg-a 1-4 0-0 0-2 1-3 1-3 0-0 0-0 1-2 6-10 10-24	0-0 2-6 0-1 4-5 2-3 0-0 0-0 0-0 0-0 0-0 0-0	1-1 5-2 2-2 1-2 0-2 0-0 0-0 0-0 0-2 2-1 1-5 3-2	27432002365	4422510310	pt 7 16 2 6 9 3 0 4 3 18 68	a 2225020110 15	t 3 4 1 2 2 1 0 3 1 2 19	b 1 02 0 0 0 0 0 0 1 0 4	s 21000001111 6	min 24 32 17 29 18 14 3 13 20 30 200	
W&M Kisielius f Smith, H.f Cofield f Baker g Payton g Loehrke Trumbower Smith, A. Mann Stein Carrabine Mokris Darnell Stratton TEAM Totals	fg-a 0-2 1-3 8-13 6-10 2-4 0-0 0-2 1-3 0-2 4-4 0-0 5-10 2-3 0-0 29-56	3fg-a 0-1 0-0 5-7 0-1 0-0 0-1 0-0 0-1 0-0 0-1 0-0 0-1 0-0 0-0	4-4 3-3 1-2 0-0 0-0 0-0 0-0 4-4 8-11 0-0 3-3 0-0 0-0	o-d 0-2 1-2 3-3 0-2 2-1 0-0 0-1 0-3 0-3 1-1 0-0 1-4 1-0 0-0 1-2 10-24	reb 2 3 6 2 3 0 1 3 2 0 5 1 0 3 4 34	$1 \\ 4 \\ 3 \\ 0 \\ 1 \\ 0 \\ 1 \\ 0 \\ 4 \\ 0 \\ 2 \\ 0 \\ 0 \\ 0 \\ 0 \\ 0 \\ 0 \\ 0 \\ 0$	pt 4 5 17 4 0 0 2 4 16 0 13 4 0 86	a 1 1 0 4 2 0 1 0 5 3 0 1 0 0 1 8	t 202210000000108	b 0 0 1 0 0 0 0 0 0 0 0 0 0 0 0 0 2	s 1111100001010007	min 17 22 32 23 0+ 7 10 24 19 0+ 21 3 0+ 200	

No	orthea	tame stern on, Ma	84, \	Nillia	nm a	an	d M			9			
W&M Kisielius f Smith, H. f Cofield f Baker g Payton g Trumbower Smith, A. Mann Stein Mokris Darnell Stratton TEAM Totals	fg-a 2-10 3-4 7-18 4-12 2-3 0-1 1-1 5-10 2-3 2-7 1-3 0-0 29-72	3fg-a 0-2 0-0 2-5 0-0 0-1 0-0 3-5 0-0 1-1 0-0 0-0 6-14	0-0 0-0 5-6 0-0 0-0 0-0 0-0 0-0 0-0 0-0 0-0 0-0	3-1 2-4 6-5 1-3 0-0 0-0 0-0 0-2 1-0	4 6 1 1 4 0 0 0 2 1 4 1 0 2	2 1 0 1 1 0 1 0 1 0 1 0 1 0 1	pt 4 6 19 10 4 0 2 13 4 5 2 0 69	a 5 1 1 5 1 0 0 1 0 2 1 0 17	t 3 2 2 1 0 0 1 3 0 0 0 0 0 12	b 000000000000000000000000000000000000	0 1 2 2 1 0 0 1 0 0 0 0 0	min 30 20 28 37 9 3 5 26 15 20 6 1 200	
NU Davis f James c Barea g Davis g Kelly g Cyprian Martinez Farmer Cole Washington TEAM Totals	fg-a 5-9 6-8 7-13 3-8 0-1 5-7 1-3 4-7 0-0 34-62	0-1 3-5 0-2 0-0 0-0	1-2 0-0 2-2 3-3 0-0 0-0 0-0 0-0 1-1 0-0	4-6 1-10 0-2 2-0 0-1 0-0 0-3	10 11 2 2 1 0 3 0 8 0 1	2 4 2 1 0 0 1 0 1 0	pt 11 13 17 11 8 0 13 2 9 0 84	a 1 4 9 1 2 1 4 2 1 0 25	t 0 2 3 0 2 2 1 2 1 0 1 14	b 1 8 0 0 0 0 0 0 0 0 0 0 0 0 0 0 0 0 0 0	0 1 2 0 1 1 0 0 1 0 1 0	min 29 29 30 28 24 9 18 7 21 5 200	
Halftime: NU	J, 39-28		:W&I	VI .403	3, NU	J .5	48.	3F	G%	: Ņ	/&/	M.429,	

NU .360. FT%: W&M .714, NU .875. Officials: Jamie Luckie, Curtis Blair, Paul Faia. Attendance: 2,305

8	ł
	l
	1

THE TRIBE

MEDIN

Kisielius f Smith, H. f Cofield f Baker g Payton g Trumbower Smith, A. Mann Stein Mokris Darnell Stratton TEAM Totals GMU	3-9 2-2 4-8 5-13 2-5 0-0 1-2 3-8 2-5 0-2 0-1 0-1 22-56	1-2 1-1 0-0 3-8 1-2 0-0 0-0 3-7 0-1 0-1 0-0 0-0 9-22 3fg-a		0-4 0-1 0-0 1-0 0-1 0-1 1-0 0-0 2-0 12-11			7 5 11 15 5 0 2 9 4 0 0 0 58 pt		212300212100115 t	b	-	29 15 30 33 27 4 9 17 17 17 11 7 1 200 min
Thomas f	3-5		0.0	1-1		÷		1	2		1	27
Lewis f Skinn g	9-10 3-7	0-0 1-2 1-4		2-9 0-2	2 11 2	3 2 2	6 22 12	3	1	0 2 0	3 1	28 26
Lewis f Skinn g Butler g Campbell g Carter	9-10 3-7 3-7 3-3 1-3	1-2 1-4 2-5 2-2 0-1	3-3 5-5 2-2 0-0 0-0	2-9 0-2 0-1 0-1 0-2	11 2 1 1 2	2 2 2 1 0	22 12 10	~ ~ ~ ~ ~ ~ ~ ~ ~ ~ ~ ~ ~ ~ ~ ~ ~ ~ ~	1 3 0 5 1	0 0 1 0	3 1 0 1 0	28 26 27 24 17
Lewis f Skinn g Butler g Campbell g Carter Konate Norwood Burns	9-10 3-7 3-7 3-3 1-3 1-1 2-2 1-2	1-2 1-4 2-5 2-2 0-1 0-0 1-1 1-2	3-3 5-5 2-2 0-0 0-0 0-0 0-0 0-0 0-0	2-9 0-2 0-1 0-1 0-2 0-1 0-0 0-0	11 2 1 2 1 2 1 0 0	2 2 2 1 0 1 1	22 12 10 8 2 5 3	3 3 3 3 3 9 4 0	1 3 0 5 1 0 2 2	0 1 0 1 0 1 0	3 1 0 1 0 1 1	28 26 27 24 17 2 15 10
Lewis f Skinn g Butler g Campbell g Carter Konate Norwood	9-10 3-7 3-7 3-3 1-3 1-1 2-2	1-2 1-4 2-5 2-2 0-1 0-0 1-1	3-3 5-5 2-2 0-0 0-0 0-0 0-0	2-9 0-2 0-1 0-1 0-2 0-1 0-0 0-0	11 2 1 2 1 0 2 0 4	2 2 1 0 1	22 12 10	3 3 3 3 3 3 0 4	1 3 0 5 1 0 2	0 1 0 0 1	3 1 0 1 0 1	28 26 27 24 17 2 15
Lewis f Skinn g Butler g Campbell g Carter Konate Norwood Burns Makings Fleming	9-10 3-7 3-7 1-3 1-1 2-2 1-2 0-0 2-2	1-2 1-4 2-5 2-2 0-1 0-0 1-1 1-2 0-0 0-0 1-1	3-3 5-5 2-2 0-0 0-0 0-0 0-0 0-0 2-2 2-2	2-9 0-2 0-1 0-1 0-2 0-1 0-0 0-0 1-1 0-0 0-4 0-1	11 2 1 2 1 2 1 0 0 2 0 4 1	2 2 2 1 0 0 1 1 0 0 1	22 12 10 8 2 2 5 3 0 6 5	33333040000	1 3 0 5 1 0 2 2 0 0 2	0 0 1 0 0 1 0 0 1 0	3 1 0 1 0 0 1 1 0 0 1	28 26 27 24 17 2 15 10 1 10

Halftime: GMU, 38-28. FG%: W&M. 393, GMU. 659, **3FG%:** W&M .409, GMU. 500. FT%: W&M. 625, GMU 1.000. **Officials:** Les Jones, Duke Edsall, Bernard Clinton. **Attendance:** 4,394.

Game #19 • Jan. 28, 2006 William and Mary 86, James Madison 68 Williamsburg, Va. • Kaplan Arena

Halftime: W&M, 41-28. FG%: W&M .518, JMU .439. 3FG%: W&M .417, JMU .417. FT%: W&M .852, JMU .533. Officials: Brian Dorsey, David Walker, Mark Lindsay. Attendance: 2,125.

No	orthea	Game Istern on, Ma	84,	Willia	am' a	an	d M			9		
W&M Kisielius f Smith, H. f Cofield f Baker g Payton g Trumbower Smith, A. Mann Stein Vokris Darnell Stratton TEAM Teach	2-10 3-4 7-18 4-12 2-3 0-1 1-1 5-10 2-3 2-7 1-3 0-0	3fg-a 0-2 0-0 2-5 0-0 0-1 0-0 3-5 0-0 1-1 0-0 0-0	0-0 0-0 5-6 0-0 0-0 0-0 0-0 0-0 0-0 0-0 0	3-1 2-4 6-5 1-3 0-0 0-0 0-0 0-2 1-0 1-3 1-0 0-0 1-1	4 6 11 4 0 0 0 2 1 4 1 0 2	2 1 0 1 1 0 1 0 1 0 1 0 1	pt 4 6 19 10 4 0 2 13 4 5 2 0	5 1 1 5 1 0 0 1 0 2 1 0	t 3 2 2 1 0 0 1 3 0 0 0 0 0 0 0 0 0 0 0 0 0 0 0	b 000000000000000000000000000000000000	0 1 2 2 1 0 0 1 0 0 0 0 0	min 30 20 28 37 9 3 5 26 15 20 6 1
Fotals		6-14		16-19				17	12			200
NU Davis f James c Barea g Davis g Cally g Cyprian Wartinez Farmer Cole Washington TEAM	5-9 6-8 7-13 3-8 3-6 0-1 5-7		1-2 0-0 2-2 3-3 0-0 0-0 0-0 0-0 1-1 0-0	4-6 1-10 0-2 2-0 0-1 0-0 0-3 0-0 2-6 0-0 0-1	10 11 2 2 1 0 3 0 8 0 1	2421001010	11 13 17 11 8 0 13 2 9 0	9 1 2 1 4 2 1 0	t02302212101	b 1 8 0 0 0 0 0 0 0 0 0 0 0 0 0 0 0 0 0 0	0 1 2 0 1 1 0 0 1 0 1 0	min 29 29 30 28 24 9 18 7 21 5
Fotals	34-62	9-25	7-8	9-29	38	11	84	25	14	9	6	200
Halftime: NU	J, 39-28	B. FG%	:W&	M .403	B, NI	J .5	48.	3F	G%	: W	/&I	N.429

2006-07 WILLIAM AND MARY MEN'S BASKETBALL MEDIA GUIDE

65

W&M BASKETBALL

PREVIEW

STAFF



2005-06

Peter Stein tallied a career-high 16 points against James Madison (1/28).

Game #21 • Feb. 4, 2006 William and Mary 90, Georgia State 73 Williamsburg, Va. • Kaplan Arena

GSU Billingslea f Dickerson c Mendez g Cartwright g Favors 9 Chase Perique Whatley Manier Copeland TEAM Totals	0-2 2-3 4-5 0-0 4-11 0-5 6-9 1-3 3-9 4-11	3fg-a 0-0 1-1 0-0 2-6 0-0 0-1 1-2 1-4 0-3 5-17	1-4 0-0 0-1 0-0 2-2 6-9 9-14 0-0 2-3 0-0	1-1 3-0 0-1 0-1 3-1 4-1 0-1 0-2 2-5 1-1	23111451272	3402342133	pt 1 4 9 0 12 6 21 3 9 8 73	a 1 1 2 4 0 0 0 0 6 15	t 1 3 1 1 4 2 0 0 0 2 14	b 0 0 0 1 0 0 0 0 0 0 0 1 1	0100233030	min 17 15 24 25 28 20 11 31 34 200
W&M Kisielius f Smith, H.f Cofield f Baker g Payton g Loehrke Trumbower Smith, A. Mann Stein Carrabine Mokris Darnell Stratton TEAM Totals	5-7 1-2 5-6 4-6 1-3 0-1 0-0 3-3 2-6 1-1 1-1 5-7 3-6 0-0 31-49	3fg-a 1-2 0-1 0-0 2-4 0-1 0-0 0-0 0-0 0-2 0-0 0-0 0-0 0-0 0-0 5-14	3-4 0-0 5-6 8-9 2-2 1-2 1-1 0-0 0-0 1-2 0-1 0-0 23-29	0-3 1-2 0-3 0-0 1-3 0-0 1-3 0-0 2-3 1-3 0-0 2-2 7-26	3 3 3 0 3 3 0 4 1 0 0 5 4 0 4 3 3	3 4 3 3 2 1 0 2 1 2 0 4 0 0 25					02221010000010 9	min 24 14 20 23 21 1 14 25 16 2 20 18 1 200
Halftime: Wa .357, GSU .29 Dan Stryffele	4.FT%	:W&M	.793,	GSU	.606	0	ffici	ials	:St	eve	i% e G	: W&M ordon,

Dan Stryffeler, Charles Robinson. Attendance: 2,453.

Game #22 • Feb. 9, 2006 Old Dominion 81, William and Mary 60 Norfolk, Va. • Constant Convocation Center

W&M Kisielius f Smith, H. f Cofield f Baker g Payton g Loehrke Trumbower Smith, A. Mann Stein Carrabine Mokris Darnell Stratton TEAM Totals	1-2 0-0 2-4 5-13 2-4 0-0 0-0 0-1 3-13 1-2 1-1 3-6 1-3 0-0	3fg-a 0-1 0-0 1-6 1-2 0-0 0-0 0-0 2-8 0-0 1-1 1-1 1-1 0-0 7-20	2-2 2-2 0-0 1-2 2-2 0-0 0-0 2-2 0-0 0-0 2-3 4-5 0-0 0-0	o-d 0-1 1-5 0-1 0-2 0-0 1-5 2-0 0-1 0-0 1-5 2-0 0-1 3-2 0-1 3-2 39-21	161120062101315	10200102210310	pt 4 2 4 12 7 0 0 2 8 2 5 11 3 0 60	a 0 0 1 4 1 0 2 0 0 1 0 1 0 1 1 1	t 21131113210110 11018	b 0000000102000003	0 1 1 1 1 0 0 0 1 0 0 1 0 0	min 17 13 21 31 25 3 6 17 19 16 3 12 14 3 200
ODU Dahi f Loughton f Williamson g Lidonde g Henderson g Hunter Morris Thompson Bilicki Harris Adams Vasylius Mrksic TEAM Totals Halftime: OD	fg-a 4-9 7-13 2-5 5-9 3-5 0-2 1-2 0-3 0-0 1-3 1-4 9-14 1-2 34-71	-29. FG	i%: W	o-d 3-1 1-1 4-4 1-1 1-0 0-0 0-1 1-0 0-0 1-5 3-5 0-0 1-2 19-21 (&M.	388,	1 1 0 1 1 0 0 3 0 0 2 2 1 12 0	pt 10 17 5 12 7 0 3 0 2 2 2 1 2 81	.47	9. 3	b 000000000000000000000000000000000000	s 2122001000010 9	min 19 21 30 22 26 12 16 10 1 1 6 15 19 3 200 : W&M
.350, ODU .39 Tracy Woodso											n [)orsey,

Corey Cofield had his 12th career doubledouble against Northeastern (2/2).

BOX SCORES



Laimis Kisielius has scored in double figures on 21 occasions during his career.

Game #23 • Feb. 9, 2006 William and Mary 72, James Madison 70 Harrisonburg, Va. • JMU Convocation Center

W&M Kisielius f Smith, H. f Cofield f Baker g Payton g Trumbower Smith, A. Mann Hutt Stein Mokris Darnell TEAM Totals	4-11 2-4 5-7 4-12 1-6 0-0 0-0 2-7 4-4 1-3 4-8 0-1	3fg-a 0-1 0-0 0-3 0-1 0-0 0-0 1-4 1-1 0-0 1-1 0-1 3-13	2-2 0-2 3-5 1-2 0-0 1-2 0-4 4-6 1-2 1-1 0-0	3-2 0-0 3-2 0-3 2-0 0-0 0-0 0-4 3-2 3-0 0-1 1-0 3-1	5053200453114	5 1 2 1 2 1 0 1 0 5 2 0	pt 10 4 12 11 3 0 1 5 13 3 10 0 72	a 10140001111010110	t 2 0 2 3 1 0 0 1 1 1 0 0 12	b 0 0 0 0 0 0 0 0 1 1 1 0 3	s 100140010010 8	min 25 17 24 35 22 2 3 20 14 18 17 3 200
JMU Swanston f James f Cathlin c Belfor g Freeman g Cooper Posey Lampley Chami Santos Barbosa Team Totals	3-7 6-13 1-1 1-5 7-17 4-5 0-0 0-2 0-0 1-1 3-5	3fg-a 1-4 0-0 0-0 0-1 4-10 0-0 0-0 0-0 0-0 0-0 1-1 1-3 7-19	0-0 0-2 1-4 0-0 7-7 3-4 0-0 0-0 0-0 0-0 0-0	o-d 1-4 4-3 2-4 1-2 3-0 2-4 0-0 0-2 0-0 0-1 1-3 1-1	576336020142	234334012041	pt 7 12 3 2 25 11 0 0 0 3 7 70	a 12010204103	t 15223205002	b 00000300000	s 0001010000000000000000000000000000000	min 21 29 16 21 35 23 3 17 5 7 23 200

Halftime: JMU, 34-31. FG%: W&M .429, JMU .464. **3FG%:** W&M .231, JMU .368. FT%: W&M .517, JMU .647. **Officials:** Sam Croft, Bob Pennington, Tony Dawkins. **Attendance:** 3,937.

Game #24 • Feb. 15, 2006 Delaware 57, William and Mary 52 (0T) Williamsburg, Va. • Kaplan Arena

Delaware Nana f Courtney f Olawoye f Taylor g Washington Cannon McMahon Madera Hewson TEAM	4-16 2-5 0-2 5-9	3fg-a 0-3 1-1 0-0 0-2 4-6 2-7 0-2 0-0 0-0 0-0	ft-a 4-5 2-2 2-2 0-0 0-0 0-0 4-4 0-0 0-0	o-d 2-9 2-2 0-3 1-6 0-0 0-1 2-2 0-1 0-0 1-2	reb 11 4 3 7 0 1 4 1 0 3	f 123231202	pt 12 7 2 10 16 6 4 0 0	a 212011410	t 121441031	b 0 1 0 1 0 0 0 1 0	s 212231200	min 42 27 23 39 26 24 30 10 4
Totals	19-55	7-21	12-13			16	57	12	17	3	13	225
W&M Kiselius f Smith, H. f Cofield f Baker g Payton g Trumbower Smith, A. Mann Hutt Stein Darnell TEAM Totals	T-4 1-2 1-9 2-8 0-3 1-1 4-14 1-3 2-4 1-3 3-5	3fg-a 1-2 1-1 0-0 0-4 0-1 0-0 4-10 0-0 4-10 0-0 0-0 1-2 7-20	2-2 3-4 1-2 0-0 0-0 0-0 2-2 0-0 2-2 0-0 0-0 1-2	o-d 1-0 1-1 3-3 0-4 0-1 1-3 0-3 1-1 2-4 0-1 4-3 2-4 15-29	1264114326176	1 0 0 0 0 2 3 3 0 1	pt 5 6 3 2 4 0 2 14 2 4 2 8 52	a 0 2 0 4 0 2 0 2 1 1 0 3 15	t 200611022421	b 000000000000000000000000000000000000	s 010021000015	min 7 20 19 29 18 12 7 29 20 24 19 21 22

Halftime: Tied, 25-25. Regulation: Tied, 50-50. FG%: W&M .310, DEL .345. **3FG%:** W&M .350, DEL .333. FT%: W&M .643, DEL .923. Officials: Ray Natili, Mark Lindsay, Tony Dawkins. Attendance: 1.960

Game #25 • Feb. 20, 2006 Hofstra 82, William and Mary 57 Williamsburg, Va. • Kaplan Arena

Hofstra Kieza f Uter f Stokes g Agudio g Rivera g Sestokas Lebron Urbutis Johnston Davis-Sabb Gadley TEAM Totals	
W&M Darnell f Cofield f Mann g Mokris g Payton g Loehrke Baker Trumbower Smith, A. Hutt Kisielius Stein Carrabine Smith, H. Stratton TEAM Totals	

Halftime: HOF, 42-33. FG%: W&M. 375, Hofstra, 561. 3FG%: W&M. .357, Hofstra, .474. FT%: W&M. 714, Hofstra, .900. Officials: Jamie Luckie, Bryan Kersey, Bernard Clinton. Attendance: 1,828.

Game #26 • Feb. 23, 2006 Drexel 61, William and Mary 56 Philadelphia, Pa. • Daskalakis Athletic Center

W&M Kisielius f Smith, H. f Stein c Baker g Payton g Loehrke Trumbower Mankris Cofield TEAM Totals	1-6 1-3 4-7 0-9 3-7 1-4 0-0 3-7 2-2 4-4	3fg-a 0-2 1-2 0-0 0-5 3-4 0-0 0-0 2-4 1-1 0-0 7-18	0-0 2-6 0-0 2-3 0-0 4-5 0-0 3-5	2-2 3-3 2-2 1-0 0-6 2-3 0-1 0-5 0-1 0-1 2-4	46416515116	2 3 0 1 2 2 0 3 1 1	pt 2 3 10 9 4 0 12 5 11 56	a 320230 0210 13	t 22 22 24 0 1 2 1 2 1 2 18	b 0 0 0 0 0 0 1 0 0 0 0 1 1	2011100301	min 29 25 19 27 26 19 5 27 9 14 200	
Drexel Sanchez f Tillman f Crawford c Mason g Meijia g Hawthorne Rodgers Elegar Oveneke Stevenson TEAM Totals	fg-a 2-12 0-0 1-4 2-10 5-15 1-2 0-0 7-8 0-0 4-5 22-56	3fg-a 0-5 0-0 1-4 4-13 1-2 0-0 0-0 0-0 0-1	2-4 0-0 2-2 1-2 2-2 1-2 0-0 3-6 0-0 0-0	1-2 0-0 2-2 1-5 0-3 0-3 0-0 6-2 0-1 1-0 0-4	30463308114	2 2 3 0 0 0 1 2 2 3	pt 6 0 4 6 16 4 0 17 0 8	a 7004010300	t 2 1 1 1 2 0 2 1 0 1	b 1 0 1 0 1 0 0 3 0 0 0	1007300000	min 34 3 20 35 34 13 32 13 13 200	

Halftime: Drexel, 26-21.FG%: W&M.388, Drexel.393.3FG%: W&M. 389, Drexel.240. FT%: W&M.579, Drexel.611. Officials: Mike Eades, Tony Dawkins, Sean Hull. Attendance: 1,157.

Game #27 • Feb. 25, 2006 VCU 77, William and Mary 59 Williamsburg, Va. • Kaplan Arena


VCU George f Faulk f Maynor g Walker g Pellot-Rosa g Anderson Capel Harper Davis Shuler TEAM Totals	fg-a 6-7 0-0 6-8 5-11 2-5 2-4 0-0 1-1 3-6 0-3 25-45	1-2 0-0 1-1 4-8 0-2 0-2 0-0 0-0 0-0 0-0 0-1	ft-a 7-11 1-2 5-5 2-2 0-0 0-0 1-2 1-2 2-2 2-2 2-2 2-2	1-4 0-6 0-2 0-1 2-3 0-2 1-0 0-2 1-5 0-3 1-1	56215212632	1 3 1 2 1 4 0 0 3 1	pt 20 1 18 16 4 1 3 8 2 77	a 1 0 7 0 5 2 0 3 0 0 18	t 5 0 4 0 2 2 0 1 1 1 1 16	b 0 0 0 0 1 0 0 1 0 1 0 2	0 1 2 0 1 1 0 1 0 0	min 26 21 28 25 28 17 7 16 16 16 16 200	
W&M Hutt f Smith H.f Loehrke c Baker g Mokris g Trumbower Smith, A. Mann Kisielius Stein Carrabine Darnell Darnell Payton Stratton Cofield TEAM	fg-a 1-1 3-3 1-1 1-9 2-6 0-0 0-1 6-10 1-6 1-3 0-0 0-1 2-3 0-0 3-9	3fg-a 0-0 1-1 0-0 0-4 1-2 0-0 0-0 4-6 0-5 0-1 0-0 0-0 1-1 0-0 0-0	ft-a 0-2 0-0 3-4 0-0 0-0 0-0 0-0 0-0 0-0 0-0 0-0 0-0 0	o-d 0-1 0-4 0-0 1-0 0-0 0-0 0-1 2-1 2-1 0-0 0-2 0-1 1-4 0-1	reb 1 4 0 1 0 0 0 1 3 0 0 2 1 5 1	f 2502200203001021	pt 27255001623005012	a 0 1 0 6 2 0 0 3 2 0 0 0 2 0 0	t 011200120100101	b 0 0 0 0 1 0 0 0 0 0 0 0 0 0 0 0 0 0 0	s 0 1 0 3 1 0 0 1 0 0 0 0 0 3	min 11 15 4 30 16 1 6 24 27 17 0+ 5 20 0+ 24 24 27 17 0+ 5 20 0+ 24 24 27 17 15 20 16 17 17 16 17 17 17 17 16 17 17 16 17 17 17 17 17 17 17 17 17 17	
Totals	21-53	7-20	10-16		22	20	59	16	10	1	9	200	

Halftime: VCU, 46-25. FG%: W&M .388, VCU .556. 3FG%: W&M .389, VCU .375. FT%: W&M .579, VCU .750. Officials: Sam Croft, Bill Humes, Charles Robinson. Attendance: 2,212.

Game #28 • March 3, 2006 VCU 62, William and Mary 59 Richmond, Va. • Richmond Coliseum

W&M Kisielius f Smith, H. f Hutt c Baker g Mann g Smith, A. Stein Mokris Darnell Payton Cofield TEAM Totals	fg-a 3fg 2-5 0- 1-5 0- 4-5 1- 1-7 1- 1-8 1- 1-1 0- 2-2 0- 1-2 0- 1-2 0- 1-2 0- 1-2 1- 7-9 0- 22-49 4-1	1 0-0 1-3 1 0-0 1-3 1 3-4 3-2 4 3-4 0-6 7 0-0 0-3 0 0-0 0-1 0 0-0 0-1 0 0-0 0-1 0 2-2 0-3 1 0-0 0-1 2 0-0 0-1	3 4 0 2 2 1 1 2 5 3 1 5 6 4 6 1 1 1 1 2 5 3 1 4 0 0 1 4 0 0 1 4 0 0 0 4 0 0 0 5 1 1 1 6 0 0 1 7 0 0 0 6 0 0 1 7 0 0 1 7 0 0 1 7 0 0 1 7 0 2 1	at t 4 1 2 0 2 2 6 5 3 4 3 4 4 0 4 1 2 0 4 1 2 0 4 1 2 0 4 1 2 0 3 0 0 1 4 1 1 1 2 0 3 0 0 1 4 1	b s min 0 0 26 0 0 14 1 0 23 1 0 29 0 3 32 0 1 5 0 0 12 1 1 13 0 0 8 0 0 14 0 2 24 3 7 200
VCU George f Faulk f Maynor g Walker g Pellot-Rosa g Anderson Harper Davis Shuler TEAM Totals	2-3 0- 1-1 0- 8-10 0- 0-0 0-	3 2-2 0-3 0 0-0 2-0 1 2-4 1-0 1 2-2 0-3 5 4-4 2-3 0 4-4 2-4 0 0-0 0-2 0 2-2 0-3 0 2-2 0-3	$\begin{array}{cccccccccccccccccccccccccccccccccccc$	a t 12 2 2 2 0 0 4 3 2 6 0 0 10 2 1 8 1 0 18 1 5 0 0 1 7 8 1 9 12	b s min 1 3 33 0 0 13 0 1 29 0 2 31 1 3 30 0 0 16 0 2 12 1 1 27 1 0 9 4 12 200

Halftime: VCU,32-27.FG%: W&M :449,VCU :489.3FG%: W&M :235, VCU :000.FT%: W&M :786,VCU :889.Officials: Les Jones, Sean Hull, Raymond Styons. Attendance: 6,912.




Chris Darnell scored a season-high eight points against Delaware (2/4), before earning his first career start against Horstra (2/20).

2006-07 WILLIAM AND MARY MEN'S BASKETBALL MEDIA GUIDE

PREVIEW

STAFF

MEDIA



THE TRIBE

STAFF

HISTORY

MEDIA

11 A	Diversion P		1.5.		4
Year	Coach	W-		Pct	
1905-06	J. Merrill Blanchard	4-		.800	
1906-07	H.W. Withers	1-	4.	.200	
1907-08	F.M. Crawford	1-		.200	
1908-09	F.M. Crawford	7-		.700	
1909-10	F.M. Crawford F.M. Crawford	1- 3-		.250	
1910-11 1911-12	W.J. Young	2-		.750 .286	
1912-13	W.J. Young	8-		.889	
1913-14	D.W. Draper	3-		.333	
1914-15	D.W. Draper	5-		.385	
1915-16	D.W. Draper	7-		.636	
1916-17 1917-18	S.H. Hubbard H.K. Young	-4 6-1		.308 .353	
1917-18	V.M. Geddy	3-		.333	
1919-20	James G. Driver	5-		.417	
1920-21	James G. Driver	8-	3.	.727	
1921-22	James G. Driver	10-		.833	
1922-23	James G. Driver	8-		.667	
1923-24 1924-25	J. Wilder Tasker J. Wilder Tasker	7-1 11-		.350 .647	
1924-25	J. Wilder Tasker	9-		.529	
1926-27	J. Wilder Tasker	7-		.467	
1927-28	J. Wilder Tasker	16-	4.	.800	
1928-29	L. Tucker Jones	9-1		.450	
1929-30	John Kellison	16-		.727	
1930-31 1931-32	John Kellison John Kellison	13- 13-		.765 .684	
1932-33	John Kellison	13-		.722	
1933-34	John Kellison	4-		.308	
1934-35	Tom Dowler	10-	5.	.667	
1935-36	Tom Dowler	11-	6.	.647	
Couthor	n Conference				
Junie	ii cuillereilce	Overa		Conformer	
		Overa	311	Conference	
Year	Coach	W-L	Pct	W-L Pct.	
1936-37	Tom Dowler	W-L 0-18	Pct .000	W-L Pct. 0-13 .000	
1936-37 1937-38	Tom Dowler John Kellison	W-L 0-18 2-10	Pct .000 .167	W-L Pct. 0-13 .000 0-8 .000	
1936-37	Tom Dowler	W-L 0-18	Pct .000	W-L Pct. 0-13 .000	
1936-37 1937-38 1938-39	Tom Dowler John Kellison John Kellison Dwight Steussey Dwight Steussey	W-L 0-18 2-10 9-12 13-10 15-10	Pct .000 .167 .429 .565 .600	W-L Pct. 0-13 .000 0-8 .000 4-9 .308 6-5 .545 8-3 .727	
1936-37 1937-38 1938-39 1939-40 1940-41 1941-42	Tom Dowler John Kellison John Kellison Dwight Steussey Dwight Steussey Dwight Steussey	W-L 0-18 2-10 9-12 13-10 15-10 15-9	Pct .000 .167 .429 .565 .600 .625	W-L Pct. 0-13 .000 0-8 .000 4-9 .308 6-5 .545 8-3 .727 8-4 .667	
1936-37 1937-38 1938-39 1939-40 1940-41 1941-42 1942-43	Tom Dowler John Kellison John Kellison Dwight Steussey Dwight Steussey Dwight Steussey Dwight Steussey	W-L 0-18 2-10 9-12 13-10 15-10 15-9 11-10	Pct .000 .167 .429 .565 .600 .625 .524	W-L Pct. 0-13 .000 0-8 .000 4-9 .308 6-5 .545 8-3 .727 8-4 .667 6-4 .600	
1936-37 1937-38 1938-39 1939-40 1940-41 1941-42 1942-43 1943-44	Tom Dowler John Kellison John Kellison Dwight Steussey Dwight Steussey Dwight Steussey Dwight Steussey Rube McCray	W-L 0-18 2-10 9-12 13-10 15-10 15-9 11-10 10-11	Pct .000 .167 .429 .565 .600 .625 .524 .476	W-L Pct. 0-13 .000 0-8 .000 4-9 .308 6-5 .545 8-3 .727 8-4 .667 6-4 .600 1-3 .250	
1936-37 1937-38 1938-39 1939-40 1940-41 1941-42 1942-43	Tom Dowler John Kellison John Kellison Dwight Steussey Dwight Steussey Dwight Steussey Dwight Steussey	W-L 0-18 2-10 9-12 13-10 15-10 15-9 11-10	Pct .000 .167 .429 .565 .600 .625 .524	W-L Pct. 0-13 .000 0-8 .000 4-9 .308 6-5 .545 8-3 .727 8-4 .667 6-4 .600	
1936-37 1937-38 1938-39 1939-40 1940-41 1941-42 1942-43 1943-44 1944-45	Tom Dowler John Kellison John Kellison Dwight Steussey Dwight Steussey Dwight Steussey Dwight Steussey Rube McCray	W-L 0-18 2-10 9-12 13-10 15-10 15-9 11-10 10-11 7-10	Pct .000 .167 .429 .565 .600 .625 .524 .476 .412	W-L Pct. 0-13 .000 0-8 .000 4-9 .308 6-5 .545 8-3 .727 8-4 .667 6-4 .600 1-3 .250 3-4 .429	
1936-37 1937-38 1938-39 1939-40 1940-41 1941-42 1942-43 1943-44 1944-45 1945-46 1945-46 1946-47 1947-48	Tom Dowler John Kellison John Kellison Dwight Steussey Dwight Steussey Dwight Steussey Rube McCray Rube McCray S.B. Holt Richard F. Gallagher Bernard E. Wilson	W-L 0-18 2-10 9-12 13-10 15-10 15-9 11-10 10-11 7-10 10-10 14-12 13-10	Pct .000 .167 .429 .565 .600 .625 .524 .476 .412 .500 .538 .565	W-L Pct. 0-13 .000 0-8 .000 4-9 .308 6-5 .545 8-3 .727 8-4 .667 6-4 .600 1-3 .250 3-4 .429 5-5 .500 6-6 .500 8-7 .533	
1936-37 1937-38 1938-39 1939-40 1940-41 1941-42 1942-43 1943-44 1944-45 1945-46 1945-46 1945-48 1947-48 1948-49	Tom Dowler John Kellison John Kellison Dwight Steussey Dwight Steussey Dwight Steussey Dwight Steussey Rube McCray Rube McCray S.B. Holt Richard F. Gallagher Bernard E. Wilson Bernard E. Wilson	W-L 0-18 2-10 9-12 13-10 15-10 15-9 11-10 10-11 7-10 10-10 14-12 13-10 24-10	Pct .000 .167 .429 .565 .600 .625 .524 .476 .412 .500 .538 .565 .706	W-L Pct. 0-13 .000 0-8 .000 4-9 .308 6-5 .545 8-3 .727 8-4 .667 6-4 .600 1-3 .250 3-4 .429 5-5 .500 6-6 .500 8-7 .533 10-3 .769	
1936-37 1937-38 1938-39 1939-40 1940-41 1941-42 1942-43 1943-44 1944-45 1945-46 1946-47 1946-47 1947-48 1948-49 1949-50	Tom Dowler John Kellison John Kellison Dwight Steussey Dwight Steussey Dwight Steussey Dwight Steussey Rube McCray Rube McCray S.B. Holt Richard F. Gallagher Bernard E. Wilson Bernard E. Wilson	W-L 0-18 2-10 9-12 13-10 15-9 11-10 10-11 7-10 10-10 14-12 13-10 24-10 23-9	Pct .000 .167 .429 .565 .600 .625 .524 .476 .412 .500 .538 .565 .706 .719	W-L Pct. 0-13 .000 0-8 .000 4-9 .308 6-5 .545 8-3 .727 8-4 .667 6-4 .600 1-3 .250 3-4 .429 5-5 .500 8-6 .500 8-7 .533 10-3 .769 12-4 .750	
1936-37 1937-38 1938-39 1939-40 1940-41 1941-42 1942-43 1943-44 1944-45 1945-46 1946-47 1947-48 1948-49 1949-50 1950-51	Tom Dowler John Kellison John Kellison Dwight Steussey Dwight Steussey Dwight Steussey Dwight Steussey Rube McCray Rube McCray S.B. Holt Richard F. Gallagher Bernard E. Wilson Bernard E. Wilson Bernard E. Wilson	W-L 0-18 2-10 9-12 13-10 15-10 10-11 7-10 10-10 14-12 13-10 24-10 23-9 20-11	Pct .000 .167 .429 .565 .600 .625 .524 .476 .412 .500 .538 .565 .706 .719 .645	W-L Pct. 0-13 .000 0-8 .000 4-9 .308 6-5 .545 8-3 .727 8-4 .667 6-4 .600 1-3 .250 3-4 .429 5-5 .500 6-6 .500 8-7 .533 10-3 .769 12-4 .750 13-6 .684	
1936-37 1937-38 1938-39 1939-40 1940-41 1941-42 1942-43 1943-44 1944-45 1945-46 1946-47 1946-47 1947-48 1948-49 1949-50	Tom Dowler John Kellison John Kellison Dwight Steussey Dwight Steussey Dwight Steussey Dwight Steussey Rube McCray Rube McCray S.B. Holt Richard F. Gallagher Bernard E. Wilson Bernard E. Wilson	W-L 0-18 2-10 9-12 13-10 15-9 11-10 10-11 7-10 10-10 14-12 13-10 24-10 23-9	Pct .000 .167 .429 .565 .600 .625 .524 .476 .412 .500 .538 .565 .706 .719	W-L Pct. 0-13 .000 0-8 .000 4-9 .308 6-5 .545 8-3 .727 8-4 .667 6-4 .600 1-3 .250 3-4 .429 5-5 .500 8-6 .500 8-7 .533 10-3 .769 12-4 .750	
1936-37 1937-38 1938-39 1939-40 1940-41 1941-42 1942-43 1943-44 1944-45 1945-46 1945-46 1946-47 1947-48 1948-49 1949-50 1950-51 1951-52	Tom Dowler John Kellison John Kellison Dwight Steussey Dwight Steussey Dwight Steussey Rube McCray Rube McCray S.B. Holt Richard F. Gallagher Bernard E. Wilson Bernard E. Wilson Bernard E. Wilson Bernard E. Wilson H. Lester Hooker Boydston H. Baird Boydston H. Baird	W-L 0-18 2-10 9-12 13-10 15-10 10-11 7-10 10-10 14-12 13-10 24-10 23-9 20-11 15-13	Pct .000 .167 .429 .565 .600 .625 .524 .476 .412 .500 .538 .565 .706 .719 .645 .536	W-L Pct. 0-13 .000 0-8 .000 4-9 .308 6-5 .545 8-3 .727 8-4 .667 6-4 .600 1-3 .250 3-4 .429 5-5 .500 6-6 .500 8-7 .533 10-3 .769 12-4 .750 13-6 .684 10-6 .625	
1936-37 1937-38 1938-39 1939-40 1940-41 1941-42 1942-43 1943-44 1944-45 1945-46 1946-47 1947-48 1948-49 1949-50 1950-51 1951-52 1952-53 1953-54 1954-55	Tom Dowler John Kellison John Kellison Dwight Steussey Dwight Steussey Dwight Steussey Rube McCray Rube McCray S.B. Holt Richard F. Gallagher Bernard E. Wilson Bernard E. Wilson H. Lester Hooker Boydston H. Baird Boydston H. Baird	W-L 0-18 2-10 9-12 13-10 15-10 10-11 7-10 10-10 14-12 13-10 24-10 23-9 20-11 15-13 10-13 9-14 11-14	Pct .000 .167 .429 .565 .524 .476 .412 .500 .538 .565 .706 .538 .565 .536 .435 .536 .435 .391 .440	W-L Pct. 0-13 .000 0-8 .000 4-9 .308 6-5 .545 8-3 .727 8-4 .667 6-4 .600 1-3 .250 3-4 .429 5-5 .500 6-6 .500 8-7 .533 10-3 .769 12-4 .750 13-6 .684 10-6 .625 6-13 .316 6-5 .545 7-5 .583	
1936-37 1937-38 1938-39 1939-40 1940-41 1941-42 1942-43 1943-44 1944-45 1945-46 1946-47 1947-48 1948-49 1949-50 1950-51 1951-52 1952-53 1953-54	Tom Dowler John Kellison John Kellison Dwight Steussey Dwight Steussey Dwight Steussey Dwight Steussey Rube McCray Rube McCray S.B. Holt Richard F. Gallagher Bernard E. Wilson Bernard E. Wilson Bernard E. Wilson Bernard E. Wilson Bernard E. Wilson H. Lester Hooker Boydston H. Baird Boydston H. Baird Boydston H. Baird	W-L 0-18 2-10 9-12 13-10 15-10 10-11 7-10 10-10 14-12 13-10 24-10 23-9 20-11 15-13 10-13 9-14 11-14 12-14	Pct .000 .167 .429 .565 .524 .476 .412 .500 .538 .565 .706 .719 .645 .536 .435 .391 .440 .462	W-L Pct. 0-13 .000 0-8 .000 4-9 .308 6-5 .545 8-3 .727 8-4 .667 6-4 .600 1-3 .250 3-4 .429 5-5 .500 6-6 .500 8-7 .533 10-3 .769 12-4 .750 13-6 .684 10-6 .625 6-13 .316 6-5 .545 7-5 .583 9-7 .563	
1936-37 1937-38 1938-39 1939-40 1940-41 1941-42 1942-43 1943-44 1944-45 1945-46 1946-47 1947-48 1948-49 1949-50 1950-51 1951-52 1952-53 1953-54 1955-56 1955-56	Tom Dowler John Kellison John Kellison Dwight Steussey Dwight Steussey Dwight Steussey Dwight Steussey Rube McCray Rube McCray S.B. Holt Richard F. Gallagher Bernard E. Wilson Bernard E. Wilson Bernard E. Wilson Bernard E. Wilson Bernard E. Wilson H. Lester Hooker Boydston H. Baird Boydston H. Baird Boydston H. Baird Boydston H. Baird	W-L 0-18 2-10 9-12 13-10 15-10 10-10 10-10 14-12 13-10 24-10 23-9 20-11 15-13 10-13 9-14 11-14 12-14 9-18	Pct .000 .167 .429 .565 .524 .476 .412 .500 .538 .565 .706 .412 .536 .435 .391 .440 .462 .333	W-L Pct. 0-13 .000 0-8 .000 4-9 .308 6-5 .545 8-3 .727 8-4 .667 6-4 .600 1-3 .250 3-4 .429 5-5 .500 6-6 .500 8-7 .533 10-3 .769 12-4 .750 13-6 .684 10-6 .625 6-13 .316 6-5 .545 7-5 .583 9-7 .563 7-11 .389	
1936-37 1937-38 1938-39 1939-40 1940-41 1941-42 1942-43 1943-44 1944-45 1945-46 1946-47 1947-48 1948-49 1949-50 1950-51 1951-52 1952-53 1953-54 1955-56 1955-56 1955-56	Tom Dowler John Kellison John Kellison Dwight Steussey Dwight Steussey Dwight Steussey Dwight Steussey Rube McCray Rube McCray S.B. Holt Richard F. Gallagher Bernard E. Wilson Bernard E. Wilson H. Lester Hooker Boydston H. Baird Boydston H. Baird	W-L 0-18 2-10 9-12 13-10 15-10 10-11 7-10 10-10 14-12 13-10 24-10 23-9 20-11 15-13 10-13 9-14 11-14 12-14 9-18 15-14	Pct .000 .167 .429 .565 .524 .476 .412 .500 .538 .565 .706 .719 .645 .536 .435 .391 .440 .462	W-L Pct. 0-13 .000 0-8 .000 4-9 .308 6-5 .545 8-3 .727 8-4 .667 6-4 .600 1-3 .250 3-4 .429 5-5 .500 6-6 .500 8-7 .533 10-3 .769 12-4 .750 13-6 .684 10-6 .625 6-13 .316 6-5 .545 7-5 .583 9-7 .563 7-11 .389 9-9 .500	
1936-37 1937-38 1938-39 1939-40 1940-41 1941-42 1942-43 1943-44 1944-45 1945-46 1946-47 1947-48 1948-49 1949-50 1950-51 1951-52 1952-53 1953-54 1955-56 1955-56	Tom Dowler John Kellison John Kellison Dwight Steussey Dwight Steussey Dwight Steussey Dwight Steussey Rube McCray Rube McCray S.B. Holt Richard F. Gallagher Bernard E. Wilson Bernard E. Wilson Bernard E. Wilson Bernard E. Wilson Bernard E. Wilson H. Lester Hooker Boydston H. Baird Boydston H. Baird Boydston H. Baird Boydston H. Baird	W-L 0-18 2-10 9-12 13-10 15-10 10-10 10-10 14-12 13-10 24-10 23-9 20-11 15-13 10-13 9-14 11-14 12-14 9-18	Pct .000 .167 .429 .565 .524 .476 .412 .500 .538 .538 .538 .706 .719 .645 .536 .435 .391 .440 .433 .517 .542 .577	W-L Pct. 0-13 .000 0-8 .000 4-9 .308 6-5 .545 8-3 .727 8-4 .667 6-4 .600 1-3 .250 3-4 .429 5-5 .500 6-6 .500 8-7 .533 10-3 .769 12-4 .750 13-6 .684 10-6 .625 6-13 .316 6-5 .545 7-5 .583 9-7 .563 7-11 .389 9-9 .500	
1936-37 1937-38 1938-39 1939-40 1940-41 1941-42 1942-43 1943-44 1944-45 1945-46 1946-47 1947-48 1948-49 1949-50 1950-51 1951-52 1955-56 1955-55 1955-55 1955-55 1955-55 1955-58 1958-59 1959-60 1960-61	Tom Dowler John Kellison John Kellison Dwight Steussey Dwight Steussey Dwight Steussey Dwight Steussey Rube McCray Rube McCray S.B. Holt Richard F. Gallagher Bernard E. Wilson Bernard E. Wilson Bernard E. Wilson Bernard E. Wilson H. Lester Hooker Boydston H. Baird Boydston H. Baird Boydston H. Baird Boydston H. Baird Boydston H. Baird William B. Chambers William B. Chambers William B. Chambers	W-L 0-18 2-10 9-12 13-10 15-9 11-10 10-11 7-10 10-10 14-12 13-10 24-10 23-9 20-11 15-13 10-13 9-14 11-14 12-14 9-14 13-11 15-11 15-11 14-10	Pct .000 .167 .429 .565 .524 .476 .412 .500 .538 .538 .538 .706 .415 .536 .435 .536 .435 .391 .440 .433 .517 .542 .577 .583	W-LPct. $0-13$.000 $0-8$.000 $4-9$.308 $6-5$.545 $8-3$.727 $8-4$.667 $6-4$.600 $1-3$.250 $3-4$.429 $5-5$.500 $6-6$.500 $8-7$.533 $10-3$.769 $12-4$.750 $13-6$.684 $10-6$.625 $6-13$.316 $6-5$.545 $7-5$.583 $9-7$.563 $7-11$.389 $9-9$.500 $10-5$.667 $9-6$.600	
1936-37 1937-38 1938-39 1939-40 1940-41 1941-42 1942-43 1943-44 1944-45 1945-46 1946-47 1947-48 1948-49 1949-50 1950-51 1951-52 1955-56 1955-56 1955-55 1955-56 1955-57 1957-58 1958-59 1959-60 1960-61 1961-62	Tom Dowler John Kellison John Kellison Dwight Steussey Dwight Steussey Dwight Steussey Rube McCray Rube McCray S.B. Holt Richard F. Gallagher Bernard E. Wilson Bernard E. Wilson Bernard E. Wilson Bernard E. Wilson H. Lester Hooker Boydston H. Baird Boydston H. Baird Boydston H. Baird Boydston H. Baird Boydston H. Baird Boydston H. Baird Boydston H. Baird William B. Chambers William B. Chambers William B. Chambers William B. Chambers	W-L 0-18 2-10 9-12 13-10 15-9 11-10 10-11 7-10 10-10 14-12 13-10 24-10 23-9 20-11 15-13 10-13 9-14 11-14 12-14 9-18 15-11 14-10 7-17	Pct .000 .167 .429 .565 .524 .476 .412 .500 .538 .538 .536 .706 .536 .435 .536 .435 .536 .435 .536 .435 .536 .435 .536 .435 .537 .542 .577 .583 .292	W-LPct. $0-13$.000 $0-8$.000 $4-9$.308 $6-5$.545 $8-3$.727 $8-4$.667 $6-4$.600 $1-3$.250 $3-4$.429 $5-5$.500 $6-6$.500 $8-7$.533 $10-3$.769 $12-4$.750 $13-6$.684 $10-6$.625 $6-13$.316 $6-5$.545 $7-5$.583 $9-7$.563 $7-11$.389 $9-9$.500 $7-7$.500 $10-5$.667 $9-6$.600 $5-11$.313	
1936-37 1937-38 1938-39 1939-40 1940-41 1941-42 1942-43 1943-44 1944-45 1945-46 1946-47 1947-48 1948-49 1949-50 1950-51 1952-53 1953-54 1955-56 1955-56 1955-56 1955-56 1955-58 1958-59 1959-60 1960-61 1961-62 1962-63	Tom Dowler John Kellison John Kellison Dwight Steussey Dwight Steussey Dwight Steussey Rube McCray Rube McCray S.B. Holt Richard F. Gallagher Bernard E. Wilson Bernard E. Wilson Bernard E. Wilson Bernard E. Wilson H. Lester Hooker Boydston H. Baird Boydston H. Baird William B. Chambers William B. Chambers William B. Chambers William B. Chambers	W-L 0-18 2-10 9-12 13-10 15-19 11-10 10-11 7-10 10-10 14-12 13-10 24-10 23-9 20-11 15-13 10-13 9-14 11-14 12-14 9-18 15-14 13-11 15-11 15-11 15-11 15-11	Pct .000 .167 .429 .565 .524 .476 .412 .500 .538 .565 .706 .536 .435 .536 .435 .536 .435 .536 .435 .536 .435 .536 .435 .537 .542 .577 .583 .292 .583	W-LPct. $0-13$.000 $0-8$.000 $4-9$.308 $6-5$.545 $8-3$.727 $8-4$.667 $6-4$.600 $1-3$.250 $3-4$.429 $5-5$.500 $6-6$.500 $8-7$.533 $10-3$.769 $12-4$.750 $13-6$.684 $10-6$.625 $6-13$.316 $6-5$.545 $7-5$.583 $9-7$.563 $7-11$.389 $9-9$.500 $7-7$.500 $10-5$.667 $9-6$.600 $5-11$.313 $10-5$.667	
1936-37 1937-38 1938-39 1939-40 1940-41 1941-42 1942-43 1943-44 1944-45 1945-46 1946-47 1947-48 1948-49 1949-50 1950-51 1951-52 1952-53 1953-54 1955-56 1955-56 1955-56 1955-56 1955-58 1955-58 1955-60 1960-61 1961-62 1962-63 1963-64	Tom Dowler John Kellison John Kellison Dwight Steussey Dwight Steussey Dwight Steussey Rube McCray Rube McCray S.B. Holt Richard F. Gallagher Bernard E. Wilson Bernard E. Wilson Bernard E. Wilson Bernard E. Wilson Bernard E. Wilson Bernard E. Wilson H. Lester Hooker Boydston H. Baird Boydston H. Baird	W-L 0-18 2-10 9-12 13-10 15-10 10-11 7-10 10-10 14-12 13-10 24-10 24-10 24-10 23-9 20-11 15-13 10-13 9-14 11-14 12-14 9-18 15-14 13-11 14-10 7-17 15-9 9-13	Pct .000 .167 .429 .565 .524 .476 .412 .500 .538 .565 .706 .435 .536 .435 .536 .435 .536 .435 .536 .440 .462 .333 .517 .542 .577 .583 .292 .625 .409	W-L Pct. 0-13 .000 0-8 .000 4-9 .308 6-5 .545 8-3 .727 8-4 .667 6-4 .600 1-3 .250 3-4 .429 5-5 .500 6-6 .500 8-7 .533 10-3 .769 12-4 .750 13-6 .684 10-6 .625 6-13 .316 6-5 .545 7-5 .583 9-7 .563 7-11 .389 9-9 .500 7-7 .500 10-5 .667 9-6 .600 5-11 .313 10-5 .667 5-9 .357	
1936-37 1937-38 1938-39 1939-40 1940-41 1941-42 1942-43 1943-44 1944-45 1945-46 1946-47 1947-48 1948-49 1949-50 1950-51 1952-53 1953-54 1955-56 1955-56 1955-56 1955-56 1955-58 1958-59 1959-60 1960-61 1961-62 1962-63	Tom Dowler John Kellison John Kellison Dwight Steussey Dwight Steussey Dwight Steussey Rube McCray Rube McCray S.B. Holt Richard F. Gallagher Bernard E. Wilson Bernard E. Wilson Bernard E. Wilson Bernard E. Wilson H. Lester Hooker Boydston H. Baird Boydston H. Baird William B. Chambers William B. Chambers William B. Chambers William B. Chambers	W-L 0-18 2-10 9-12 13-10 15-19 11-10 10-11 7-10 10-10 14-12 13-10 24-10 23-9 20-11 15-13 10-13 9-14 11-14 12-14 9-18 15-14 13-11 15-11 15-11 15-11 15-11	Pct .000 .167 .429 .565 .524 .476 .412 .500 .538 .565 .706 .536 .435 .536 .435 .536 .435 .536 .435 .536 .435 .536 .435 .537 .542 .577 .583 .292 .583	W-LPct. $0-13$.000 $0-8$.000 $4-9$.308 $6-5$.545 $8-3$.727 $8-4$.667 $6-4$.600 $1-3$.250 $3-4$.429 $5-5$.500 $6-6$.500 $8-7$.533 $10-3$.769 $12-4$.750 $13-6$.684 $10-6$.625 $6-13$.316 $6-5$.545 $7-5$.583 $9-7$.563 $7-11$.389 $9-9$.500 $7-7$.500 $10-5$.667 $9-6$.600 $5-11$.313 $10-5$.667	
1936-37 1937-38 1938-39 1939-40 1940-41 1941-42 1942-43 1943-44 1944-45 1945-46 1946-47 1947-48 1948-49 1949-50 1950-51 1951-52 1952-53 1953-54 1954-55 1955-56 1956-57 1957-58 1958-59 1959-60 1960-61 1961-62 1962-63 1963-64 1964-65	Tom Dowler John Kellison John Kellison Dwight Steussey Dwight Steussey Dwight Steussey Dwight Steussey Rube McCray Rube McCray S.B. Holt Richard F. Gallagher Bernard E. Wilson Bernard E. Wilson Bernard E. Wilson Bernard E. Wilson Bernard E. Wilson H. Lester Hooker Boydston H. Baird Boydston H. Baird	W-L 0-18 2-10 9-12 13-10 15-9 11-10 10-11 7-10 10-10 14-12 13-10 24-10 23-9 20-11 15-13 10-13 9-14 11-14 12-14 12-14 12-14 13-11 15-11 14-10 7-17 15-9 9-13 12-13 13-12 14-11	Pct .000 .167 .429 .565 .524 .476 .412 .500 .538 .538 .536 .706 .719 .645 .536 .719 .645 .536 .435 .391 .440 .433 .517 .542 .577 .542 .577 .542 .577 .542 .525 .409 .520 .520 .524 .426 .525 .524 .525 .536 .536 .536 .536 .536 .536 .706 .538 .536 .706 .538 .536 .706 .538 .536 .706 .538 .536 .706 .538 .536 .706 .538 .536 .706 .538 .536 .706 .538 .536 .706 .538 .536 .707 .538 .536 .706 .538 .536 .706 .538 .536 .707 .538 .536 .706 .538 .536 .706 .538 .536 .707 .538 .536 .536 .536 .706 .435 .536 .536 .536 .707 .538 .537 .542 .536 .536 .536 .536 .536 .536 .536 .536	W-L Pct. 0-13 .000 0-8 .000 4-9 .308 6-5 .545 8-3 .727 8-4 .667 6-4 .600 1-3 .250 3-4 .429 5-5 .500 6-6 .500 8-7 .533 10-3 .769 12-4 .750 13-6 .684 10-6 .625 6-13 .316 6-5 .545 7-5 .583 9-7 .563 7-11 .389 9-9 .500 7-7 .500 10-5 .667 9-6 .600 5-11 .313 10-5 .667 5-9 .357 6-8 .429 8-3 .727 8-5 .615	
1936-37 1937-38 1938-39 1939-40 1940-41 1941-42 1942-43 1943-44 1943-44 1944-45 1945-46 1946-47 1947-48 1948-49 1949-50 1950-51 1951-52 1955-56 1955-55 1955-56 1955-57 1955-58 1958-59 1959-60 1960-61 1961-62 1962-63 1963-64 1965-66 1965-66 1965-66	Tom Dowler John Kellison John Kellison Dwight Steussey Dwight Steussey Dwight Steussey Rube McCray Rube McCray S.B. Holt Richard F. Gallagher Bernard E. Wilson Bernard E. Wilson Bernard E. Wilson Bernard E. Wilson Bernard E. Wilson H. Lester Hooker Boydston H. Baird Boydston H. Bai	W-L 0-18 2-10 9-12 13-10 15-9 11-10 10-11 7-10 10-10 14-12 13-10 24-10 23-9 20-11 15-13 10-13 9-14 11-14 12-13 10-13 9-14 11-14 12-11 14-10 7-17 15-9 9-13 12-13 13-12 14-11 6-18	Pct .000 .167 .429 .565 .524 .476 .412 .500 .538 .538 .538 .536 .706 .719 .645 .536 .435 .536 .435 .536 .435 .537 .542 .542 .542 .542 .542 .542 .542 .542	W-L Pct. 0-13 .000 0-8 .000 4-9 .308 6-5 .545 8-3 .727 8-4 .667 6-4 .600 1-3 .250 3-4 .429 5-5 .500 6-6 .500 8-7 .533 10-3 .769 12-4 .750 13-6 .684 10-6 .625 6-13 .316 6-5 .545 7-5 .583 9-7 .563 7-11 .389 9-9 .500 7-7 .500 10-5 .667 9-6 .600 5-11 .313 10-5 .667 5-9 .357 6-8 .429 8-3 .727 8-5 .615 4-10 .286 <td></td>	
1936-37 1937-38 1938-39 1939-40 1940-41 1941-42 1942-43 1943-44 1944-45 1945-46 1946-47 1947-48 1948-49 1949-50 1950-51 1951-52 1952-53 1953-54 1954-55 1955-56 1956-57 1957-58 1958-59 1959-60 1960-61 1961-62 1962-63 1963-64 1964-65	Tom Dowler John Kellison John Kellison Dwight Steussey Dwight Steussey Dwight Steussey Dwight Steussey Rube McCray Rube McCray S.B. Holt Richard F. Gallagher Bernard E. Wilson Bernard E. Wilson Bernard E. Wilson Bernard E. Wilson Bernard E. Wilson H. Lester Hooker Boydston H. Baird Boydston H. Baird	W-L 0-18 2-10 9-12 13-10 15-9 11-10 10-11 7-10 10-10 14-12 13-10 24-10 23-9 20-11 15-13 10-13 9-14 11-14 12-14 12-14 12-14 13-11 15-11 14-10 7-17 15-9 9-13 12-13 13-12 14-11	Pct .000 .167 .429 .565 .524 .476 .412 .500 .538 .538 .536 .706 .719 .645 .536 .719 .645 .536 .435 .391 .440 .433 .517 .542 .577 .542 .577 .542 .577 .542 .525 .409 .520 .520 .524 .426 .525 .524 .525 .536 .536 .536 .536 .536 .536 .706 .538 .536 .706 .538 .536 .706 .538 .536 .706 .538 .536 .706 .538 .536 .706 .538 .536 .706 .538 .536 .706 .538 .536 .706 .538 .536 .707 .538 .536 .706 .538 .536 .706 .538 .536 .707 .538 .536 .706 .538 .536 .706 .538 .536 .707 .538 .536 .536 .536 .706 .435 .536 .536 .536 .707 .538 .537 .542 .536 .536 .536 .536 .536 .536 .536 .536	W-L Pct. 0-13 .000 0-8 .000 4-9 .308 6-5 .545 8-3 .727 8-4 .667 6-4 .600 1-3 .250 3-4 .429 5-5 .500 6-6 .500 8-7 .533 10-3 .769 12-4 .750 13-6 .684 10-6 .625 6-13 .316 6-5 .545 7-5 .583 9-7 .563 7-11 .389 9-9 .500 7-7 .500 10-5 .667 9-6 .600 5-11 .313 10-5 .667 5-9 .357 6-8 .429 8-3 .727 8-5 .615	

Warren Mitchell

Warren Mitchell

Warren Mitchell

Ed Ashnault

1969-70

1970-71

1971-72

1972-73

68

HISTORY

COACHING RECORDS

Totals	41 seasons	489-530	.480	268-255	.512	
1976-77	George Balanis	16-14	.533	7-4	.636	4th
1975-76	George Balanis	15-13	.536	8-3	.727	2nd
1974-75	George Balanis	16-12	.571	6-5	.545	3rd
1973-74	Ed Ashnault	9-18	.333	5-6	.455	5th

ECAC South

Pct. Place

16th

15th

12th 8th

2nd 5th

6th

7th

6th

9th

8th

2nd

2nd

4th

8th

12th

5th

6th

5th

6th

5th

4th

3rd

4th

8th

3rd

7th

6th

3rd

3rd

8th

7th

5th

2nd

3rd

5th

10th

5-7 .417

7-3 .700

6-4 .600

5-6 .455

11-16 .407

11-16 .408

10-17 .370

.370

10-17

		Overal		Cont	ference	9
Year	Coach	W-L	Pct	W-L	Pct.	Place
1977-78	Bruce Parkhill	16-10	.615			
1978-79	Bruce Parkhill	9-17	.346			
1979-80	Bruce Parkhill	12-15	.444			
1980-81	Bruce Parkhill	16-12	.571			
1981-82	Bruce Parkhill	16-12	.571			
1982-83	Bruce Parkhill	20-9	.690	9-0	1.000	1st
1983-84	Barry Parkhill	14-14	.500	6-4	.500	2nd
1984-85	Barry Parkhill	16-12	.571	9-5	.643	4th
Totals	Eight seasons	119-101	.541	24-9	.727	

Colonial Athletic Association

		Overa	all	Confe	erence	
Year	Coach	W-L	Pct	W-L	Pct.	Place
1985-86	Barry Parkhill	8-20	.286	3-11	.214	6th
1986-87	Barry Parkhill	5-22	.185	2-12	.143	8th
1987-88	Chuck Swenson	10-19	.345	5-9	.357	6th
1988-89	Chuck Swenson	5-23	.179	3-11	.214	7th
1989-90	Chuck Swenson	6-22	.214	2-12	.143	8th
1990-91	Chuck Swenson	13-15	.464	6-8	.429	5th
1991-92	Chuck Swenson	10-19	.345	3-11	.214	7th
1992-93	Chuck Swenson	14-13	.519	6-8	.429	4th
1993-94	Chuck Swenson	4-23	.148	2-12	.143	8th
1994-95	Charlie Woollum	8-19	.296	6-8	.429	6th
1995-96	Charlie Woollum	10-16	.385	6-10	.375	6th
1996-97	Charlie Woollum	12-16	.429	8-8	.500	5th
1997-98	Charlie Woollum	20-7	.741	13-3	.813	1st
1998-99	Charlie Woollum	8-19	.296	3-13	.188	8th
1999-00	Charlie Woollum	11-17	.393	6-10	.375	6th
2000-01	Rick Boyages	11-17	.393	7-9	.438	5th
2001-02	Rick Boyages	10-19	.345	7-11	.389	6th
2002-03	Rick Boyages	12-16	.429	7-11	.389	8th
2003-04	Tony Shaver	7-21	.250	4-14	.222	8th
2004-05	Tony Shaver	8-21	.276	3-15	.167	8th
2005-06	Tony Shaver	8-20	.286	3-15	.167	T10th
Totals	20 seasons	200-384	.342	105-221	.322	
	No conference	225-173	.56	55		
	Southern Conf.	489-530			255	.512
	ECAC South	119-101	.54		255	.727
	CAA	200-384				.322
	Totals	1033-1188	.46			.450

All-Time Coaching Records

Coach	Record	Pct.	Coach	Record	Pct.
J. Merrill Blanchard	4-1	.800	S.B. Holt	10-10	.500
H.W. Withers	4-1	.800	Richard F. Gallagher	14-12	.538
F.M. Crawford	12-11	.522	Bernard E. Wilson	80-40	.667
W.J. Young	10-6	.625	H. Lester Hooker	15-13	.536
D.W. Draper	15-18	.454	Boydston H. Baird	51-73	.411
S.H. Hubbard	4-9	.307	Bill Chambers	113-110	.507
H.K. Young	6-11	.352	Warren Mitchell	58-98	.372
V.M. Geddy	3-6	.333	Ed Ashnault	19-35	.352
James G. Driver	31-17	.646	George Balanis	47-39	.546
J. Wilder Tasker	49-44	.527	Bruce Parkhill	89-75	.543
L.Tucker Jones	9-11	.450	Barry Parkhill	43-68	.387
John Kellison	70-52	.574	Chuck Swenson	62-134	.316
Tom Dowler	21-29	.420	Charlie Woollum	69-84	.423
Dwight Steussey	53-40	.570	Rick Boyages	33-52	.388
Rube McCray	16-22	.421	Tony Shaver	23-62	.271

2006-07 WILLIAM AND MARY MEN'S BASKETBALL MEDIA GUIDE



NCAA Records

Rebounds (Individual, Single Game) 51 Bill Chambers vs. Virginia (2/14/53)

Player Awards

- U.S. Basketball Writers Association Most Courageous Award1978 John Kratzer
- John Matz

All-America

1949	Chet Giermak
	(Helms Athletic Foundation)
1950	Chet Giermak (NABC-2)
1953	Bill Chambers
	(Helms Athletic Foundation)
1955	Johnny Mahoney
	(Helms Athletic Foundation-3)
1961	Jeff Cohen
	(Helms Athletic Foundation)
1981	Mike Strayhorn (HM)
	•

Academic All-America

 1950
 Chet Giermak

 1983
 Keith Cieplicki (3)

 1984
 Keith Cieplicki (3)


 1985
 Keith Cieplicki (1)

 2003
 Adam Hess (2)

 2004
 Adam Hess (1)

NCAA Post-Graduate Scholarship

1985 Keith Cieplicki **2004** Adam Hess



Bill Chambers earned All-America honors from the Helms Athletic Foundation in 1953.

NABC All-District

1950 Chet Giermak
1952 Bill Chambers (HM)
1961 Jeff Cohen (HM)
1981 Mike Strayhorn (2)
1983 Keith Cieplicki (2)
1985 Keith Cieplicki (2)
1988 Tim Trout (2)
1998 Randy Bracy (1)
2003 Adam Hess (1)
2004 Adam Hess (1)

State Player of the Year

1965 Martin Morris2003 Adam Hess (VaSID)

VaSID All-State Team

2003 Adam Hess2004 Adam Hess

VaSID Academic All-State

2003 Adam Hess **2004** Adam Hess (HM)

Southern Conference

Athlete of the Year 1961 Jeff Cohen

Southern Conference Men's Basketball Player of the Year

1961 Jeff Cohen 1971 Tom Jasper

All-Southern Conference

AII-30	utiletti comerence
1947	Chet Giermak (2)
1949	Chet Giermak (1)
1950	Chet Giermak (1)
1951	Perry Lewis (2)
	Ed McMillan (2)
1952	Bill Chambers (2)
1953	Bill Chambers (2)
1958	Roy Lange (1)
1959	Roy Lange (1)
	Jeff Cohen (2)
1960	Jeff Cohen (1)
	Bev Vaughan (2)
1961	Jeff Cohen (1)
1963	Roger Bergey (2)
1964	Dave Hunter (2)
1966	Ben Pomeroy (1)
1967	Ben Pomeroy (1)
	Ron Panneton (2)
1968	Bob Sherwood (1)
1970	Bob Sherwood (2)
1971	Tom Jasper (1)
	Steve Dodge (2)
1972	Jeff Trammell (2)



STORY

Ben Pomeroy was a two-time First-Team All-Southern Conference selection.

1973	Mike Arizin (2)
1974	Mike Arizin (2)
1975	Ron Satterthwaite (1)
1976	John Lowenhaupt (1)
	Ron Satterthwaite (2)
1977	John Lowenhaupt (2)

Southern Conference Tournament MVP

1948 Jere Bunting

1949	Chet	Gierma	k
1949	Chet	Gierma	k

Southern Conference All- Tournament Team			
1942	Glenn Knox (1)		
	Al Vandeweghe (1)		
1945	Stan Magdziak (2)		
1948	Jere Bunting (1)		
1949	Chet Giermak (1)		
1950	Ed McMillan (1)		
1951	Ed McMillan (1)		
1952	Bill Chambers (2)		
1958	Jeff Cohen (1)		
	Roy Lange (1)		
1050	leff Cohen (1)		


- 1959 Jeff Cohen (1) Roy Lange (1)
 1960 Jeff Cohen (1)
 1961 Jeff Cohen (1)
 Boger Bergey (2)
- Roger Bergey (2)
- 1963 Bob Harris (2)
 1965 Martin Morris (1) Walter Wenk (1) Ben Pomeroy (2)
 1966 Tim Walter (2)

1967 Ron Panneton (2) **1970** Bob Sherwood (2) PREVIEV



RECORDS

HISTORY



Thomas Roberts was a three-time Second-Team All-CAA selection.

1971	Tom Jasper (1)
1972	Jeff Trammell (1)
	Jerry Fisher (2)
1973	Tom Pfingst (1)
	Mike Arizin (2)
1974	Mike Arizin (1)
1975	John Lowenhaupt (1)
	Ron Satterthwaite (1)
1976	Ron Satterthwaite (1)

Southern Conference Player of the Week

1970	Bob Sherwood (wk 2)
1971	Tom Jasper (wk 6)
1973	Matt Courage (wk 2)
	Mike Arizin (wk 9)
1974	Mike Arizin (wk 2)
1975	John Lowenhaupt (wk 11)
1976	Ron Satterthwaite (wk 1)
	Ron Satterthwaite (wk 9)
	John Lowenhaupt (wk 10)

All-ECAC South

1981 Mike Strayhorn (1)
1983 Keith Cieplicki (1) Brant Weidner (1)
1984 Keith Cieplicki (1)
1985 Keith Cieplicki (1)

ECAC South All-Tournament Team

1983 Keith Cieplicki Kevin Richardson1985 Keith Cieplicki

ECAC South All-Star Team 1981 Mike Strayhorn

CAA Rookie of the Year 1990 Thomas Roberts 2004 Corey Cofield All-CAA 1988 Tim Trout (2) 1989 Tom Bock (2) 1991 Thomas Roberts (2) 1992 Thomas Roberts (2) 1993 Thomas Roberts (2) 1995 Kurt Small (2) 1996 David Cully (2) 1997 Bobby Fitzgibbons (2) **1998** Randy Bracy (1) Terence Jennings (2) **2000** Jim Moran (2) 2001 Jim Moran (2) 2002 Mike Johnson (2) 2003 Adam Hess (1) 2004 Adam Hess (1) Corey Cofield (3) 2005 Corey Cofield (3) **CAA All-Rookie Team** 1987 Curtis Pride 1988 Jimmy Apple 1989 Scott Smith 1990 Thomas Roberts 1991 Chris Jensen 1992 Kurt Small **1996** Randy Bracy 1998 Jim Moran **Bill Phillips** 2000 Adam Duggins 2002 Nick D'Antoni 2003 Jack Jenkins 2004 Corey Cofield 2005 Laimis Kisielius 2006 Calvin Baker **CAA All-Defensive Team** 1988 Curtis Pride 1989 Curtis Pride 1991 Derrick Peters 1992 Derrick Peters 1994 David Cully 1995 David Cully 1996 David Cully 1997 Shaka Arnold

1998 Terence Jennings **2000** Jim Moran

CAA All-Tournament Team

1988 Tim Trout **1997** Randy Bracy

CAA Male Scholar-Athlete of the Year 2004 Adam Hess

CAA Men's Basketball Scholar-Athlete of the Year

HONORS

2003 Adam Hess 2004 Adam Hess

CAA All-Academic Team

1988 Tim Trout
1989 Matt O'Reilly
1990 Matt O'Reilly
2002 Adam Hess
2003 Adam Duggins Adam Hess
2004 Nick D'Antoni Adam Hess
2005 Nick D'Antoni
2006 Hawley Smith


Coach Awards

NABC District Coach of the Year1983Bruce Parkhill1998Charlie Woollum

ECAC South Coach of the Year 1983 Bruce Parkhill

CAA Coach of the Year

1983 Bruce Parkhill **1998** Charlie Woollum



Adam Hess was the CAA Scholar-Athlete of the Year in 2004.

2006-07 WILLIAM AND MARY MEN'S BASKETBALL MEDIA GUIDE

PREVIEW

STAFF

THE TRIBE

MEDIA

CURRENT W&M PROS

HISTORY

TODD CAUTHORN

SHEFFIELD SHARKS (ENGLAND)

AT W&M 1990-93

• Came out of his two-year retirement to join the Sharks of the British Basketball League (England's top division) as both a player and assistant coach

• In 2002-03, he led the Chester Jets to the BBL championship and was named the team's most valuable player.

• Previously played for the Sharks from 1994 through 2000 and for the 2001-02 season.

• Has also played for Abc Graz in Austria in 1993-94 and in Belgium with Bree in 2000-01.

• In total, has played 11 years in professional basketball in Europe.

• Ended his W&M career with 780 points and 507 rebounds and had a .527 career field goal percentage, sixth-best in school history.

ADAM HESS

ARTLAND DRAGONS OF QUACKENBRUECK (GERMANY)

AT W&M 2002-04

• Signed with Artland in July of 2006 after playing with the Phoenix Suns during the Toshiba Las Vegas Summer League.

• Averaged 18.2 minute, 8.8 points, 2.6 rebounds and one assist, while shooting 64 percent from the field in five games with the Suns during the Summer League.

• Played two seasons with BK ECM Nymburk in the NBL, the top division in the Czech Republic, helping the team to back-to-back league championships.

• Set the NBL single-game scoring record with 55 points on Dec. 22, 2004 against BK Usti nad Labem.

• In 2005-06, was named to the Czech league's All-Imports list as well as second-team all-league after ranking fourth in the NBL in the value index ratings.

• Participated in the NBL All-Star game each of his two seasons with Nymburk and won the NBL three-point shooting competition in 2004.

• First-Team Academic All-American at W&M, was twice voted to the CAA first team and became the first Tribe player to lead the league in scoring with 20.3 points per game in 2003-04. Ended his W&M career ranked sixth in school history with an average of 17.9 points per game.

SHERMAN RIVERS

BK Sadska (Czech Republic)

AT W&M 2000-03

• Signed in late September 2005 with Sadska, in the NBL (top division) in the Czech Repulbicand begins his second season with the squad in 2006-07.

• Averaged 13.8 points and 2.8 rebounds per game in his first season with BK Sadska

• Ended his college career with 925 points, 400 rebounds and 272 assists, playing in all 113 of W&M's games during his time on campus.



TODD CAUTHORN

ADAM HESS

JIM MORAN

GRAN CANARIA GRUPO DUNAS (SPAIN)

AT W&M 1998-01

Helped Gran Canaria reach the ACB (top division) playoffs and finish the year fifth in the regular season with a 20-14 regular season record.
Gran Canaria also took third place (3-3) in Group B of the FIBA EuroCup.

• Entering his seventh season with the team, after starting 29 of the team's 34 regular season games last year, averaging 7.2 points and shooting .470 from three-point range.

• Ended his college career with 1,324 points, 13th in Tribe history, and ranks fifth at W&M with 141 career three-point field goals.



JIM MORAN

ZEBCOPE



Entente Orleans 45 (France)

AT W&M 2001-04

• Signed with Entente Orleans 45 of the French Pro A League.

Helped Boncourt from the top division in Switzerland advanced to the finals of the LNA Championship in 2005-06, after the team claimed the Swiss regular season crown with an 18-4 record.
Ranked fifth in the LNA with 9.8 rebounds per game.

• Helped BC Boncourt advance to the semifinals of the LNA (top division) championship in 2004-05 after the team finished third in the regular season with a 17-4 record.

 Named one of his team's two co-captains for the 2005-06 season.

• Averaged 12.0 points and 6.0 rebounds per game as a senior at W&M, shooting .379 from the three-point line, the 10th-best single-season mark in school history.

W&M BASKETBALL

RECORDS

MEDIA

ZEB COPE



NBA Draft/Retired Numbers

Retired Jerseys



#42 John Lowenhaupt - 1,866 points



#32 Bill Chambers 1,456 points




#32 Chet Giermak 2,052 points



#52 Jeff Cohen - 2,003 points




#14 Keith Cieplicki 1,812 points



Scott Whitley 1978-81

W&M NBA Draft Picks

- Keith Cieplicki, by Los Angeles Lakers
 22nd pick of the seventh round (161st overall)
- **1983** Brant Weidner, by San Antonio Spurs 20th pick of the fourth round (90th overall)
 - Scott Whitley, by Indiana Pacers 12th pick of the ninth round (195th overall)
 - 61 Jeff Cohen, by Chicago Packers 14th pick of the second round (23rd overall)
- **1959** Don Lange, by Boston Celtics Eighth pick of the fifth round (38th overall)
- **1955** John Mahoney, by Boston Celtics Boston's eighth pick
- **1953** Bill Chambers, by Minneapolis Lakers Minneapolis' 11th pick
- **1950** Chet Giermak, by Rochester Royals Rochester's fourth pick



Brant Weidner 1979-82

2006-07 WILLIAM AND MARY MEN'S BASKETBALL MEDIA GUIDE

72

W&M BASKETBALI

THE TRIBE

STAFF

OPPONENTS

2005-06 REVIEW

HISTOR

RECORDS

THE COLLEGE

1,000-Point Scorers

18

HISTORY

PREVIEW

STAFF

THE TRIBE

OPPONENTS

2005-06 REVIEW

HISTORY

RECORDS

THE COLLEGE

1413-C-7	HV0			2.5.2				1.			1.494 (1999)		CALIFORNIA D				
		<u>• 2,052 Poin</u>		250 4	D-4	FT A	D-4	Dés Aver			<u>1,209 Point</u>		250 4	D-4	FT 4	D-4	Dés Aur
Year 1947	G-GS 23	FG-A 120-NA	Pct NA	3FG-A	Pct	FT-A 32-NA	Pct NA	Pts-Avg 272-11.8	Year 1993	G-GS 26-2	FG-A 86-207	Pct .415	3FG-A 50-121	Pct .413	FT-A 47-61	Pct .770	Pts-Avg 269-10.3
1948 1949	23 34	168-448 301-673	.375 .447			58-122 138-199	.475 .693	394-17.1 740-21.8	1994 1995	27-24 27-11	116-275 101-247	.422 .409	63-164 49-146	.384 .336	63-79 48-62	.797 .774	358-13.3 299-11.1
1950	31	258-630	.410			130-196	.663	646-20.8	1995	26-26	89-228	.390	56-152	.368	49-65	.754	283-10.9
Career	111	847-NA	NA			358-NA	NA	2052-18.5	Career	106-84	392-957	.410	218-583	.374	207-267	.775	1209-11.4
<u>2. Jeff C</u> _{Year}	;ohen - 2, (_{G-GS}	DO3 Points Fg-A	Pct	3FG-A	Pct	FT-A	Pct	Pts-Avg	<u>16. Roy</u> _{Year}	<u>Lange - 1,1</u> _{G-GS}	192 Points Fg-A	Pct	3FG-A	Pct	FT-A	Pct	Pts-Avg
1958	29	146-341	.428	JIG-A	, etc	113-164	.689	405-14.0	1956	13	15-37	.405	JIG-A	, cu	10-21	.476	40-3.1
1959 1960	24 26	150-342 230-458	.439 .502			95-142 168-232	.669 .724	395-16.5 628-24.2	1957 1958	26 29	70-146 178-364	.479 .489			89-118 227-288	.754 .788	229-8.8 583-20.1
1961	24	193-404	.478			189-246	.768	575-24.0	1959	20	129-276	.467			82-101	.812	340-17.0
Career	103	719-1545	.465			565-784	.721	2003-19.4	Career	88	392-823	.476			408-528	.773	1192-13.5
		<u>upt - 1,866 </u>					<u> </u>				1,185 Point			<u> </u>		<u> </u>	<u>.</u>
Year 1975	G-GS 28	FG-A 167-350	Pct .477	3FG-A	Pct	FT-A 63-82	Pct .768	Pts-Avg 397-14.2	Year 1958	G-GS 23	FG-A 72-189	Pct .381	3FG-A	Pct	FT-A 105-132	Pct .795	Pts-Avg 249-10.8
1976	28	180-358	.503			131-153	.856	465-16.0	1959	22	86-223	.386			92-134	.687	264-12.0
1977 1976	30 26	192-374 195-337	.513 .579			134-161 114-132	.832 .864	518-17.3 504-19.4	1960 1961	26 17	148-319 78-179	.464 .436			147-199 73-110	.739 .664	443-17.0 229-13.5
Career	112	734-1419	.541			360-437	.824	1812-16.0	Career	88	384-910	.422			417-575	.725	1185-13.5
	l Cieplick									Panneton							
Year 1982	G-GS 28	FG-A 144-275	Pct .524	3FG-A	Pct	FT-A 64-82	Pct .780	Pts-Avg 352-12.6	Year 1966	G-GS 25	FG-A 105-269	Pct .390	3FG-A	Pct	FT-A 86-121	Pct .711	Pts-Avg 296-11.8
1983	29	167-310	.539			131-153	.856	465-16.0	1967	25	172-340	.506			172-213	.808	516-20.6
1984 1985	28 28	180-343 235-413	.525 .569			69-79 96-123	.873 .780	429-15.3 566-20.2	1968 Career	23 73	129-294 406-903	.439 .450			112-132 370-466	.848 .794	370-16.1 1182-16.2
Career	113	726-1341	.541			360-437	.824	1812-16.0		_					5,0-400	., 54	1102 10.2
		rts - 1,765 Pc							Year	Courage G-GS	FG-A	Pct	3FG-A	Pct	FT-A	Pct	Pts-Avg
Year 1990	G-GS 28-27	FG-A 143-321	Pct .445	3FG-A 19-61	Pct .311	FT-A 87-129	Pct .674	Pts-Avg 392-14.0	1973 1974	27 27	115-258 82-185	.446 .443			58-83 25-38	.699 .658	288-10.7 189-7.0
1991	27-26	172-352	.489	7-37	.189	103-161	.640	454-16.8	1975	26	88-181	.486			58-82	.707	234-9.0
1992 1993	29-27 27-27	160-363 162-346	.441 .468	28-82 21-53	.341 .396	101-135 125-183	.748 .683	449-15.5 470-17.4	1977 Career	30 110	193-377 478-1001	.512 .478			67-81 208-284	.827 .732	453-15.1 1164-10.6
Career	111-107	637-1382	.461	75-233	.322	416-608	.684	1765-15.9							200 204	., 52	
	<u>Smali</u> - 1,4	487 Points							ZU. Car Year	G-GS	<u>1,150 Points</u> FG-A	6 Pct	3FG-A	Pct	FT-A	Pct	Pts-Avg
Year 1992	G-GS 27-8	FG-A 52-126	Pct .413	3FG-A 9-31	Pct .290	FT-A 42-61	Pct .618	Pts-Avg 155-5.7	1993 1994	27-1 27-20	37-75 111-199	.493 .558	0-0 0-0	.000 .000	9-18 47-85	.500 .553	83-3.1 269-10.0
1993	27-12	126-284	.444	23-59	.390	150-208	.721	425-15.7	1995	27-27	166-305	.544	0-0	.000	70-129	.543	402-14.9
1994 1995	27-20 27-27	140-335 168-416	.418 .404	28-82 26-99	.341 .263	115-151 122-166	.762 .735	423-15.7 484-17.9	1996 Career	26-26 107-74	164-274 478-853	.599 .560	0-2 0-2	.000. .000 .	68-133 194-365	.511 .532	396-15.2 1150-10.7
Career	108-67	486-1161	.404	86-271	.203 .317	429-593	.723	1487-13.8						.000			1155-10.7
7. Bill C	hambers	- 1,456 Poir	its						21. Kevi Year	<u>n Richard</u> _{G-GS}	Ison - 1,139 Fg-A	Points Pct	3FG-A	Pct	FT-A	Pct	Pts-Avg
Year	G-GS	FG-A	Pct	3FG-A	Pct	FT-A	Pct	Pts-Avg	1982	28	53-91	.582	5. G-A		63-97	.649	169-6.0
1951 1952	31 28	199-413 168-368	.482 .457			134-212 123-165	.632 .745	532-17.2 459-16.4	1983 1984	29 28	97-176 124-226	.551 .549			60-76 54-86	.789 .628	254-8.8 302-10.8
1953 Career	23 82	157-332 524-1113	.473 .471			151-197 408-574	.766 .711	465-20.2 1456-17.8	1985	28 113	167-336 441-829	.497 .532			80-111	.721 .695	414-14.8 1139-10.1
								1-55-17.0	Career						257-370	.093	1135-10.1
Year	Mahoney G-GS	FG-A	Pct	3FG-A	Pct	FT-A	Pct	Pts-Avg	ZZ. BEI Year	Pomeroy G-GS	<u>- 1,085 Poi</u> l Fg-A	Pct	3FG-A	Pct	FT-A	Pct	Pts-Avg
1952 1953	9 22	9-41 103-249	.220 .414			13-22 97-139	.591 .698	31-3.4 303-13.8	1965	25	123-295	.417			63-99	.636	309-12.4
1954	23	145-302	.480			166-223	.744	456-19.8	1966 1967	24 25	165-362 136-318	.456 .428			81-132 93-132	.614 .705	411-17.1 365-14.6
1955 Career	24 78	220-474 477-1066	.464 .447			216-286 492-670	.755 .734	656-27.3 1446-18.5	Career	74	424-975	.435			237-363	.653	1085-14.7
		aite - 1.394								<u>tt Whitley</u>							D 1
Year	G-GS	FG-A	Pct	3FG-A	Pct	FT-A	Pct	Pts-Avg	Year 1978	G-GS 21	FG-A 28-49	Pct .571	3FG-A	Pct	FT-A 37-53	Pct .698	Pts-Avg 93-4.4
1974 1975	27	103-226 177-381	.456			94-117	.803	300-11.1	1979	26	128-282	.454			68-86	.767	322-12.4
1976	28 22	147-303	.465 .485			119-159 78-107	.748 .729	473-16.9 372-16.9	1980 1981	26 28	134-299 116-260	.448 .446			81-101 65-88	.802 .739	349-13.4 297-10.6
1977 Career	29 106	95-231 522-1141	.411 .457			59-97 350-480	.608 .729	249-8.6 1 394-13.2	Career	101	406-890	.456			249-328	.759	1061-10.5
						550-400	., 29	1374-13.2		Sherwoo							
IU. AUA Year	m Hess - G-gs	1,341 Points Fg-A	Pct	3FG-A	Pct	FT-A	Pct	Pts-Avg	Year 1968	G-GS 24	FG-A 222-438	Pct .507	3FG-A	Pct	FT-A 101-135	Pct .748	Pts-Avg 545-22.7
2002	19-16	72-191	.377	19-75	.253	46-65	.708	209-11.0	1970	27	209-399	.524			88-127	.693	506-18.7
2003 2004	28-28 28-28	191-409 194-461	.467 .421	68-183 57-189	.372 .302	114-135 123-163	.844 .755	564-20.1 568-20.3	Career	51	431-837	.515			189-262	.721	1051-20.6
Career	75-72	457-1061	.431	144-447	.322	283-363	.780	1341-17.9		ey Cofield							D4 1
		1,340 Point							Year 2004	G-GS 28-21	FG-A 126-224	Pct .563	3FG-A 0-0	Pct .000	FT-A 118-186	Pct .634	Pts-Avg 370-13.2
Year	G-GS	FG-A	Pct	3FG-A	Pct	FT-A	Pct	Pts-Avg	2005	29-27	119-248	.480	0-0	.000	144-179	.804	382-13.2
1948 1949	23 34	89-251 146-413	.355 .354			43-62 65-100	.694 .650	221-9.6 357-10.5	2006 Career	28-15 85-63	112-202 357-674	.554 .530	0-0 0-0	.000. .000 .	63-92 325-457	.685 .711	287-10.3 1039-12.1
1950 1951	32 31	141-404 156-444	.349 .351			82-112 86-121	.732 .711	364-11.4 398-12.8			.028 Points					-	
Career	120	532-1512	.351			276-395	.699	1340-11.2	Year	G-GS	FG-A	Pct	3FG-A	Pct	FT-A	Pct	Pts-Avg
12. Scot	tt Smith -	1,339 Point	S						1979 1980	26 27	79-169 99-204	.467 .485			54-93 117-159	.581 .736	212-8.2 315-11.7
Year	G-GS	FG-A	Pct	3FG-A	Pct	FT-A	Pct	Pts-Avg	1981	28	85-182	.467			88-134	.657	258-9.2
1989 1990	23-21 28-27	98-195 163-302	.503 .540	0-0 0-2	.000. 000.	44-73 83-116	.603 .716	240-10.4 409-14.6	1982 Career	28 109	84-171 347-726	.491 .478			75-135 334-521	.556 .641	243-8.7 1028-9.4a
1991	27-25	149-303	.492	0-1	.000	58-100	.580	356-13.2							JJ 7 -J21		1020-9. 1 0
1992 Career	29-24 107-97	146-317 556-1117	.461 .498	0-0 0-3	.000. .000.	42-70 227-359	.600 .632	334-11.5 1339-12.5	27. JIMI Year	<u>ny Apple -</u> _{G-GS}	1,017 Point FG-A	S Pct	3FG-A	Pct	FT-A	Pct	Pts-Avg
		324 Points							1988	29-2	118-286	.413	51-134	.381	53-61	.869	340-11.7
Ið. Jilli Year	<u>murali - I,</u> G-GS	,<u>324 ruiiiis</u> Fg-A	Pct	3FG-A	Pct	FT-A	Pct	Pts-Avg	1989 1990	28-25 28-12	138-325 108-289	.425 .374	41-111 32-96	.369 .333	56-65 56-65	.862 .862	373-13.3 304-10.9
1998	25-24	75-163	.460	19-50	.380	35-54	.648	204-8.2	1991	1-1	0-1	.000	0-0	.000	0-0	.000	0-0.0
1999 2000	27-27 27-27	129-265 140-303	.487 .462	44-106 47-128	.415 .367	55-79 54-75	.696 .720	357-13.2 381-14.1	Career	86-40	364-901	.404	124-341	.364	165-191	.864	1017-11.8
2001 Career	28-27 107-105	135-289 479-1020	.467	31-92 141-376	.337 .375	81-123 225-331	.659 .680	382-13.6 1324-12.4		<u> Trout - 1,0</u>							.
				1-3/0	.373	1 55-522	.080	1329-12.4	Year 1985	G-GS 16-	FG-A 14-32	Pct .438	3FG-A	Pct	FT-A 8-15	Pct .533	Pts-Avg 36-2.3
14. Ran Year	dy Bracy G-GS	- 1,229 Poin Fg-A	ts Pct	3FG-A	Pct	FT-A	Pct	Pts-Avg	1986	28-14	47-123	.382	0.0	000	46-74	.622	140-5.0
1996	26-23	80-217	.369	33-95	.347	62-93	.667	255-9.8	1987 1988	27-21 29-28	118-252 190-364	.468 .522	0-0 0-1	.000. .000.	110-158 109-159	.696 .686	346-12.8 489-16.9
1997 1998	22-15 26-26	88-257 149-363	.342 .410	39-123 65-172	.317 .378	71-107 85-122	.664 .697	286-13.0 448-17.2	Career	100-63	369-771	.479	0-1	.000	273-406	.672	1011-10.1
1999	18-15	82-220	.373	34-105	.324	42-62	.677	240-13.3									
Career	92-79	399-1057	.377	171-495	.345	260-384	.677	1229-13.4	I								

2006-07 WILLIAM AND MARY MEN'S BASKETBALL MEDIA GUIDE

MEDIA

W&M VSL RANKED OPPONENTS

The local data	227 L/ / GTA	-7.	20 N. 10 428
1948-49			
Feb. 5	#17 NC State	L	52-66
100.5	#17 He state	-	52 00
1040 E0			
1949-50			
Jan. 12	at #9 NC State	L	58-72
Feb. 7	#8 NC State	W	54-50
1950-51			
Dec. 21	at #17 Cincinnati	L	60-89
Jan. 12	at #7 NC State	Ē	54-61
Feb. 3	#8 NC State	W	88-78
160.5	#8 NC State	vv	00-70
4054 50			
1951-52			
Jan. 14	#15 Louisville	L	65-93
1952-53			
Jan. 13	#8 NC State	L	58-62
Feb. 7	at #15 NC State	L	71-101
Feb. 19	#18 Duke (ot)	W	85-82
FED. 19	#18 Duke (01)	vv	03-02
1953-54			
Feb. 13	at #19 NC State	L	48-65
	at #8 George Washington	L	58-69
Feb. 25	#11 Maryland	Ē	55-74
		-	
106 <i>1</i> 65			
1954-55			
Dec. 29	vs. #9 George Washington ¹	L	73-87
	at #8 George Washington	L	65-79
Jan. 15	at #13 Richmond	L	71-92
Feb. 5	#12 Maryland	L	62-67
Feb. 9	#7 NC State	L	99-126
-	at #10 George Washington	L	76-119
			· · · ·
1955-56			
			00.00
Jan.3	#4 Vanderbilt (2ot)		80-89
Jan. 21	at #3 NC State	L	71-90
	at #12 North Carolina	L	63-115
1956-57			
Jan. 1	at #12 Tennessee	L	68-81
Jan. 2	at #9 Vanderbilt	L	65-80
Jan. 8	#2 North Carolina	L	61-71
Jan. 14	at #15 West Virginia	L	72-81
Feb. 25	at #11 West Virginia	L	57-80
4053 - 6			
1957-58			
Dec. 13	at #8 West Virginia ²	L	52-68
	at #3 North Carolina	Ē	63-79
Feb. 10	at #1 West Virginia	ī	68-82
March 8	vs. #2 West Virginia ³	Ē	58-74
		-	557T
1060 00			
1959-60			
Jan. 13	at #10 West Virginia	L	76-88
Jan. 30	#10 West Virginia⁴	L	76-82
Feb. 27	vs. #10 West Virginia ³	L	82-85
1959-60			
			74.04
Jan. 11	at #3 West Virginia		74-94
Jan. 30	#4 West Virginia ⁴	W	94-86
Feb. 26	vs. #7 West Virginia ³	L	83-117
4000			
1960-61			
March 3	vs. #8 West Virginia ³	W	88-76
1962-63			
			40.50
Feb.4	at #6 Georgia Tech	L	49-50
1963-64			
Feb. 4	#5 Davidson⁴	L	84-111
		-	· · · ·
1067_60			
1967-68	at #0 David		75.01
Dec. 15	at #8 Davidson	L	75-81



The 1959-60 team and head coach **Bill Chambers** celebrate after upsetting fourth-ranked West Virginia, 94-86, January 30, 1960 in Norfolk. The Tribe broke the Mountaineers' 56-game Southern Conference winning streak.

1969-70 Feb. 3 at #15 Davidson 87-93 vs. #11 Davidson⁵ L 54-78 1970-71 vs.#1 UCLA6 Dec. 29 71-90 Т Feb. 11 #6 Jacksonville L 69-100 1971-72 #19 Virginia Dec. 15 62-82 at #14 Jacksonville 72-83 Dec. 18 L 1973-74 Dec. 20 at #9 Providence 75-105 L #13 Pittsburgh Feb. 2 62-68 L 1975-76 78-84 Jan. 21 at #20 VMI Feb. 11 #18 Virginia Tech Τ 48-50 Feb. 25 #3 Rutgers 90-100 L 1976-77 #11 Wake Forest (ot) Dec.8 L 84-90 Dec. 23 at #8 UCLA 55-59 Т Feb. 16 #19 VMI W 86-84 1977-78 Dec.7 #2 North Carolina W 78-75 Feb. 20 #17 Virginia L 49-62 1978-79 Feb. 14 at #4 North Carolina L 60-85 1979-80 Jan. 29 at #11 North Carolina L 61-71 1980-81 Dec.6 #7 Virginia 68-88 L at #9 Maryland 64-69 Jan. 3 L Feb. 18 #13 North Carolina L 55-81 1981-82 Jan.4 at #1 North Carolina L 40-64 1983-84

Jan.7	at #5 Maryland	L	44-58
Jan. 11	at #12 Wake Forest	L	53-80

1985-8	6		
	#6 Duke	L	61-84
Feb. 1	 #20 Richmond 	L	47-67
-			

	_		
1986-8	-		
Jan.5		L	46-82
Jan. 23	• at #18 Navy	L	59-82
1987-8	n		
1907-0 Jan.4	at #9 Duke		70-101
Jan.4	al #9 Duke	L	70-101
1988-8	q		
Jan. 11	•	L	38-100
1989-9	0		
Jan. 22	#8 Duke	L	76-109
1991-92			
	vs. #24 Charlotte ⁷	L	
Dec. 30	at #1 Duke	L	61-97
1000 0	n		
1992-9	-		04.00
Jan. 25	#15 Virginia (ot)	L	84-93
1993-9	4		
	at #12 Virginia	L	71-84
Dec. I	at #12 virginia	L	71-04
1995-9	6		
Nov. 27	-	L	58-87
Dec. 2	#22 Virginia Tech	L	66-71
-			
1996-9			
Dec.4	#25 Virginia	L	64-75
4000.0			
1999-2			
Jan. 2	at #9 Duke	L	55-96
2001-0	n		
2001-0 Dec. 27	at #6 Maryland	,	75 102
Dec. 27	at #0 Maryland	L	75-103
2003-0	4		
Jan. 3		L	55-70
5011.5	at #1011000001911	-	5570
2004-0	5		
Dec. 22	-	L	47-92
Jan. 2	at #4 North Carolina	L	66-105

Colonial Athletic Association game

1-UR Invitational, Richmond, VA; 2-Logan, WV; 3-Southern Conference Tournament, Richmond, VA (Richmond Arena); 4-Norfolk, VA; 5-Southern Conference Tournament, Charlotte, NC; 6-Steel Bowl, Pittsburgh, PA; 7-Kauai Classic, Kauai, HI

2006-07 WILLIAM AND MARY MEN'S BASKETBALL MEDIA GUIDE

PREVIEW

MEDIA

W&M HALL RECORDS

WILLIAM AND MARY HALL RECORDS

Points

- Individual
- Anton Gill (East Carolina) 40 vs.W&M (1/19/94)
- 36 Mit Winter (W&M) vs. JMU (2/24/01) Lamont Strothers (CNU) vs.W&M (12/22/88)
- Mike Arizin (W&M) 35 vs. Richmond (12/11/73) Henry Williams (Jacksonville) vs.W&M (11/27/72) Tom Jasper (W&M) vs. Georgetown (12/7/70)

Team

116 W&M vs. George Mason (2/27/95)

Both Teams

210 W&M (116) vs. George Mason (94) (2/27/95)

- **Fewest Points**
- 32 Christopher Newport vs W&M (11/30/81)

Fewest Points - Both Teams 80 W&M (38) vs. Princeton (42) (1/26/77)

Field Goals

Individual Henry Williams (Jacksonville) 15 vs.W&M (11/27/72) Tom Jasper (W&M) vs. Georgetown (12/7/70)

Team

43 W&M vs. George Mason (2/27/95)

Field Goal Attempts

Individual Tom Jasper (W&M) 26 vs. Georgetown (12/7/70)

Team 97 George Mason vs. W&M (2/26/96)

Three-Point Field Goals Individual

Matt Verkey (W&M) vs. GMU (2/27/95)

Team

14 W&M vs. Liberty (11/23/03) Virginia Commonwealth vs. W&M (1/18/03) W&M vs. George Mason (2/27/95)

Three-Point Field Goal Attempts Individual

Emanuel Mathis (VCU) vs. W&M (1/18/03) 13 Matt Verkey (W&M) vs. GMU (2/27/95)

Team

Virginia Commonwealth vs.W&M (1/18/03) 40

Free Throws

Individual 17 Mit Winter (W&M) vs. JMU (2/24/01)

Team

Duke vs. W&M (1/22/90) 38 W&M vs. Davidson (1/3/73)

Fewest - Team


W&M vs. Albright (11/21/98) W&M vs. lona (2/14/74)

Free Throw Attempts

Individual

Thomas Roberts (W&M) vs. GMU (1/11/92) 18

THE KRAZE AWARD



John Kratzer, captain of William and Mary's 1977-78 men's basketball team, received the inaugural United States Basketball Writers Association Most Courageous Athlete award. After lettering his first two years at forward, Kratzer was diagnosed with cancer and battled the disease for three more years. Throughout the ordeal, John never lost his sense of humor and continued to be the player who kept the team loose and served as an inspiration. "Kraze" attended practices and sat on the bench his senior year, playing a major role in W&M's 78-75 win over No. 2 North Carolina on December 7, 1977. Through it all, John's warmth, cheerfulness and courage touched countless people.

The "Kraze Award" is William and Mary basketball's most coveted award. Recipients over the past years include:

1993	Brendan Connor
1995	Carl Parker
1996	Carl Parker
1997	Shaka Arnold
1998	Terence Jennings
1999	Jim Moran
2000	James Haunty
2001	Brian Brown
2002	Cody Carbaugh
2003	Sherman Rivers
2004	Zeb Cope

Team

W&M vs. Davidson (1/3/73) 47

Fewest - Team W&M vs. lona (2/14/74) 0

THE KRAZE AWARD

Rebounds Individual 26 David Cully (W&M) vs. VMI (1/17/96)

Team 67 W&M vs. Marymount (11/29/95)

Assists Individual 15 Scott Coval (W&M) vs. GMU (2/23/85)

Team 33 W&M vs. George Mason (2/27/95)

Steals Individual

Rod Musselman vs. Washington College (1/10/76)

Blocks Individual 10 David Cully (W&M) vs. GMU (2/15/95)

Team 17 W&M vs. George Mason (2/26/96)

Personal Fouls Individual

Josh Clark (VCU) vs. W&M (1/12/02) 6

Team 32 Davidson vs.W&M (1/3/73) STAFF

THE TRIBE

OPPONENTS

PREVIEW

STAFF

THE TRIBE

OPPONENTS

2005-06 REVIEW

HISTORY

RECORDS

12

Air Force	2-0 (1.000)
Akron	2-0 (1.000)
Alabama-Birmingham	0-1 (.000)
Alaska	0-1 (.000)
Albright	2-0 (1.000)
American	11-34 (.244)
American International	1-0 (1.000)
Appalachian State	5-1 (.833)
Apprentice School	8-1 (.889)
Arizona State	0-1 (.000)
Arkansas State	1-0 (1.000)
Army	2-2 (.500)
Auburn	1-0 (1.000)
Baltimore	2-1 (.667)
Baylor	0-1 (.000)
Bluefield	1-0 (1.000)
Boston College	0-1 (.000)
Boston University	1-2 (.333)
Bowling Green	0-1 (.000)
Bradley	0-2 (.000)
Bridgewater	12-0 (1.000)
Cal State Fullerton	1-0 (1.000)
UCLA	0-2 (.000)
UC Santa Barbara	1-0 (1.000)
Campbell	6-2 (.750)
Catholic	5-3 (.625)
Centenary (NJ)	1-0 (1.000)
Central Florida	0-1 (.000)
Charleston (WV)	4-1 (.800)
Charleston Southern	2-0 (1.000)
Charlotte	0-1 (.000)
Christopher Newport	13-0 (1.000)
Cincinnati	0-6 (.000)
The Citadel	30-22 (.577)
Clemson	2-2 (.500)
Colby	1-0 (1.000)
Colby Colorado State	1-0 (1.000) 1-0 (1.000)
Colby Colorado State Columbia	1-0 (1.000) 1-0 (1.000) 1-1 (.500)
Colby Colorado State Columbia Connecticut	1-0 (1.000) 1-0 (1.000) 1-1 (.500) 0-1 (.000)
Colby Colorado State Columbia Connecticut Cornell	1-0 (1.000) 1-0 (1.000) 1-1 (.500) 0-1 (.000) First Meeting
Colby Colorado State Columbia Connecticut Cornell Davidson	1-0 (1.000) 1-0 (1.000) 1-1 (.500) 0-1 (.000) First Meeting 27-21 (.563)
Colby Colorado State Columbia Connecticut Cornell Davidson Delaware	1-0 (1.000) 1-0 (1.000) 1-1 (.500) 0-1 (.000) First Meeting 27-21 (.563) 6-12 (.333)
Colby Colorado State Columbia Connecticut Cornell Davidson Delaware Delaware Valley	1-0 (1.000) 1-0 (1.000) 1-1 (.500) 0-1 (.000) First Meeting 27-21 (.563) 6-12 (.333) 1-0 (1.000)
Colby Colorado State Columbia Connecticut Cornell Davidson Delaware Delaware Valley Detroit	1-0 (1.000) 1-0 (1.000) 1-1 (.500) 0-1 (.000) First Meeting 27-21 (.563) 6-12 (.333) 1-0 (1.000) 0-1 (.000)
Colby Colorado State Columbia Connecticut Cornell Davidson Delaware Delaware Valley Detroit Dickenson	1-0 (1.000) 1-0 (1.000) 1-1 (.500) 0-1 (.000) First Meeting 27-21 (.563) 6-12 (.333) 1-0 (1.000) 0-1 (.000) 1-0 (1.000)
Colby Colorado State Columbia Connecticut Cornell Davidson Delaware Delaware Valley Detroit Dickenson Drexel	1-0 (1.000) 1-0 (1.000) 1-1 (.500) 0-1 (.000) First Meeting 27-21 (.563) 6-12 (.333) 1-0 (1.000) 0-1 (.000) 1-0 (1.000) 2-13 (.133)
Colby Colorado State Columbia Connecticut Cornell Davidson Delaware Delaware Valley Detroit Dickenson Drexel Duke	1-0 (1.000) 1-0 (1.000) 1-1 (.500) 0-1 (.000) First Meeting 27-21 (.563) 6-12 (.333) 1-0 (1.000) 0-1 (.000) 1-0 (1.000) 2-13 (.133) 3-27 (.100)
Colby Colorado State Columbia Connecticut Cornell Davidson Delaware Delaware Valley Detroit Dickenson Drexel Duke Duquesne	1-0 (1.000) 1-0 (1.000) 1-1 (.500) 0-1 (.000) First Meeting 27-21 (.563) 6-12 (.333) 1-0 (1.000) 0-1 (.000) 1-0 (1.000) 2-13 (.133) 3-27 (.100) 0-2 (.000)
Colby Colorado State Columbia Connecticut Cornell Davidson Delaware Delaware Valley Detroit Dickenson Drexel Duke Duquesne East Carolina	1-0 (1.000) 1-0 (1.000) 1-1 (.500) First Meeting 27-21 (.563) 6-12 (.333) 1-0 (1.000) 0-1 (.000) 1-0 (1.000) 2-13 (.133) 3-27 (.100) 0-2 (.000) 42-37 (.532)
Colby Colorado State Columbia Connecticut Cornell Davidson Delaware Delaware Valley Detroit Dickenson Drexel Duke Duquesne East Carolina East Tennessee State	1-0 (1.000) 1-0 (1.000) 1-1 (.500) First Meeting 27-21 (.563) 6-12 (.333) 1-0 (1.000) 0-1 (.000) 1-0 (1.000) 2-13 (.133) 3-27 (.100) 0-2 (.000) 42-37 (.532) 1-0 (1.000)
Colby Colorado State Columbia Connecticut Cornell Davidson Delaware Delaware Valley Detroit Dickenson Drexel Duke Duquesne East Carolina East Tennessee State Eastern Connecticut	1-0 (1.000) 1-0 (1.000) 1-1 (.500) First Meeting 27-21 (.563) 6-12 (.333) 1-0 (1.000) 0-1 (.000) 1-0 (1.000) 2-13 (.133) 3-27 (.100) 0-2 (.000) 42-37 (.532) 1-0 (1.000) 1-0 (1.000)
Colby Colorado State Columbia Connecticut Cornell Davidson Delaware Delaware Valley Detroit Dickenson Drexel Duke Duquesne East Carolina East Tennessee State Eastern Connecticut Eastern Kentucky	1-0 (1.000) 1-0 (1.000) 1-1 (.500) First Meeting 27-21 (.563) 6-12 (.333) 1-0 (1.000) 0-1 (.000) 1-0 (1.000) 2-13 (.133) 3-27 (.100) 0-2 (.000) 42-37 (.532) 1-0 (1.000) 1-0 (1.000) 1-1 (.500)
Colby Colorado State Columbia Connecticut Cornell Davidson Delaware Delaware Valley Detroit Dickenson Drexel Duquesne East Carolina East Tennessee State Eastern Connecticut Eastern Kentucky Elizabethtown	1-0 (1.000) 1-0 (1.000) 1-1 (.500) 0-1 (.000) First Meeting 27-21 (.563) 6-12 (.333) 1-0 (1.000) 0-1 (.000) 1-0 (1.000) 2-13 (.133) 3-27 (.100) 0-2 (.000) 42-37 (.532) 1-0 (1.000) 1-0 (1.000) 1-0 (1.000) 1-0 (1.000) 1-0 (1.000) 1-0 (1.000)
Colby Colorado State Columbia Connecticut Cornell Davidson Delaware Delaware Valley Detroit Dickenson Drexel Duquesne East Carolina East Carolina East Tennessee State Eastern Connecticut Eastern Kentucky Elizabethtown Elon	1-0 (1.000) 1-0 (1.000) 1-1 (.500) First Meeting 27-21 (.563) 6-12 (.333) 1-0 (1.000) 0-1 (.000) 1-0 (1.000) 2-13 (.133) 3-27 (.100) 0-2 (.000) 42-37 (.532) 1-0 (1.000) 1-0 (1.000) 1-1 (.500) 1-0 (1.000) 5-0 (1.000)
Colby Colorado State Columbia Connecticut Cornell Davidson Delaware Delaware Valley Detroit Dickenson Drexel Duke Duquesne East Carolina East Carolina East Tennessee State Eastern Connecticut Eastern Kentucky Elizabethtown Elon Emory and Henry	1-0 (1.000) 1-0 (1.000) 1-1 (.500) First Meeting 27-21 (.563) 6-12 (.333) 1-0 (1.000) 0-1 (.000) 1-0 (1.000) 2-13 (.133) 3-27 (.100) 0-2 (.000) 42-37 (.532) 1-0 (1.000) 1-0 (1.000) 1-1 (.500) 1-0 (1.000) 5-0 (1.000) 5-4 (.556)
Colby Colorado State Columbia Connecticut Cornell Davidson Delaware Delaware Valley Detroit Dickenson Drexel Duquesne East Carolina East Tennessee State Eastern Connecticut Eastern Kentucky Elizabethtown Elon Emory and Henry Evansville	1-0 (1.000) 1-0 (1.000) 1-1 (.500) First Meeting 27-21 (.563) 6-12 (.333) 1-0 (1.000) 0-1 (.000) 1-0 (1.000) 2-13 (.133) 3-27 (.100) 0-2 (.000) 42-37 (.532) 1-0 (1.000) 1-0 (1.000) 1-0 (1.000) 1-1 (.500) 1-0 (1.000) 5-4 (.556) 1-1 (.500)
Colby Colorado State Columbia Connecticut Cornell Davidson Delaware Delaware Valley Detroit Dickenson Drexel Duquesne East Carolina East Tennessee State Eastern Connecticut Eastern Kentucky Elizabethtown Elon Emory and Henry Evansville Fairfield	1-0 (1.000) 1-0 (1.000) 1-1 (.500) First Meeting 27-21 (.563) 6-12 (.333) 1-0 (1.000) 0-1 (.000) 1-0 (1.000) 2-13 (.133) 3-27 (.100) 0-2 (.000) 42-37 (.532) 1-0 (1.000) 1-0 (1.000) 1-0 (1.000) 5-0 (1.000) 5-4 (.556) 1-1 (.500) 0-1 (.000)
Colby Colorado State Columbia Connecticut Cornell Davidson Delaware Delaware Valley Detroit Dickenson Drexel Duquesne East Carolina East Tennessee State Eastern Connecticut Eastern Kentucky Elizabethtown Elon Emory and Henry Evansville Fairfield Florida Southern	1-0 (1.000) 1-0 (1.000) 1-1 (.500) First Meeting 27-21 (.563) 6-12 (.333) 1-0 (1.000) 0-1 (.000) 1-0 (1.000) 2-13 (.133) 3-27 (.100) 0-2 (.000) 42-37 (.532) 1-0 (1.000) 1-0 (1.000) 1-0 (1.000) 5-4 (.556) 1-1 (.500) 0-1 (.000) 3-0 (1.000)
Colby Colorado State Columbia Connecticut Cornell Davidson Delaware Delaware Valley Detroit Dickenson Drexel Duquesne East Carolina East Tennessee State Eastern Connecticut Eastern Kentucky Elizabethtown Elon Emory and Henry Evansville Fairfield Florida Southern Fordham	1-0 (1.000) 1-0 (1.000) 1-1 (.500) First Meeting 27-21 (.563) 6-12 (.333) 1-0 (1.000) 0-1 (.000) 2-13 (.133) 3-27 (.100) 0-2 (.000) 42-37 (.532) 1-0 (1.000) 1-0 (1.000) 1-0 (1.000) 1-0 (1.000) 5-4 (.556) 1-1 (.500) 0-1 (.000) 3-0 (1.000) 1-3 (.250)
Colby Colorado State Columbia Connecticut Cornell Davidson Delaware Delaware Valley Detroit Dickenson Drexel Duquesne East Carolina East Tennessee State Eastern Connecticut Eastern Kentucky Elizabethtown Elon Elizabethtown Elon Emory and Henry Evansville Fairfield Florida Southern Fordham Furman	1-0 (1.000) 1-0 (1.000) 1-1 (.500) First Meeting 27-21 (.563) 6-12 (.333) 1-0 (1.000) 0-1 (.000) 2-13 (.133) 3-27 (.100) 0-2 (.000) 42-37 (.532) 1-0 (1.000) 1-0 (1.000) 1-0 (1.000) 1-0 (1.000) 5-4 (.556) 1-1 (.500) 0-1 (.000) 3-0 (1.000) 1-3 (.250) 26-24 (.520)
Colby Colorado State Columbia Connecticut Cornell Davidson Delaware Delaware Valley Detroit Dickenson Drexel Duquesne East Carolina East Tennessee State Eastern Connecticut Eastern Kentucky Elizabethtown Elon Elon Elon Elon Elon Elon Elon Elo	$\begin{array}{r} 1\text{-0}(1.000)\\ 1\text{-0}(1.000)\\ 1\text{-1}(.500)\\ 0\text{-1}(.000)\\ \hline \textbf{First Meeting}\\ 27\text{-21}(.563)\\ \hline \textbf{6-12}(.333)\\ 1\text{-0}(1.000)\\ 0\text{-1}(.000)\\ 1\text{-0}(1.000)\\ 1\text{-0}(1.000)\\ 1\text{-0}(1.000)\\ \hline \textbf{2-13}(.133)\\ 3\text{-27}(.100)\\ 0\text{-2}(.000)\\ 42\text{-37}(.532)\\ 1\text{-0}(1.000)\\ 1\text{-0}(1.000)\\ 1\text{-0}(1.000)\\ 1\text{-0}(1.000)\\ 5\text{-0}(1.000)\\ 5\text{-4}(.556)\\ 1\text{-1}(.550)\\ 0\text{-1}(.000)\\ 3\text{-0}(1.000)\\ 1\text{-3}(.250)\\ 26\text{-24}(.520)\\ 1\text{-0}(1.000)\\ \end{array}$
Colby Colorado State Columbia Connecticut Cornell Davidson Delaware Delaware Valley Detroit Dickenson Drexel Duke Duquesne East Carolina East Tennessee State Eastern Connecticut Eastern Kentucky Elizabethtown Elon Emory and Henry Evansville Fairfield Florida Southern Florida Southern Fordham Furman Gallaudet George Mason	1-0 (1.000) 1-0 (1.000) 1-1 (.500) First Meeting 27-21 (.563) 6-12 (.333) 1-0 (1.000) 0-1 (.000) 1-0 (1.000) 2-13 (.133) 3-27 (.100) 0-2 (.000) 42-37 (.532) 1-0 (1.000) 1-0 (1.000) 5-0 (1.000) 5-4 (.556) 1-1 (.500) 0-1 (.000) 3-0 (1.000) 1-3 (.250) 26-24 (.520) 1-0 (1.000) 25-31 (.446)
Colby Colorado State Columbia Connecticut Cornell Davidson Delaware Delaware Valley Detroit Dickenson Drexel Duke Duquesne East Carolina East Tennessee State Eastern Connecticut Eastern Kentucky Elizabethtown Elon Emory and Henry Evansville Fairfield Florida Southern Fordham Furman Gallaudet George Mason	1-0 (1.000) 1-0 (1.000) 1-1 (.500) First Meeting 27-21 (.563) 6-12 (.333) 1-0 (1.000) 0-1 (.000) 1-0 (1.000) 2-13 (.133) 3-27 (.100) 0-2 (.000) 42-37 (.532) 1-0 (1.000) 1-0 (1.000) 1-1 (.500) 1-1 (.500) 0-1 (.000) 5-4 (.556) 1-1 (.500) 0-1 (.000) 3-0 (1.000) 1-3 (.250) 26-24 (.520) 1-0 (1.000) 25-31 (.446) 26-37 (.413)
Colby Colorado State Columbia Connecticut Cornell Davidson Delaware Delaware Valley Detroit Dickenson Drexel Duke Duquesne East Carolina East Tennessee State East Carolina East Tennessee State Eastern Connecticut Eastern Kentucky Elizabethtown Elon Emory and Henry Evansville Fairfield Florida Southern Fordham Furman Gallaudet George Mason George Washington	1-0 (1.000) 1-0 (1.000) 1-1 (.500) First Meeting 27-21 (.563) 6-12 (.333) 1-0 (1.000) 0-1 (.000) 1-0 (1.000) 2-13 (.133) 3-27 (.100) 0-2 (.000) 42-37 (.532) 1-0 (1.000) 1-0 (1.000) 1-0 (1.000) 5-4 (.556) 1-1 (.500) 0-1 (.000) 3-0 (1.000) 3-0 (1.000) 1-3 (.250) 1-0 (1.000) 26-24 (.520) 1-0 (1.000) 26-37 (.413) 4-5 (.444)
Colby Colorado State Columbia Connecticut Cornell Davidson Delaware Delaware Valley Detroit Dickenson Drexel Duquesne East Carolina East Tennessee State East Carolina East Tennessee State Eastern Connecticut Eastern Kentucky Elizabethtown Elon Emory and Henry Evansville Fairfield Florida Southern Fordham Furman Gallaudet George Mason George Washington Georgia	1-0 (1.000) 1-0 (1.000) 1-1 (.500) First Meeting 27-21 (.563) 6-12 (.333) 1-0 (1.000) 0-1 (.000) 1-0 (1.000) 2-13 (.133) 3-27 (.100) 0-2 (.000) 42-37 (.532) 1-0 (1.000) 1-0 (1.000) 1-0 (1.000) 5-4 (.556) 1-1 (.500) 0-1 (.000) 3-0 (1.000) 1-3 (.250) 26-24 (.520) 1-0 (1.000) 25-31 (.446) 26-37 (.413) 4-5 (.444) 0-2 (.000)
Colby Colorado State Columbia Connecticut Cornell Davidson Delaware Delaware Valley Detroit Dickenson Drexel Duke Duquesne East Carolina East Tennessee State Eastern Connecticut Eastern Kentucky Elizabethtown Elon Emory and Henry Evansville Fairfield Florida Southern Fordham Furman Gallaudet George Mason George Washington Georgia Georgia State	1-0 (1.000) 1-0 (1.000) 1-1 (.500) First Meeting 27-21 (.563) 6-12 (.333) 1-0 (1.000) 0-1 (.000) 1-0 (1.000) 2-13 (.133) 3-27 (.100) 0-2 (.000) 42-37 (.532) 1-0 (1.000) 1-0 (1.000) 1-0 (1.000) 5-4 (.556) 1-1 (.500) 0-1 (.000) 3-0 (1.000) 1-3 (.250) 26-24 (.520) 1-0 (1.000) 25-31 (.444) 0-2 (.000) 1-1 (.500)
Colby Colorado State Columbia Connecticut Cornell Davidson Delaware Delaware Valley Detroit Dickenson Drexel Duquesne East Carolina East Carol	1-0 (1.000) 1-0 (1.000) 1-1 (.500) First Meeting 27-21 (.563) 6-12 (.333) 1-0 (1.000) 0-1 (.000) 1-0 (1.000) 2-13 (.133) 3-27 (.100) 0-2 (.000) 42-37 (.532) 1-0 (1.000) 1-0 (1.000) 1-0 (1.000) 5-0 (1.000) 5-4 (.556) 1-1 (.500) 0-1 (.000) 3-0 (1.000) 1-3 (.250) 26-24 (.520) 1-0 (1.000) 25-31 (.446) 26-37 (.413) 4-5 (.444) 0-2 (.000) 1-1 (.500) 1-6 (.143)
Colby Colorado State Columbia Connecticut Cornell Davidson Delaware Delaware Valley Detroit Dickenson Drexel Duke Duquesne East Carolina East Tennessee State Eastern Connecticut Eastern Kentucky Elizabethtown Elon Emory and Henry Evansville Fairfield Florida Southern Fordham Furman Gallaudet George Mason George Washington Georgia Georgia State	1-0 (1.000) 1-0 (1.000) 1-1 (.500) First Meeting 27-21 (.563) 6-12 (.333) 1-0 (1.000) 0-1 (.000) 1-0 (1.000) 2-13 (.133) 3-27 (.100) 0-2 (.000) 42-37 (.532) 1-0 (1.000) 1-0 (1.000) 1-0 (1.000) 5-4 (.556) 1-1 (.500) 0-1 (.000) 3-0 (1.000) 1-3 (.250) 26-24 (.520) 1-0 (1.000) 25-31 (.444) 0-2 (.000) 1-1 (.500)

Hampton	7-4 (.636)
Hartford	1-0 (1.000)
Haverford	1-0 (1.000)
Hawaii	0-2 (.000)
High Point	1-2 (.333)
Hofstra	2-8 (.200)
Holy Cross	0-4 (.000)
Illinois	0-1 (.000)
lona	1-2 (.333)
lowa State	0-1 (.000)
Jacksonville	1-7 (.125)
Jacksonville State	First Meeting
James Madison	28-39 (.418)
John Carroll	0-1 (.000)
Johns Hopkins	1-1 (.500)
Kansas State	First Meeting
Kentucky	0-1 (.000)
Lafayette	4-3 (.571)
La Salle	0-1 (.000)
Lebanon Valley	1-0 (1.000)
Lehigh	3-1 (.750)
Lenoir-Rhyne	2-0 (1.000)
Liberty	
Lock Haven	1-1 (.500) 1-0 (1.000)
Longwood	2-0 (1.000)
Louisiana Tech	0-1 (.000)
Louisville	0-2 (.000)
Loyola (La.)	1-1 (.500)
Loyola (Md.)	4-5 (.444)
Lynchburg	8-1 (.889)
Maine	1-0 (1.000)
Manhattan	1-1 (.500)
Marshall	1-0 (1.000)
Maryland	8-22 (.267)
UMBC	0-1 (.000)
Marymount	2-0 (1.000)
Massachusetts	0-1 (.000)
Memphis State	0-1 (.000)
Merchant Marine Academy	0-1 (.000)
Miami (FL)	0-1 (.000)
Miami (OH)	0-4 (.000)
Millersville	1-0 (1.000)
Milligan College	
3 3	1-0 (1.000)
Montana	1-0 (1.000)
Morgan State	1-0 (1.000)
Muhlenberg	1-0 (1.000)
Murray State	2-0 (1.000)
Navy	19-38 (.333)
UNLV	0-1 (.000)
New Hampshire	2-0 (1.000)
New Mexico	0-2 (.000)
New Mexico State	0-1 (.000)
New Orleans	0-1 (.000)
City College of New York	1-0 (1.000)
New York University	0-1 (.000)
Norfolk State	1-0 (1.000)
North Carolina	3-17 (.150)
UNC Greensboro	6-4 (.600)
North Carolina State	5-22 (.185)
North Carolina Wesleyan	5-0 (1.000)
UNC Wilmington	14-33 (.298)
North Florida	First Meeting
North Texas	
-	1-0 (1.000)
Northern Iowa	0-1 (.000)
Northeastern	0-1 (.000)
Northwestern	1-1 (.500)
Notre Dame	0-1 (.000)
Old Dominion	14-54 (.206)
Oral Roberts	1-0 (1.000)

Opponent Series

2.444

Pennsylvania 0-2 (.000) Pensacola 1-0 (1.000) Pittsburgh 5-8 (.385) Portland 0-1 (.000) Pratt 1-0 (1.000) Princeton 0-3 (.000) Providence 0-1 (.000) Queens 1-0 (1.000) Radolph-Macon 40-22 (.645) Rhode Island 1-1 (.500) Rice 0-2 (.000) Rice 0-2 (.000) Richmond 95-97 (.495) Rider 1-0 (1.000) Roanoke 20-8 (.714) Robert Morris 1-0 (1.000) Rutgers 0-5 (.000) St. Andrew's 1-0 (1.000) St. Francis (NY) 2-0 (1.000) St. Francis (PA) 1-1 (.500) St. John's 1-4 (.200) St. John's (Annapolis) 1-0 (1.000) St. John's (Annapolis) 1-0 (1.000) St. Joseph's 0-2 (.000) St. Mary's 3-0 (1.000) St. Mary's 3-0 (1.000) St. Joseph's 0-2 (.000)	Pace	2-0 (1.000)
Pensacola 1-0 (1.000) Pittsburgh 5-8 (385) Portland 0-1 (.000) Pratt 1-0 (1.000) Princeton 0-3 (.000) Providence 0-1 (.000) Queens 1-0 (1.000) Queens 1-0 (1.000) Radolph-Macon 40-22 (.645) Rhode Island 1-1 (.500) Rice 0-2 (.000) Richmond 95-97 (.495) Rider 1-0 (1.000) Robert Morris 1-0 (1.000) Robert Morris 1-0 (1.000) Rutgers 0-5 (.000) St. Francis (NY) 2-0 (1.000) St. Francis (PA) 1-1 (.500) St. John's 1-4 (.200) St. Mary's 3-0 (1.000) Semford 0-1 (.000) <td< td=""><td></td><td></td></td<>		
Pittsburgh 5-8 (.385) Portland 0-1 (.000) Pratt 1-0 (1.000) Princeton 0-3 (.000) Providence 0-1 (.000) Purdue 0-1 (.000) Queens 1-0 (1.000) Radoford 2-2 (.500) Randolph-Macon 40-22 (.645) Rhode Island 1-1 (.500) Rice 0-2 (.000) Rider 1-0 (1.000) Robert Morris 1-0 (1.000) Robert Morris 1-0 (1.000) Rutgers 0-5 (.000) St. Andrew's 1-0 (1.000) St. John's 1-4 (.200) St. John's (Annapolis) 1-0 (1.000) Stanford 0-1 (.000) Stanford 0-1 (.000) Stanford 0-1 (.000) Stanford 0-1 (.000) Stanford		· / .
Portland 0-1 (.000) Pratt 1-0 (1.000) Princeton 0-3 (.000) Purdue 0-1 (.000) Queens 1-0 (1.000) Queens 1-0 (1.000) Radford 2-2 (.500) Randolph-Macon 40-22 (.645) Rice 0-2 (.000) Rice 0-2 (.000) Richmond 95-97 (.495) Rider 1-0 (1.000) Robert Morris 1-0 (1.000) Robert Morris 1-0 (1.000) Rutgers 0-5 (.000) St. Andrew's 1-0 (1.000) St. John's 1-4 (.200) St. John's (Annapolis) 1-0 (1.000) Stanta Clara 0-1 (.000) Stanta Clara 0-1 (.000) Stanta Clara 0-1 (.000) Stanta Clara 0-1 (.000) Stanford 0-1 (.000) Stanford 0-1 (.000)<		
Pratt 1-0 (1.000) Princeton 0-3 (.000) Proidence 0-1 (.000) Queens 1-0 (1.000) Radford 2-2 (.500) Randolph-Macon 40-22 (.645) Rhode Island 1-1 (.500) Rice 0-2 (.000) Richmond 95-97 (.495) Rider 1-0 (1.000) Roanoke 20-8 (.714) Robert Morris 1-0 (1.000) Rutgers 0-5 (.000) St. Francis (NY) 2-0 (1.000) St. Francis (NY) 2-0 (1.000) St. Francis (NY) 2-0 (1.000) St. Francis (PA) 1-1 (.500) St. John's 1-4 (.200) St. John's (Annapolis) 1-0 (1.000) Santa Clara 0-1 (.000) Santa Clara 0-1 (.000) Santa Clara 0-1 (.000) Stenandoah 1-0 (1.000) Stenandoah 1-0 (1.000) Stenandoah 1-0 (1.000) Stenandoah 1-0 (1.000) Stenandoah 1-0 (1.000) </td <td>Portland</td> <td></td>	Portland	
Providence 0-1 (.000) Purdue 0-1 (.000) Queens 1-0 (1.000) Radford 2-2 (.500) Randolph-Macon 40-22 (.645) Rhode Island 1-1 (.500) Rice 0-2 (.000) Richmond 95-97 (.495) Rider 1-0 (1.000) Roanoke 20-8 (.714) Robert Morris 1-0 (1.000) Rutgers 0-5 (.000) St. Andrew's 1-0 (1.000) St. John's 1-4 (.200) St. John's (Annapolis) 1-0 (1.000) Santa Clara 0-1 (.000) Seton Hall 2-6 (.250) Shenandoah 1-0 (1.000) Stanford 0-1 (.000) Stesen's Tech 2-2 (.500) Steven's Tech 2-2 (.500) Temple 2-3 (.400) Tenessee	Pratt	
Purdue 0-1 (.000) Queens 1-0 (1.000) Radford 2-2 (.500) Randolph-Macon 40-22 (.645) Rhode Island 1-1 (.500) Rice 0-2 (.000) Richmond 95-97 (.495) Rider 1-0 (1.000) Roanoke 20-8 (.714) Robert Morris 1-0 (1.000) Rulgers 0-5 (.000) St. Andrew's 1-0 (1.000) St. Francis (NY) 2-0 (1.000) St. Francis (NY) 2-0 (1.000) St. Francis (PA) 1-1 (.500) St. John's 1-4 (.200) St. John's (Annapolis) 1-0 (1.000) Samford 0-1 (.000) Samtord 0-1 (.000) Samtord 0-1 (.000) Samtord 0-1 (.000) Samtord 0-1 (.000) Stanford 0-1 (.000)	Princeton	0-3 (.000)
Queens 1-0 (1.000) Radford 2-2 (.500) Randolph-Macon 40-22 (.645) Rhode Island 1-1 (.500) Rice 0-2 (.000) Richmond 95-97 (.495) Rider 1-0 (1.000) Roanoke 20-8 (.714) Robert Morris 1-0 (1.000) Rutgers 0-5 (.000) St. Francis (NY) 2-0 (1.000) St. Francis (PA) 1-1 (.500) St. Francis (PA) 1-1 (.500) St. John's 1-4 (.200) St. John's (Annapolis) 1-0 (1.000) St. Mary's 3-0 (1.000) Santa Clara 0-1 (.000) Santa Clara 0-1 (.000) Santa Clara 0-1 (.000) Seton Hall 2-6 (.250) Shenandoah 1-0 (1.000) Stanford 0-1 (.000) Stanford 0-1 (.000) Statoford 0-1 (.000) Statoford 0-1 (.000) Statoford 0-1 (.000) Stetson 3-2 (.600)	Providence	
Radford 2-2 (.500) Randolph-Macon 40-22 (.645) Rhode Island 1-1 (.500) Rice 0-2 (.000) Richmond 95-97 (.495) Rider 1-0 (1.000) Roanoke 20-8 (.714) Robert Morris 1-0 (1.000) Robert Morris 1-0 (1.000) Rutgers 0-5 (.000) St. Andrew's 1-0 (1.000) St. John's (Annapolis) 1-0 (1.000) Samford 0-1 (.000) Samta Clara 0-1 (.000) Seton Hall 2-6 (.250) Shenandoah 1-0 (1.000) Siena 1-1 (.500) South Carolina 1-3 (.250) SMU 0-1 (.000) Stetson 3-2 (.600) Steven's Tech 2-2 (.500) Temple 2-3 (.400) Texas <	Purdue	0-1 (.000)
Radford 2-2 (.500) Randolph-Macon 40-22 (.645) Rhode Island 1-1 (.500) Rice 0-2 (.000) Richmond 95-97 (.495) Rider 1-0 (1.000) Roanoke 20-8 (.714) Robert Morris 1-0 (1.000) Rutgers 0-5 (.000) St. Andrew's 1-0 (1.000) Rutgers 0-5 (.000) St. Francis (NY) 2-0 (1.000) St. John's 1-4 (.200) St. John's (Annapolis) 1-0 (1.000) St. John's (Annapolis) 1-0 (1.000) St. John's (Annapolis) 1-0 (1.000) St. Mary's 3-0 (1.000) Santa Clara 0-1 (.000) Santa Clara 0-1 (.000) Seton Hall 2-6 (.250) Shenandoah 1-0 (1.000) Siena 1-1 (.000) Stetson 3-2 (.600) Stetson 3-2 (.600) Stetson 3-2 (.600) Temple 2-3 (.400) Tennessee 2-4 (.333)		
Randolph-Macon 40-22 (.645) Rhode Island 1-1 (.500) Rice 0-2 (.000) Richmond 95-97 (.495) Rider 1-0 (1.000) Roanoke 20-8 (.714) Robert Morris 1-0 (1.000) Rollins 1-0 (1.000) Rutgers 0-5 (.000) St. Andrew's 1-0 (1.000) St. Francis (NY) 2-0 (1.000) St. Francis (PA) 1-1 (.500) St. John's (Annapolis) 1-0 (1.000) Seton Hall 2-6 (.250) Shenandoah 1-0 (1.000) Siena 1-1 (.500) South Carolina 1-3 (.250) SMU 0-1 (.000) Stetson 3-2 (.600) Steven's Tech 2-2 (.500) Tempese 2-4 (.333) Texas 0-2 (.000) Texas Southe		2-2 (.500)
Rice 0-2 (.000) Richmond 95-97 (.495) Rider 1-0 (1.000) Roanoke 20-8 (.714) Robert Morris 1-0 (1.000) Rutgers 0-5 (.000) St. Andrew's 1-0 (1.000) St. Francis (NY) 2-0 (1.000) St. Francis (PA) 1-1 (.500) St. John's (Annapolis) 1-0 (1.000) St. John's (Annapolis) 1-0 (1.000) St. Joseph's 0-2 (.000) St. Mary's 3-0 (1.000) Santa Clara 0-1 (.000) Seton Hall 2-6 (.250) Shenandoah 1-0 (1.000) Siena 1-1 (.500) South Carolina 1-3 (.250) SMU 0-1 (.000) Stetson 3-2 (.600) Stetson 3-2 (.600) Stetson 3-2 (.600) TCU 0-1 (.000) Texas 0-2 (.000) TCU 0-1 (.000) Texas Southern 1-0 (1.000) Texas Southern 1-0 (1.000) T	Randolph-Macon	
Richmond 95-97 (.495) Rider 1-0 (1.000) Roanoke 20-8 (.714) Robert Morris 1-0 (1.000) Rutgers 0-5 (.000) St. Andrew's 1-0 (1.000) St. Andrew's 1-0 (1.000) St. Andrew's 1-0 (1.000) St. Francis (NY) 2-0 (1.000) St. Francis (PA) 1-1 (.500) St. John's (Annapolis) 1-0 (1.000) St. John's (Annapolis) 1-0 (1.000) St. Joseph's 0-2 (.000) St. Mary's 3-0 (1.000) Samford 0-1 (.000) Seton Hall 2-6 (.250) Shenandoah 1-0 (1.000) Siena 1-1 (.500) South Carolina 1-3 (.250) SMU 0-1 (.000) Stetson 3-2 (.600) Stetson 3-2 (.600) Steven's Tech 2-2 (.500) Temple 2-3 (.400) Texas 0-2 (.000) TCU 0-1 (.000) UTEA 0-2 (.000)	Rhode Island	1-1 (.500)
Richmond 95-97 (.495) Rider 1-0 (1.000) Roanoke 20-8 (.714) Robert Morris 1-0 (1.000) Rutgers 0-5 (.000) St. Andrew's 1-0 (1.000) St. Francis (NY) 2-0 (1.000) St. Francis (PA) 1-1 (.500) St. John's 1-4 (.200) St. John's (Annapolis) 1-0 (1.000) St. John's (Annapolis) 1-0 (1.000) St. Mary's 3-0 (1.000) Santa Clara 0-1 (.000) Seton Hall 2-6 (.250) Shenandoah 1-0 (1.000) Siena 1-1 (.500) South Carolina 1-3 (.250) SMU 0-1 (.000) Stetson 3-2 (.600) Stetson 3-2 (.600) Stetson 3-2 (.600) TCU 0-1 (.000) Texas 0-2 (.000) TCU 0-1 (.000) Texas 0-2 (.000) TCU 0-1 (.000) Texas Southern 1-0 (1.000) T	Rice	0-2 (.000)
Roanoke 20-8 (.7.14) Robert Morris 1-0 (1.000) Rollins 1-0 (1.000) Rutgers 0-5 (.000) St. Andrew's 1-0 (1.000) St. Francis (NY) 2-0 (1.000) St. Francis (PA) 1-1 (.500) St. John's 1-4 (.200) St. John's (Annapolis) 1-0 (1.000) St. John's (Annapolis) 1-0 (1.000) St. Joseph's 0-2 (.000) St. Mary's 3-0 (1.000) Samford 0-1 (.000) Samford 0-1 (.000) Santa Clara 0-1 (.000) Seton Hall 2-6 (.250) Shenandoah 1-0 (1.000) Siena 1-1 (.500) South Carolina 1-3 (.250) SMU 0-1 (.000) Stetson 3-2 (.600) Steven's Tech 2-2 (.500) Temple 2-3 (.400) Tennessee 2-4 (.333) Texas 0-2 (.000) Texas Southern 1-0 (1.000) Texas Tech 0-2 (.000)	Richmond	95-97 (.495)
Robert Morris 1-0 (1.000) Rollins 1-0 (1.000) Rutgers 0-5 (.000) St. Andrew's 1-0 (1.000) St. Francis (NY) 2-0 (1.000) St. Francis (PA) 1-1 (.500) St. John's 1-4 (.200) St. John's (Annapolis) 1-0 (1.000) St. Joseph's 0-2 (.000) St. Mary's 3-0 (1.000) Samford 0-1 (.000) Samtord 0-1 (.000) Santa Clara 0-1 (.000) Santa Clara 0-1 (.000) Santa Clara 0-1 (.000) Seton Hall 2-6 (.250) Shenandoah 1-0 (1.000) Sitandoah 1-0 (1.000) Stensa 1-1 (.500) South Carolina 1-3 (.250) SMU 0-1 (.000) Stetson 3-2 (.600) Teense 2-4 (.333) Texas 0-2 (.000) Texas 0-2 (.000) Texas Southern 1-0 (1.000) Texas Tech 0-2 (.000) T	Rider	1-0 (1.000)
Robert Morris 1-0 (1.000) Rollins 1-0 (1.000) Rutgers 0-5 (.000) St. Andrew's 1-0 (1.000) St. Francis (NY) 2-0 (1.000) St. Francis (PA) 1-1 (.500) St. John's 1-4 (.200) St. John's (Annapolis) 1-0 (1.000) St. Joseph's 0-2 (.000) St. Mary's 3-0 (1.000) Samford 0-1 (.000) Samtord 0-1 (.000) Santa Clara 0-1 (.000) Santa Clara 0-1 (.000) Santa Clara 0-1 (.000) Seton Hall 2-6 (.250) Shenandoah 1-0 (1.000) Sitandoah 1-0 (1.000) Stensa 1-1 (.500) South Carolina 1-3 (.250) SMU 0-1 (.000) Stetson 3-2 (.600) Teense 2-4 (.333) Texas 0-2 (.000) Texas 0-2 (.000) Texas Southern 1-0 (1.000) Texas Tech 0-2 (.000) T	Roanoke	20-8 (.714)
Rollins 1-0 (1.000) Rutgers 0-5 (.000) St. Andrew's 1-0 (1.000) St. Francis (NY) 2-0 (1.000) St. Francis (PA) 1-1 (.500) St. John's 1-4 (.200) St. John's (Annapolis) 1-0 (1.000) St. Joseph's 0-2 (.000) St. Mary's 3-0 (1.000) Samford 0-1 (.000) Samford 0-1 (.000) Santa Clara 0-1 (.000) Santa Clara 0-1 (.000) Seton Hall 2-6 (.250) Shenandoah 1-0 (1.000) Sitena 1-1 (.500) South Carolina 1-3 (.250) SMU 0-1 (.000) Stataford 0-1 (.000) Stetson 3-2 (.600) Temple 2-3 (.400) Temple 2-3 (.400) Texas 0-2 (.000) Texas 0-2 (.000) Texas Southern 1-0 (1.000) Texas Tech 0-2 (.000) Totado 0-1 (.000) Vi	Robert Morris	
Rutgers 0-5 (.000) St. Andrew's 1-0 (1.000) St. Francis (NY) 2-0 (1.000) St. Francis (PA) 1-1 (.500) St. John's 1-4 (.200) St. John's (Annapolis) 1-0 (1.000) St. Joseph's 0-2 (.000) St. Mary's 3-0 (1.000) Samford 0-1 (.000) Santa Clara 0-1 (.000) Seton Hall 2-6 (.250) Shenandoah 1-0 (1.000) Stena Hall 2-6 (.250) Shenandoah 1-0 (1.000) Siena 1-1 (.500) South Carolina 1-3 (.250) SMU 0-1 (.000) Statson 3-2 (.600) Stetson 3-2 (.600) Stetson 3-2 (.600) Temple 2-3 (.400) Tennessee 2-4 (.333) Texas 0-2 (.000) TCU 0-1 (.000) Texas 0-2 (.000) Toledo 0-1 (.000) Texas 0-1 (.000) Virginia Commonwe	Rollins	
St. Andrew's 1-0 (1.000) St. Francis (NY) 2-0 (1.000) St. Francis (PA) 1-1 (.500) St. John's 1-4 (.200) St. John's (Annapolis) 1-0 (1.000) St. Joseph's 0-2 (.000) St. Joseph's 0-2 (.000) St. Joseph's 0-2 (.000) St. Mary's 3-0 (1.000) Samford 0-1 (.000) Santa Clara 0-1 (.000) Seton Hall 2-6 (.250) Shenandoah 1-0 (1.000) Siena 1-1 (.500) South Carolina 1-3 (.250) SMU 0-1 (.000) Stetson 3-2 (.600) Stetson 3-2 (.600) Stetson 3-2 (.600) Temple 2-3 (.400) Tennessee 2-4 (.333) Texas 0-2 (.000) Toledo 0-1 (.000) Texas Southern 1-0 (1.000) Texas Tech 0-2 (.000) Toledo 0-1 (.000) Virginia 29-49 (.372) Virginia Commonwealth 10-28 (.263) Virginia	Rutgers	
St. Francis (NY) 2-0 (1.000) St. Francis (PA) 1-1 (.500) St. John's 1-4 (.200) St. John's (Annapolis) 1-0 (1.000) St. Joseph's 0-2 (.000) St. Mary's 3-0 (1.000) Samford 0-1 (.000) Santa Clara 0-1 (.000) Seton Hall 2-6 (.250) Shenandoah 1-0 (1.000) Siena 1-1 (.500) South Carolina 1-3 (.250) SMU 0-1 (.000) Stataford 0-1 (.000) Stanford 0-1 (.000) Stataford 0-1 (.000) Stataford 0-1 (.000) Stataford 0-1 (.000) Stetson 3-2 (.600) Temple 2-3 (.400) Tennessee 2-4 (.333) Texas 0-2 (.000) TOU 0-1 (.000) Texas 0-2 (.000) Toledo 0-1 (.000) Texas Southern 1-0 (1.000) Tulsa 0-1 (.000) Virginia 29-49 (.372) Virginia Commonwealth 10-28		
St. Francis (PA) 1-1 (.500) St. John's 1-4 (.200) St. John's (Annapolis) 1-0 (1.000) St. Joseph's 0-2 (.000) St. Mary's 3-0 (1.000) Samford 0-1 (.000) Samford 0-1 (.000) Samford 0-1 (.000) Samford 0-1 (.000) Seton Hall 2-6 (.250) Shenandoah 1-0 (1.000) Siena 1-1 (.500) South Carolina 1-3 (.250) SMU 0-1 (.000) Stanford 0-1 (.000) Stetson 3-2 (.600) Steven's Tech 2-2 (.500) Temple 2-3 (.400) Tennessee 2-4 (.333) Texas 0-2 (.000) TCU 0-1 (.000) UTEP 0-2 (.000) Toledo 0-1 (.000) Vanderbilt 0-4 (.000) Virginia 29-49 (.372) Virginia Commonwealth 10-28 (.263) Virginia Military Institute 76-39 (.661) Virginia Wesleyan 6-0 (1.000) Washington Co	St. Francis (NY)	
St. John's 1-4 (.200) St. John's (Annapolis) 1-0 (1.000) St. Joseph's 0-2 (.000) St. Mary's 3-0 (1.000) Samford 0-1 (.000) Samford 0-1 (.000) Samford 0-1 (.000) Seton Hall 2-6 (.250) Shenandoah 1-0 (1.000) Siena 1-1 (.500) South Carolina 1-3 (.250) SMU 0-1 (.000) Stanford 0-1 (.000) Stetson 3-2 (.600) Stetson 3-2 (.600) Steven's Tech 2-2 (.500) Temple 2-3 (.400) Tennessee 2-4 (.333) Texas 0-2 (.000) TCU 0-1 (.000) TDE 0-2 (.000) Texas Southern 1-0 (1.000) Toledo 0-1 (.000) Vanderbilt 0-4 (.000) Virginia 29-49 (.372) Virginia Commonwealth 10-28 (.263) Virginia Military Institute 76-39 (.661) Virginia Mesleyan 6-0 (1.000) Washington Coll		
St. John's (Annapolis) 1-0 (1.000) St. Joseph's 0-2 (.000) St. Mary's 3-0 (1.000) Samford 0-1 (.000) Samford 0-1 (.000) Santa Clara 0-1 (.000) Seton Hall 2-6 (.250) Shenandoah 1-0 (1.000) Siena 1-1 (.500) South Carolina 1-3 (.250) SMU 0-1 (.000) Stanford 0-1 (.000) Stetson 3-2 (.600) Steven's Tech 2-2 (.500) Temple 2-3 (.400) Tennessee 2-4 (.333) Texas 0-2 (.000) TCU 0-1 (.000) Texas 0-2 (.000) Texas Southern 1-0 (1.000) Texas Southern 1-0 (1.000) Toledo 0-1 (.000) Virginia 0-5 (.000) Virginia 29-49 (.372) Virginia Commonwealth 10-28 (.263) Virginia Military Institute 76-39 (.661) Virginia Kesleyan 6-0 (1.000) Washington College 2-0 (1.000)		
St. Joseph's 0-2 (.000) St. Mary's 3-0 (1.000) Samford 0-1 (.000) Samford 0-1 (.000) Santa Clara 0-1 (.000) Seton Hall 2-6 (.250) Shenandoah 1-0 (1.000) Siena 1-1 (.500) South Carolina 1-3 (.250) SMU 0-1 (.000) Stanford 0-1 (.000) Stetson 3-2 (.600) Steven's Tech 2-2 (.500) Temple 2-3 (.400) Tennessee 2-4 (.333) Texas 0-2 (.000) TCU 0-1 (.000) UTEP 0-2 (.000) Texas Southern 1-0 (1.000) Texas Southern 1-0 (1.000) Texas Tech 0-2 (.000) Toledo 0-1 (.000) Virginia 29-49 (.372) Virginia 29-49 (.372) Virginia Commonwealth 10-28 (.263) Virginia Commonwealth 10-28 (.263) Virginia Wesleyan 6-0 (1.000) Wake Forest 11-33 (.250) Washington College		
St. Mary's 3-0 (1.000) Samford 0-1 (.000) Samford 0-1 (.000) Santa Clara 0-1 (.000) Seton Hall 2-6 (.250) Shenandoah 1-0 (1.000) Siena 1-1 (.500) South Carolina 1-3 (.250) SMU 0-1 (.000) Stanford 0-1 (.000) Stetson 3-2 (.600) Steven's Tech 2-2 (.500) Temple 2-3 (.400) Tennessee 2-4 (.333) Texas 0-2 (.000) TCU 0-1 (.000) UTEP 0-2 (.000) Texas Southern 1-0 (1.000) Texas Southern 1-0 (1.000) Texas Tech 0-2 (.000) Toledo 0-1 (.000) Virginia 0-4 (.000) Virginia 29-49 (.372) Virginia Commonwealth 10-28 (.263) Virginia Commonwealth 10-28 (.263) Virginia Military Institute 76-39 (.661) Virginia Wesleyan 6-0 (1.000) Wake Forest 11-33 (.250) Was		
Samford 0-1 (.000) Santa Clara 0-1 (.000) Santa Clara 0-1 (.000) Seton Hall 2-6 (.250) Shenandoah 1-0 (1.000) Siena 1-1 (.500) South Carolina 1-3 (.250) SMU 0-1 (.000) Stena 1-3 (.250) SMU 0-1 (.000) Statson 3-2 (.600) Steven's Tech 2-2 (.500) Temple 2-3 (.400) TCU 0-1 (.000) UTEP 0-2 (.000) TCU 0-1 (.000) Texas 0-2 (.000) TCU 0-1 (.000) TExas Southern 1-0 (1.000) Texas Tech 0-2 (.000) Toledo 0-1 (.000) Vanderbilt 0-4 (.000) Virginia 29-49 (.372) Virginia Commonwealth 10-28 (.263) Virginia Tech 41-76 (.350) Virginia Tech 41-76 (.350) Virginia Wesleyan 6-0 (1.000) Wake Forest		
Santa Clara 0-1 (.000) Seton Hall 2-6 (.250) Shenandoah 1-0 (1.000) Siena 1-1 (.500) South Carolina 1-3 (.250) SMU 0-1 (.000) Statson 3-2 (.600) Stetson 3-2 (.600) Stetson 3-2 (.600) Stetson 3-2 (.600) Temple 2-3 (.400) Tennessee 2-4 (.333) Texas 0-2 (.000) TCU 0-1 (.000) UTEP 0-2 (.000) TCU 0-1 (.000) UTEP 0-2 (.000) Toledo 0-1 (.000) Tulsa 0-1 (.000) Virginia 29-49 (.372) Virginia 29-49 (.372) Virginia Commonwealth 10-28 (.263) Virginia Military Institute 76-39 (.661) Virginia Tech 41-76 (.350) <td></td> <td></td>		
Seton Hall 2-6 (.250) Shenandoah 1-0 (1.000) Siena 1-1 (.500) South Carolina 1-3 (.250) SMU 0-1 (.000) Stanford 0-1 (.000) Statnford 0-1 (.000) Stetson 3-2 (.600) Stetson 3-2 (.600) Steven's Tech 2-2 (.500) Temple 2-3 (.400) Tennessee 2-4 (.333) Texas 0-2 (.000) TCU 0-1 (.000) UTEP 0-2 (.000) Texas Southern 1-0 (1.000) Texas Tech 0-2 (.000) Toledo 0-1 (.000) Virginia 0-4 (.000) Virginia 0-4 (.000) Virginia 0-4 (.000) Virginia 29-49 (.372) Virginia Commonwealth 10-28 (.263) Virginia Military Institute 76-39 (.661) Virginia Military Institute 76-39 (.661) Virginia Wesleyan 6-0 (1.000) Wake Forest 11-33 (.250) <td>Santa Clara</td> <td></td>	Santa Clara	
Shenandoah 1-0 (1.000) Siena 1-1 (.500) South Carolina 1-3 (.250) SMU 0-1 (.000) Statson 3-2 (.600) Stetson 3-2 (.600) Stetson 3-2 (.600) Stetson 3-2 (.600) Stetson 3-2 (.600) Temple 2-3 (.400) Tennessee 2-4 (.333) Texas 0-2 (.000) TCU 0-1 (.000) UTEP 0-2 (.000) Texas Southern 1-0 (1.000) Texas Tech 0-2 (.000) Toledo 0-1 (.000) Virginia 0-4 (.000) Virginia 0-4 (.000) Virginia 0-5 (.000) Virginia 29-49 (.372) Virginia Commonwealth 10-28 (.263) Virginia Tech 41-76 (.350) Virginia Wesleyan 6-0 (1.000) Wake Forest 11-33 (.250) Washington College 2-0 (1.000) Washington & Lee 27-26 (.509) We	Seton Hall	
Siena 1-1 (.500) South Carolina 1-3 (.250) SMU 0-1 (.000) Stanford 0-1 (.000) Stetson 3-2 (.600) Steven's Tech 2-2 (.500) Temple 2-3 (.400) Tenessee 2-4 (.333) Texas 0-2 (.000) Texas 0-2 (.000) Texas Southern 1-0 (1.000) Texas Southern 1-0 (1.000) Texas Tech 0-2 (.000) Toledo 0-1 (.000) Tulsa 0-1 (.000) Virginia 29-49 (.372) Virginia 29-49 (.372) Virginia Tech 41-76 (.350) Virginia Military Institute 76-39 (.661) Virginia Tech 41-76 (.350) Virginia Mesleyan 6-0 (1.000) Washington College 2-0 (1.000) Washington College 2-0 (1.000) Washington & Lee 27-26 (.509) Western Maryland 1-0 (1.000) Wirginia 9-36 (.200) Wichita State <t< td=""><td>Shenandoah</td><td></td></t<>	Shenandoah	
South Carolina 1-3 (.250) SMU 0-1 (.000) Stanford 0-1 (.000) Stetson 3-2 (.600) Stetson 3-2 (.600) Steven's Tech 2-2 (.500) Temple 2-3 (.400) Tennessee 2-4 (.333) Texas 0-2 (.000) TCU 0-1 (.000) Texas 0-2 (.000) Texas Southern 1-0 (1.000) Texas Southern 1-0 (1.000) Texas Tech 0-2 (.000) Toledo 0-1 (.000) Tulsa 0-1 (.000) Vanderbilt 0-4 (.000) Virginia 29-49 (.372) Virginia Commonwealth 10-28 (.263) Virginia Tech 41-76 (.350) Virginia Wesleyan 6-0 (1.000) Waske Forest 11-33 (.250) Washington College 2-0 (1.000) Washington Sclee 27-26 (.509) Western Maryland 1-0 (1.000) Washington & Lee 27-26 (.509) Wichita State 0-1 (.000	Siena	
SMU 0-1 (.000) Stanford 0-1 (.000) Stetson 3-2 (.600) Stetson 3-2 (.600) Steven's Tech 2-2 (.500) Temple 2-3 (.400) Tennessee 2-4 (.333) Texas 0-2 (.000) TCU 0-1 (.000) UTEP 0-2 (.000) Texas Southern 1-0 (1.000) Texas Southern 1-0 (1.000) Texas Tech 0-2 (.000) Toledo 0-1 (.000) Tulsa 0-1 (.000) Vanderbilt 0-4 (.000) Virginia 29-49 (.372) Virginia Commonwealth 10-28 (.263) Virginia Wesleyan 6-0 (1.000) Wake Forest 11-33 (.250) Washington College 2-0 (1.000) Washington College 2-0 (1.000) Washington & Lee 27-26 (.509) Western Maryland 1-0 (1.000) Wirchita State 0-1 (.000) Wirchita State 0-1 (.000)		
Stanford 0-1 (.000) Stetson 3-2 (.600) Stetson 2-2 (.500) Temple 2-3 (.400) Tennessee 2-4 (.333) Texas 0-2 (.000) TCU 0-1 (.000) UTEP 0-2 (.000) Texas Southern 1-0 (1.000) Texas Southern 0-0 (.000) Toledo 0-1 (.000) Tulsa 0-1 (.000) Tulsa 0-1 (.000) Virginia 0-9-6 (.600) Virginia 0-5 (.000) Virginia 29-49 (.372) Virginia Commonwealth 10-28 (.263) Virginia Wesleyan 6-0 (1.000) Wake Forest 11-33 (.250) Wirginia Wesleyan 6-0 (1.000) Washington College 2-0 (1.000) Washington & Lee 27-26 (.509) Western Maryland 1-0 (1.000) Wirginia 9-36 (.200) Wichita State 0-1 (.000) Wirginia 9-36 (.200) Wichita State 0-1 (.000) <td>SMU</td> <td></td>	SMU	
Stetson 3-2 (.600) Steven's Tech 2-2 (.500) Temple 2-3 (.400) Tennessee 2-4 (.333) Texas 0-2 (.000) TCU 0-1 (.000) UTEP 0-2 (.000) Texas Southern 1-0 (1.000) Texas Southern 0-2 (.000) Toledo 0-1 (.000) Tulsa 0-1 (.000) Vanderbilt 0-4 (.000) Virginia 29-49 (.372) Virginia Commonwealth 10-28 (.263) Virginia Tech 41-76 (.350) Virginia Wesleyan 6-0 (1.000) Wake Forest 11-33 (.250) Washington College 2-0 (1.000) Washington & Lee 27-26 (.509) Western Maryland 1-0 (1.000) Waster Maryland 1-0 (1.000) Wirchita State 0-1 (.000) Wirchita State 0-1 (.000)	Stanford	
Steven's Tech 2-2 (.500) Temple 2-3 (.400) Tennessee 2-4 (.333) Texas 0-2 (.000) TCU 0-1 (.000) UTEP 0-2 (.000) Texas Southern 1-0 (1.000) Texas Southern 0-2 (.000) Texas Tech 0-2 (.000) Toledo 0-1 (.000) Toledo 0-1 (.000) Toledo 0-1 (.000) Tulsa 0-1 (.000) Virginia 0-4 (.000) Virginia 0-5 (.000) Virginia 29-49 (.372) Virginia Commonwealth 10-28 (.263) Virginia Military Institute 76-39 (.661) Virginia Tech 41-76 (.350) Virginia Wesleyan 6-0 (1.000) Wake Forest 11-33 (.250) Washington College 2-0 (1.000) Washington & Lee 27-26 (.509) Western Maryland 1-0 (1.000) Wichita State 0-1 (.000) Winchita State 0-1 (.000) Wichithrop <t< td=""><td>Stetson</td><td></td></t<>	Stetson	
Temple 2-3 (.400) Tennessee 2-4 (.333) Texas 0-2 (.000) TCU 0-1 (.000) UTEP 0-2 (.000) Texas Southern 1-0 (1.000) Texas Fach 0-2 (.000) Toledo 0-1 (.000) Tolsas Southern 9-6 (.600) Tulsa 0-1 (.000) Vaderbilt 0-4 (.000) Virginia 29-49 (.372) Virginia Commonwealth 10-28 (.263) Virginia Tech 41-76 (.350) Virginia Wesleyan 6-0 (1.000) Wake Forest 11-33 (.250) Washington College 2-0 (1.000) Washington & Lee 27-26 (.509) West Virginia 9-36 (.200) Wichita State 0-1 (.000) Wirthrop 0-2 (.000)	Steven's Tech	
Tennessee 2-4 (.333) Texas 0-2 (.000) TCU 0-1 (.000) UTEP 0-2 (.000) Texas Southern 1-0 (1.000) Texas Southern 1-0 (1.000) Texas Tech 0-2 (.000) Toledo 0-1 (.000) Tulsa 0-1 (.000) Vanderbilt 0-4 (.000) Virginia 29-49 (.372) Virginia Commonwealth 10-28 (.263) Virginia Tech 41-76 (.350) Virginia Wesleyan 6-0 (1.000) Wake Forest 11-33 (.250) Washington College 2-0 (1.000) Washington & Lee 27-26 (.509) West Virginia 9-36 (.200) Wichita State 0-1 (.000) Wirthrop 0-2 (.000)	Temple	2-3 (.400)
TCU 0-1 (.000) UTEP 0-2 (.000) Texas Southern 1-0 (1.000) Texas Southern 1-0 (1.000) Texas Sech 0-2 (.000) Toledo 0-1 (.000) Towson 9-6 (.600) Tulsa 0-1 (.000) Vanderbilt 0-4 (.000) Viaderbilt 0-4 (.000) Virginia Commonwealth 10-28 (.263) Virginia Military Institute 76-39 (.661) Virginia Tech 41-76 (.350) Virginia Wesleyan 6-0 (1.000) Wake Forest 11-33 (.250) Washington College 2-0 (1.000) Washington & Lee 27-26 (.509) Western Maryland 1-0 (1.000) Wirchita State 0-1 (.000) Winchrop 0-2 (.000)	Tennessee	
UTEP 0-2 (.000) Texas Southern 1-0 (1.000) Texas Tech 0-2 (.000) Toledo 0-1 (.000) Towson 9-6 (.600) Tulsa 0-1 (.000) Vaderbilt 0-4 (.000) Vilanova 0-5 (.000) Virginia Commonwealth 10-28 (.263) Virginia Military Institute 76-39 (.661) Virginia Wesleyan 6-0 (1.000) Wake Forest 11-33 (.250) Washington College 2-0 (1.000) Washington & Lee 27-26 (.509) West Virginia 9-36 (.200) Wichita State 0-1 (.000) Wirdinta State 0-1 (.000) Wirdinta State 0-1 (.000)		0-2 (.000)
Texas Southern 1-0 (1.000) Texas Tech 0-2 (.000) Toledo 0-1 (.000) Towson 9-6 (.600) Tulsa 0-1 (.000) Vanderbilt 0-4 (.000) Virginia 29-49 (.372) Virginia Commonwealth 10-28 (.263) Virginia Tech 41-76 (.350) Virginia Wesleyan 6-0 (1.000) Wagner 2-0 (1.000) Washington College 2-0 (1.000) Western Maryland 1-0 (1.000) West Virginia 9-36 (.200) Wichita State 0-1 (.000) Wirdford 1-1 (.500)	TCU	0-1 (.000)
Texas Tech 0-2 (.000) Toledo 0-1 (.000) Towson 9-6 (.600) Tulsa 0-1 (.000) Vanderbilt 0-4 (.000) Virginia 29-49 (.372) Virginia Commonwealth 10-28 (.263) Virginia Tech 41-76 (.350) Virginia Wesleyan 6-0 (1.000) Wagner 2-0 (1.000) Wake Forest 11-33 (.250) Washington College 2-0 (1.000) Western Maryland 1-0 (1.000) West Virginia 9-36 (.200) Wichita State 0-1 (.000) Wirdford 1-1 (.500)	UTEP	0-2 (.000)
Toledo 0-1 (.000) Towson 9-6 (.600) Tulsa 0-1 (.000) Vanderbilt 0-4 (.000) Virginia 29-49 (.372) Virginia 29-49 (.372) Virginia Commonwealth 10-28 (.263) Virginia Tech 41-76 (.350) Virginia Wesleyan 6-0 (1.000) Wagner 2-0 (1.000) Wake Forest 11-33 (.250) Washington College 2-0 (1.000) Western Maryland 1-0 (1.000) West Virginia 9-36 (.200) Wichita State 0-1 (.000) Wirdford 1-1 (.500)	Texas Southern	1-0 (1.000)
Towson 9-6 (.600) Tulsa 0-1 (.000) Vanderbilt 0-4 (.000) Vinderbilt 0-4 (.000) Virginia 29-49 (.372) Virginia Commonwealth 10-28 (.263) Virginia Military Institute 76-39 (.661) Virginia Wesleyan 6-0 (1.000) Wagner 2-0 (1.000) Wake Forest 11-33 (.250) Washington College 2-0 (1.000) Washington & Lee 27-26 (.509) Western Maryland 1-0 (1.000) Wichita State 0-1 (.000) Wirchita State 0-1 (.000) Worfford 1-1 (.500)	Texas Tech	0-2 (.000)
Tulsa 0-1 (.000) Vanderbilt 0-4 (.000) Vinderbilt 0-4 (.000) Virginia 29-49 (.372) Virginia Commonwealth 10-28 (.263) Virginia Military Institute 76-39 (.661) Virginia Wesleyan 6-0 (1.000) Wagner 2-0 (1.000) Wake Forest 11-33 (.250) Washington College 2-0 (1.000) Washington & Lee 27-26 (.509) Western Maryland 1-0 (1.000) Wichita State 0-1 (.000) Wirchita State 0-1 (.000) Workford 1-1 (.500)	Toledo	0-1 (.000)
Vanderbilt 0-4 (.000) Virgina 0-5 (.000) Virginia 29-49 (.372) Virginia Commonwealth 10-28 (.263) Virginia Military Institute 76-39 (.661) Virginia Tech 41-76 (.350) Virginia Wesleyan 6-0 (1.000) Wagner 2-0 (1.000) Wake Forest 11-33 (.250) Washington College 2-0 (1.000) Washington & Lee 27-26 (.509) Western Maryland 1-0 (1.000) Wichita State 0-1 (.000) Winthrop 0-2 (.000) Wofford 1-1 (.500)	Towson	9-6 (.600)
Villanova 0-5 (.000) Virginia 29-49 (.372) Virginia Commonwealth 10-28 (.263) Virginia Military Institute 76-39 (.661) Virginia Tech 41-76 (.350) Virginia Wesleyan 6-0 (1.000) Wagner 2-0 (1.000) Wake Forest 11-33 (.250) Washington College 2-0 (1.000) Washington & Lee 27-26 (.509) Western Maryland 1-0 (1.000) Wichita State 0-1 (.000) Winthrop 0-2 (.000)	Tulsa	0-1 (.000)
Virginia 29-49 (.372) Virginia Commonwealth 10-28 (.263) Virginia Military Institute 76-39 (.661) Virginia Tech 41-76 (.350) Virginia Wesleyan 6-0 (1.000) Wagner 2-0 (1.000) Wake Forest 11-33 (.250) Washington College 2-0 (1.000) Washington & Lee 27-26 (.509) Western Maryland 1-0 (1.000) Wichita State 0-1 (.000) Winthrop 0-2 (.000)	Vanderbilt	0-4 (.000)
Virginia Commonwealth 10-28 (.263) Virginia Military Institute 76-39 (.661) Virginia Tech 41-76 (.350) Virginia Wesleyan 6-0 (1.000) Wagner 2-0 (1.000) Wake Forest 11-33 (.250) Washington College 2-0 (1.000) Washington & Lee 27-26 (.509) Western Maryland 1-0 (1.000) Wichita State 0-1 (.000) Winthrop 0-2 (.000) Wofford 1-1 (.500)	Villanova	0-5 (.000)
Virginia Military Institute 76-39 (.661) Virginia Tech 41-76 (.350) Virginia Wesleyan 6-0 (1.000) Wagner 2-0 (1.000) Wake Forest 11-33 (.250) Washington College 2-0 (1.000) Washington & Lee 27-26 (.509) Western Maryland 1-0 (1.000) West Virginia 9-36 (.200) Wichita State 0-1 (.000) Winthrop 0-2 (.000)	Virginia	29-49 (.372)
Virginia Tech 41-76 (.350) Virginia Wesleyan 6-0 (1.000) Wagner 2-0 (1.000) Wake Forest 11-33 (.250) Washington College 2-0 (1.000) Washington College 2-0 (1.000) Washington & Lee 27-26 (.509) Western Maryland 1-0 (1.000) West Virginia 9-36 (.200) Wichita State 0-1 (.000) Winthrop 0-2 (.000) Wofford 1-1 (.500)	Virginia Commonwealth	10-28 (.263)
Virginia Wesleyan 6-0 (1.000) Wagner 2-0 (1.000) Wake Forest 11-33 (.250) Washington College 2-0 (1.000) Washington & Lee 27-26 (.509) Western Maryland 1-0 (1.000) West Virginia 9-36 (.200) Wichita State 0-1 (.000) Winthrop 0-2 (.000) Wofford 1-1 (.500)	Virginia Military Institute	76-39 (.661)
Wagner 2-0 (1.000) Wake Forest 11-33 (.250) Washington College 2-0 (1.000) Washington & Lee 27-26 (.509) Western Maryland 1-0 (1.000) West Virginia 9-36 (.200) Wichita State 0-1 (.000) Winthrop 0-2 (.000) Wofford 1-1 (.500)		
Wake Forest 11-33 (.250) Washington College 2-0 (1.000) Washington & Lee 27-26 (.509) Western Maryland 1-0 (1.000) West Virginia 9-36 (.200) Wichita State 0-1 (.000) Winthrop 0-2 (.000) Wofford 1-1 (.500)	<i>,</i>	
Washington College 2-0 (1.000) Washington & Lee 27-26 (.509) Western Maryland 1-0 (1.000) West Virginia 9-36 (.200) Wichita State 0-1 (.000) Winthrop 0-2 (.000) Wofford 1-1 (.500)		
Washington & Lee 27-26 (.509) Western Maryland 1-0 (1.000) West Virginia 9-36 (.200) Wichita State 0-1 (.000) Winthrop 0-2 (.000) Wofford 1-1 (.500)	Wake Forest	
Western Maryland 1-0 (1.000) West Virginia 9-36 (.200) Wichita State 0-1 (.000) Winthrop 0-2 (.000) Wofford 1-1 (.500)		· /
West Virginia 9-36 (.200) Wichita State 0-1 (.000) Winthrop 0-2 (.000) Wofford 1-1 (.500)		
Wichita State 0-1 (.000) Winthrop 0-2 (.000) Wofford 1-1 (.500)		
Winthrop 0-2 (.000) Wofford 1-1 (.500)	-	
Wofford 1-1 (.500)		
Xavier 0-2 (.000)		
	Xavier	0-2 (.000)

2006-07 WILLIAM AND MARY MEN'S BASKETBALL MEDIA GUIDE

YEAR-BY-YEAR RESULTS

William and Mary game-by-game results for every season since 1906. W&M was a member of the Southern Conference from the 1937 through 1977 seasons. From 1978 until 1985 the College's basketball team played as a member of the ECAC South. W&M has been a member of Colonial Athletic Association since the 1986 season. Indicates CAA game. 1905-06 Record: 4-1 Hampton Industrial L 6-7 Hampton A. \٨/ 14-10 Virginia (forfeit) W 2-0 Hampton Industrial w 21-14 Newport News YMCA W 22-19 1906-07 Record: 1-4 Hampton A.C. L 8-31 Newport News YMCA I 10-18 Newport News YMCA L 10-18 Portsmouth YMCA L 13-49 W **Richmond YMCA** 38-17 1907-08 Record: 1-4 L 21-36 Virginia Union Theo. Sem. L 19-26 Randolph-Macon W 34-22 Newport News YMCA L 19-65 at Virginia L 8-30 1908-09 Record: 7-3 46-34 Brambleton A.C. W L 19-25 at Virginia Newport News YMCA L 26-32 W Brambleton A.C. 26-25 Randolph-Macon W 34-24 L 28-32 vs.Virginia1 Port Norfolk A.C. w 85-0 Randolph-Macon W 49-16 Newport News YMCA W 35-21 Hampton YMCA w 30-17 1-Richmond, VA 1909-10 Record: 1-3 at Virginia L 16-36 w Fredericksburg 20-17 I 16-19 Randolph-Macon Randolph-Macon L 28-38 1910-11 Record: 3-1 Randolph-Macon W 25-16 L 14-16 Randolph-Macon W 24-20 Hampden-Sydney w 41-13 Hampden-Sydney 1911-12 Record: 2-5 Duke L 16-53 North Carolina 1 22-30 Wake Forest L 4-31 w Fredericksburg 50-5 Med. Coll. of Virginia W 41-2 Randolph-Macon L 13-26 Randolph-Macon L 11-42 1912-13 Record: 8-1 Richmond Howitzers W 26-18 Richmond Howitzers W 35-31 Richmond w 34-15 Fredericksburg W 23-15 Randolph-Macon w 42-25 27-14 John Marshall A.C. W 43-14 Hampden-Sydney W Randolph-Macon L 23-33 w Hampden-Sydney 39-23 1913-14

Record: 3-6

Lynchburg

Union Theo. Sem.

Richmond Howitzers

W 42-14

L 29-40

L 7-23

5 12 1 1 1	1111.242	2
F18 Richmond Hampden-Sydney Randolph-Macon Randolph-Macon Hampden-Sydney M4 at Richmond	W 32-26 W 38-28 L 11-23 L 33-39 L 27-34 L 15-31	1919-20 Record: 5-7 Med. Coll Randolpł F11 at Richme Hampder Hampder
1914-15 Record: 5-8 Richmond Howitzers Fort Monroe 58th Co.	L 16-37 W 55-18	F21 Richmon Randolpł Church H Med. Coll
U.S.S. Utah Newport News YMCA Randolph-Macon F13 at Richmond Randolph-Macon Norfolk Seminary	L 30-45 W 28-21 L 7-31 L 17-22 L 26-40 L 25-65	Union Th Fort Mon Union Th 1920-21 Record: 8-3
VMI Staunton Military Hampden-Sydney M 3 Richmond Hampden-Sydney	L 13-24 L 16-35 W 40-23 W 29-27 W 42-35	at Hampt at Geo. W at Virgini Parkview at New. N
1915-16 Record: 7-4		Randolph Camp Eu F12 Richmon
Union Theo. Sem. Richmond Howitzers Richmond Blues	L 35-38 W 59-30 W 56-25	at Med. C at Rando F22 at Richm
F9 Richmond F16 at Richmond Randolph-Macon	W 38-33 W 33-22 W 24-22	1921-22 Record: 10-2
Hampden-Sydney Randolph-Macon	W 41-30 L 23-31	Fort Mon New. Nev
Hampden-Sydney Delaware VMI	W 25-15 L 33-37 L 18-45	at Geo.W at Gallau Bridgewa
1916-17 Record: 4-9		at Rando at Virgini Camp Eu
Union Theo. Sem. Randolph-Macon F7 Richmond	W 30-12 W 29-22 L 16-28	Hampder Union Th F4 Richmon
Hampden-Sydney F21 at Richmond	L 16-39 L 17-37	F18 at Richmo
Randolph-Macon Fairmont A.C. Hampden-Sydney	L 12-21 W 37-23 L 23-35	1922-23 Record: 8-4 Wake For
Parkhill A.C. Lynchburg A.C. Roanoke	L 24-29 W 45-15 L 8-54	Richmon at Rando
Virginia Tech VMI	L 10-39 L 20-42	at Virgini J27 at Richm Fort Eust
1917-18 Record: 6-11		New. Nev Hampder George V
Richmond YMCA Norfolk Naval Base Norfolk Naval Base	L 32-44 L 18-34 L 14-39	Lenoir-Rh Randolph F24 Richmon
Newport News YMCA Newport News YMCA Parkview A.C.	W 51-29	1923-24 Record: 7-13
Randolph-Macon Lynchburg A.C.	L 14-37 L 20-53	Fort Eust Newport
VMI Washington & Lee Virginia Christian A.C.	L 24-53 L 25-27 W 34-17	Med. Coll Randolph Wake For
Richmond YMCA F13 Richmond Hampden-Sydney	L 21-63 W 34-25 W 27-13	Union Th Richmon Virginia
Randolph-Macon Hampden-Sydney	W 37-22 L 15-27	at Richmo at VMI
F27 at Richmond	L 30-46	at Washir at Virgini at Roano
Record: 3-6 Randolph-Macon F8 at Richmond	L 12-35 W 33-17	at Lynchk at Norfol Wake For
Hampden-Sydney F15 Richmond Randolph-Macon	W 18-17 W 20-19 L 22-40	at Guilfor at Elon at Greens
Hampden-Sydney VMI	L 17-33 L 6-66	North Ca
Washington & Lee Roanoke	L 9-67 L 6-87	1924-25 Record: 11-6 Randolph Newport Virginia E
		Richmon

STA	3		100	1
19-20 ord: 5-7				
Med. Coll. of Virginia Randolph-Macon	14/	L L	13- 38- 22-	50
at Richmond Hampden-Sydney Hampden-Sydney Richmond (ot)	w	L	16- 32- 39-	24 23
Randolph-Macon Church Hill A.C. Med Coll of Virginia		Ē L L	14- 24- 19-	41 49
Union Theo. Sem. Fort Monroe Union Theo. Sem.	W W W		28- 37- 47-	27
20-21 ord: 8-3				
at Hampton Legion at Geo. Washington at Virginia	W	L	41- 32- 15-	40 46
Parkview A.C. Ports. at New. News YMCA Randolph-Macon Camp Eustis	W W W	L	23- 25- 53- 41-	18 26
Richmond at Med. Coll. of VA at Randolph-Macon	W W W		45- 36- 28-	20 26
at Richmond	W		38-	
ord: 10-2			22	15
Fort Monroe New. News Shipyard at Geo. Washington at Gallaudet	W W W W		22- 55- 21- 43-	16 14
at Gallaudet Bridgewater at Randolph-Macon at Virginia	WW	L	43- 38- 43- 20-	21 20
Camp Eustis Hampden-Sydney Union Theo. Sem.	W W W		39- 27- 51-	14 12 11
Richmond at Richmond	W	L	26- 20-	13 22
22-23 ord: 8-4				
Wake Forest Richmond Blues at Randolph-Macon	W W	L	33- 24- 29-	10
at Virginia at Richmond Fort Eustis	W	L	19- 15- 34-	31 20
New. News Shipyard Hampden-Sydney George Washington	W W	L	34- 43- 36-	11 21
Lenoir-Rhyne Randolph-Macon Richmond	W W W		49- 39- 32-	17
23-24				
ord: 7-13 Fort Eustis	w		31	I-7
Newport News YMCA Med. Coll. of Virginia Bandolph-Macon	WWW		29- 25- 47-	15 13

Randolph-Macon

Union Theo. Sem.

Richmond Blues

at Washington & Lee

at Norfolk Naval Base W

at Greensboro YMCA

at Virginia Tech

at Roanoke

at Lynchburg

Wake Forest

North Carolina

Randolph-Macon

Virginia Boat Club

Richmond Blues

J23 at Richmond

Newport News YMCA W

at Guilford

Wake Forest

at Richmond

W 47-15

W 25-22

L 28-30

L 24-26

1 38-43

L 20-32

L 20-38

L 16-39

L 29-30

1 27-47

L 27-29

L 30-38

L 31-35

L 16-54

38-28

32-25

L 29-31

L 33-42

W 25-10 L 30-39

\٨/

W 32-22

25-18

STORY

			_
	Randolph-Macon Med. Coll. of Virginia Stephen's Tech Guilford	W 32-18 W 62-22 L 25-31 W 31-20	2
F5	Duke Elon	W 23-15 W 27-16	5
F11	Wake Forest Duke Elon	L 24-35 L 16-21 W 27-16	5
F25	Guilford Bridgewater Richmond	W 24-20 W 43-20 L 26-27)
192	25-26		
Rec	ord: 9-8 Med. Coll. of Virginia	W 36-21	
	Fort Monroe Union Theo. Institute	W 43-30 W 41-16	
J15	Wake Forest Richmond	L 19-37 L 19-30	
	St. John's High Point	W 29-18 L 24-25	
	Stevens Tech Roanoke	L 19-39 W 35-34	
	St. John's Catholic	L 21-36 L 8-57	
	George Washington Georgetown	L 31-39 W 26-25	
M2	Guilford Richmond	W 24-23 L 23-30	
	Randolph-Macon Randolph-Macon	W 23-17 W 29-17	
192	26-27		
Rec	ord: 7-8 Med. Coll. of Virginia	W 18-12	2
	Lynchburg at Washington & Lee	L 19-22 L 25-34	2
	at Roanoke at Randolph-Macon	L 25-32 W 25-20	
J18		L 18-20 W 26-18)
	Steven's Tech Emory and Henry	W 30-23 L 23-34	3
	George Washington at Georgetown	L 14-22 L 17-40	2
	at Catholic St. John's (Annapolis)	L 19-65 W 36-29	5
F26	Randolph-Macon Richmond	W 27-19 W 25-14)
192	27-28		
Rec	ord: 16-4 Med. Coll. of Virginia	W 40-17	,
	Catholic Med. Coll. of Virginia	W 24-17 W 40-17	7
D17	Catholic at Navy	L 24-36 L 20-48	
	Roanoke Lynchburg	W 35-23 W 48-18	3
J17	George Washington Richmond	L 33-34 W 25-22	ł
	Emory and Henry Steven's Tech	W 23-16 W 30-29	5
F4	Wake Forest Richmond	W 48-24 W 41-27	Ļ
	Guilford Wake Forest	W 28-25 W 42-28	5
	Elon Guilford	W 36-28 L 23-33	3
	Hampden-Sydney Lynchburg	W 36-26 W 55-24	5
	Brooklyn Polytech	W 50-19	
	2 8-29 ord: 9-11		
	at Johns Hopkins at Catholic	L 23-28 W 24-16	
	at Navy at Maryland	L 19-33 L 21-30	3
	Richmond YMCA Med. Coll. of Virginia	L 15-22 W 26-13	2
	Hampden-Sydney Roanoke	L 24-26 W 24-21	5
J19	at Richmond at Washington & Lee	L 32-36	5
	at VMI at Roanoke	L 19-32 L 21-25	2
	Randolph-Macon	L 33-42	

PREVIEW

STAFF

THE TRIBE

OPPONENTS

2005-06 REVIEW

MEDIA

2006-07 WILLIAM AND MARY MEN'S BASKETBALL MEDIA GUIDE

W&M BASKETBALI

F4

at Hampden-Sydney W

at Randolph-Macon

at Washington & Lee

Lynchburg

at Richmond

at Bridgewater

Guilford

Georgia

26-23

32-27

39-32

49-25

47-20

L 32-33

L 36-52

W

W

w 45-20

W

W

OPPONENTS

THE TRIBE

RECORDS

IST

đ		
	1	
	6	l

Ċ.	and the second s	Theory	7
		HISTORY	(
2	엄마카락옷을		
F21	Bridgewater Lynchburg Emory and Henry Hampden-Sydney at Med. Coll. of VA Randolph-Macon Richmond	W 35-19 W 36-23 L 16-20 W 26-23 W 35-23 W 28-23 W 34-30	
	9-30		
D13 D14	ord: 16-6 at Maryland at Navy at Delaware at Princeton at Hampden-Sydney Randolph-Macon at Virginia	L 23-27 L 19-30 W 38-22 L 18-25 W 35-17 L 20-38 W 33-17	
J18	Richmond Med. Coll. of Virginia at Washington & Lee at VMI at Virginia Tech at Roanoke at Bridgewater Emory and Henry Bridgewater Roanoke	$\begin{array}{cccc} W & 31\mbox{-}22 \\ W & 43\mbox{-}21 \\ L & 33\mbox{-}52 \\ W & 40\mbox{-}22 \\ L & 32\mbox{-}44 \\ W & 35\mbox{-}11 \\ W & 39\mbox{-}13 \\ W & 34\mbox{-}25 \\ W & 51\mbox{-}24 \\ W & 53\mbox{-}22 \\ \end{array}$	
F22	Savage Normal at Richmond at Randolph-Macon Lynchburg Hampden-Sydney	W 34-22 W 34-22 W 32-30 W 46-20 W 41-22	
	:0-31 ord: 13-4		
	Fort Eustis at Navy Emory and Henry at Virginia at Hampden-Sydney Med. Coll. of Virginia	W 37-27 L 30-32 W 40-16 L 34-36 W 31-21 W 48-22	
F9 F21	Randolph-Macon Richmond at Bridgewater at Washington & Lee at Roanoke at VMI Bridgewater Richmond	L 24-28 W 48-38 W 30-27 L 31-44 W 40-21 W 29-28 W 33-25 W 40-10	
	Roanoke Hampden-Sydney Randolph-Macon	W 49-25 W 38-26 W 39-27	
	:1-32 ord: 13-6		
J9	at Virginia at NC State at Duke Roanoke Lenoir-Rhyne Hampden-Sydney	L 32-33 L 19-23 L 20-28 W 45-28 W 52-21 L 26-31	
F6 F20	George Washington Richmond Hampden-Sydney Bridgewater at Washington & Lee at Roanoke at VMI Emory and Henry at Randolph-Macon Lynchburg at Richmond Randolph-Macon	$ \begin{array}{c} L & 35\text{-}37 \\ W & 31\text{-}22 \\ W & 42\text{-}33 \\ W & 37\text{-}31 \\ L & 17\text{-}31 \\ W & 30\text{-}26 \\ W & 28\text{-}10 \\ W & 26\text{-}19 \\ W & 41\text{-}26 \\ W & 44\text{-}26 \\ W & 47\text{-}33 \\ W & 31\text{-}28 \\ \end{array} $	
Rec	Bridgewater 2-33 ord: 13-5	W 49-29	
14	at Navy at St. John's Roanoke at Virginia at Hampden-Sydney	L 46-57 L 24-25 W 36-26 L 35-45 W 26-23	

		1000		1
	VMI	W	27-21	
	Bridgewater	W	51-13	
	Emory and Henry	W	32-25	
	Hampden-Sydney	W	27-23	
	Randolph-Macon	W	38-27	
F23	Richmond	W	40-37	
. 20				
102	3-34			
кесс	ord: 4-9			
	at Virginia	L		
	at Georgetown	L		
	Roanoke	W	41-40	
	Davidson	W	31-19	
F3	at Richmond	L	24-27	
	Guilford	W	50-22	
	at Emory and Henry	L	28-43	
	at Roanoke	L	15-39	
	at Washington & Lee	Ē	27-44	
	at VMI	Ĺ	19-23	
	Emory and Henry	Ľ	18-36	
520		w		
F20	Richmond		27-25	
	VMI	L	26-32	
	4-35			
Reco	ord: 10-5			
	at Virginia	L	21-25	
	Newport News App.	W	35-11	
	Med. Coll. of Virginia	W	33-20	
	at Virginia Tech	L	24-30	
	at Roanoke	w	43-36	
	at Washington & Lee	Ŵ		
		Ŵ	38-36	
50	at VMI		27-23	
F8	Richmond	L	20-46	
	vs.Virginia1	W	45-31	
	Roanoke	W	41-37	
	Virginia Tech	W	42-26	
	at New. News App.	W	34-31	
	VMI	W	43-36	
F26	Richmond	L	39-58	
M9	Navy	L	28-46	
	wport News, VA	-	20 .0	
1 110	mpont news, m			
193	5-36			
	ord: 11-6			
Reco		w	44.27	
	Roanoke		44-27	
	Med. Coll. of Virginia	W	58-25	
	at Virginia	W	32-24	
	Hampden-Sydney	W	43-35	
	at Virginia Tech	W	36-28	
	at Roanoke	W	41-25	
	at VMI	L	37-41	
	at Washington & Lee	L	20-57	
J29	at Navy	L	24-38	
J30	at Maryland	L	39-41	
	Wake Forest	w	41-30	
	Virginia Tech	Ŵ	42-36	
	VMI	ŵ	50-48	
		Ŵ	58-56	
525	Washington & Lee			
F25	Richmond	, L		
	Virginia	w.	47-35	
M2	at Richmond	L	21-65	
	<			
	6-37			
Reco	ord: 0-18			
SC: (0-13, 16th place			
	at NC State		21-49	
	at Wake Forest	L		
	at Virginia		30-33	
	at Virginia Tech		29-36	
	at Washington & Lee	Ľ	15-64	
	at VMI	Ľ		
	at Roanoke		39-42	
	Wake Forest		25-61	
Γ4	Virginia Tech	L		
F4	Richmond	L		
	Roanoke		21-40	
F9	at Maryland	L	29-41	
F10	at Navy		21-42	
		L	27-58	
	Randolph-Macon			
F17	Randolph-Macon at Richmond	L	21-40	
F17	Randolph-Macon	L		
F17	Randolph-Macon at Richmond	L	26-49	
F17	Randolph-Macon at Richmond VMI	L L L	26-49	
F17	Randolph-Macon at Richmond VMI North Carolina State	L L L	26-49 20-58	
F17	Randolph-Macon at Richmond VMI North Carolina State	L L L	26-49 20-58	
F17	Randolph-Macon at Richmond VMI North Carolina State	L L L	26-49 20-58	
F17	Randolph-Macon at Richmond VMI North Carolina State	L L L	26-49 20-58	
F17	Randolph-Macon at Richmond VMI North Carolina State	L L L	26-49 20-58	

-	57-38			
	ord: 2-10 0-8, 15th place			
	at Virginia Tech			25-29
	at Washington & Lee at VMI		L	20-42 26-29
	Virginia Tech		Ĺ	31-41
го	at Virginia	W		31-27
F9 F10	at Navy at Maryland		L	20-61 38-45
F14	at Richmond		L	28-43
	Virginia VMI	W	L	41-40 30-35
	Washington & Lee		L	40-61
F26	Richmond		L	42-46
	8-39			
	ord: 9-12 4-9, 12th place			
30.4	Davidson		L	35-55
	at NC State	W		32-28
	at Wake Forest Virginia	w	L	35-58 48-38
	at Washington & Lee			42-62
	at Virginia Tech VMI	W		46-33 43-48
	Randolph-Macon	w		60-37
	Virginia	w	L	37-39
	Hampden-Sydney at Langley Field	W		64-40 46-38
	Virginia Tech	W		57-30
F11	at Randolph-Macon Richmond	W	L	36-25 37-39
F13	at St. Joseph's			43-52
F14	,	W		57-49
F15	at Navy Washington & Lee		L	29-52 37-46
	Wake Forest		L	42-46
F23	at Richmond VMI		L	31-40 31-45
			-	51 15
	9-40 ord: 13-10			
	6-5, 8th place (tie)			
	at Norfolk NTS Newport News App.		L	44-46
	Newhort News and			
		W W		50-37 33-22
	at Randolph-Macon at Langley Field	W W		33-22 62-50
	at Randolph-Macon at Langley Field Norfolk NTS	W		33-22 62-50 55-44
	at Randolph-Macon at Langley Field	W W	L	33-22 62-50 55-44
J6	at Randolph-Macon at Langley Field Norfolk NTS at Panser at St. Francis (NY) at Seton Hall	W W W	L	33-22 62-50 55-44 44-50 32-28 35-51
J6 J10	at Randolph-Macon at Langley Field Norfolk NTS at Panser at St. Francis (NY) at Seton Hall at Richmond	W W W	L L	33-22 62-50 55-44 44-50 32-28 35-51 33-35
J10	at Randolph-Macon at Langley Field Norfolk NTS at Panser at St. Francis (NY) at Seton Hall at Richmond at Virginia at The Citadel	w w w	L	33-22 62-50 55-44 44-50 32-28 35-51 33-35 31-49 35-36
	at Randolph-Macon at Langley Field Norfolk NTS at Panser at St. Francis (NY) at Seton Hall at Richmond at Virginia at The Citadel at Furman	w w w	L L L	33-22 62-50 55-44 44-50 32-28 35-51 33-35 31-49 35-36 47-37
J10	at Randolph-Macon at Langley Field Norfolk NTS at Panser at St. Francis (NY) at Seton Hall at Richmond at Virginia at The Citadel at Furman Virginia Tech at NC State	***	L L L	33-22 62-50 55-44 44-50 32-28 35-51 33-35 31-49 35-36
J10	at Randolph-Macon at Langley Field Norfolk NTS at Panser at St. Francis (NY) at Seton Hall at Richmond at Virginia at The Citadel at Furman Virginia Tech at NC State Virginia	***	L L L	33-22 62-50 55-44 44-50 32-28 35-51 33-35 31-49 35-36 47-37 38-33 29-36 29-28
J10	at Randolph-Macon at Langley Field Norfolk NTS at Panser at St. Francis (NY) at Seton Hall at Richmond at Virginia at The Citadel at Furman Virginia Tech at NC State Virginia Hampden-Sydney	***	L L L	33-22 62-50 55-44 44-50 32-28 35-51 33-35 31-49 35-36 47-37 38-33 29-36 29-28 42-31
J10	at Randolph-Macon at Langley Field Norfolk NTS at Panser at St. Francis (NY) at Seton Hall at Richmond at Virginia at The Citadel at Furman Virginia Tech at NC State Virginia Hampden-Sydney at Washington & Lee at Virginia Tech	*** ** ** ** **	L L L	33-22 62-50 55-44 44-50 32-28 35-51 33-35 31-49 35-36 47-37 38-33 29-36 29-28 42-31 39-49 49-29
J10 J29	at Randolph-Macon at Langley Field Norfolk NTS at Panser at St. Francis (NY) at Seton Hall at Richmond at Virginia at The Citadel at Furman Virginia Tech at NC State Virginia Hampden-Sydney at Washington & Lee at Virginia Tech at VII	*** *** *** ***	L L L	33-22 62-50 55-44 44-50 32-28 35-51 33-35 31-49 35-36 47-37 38-33 29-36 29-28 42-31 39-49 29-28 42-31
J10	at Randolph-Macon at Langley Field Norfolk NTS at Panser at St. Francis (NY) at Seton Hall at Richmond at Virginia at The Citadel at Furman Virginia Tech at NC State Virginia Tech at WS State Virginia Tech at Wirginia Tech at Virginia Tech	*** *** ***	L L L	33-22 62-50 55-44 44-50 32-28 35-51 33-35 31-49 35-36 47-37 38-33 29-36 29-28 42-31 39-49 49-29 42-32 43-38 33-36
J10 J29 F19	at Randolph-Macon at Langley Field Norfolk NTS at Panser at St. Francis (NY) at Seton Hall at Richmond at Virginia at The Citadel at Furman Virginia Tech at NC State Virginia Hampden-Sydney at Washington & Lee at VIMI Richmond Washington & Lee (ot) VMI	*** *** *** ***		33-22 62-50 55-44 44-50 32-28 35-51 33-35 31-49 35-36 47-37 38-33 29-36 29-28 42-31 39-49 49-29 42-32 43-38 33-36 59-36
J10 J29	at Randolph-Macon at Langley Field Norfolk NTS at Panser at St. Francis (NY) at Seton Hall at Richmond at Virginia at The Citadel at Furman Virginia Tech at NC State Virginia Hampden-Sydney at Washington & Lee at VIMI Richmond Washington & Lee (ot) VMI	*** *** ***		33-22 62-50 55-44 44-50 32-28 35-51 33-35 31-49 35-36 47-37 38-33 29-36 29-28 42-31 39-49 49-29 42-32 43-38 33-36
J10 J29 F19 F24 194	at Randolph-Macon at Langley Field Norfolk NTS at Panser at St. Francis (NY) at Seton Hall at Richmond at Virginia at The Citadel at Furman Virginia Tech at NC State Virginia Tech at NC State Virginia Tech at Virginia Tech at VMI Richmond Washington & Lee (ot) VMI at Navy	*** *** ***		33-22 62-50 55-44 44-50 32-28 35-51 33-35 31-49 35-36 47-37 38-33 29-36 29-28 42-31 39-49 49-29 42-32 43-38 33-36 59-36
J10 J29 F19 F24 194 Reco	at Randolph-Macon at Langley Field Norfolk NTS at Panser at St. Francis (NY) at Seton Hall at Richmond at Virginia at The Citadel at Furman Virginia Tech at NC State Virginia Tech at VIState Virginia Tech at VII Richmond Washington & Lee at VIII Richmond Washington & Lee (ot) VMI at Navy 0-41 ord: 15-10	*** *** ***		33-22 62-50 55-44 44-50 32-28 35-51 33-35 31-49 35-36 47-37 38-33 29-36 29-28 42-31 39-49 49-29 42-32 43-38 33-36 59-36
J10 J29 F19 F24 194 Reco	at Randolph-Macon at Langley Field Norfolk NTS at Panser at St. Francis (NY) at Seton Hall at Richmond at Virginia at The Citadel at Furman Virginia Tech at NC State Virginia Tech at NC State Virginia Tech at VMI Richmond Washington & Lee (ot) VMI at Navy 0-41 ord: 15-10 B-3, 2nd place (tie) at Langley Field	<pre></pre>		33-22 62-50 55-44 44-50 32-28 35-51 33-35 31-49 35-36 47-37 38-33 29-36 29-28 42-31 39-49 49-29 42-32 43-38 33-36 59-36 46-52 36-33
J10 J29 F19 F24 194 Reco	at Randolph-Macon at Langley Field Norfolk NTS at Panser at St. Francis (NY) at Seton Hall at Richmond at Virginia at The Citadel at Furman Virginia Tech at NC State Virginia Tech at NC State Virginia Tech at VC State Virginia Tech at VMI Richmond Washington & Lee (ot) VMI at Navy 10-41 ord: 15-10 8-3, 2nd place (tie) at Langley Field at News App.	<pre>%</pre> %%		33-22 62-50 55-44 44-50 32-28 35-51 31-49 35-36 47-37 38-33 29-36 29-28 42-31 39-49 49-29 42-32 39-49 49-29 42-32 33-36 59-36 46-52 36-33 47-33
J10 J29 F19 F24 194 Recc SC: 1	at Randolph-Macon at Langley Field Norfolk NTS at Panser at St. Francis (NY) at Seton Hall at Richmond at Virginia at The Citadel at Furman Virginia Tech at NC State Virginia Tech at NC State Virginia Tech at NC State Virginia Tech at VMI Richmond Washington & Lee at Virginia Tech at VMI Richmond Washington & Lee (ot) VMI at Navy 60-41 ord: 15-10 8-3, 2nd place (tie) at Langley Field at New. News App. Clemson Xavier (Ohio)	<pre></pre>		33-22 62-50 55-44 44-50 32-28 35-51 33-35 31-49 35-36 29-28 42-31 39-49 49-29 42-32 42-31 39-49 49-29 42-32 43-38 33-36 59-36 46-52 36-33 47-33 60-40 50-61
J10 J29 F19 F24 194 Recc SC: 1	at Randolph-Macon at Langley Field Norfolk NTS at Panser at St. Francis (NY) at Seton Hall at Richmond at Virginia at The Citadel at The Citadel at Furman Virginia Tech at NC State Virginia Tech at NC State Virginia Tech at VMI Richmond Washington & Lee at Virginia Tech at VMI Richmond Washington & Lee (ot) VMI at Navy 15-10 8-3, 2nd place (tie) at Langley Field at New. News App. Clemson Xavier (Ohio) at Miani (Ohio)	<pre>%</pre> %%%		33-22 62-50 55-44 44-50 32-28 35-51 33-35 31-49 35-36 47-37 38-33 29-36 29-28 42-31 39-49 49-29 42-32 42-31 33-36 59-36 46-52 36-33 47-33 60-40 40-43
J10 J29 F19 F24 194 Recc SC: 1	at Randolph-Macon at Langley Field Norfolk NTS at Panser at St. Francis (NY) at Seton Hall at Richmond at Virginia at The Citadel at Furman Virginia Tech at NC State Virginia Tech at NC State Virginia Tech at NC State Virginia Tech at VMI Richmond Washington & Lee at Virginia Tech at VMI Richmond Washington & Lee (ot) VMI at Navy 60-41 ord: 15-10 8-3, 2nd place (tie) at Langley Field at New. News App. Clemson Xavier (Ohio)	<pre>%</pre> %%%		33-22 62-50 55-44 44-50 32-28 35-51 33-35 31-49 35-36 29-28 42-31 39-49 49-29 42-32 42-31 39-49 49-29 42-32 43-38 33-36 59-36 46-52 36-33 47-33 60-40 50-61
J10 J29 F19 F24 194 Recc SC: 1	at Randolph-Macon at Langley Field Norfolk NTS at Panser at St. Francis (NY) at Seton Hall at Richmond at Virginia at The Citadel at Furman Virginia Tech at NC State Virginia Tech at NC State Virginia Tech at NC State Virginia Tech at VMI Richmond Washington & Lee at Virginia Tech at VMI Richmond Washington & Lee (ot) VMI at Navy O-41 ord: 15-10 8-3, 2nd place (tie) at Langley Field at New. News App. Clemson Xavier (Ohio) at Miami (Ohio) at Miami (Ohio) at Bradley Randolph-Macon VMI	<pre>%</pre> %%		33-22 62-50 55-44 44-50 32-28 35-51 33-35 31-49 35-36 47-37 39-49 42-32 42-31 39-49 42-32 42-32 43-38 33-36 59-36 46-52 36-33 47-33 60-40 50-61 40-43 36-59 50-61 40-43 36-54
J10 J29 F19 F24 194 Recc SC: 1	at Randolph-Macon at Langley Field Norfolk NTS at Panser at St. Francis (NY) at Seton Hall at Richmond at Virginia at The Citadel at Furman Virginia Tech at NC State Virginia Tech at NC State Virginia Tech at VC State Virginia Tech at VMI Richmond Washington & Lee (ot) VMI at Navy 10-41 ord: 15-10 8-3, 2nd place (tie) at Langley Field at New. News App. Clemson Xavier (Ohio) at Miami (Ohio) at Bradley Randolph-Macon VMI at Virginia Tech	<pre></pre>	L L L L L L L L L L L L L L L L L L L	33-22 62-50 55-44 44-50 32-28 35-51 31-49 35-36 47-37 38-33 29-36 29-28 42-31 39-49 49-29 42-32 42-31 39-49 49-29 42-32 42-31 39-49 49-29 42-32 42-31 39-49 42-32 39-49 42-32 39-49 42-32 59-36 46-52 36-33 47-33 60-40 50-61 40-43 36-59 63-46 59-61 43-35 54-51
J10 J29 F19 F24 194 Recc SC: 1	at Randolph-Macon at Langley Field Norfolk NTS at Panser at St. Francis (NY) at Seton Hall at Richmond at Virginia at The Citadel at Furman Virginia Tech at NC State Virginia Tech at NC State Virginia Tech at Washington & Lee at Virginia Tech at VMI Richmond Washington & Lee (ot) VMI at Navy 60-41 ord: 15-10 8-3, 2nd place (tie) at Langley Field at New. News App. Clemson Xavier (Ohio) at Bradley Randolph-Macon VMI at Washington & Lee Hampden-Sydney	<pre>%</pre> %%		33-22 62-50 35-54 44-50 32-28 35-51 33-35 31-49 35-36 29-28 47-37 39-49 49-29 42-31 39-49 42-32 42-31 39-49 42-32 42-31 39-49 42-32 43-38 33-36 59-36 46-52 36-33 47-33 60-40 50-61 40-43 36-59 63-46 43-35 54-51 29-35 54-52
J10 J29 F19 F24 194 Rec SC :	at Randolph-Macon at Langley Field Norfolk NTS at Panser at St. Francis (NY) at Seton Hall at Richmond at Virginia at The Citadel at Furman Virginia Tech at NC State Virginia Tech at NC State Virginia Tech at Washington & Lee at Virginia Tech at VMI Richmond Washington & Lee (ot) VMI at Navy O-41 ord: 15-10 B-3, 2nd place (tie) at Langley Field at New. News App. Clemson Xavier (Ohio) at Miami (Ohio) at Washington & Lee Hampden-Sydney at Virginia	<pre></pre>		33-22 62-50 55-44 44-50 32-28 35-51 33-35 31-49 35-36 47-37 38-33 29-36 29-28 42-31 39-49 42-32 42-31 39-49 42-32 43-38 33-36 59-36 46-52 36-33 47-33 60-40 40-43 36-54 40-43 36-54 40-43 36-54 40-43 36-54 40-43 36-54 40-43 36-54 40-43 36-54 40-43 36-54 40-54 40-54 40-54 40-54 40-54 40-54 40-54 40-54 40-54 50-54 40-54 50-54 40-54 50-54 40-54 50-540
J10 J29 F19 F24 194 Rec SC :	at Randolph-Macon at Langley Field Norfolk NTS at Panser at St. Francis (NY) at Seton Hall at Richmond at Virginia at The Citadel at Furman Virginia Tech at NC State Virginia Tech at NC State Virginia Tech at Washington & Lee at Virginia Tech at VMI Richmond Washington & Lee (ot) VMI at Navy 60-41 ord: 15-10 8-3, 2nd place (tie) at Langley Field at New. News App. Clemson Xavier (Ohio) at Bradley Randolph-Macon VMI at Washington & Lee Hampden-Sydney	<pre></pre>		33-22 62-50 35-54 44-50 32-28 35-51 33-35 31-49 35-36 29-28 47-37 39-49 49-29 42-31 39-49 42-32 42-31 39-49 42-32 42-31 39-49 42-32 43-38 33-36 59-36 46-52 36-33 47-33 60-40 50-61 40-43 36-59 63-46 43-35 54-51 29-35 54-52
J10 J29 F19 F24 194 Recc SC: 1 D20	at Randolph-Macon at Langley Field Norfolk NTS at Panser at St. Francis (NY) at Seton Hall at Richmond at Virginia at The Citadel at Furman Virginia Tech at NC State Virginia Tech at NC State Virginia Tech at NC State Virginia Tech at Washington & Lee at Virginia Tech at VMI Richmond Washington & Lee (ot) VMI at Navy O-41 ord: 15-10 8-3, 2nd place (tie) at Langley Field at New. News App. Clemson Xavier (Ohio) at Miami (Dhio) at Miami (Dhio) at Washington & Lee Hampden-Sydney at Virginia Tech at Washington & Lee Hampden-Sydney at Naven Wil at Randolph-Macon Richmond	<pre>\$\$ \$ \$\$ \$ \$\$ \$ \$\$ \$ \$\$ \$ \$\$ \$< \$< \$< \$<</pre>		33-22 62-50 55-44 44-50 32-28 35-51 33-35 31-49 35-36 47-37 39-49 42-32 42-31 39-49 42-32 42-31 39-49 42-32 42-31 39-49 42-32 43-38 33-36 59-36 46-52 36-33 47-33 60-40 50-61 40-43 36-59 54-51 29-35 54-51 29-35 54-51 29-35 54-51 29-35 54-51 29-35 54-51 29-35 54-51 29-35 54-51 36-33 36-33 47-37 36-33 47-37 36-33 47-37 36-33 47-37 36-33 47-37 36-33 47-37 36-33 47-37 36-33 47-37 36-33 47-37 36-33 47-37 36-33 47-37 36-33 47-37 36-33 47-37 36-33 47-37 36-33 47-37 36-33 47-37 36-34 47-37 36-35 47-37 37-32 36-33 47-37 36-33 47-37 36-33 47-37 36-33 47-37 36-33 47-37 36-34 47-37 36-35 47-37 37-37-
J10 J29 F19 F24 194 Rec SC: 3 D20	at Randolph-Macon at Langley Field Norfolk NTS at Panser at St. Francis (NY) at Seton Hall at Richmond at Virginia at The Citadel at Furman Virginia Tech at NC State Virginia Tech at NC State Virginia Tech at Washington & Lee at Virginia Tech at WMI Richmond Washington & Lee (ot) VMI at Navy 60-41 5 -10 8 -3, 2nd place (tie) at Langley Field at New. News App. Clemson Xavier (Ohio) at Miami (Ohio) at Bradley Randolph-Macon VMI at Virginia Tech at Wirginia Tech at Wirginia Tech at Wirginia Yohny at Virginia Yohny at Virginia Yohny at Virginia Yohny at Randolph-Macon VMI at Randolph-Macon	<pre> < <</pre>		33-22 62-50 35-54 44-50 32-28 35-51 33-35 31-49 35-36 29-28 47-37 38-33 29-36 29-28 42-31 39-49 49-29 42-32 43-38 33-36 59-36 59-36 46-52 36-33 47-33 60-40 50-61 40-43 36-59 63-46 43-35 54-51 29-35 44-26 32-48 43-36

YEAR-BY-YEAR RESULTS

F14 at Maryland W 58-40 F15 at Navy Hampden-Sydney L 32-51 W 47-39 L 41-46 F20 at Richmond Washington & Lee (ot) W 34-32 vs. Wake Forest¹ W 52-34 vs. Duke¹ L 42-57 1-Southern Conference Tournament, Raleigh, NC 1941-42 Record: 15-9 SC: 8-4, 5th place (tie) at Langley Field w 35-31 Randolph-Macon w 52-28 D16 Maryland w 39-34 27-59 at Fordham L at Villanova L 28-49 at VMI w 47-42 at Virginia Tech w 35-29 at Washington & Lee w 41-37 J13 at Richmond1 w 47-33 w 39-24 Virginia Newport News App. 67-49 w Hampden-Sydney W 65-35 Virginia Tech L 39-45 w at Člemson 54-28 F6 at Furman 1 35-37 at Virginia L 30-38 F13 at Maryland 32-42 L F14 at Navy w 42-40 F17 Richmond W 42-29 Washington & Lee L 27-31 W VMI 33-32 at Hampden-Sydney vs. Geo. Washington² L 47-49 W 44-33 at NC State² L 53-54 1-Cavalier Arena; 2-Southern Conference Tournament, Raleigh, NC 1942-43 Record: 11-10 SC: 6-4, 6th place Randolph-Macon W 58-38 at New. News App. L 46-60 at VMI 1 38-41 at Virginia Tech L 34-49 at Washington & Lee W 34-33 J12 Richmond w 40-27 Hampden-Sydney 57-28 w Newport News App. W 45-41 F2 at Richmond \٨/ 40-20 Hampden-Sydney George Washington w 48-38 W 53-51 Virginia Tech W 55-25 Norfolk NAS L 34-65 Fort Eustis w 50-43 VMI L 33-41 W Washington & Lee 52-42 F23 at Maryland I 36-51 F24 at Navy L 30-57 at Randolph-Macon L 52-54 Norfolk NTS L 34-62 vs. Geo. Washington¹ L 23-49 1-Southern Conference Tournament, Raleigh, NC 1943-44 Record: 10-11 SC: 1-3, 10th place Fort Story w 44-29 Wilson Gen. Hosp. w 46-29 53-37 C. Patrick Henry w Camp Peary W 100-18 Norfolk NTS L 35-65 at Norfolk NAS L 36-68 Midshipmen School L 45-59 Richmond Air Base 1 40-42 at Camp Pearv 24-52 1 J15 at Richmond (ot) W 58-55 Newport News App. W 46-40 Fort Story W 39-36 Hampden-Sydney W 47-28 at Virginia Tech L 22-46 at Hampden-Sydney at Patrick Henry 40-45 1 40-56 L F18 Richmond L 42-47 Virginia Tech 29-48 L **Cheatham Marines** W 81-39

2006-07 WILLIAM AND MARY MEN'S BASKETBALL MEDIA GUIDE

YEAR-BY-YEAR RESULTS

12

F24	vs. Duke ¹	L 25-68
	at New. News App. outhern Conference Too	W 55-52 urnament, Ra-
5	h, NC	
	14-45	
	ord: 7-10 3-4, 7th place	
JC.	Cheatham Annex	L 31-34
	Langley Air Base	L 39-47
	Virginia	W 37-24
	Cheatham Annex Hampden-Sydney	W 53-33 L 39-41
	North Carolina State	L 37-58
J12	Richmond	L 37-58
	North Carolina State	W 43-38
	VMI North Carolina	W 43-24
	Virginia Tech	L 46-80 W 41-30
	Virginia	L 37-41
	Hampden-Sydney	L 38-54
F17	Maryland vs.The Citadel ¹	L 46-53 W 54-41
F23	vs. Duke ¹	L 32-59
	Randolph-Macon	W 50-39
	outhern Conference Tou	urnament, Ra-
leigi	h, NC	
194	15-46	
Rec	ord: 10-10	
SC:	5-5,6th place	
	at Camp Pickett at Richmond Air Base	W 43-41 W 77-23
	Camp Pickett	L 50-66
	George Washington	W 45-39
	at King's Point	L 33-51
	at Fordham Wake Forest	W 45-37 L 34-36
	at Little Creek	L 39-50
J19	at Richmond	L 38-39
	Little Creek	L 26-33
	George Washington at Wake Forest	L 51-65 L 51-59
F10		W 44-40
	Hampden-Sydney	W 65-38
	at VMI	W 39-28
F20	at Virginia Tech Maryland	L 45-51 W 42-36
120	VMI	W 60-32
	Randolph-Macon	W 77-38
1 6	vs. Wake Forest ¹	L 31-42
1-30	outhern Conference Tour	n., Kaleign, NC
194	16-47	
	ord: 14-12	
SC:	6-6, 9th place at Langley Field	W 66-34
	Camp Lee	W 66-44
	American	W 48-44
	at Navy	L 36-50
D20	at Pennsylvania at Seton Hall	L 46-73 L 33-65
020	at Merchant Marine	L 45-50
	Wake Forest	L 33-40
111	Virginia at Richmond	W 59-40 W 47-45
J11		-
	коапоке	W 68-32
	Roanoke at Virginia	W 68-32 L 46-52
J18	at Virginia Richmond	L 46-52 L 34-40
	at Virginia Richmond Virginia Tech	L 46-52 L 34-40 W 50-41
J18 F3 F4	at Virginia Richmond	L 46-52 L 34-40
F3	at Virginia Richmond Virginia Tech at Duke at NC State Hampden-Sydney	L 46-52 L 34-40 W 50-41 L 45-69 L 33-45 W 46-40
F3	at Virginia Richmond Virginia Tech at Duke at NC State Hampden-Sydney George Washington	L 46-52 L 34-40 W 50-41 L 45-69 L 33-45 W 46-40 W 37-32
F3	at Virginia Richmond Virginia Tech at Duke at NC State Hampden-Sydney George Washington NN Air Station	L 46-52 L 34-40 W 50-41 L 45-69 L 33-45 W 46-40 W 37-32 W 66-37
F3	at Virginia Richmond Virginia Tech at Duke at NC State Hampden-Sydney George Washington	$\begin{array}{cccc} L & 46{-}52 \\ L & 34{-}40 \\ W & 50{-}41 \\ L & 45{-}69 \\ L & 33{-}45 \\ W & 46{-}40 \\ W & 37{-}32 \\ W & 66{-}37 \\ W & 66{-}37 \\ W & 63{-}56 \\ L & 52{-}56 \end{array}$
F3	at Virginia Richmond Virginia Tech at Duke at NC State Hampden-Sydney George Washington NN Air Station at VMI at Virginia Tech Washington & Lee	$\begin{array}{cccc} L & 46{\text{-}}52 \\ L & 34{\text{-}}40 \\ W & 50{\text{-}}41 \\ L & 45{\text{-}}69 \\ L & 33{\text{-}}45 \\ W & 46{\text{-}}40 \\ W & 37{\text{-}}32 \\ W & 66{\text{-}}37 \\ W & 63{\text{-}}56 \\ L & 52{\text{-}}56 \\ L & 56{\text{-}}61 \end{array}$
F3	at Virginia Richmond Virginia Tech at Duke at NC State Hampden-Sydney George Washington NN Air Station at VMI at Virginia Tech Washington & Lee at NN Air Station	$ \begin{array}{c} {\sf L} & 46{\scriptsize-}52 \\ {\sf L} & 34{\scriptsize-}40 \\ {\sf W} & 50{\scriptsize-}41 \\ {\sf L} & 45{\scriptsize-}69 \\ {\sf L} & 33{\scriptsize-}45 \\ {\sf W} & 46{\scriptsize-}40 \\ {\sf W} & 37{\scriptsize-}32 \\ {\sf W} & 66{\scriptsize-}37 \\ {\sf W} & 66{\scriptsize-}37 \\ {\sf W} & 63{\scriptsize-}56 \\ {\sf L} & 52{\scriptsize-}56 \\ {\sf L} & 52{\scriptsize-}56 \\ {\sf W} & 55{\scriptsize-}52 \\ \end{array} $
F3	at Virginia Richmond Virginia Tech at Duke at NC State Hampden-Sydney George Washington NN Air Station at VMI at Virginia Tech Washington & Lee at NN Air Station VMI	$ \begin{array}{cccc} L & 46{-}52 \\ L & 34{-}40 \\ W & 50{-}41 \\ L & 45{-}69 \\ L & 33{-}45 \\ W & 46{-}40 \\ W & 37{-}32 \\ W & 66{-}37 \\ W & 63{-}56 \\ L & 52{-}56 \\ L & 52{-}56 \\ L & 56{-}61 \\ W & 55{-}52 \\ W & 66{-}32 \\ \end{array} $
F3 F4	at Virginia Richmond Virginia Tech at Duke at NC State Hampden-Sydney George Washington NN Air Station at VMI at Virginia Tech Washington & Lee at NN Air Station	$ \begin{array}{c} {\sf L} & 46{\scriptsize-}52 \\ {\sf L} & 34{\scriptsize-}40 \\ {\sf W} & 50{\scriptsize-}41 \\ {\sf L} & 45{\scriptsize-}69 \\ {\sf L} & 33{\scriptsize-}45 \\ {\sf W} & 46{\scriptsize-}40 \\ {\sf W} & 37{\scriptsize-}32 \\ {\sf W} & 66{\scriptsize-}37 \\ {\sf W} & 66{\scriptsize-}37 \\ {\sf W} & 63{\scriptsize-}56 \\ {\sf L} & 52{\scriptsize-}56 \\ {\sf L} & 52{\scriptsize-}56 \\ {\sf W} & 55{\scriptsize-}52 \\ \end{array} $
F3 F4 F25	at Virginia Richmond Virginia Tech at Duke at NC State Hampden-Sydney George Washington NN Air Station at VMI at Virginia Tech Washington & Lee at NN Air Station VMI at Boston University Washington & Lee	$ \begin{array}{cccc} L & 46{-}52 \\ L & 34{-}40 \\ W & 50{-}41 \\ L & 45{-}69 \\ L & 33{-}45 \\ W & 46{-}40 \\ W & 37{-}32 \\ W & 66{-}37 \\ W & 63{-}56 \\ L & 52{-}56 \\ L & 52{-}56 \\ L & 55{-}52 \\ W & 66{-}32 \\ L & 45{-}62 \\ \end{array} $
F3 F4 F25 19 4	at Virginia Richmond Virginia Tech at Duke at NC State Hampden-Sydney George Washington NN Air Station at VMI at Virginia Tech Washington & Lee at NN Air Station VMI at Boston University Washington & Lee	$ \begin{array}{cccc} L & 46{-}52 \\ L & 34{-}40 \\ W & 50{-}41 \\ L & 45{-}69 \\ L & 33{-}45 \\ W & 46{-}40 \\ W & 37{-}32 \\ W & 66{-}37 \\ W & 63{-}56 \\ L & 52{-}56 \\ L & 52{-}56 \\ L & 55{-}52 \\ W & 66{-}32 \\ L & 45{-}62 \\ \end{array} $
F3 F4 F25 194 Rec	at Virginia Richmond Virginia Tech at Duke at NC State Hampden-Sydney George Washington NN Air Station at VMI at Virginia Tech Washington & Lee at NN Air Station VMI at Boston University Washington & Lee	$ \begin{array}{cccc} L & 46{-}52 \\ L & 34{-}40 \\ W & 50{-}41 \\ L & 45{-}69 \\ L & 33{-}45 \\ W & 46{-}40 \\ W & 37{-}32 \\ W & 66{-}37 \\ W & 63{-}56 \\ L & 52{-}56 \\ L & 52{-}56 \\ L & 55{-}52 \\ W & 66{-}32 \\ L & 45{-}62 \\ \end{array} $

nec	Ulu. 13-10	
SC:	8-7, 8th place (tie)	
D6	at The Citadel	
D۵	at Eurman	

	at the chader		0111
D8	at Furman	L	50-51
	Hampden-Sydney	L	36-37

Virginia Tech

Western Maryland w 75-49 Virginia W 51-33 Wake Forest L 52-61 W J7 Randolph-Macon 68-35 VMI W 53-39 at Virginia Tech L 41-59 at Washington & Lee L 49-51 J17 at Richmond \٨/ 50-47 W 50-34 The Citadel George Washington L 40-65 F5 Duke L 36-45 Virginia Tech W 46-42 North Carolina L 61-63 at Boston University L 61-71 w at American Inter. 61-35 w F24 Washington & Lee 71-47 W 53-52 at VMI F28 Richmond W 52-47 vs.Wake Forest1 W 61-56 vs. North Carolina St.1 L 52-73 1-Southern Conference Tournament, Durham, NC 1948-49 Record: 24-10 SC: 10-3, 2nd place Langley Field w 80-29 **Quantico Marines** W 55-50 68-46 W Norfolk NAS Milligan W 55-45 at VMI W 77-54 Norfolk Navy Base W 75-46 Wake Forest w 52-47 at Rider W 52-37 at Villanova 1 48-70 W 73-54 at Albright D23 at Seton Hall L 55-59 Towson w 94-31 Georgetown w 69-58 VMI W 75-37 J11 Baltimore w 96-28 at Washington & Lee W 42-39 at Virginia Tech L 52-54 Hampden-Sydney W 67-56 at North Carolina L 61-69 Little Creek w 70-26 W Virginia Tech #17 NC State 62-47 F5 L 52-66 F7 Furman w 73-60 F9 Richmond 61-47 W Roanoke W 77-45 at Quantico Marines L 36-42 w F18 The Citadel 57-39 Washington & Lee W 89-46 at Virginia L 44-58 W F26 at Richmond 82-53 vs. Davidson¹ W 54-50 vs. Geo. Washington1 (3ot) L 74-78 M7 vs. Xavier² 1 65-82 M9 vs. LaSalle² L 51-63 1-Southern Conference Tournament, Durham, NC; 2-Cincinnati Invitational Tournament, Cincinnati, OH 1949-50 Record: 23-9 SC: 12-4, 2nd place (tie) 69-53 D6 at Colby W Pensacola W 72-52 D10 Quantico Marines w 72-51 W Randolph-Macon 73-46 D16 at John Carroll L 54-64 at Akron W 53-49 at Bowling Green L 58-74 D30 at Seton Hall W 65-47 at Siena L 50-57 w at Wake Forest 48-34 Washington & Lee w 80-56 J10 at Maryland W 56-52 J12 at #9 NC State 58-72 Wake Forest L 49-61 at VMI W/ 68-43 Hampden-Sydney (ot) W 70-67 121 w Maryland 64-56 George Washington 58-50 W F4 at Richmond W 50-47 #8 North Carolina St. 54-50 F7 W

		Contraction of the second			1000
	F21 F25 M 3 M17 1-Sou ham, nati,	North Carolina at Washington & Lee VMI at Virginia Tech at Roanoke Richmond vs. North Carolina ¹ at Duke ¹ Virginia Cincinnati ² Charleston (WV) ² uthern Conference Tou. NC; 2-Cincinnati Garden	W W W W W W arnal	L L L	76-58 44-80 68-59 ent, Dur-
-	Recc SC: 1 D2 D6 D9 D11 D14 D19 D20 D21 D22 J6 J8 J17 J17 J20 F2 F3 F6 F9 F10 F13 F17 F19 F20 F24 M3 M6 M7 	Virginia Maryland at Virginia Tech at VMI at Richmond vs. West Virginia ² vs. Duke ² at Georgetown Villanova w York, NY (Madison Su uthern Conference To			50-72 74-57 73-65 64-46 64-46 88-78 54-61 62-66 87-67 78-48 55-50 77-82 76-43 76-43 76-43 76-58 88-67 69-71 75-68 88-67 69-71 75-98 75-987 <i>Garden,;</i>
-	1955 Recco SC: 1 D3 D12 D19 D20 J17 J12 J14 J19 F5 F7 F16 F19 F23 F29 M6 1-Soo	, NC (Reynolds Coliseur 1-52 ord: 15-13 0-6, 8th place at New York Univ. at Seton Hall Randolph-Macon Charleston (WV) at Maryland VMI at Cincinnati at West Virginia at Pittsburgh Virginia Wake Forest Hampden-Sydney at NC State #15 Louisville at Washington & Lee Richmond Virginia Tech NC State at Duke George Washington Washington & Lee Maryland at Virginia Tech at VMI at Richmond at Virginia at Virginia at Virginia to Kee Maryland at Virginia to Kee Virginia to Kee Virginia to Kee Virginia to Kee Virginia to Kee Virginia to Kee Virginia to Kee Virginia to Kee Virginia to Kee Virgin			61-45 94-46 53-54 80-53 61-71 66-87 48-63 70-59 97-75 75-69 46-82 65-93 84-82 85-79 70-61 62-68 68-74 89-75 71-66 86-71 61-80 87-85 76-82 64-77

ISTORY

-	1952-53 Record: 10-13 SC: 6-13, 12th place D3 at Geo.Washington L 79-90 D4 at Maryland L 61-64 at Washington & Lee W 87-62 D13 at Virginia W 87-71 D17 West Virginia (ot) L100-101 WinSalem Bullets at 82-63 at Clemson L 71-81 J3 at Furman L 78-85 Hampden-Sydney W 74-65 VMI W 88-64 J13 #8 North Carolina St. L 58-62 J17 at Richmond L 78-82 Virginia Tech W 91-74 at VMI W 88-54 F7 at #15 NC State L71-101 F10 vs.Wake Forest ¹ L 76-78 F14 Virginia W 105-84 F17 Maryland L 57-79 F19 #18 Duke (ot) W 85-82 F21 Washington & Lee W 94-73 at Virginia Tech L 74-75 George Washington L 63-70 F28 Richmond L 70-76 <i>I-Norfolk, VA</i> L	
-	1953-54 Record: 9-14 SC: 6-5, 5th place at Hampden-Sydney W 78-58 Ba Maryland L 54-69 at North Carolina L 61-71 D12 at Duke L44-109 George Washington L 53-65 J1 at Seton Hall W 57-55 Clemson L 72-75 Hampden-Sydney W 78-76 VMI W 71-67 J16 at Richmond L 73-85 Virginia Tech W 82-66 F2 at VC State L 70-80 F6 at Washington & Lee W 73-58 F8 at Virginia Tech W 66-52 at W19 NC State L 48-65 F13 at #19 NC State L 48-65 F20 Washington & Lee W 68-54 F20 Washington & Lee W 68-54 F20 Wask Forest (ot) L 56-57 F25 #11 Maryland L 53-74 F27 at Richmond L 63-88 M4 tWest Virginia ¹ L 69-84 1-Southern Conference Tournament, Mo	
-	1954-55 Record: 11-14 SC: 7-5, 6th place D1 North Carolina State L97-111 D4 at Furman W 103-101 D6 at Tennessee L 79-91 Hampden-Sydney W 108-76 North Carolina W 79-76 D17 at Seton Hall L89-109 D28 vs. Boston Univ. ¹ W 84-74 D29 vs.#9 Geo.Wash. ¹ L 73-87 vs. Virginia Tech ¹ W 82-67 J3 at Vanderbilt L 61-86 J5 at Navy L 56-77 Washington & Lee W 78-73 at #8 Geo.Wash. L 65-79 J15 at #13 Richmond L 71-92 at Virginia Tech W 85-68 F5<#12 Maryland	

PREVIEW

STAFF

MEDIN

64-50

W

W&M BASKETBALL

THE TRIBE

HISTORY

122		

R.	A DEFINITION		ISTOR	77
-	ALL DE LEVEN		BIUD	
í.	49.5488		121	
Recc SC: ' D8 D28 D29 D30 J2 J3 J9 J14 J21 F4 F13 F20 F22 F25 M1 1-U/ VA; Rich	at Virginia Tech at VMI at #3 NC State at Davidson at Furman at #12 North Carolina VMI West Virginia ² at George Washington at Washington & Lee	L W W W W W W U W U U W U U U W U U U U	79-74 88-97 77-67 79-77 62-79 2-Norfolk,	
Recc SC: N300 D1 D3 D6 D8 D11 D15 D27 D28 D29 J1 J2 J5 J8 J12 J14 J12 J5 J8 F14 F16 F14 F16 F14 F12 F25 F14 F12 F14 F14 F14 F14 F14 F14 F14 F14 F14 F14	ord: 9-18 7-11, 6th place The Citadel Hampden-Sydney The Citadel at Washington & Lee George Washington at Furman at Villanova vs. Lafayette ¹ vs. Oulmbia ¹ vs. Davidson ¹ at #12 Tennessee at #9 Vanderbilt at Davidson #2 North Carolina at Richmond #15 West Virginia ² Virginia Tech Davidson Furman at Geo. Washington VMI at Virginia Tech at WI Washington & Lee at #11 West Virginia Richmond ws. Virginia Tech 3 Anvitational, Richmond, 3-Southern Conference mond, VA (Richmond Are	L L U U U U U U U U U U U U U U U U U U	89-85 66-69 73-81 72-85 78-93 72-85 78-93 72-63 88-81 65-80 80-67 61-71 55-68 72-81 72-70 77-86 72-81 72-70 77-86 83-94 65-58 83-94 65-58 53-80 57-80 73-82 57-80 73-82 57-64 <i>Poilone</i>	
Rec SC: D4 D13 D30 J11 F1 F8	57-58 ord: 15-14 9-9, 5th place Virginia at Pennsylvania George Washington at The Citadel at The Citadel at the Citadel at #8 West Virginia' at Evansville at Murray State at Murray State at Tennessee at #3 North Carolina at Richmond Davidson at George Washington Virginia Tech at Furman at Davidson Hampden-Sydney vs. Navy ² at #1 West Virginia	W W W	73-69 70-86 71-60 60-75 63-85 52-68 65-83 76-66 62-84 63-79 72-66 75-61 80-91 75-61 80-91 75-87 72-53 85-59 90-78 68-82	

12

at VMI W 79-61 at Washington & Lee W 86-84 F17 Furman W 87-46 F21 Washington & Lee W 88-72 VMI W 96-78 at Virginia Tech L 68-72 M1 Richmond (3ot) L 67-79 M6 vs. Virginia Tech ³ W 79-61 M7 vs. George Washington ³ W 57-56 M8 vs. #2 West Virginia ³ L 58-74 1-Logan, WV; 2-Norfolk, VA; 3-Southern Conference Tournament, Richmond, VA	
(Richmond Arena) 1958-59 Record: 13-11 SC: 7-7,4th place at Virginia L 74-85 at Washington & Lee W 63-60 George Washington W 57-52 Hampden-Sydney W 59-46 D15 VMI W 82-69 Davidson W 72-56 at Louisiana Tech ¹ L 49-63 at North Texas W 82-77 at Murray State W 64-62 J3 at Furman L 70-78 at Davidson W 59-57 J10 Richmond W 83-65 at Charleston (WV) L 67-75 J13 at #10 West Virginia L 76-88 Virginia Tech L 68-74 at VVII W 86-60 at Geo.Washington L 68-87 F9 Furman L 70-71 Washington & Lee 87-69 F21 at Richmond L 66-71 F26 at Richmond L 66-71 F26 at Richmond L 66-71 F26 at Richmond L 68-74 F27 stuth Classic, Shreveport, LA; 2-6	
1959-60 Record: 15-11 SC: 10-5, 3rd place Virginia W at VMI W D5 at Tennessee W D11 vs. Duquesnel L D11 vs. Duquesnel L D28 vs. Lafayette ² L D30 at Richmond ² L D30 at Richmond ² L D30 at Richmond ² L J9 at Richmond ² L J11 at #3 West Virginia L J12 at Pittsburgh L J13 at West Virginia ³ W J14 west Virginia ³ W J13 at #3 West Virginia ³ W J14 at #3 West Virginia ³ W J14 at #3 West Virginia ³ W J0 #4 West Virginia ³ W J14 at #3 West Virginia ³ W J14 at #3 West Virginia ³ W J0 #4 West Virginia ³ W J0 #4 West Virginia ⁴ S9-75 Virginia Tech L George Washington W J15 at Furman L	
1960-61 Record: 14-10 SC: 9-6, 4th place Hampden-Sydney W 113-75 D3 at West Virginia (ot) L 72-74 D5 at Tennessee (ot) L 76-83 VMI W 66-58 George Washington W 61-57 Davidson W 54-49 at Virginia W 80-50	

	AND DESCRIPTION	and the second second
D30 at Richmond ¹ J3 at Furman at Davidson J7 at Richmond J8 West Virginia Tech J28 West Virginia ² F1 Furman F8 at Navy George Washington at VMI K K25 Richmond M2 vs. Furman ³ (3ot)	Tournament,	1963-64 Record: 9-1 SC: 5-9, 7th D3 Hampi D6 at VMI D14 Furma D18 at Wes D20 at Arks D21 vs. UTE D27 vs. E.K D28 at E.Te J4 at Furr J6 at The J11 at Rich J13 East CG J16 Virgini F1 The Ci F4 #5 Dav F6 at Geo F8 Virgini F10 at Virgi
Record: 7-17 SC: 5-11, 8th place (tie) D2 at West Virginia at The Citadel D6 at Georgia Tech George Washington M D12 Virginia M D15 East Carolina M D2a at Texas Tech M D29 vs. Texas' J2 J2 at Furman at Davidson at Davidson M J2 at Furman M at Cladel M Virginia Tech at VMI J31 Furman M Davidson at Memphis State at Loyola F10 F10 at Navy at Virginia Tech at George Washington F24 Richmond F24 Richmond M 1-Lubbock, TX; 2-Norfolk, VA 1962-63 Record: 15-9 SC: 10-5, 3rd place D1 at Geo. Washington D4 Hampden-Sydney D14 at Virginia Tech (ot) D15 vs. Boston College' D17 Furman D28 vs.Lehigh² D17 surgina Tech J3 at Furman D29	/A; 3-Norfolk, Tournament,	F15 at VMI F19 Georg F22 Richm F27 vs.Wei <i>1-Arkansas</i> <i>Ark.; 2-Wata</i> <i>Tenn.; 3-No</i> <i>ence Tourn</i> <i>lotte Coliset</i> 1964-65 Record: 12 SC: 6-8, 6th D1 at Virg D3 Hamp D5 East G D8 Georg D11 Furma D14 at Wes D17 VMI D21 at Geo D29 at Texa D30 vs.TCL J2 at Dav J5 The Ci J9 at Geo J12 Virgini J16 at Rich J31 at East F1 at Furr F3 at The F10 at VMI F13 Pittsbu F16 at Virg F27 vs.Wei <i>1-Sun Carni</i> <i>lotte; 3-No</i> <i>Tournamen</i> <i>seum</i>) 1965-66 Record: 13 SC: 8-3, 3rd D1 Virgini D4 at Nor D5 Hamp D18 at Geo D27 vs.Eas D28 at Detu J1 at Datu J1 at Datu J1 at Any F16 at Virgini D4 at Nor D5 Hamp D18 at Geo D27 vs.Eas D28 at Detu J1 at Tour S1 at Thor F2 at The C1 at Virgini J1 at Datu J15 Richm J2 at The C1 at Virgini J3 at Thor F2 at The C1 at Virgini J3 at Flor F2 at Mia F5 East C3 F7 The Ci

YEAR-BY-YEAR RESULTS

6.534

1963-64		
Record: 9-13		
SC: 5-9, 7th place		
D3 Hampden-Sydney	W	81-49
D6 at VMI	W	56-51
D14 Furman	W	67-60
D18 at West Virginia		L 73-78
D20 at Arkansas State ¹ (ot)	W	73-71
D21 vs.UTEP1		L 51-61
D27 vs. E. Kentucky ² (ot)		L 55-61
D28 at E. Tennessee St ²	w	69-55
	W	
	vv	66-60
J6 at The Citadel		L 60-63
J11 at Richmond		L 52-53
J13 East Carolina	W	64-47
J16 Virginia Tech		L 66-73
F1 The Citadel		L 67-80
F4 #5 Davidson ³		L84-111
F6 at Geo. Washington		L 77-81
F8 Virginia		L 54-56
F10 at Virginia Tech (2ot)		L 86-90
F15 at VMI		L 65-70
F19 George Washington	w	82-67
F22 Richmond	W	84-53
F27 vs.West Virginia ^₄		L 73-85
1-Arkansas State Tourname		
Ark.; 2-Watauga Invitationa	l, Jo	hnson City,
Tenn.; 3-Norfolk, Va.; 4-Sou	ithe	ern Confer-
ence Tournament. Charlott	e, I	N.C. (Char-
lotte Coliseum)		
1964-65 Record: 12-13 SC: 6-8, 6th place		1 58-72
Record: 12-13 SC: 6-8, 6th place D1 at Virginia D3 Hampden-Sydney D5 East Carolina D8 George Washington D11 Furman (ot) D14 at West Virginia D17 VMI D21 at Georgia Tech D29 at Texas Western' D30 vs. TCU'	w w w	L 58-72 98-70 86-72 54-44 L 64-65 L 63-72 66-63 L 73-91 L 50-56 L 71-76 L 57-77
Record: 12-13 SC: 6-8, 6th place D1 at Virginia D3 Hampden-Sydney D5 East Carolina D8 George Washington D11 Furman (ot) D14 at West Virginia D17 VMI D21 at Georgia Tech D29 at Texas Western ¹ D30 vs.TCU ¹ J2 at Davidson ²	W	98-70 86-72 54-44 L 64-65 L 63-72 66-63 L 73-91 L 50-56 L 71-76 L 57-77
Record: 12-13 SC: 6-8, 6th place D1 at Virginia D3 Hampden-Sydney D5 East Carolina D8 George Washington D11 Furman (ot) D14 at West Virginia D17 VMI D21 at Georgia Tech D29 at Texas Western ¹ D30 vs. TCU ¹ J2 at Davidson ² J5 The Citadel	W	98-70 86-72 54-44 L 64-65 L 63-72 66-63 L 73-91 L 50-56 L 71-76 L 57-77 L 64-70
Record: 12-13 SC: 6-8, 6th place D1 at Virginia D3 Hampden-Sydney D5 East Carolina D8 George Washington D11 Furman (ot) D14 at West Virginia D17 VMI D21 at Georgia Tech D29 at Texas Western ¹ D30 vs.TCU ¹ J2 at Davidson ² J5 The Citadel J9 at Geo. Washington	W	98-70 86-72 54-44 L 64-65 L 63-72 66-63 L 73-91 L 50-56 L 71-76 L 57-77 L 64-70 L 50-56
Record: 12-13 SC: 6-8, 6th place D1 at Virginia D3 Hampden-Sydney D5 East Carolina D8 George Washington D11 Furman (ot) D14 at West Virginia D17 VMI D29 at Georgia Tech D30 vs.TCU ¹ J2 at Davidson ² J5 The Citadel J9 at Geo.Washington J12 Virginia Tech	w	98-70 86-72 54-44 L 64-65 L 63-72 66-63 L 73-91 L 50-56 L 71-76 L 57-77 L 64-70 L 50-56 L 75-89
Record: 12-13 SC: 6-8, 6th place D1 at Virginia D3 Hampden-Sydney D5 East Carolina D8 George Washington D11 Furman (ot) D14 at West Virginia D17 VMI D21 at Georgia Tech D29 at Texas Western ¹ D30 vs. TCU ¹ J2 at Davidson ² J5 The Citadel J9 at Geo.Washington J12 Virginia Tech J16 at Richmond	w w w	98-70 86-72 54-44 L 64-65 L 63-72 66-63 L 73-91 L 50-56 L 71-76 L 57-77 L 64-70 L 50-56 L 75-89 61-59
Record: 12-13 SC: 6-8, 6th place D1 at Virginia D3 Hampden-Sydney D5 East Carolina D8 George Washington D11 Furman (ot) D14 at West Virginia D17 VMI D21 at Georgia Tech D29 at Texas Western ¹ D30 vs. TCU ¹ J2 at Davidson ² J5 The Citadel J9 at Geo. Washington J12 Virginia Tech J16 at Richmond J31 at East Carolina ³	wwwwwwwwwwww	98-70 86-72 54-44 L 64-65 L 63-72 66-63 L 73-91 L 50-56 L 71-76 L 57-77 L 64-70 L 50-56 L 75-89 61-59 61-58
Record: 12-13 SC: 6-8, 6th place D1 at Virginia D3 Hampden-Sydney D5 East Carolina D8 George Washington D11 Furman (ot) D14 at West Virginia D17 VMI D21 at Georgia Tech D29 at Texas Western ¹ D30 vs.TCU ¹ J2 at Davidson ² J5 The Citadel J9 at Geo. Washington J12 Virginia Tech J16 at Richmond J31 at Eurman	w w w w w w	98-70 86-72 54-44 L 64-65 L 63-72 66-63 L 73-91 L 50-56 L 71-76 L 64-70 L 50-56 L 50-56 L 75-89 61-58 68-64
Record: 12-13 SC: 6-8, 6th place D1 at Virginia D3 Hampden-Sydney D5 East Carolina D8 George Washington D11 Furman (ot) D14 at West Virginia D17 VMI D21 at Georgia Tech D29 at Texas Western ¹ D30 vs.TCU ¹ J2 at Davidson ² J5 The Citadel J9 at Geo.Washington J12 Virginia Tech J16 at Richmond J31 at East Carolina ³ F1 at Furman F3 at The Citadel	wwwwwwwwwwww	98-70 86-72 54-44 L 64-65 L 63-72 66-63 L 73-91 L 50-56 L 71-76 L 57-77 L 64-70 L 50-56 L 75-89 61-58 68-64 79-70
Record: 12-13 SC: 6-8, 6th place D1 at Virginia D3 Hampden-Sydney D5 East Carolina D8 George Washington D11 Furman (ot) D14 at West Virginia D17 VMI D21 at Georgia Tech D20 at Texas Western ¹ D30 vs. TCU ¹ J2 J2 at Davidson ² J5 The Citadel J9 at Geo.Washington J12 Virginia Tech J16 at Richmond J31 at East Carolina ³ F1 at The Citadel F10 at VMI	w w w w w w w w w w	98-70 86-72 54-44 L 64-65 L 63-72 66-63 L 73-91 L 50-56 L 71-76 L 64-70 L 50-56 L 50-56 L 75-89 61-58 68-64
Record: 12-13 SC: 6-8, 6th place D1 at Virginia D3 Hampden-Sydney D5 East Carolina D8 George Washington D11 Furman (ot) D14 at West Virginia D17 VMI D21 at Georgia Tech D20 at Texas Western ¹ D30 vs. TCU ¹ J2 J2 at Davidson ² J5 The Citadel J9 at Geo.Washington J12 Virginia Tech J16 at Richmond J31 at East Carolina ³ F1 at The Citadel F10 at VMI	w w w w w w	98-70 86-72 54-44 L 64-65 L 63-72 66-63 L 73-91 L 50-56 L 71-76 L 57-77 L 64-70 L 50-56 L 75-89 61-58 68-64 79-70
Record: 12-13 SC: 6-8, 6th place D1 at Virginia D3 Hampden-Sydney D5 East Carolina D8 George Washington D11 Furman (ot) D14 at West Virginia D17 VMI D21 at Georgia Tech D29 at Texas Western ¹ D30 vs.TCU ¹ J2 at Davidson ² J5 The Citadel J9 at Geo.Washington J12 Virginia Tech J16 at Richmond J31 at East Carolina ³ F1 at Furman F3 at The Citadel		98-70 86-72 54-44 L 64-65 L 63-72 66-63 L 73-91 L 50-56 L 71-76 L 57-77 L 64-70 L 50-56 L 75-89 61-58 68-64 79-70 L 57-61
Record: 12-13 SC: 6-8, 6th place D1 at Virginia D3 Hampden-Sydney D5 East Carolina D8 George Washington D11 Furman (ot) D14 at West Virginia D17 VII D21 at Georgia Tech D29 at Texas Western ¹ D30 vs.TCU ¹ J2 at Davidson ² J5 The Citadel J9 at Geo.Washington J12 Virginia Tech J13 at East Carolina ³ F1 at Furman F3 at The Citadel J14 At East Carolina ³ J3 at The Citadel J31 at East Carolina ³ F1 at VMI F13 Pittsburgh	*** *** **** ****	98-70 86-72 54-44 L 64-65 L 63-72 66-63 L 73-91 L 50-56 L 71-76 L 57-77 L 64-70 L 50-56 L 75-89 61-58 68-64 79-70 L 57-61 63-61
Record: 12-13SC: 6-8, 6th placeD1at VirginiaD3Hampden-SydneyD5East CarolinaD8George WashingtonD11Furman (ot)D14 at West VirginiaD17 VMID21 at Georgia TechD29 at Texas Western¹D30 vs.TCU¹J2at Davidson²J5The CitadelJ9J16 at RichmondJ31 at East Carolina³F1 at FurmanF3F16 at Virginia TechF16F16T16F16at Virginia Tech		98-70 86-72 54-44 L 64-65 L 63-72 66-63 L 73-91 L 50-56 L 71-76 L 64-70 L 50-56 L 75-89 61-59 61-59 61-58 68-64 79-70 L 57-61 63-61 L 57-76
Record: 12-13 SC: 6-8, 6th place D1 at Virginia D3 Hampden-Sydney D5 East Carolina D8 George Washington D11 Furman (ot) D14 at West Virginia D17 VMI D21 at Georgia Tech D29 at Texas Western ¹ D30 vs.TCU ¹ J2 at Davidson ² J5 The Citadel J9 at Geo. Washington J12 Virginia Tech J16 at Richmond J31 at East Carolina ³ F1 at The Citadel F13 Pittsburgh F16 at Virginia Tech F20 Richmond F25 vs.Virginia Tech ⁴	*** **********************************	98-70 86-72 54-44 L 64-65 L 63-72 6-63 L 73-91 L 50-56 L 71-76 L 50-56 L 75-89 61-58 68-64 79-70 L 57-61 63-61 L 57-76 87-77 68-60
Record: 12-13 SC: 6-8, 6th place D1 at Virginia D3 Hampden-Sydney D5 East Carolina D8 George Washington D11 Furman (ot) D14 at West Virginia D17 VMI D21 at Georgia Tech D29 at Texas Western ¹ D30 vs.TCU ¹ J2 at Davidson ² J5 The Citadel J9 at Geo.Washington J12 Virginia Tech J16 at Richmond J31 at East Carolina ³ F1 at Furman F3 at The Citadel F10 at VMI F13 pittsburgh F16 at Virginia Tech F20 wset Virginia Tech F27 vset Virginia Tech ⁴ F27 vset Virginia Tech ⁴	*** **********************************	98-70 86-72 54-44 L 64-65 L 63-72 66-63 L 73-91 L 50-56 L 71-76 L 57-77 L 64-70 L 50-56 L 75-89 61-58 68-64 79-70 L 57-61 63-61 L 57-76 87-77 68-60 70-59 I 67-70
Record: 12-13 SC: 6-8, 6th place D1 at Virginia D3 Hampden-Sydney D5 East Carolina D8 George Washington D11 Furman (ot) D14 at West Virginia D17 VMI D21 at Georgia Tech D29 at Texas Western ¹ D30 vs.TCU ¹ J2 at Davidson ² J5 The Citadel J9 at Geo.Washington J12 Virginia Tech J16 at Richmond J31 at East Carolina ³ F1 at Furman F3 at The Citadel F10 at VMI F13 pittsburgh F16 at Virginia Tech F20 wset Virginia Tech F27 vset Virginia Tech ⁴ F27 vset Virginia Tech ⁴	*** **********************************	98-70 86-72 54-44 L 64-65 L 63-72 66-63 L 73-91 L 50-56 L 71-76 L 57-77 L 64-70 L 50-56 L 75-89 61-58 68-64 79-70 L 57-61 63-61 L 57-76 87-77 68-60 70-59 I 67-70
Record: 12-13 SC: 6-8, 6th place D1 at Virginia D3 Hampden-Sydney D5 East Carolina D8 George Washington D11 Furman (ot) D14 at West Virginia D17 VMI D21 at Georgia Tech D29 at Texas Western ¹ D30 vs.TCU ¹ J2 at Davidson ² J5 The Citadel J9 at Geo.Washington J12 Virginia Tech J16 at Richmond J31 at East Carolina ³ F1 at Furman F3 at The Citadel F10 at VMI F13 pittsburgh F16 at Virginia Tech F20 wichmond F25 vs.The Citadel ⁴ F26 vs.Virginia Tech ⁴ F26 vs.Virginia Tech ⁴ F27 vs.West Virginia ⁴ (2ot) <i>1-Sun Carrival Classic, El Pa</i>	WWWWWWWWWWWWWWWWWWWWWWWWWWWWWWWWWWWWWW	98-70 86-72 54-44 L 64-65 L 63-72 65-63 L 73-91 L 50-56 L 71-76 L 57-77 L 64-70 L 50-56 L 75-89 61-58 68-64 79-70 L 57-76 83-61 L 57-76 87-77 68-60 70-59 L 67-70 TX; 2-Char-
Record: 12-13 SC: 6-8, 6th place D1 at Virginia D3 Hampden-Sydney D5 East Carolina D8 George Washington D11 Furman (ot) D14 at West Virginia D17 VII D21 at Georgia Tech D29 at Texas Western ¹ D30 vs.TCU ¹ J2 J2 at Davidson ² J5 The Citadel J9 at Geo.Washington J12 Virginia Tech J13 at East Carolina ³ F1 at Furman F3 at The Citadel F10 at VMI F13 Pittsburgh F16 at Virginia Tech F20 Richmond F25 vs.The Citadel ⁴ F26 vs.Virginia Tech ⁴ F27 vs.West Virginia' (2ot) <i>I-Sun Carnival Classic, El Pa</i> lotte; <i>I-Souther</i>	WWWWWWWWWWWWWWWWWWWWWWWWWWWWWWWWWWWWWW	98-70 86-72 54-44 L 64-65 L 63-72 66-63 L 73-91 L 50-56 L 71-76 L 57-77 L 64-70 L 50-56 L 75-89 61-58 68-64 79-70 L 57-61 63-61 L 57-76 87-77 68-60 70-59 L 67-70 TX; 2-Char- Conference
Record: 12-13 SC: 6-8, 6th place D1 at Virginia D3 Hampden-Sydney D5 East Carolina D8 George Washington D11 Furman (ot) D14 at West Virginia D17 VMI D21 at Georgia Tech D29 at Texas Western ¹ D30 vs.TCU ¹ J2 at Davidson ² J5 The Citadel J9 at Geo. Washington J12 Virginia Tech J16 at Richmond J13 at East Carolina ³ F1 at Furman F3 at The Citadel F10 at VMI F16 at Virginia Tech F20 Richmond F25 vs.The Citadel ⁴ F26 vs.Virginia Tech ⁴ F27 vs.West Virginia ⁴ (2ot) <i>1-Sun Carnival Classic, El Pa</i> <i>lotte; 3-Norfolk; 4-Souther</i>	WWWWWWWWWWWWWWWWWWWWWWWWWWWWWWWWWWWWWW	98-70 86-72 54-44 L 64-65 L 63-72 66-63 L 73-91 L 50-56 L 71-76 L 57-77 L 64-70 L 50-56 L 75-89 61-58 68-64 79-70 L 57-61 63-61 L 57-76 87-77 68-60 70-59 L 67-70 TX; 2-Char- Conference
Record: 12-13 SC: 6-8, 6th place D1 at Virginia D3 Hampden-Sydney D5 East Carolina D8 George Washington D11 Furman (ot) D14 at West Virginia D17 VII D21 at Georgia Tech D29 at Texas Western ¹ D30 vs.TCU ¹ J2 J2 at Davidson ² J5 The Citadel J9 at Geo.Washington J12 Virginia Tech J13 at East Carolina ³ F1 at Furman F3 at The Citadel F10 at VMI F13 Pittsburgh F16 at Virginia Tech F20 Richmond F25 vs.The Citadel ⁴ F26 vs.Virginia Tech ⁴ F27 vs.West Virginia' (2ot) <i>I-Sun Carnival Classic, El Pa</i> lotte; <i>I-Souther</i>	WWWWWWWWWWWWWWWWWWWWWWWWWWWWWWWWWWWWWW	98-70 86-72 54-44 L 64-65 L 63-72 66-63 L 73-91 L 50-56 L 71-76 L 57-77 L 64-70 L 50-56 L 75-89 61-58 68-64 79-70 L 57-61 63-61 L 57-76 87-77 68-60 70-59 L 67-70 TX; 2-Char- Conference

Record: 13-12	
SC: 8-3, 3rd place	
D1 Virginia	W 93-82
D4 at North Carolina	L 68-82
D6 at Virginia Tech	L 63-95
D11 Furman	W 84-63
D15 Hampden-Sydney	L 68-71
D18 at Geo. Washington	W 79-66
D20 at Jacksonville	L 76-82
D22 at Georgia Tech	L 73-92
D27 vs. East. Kentucky ¹	W 76-64
D28 at Detroit ¹	L 65-80
J1 at Davidson ²	L 59-90
J4 Virginia Tech	L 69-76
J8 at VMI	L 74-89
J15 Richmond	W 71-65
J29 at The Citadel	W 70-65
J31 at Florida Southern	W 69-61
F2 at Miami (FL)	L 66-88
F5 East Carolina ³	W 57-51
F7 The Citadel	W 59-46
F10 George Washington	W 81-52
F12 VMI	W 94-67
F17 St. Francis (PA)	W 67-52

YEAR-BY-YEAR RESULTS

12

F19 at Richmond F24 vs. Furman ⁴ F25 vs. West Virginia ⁴ 1-Motor City Tournament, Do	L 63-76 W 78-73 L 50-64 etroit, MI (Me-
morial Buiĺding); 2-Charlotte 4-Southern Conference Tourn lotte, NC (Charlotte Coliseum	e; 3-Fort Eustis; nament, Char-
1966-67 Record: 14-11 SC: 8-5, 3rd place D1 at Virginia D3 at West Virginia' D5 at Pittsburgh D6 at St. Francis (PA) D9 Florida Southern D13 East Carolina D17 George Washington D22 Jacksonville D27 at Evansville ² D28 vs. New Mexico St ² J4 Virginia Tech J17 at Geo. Washington J11 Hampden-Sydney J14 at Richmond J28 at The Citadel J30 at East Carolina F2 at Virginia Tech F4 The Citadel J30 at East Carolina F2 at Virginia Tech F4 The Citadel F7 VMI F13 at Furman F14 at Davidson F17 at VMI F13 at Seurman F14 at Davidson ³ T-Charleston, WV (Charlestst ter); 2-Evansville Invitation IN; 3-Southern Conference Charlotte, NC	L 65-80 L 67-73 W 72-68 W 72-67 W 75-69 W 82-63 W 74-72 L 49-62 C 49-62 W 74-72 L 49-62 W 74-72 L 49-62 U 85-74 W 100-78 L 77-85 W 84-72 L 79-84 W 91-57 W 64-57 L 85-92 W 74-71 L 65-78 W 79-69 W 76-66 L 65-78 on Civic Cen- ial, Evansville, Tournament,
1967-68 Record: 6-18 SC: 4-10, 8th place D2 at West Virginia D9 George Washington D13 at NC State D15 at #8 Davidson D18 at Wake Forest D20 VMI D28 at Connecticut ¹ D29 vs. Massachusetts ¹ J2 Jacksonville J4 Pittsburgh J6 Loyola (LA) J8 at Virginia Tech J10 East Carolina J13 Richmond (ot) J29 at West Virginia ² J30 at George Washington F3 The Citadel F5 at VMI F10 at East Carolina F17 Virginia Tech ³ (ot) F21 at The Citadel F24 at Richmond F29 vs. Davidson ⁴	L 66-83 W 96-76 L 73-88 L 75-81 L79-108 W 96-82 L 49-51 L 86-92 L 69-71 W 79-65 W 97-74 L 70-90 L 70-71 W 98-92 L 70-88 L 70-88 L 76-80 L 75-84 L 62-68 U 75-94 L 62-68 L 75-94 L 62-68 L 75-94 L 62-68 L 75-94 L 62-68 L 75-94 L 62-68 L 75-94 L 63-71 K 91-76 L 72-78 L 73-84 L 73-84 L 63-107

L 74-89

L 62-68 L 66-77

L 71-82

L 58-98

L 72-83

L62-106

L 68-81 82-76 74-71 w

L 60-75

L 71-75

W

W 73-56

nament, Charlotte, NC

D3 at Pittsburgh D11 East Carolina¹

D17 Wake Forest²

D21 vs. Richmond³

D26 Baylor⁴ D27 Delaware⁴ D28 Air Force⁴

J4

J6

J9

D20 vs. Virginia Tech³

Virginia Tech²

West Virginia²

The Citadel¹

D14 at Geo. Washington

1968-69 Record: 6-20 SC: 3-8, 7th place D2 at West Virginia

1-Basketball Classic, Storrs, CT (Field House); 2-Charleston, WV (Charleston Civic Center); 3-Fort Eustis; 4-Southern Conference Tour-

3 38 1 3 6	R (17. 3)
 J11 at East Carolina J13 at Virginia Tech J15 George Washington¹ J18 at Richmond J30 at VMI F1 at Furman F3 at The Citadel F5 at Jacksonville F8 Georgetown² (20t) F11 Old Dominion F15 VMI¹ F22 Richmond¹ F27 vs. East Carolina⁵ 1-BG; 2-Fort Eustis; 3-Big Salem, VA; 4-East Carolina ville, NC; 5-Southern Conf ment, Charlotte, NC 	Classic, Gree
1969-70 Record: 11-16 SC: 5-7, 5th place D1 North Carolina State D3 at West Virginia D6 at Virginia Tech D9 at Georgetown D11 Richmond D13 at Duke D16 George Washington D18 vs. Virginia Tech ¹ D19 vs. Virginia Tech ¹ D19 vs. Virginia ¹ D30 at Geo. Washington J3 West Virginia ² J6 Pittsburgh J10 Virginia Tech J26 Furman J29 Virginia (ot) J31 at The Citadel F1 at #15 Davidson F7 East Carolina F10 at VMI F12 The Citadel F14 VMI F16 Old Dominion F18 at East Carolina F21 at Richmond F26 vs. Furman ³ vs. #11 Davidson ³ <i>1-Big 5, Hampton, VA; 22</i> (<i>Hampton Coliseum</i>); <i>3-Sot</i> <i>ence Tournament, Charlott</i>	uthern Confe
1970-71 Record: 11-16 SC: 7-3, 2nd place D1 vs. Richmond ¹ D2 vs. Virginia Tech ¹ D3 vs. Richmond ¹ D5 North Carolina D7 Georgetown D12 at The Citadel D14 at Wake Forest D17 at Virginia D19 VMI ² D29 vs.#1 UCLA ³ D30 Duquesne ³ J2 Davidson J4 The Citadel J6 Rice J9 at Richmond J23 East Carolina J28 at Loyola (LA) J30 at Furman (ot) F3 Virginia Tech F6 Navy F8 at Virginia Tech F11 #6 Jacksonville F16 at VMI F20 at East Carolina F27 Richmond vs. VMI ⁴ M5 vs. Richmond ⁴ 1-Big 5 Tournament, Ham 3-Steel Bowl, Pittsburgh, Conference Tournament, Carolina	PA; 4-Southe

-		
-87	1971-72	
-77	Record: 10-17	
-75	SC: 6-4, 3rd place	
-80	D4 Furman	W 110-91
-72	D8 Wake Forest	L 60-75
-78	D11 The Citadel	W 74-67
-95	D15 #19 Virginia	L 62-82
-88 -84	D18 at #14 Jacksonville	L 72-83
-80	D20 at Georgia Tech D22 at Rice	L 71-83 L 76-88
-78	D29 at Stetson ¹	W 94-67
-96	D30 vs. Miami (OH) ¹	L 67-69
-48	J1 at Davidson	L 68-81
nent,	J3 at The Citadel	L 59-68
reen- Irna-		W 73-68
inna-	J22 at East Carolina J25 VMI	L 71-79 W 76-59
	J27 at Georgetown (ot)	L 79-85
	J29 at Virginia Tech	L 65-87
	J31 Cincinnati	L 52-65
0.2	F3 Florida Southern	W 76-67
-93 06	F5 Pittsburgh	W 73-68
-93	F10 Virginia Tech F12 at Duke	L 69-90 L 69-87
-87	F16 at West Virginia	L 71-87
-74	F19 East Carolina	W 67-64
-84	F22 at VMI	L 35-37
-90	F26 Richmond	W 85-62
-79	M2 vs. Richmond ²	W 98-82
-64 -92	M3 at Furman ² 1-Tangerine Bowl Classic,	L 74-93 Winter Park
-86	FL; 2-Southern Conference	
-76	Greenville, SC	. Tournament,
-73		
-92	1972-73	
-87 -87	Record: 10-17	
-60	SC: 5-6, 5th place N25 at Furman	L90-112
-93	N27 Jacksonville	L94-103
-98	D2 at Duke	L 74-98
-74 -74	D6 Wake Forest	L 71-86
-74 -58	D9 at The Citadel D11 at Appalachian State	L 73-82 W 73-71
-80	D13 Virginia Tech	L 77-98
-96	D16 at Virginia	L 80-90
-78	D18 Georgia Tech	W 63-60
-67	D27 at Lehigh	W 77-66
-78 1, VA	D28 at CC of New York J3 Davidson	W 69-53 L88-102
nfer-	J6 Richmond	L 58-65
	J20 at East Carolina	L 68-73
	J25 at Wake Forest	L 79-93
	J27 at Cincinnati	L68-110
	J29 at Virginia Tech J31 VMI	L92-127 W 77-59
-68	F3 at Pittsburgh	L 62-83
-88	F6 The Citadel	W 83-74
-84	F10 at Rutgers	L 78-97
01	F15 West Virginia	W 69-66
-88 -71	F17 East Carolina F20 at VMI	W 80-69 L 64-66
-93	F24 at Richmond	W 66-64
07	vs. The Citadel ¹	W 97-72
-49	vs. Davidson ¹	L 73-76
-90	1-Southern Conference Tou	
-79 -66	mond, VA (Richmond Colise	um)
-54	1973-74	
-77	Record: 9-18	
-69	SC: 5-6, 5th place	
-65	D1 Appalachian State	W 100-63
18 -71	D3 Duke D6 at Wake Forest	L 79-93 L 58-78
-74	D8 at The Citadel	L 56-78 L 65-88
-71	D11 Richmond (ot)	W 73-71
-91	D14 at Baltimore	L 70-79
00	D15 at Navy	W 84-80
-69 -65	D20 at #9 Providence	L75-105
-82	D22 at Fairfield J19 East Carolina	L 57-77 L 67-70
-65	J21 at Davidson	L 65-73
-66	J22 VMI	W 85-68
2-BG;	J26 Furman	L 80-97
hern	J29 Rutgers	L 75-76
C	J31 at Virginia Tech	L 61-80
	F2 #13 Pittsburgh F4 The Citadel	L 62-68 W 64-57
	F6 at VMI	W 67-65
	F9 at East Carolina	L 63-93

HISTORY

F11 Virginia Tech F14 Iona F16 at Old Dominion F18 Virginia F21 at Geo. Washington F23 at Richmond F27 vs. East Carolina ¹ (2ot) M1 vs. Furman ¹ <i>1-Southern Conference Tou</i> <i>mond, VA (Richmond Colised</i>)	L 55-70 rnament, Rich-
1974-75 Record: 16-12 SC: 6-5, 3rd place N30 Pace D2 Haverford D5 George Washington D7 at The Citadel D11 at Virginia D14 Wagner D17 Davidson D21 Wake Forest D30 Columbia J4 Old Dominion J18 at East Carolina J20 St. Mary's J22 at VMI J25 at Furman J28 Virginia Tech F1 at Pittsburgh F3 The Citadel F6 at Richmond F8 at Appalachian State F10 Baltimore F12 at Virginia Tech F15 East Carolina F10 Baltimore F12 at Virginia Tech F15 East Carolina F19 Baltimore F12 at Virginia Tech F15 East Carolina F19 VMI F22 Richmond F26 at Rutgers Davidson ¹ M5 vs. East Carolina ² M6 at Furman ² 1-Southern Conference Tou liamsburg, VA; 2-Souther 2-Souther Tournament	W 67-52 L75-101 L 66-68 W 72-60 L 70-88 W 78-64 W 69-66 L 55-66 urnament, Wil-
1975-76 Record: 15-13 SC: 8-3, 2nd place N29 Appalachian State D1 Eastern Connecticut D4 at Geo.Washington D6 The Citadel D9 at Wake Forest D11 Dickenson J3 Wagner J5 at Iona (ot) J6 at Princeton J10 Washington Coll. J13 at Old Dominion J17 East Carolina J19 Virginia J21 at #20 VMI J24 Furman J28 at Virginia Tech J31 Richmond F3 at East Carolina F5 Old Dominion F1 #18 Virginia Tech F14 at Davidson F16 at The Citadel F19 Pratt F21 at Richmond F25 #3 Rutgers F28 Furman ¹ M3 vs. Richmond ² 1-Southern Conference Tou <i>liamsburg, VA; 2-Souther</i> <i>Tournament, Greenville, SC</i>	
1976-77 Record: 16-14 SC: 7-4, 4th place N29 Christopher Newport D1 Hampden-Sydney D4 The Citadel D8 #11 Wake Forest (ot) D11 at Appalachian State	W 105-51 W 92-67 W 94-61 L 84-90 L 59-68

PREVIEW

STAFF

THE TRIBE

OPPONENTS

2005-06 REVIEW

ISTORY

RECORDS

THE COLLEGE

W&M BASKETBALL

STAFF

Ē
MEDIA

D22 at UC Santa Barbara D23 at #8 UCLA D27 at Hawaii' D28 vs.Illinois' D29 vs.Temple' J8 Appalachian State J10 at Virginia J12 at VMI J15 at Richmond J18 East Carolina J20 Queens J22 at Furman (ot) J24 at The Citadel J26 Princeton J29 Navy J31 at Davidson F2 George Washington F5 Old Dominion F7 at West Virginia ² F10 at East Carolina F12 Davidson F16 #19 VMI F19 Richmond F21 at Old Dominion F26 East Carolina ³ 1-Rainbow Classic, Hono S. Blaisdell Center); 2-CI (Charleston Civic Center); 3- ference Tournament, Willian	harleston, WV Southern Con-
1977-78 Record: 16-10 N25 vs.VCU ¹ N26 vs.5t.Joseph's ¹ N28 Christopher Newport N30 West Virginia D3 Radford D7 #2 North Carolina D9 vs.Cal.St.Fullerton ² D10 vs.Montana ² D29 vs.Rollins ³ J7 East Carolina J10 at Rutgers J14 Richmond J17 at East Carolina J21 American J25 at Davidson J28 at Old Dominion F1 VCU F4 George Mason F7 at Navy F11 James Madison F15 VMI F18 at Richmond F20 #17 Virginia F22 at South Carolina F25 Old Dominion F35 VII F18 at Richmond F20 #17 Virginia F22 at South Carolina F25 Old Dominion 1-Spider Classic, Richmon Center); 2-at Cougar Clas (Marriott Center); 3-Tangerin	$\begin{array}{cccc} W & 72-61 \\ W & 85-56 \\ W & 78-75 \\ W & 67-62 \\ W & 61-60 \\ W & 79-66 \\ L & 56-58 \\ L & 71-79 \\ W & 75-43 \\ W & 77-76 \\ L & 67-73 \\ W & 77-76 \\ L & 54-67 \\ L & 54-67 \\ W & 75-64 \\ d & VA \ (Robins sisc, Provo, UT \\ \end{array}$
1978-79 Record: 9-17 N25 Delaware Valley N27 Christopher Newport N29 at West Virginia D2 East Carolina D9 at Virginia Tech D29 at VCU ¹ D30 vs. Richmond ¹ (ot) J3 Muhlenberg J6 James Madison J10 at Virginia J13 at Richmond J16 Virginia Wesleyan J20 at Old Dominion J24 at VCU J27 South Carolina J30 at East Carolina (2ot) F1 Roanoke F3 Navy F6 at James Madison F8 Davidson (2ot) F10 at American F12 Virginia Tech F14 at #4 North Carolina F17 Richmond	$\begin{array}{cccc} W & 86-64 \\ W & 66-54 \\ L & 39-45 \\ W & 60-54 \\ L & 59-84 \\ L & 59-84 \\ L & 55-66 \\ L & 52-64 \\ W & 80-64 \\ L & 55-56 \\ L & 72-83 \\ W & 67-62 \\ L & 54-62 \\ L & 54-62 \\ L & 59-61 \\ W & 44-43 \\ W & 68-63 \\ L & 57-70 \\ W & 68-63 \\ L & 57-70 \\ W & 68-63 \\ L & 45-61 \\ L & 49-55 \\ L & 60-85 \\ W & 68-64 \\ \end{array}$

HISTORY

13

F21 Virginia F24 Old Dominion 1-TD Invitational Tournament VA (Richmond Coliseum)	L 40-44 L 56-57 t, Richmond,
1979-80 Record: 12-15D1Johns HopkinsVD3Christopher NewportVD5West VirginiaVD6VCUD10D10St. Mary'sVD26at Jacksonville'D27D27vs. Jowa State'D29D29at RoanokeVJ9at South CarolinaJ14J14AmericanJ16J15at Old DominionJ29J26at Old DominionJ29J29at RichmondVF12at NavyJ19RichmondVJ26at Old DominionF2CatholicVF12at NavyF14BluefieldVF12at Old DominionF20at VirginiaF20at VirginiaF26Richmond²Vvs. Old Dominion3	V 68-50 V 63-62 L 54-57 V 104-67 V 88-62 L 43-58 L 55-56 V 69-67 L 67-74 L 72-82 L 48-73 V 82-81 L 48-73 V 82-81 L 55-56 L 51-60 L 51-60 L 51-60 L 51-60 L 58-61 V 83-74 L 56-64 V 101-48 L 49-52 L 55-63 L 59-71
1-Gator Bowl Tourney, Jack (Swisher Gymnasium); 2-ECAC nament, Williamsburg, VA; 3- Tournament, Hampton, VA	sonville, FL South Tour-
1980-81Record: 16-12N29 PaceVD1Christopher NewportD3at VCUD6#7 VirginiaD20 NC WesleyanVJ3at #9 MarylandJ6MillersvilleVJ10at Virginia TechVJ114at RichmondVJ17James MadisonVJ18at George MasonVJ20J21Virginia Tech (3ot)VJ24at Old DominionJ26at George MasonVJ28at Temple1J31NavyVF2at AmericanF4at VMIVF2at James MadisonF11RichmondF11F11RichmondF24VCU (ot)F26St. Mary'sVF28George MasonVRobert Morris2VM6vs. James Madison31-The Palestra; 2-ECAC South ToWilliam shurg, VA (William and 3-ECAC South Tournament, Hardian Statement, Hardian Statem	V 84-56 L 58-77 L 68-88 V 88-63 L 64-69 V 76-52 V 51-43 V 44-42 V 44-42 V 44-42 V 44-42 V 44-42 V 44-42 V 36-29 V 36-29 V 48-46 L 51-76 V 64-45 L 68-80 V 71-60 L 54-69 V 75-63 L 57-63 L 57-64 L 5
1981-82Record: 16-12N27 ElizabethtownWN30 Christopher NewportWD2 VMIWD5 at Virginia TechWD19 NC WesleyanWD29 vs. Auburn'WD30 vs. Davidson'WJ4 at #1 North CarolinaJ6 at East CarolinaJJ9 Lebanon ValleyVJ11 at VCU (ot)J16 at James MadisonJ20 RichmondWJ23 Old Dominion (ot)V	V 71-32 V 84-57 L 60-76 V 69-45 V 58-48 V 46-44 L 40-64 L 40-64 L 58-61 V 75-50 L 62-63 L 44-54 V 70-47

J27 Maryland	L 43-50	198
J30 at Navy (ot)	W 47-46	Reco
F2 at American (ot)	L 64-65	ECA
F4 at George Mason	W 88-68	N28
F6 at Richmond	L 55-60	D1
F8 Virginia Tech	W 66-51	D5
F13 Temple	W 68-59	D8
F17 at Old Dominion	L 45-66	D22
F20 James Madison	L 55-56	D28
F23 VCU	L 63-65	D29
F25 George Mason (ot)	W 53-47	J2
F27 East Carolina	W 80-61	J12
M4 vs. Navy ²	W 79-55	J17
M5 vs. James Madison ²	L 49-64	J19
1-Iron Duke Classic (Durhai South Tournament, Norfolk,	m, NC); 2-ECAC	J21 J23
1982-83 Record: 20-9		J26 J28 J30
ECAC South: 9-0, 1st place Postseason: NIT, 1st round	ł	F2 F6
N29 Christopher Newport D1 Norfolk State	W 72-56	F9 F16
D3 Lock Haven	W 89-52	F18
D7 at West Virginia	L 51-65	F20
D11 at Temple ¹	L 61-62	F23
D30 at Notre Dame	L 60-83	F25
J5 at Maryland	L 51-56	F28
J8 at George Mason	W 47-46	M2
J12 at East Carolina	W 72-51	M7
J15 at Lafayette J17 Wake Forest	W 69-61 W 80-63 W 90-55	M8 1-Co
J19 NC Wesleyan J22 at Old Dominion J26 Richmond	W 56-50 W 76-68	CT (I Tour and
J29 James Madison J31 VCU	W 72-65 L 49-50	198
F2 at Duke	L 71-73	Reco
F5 Loyola	W 79-53	CAA
F9 East Carolina F12 Old Dominion	W 70-54 L 42-43 W 77-65	N23 N26
F16 at VMI	W 77-65	N30
F19 at James Madison	W 60-55	D5
F21 Navy	W 75-55	D20
F23 at Richmond	W 49-47	D27
F26 George Mason	W 79-72	D28
M2 at Delaware	W 70-58	J4
M10 vs. East Carolina ²	W 48-45	J8
M12 vs. James Madison ² M17 at Virginia Tech ³ 1-The Palestra; 2-ECAC Sout	L 38-41 L 79-85	J11 J13 J15
Richmond, VA (Robins Cent Invitational Tournament, Bla	er); 3-National	J18 J20
1983-84 Record: 14-14		J22 J25 J27
ECAC South: 6-4, 2nd plac	e (tie)	J30
N25 NC Wesleyan	W 79-39	F1
N30 Duke	L 68-70	F3
D3 at Old Dominion	L 57-73	F8
D6 at VCU D8 at Virginia D30 Towson	L 38-41 L 41-52 W 63-45	F10 F15
J4 UNC Wilmington J7 at #5 Maryland	L 55-61 L 44-58	F17 F20 F24
J11 at #12 Wake Forest	L 53-80	F26
J14 East Carolina	W 64-48	M1
J18 VMI	W 73-55	1-Kry
J21 at Navy (2ot)	L 55-60	Tour
J23 at Drexel J25 George Mason J28 at Richmond	L 59-60 W 91-79 L 60-69	ter) 198
J30 Delaware F1 Virginia Wesleyan	W 68-65 W 107-73	Reco
F4 James Madison	W 46-44	D1
F6 Lafayette	W 67-57	D4
F9 at UNC Wilmington	W 76-52	D6
F11 at East Carolina	W 67-52	D8
F18 Navy	L 71-73	D20
F22 Old Dominion F25 at George Mason	L 65-71 L 57-64	D20 D29 D30
F29 at James Madison	W 56-47	J3
M3 Richmond	W 83-65	J5
M8 vs.East Carolina ¹	W 47-32	J7
M9 vs.Navy ¹	L 57-67	J10
1-ECAC South Tournament, VA (Convocation Center)	, namsonourg,	J12 J17 J19
		J23

YEAR-BY-YEAR RESULTS

20

1984-85 Record: 16-12	
ECAC South: 9-5, 4th place N28 at Duke	L 60-92
D1 Drexel	W 81-65
D5 Virginia D8 Old Dominion	W 54-53 L 57-62
D22 Christopher Newport D28 vs. Iona ¹	W 85-45 L 55-68
D29 vs. New Hampshire ¹	W 53-45
J2 at Wake Forest J12 at East Carolina	L 47-64 W 67-53
J17 UNC Wilmington J19 Navy	W 79-68 L 59-70
J21 Lafayette	W 58-57
J23 at George Mason J26 Richmond (ot)	W 63-62 L 76-82
J28 at American J30 Delaware	L 62-64 W 72-61
F2 at James Madison	W 78-70
F6 at VMI F9 East Carolina	L 48-50 W 80-71
F16 at Navy	L 60-84
F20 at Old Dominion	L 58-72
F23 George Mason (ot) F25 at UNC Wilmington	W 74-73 W 67-59
F28 James Madison	W 71-60
M2 at Richmond M7 James Madison ²	L 58-68 W 68-61
M8 Navy ² 1-Connecticut Mutual Cla	L 83-89 ssic. Hartford.
CT (Hartford Civic Center);	2-ECAC South
Tournament, Williamsburg, and Mary Hall)	, VA (William
1985-86	
Record: 8-20 CAA: 3-11,6th place (tie)	
N23 at Towson	L 56-66
N26 #6 Duke N30 Drexel	L 61-84 W 57-52
D5 at Maryland D20 Christopher Newport	L 48-77 W 76-55
D27 vs. Georgia ¹	L 44-77
D28 vs. Colorado State ¹ J4 • at Richmond	W 61-39 L 36-52
J8 at Virginia	L 47-67
J11 • UNC Wilmington J13 • East Carolina	L 52-54
J15 Old Dominion J18 • at James Madison	L 44-75 L 58-59
J20 • at George Mason	L 54-67
J25 • Navy	L 68-76
J27 • American J30 at VCU	W 76-63 L 44-60
F1 • #20 Richmond	L 47-67
F3 • George Mason F8 • at UNC Wilmington	L 46-69 W 73-64
F10 • at East Carolina F15 • James Madison	L 47-52 W 53-50
F17 • at Navy	L 51-66
F20 at Old Dominion F24 • at American	L 47-58 L 64-70
F26 at Lafayette M1 at Richmond ²	W 59-54 L 50-61
1-Krystal Classic, Chattanoc	oga, TN; 2-CAA
Tournament, Richmond, VA ter)	(Robins Cen-
1986-87	
Record: 5-22 CAA: 2-12, 8th place	
D1 Bridgewater	W 73-57
D4 VCU D6 at Old Dominion	L 64-73 L 54-56
D8 Miami (OH) D20 Christopher Newport	L 57-60 W 70-55
D29 at Tulsa ¹	L 60-79
D30 vs. Drexel ¹ J3 • Richmond	L 58-60 L 66-68
J5 at #20 Duke J7 Towson	L 46-82 W 65-52
J10 • at UNC Wilmington	L 55-82
J12 • at East Carolina J17 • James Madison	L 52-56 W 71-61
J19 • George Mason J23 • at #18 Navy	L 49-50 L 59-82
323 · αι πτο ινάνγ	L J7-02
INF	

2006-07 WILLIAM AND MARY MEN'S BASKETBALL MEDIA GUIDE

YEAR-BY-YEAR RESULTS

J26 • at American

J28 Old Dominion J31 • at Richmond F2 • at George Ma

12

L 56-83

L 56-60 L 50-70 L 64-70

HISTORY

1994-95

Record: 8-19 CAA: 6-8, 6th place W&M BASKETBALL

PREVIEW

STAFF

HISTORY

MEDIA

 F2 • at George Mason F7 • East Carolina F9 • UNC Wilmington F11 at VMI F14 • at James Madison F16 • Navy F19 at Drexel F23 • American F28 vs. Navy² 1-First Tulsa Classic, Tulsa, Canament, Hampton, VA (Hoseum) 		N24 S N27 I N29 a D2 a D5 a D2 a D5 a D2 a D2 a D2 a D2 a D2 a D2 a D3 0 J J J G J J J J G J J J J J J
1987-88 Record: 10-19 CAA: 5-9, 6th place (tie) N28 Old Dominion N30 at Miami (OH) D4 at Stanford ¹ D5 vs. Texas ¹ D19 Christopher Newport D29 at Georgia Tech ² D30 vs. Villanova ² J2 at Loyola J4 at #9 Duke J7 at Delaware J9 • American J11 VMI J13 • at Navy J16 • James Madison J20 • at George Mason J23 • UNC Wilmington J20 • at George Mason J23 • UNC Wilmington J20 • at East Carolina J30 • Richmond F2 Virginia Wesleyan F4 at Old Dominion F6 • at American (ot) F10 • Navy (ot) F13 • at James Madison F20 • at UNC Wilmington F24 • East Carolina F27 • at Richmond F20 • at UNC Wilmington F24 • East Carolina F27 • at Richmond F20 • at UNC Wilmington F24 • East Carolina F27 • at Richmond F27 • at Richmond F27 • at Richmond F28 • at UNC Wilmington F24 • East Carolina F27 • at Richmond F30 • states Classic, Atlanta, O S-CAA Tournament, Hampto ton Coliseum)	L 59-90 L 57-76 W 84-81 L70-101 L 69-77 L 72-86 W 69-59 W 67-65 W 75-65 L 69-82 L 67-76 W 70-63 L 69-77 W 81-48 L 69-78 L 75-77 L 61-63 L 51-64 W 88-68 L 74-84 W 88-62 L 65-73 W 76-75 L 76-95 ord, CA; 2-Cot- 5A (The Omni);	J17 · J20 · J22 · J24 · J27 · J27 · J31 · F3 · F10 · F11 · F11 · F24 · F17 · F21 · F24 · F17 · F24 · F24 · F24 · F24 · Colise CAA: N29 / D1 · D28 · D28 · D28 · D28 · J2 · CAA: N29 / D1 · Colise CAA: N29 / D1 · Colise COLISA · Colise COLISA · Colise COLISA · Colise COLISA · Colise COLISA · Colise COLISA · Colise COLISA · Colise CAA: N29 / D1 · Colise CAA: N29 / D1 · Colise COLISA · COLISA ·
1988-89 Record: 5-23 CAA: 3-11,7th place N26 Hampden-Sydney (ot) N29 Old Dominion D3 at Virginia Tech D7 Army D10 Delaware D22 Christopher Newport D30 at Stetson (ot) J2 at Central Florida J4 Manhattan J7 · East Carolina J9 · UNC Wilmington J11 at #1 Duke J14 · at American J16 at Towson J18 · Navy J21 · at James Madison J25 · George Mason J28 · at Richmond F1 · at East Carolina F4 · at UNC Wilmington F6 at VMI F8 · American F11 at Davidson F15 · at Navy (ot) F18 · James Madison F25 · Richmond M4 vs. George Mason' 1-CAA Tournament, Hampt ton Coliseum)	$ \begin{array}{c} {\sf L} & 62\mbox{-}70 \\ {\sf L} & 75\mbox{-}96 \\ {\sf L} & 66\mbox{-}78 \\ {\sf L} & 63\mbox{-}81 \\ {\sf W} & 86\mbox{-}63 \\ {\sf L} & 82\mbox{-}91 \\ {\sf L} & 65\mbox{-}69 \\ {\sf W} & 71\mbox{-}53 \\ {\sf L} & 59\mbox{-}75 \\ {\sf L} & 50\mbox{-}71 \\ {\sf L} & 38\mbox{-}100 \\ {\sf L} & 72\mbox{-}90 \\ {\sf L} & 78\mbox{-}98 \\ {\sf W} & 72\mbox{-}59 \\ {\sf L} & 50\mbox{-}87 \\ {\sf L} & 50\mbox{-}69 \\ {\sf L} & 60\mbox{-}76 \\ {\sf L} & 68\mbox{-}73 \\ {\sf W} & 62\mbox{-}58 \\ {\sf L} & 64\mbox{-}66 \\ {\sf L} & 58\mbox{-}86 \\ {\sf W} & 88\mbox{-}69 \\ {\sf L} & 70\mbox{-}73 \\ {\sf L} & 71\mbox{-}92 \\ {\sf L} & 64\mbox{-}91 \\ {\sf L} & 68\mbox{-}76 \\ {\sf L} & 72\mbox{-}75 \\ {\sf H} & 68\mbox{-}76 \\ {\sf L} & 72\mbox{-}75 \\ {\sf H} & 68\mbox{-}76 \\ {\sf L} & 72\mbox{-}75 \\ {\sf H} & 72\mbox{-}75 \\ {\sf H} & 68\mbox{-}76 \\ {\sf L} & 72\mbox{-}75 \\ {\sf H} & 72\mbox{-}75 \\ {\sf H} & 68\mbox{-}76 \\ {\sf H} & 72\mbox{-}75 \\ {\sf H} & 68\mbox{-}76 \\ {\sf H} & 72\mbox{-}75 \\ {\sf H} & 68\mbox{-}76 \\ {\sf H} & 72\mbox{-}75 \\ {\sf H} & 72\mbox{-}75 \\ {\sf H} & 68\mbox{-}76 \\ {\sf H} & 72\mbox{-}75 \\ {\sf H} & 72\mb$	J16 · J19 · J21 · J23 a J26 · J28 · F2 · F4 · V F6 · F23 · F4 · V F6 · F13 · F16 · F20 · F23 · F16 · F23 · F16 · F23 · F16 · F23 · F16 · F23 · F25 a M4 / J · Corr J2·CAA mona 1991 Reco CAA: N22 · V N25 a N30 I D2 I D4 · V D17 a D20 · D 17 a J11 · J15 · J18 ·

1989-90 Record: 6-22 CAA: 2-12, 8th place N24 St. Andrew's N27 Davidson N29 at Old Dominion D2 at Delaware D5 at Army D9 Virginia Tech D20 Christopher Newport D20 Christopher Newport D29 vs. Northwestern ¹ D30 vs. AK-Anchorage ¹ J3 Loyola J6 American J10 James Madison J13 at Navy J17 George Mason J20 at East Carolina J22 #8 Duke J24 UNC Wilmington J27 Richmond J31 at James Madison F3 at American F5 VMI F10 Navy F13 at Wake Forest F15 at George Mason F17 East Carolina F17 e East Carolina F21 at UNC Wilmington F24 at Richmond M3 James Madison ² <i>I-Music City Invitational</i> Nashville, TN (Memorial Tournament, Richmond, W Coliseum)	L78-103 L 85-91 W 71-58 L 64-79 L 65-87 L 59-80 L 80-89 L 64-72 L76-109 L 75-76 L 66-71 L 61-82 L 73-85 L 66-86 L 61-83 L 52-77 L 78-83 W 74-71 W 65-64 L 54-72 L 83-93 Tournament, Gym); 2-CAA	J22 • J J25 • a J29 • E F1 • a F3 M F8 • a F12 • a M7 vs <i>1-Kaua</i> ment, f 1992- Recore CA : 6 D1 at D2 vs J2 Ca J4 H H5 at J20 • a J1 • 0 J20 • a J20 • a
1990-91 Record: 13-15 CAA: 6-8, 5th place (tie) N24 Hampden-Sydney N27 at Davidson N29 Army D1 at Virginia Tech D5 Old Dominion D8 at Manhattan D22 Virginia Wesleyan D28 vs. Rhode Island' D29 vs. Lafayette' J2 at Lehigh J7 at Loyola J9 • at George Mason J12 • Navy J16 • at American J19 • East Carolina (2ot) J21 • UNC Wilmington J23 at VMI J26 • at Richmond J28 • at James Madison F4 Wake Forest F6 • George Mason F4 • Comection F4 • Comec		J30 • 0 F1 at F3 at F6 • A F10 • a F10 • a F12 • F F22 • F F24 • E F27 • a M6 At 1-Lobo Pit); 2- (Richm 1993- Record CAA : 2 N29 LC D1 at D27 vs D28 vs J3 Na J5 at J10 at J15 • L J17 • a J19 • E J22 Vi J24 • a J26 • 0
1991-92 Record: 10-19 CAA: 3-11, 7th place (tie) N22 Virginia Wesleyan N30 Navy (ot) D2 Davidson (ot) D4 UNC Greensboro (ot) D7 Virginia Tech D17 at SMU D21 vs.#24 Charlotte ¹ D22 vs.Portland ¹ D30 at #1 Duke J4 Lehigh J7 at Army J11 • American J15 • George Mason J18 • at Richmond	W 79-62 L 43-78 W 82-77 W 70-69 L 73-79 W 66-60 L 75-83 L 67-78 L 67-78 L 61-97 W 82-65 W 49-43 W 70-66 W 92-77 L 65-82	J30 at F2 • a F5 • f F7 • J F9 VI F12 • a F14 • a F14 • a F19 • h F23 • a F26 • (M5 O 1-Shoo Centre) Richmo

 J22 · James Madison J25 · at UNC Wilmington (J29 · East Carolina F1 · at Old Dominion (ot) F3 · at American F12 · at George Mason F15 · Richmond F18 · VMI F22 · UNC Wilmington F26 · at East Carolina F29 · Old Dominion M2 · at James Madison² 1-Kauai Classic, Kauai, H; ; ment, Richmond, VA (Richmong) 	W W 2-C/		59-66 92-102 98-53 69-84 78-65 54-83 68-76 64-94 75-79 85-94 77-98 53-77 <i>Tourna</i>
 1992-93 Record: 14-13 CAA: 6-8, 4th place (tie) D1 at UNC Greensboro (2 D5 The Citadel (ot) D19 Virginia Wesleyan D22 Shenandoah D28 at New Mexico¹ D29 vs. Northwestern¹ D20 ys. Northwestern¹ D20 at Richmond U23 + UNC Wilmington J23 + UNC Wilmington J25 #15 Virginia Tech F3 at VMI F6 - American F10 - at George Mason F13 - at James Madison F20 - at UNC Wilmington F24 - East Carolina F27 - at Old Dominion M6 American² 1-Lobo Invitational, Albuque Pit): 2-CAA Tournament, Interpret (Richmond Coliseum) 1993-94 		¹ L L L L L L L L L L L L L L L	72-68 81-63 102-74 75-59-64 77-69 78-83 58-53 71-76 92-89 53-54 67-63 84-93 81-65 80-81 66-70 77-62 82-78 66-99 103-185 53-74 80-90 72-78 80-91 72-78
Record: 4-23 CAA: 2-12, 8th place N29 Loyola D1 at #12 Virginia D4 at The Citadel D21 UNC Greensboro D27 vs. Samford ¹ D28 vs. New Hampshire ¹ J3 Navy J5 at Holy Cross J10 at Campbell ² J12 • at James Madison J15 • UNC Wilmington J17 • at Richmond J19 • East Carolina J22 Virginia Tech J24 • at American J26 • George Mason J30 at Loyola F2 • at Old Dominion F5 • Richmond F7 • James Madison F9 VMI F12 • at UNC Wilmington F14 • at East Carolina F19 • American F23 • at George Mason F26 • Old Dominion ³ S Old Dominion ³ <i>1-Shootout Spokane, Spokan</i> <i>Centrel; 2-Fayetteville, NC</i> <i>County Civic Center); 3-CAJ</i> <i>Richmond, VA (Richmond Composite Contention)</i>	(C A To		73-78 82-93 67-78 88-75 62-68 74-80 50-71 63-85 86-82 79-95 84-89 76-83 81-94 72-105 73-105 85-89 77-70 63-80 57-65 70-94 58-83 a (Martin berlanac

	CAA: 6-8, 6th place	
1-)	N26 at Loyola N29 The Citadel D1 at UNC Greensboro D3 at Virginia Tech D20 at New Orleans' D21 vs. Bradley' J3 at Navy J7 Siena J9 • East Carolina J11 at NC State J14 • at American J18 • at George Mason J21 • Old Dominion J24 • at Richmond J26 at VMI J28 • at James Madison F1 • UNC Wilmington F4 • Richmond F8 • James Madison F11 UNLV F15 • American F18 • at East Carolina F18 • at East Carolina F20 • at UNC Wilmington F25 • at Old Dominion F27 • George Mason M4 vs. James Madison ² 1-UNO Classic, New Orlect Tournament, Richmond, M Coliseum)	
eA	1995-96 Record: 10-16 CA: 6-10, 6th place (tie) N25 Loyola N27 at #15 Virginia N29 Marymount D2 #22 Virginia Tech D20 Hampton D29 at Toledo ¹ D30 vs. Air Force ¹ J4 • VCU J6 • at James Madison J10 • at Richmond J13 • American J15 Navy J17 VMI J20 • at UNC Wilmington J24 • at George Mason J27 • Old Dominion J29 • East Carolina J31 • James Madison F3 • Richmond F1 • at XCU F10 • at American F14 • at East Carolina F17 • UNC Wilmington F17 • at VCU F10 • at American F14 • at East Carolina F17 • UNC Wilmington F21 • at Old Dominion F21 • at Old Dominion F26 • George Mason M2 vs. UNC Wilmington ² 1-MVP Classic, Toledo, OH; ment, Richmond, VA (Richm	
n d t,	 1996-97 Record: 12-16 CAA: 8-8, 5th place (tie) N23 UNC Greensboro N25 at Hampton N27 at Stetson N30 The Citadel D2 Catholic D4 #25 Virginia D27 at Arizona State¹ D28 vs. AL-Birmingham¹ J2 • at East Carolina J4 • James Madison J9 at Virginia Tech J11 • at Richmond J13 at Navy J16 • UNC Wilmington J20 • VCU J22 • at George Mason J29 • at UNC Wilmington F1 • at VA Comm. F5 • Old Dominion 	W 69-57 W 67-63 L 68-73 L 71-78 W 78-59 L 64-75 L 57-74 L 58-77 W 64-61 L 46-71 L 72-82 L 63-74 L 53-56 W 69-61 W 61-55 L 67-70 L 63-65 L 50-77 W 80-52
		8

2006-07 WILLIAM AND MARY MEN'S BASKETBALL MEDIA GUIDE

HISTORY

	COLUMN TWO IS NOT
 F8 • Richmond F10 • American F15 • George Mason F19 • at James Madison F22 • at American F24 • East Carolina F28 at VA Comm.² M1 vs. Old Dominion² 1-ASU/Tribune Classic, Tent Fargo Arena); 2-CAA Tour mond, VA (Richmond Colise 	W 57-50 W 64-55 W 89-85 W 82-74 L 67-85 L 58-59 W 77-63 L 62-70 mpe, AZ (Wells rnament, Rich- um)
1997-98 Record: 20-7 CAA: 13-3, 1st place (tie) N15 Stetson N19 at Virginia Tech N29 at UNC Greensboro D1 Hampton D3 at Furman D28 at Wichita State' (ot) D29 vs. Texas Southern' J3 •VCU J7 • American J10 • at East Carolina J12 Navy J14 • at James Madison J17 Centenary J19 • at Richmond J21 • George Mason J24 • Old Dominion J28 • at UNC Wilmington J31 • at American F3 • at Old Dominion F7 • Richmond F11 • James Madison F14 • UNC Wilmington F16 • at George Mason (ot F18 • East Carolina F27 vs. American ² 1-Cessna Classic, Wichita, F nament, Richmond, VA (Resum)	W 74-69 W 72-67 L 66-71 <i>(S; 2-CAA Tour-</i>
1998-99 Record: 8-19 CAA: 3-13,8th place N14 at Virginia Tech N17 Furman N21 Albright N24 at Wake Forest N28 at Hampton N30 at UNC Greensboro D2 at The Citadel (ot) D5 • Richmond D21 vs. Santa Clara' D22 vs. Elon' D28 UNC Greensboro J2 • at George Mason J7 • UNC Wilmington J13 • at American J16 • East Carolina J20 • at James Madison J23 • Old Dominion J25 • at VA Comm. J27 • American J30 • at East Carolina F3 • at UNC Wilmington F13 • at Old Dominion F17 • James Madison F20 • at Richmond F25 vs. American ² <i>1-Stanford Invitational,</i> <i>2-CAA Tournament, Richmamond Coliseum</i>	

1999-00	
Record: 11-17 CAA: 6-10, 6th place (tie) N20 Washington College	W 92-39
N22 Virginia Tech	L 57-59
N26 at Hawaii ¹	L 63-89
N28 vs. Oral Roberts ¹ (ot)	W 82-76
D1 at UNC Wilmington	L 66-76
D4 Hampton	W 67-65
D20 Wofford	W 80-65
D22 Campbell	W 89-70
D29 at Vanderbilt	L 60-81
J2 at #9 Duke	L 55-96
J5 • George Mason (ot)	W 85-82
J8 • at East Carolina	L 62-83
J10 at Winthrop	L 64-71
J12 • at VA Comm.	W 73-65
J15 • at Richmond	L 64-77
J19 • James Madison	L 71-76
J22 • Old Dominion	L 60-74
J29 • at George Mason	L 61-73
J31 at Navy	L 72-80
F5 •VCU	W 85-56
F7 • at American	L 62-77
F9 • East Carolina	W 65-55
F12 • at Old Dominion	L 62-71
F17 • at James Madison	L 64-70
F19 • Richmond	L 60-71
F23 • UNC Wilmington	W 58-53
F26 • American	W 70-60
M3 vs. James Madison ²	L 73-84
1-United Airlines Tip-Off Honolulu, HI (Stan Sherriff	Center); 2-CAA
Tournament, Richmond, V Coliseum)	/A (Richmond
2000-01 Record: 11-17	
CAA: 7-9, 5th place (tie) N17 High Point	W 87-62
N20 at Virginia Tech	W 48-46
N25 Winthrop	L 54-65
N29 at Wofford	L 63-67
D2 The Citadel	W 65-62
D6 • UNC Wilmington	W 74-54
D9 • at American	L 50-54
D22 Navy	L 69-85
D29 at New Mexico ¹	L 60-68
D30 vs. Davidson ¹	L 70-75
J3 • at East Carolina	L 64-82
J6 at Fordham	L 58-70
J10 • at Old Dominion	L 54-74
J13 •VCU	W 65-63
J15 at Hampton	L 63-71
J17 • George Mason	L 64-73
J20 • at Richmond	W 60-57
J24 • James Madison	W 71-58
J27 • at UNC Wilmington	L 50-63
J31 • American	W 51-42
F3 • Richmond	L 49-57
F8 • at VCU	L 59-70
F10 • at George Mason	L 62-84
F12 • at Campbell	W 64-61
F17 • Old Dominion	W 72-62
F21 • at James Madison	L 56-67
F24 • East Carolina	W 63-60
M3 vs. Old Dominion ² (ot) 1-Lobo Invitational, Albu	L 47-53
(The Pit); 2-CAA Tourname VA (Richmond Coliseum)	
2001-02	
Record: 10-19 CAA: 7-11,6th place (tie)	1 55 75
N16 at Texas Tech ¹	L 55-75
N17 vs. Northern Iowa ¹	L 55-76
N20 at High Point	L 57-63
N24 at Char. Southern	W 71-60
N26 at The Citadel	L 62-67
N28 Washington & Lee	W 70-55
N30 at Purdue ²	L 58-75
D2 vs. Akron ²	W 74-62 L75-103
D27 at #6 Maryland J3 • at George Mason J5 • Delaware	L 71-80
J7 • Drexel	W 59-53 L 56-58 W 92-81
J12 •VCU	W 92-81
J16 •UNC Wilmington	L 56-58
J19 •at Hofstra	L 59-68
JIF at HUISUID	L 79-00

J23 · James Madison W 77-59 L 52-68 J26 • at Old Dominion 130 • at Drexel L 61-78 F2 •Towson W 62-45 • at James Madison F4 W 63-58 Hampton L 59-64 F6 F9 • at Towson L 58-61 F13 • at UNC Wilmington L 58-66 W F16 • Hofstra W 61-57 F18 • George Mason 54-51 F20 • at Delaware L 72-82 F23 • Old Dominion L 53-81 F25 • at VA Comm. L 60-68 M1 vs. James Madison³ L 67-78 1-Red Raider Classic, Lubbock, TX (United Spirit Arena); 2-Boilermaker Invitational, West Lafayette, IN (Mackey Arena); 3-CAA Tournament, Richmond, VA (Richmond Coliseum) 2002-03 Record: 12-16 **CAA:** 7-11,8th place N22 Fordham L 76-79 N24 Radford L 63-64 N26 at Liberty L 61-62 N30 at East Carolina L 51-66 60-52 73-66 D7 Virginia Tech D22 Morgan State w W D30 at Campbell w 82-80 J2 Charleston Southern J4 • Towson J8 • Delaware 72-66 W W 74-55 L 72-74 J11 • at Old Dominion L 64-76 115 • at Drexel I 51-67 J18 • VCU (2ot) W 88-83 J22 • Hofstra L 51-66 J25 • at George Mason L 58-67 J29 • at James Madison W 61-59 L 57-91 F1 • at Delaware W F3 at Hampton 64-62 69-53 F5 • Old Dominion W F8 • at Hofstra 79-69 W F12 • at Towson 59-52 W F15 • George Mason F19 • at VA Comm. L 43-60 L 73-93 F22 • Drexel I 62-78 F24 • UNC Wilmington L 48-72 M1 · James Madison W 75-72 M3 • at UNC Wilmington L 49-60 M7 vs. Hofstra¹ L 64-74 1-CAA Tournament, Richmond, VA (Richmond Coliseum) 2003-04 Record: 7-21 CAA: 4-14, 8th place (tie) N23 Liberty W 91-64 N24 at Radford L 86-89 N28 vs. St. Francis (NY) ¹ W 80-60 N29 at George Washington¹ L 57-73 D4 • UNC Wilmington (ot) W D6 • at VCU 67-66 L 60-71 D19 Hampton L 72-79 D23 at Virginia Tech D30 Campbell J3 at #15 Pittsburgh L 54-80 W 82-67 L 55-70 J5 at Virginia L 71-84 J7 • at UNC Wilmington L 59-67 J10 • George Mason L 71-84 J14 • at Towson J17 • Drexel L 67-73 1 76-80 J21 • at Delaware (ot) L 82-93 J24 • at Hofstra L 71-98 J26 • Old Dominion 86-77 W J28 • at James Madison W 99-86 J31 • at George Mason L 62-78 F4 • James Madison F7 • at Drexel 1 76-83 L 72-83 F11 • Delaware L 68-73 F14 • Hofstra L 69-78 F18 • Towson W 74-68 F25 • at Old Dominion L 76-79 F28 • VCU 1 59-74 M5 Towson² I 65-70 1-Red Auerbach Colonial Classic, Washington, DC (Smith Center); 2-CAA Tournament,

YEAR-BY-YEAR RESULTS

2004-05

Record: 8-21			
CAA: 3-15,8th place (tie)			
N19 Hartford1	W	84-71	
N20 Radford1	W	81-76	
N23 at Campbell		L 62-75	
N28 Virginia Tech	w	L 63-80	
D1 Longwood D4 • at Old Dominion		90-60 L 56-69	
D20 at UNC Greensboro		L 56-69 L 62-84	
D22 at #8 Kentucky		L 47-92	
D30 Hampton	w	60-51	
J2 at #4 North Carolina		L66-105	
J5 • Hofstra		L 59-71	
J8 • Delaware		L 59-69	
J12 • at James Madison		L 47-55	
J15 • at Drexel		L 65-91	
J19 • UNC Wilmington		L 49-54	
J22 • VCU (ot)		L 77-79	
J26 • Towson	W	83-65	
J29 • at George Mason		L 62-95	
J31 • at Hofstra		L 51-72	
F2 • Drexel		L 48-60	
F5 • at Delaware		L 47-76	
F9 • at UNC Wilmington		L 72-80	
F12 • George Mason (2ot)	w	L99-104	
F16 • James Madison F19 • Old Dominion		80-54	
F23 • at VCU		L 66-82 L 69-91	
F26 • at Towson	w	57-50	
M4 vs. James Madison2	Ŵ	68-54	
M5 vs.Old Dominion2		L 51-64	
1-W&M Tip-Off Classic, Wil	llian	nsbura, VA	
(W&M Hall); 2-CAA Tourr	nam	ent, Rich-	
mond, VA (Richmond Colise	ım)		
2005-06			
Record: 8-20			
Record: 8-20 CAA: 3-15, 10th place (tie)	w/	90.55	
Record: 8-20 CAA: 3-15, 10th place (tie) N18 Maine1	w	89-55 1 55-67	
Record: 8-20 CAA: 3-15, 10th place (tie) N18 Maine1 N19 Holy Cross1		L 55-67	
Record: 8-20 CAA: 3-15, 10th place (tie) N18 Maine1 N19 Holy Cross1 N22 at Hampton	w	L 55-67 70-60	
Record: 8-20 CAA: 3-15, 10th place (tie) N18 Maine1 N19 Holy Cross1 N22 at Hampton N26 Campbell		L 55-67 70-60 93-79	
Record: 8-20 CAA: 3-15, 10th place (tie) N18 Maine1 N19 Holy Cross1 N22 at Hampton N26 Campbell N28 at Longwood	W W W	L 55-67 70-60 93-79 88-75	
Record: 8-20 CAA: 3-15, 10th place (tie) N18 Maine1 N19 Holy Cross1 N22 at Hampton N26 Campbell N28 at Longwood N30 • UNC Wilmington	W W W	L 55-67 70-60 93-79 88-75 L 66-75	
Record: 8-20 CAA: 3-15, 10th place (tie) N18 Maine1 N19 Holy Cross1 N22 at Hampton N26 Campbell N28 at Longwood	W W W	L 55-67 70-60 93-79 88-75 L 66-75	
Record: 8-20 CAA: 3-15, 10th place (tie) N18 Maine1 N19 Holy Cross1 N22 at Hampton N26 Campbell N28 at Longwood N30 • UNC Wilmington D3 • at Towson	W W W	L 55-67 70-60 93-79 88-75 L 66-75 L 45-76	
Record: 8-20 CAA: 3-15, 10th place (tie) N18 Maine1 N19 Holy Cross1 N22 at Hampton N26 Campbell N28 at Longwood N30 • UNC Wilmington D3 • at Towson D17 at UMBC D21 UNC Greensboro D27 at Virginia Tech	w w w	L 55-67 70-60 93-79 88-75 L 66-75 L 45-76 L 60-64 83-73 L 64-74	
Record: 8-20 CAA: 3-15, 10th place (tie) N18 Maine1 N19 Holy Cross1 N22 at Hampton N26 Campbell N28 at Longwood N30 • UNC Wilmington D3 • at Towson D17 at UMBC D21 UNC Greensboro D27 at Virginia Tech D31 at Richmond	w w w	L 55-67 70-60 93-79 88-75 L 66-75 L 45-76 L 60-64 83-73 L 64-74 L 50-52	
Record: 8-20 CAA: 3-15, 10th place (tie) N18 Maine1 N19 Holy Cross1 N22 at Hampton N26 Campbell N28 at Longwood N30 • UNC Wilmington D3 • at Towson D17 at UMBC D21 UNC Greensboro D27 at Virgnia Tech D31 at Richmond J5 • Drexel	w w w	L 55-67 70-60 93-79 88-75 L 66-75 L 45-76 L 60-64 83-73 L 64-74 L 50-52 L 46-57	
Record: 8-20 CAA: 3-15, 10th place (tie) N18 Maine1 N19 Holy Cross1 N22 at Hampton N26 Campbell N28 at Longwood N30 • UNC Wilmington D3 • at Towson D17 at UMBC D21 UNC Greensboro D27 at Virginia Tech D31 at Richmond J5 • Drexel J7 • at UNC Wilmington	w w	L 55-67 70-60 93-79 88-75 L 66-75 L 45-76 L 60-64 83-73 L 64-74 L 50-52 L 46-57 L 56-63	
Record: 8-20 CAA: 3-15, 10th place (tie) N18 Maine1 N19 Holy Cross1 N22 at Hampton N22 at Hampton N24 at Longwood N30 • UNC Wilmington D3 • at Towson D17 at UMBC D21 UNC Greensboro D27 at Virginia Tech D31 at Richmond J5 • Drexel J7 • at UNC Wilmington J2 • George Mason	** **	L 55-67 70-60 93-79 88-75 L 66-75 L 45-76 L 60-64 83-73 L 64-74 L 50-52 L 46-57 L 56-63 L 46-65	
Record: 8-20 CAA: 3-15, 10th place (tie) N18 Maine1 N19 Holy Cross1 N22 at Hampton N26 Campbell N28 at Longwood N30 • UNC Wilmington D3 • at Towson D17 at UMBC D21 UNC Greensboro D27 at Virginia Tech D31 at Richmond J5 • Drexel J7 • at UNC Wilmington J12 • George Mason J14 • at Georgia State	W W W	L 55-67 70-60 93-79 88-75 L 66-75 L 45-76 L 60-64 83-73 L 64-74 L 50-52 L 46-57 L 56-63 L 46-65 L 46-65 L 70-79	
Record: 8-20 CAA: 3-15, 10th place (tie) N18 Maine1 N19 Holy Cross1 N22 at Hampton N26 Campbell N28 at Longwood N30 • UNC Wilmington D3 • at Towson D17 at UMBC D21 UNC Greensboro D27 at Virginia Tech D31 at Richmond J5 • Drexel J7 • at UNC Wilmington J12 • George Mason J14 • at Georgia State J19 • at VCU	W W W	L 55-67 70-60 93-79 88-75 L 66-75 L 45-76 L 60-64 83-73 L 64-74 L 50-52 L 46-57 L 56-63 L 46-65 L 70-79 L 60-69	
Record: 8-20 CAA: 3-15, 10th place (tie) N18 Maine1 N19 Holy Cross1 N22 at Hampton N26 Campbell N28 at Longwood N30 • UNC Wilmington D3 • at Towson D17 at UMBC D21 UNC Greensboro D27 at Virginia Tech D31 at Richmond J5 • Drexel J7 • at UNC Wilmington J12 • George Mason J14 • at Georgia State J19 • at VCU J21 • Old Dominion	W W W	L 55-67 70-60 93-79 88-75 L 66-75 L 66-75 L 66-75 L 60-64 83-73 L 64-74 L 50-52 L 46-57 L 56-63 L 46-65 L 70-79 L 60-69 L 56-65	
Record: 8-20 CAA: 3-15, 10th place (tie) N18 Maine1 N19 Holy Cross1 N22 at Hampton N26 Campbell N28 at Longwood N30 • UNC Wilmington D3 • at Towson D17 at UMBC D21 UNC Greensboro D27 at Virginia Tech D31 at Richmond J5 • Drexel J7 • at UNC Wilmington J12 • George Mason J14 • at Georgia State J19 • at VCU J21 • Old Dominion J26 • at George Mason	W W W	L 55-67 70-60 93-79 88-75 L 66-75 L 45-76 L 60-64 83-73 L 64-74 L 50-52 L 46-57 L 56-63 L 56-63 L 70-79 L 60-69 L 56-65 L 58-81	
Record: 8-20 CAA: 3-15, 10th place (tie) N18 Maine1 N19 Holy Cross1 N22 at Hampton N26 Campbell N28 at Longwood N30 • UNC Wilmington D3 • at Towson D17 at UMBC D21 UNC Greensboro D27 at Virginia Tech D31 at Richmond J5 • Drexel J7 • at UNC Wilmington J12 • George Mason J14 • at Georgia State J19 • at VCU J21 • Old Dominion J26 • at George Mason J28 • James Madison	w w w	L 55-67 70-60 93-79 88-75 L 66-75 L 45-76 L 60-64 83-73 L 64-74 L 50-52 L 46-57 L 56-63 L 46-65 L 70-79 L 60-69 L 56-65 L 58-81 86-68	
Record: 8-20 CAA: 3-15, 10th place (tie) N18 Maine1 N19 Holy Cross1 N22 at Hampton N22 at Hampton N24 at Longwood N30 • UNC Wilmington D3 • at Towson D17 at UMBC D21 UNC Greensboro D27 at Virginia Tech D31 at Richmond J5 • Drexel J7 • at UNC Wilmington J12 • George Mason J14 • at Georgia State J19 • at VCU J21 • Old Dominion J26 • at George Mason J27 • at Northeastern	w w w	L 55-67 70-60 93-79 88-75 L 66-75 L 45-76 L 60-64 83-73 L 64-74 L 50-52 L 46-57 L 46-65 L 46-65 L 70-79 L 60-69 L 56-65 L 58-81 86-68 L 69-84	
Record: 8-20 CAA: 3-15, 10th place (tie) N18 Maine1 N19 Holy Cross1 N22 at Hampton N26 Campbell N28 at Longwood N30 • UNC Wilmington D3 • at Towson D17 at UMBC D21 UNC Greensboro D27 at Virginia Tech D31 at Richmond J5 • Drexel J7 • at UNC Wilmington J12 • George Mason J14 • at Georgia State J19 • at VCU J21 • Old Dominion J26 • at George Mason J28 • James Madison	w w w	L 55-67 70-60 93-79 88-75 L 66-75 L 45-76 L 60-64 83-73 L 64-74 L 50-52 L 46-57 L 56-63 L 46-65 L 70-79 L 60-69 L 56-65 L 58-81 86-68	
Record: 8-20 CAA: 3-15, 10th place (tie) N18 Maine1 N19 Holy Cross1 N22 at Hampton N26 Campbell N28 at Longwood N30 • UNC Wilmington D3 • at Towson D17 at UMBC D21 UNC Greensboro D21 UNC Greensboro D21 at Richmond J5 • Drexel J7 • at UNC Wilmington J12 • George Mason J14 • at Georgia State J19 • at VCU J21 • Old Dominion J26 • at George Mason J28 • James Madison F2 • at Northeastern F4 • Georgia State	w w w	L 55-67 70-60 93-79 88-75 L 66-75 L 45-76 L 60-64 83-73 L 64-74 L 50-52 L 46-57 L 56-63 L 46-65 L 70-79 L 60-69 L 56-65 L 58-81 86-68 L 69-84 90-73	
Record: 8-20 CAA: 3-15, 10th place (tie) N18 Maine1 N19 Holy Cross1 N22 at Hampton N26 Campbell N28 at Longwood N30 • UNC Wilmington D3 • at Towson D17 at UMBC D21 UNC Greensboro D27 at Virginia Tech D31 at Richmond J5 • Drexel J7 • at UNC Wilmington J12 • George Mason J14 • at Georgia State J19 • at VCU J21 • Old Dominion J26 • at George Mason J28 • James Madison F2 • at Northeastern F4 • Georgia State F9 • at Old Dominion F11 • at James Madison F15 • Delaware (ot)	w w w w w w	L 55-67 70-60 93-79 88-75 L 66-75 L 45-76 L 60-64 83-73 L 64-74 L 56-63 L 46-57 L 56-63 L 46-65 L 70-79 L 56-65 L 58-81 88-68 L 69-84 90-73 L 60-81 72-70 L 52-57	
Record: 8-20 CAA: 3-15, 10th place (tie) N18 Maine1 N19 Holy Cross1 N22 at Hampton N26 Campbell N28 at Longwood N30 • UNC Wilmington D17 at UMBC D21 UNC Greensboro D27 at Virginia Tech D31 at Richmond J5 • Drexel J7 • at UNC Wilmington J12 • George Mason J14 • at Georgia State J19 • at VCU J21 • Old Dominion J26 • at George Mason J28 • James Madison F2 • at Northeastern F4 • Georgia State F9 • at Old Dominion F11 • at James Madison F15 • Delaware (ot) F20 • Hofstra	w w w w w w	L 55-67 70-60 93-79 88-75 L 66-75 L 45-76 L 60-64 83-73 L 64-74 L 50-52 L 46-57 L 56-63 L 46-65 L 70-79 L 60-69 L 56-65 L 58-81 86-68 L 69-84 90-73 L 60-81 72-70	
Record: 8-20 CAA: 3-15, 10th place (tie) N18 Maine1 N19 Holy Cross1 N22 at Hampton N26 Campbell N28 at Longwood N30 · UNC Wilmington D3 · at Towson D17 at UMBC D21 UNC Greensboro D27 at Virginia Tech D31 at Richmond J5 · Drexel J7 · at UNC Wilmington J12 · George Mason J14 · at Georgia State J19 · at VCU J21 · Old Dominion J26 · at George Mason J28 · James Madison F2 · at Northeastern F4 · Georgia State F9 · at Old Dominion F11 · at James Madison F15 · Delaware (ot) F20 · Hofstra F23 · at Drexel		L 55-67 70-60 93-79 88-75 L 66-75 L 45-76 L 60-64 83-73 L 50-64 L 50-52 L 46-57 L 56-63 L 46-65 L 70-79 L 60-69 L 56-65 L 58-81 86-68 L 69-84 90-73 L 60-81 72-70 L 52-57 L 52-57 L 56-61	
Record: 8-20 CAA: 3-15, 10th place (tie) N18 Maine1 N19 Holy Cross1 N22 at Hampton N26 Campbell N28 at Longwood N30 • UNC Wilmington D3 • at Towson D17 at UMBC D21 UNC Greensboro D27 at Virginia Tech D31 at Richmond J5 • Drexel J7 • at UNC Wilmington J12 • George Mason J14 • at Georgia State J19 • at VCU J21 • Old Dominion J26 • at George Mason J27 • at Northeastern F4 • Georgia State F9 • at Old Dominion F15 • Delaware (ot) F20 • Hofstra F23 • at Drexel F25 • VCU		L 55-67 70-60 93-79 88-75 L 66-75 L 45-76 L 60-64 83-73 L 64-74 L 50-52 L 46-57 L 46-65 L 70-79 L 60-69 L 56-65 L 58-81 86-68 L 69-84 90-73 L 60-81 72-70 L 52-57 L 52-57 L 57-82 L 56-61 L 59-77	
Record: 8-20 CAA: 3-15, 10th place (tie) N18 Maine1 N19 Holy Cross1 N22 at Hampton N26 Campbell N28 at Longwood N30 • UNC Wilmington D17 at UMBC D21 UNC Greensboro D21 UNC Greensboro D21 UNC Greensboro D21 at Richmond J5 • Drexel J7 • at UNC Wilmington J12 • George Mason J14 • at Georgia State J19 • at VCU J21 • Old Dominion J26 • at George Mason J28 • James Madison F1 • deorgia State F9 • at Old Dominion F1 • Georgia State F9 • at Old Dominion F11 • at James Madison F15 • Delaware (ot) F20 • Hofstra F23 • at Drexel F25 • VCU M3 vs.VCU 2		L 55-67 70-60 93-79 88-75 L 66-75 L 45-76 L 60-64 83-73 L 64-74 L 50-52 L 46-65 L 56-63 L 46-65 L 50-69 L 56-65 L 58-81 86-68 L 69-84 90-73 L 60-81 72-70 L 52-57 L 57-82 L 59-77 L 59-62	
Record: 8-20 CAA: 3-15, 10th place (tie) N18 Maine1 N19 Holy Cross1 N22 at Hampton N26 Campbell N28 at Longwood N30 • UNC Wilmington D3 • at Towson D17 at UMBC D21 UNC Greensboro D27 at Virginia Tech D31 at Richmond J5 • Drexel J10 • C Greensboro D27 at UNC Wilmington J12 • George Mason J14 • at Georgia State J19 • at VCU J21 • Old Dominion J26 • at George Mason J28 • James Madison F2 • at Northeastern F4 • Georgia State F9 • at Old Dominion F15 • Delaware (ot) F15 • Delaware (ot) F20 • Hofstra F23 • at Drexel F25 • VCU M3 vs. VCU 2	W W W W W	L 55-67 70-60 93-79 88-75 L 66-75 L 45-76 L 60-64 83-73 L 64-74 L 50-52 L 56-63 L 46-57 L 56-63 L 46-65 L 56-65 L 58-81 86-68 L 60-81 72-70 L 52-57 L 52-57 L 57-82 L 56-61 L 59-77 L 59-62 rsburg, VA	
Record: 8-20 CAA: 3-15, 10th place (tie) N18 Maine1 N19 Holy Cross1 N22 at Hampton N26 Campbell N28 at Longwood N30 • UNC Wilmington D3 • at Towson D17 at UMBC D21 UNC Greensboro D27 at Virginia Tech D31 at Richmond J5 • Drexel J7 • at UNC Wilmington J12 • George Mason J14 • at Georgia State J19 • at VCU J21 • Old Dominion J26 • at George Mason J27 • at Northeastern F4 • Georgia State F9 • at Old Dominion F10 • Hofstra F23 • at Drexel F23 • at Drexel F23 • at Drexel F24 • Georgia State F9 • at Old Dominion F15 • Delaware (ot) F20 • Hofstra F25 • VCU M3 vs, VCU 2 1-W&M Tip-Off Classic, Wil (W&M Hall): 2-CAA Tourn	W W W W W	L 55-67 70-60 93-79 88-75 L 66-75 L 45-76 L 60-64 83-73 L 64-74 L 50-52 L 56-63 L 46-57 L 56-63 L 46-65 L 56-65 L 58-81 86-68 L 60-81 72-70 L 52-57 L 52-57 L 57-82 L 56-61 L 59-77 L 59-62 rsburg, VA	
Record: 8-20 CAA: 3-15, 10th place (tie) N18 Maine1 N19 Holy Cross1 N22 at Hampton N26 Campbell N28 at Longwood N30 • UNC Wilmington D3 • at Towson D17 at UMBC D21 UNC Greensboro D27 at Virginia Tech D31 at Richmond J5 • Drexel J10 • C Greensboro D27 at UNC Wilmington J12 • George Mason J14 • at Georgia State J19 • at VCU J21 • Old Dominion J26 • at George Mason J28 • James Madison F2 • at Northeastern F4 • Georgia State F9 • at Old Dominion F15 • Delaware (ot) F15 • Delaware (ot) F20 • Hofstra F23 • at Drexel F25 • VCU M3 vs. VCU 2	W W W W W	L 55-67 70-60 93-79 88-75 L 66-75 L 45-76 L 60-64 83-73 L 64-74 L 50-52 L 56-63 L 46-57 L 56-63 L 46-65 L 56-65 L 58-81 86-68 L 60-81 72-70 L 52-57 L 52-57 L 57-82 L 56-61 L 59-77 L 59-62 rsburg, VA	

STAFF

PREVIEW

IHE TRIBE

HST

THE COLLEGE

84

2006-07 WILLIAM AND MARY MEN'S BASKETBALL MEDIA GUIDE

Richmond, VA (Richmond Coliseum)

ALL-TIME ROSTER 12

18

Addington, Ray	1913
Agee, Joe	1951-52
Akers, Jim	1949-50
Allen, Fred	1950-52
Allesso	1957
Anderson, Bob	1964
Anderson, Ray	1969-71
Andrews, Thomas	1939-41
Andrews, Virgil	1939-41
Andrialis, Robert	1963-65
Appell, Al	1945
Apple, Jim	1988-91
Arbogast, Jack	1975-78
Arizin, Mike	1973-74
Arnold, Shaka	1994-97

Baker, Calvin 2006 Baltimore, Charlie 1936-38 Barnes, Billy 1979-82 Batzel, Mark 1985-88 Becouvarakis, Andy 1954 Becouvarakis, John 1953 Bellamy, Jim 1947 Benjamin, Bob 1948-51 Bergey, Roger 1961-63 Berry, Dave 1953 Betschey, S.L. 1914-15 Blacker, Hutsy 1934-36 Blanc, Henry 1946 Bland, Gary 1981-84 Blenner, Bob 1973 Blocker, Ben 1989-92 Blount, Dave 1973-75 Bock, Tom 1986-89 Boddy, Mark 1984-87 Bond, David 1984-87 Bortoms, Dave 1952, 54-55 Bond, David 1984-87 Bottoms, Dave 1954 Boyd, Bobby 1978-79 Boyd, Bobby 1978-79 Boyd, Bobby 1978-79 Boddy, Mark 1984-87 Bottoms, Dave <t< th=""></t<>
Baltimore, Charlie 1936-38 Barnes, Billy 1979-82 Batzel, Mark 1985-88 Becouvarakis, Andy 1954 Becouvarakis, George 1954 Becouvarakis, John 1953 Belamy, Jim 1947 Benjamin, Bob 1948-51 Bergey, Roger 1961-63 Berry, Dave 1953 Bertschey, S.L. 1914-15 Black, Hutsy 1934-36 Blanc, Henry 1947 Bland, Gary 1981-84 Blenner, Bob 1973 Blocker, Ben 1989-92 Blount, Dave 1973-75 Bock, Tom 1986-89 Boddy, Mark 1984-87 Bond, David 1984-87 Bottoms, Dave 1952, 54-55 Bond, David 1984-87 Bottoms, Dave 1954 Boyd, Bobby 1978-79 Boyd, Bobby 1978-79 Boyd, Bobby 1978-79 Boyd, Bobby 1978-79 Boyd, Jay <
Baltimore, Charlie 1936-38 Barnes, Billy 1979-82 Batzel, Mark 1985-88 Becouvarakis, Andy 1954 Becouvarakis, George 1954 Becouvarakis, John 1953 Belamy, Jim 1947 Benjamin, Bob 1948-51 Bergey, Roger 1961-63 Berry, Dave 1953 Bertschey, S.L. 1914-15 Black, Hutsy 1934-36 Blanc, Henry 1947 Bland, Gary 1981-84 Blenner, Bob 1973 Blocker, Ben 1989-92 Blount, Dave 1973-75 Bock, Tom 1986-89 Boddy, Mark 1984-87 Bond, David 1984-87 Bottoms, Dave 1952, 54-55 Bond, David 1984-87 Bottoms, Dave 1954 Boyd, Bobby 1978-79 Boyd, Bobby 1978-79 Boyd, Bobby 1978-79 Boyd, Bobby 1978-79 Boyd, Jay <
Barnes, Billy 1979-82 Batzel, Mark 1985-88 Beccouvarakis, Andy 1954 Beccouvarakis, George 1954 Beccouvarakis, John 1953 Bellamy, Jim 1947 Benjamin, Bob 1948-51 Bergey, Roger 1961-63 Berry, Dave 1953 Bettschey, S.L. 1914-15 Black, Wark 1934-36 Blanc, Henry 19472 Blaker, Hutsy 1934-36 Blanc, Henry 19473 Blocker, Ben 1989-92 Blount, Dave 1973-75 Bock, Tom 1986-89 Boddy, Mark 1984-87 Bond, David 1984-87 Bond, David 1984-87 Bottoms, Dave 1952, 54-55 Bond, David 1984-87 Bottoms, Dave 1954 Boyd, Bobby 1978-79 Boyd, Bobby 1978-79 Boyd, Bobby 1978-79 Boyd, Bobby 1978-79 Bracken, Mike
Batzel, Mark 1985-88 Becouvarakis, Andy 1954 Becouvarakis, George 1954 Becouvarakis, John 1953 Bellamy, Jim 1947 Benjamin, Bob 1948-51 Bergey, Roger 1961-63 Berry, Dave 1953 Bertschey, S.L. 1914-15 Blackwell, Barry 1972 Blaker, Hutsy 1934-36 Blanc, Henry 1948-51 Blanc, Gary 1981-84 Blenner, Bob 1973 Blocker, Ben 1989-92 Blount, Dave 1973-75 Bock, Tom 1984-837 Bondy, Mark 1984 Boisseau, Sanford 1970 Bollerman, Howie 1952, 54-55 Bond, David 1984-87 Bottoms, Dave 1954 Boyd, Bobby 1978-79 Boyd, Bobby 1974-82 Bowles, Roswell 1917 Bowman, Bill 1954 Boyd, Bobby 1978-79 Boyd, Bobby
Becouvarakis, Andy 1954 Becouvarakis, George 1954 Becouvarakis, John 1953 Bellamy, Jim 1947 Benjamin, Bob 1948-51 Bergey, Roger 1961-63 Berry, Dave 1953 Bertschey, S.L. 1914-15 Blackwell, Barry 1972 Blaker, Hutsy 1934-36 Blanc, Henry 1946 Bland, Gary 1981-84 Blenner, Bob 1973 Blocker, Ben 1989-92 Blout, Dave 1973-75 Bock, Tom 1986-89 Boddy, Mark 1984-87 Bond, David 1984 Boisseau, Sanford 1970 Bollerman, Howie 1952, 54-55 Bond, David 1984-87 Bordy, Mark 1984-87 Bordy, Boby 1970 Bollerman, Howie 1952, 54-55 Bond, David 1984-87 Bottoms, Dave 1958-60 Bowels, Roswell 1917 Bowman, Bill
Becouvarakis, George 1954 Becouvarakis, John 1953 Bellamy, Jim 1947 Benjamin, Bob 1948-51 Bergey, Roger 1961-63 Berry, Dave 1953 Bertschey, S.L. 1914-15 Blackwell, Barry 1972 Blaker, Hutsy 1934-36 Blanc, Henry 1946 Bland, Gary 1981-84 Blenner, Bob 1973 Blocker, Ben 1989-92 Blout, Dave 1973-75 Bock, Tom 1986-89 Boddy, Mark 1984-87 Bond, David 1984 Boisseau, Sanford 1970 Bollerman, Howie 1952, 54-55 Bond, David 1984-87 Bottoms, Dave 1958-60 Bowen, Kenny 1979-82 Bowles, Roswell 1917 Bowman, Bill 1954 Boyd, Bobby 1978-79 Boyd, Jay 1988-89 Bracken, Mike 1983-86 Bracy, Randy <td< td=""></td<>
Becouvarakis, John 1953 Bellamy, Jim 1947 Benjamin, Bob 1948-51 Bergey, Roger 1961-63 Berry, Dave 1953 Bertschey, S.L. 1914-15 Blackwell, Barry 1972 Blaker, Hutsy 1934-36 Blanc, Henry 1946 Blanc, Henry 1981-84 Blenner, Bob 1973 Blocker, Ben 1989-92 Blount, Dave 1973-75 Bock, Tom 1986-89 Boddy, Mark 1984-87 Bond, David 1984 Boisseau, Sanford 1970 Bollerman, Howie 1952, 54-55 Bond, David 1984-87 Bottoms, Dave 1958-60 Bowen, Kenny 1979-82 Bowles, Roswell 1917 Bowles, Roswell 19174 Broddus, Charlie
Bellamy, Jim 1947 Benjamin, Bob 1948-51 Bergey, Roger 1961-63 Berry, Dave 1953 Bertschey, S.L. 1914-15 Blackwell, Barry 1972 Blaker, Hutsy 1934-36 Blanc, Henry 1946 Bland, Gary 1981-84 Blenner, Bob 1973 Blocker, Ben 1989-92 Blount, Dave 1973-75 Bock, Tom 1986-89 Boddy, Mark 1984-87 Bond, David 1984-87 Bord, David 1984-87 Bottoms, Dave 1952, 54-55 Bond, David 1984-87 Bottoms, Dave 1952, 54-55<
Benjamin, Bob 1948-51 Bergey, Roger 1961-63 Berry, Dave 1953 Bertschey, S.L. 1914-15 Blackwell, Barry 1972 Blaker, Hutsy 1934-36 Blanc, Henry 1946 Blanc, Henry 1946 Blanc, Henry 1981-84 Blenner, Bob 1973 Blocker, Ben 1989-92 Blount, Dave 1973-75 Bock, Tom 1986-89 Boddy, Mark 1984-87 Bond, David 1984-87 Bottoms, Dave 1952, 54-55 Bond, David 1984-87 Bottoms, Dave 1958-60 Bowen, Kenny 1979-82 Bowles, Roswell 1917 Boyd, Bobby 1978-79 Boyd, Bobby 1978-79 </td
Bergey, Roger 1961-63 Berry, Dave 1953 Bertschey, S.L. 1914-15 Blackwell, Barry 1972 Blaker, Hutsy 1934-36 Blanc, Henry 1946 Blanc, Gary 1981-84 Blenner, Bob 1973 Blocker, Ben 1989-92 Blount, Dave 1973-75 Bock, Tom 1986-89 Boddy, Mark 1984-87 Bond, David 1984-87 Bond, David 1984-87 Bottoms, Dave 1952, 54-55 Bond, David 1984-87 Bottoms, Dave 1954 Boyd, Bobby 1978-79 Boyd, Bobby 1978-79 Boyd, Jay 1988-89 Bracken, Mike 1983-86 Bracy, Randy 1996-99 Brasseur, Paul 1925 Brause 1944 Brenner, Leo 1943 Broaddus, Charlie 1950 Brods, Julian 1919-20 Brooks, Matt 1982-85 <
Berry, Dave 1953 Bertschey, S.L. 1914-15 Blackwell, Barry 1972 Blaker, Hutsy 1934-36 Blanc, Henry 1946 Blanc, Henry 1981-84 Blenner, Bob 1973 Blocker, Ben 1989-92 Blount, Dave 1973-75 Bock, Tom 1986-89 Boddy, Mark 1984-87 Bond, David 1984-87 Bond, David 1984-87 Bottoms, Dave 1952, 54-55 Bond, David 1984-87 Bottoms, Dave 1952, 54-55 Bowles, Roswell 1917 Bowren, Kenny 1978-79 Boyd, Bobby 1978-79 Boyd, Jay 1988-89 Bracken, Mike 1983-86 Bracy, Randy 1996-99 Brasseur, Paul 1925 Brause 1944 Brenner, Leo 1943 Brooddus, Charlie 1950 Brods, Julian 1919-20 Brooks, Matt 1982-85 </td
Bertschey, S.L. 1914-15 Blackwell, Barry 1972 Blaker, Hutsy 1934-36 Blanc, Henry 1946 Blanc, Henry 1946 Blanc, Gary 1981-84 Blenner, Bob 1973 Blocker, Ben 1989-92 Bloutt, Dave 1973-75 Bock, Tom 1986-89 Boddy, Mark 1984-87 Bond, David 1984-87 Bottoms, Dave 1952, 54-55 Bond, David 1984-87 Bottoms, Dave 1958-60 Bowen, Kenny 1979-82 Bowles, Roswell 1917 Bowman, Bill 1954 Boyd, Bobby 1978-79 Boyd, Jay 1988-89 Bracken, Mike 1983-86 Bracy, Randy 1996-99 Brasseur, Paul 1925 Braodus, Charlie 1950
Blackwell, Barry 1972 Blaker, Hutsy 1934-36 Blanc, Henry 1946 Bland, Gary 1981-84 Blenner, Bob 1973 Blocker, Ben 1989-92 Blout, Dave 1973-75 Bock, Tom 1986-89 Boddy, Mark 1984-87 Bond, David 1984 Boisseau, Sanford 1970 Bollerman, Howie 1952, 54-55 Bond, David 1984-87 Bottoms, Dave 1958-60 Bowen, Kenny 1979-82 Bowles, Roswell 1917 Bowles, Roswell 1917 Bowd, Jay 1988-89 Bracken, Mike 1983-86 Bracy, Randy 1996-99 Brasseur, Paul 1925 Brades 1944 Brenner, Leo 1943 Broaddus, Charlie 1950 Brodzinski, Barry 1974 Brooks, Julian 1919-20 Brooks, Matt 1982-85 Brooks, Syd 1940-41 </td
Blaker, Hutsy 1934-36 Blanc, Henry 1946 Bland, Gary 1981-84 Blenner, Bob 1973 Blocker, Ben 1989-92 Blount, Dave 1973-75 Bock, Tom 1986-89 Boddy, Mark 1984-87 Bond, David 1984 Boisseau, Sanford 1970 Bollerman, Howie 1952, 54-55 Bond, David 1984-87 Bottoms, Dave 1958-60 Bowen, Kenny 1979-82 Boulerman, Howie 1952, 54-55 Bond, David 1984-87 Bottoms, Dave 1958-60 Bowen, Kenny 1979-82 Bowles, Roswell 1917 Bowles, Roswell 1917 Bowdes, Roswell 1917 Bowd, Jay 1988-89 Bracken, Mike 1983-86 Bracy, Randy 1996-99 Brasseur, Paul 1925 Brause 1944 Bronddus, Charlie 1950 Broddus, Charlie <
Blanc, Henry 1946 Bland, Gary 1981-84 Blenner, Bob 1973 Blocker, Ben 1989-92 Blount, Dave 1973-75 Bock, Tom 1986-89 Boddy, Mark 1984-87 Bond, David 1984-87 Bottoms, Dave 1952, 54-55 Bond, David 1984-87 Bottoms, Dave 1958-60 Bowen, Kenny 1979-82 Bowles, Roswell 1917 Bowtes, Roswell 1917 Bowtes, Roswell 1917 Bowtes, Roswell 1917 Boyd, Jay 1988-89 Bracken, Mike 1983-86 Bracy, Randy 1996-99 Brasseur, Paul 1925 Brause 1944 Bronddus, Charlie 1950 Brodkus, Charlie 1950
Blanc, Henry 1946 Bland, Gary 1981-84 Blenner, Bob 1973 Blocker, Ben 1989-92 Blount, Dave 1973-75 Bock, Tom 1986-89 Boddy, Mark 1984-87 Bond, David 1984-87 Bottoms, Dave 1952, 54-55 Bond, David 1984-87 Bottoms, Dave 1958-60 Bowen, Kenny 1979-82 Bowles, Roswell 1917 Bowtes, Roswell 1917 Bowtes, Roswell 1917 Bowtes, Roswell 1917 Boyd, Jay 1988-89 Bracken, Mike 1983-86 Bracy, Randy 1996-99 Brasseur, Paul 1925 Brause 1944 Bronddus, Charlie 1950 Brodkus, Charlie 1950
Bland, Gary 1981-84 Blenner, Bob 1973 Blocker, Ben 1989-92 Blount, Dave 1973-75 Bock, Tom 1986-89 Boddy, Mark 1984-87 Bond, David 1984-87 Bond, David 1984-87 Bond, David 1984-87 Bollerman, Howie 1952, 54-55 Bond, David 1984-87 Bottoms, Dave 1958-60 Bowen, Kenny 1979-82 Bowles, Roswell 1917 Bowles, Roswell 1917 Bowdes, Roswell 1917 Bowdes, Roswell 1917 Bowd, Jay 1988-89 Bracken, Mike 1983-86 Bracy, Randy 1996-99 Brasseur, Paul 1925 Brause 1944 Broaddus, Charlie 1950 Broddus, Charlie 1950 Broddus, Charlie 1950 Brooks, Julian 1919-20 Brooks, Matt 1982-85 Brooks, Syd 1940-
Blenner, Bob 1973 Blocker, Ben 1989-92 Blount, Dave 1973-75 Bock, Tom 1986-89 Boddy, Mark 1984-87 Bond, David 1984 Boisseau, Sanford 1970 Bollerman, Howie 1952, 54-55 Bond, David 1984-87 Bottoms, Dave 1958-60 Bowen, Kenny 1979-82 Bowles, Roswell 1917 Bowran, Bill 1954 Boyd, Jay 1988-89 Bracken, Mike 1983-86 Bracy, Randy 1996-99 Brasseur, Paul 1925 Brause 1944 Brenner, Leo 1943 Broaddus, Charlie 1950 Brodkis, Barry 1974 Brooks, Julian 1919-20 Brooks, Syd 1940-41 Brown, Brian 1997-98, 00-01 Brown, Kori 1999-01 Browks, Kori 1999-01 Browks, Syd 1940-41 Brown, Kori 1999-01<
Blocker, Ben 1989-92 Blount, Dave 1973-75 Bock, Tom 1986-89 Boddy, Mark 1984-87 Bond, David 1984 Bordy, Mark 1984-87 Bond, David 1984 Boisseau, Sanford 1970 Bollerman, Howie 1952, 54-55 Bond, David 1984-87 Bottoms, Dave 1958-60 Bowen, Kenny 1979-82 Bowles, Roswell 1917 Bowman, Bill 1954 Boyd, Bobby 1978-79 Boyd, Jay 1988-89 Bracken, Mike 1983-86 Bracy, Randy 1996-99 Brasseur, Paul 1925 Brause 1944 Brenner, Leo 1943 Broaddus, Charlie 1950 Brodkis, Barry 1974 Brooks, Julian 1919-20 Brooks, Syd 1940-41 Brown, Brian 1997-98, 00-01 Brown, Kori 1999-01 Brown, Kori 1999-01
Blount, Dave 1973-75 Bock, Tom 1986-89 Boddy, Mark 1984-87 Bond, David 1984 Boisseau, Sanford 1970 Bollerman, Howie 1952, 54-55 Bond, David 1984-87 Bottoms, Dave 1952, 54-55 Bond, David 1984-87 Bowles, Roswell 1917 Bowtes, Roswell 1917 Bowdes, Roswell 1917 Boyd, Jay 1988-89 Bracken, Mike 1983-86 Bracy, Randy 1996-99 Bracken, Mike 1982-85 Broaddus, Charlie 1925 Brause 1944 Brenner, Leo 1943 Broaddus, Charlie 1950 Brodk, Julian 1919-20 Brooks, Matt 1982-85 Brook, Syd 1940-
Bock, Tom 1986-89 Boddy, Mark 1984-87 Bond, David 1984 Boisseau, Sanford 1970 Bollerman, Howie 1952, 54-55 Bond, David 1984-87 Bowen, Kenny 1979-82 Bowles, Roswell 1917 Bowda, Bobby 1978-79 Boyd, Jay 1988-89 Bracken, Mike 1983-86 Bracy, Randy 1996-99 Bracken, Mike 1983-86 Bracy, Randy 1996-99 Braseur, Paul 1925 Brause 1944 Brenner, Leo 1943 Broddus, Charlie 1950 Brodzinski, Barry 1974 Brooks, Julian 1919-20 Brooks, Matt 1982-85 Brooks, Syd 1940-41 Brown, Brian 1997-98, 0
Boddy, Mark 1984-87 Bond, David 1984 Boisseau, Sanford 1970 Bollerman, Howie 1952, 54-55 Bond, David 1984-87 Bottoms, Dave 1958-60 Bowen, Kenny 1979-82 Bowles, Roswell 1917 Bowman, Bill 1954 Boyd, Bobby 1978-79 Boyd, Jay 1988-89 Bracken, Mike 1983-86 Bracy, Randy 1996-99 Brasseur, Paul 1925 Broaddus, Charlie 1950 Brodzinski, Barry 1974 Brooks, Julian 1912-20 Brooks, Matt 1982-85 Brooks, Syd 1940-41 Brown, Doug 1969 Brown, Kori 1999-01 Bunch, George 1936-38 Bunting, Jere 1946, 48-50
Bond, David 1984 Boisseau, Sanford 1970 Bollerman, Howie 1952, 54-55 Bond, David 1984-87 Bottoms, Dave 1958-60 Bowen, Kenny 1979-82 Bowles, Roswell 1917 Bowman, Bill 1954 Boyd, Bobby 1978-79 Boyd, Jay 1988-89 Bracken, Mike 1983-86 Bracy, Randy 1996-99 Brasseur, Paul 1925 Brause 1944 Broaddus, Charlie 1950 Brodzinski, Barry 1974 Brooks, Julian 1919-20 Brooks, Matt 1982-85 Brooks, Syd 1940-41 Brown, Brian 1997-98, 00-01 Brown, Kori 1999-01 Brown, Kori 1999-01 Bunch, George 1936-38 Bunting, Jere 1946, 48-50
Boisseau, Sanford 1970 Bollerman, Howie 1952, 54-55 Bond, David 1984-87 Bottoms, Dave 1958-60 Bowen, Kenny 1979-82 Bowles, Roswell 1917 Bowdes, Roswell 1917 Bowdes, Roswell 1917 Boyd, Jay 1988-89 Bracken, Mike 1983-86 Bracy, Randy 1996-99 Brasseur, Paul 1925 Brause 1944 Bronddus, Charlie 1950 Brodzinski, Barry 1974 Brooks, Julian 1919-20 Brooks, Syd 1940-41 Brown, Brian 1997-98, 00-01 Brown, Kori 1999-01 Brown, Kori 1999-01 Browk, Kori 1999-01 Browk, Kori 1999-01 Browk, Kori 1999-01 Bunch, George 1936-38 Bunting, Jere 1946, 48-50
Bollerman, Howie 1952, 54-55 Bond, David 1984-87 Bottoms, Dave 1958-60 Bowen, Kenny 1979-82 Bowles, Roswell 1917 Bowles, Roswell 1917 Bowdes, Roswell 1917 Bowdes, Roswell 1917 Bowdes, Roswell 1917 Bowdes, Roswell 1917 Boyd, Jay 1988-89 Bracken, Mike 1983-86 Bracy, Randy 1996-99 Brasseur, Paul 1925 Brause 1944 Brenner, Leo 1943 Broddus, Charlie 1950 Brodzinski, Barry 1974 Brooks, Julian 1919-20 Brooks, Syd 1940-41 Brown, Brian 1997-98, 00-01 Brown, Kori 1999-01 Brown, Kori 1999-01 Bunch, George 1936-38 Bunting, Jere 1946, 48-50
Bond, David 1984-87 Bottoms, Dave 1958-60 Bowen, Kenny 1979-82 Bowles, Roswell 1917 Bowman, Bill 1954 Boyd, Bobby 1978-79 Boyd, Bobby 1978-79 Boyd, Bobby 1978-79 Boyd, Jay 1988-89 Bracken, Mike 1983-86 Brazy, Randy 1996-99 Brasseur, Paul 1925 Brause 1944 Brenner, Leo 1943 Broaddus, Charlie 1950 Brodzinski, Barry 1974 Brooks, Julian 1919-20 Brooks, Matt 1982-85 Brooks, Syd 1940-41 Brown, Brian 1997-98, 00-01 Brown, Kori 1999-01 Bunch, George 1936-38 Bunting, Jere 1946, 48-50
Bottoms, Dave 1958-60 Bowen, Kenny 1979-82 Bowles, Roswell 1917 Bowman, Bill 1954 Boyd, Bobby 1978-79 Boyd, Bobby 1978-79 Boyd, Jay 1988-89 Bracken, Mike 1983-86 Bracy, Randy 1996-99 Brasseur, Paul 1925 Brause 1944 Brenner, Leo 1943 Broddus, Charlie 1950 Brodzinski, Barry 1974 Brooks, Julian 1919-20 Brooks, Matt 1982-85 Brooks, Syd 1940-41 Brown, Brian 1997-98, 00-01 Brown, Kori 1999-01 Bunch, George 1936-38 Bunting, Jere 1946, 48-50
Bowen, Kenny 1979-82 Bowles, Roswell 1917 Bown, Bill 1954 Boyd, Bobby 1978-79 Boyd, Jay 1988-89 Bracken, Mike 1983-86 Bracy, Randy 1996-99 Brasseur, Paul 1925 Brause 1944 Brenner, Leo 1943 Broddus, Charlie 1950 Brodzinski, Barry 1974 Brooks, Julian 1919-20 Brooks, Matt 1982-85 Brooks, Syd 1940-41 Brown, Brian 1997-98, 00-01 Brown, Kori 1999-01 Bunch, George 1936-38 Bunting, Jere 1946, 48-50
Bowen, Kenny 1979-82 Bowles, Roswell 1917 Bowman, Bill 1954 Boyd, Bobby 1978-79 Boyd, Jay 1988-89 Bracken, Mike 1983-86 Bracy, Randy 1996-99 Braseur, Paul 1925 Brause 1944 Brenner, Leo 1943 Broddus, Charlie 1950 Brodzinski, Barry 1974 Brooks, Julian 1919-20 Brooks, Matt 1982-85 Brooks, Syd 1940-41 Brown, Brian 1997-98, 00-01 Brown, Kori 1999-01 Bunch, George 1936-38 Bunting, Jere 1946, 48-50
Bowles, Roswell 1917 Bownan, Bill 1954 Boyd, Bobby 1978-79 Boyd, Jay 1988-89 Bracken, Mike 1983-86 Bracy, Randy 1996-99 Brasseur, Paul 1925 Broaddus, Charlie 1944 Brenner, Leo 1943 Brodzinski, Barry 1974 Brooks, Julian 1919-20 Brooks, Matt 1982-85 Brooks, Syd 1940-41 Brown, Brian 1997-98, 00-01 Brown, Kori 1999-01 Bunch, George 1936-38 Bunting, Jere 1946, 48-50
Bowman, Bill 1954 Boyd, Bobby 1978-79 Boyd, Jay 1988-89 Bracken, Mike 1983-86 Bracy, Randy 1996-99 Brasseur, Paul 1925 Broaddus, Charlie 1944 Brenner, Leo 1943 Broaddus, Charlie 1950 Brodzinski, Barry 1974 Brooks, Julian 1919-20 Brooks, Matt 1982-85 Brooks, Syd 1940-41 Brown, Brian 1997-98, 00-01 Brown, Kori 1999-01 Bunch, George 1936-38 Bunting, Jere 1946, 48-50
Boyd, Bobby 1978-79 Boyd, Jay 1988-89 Bracken, Mike 1983-86 Bracy, Randy 1996-99 Brasseur, Paul 1925 Brause 1944 Brenner, Leo 1943 Broddus, Charlie 1950 Brodzinski, Barry 1974 Brooks, Julian 1919-20 Brooks, Matt 1982-85 Brooks, Syd 1940-41 Brown, Brian 1997-98, 00-01 Brown, Kori 1999-01 Brouch, George 1936-38 Bunch, George 1936-38 Bunting, Jere 1946, 48-50
Boyd, Jay 1988-89 Bracken, Mike 1983-86 Bracy, Randy 1996-99 Brasseur, Paul 1925 Brause 1944 Brenner, Leo 1943 Broddus, Charlie 1950 Brodzinski, Barry 1974 Brooks, Julian 1919-20 Brooks, Matt 1982-85 Brooks, Syd 1940-41 Brown, Brian 1997-98, 00-01 Brown, Kori 1999-01 Brown, Kori 1999-01 Bunch, George 1936-38 Bunting, Jere 1946, 48-50
Bracken, Mike 1983-86 Bracy, Randy 1996-99 Brasseur, Paul 1925 Brause 1944 Brenner, Leo 1943 Broaddus, Charlie 1950 Brodzinski, Barry 1974 Brooks, Julian 1919-20 Brooks, Matt 1982-85 Brooks, Syd 1940-41 Brown, Brian 1997-98, 00-01 Brown, Kori 1999-01 Bunch, George 1936-38 Bunting, Jere 1946, 48-50
Bracy, Randy 1996-99 Brasseur, Paul 1925 Brause 1944 Brenner, Leo 1943 Broaddus, Charlie 1950 Brodzinski, Barry 1974 Brooks, Julian 1919-20 Brooks, Matt 1982-85 Brooks, Syd 1940-41 Brown, Brian 1997-98, 00-01 Brown, Kori 1999-01 Bunch, George 1936-38 Bunting, Jere 1946, 48-50
Brasseur, Paul 1925 Brause 1944 Brenner, Leo 1943 Broaddus, Charlie 1950 Brodzinski, Barry 1974 Brooks, Julian 1919-20 Brooks, Matt 1982-85 Brooks, Syd 1940-41 Brown, Brian 1997-98, 00-01 Brown, Coug 1969 Brown, Kori 1999-01 Bunch, George 1936-38 Bunting, Jere 1946, 48-50
Brause 1944 Brenner, Leo 1943 Broaddus, Charlie 1950 Brodzinski, Barry 1974 Brooks, Julian 1919-20 Brooks, Matt 1982-85 Brooks, Syd 1940-41 Brown, Brian 1997-98, 00-01 Brown, Kori 1999-01 Bunch, George 1936-38 Bunting, Jere 1946, 48-50
Brenner, Leo 1943 Broaddus, Charlie 1950 Brodzinski, Barry 1974 Brooks, Julian 1919-20 Brooks, Matt 1982-85 Brooks, Syd 1940-41 Brown, Brian 1997-98, 00-01 Brown, Kori 1999-01 Bunch, George 1936-38 Bunting, Jere 1946, 48-50
Broaddus, Charlie 1950 Brodzinski, Barry 1974 Brooks, Julian 1919-20 Brooks, Matt 1982-85 Brooks, Syd 1940-41 Brown, Brian 1997-98, 00-01 Brown, Looug 1969 Brown, Kori 1999-01 Bunch, George 1936-38 Bunting, Jere 1946, 48-50
Brodzinski, Barry 1974 Brooks, Julian 1919-20 Brooks, Matt 1982-85 Brooks, Syd 1940-41 Brown, Brian 1997-98, 00-01 Brown, Doug 1969 Brown, Kori 1999-01 Brown, Kori 1999-01 Bunch, George 1936-38 Bunting, Jere 1946, 48-50
Brooks, Julian 1919-20 Brooks, Matt 1982-85 Brooks, Syd 1940-41 Brown, Brian 1997-98, 00-01 Brown, Doug 1969 Brown, Kori 1999-01 Bunch, George 1936-38 Bunting, Jere 1946, 48-50
Brooks, Julian 1919-20 Brooks, Matt 1982-85 Brooks, Syd 1940-41 Brown, Brian 1997-98, 00-01 Brown, Doug 1969 Brown, Kori 1999-01 Bunch, George 1936-38 Bunting, Jere 1946, 48-50
Brooks, Matt 1982-85 Brooks, Syd 1940-41 Brown, Brian 1997-98, 00-01 Brown, Doug 1969 Brown, Kori 1999-01 Bunch, George 1936-38 Bunting, Jere 1946, 48-50
Brooks, Syd 1940-41 Brown, Brian 1997-98, 00-01 Brown, Doug 1969 Brown, Kori 1999-01 Bunch, George 1936-38 Bunting, Jere 1946, 48-50
Brown, Brian 1997-98, 00-01 Brown, Doug 1969 Brown, Kori 1999-01 Bunch, George 1936-38 Bunting, Jere 1946, 48-50
Brown, Doug 1969 Brown, Kori 1999-01 Bunch, George 1936-38 Bunting, Jere 1946, 48-50
Brown, Kori 1999-01 Bunch, George 1936-38 Bunting, Jere 1946, 48-50
Bunch, George 1936-38 Bunting, Jere 1946, 48-50
Bunting, Jere 1946, 48-50
Burke, Hampden 1933. 35
Burlage, Gerry 1973
Burzell, Greg 1986-89
Butler 1945
Butler, Dave 1982
Butler, Everett 1929
Butler, Everett1929Butler, Jim1950-51
Butler, Everett 1929

	_
((1)
Campbell, Lang	□ 2001
Campbell, Ross) 1945
Carbaugh, Cody	1999-02
Carol, Arthur	1940
Carr, James	1915
Carrabine, Kyle	2005-06
Carter, Charles Casagrande, Fred	<u>1955</u> 1934-36
Cauthorn, Todd	1990-93
Chambers, Bill	1951-53
Chandler, Joe	1922
Chess, Bud	1970
Cholko, Al Christensen, John	<u>1940</u> 1971
Ciacco, Chris	1971
Cieplicki, Keith	1982-85
Clark, Dave	1946
Clark, Willie	1951-52
Close, William	<u> </u>
Cofer, C.V. Cofield, Corey	<u>1924</u> 2004-06
Cohen, Jeff	1958-61
Connor, Brendan	1990-93
Connor, Tom	1963
Conte, Mike	1953
Cooke, Alvah	1921-23
Cooper, Rich Cope, Zeb	<u>1980-83</u> 2001-04
Copeland, Richard	1917
Copley, Rocky	1976-78
Corley, Bill	1962-64
Cornell, Chip	1952, 54
Cornell, Harry	1956-58
Corns, Henry Cottrell, Charles	<u>1960-62</u> 1941
Coughter, Peter	1999-00
Courage, Guy	1978-81
Courage, Matt	1973-75, 77
Coval, Scott	1983-86
Cowley, Paul Cox, David	<u>1961-63</u> 1992-95
Coyle, Jim	1992-95
Crigler, J.D.	1917
Crist, Tommy	1934-36
Cully, David	1993-96
Dail, Bob	1984-86
Dakin, Dave	1975
Dallet, Dan	1947
D'Antoni, Nick	2002-05
Darden, Frank	1929
Darnell, Chris	2006
Darrow, Bill Daugherty, Dave	<u>1958-59</u> 1967-69
Davis, Bill	1999-02
Davis, Meb	1925-28
Dean, Jeremy	1993-94, 96-97
Deery	1931
Derringe, Ed	1967-68
<u>Dickerson, Dan</u> Dixon, Willis	<u>1961, 63-64</u> 1944
Dodge, Steve	1969-71
Dovell, Guy	1908
Downing, Jack	1967-69
Dozier, John	1937
Drake, Lennie	1952-53
Driver, James Dudley, Ray	<u>1906-07, 09-10</u> 1938
Duff, Sean	1991-94
Duggins, Adam	2000-03
Dunbar Errol	1929

	10000
Duncan, Doug	1971
Dunlap	1944
DuPriest, Bill	1964
Dutton, Adam	2005
Dux, Chris	1992
Dwyer, Mike	1980
Ellis, Tyler	1906-07
Elmore, Ralph	1934-36
Emory, Andrew	1988-91
Engelken, Don	1955, 57-58
Enoch, Mike	1975-78
Eskay, Bob	1964-65
Farrandini, Ralph	1928
Farrington, Tom	1957-60
Farthing, Ernest	1911
Fentress, Herb	1919
Findley	1935
Finney, Hiram Finton, Tom Fiscella, Dave Fisher, Jerry Fitzgibbons, Bobby Fitzgibbons, Terry Fletcher, Greg	1994 1994 1968 1959-60 1970-72 1996-97 1995-97 1971
Flickenger, Joe	1934-36
Forrest, Dick	1950-52
Fowler, Vance	1938-39
Franklin, Preacher	1933-35
Franko, Pat	1986-87
Freeman, Jackie	1942-43
Furlong, Paul	1956
Galliant, Milt	1932-33
Garth, Fendal	1908-09
Gayle, Dick	1914-16
Geddes, Jack	<u>1938</u>
Geddy, Thomas	<u>1910-12</u>
Geddy, Vernon	<u>1915-17</u>
Getzoff, Ben	<u>1911</u>
Gewirtzman, Neil	<u>1969-71</u>
Giermak, Bill	<u>1971-72</u>
Giermak, Chet	1947-50
Goldstein, Bernie	1956-58
Gondak, Charles	1939-41
Gooding, Kirk	1961-63
Goodwin, Edward	1909-10
Gornto, H.C.	1924
Goslee, Alpheus	1917
Grabuloff, David	1996-98
Gravely, Howard	1937-38
Green, Johnny	1947-48
Griffin, Cecil	1943
Groothuis, Mark	1960
Guidice	1945 1994-95, 97 1910-12

Hall, Chris		1994-95, 97
Hall, Joe		1910-12
Hall, John		1907-08
Hall, Richard		1937
Halligan, Happ	у	1932-33
Hamlin, A.J.		1997
Hanna, Bud		1934
Hardy, Roger		1962
Harmon, Jerm	aine	1996-99

HISTORY

Harper, Alex 1954-55 Harper, Wayne 1936-38 Harrington, Billy 1976-79 Harris, Berb 1981-82, 84-85 Harris, Jerry 1951-53 Harwood, W.S. 1921-22, 24 Hatcher, James 1998-00 Hedrick 1913 Hemmelgarn, Jerry 1968 Henderson, Aurelius 1988 Henley, John 1919-20 Hess, Adam 2002-04 Hewitt, Robert 1940, 42 Hicks, Horace 1922-24 Hicks, Horace 1922-24 Hicks, Korace 1922-24 Hicks, Korace 1922-24 Hicks, Horace 1922-24 Hicks, Horace 1922-24 Hicks, Horace 1922-24 Hicks, Jorace 1922-24 Hicks, Horace 1922-25 Hicks, Horace 1922-25 Holt 1944 Holt 1944 Holt 1944 Holt 1946 Holtzmuller, Dave 1909	ACC 0201004	2 144
Harper, Wayne 1936-38 Harrington, Billy 1976-79 Harris, Bob 1961-63 Harris, Herb 1981-82, 84-85 Harris, Jerry 1951-53 Harwood, W.S. 1921-22, 24 Hatcher, James 1998-00 Hedrick 1913 Hemmelgarn, Jerry 1968 Henderson, Aurelius 1988 Henley, John 1919-20 Hess, Adam 2002-04 Hewitt, Robert 1940, 42 Hicks, Horace 1922-24 Hicks, Horace 1922-24 Hicks, Horace 1922-24 Hicks, Korace 1922-24 Hicks, Korace 1922-25 Hoitsma, Bob 1952, 56-57 Holle, Ed 1944 Holtzmuller, Dave 2004 Hooker, Lester 1941-43 Hord, Jack 1950 Horne, Christopher 1995-96 Houston, Jarad 1998-99 Howard, Jim 1965 Howell, Brett 2003 Hu		Contraction of the
Harper, Wayne 1936-38 Harrington, Billy 1976-79 Harris, Bob 1961-63 Harris, Herb 1981-82, 84-85 Harris, Jerry 1951-53 Harwood, W.S. 1921-22, 24 Hatcher, James 1998-00 Hedrick 1913 Hemmelgarn, Jerry 1968 Henderson, Aurelius 1988 Henley, John 1919-20 Hess, Adam 2002-04 Hewitt, Robert 1940, 42 Hicks, Horace 1922-24 Hicks, Horace 1922-24 Hicks, Horace 1922-24 Hicks, Korace 1922-24 Hicks, Korace 1922-25 Hoitsma, Bob 1952, 56-57 Holle, Ed 1944 Holtzmuller, Dave 2004 Hooker, Lester 1941-43 Hord, Jack 1950 Horne, Christopher 1995-96 Houston, Jarad 1998-99 Howard, Jim 1965 Howell, Brett 2003 Hu	Harper, Alex	1954-55
Harris, Bob 1961-63 Harris, Jerty 1951-53 Harris, Jerry 1951-53 Harwood, W.S. 1921-22, 24 Hatcher, James 1928-00 Hedrick 1913 Hemmelgarn, Jerry 1968 Henderson, Aurelius 1988 Henley, John 1919-20 Hess, Adam 2002-04 Hewitt, Robert 1945 Hickey, Jim 1940, 42 Hickey, Jim 1940, 42 Hicks, Horace 1922-24 Hilling, Harry 1948, 50 Hobbs, Bruce 1958 Hoitsma, Bob 1952, 56-57 Holle, Ed 1944 Holley, Bob 1944-49 Holt 1946 Hotzmuller, Dave 2004 Hooker, Lester 1941-43 Hord, Jack 1905 Howard, Jim 1965 Howard, Jim 1965 Howell, Brett 2003 Hubbard, Sam 1912-13 Hudson, Ed 1919-20 Hughes, Houston 1909 Jackette,		
Harris, Herb 1981-82, 84-85 Harris, Jerry 1951-53 Harwood, W.S. 1921-22, 24 Hauther, James 1998-00 Hedrick 1913 Hemmelgarn, Jerry 1968 Henderson, Aurelius 1998-00 Heedrick 1913 Hemmelgarn, Jerry 1968 Henderson, Aurelius 1988 Henley, John 191-20 Hess, Adam 2002-04 Hewitt, Robert 1945 Hickey, Jim 1940, 42 Hilkey, John 1919-20 Hess, Adam 2002-04 Hewitt, Robert 1922-24 Hilling, Harry 1948, 50 Hobbs, Bruce 1952 Holt 1944 Holley, Bob 1946-49 Holt 1946 Holtzmuller, Dave 2004 Hooker, Lester 1941-43 Hord, Jack 1950 Horne, Christopher 1999-9 Houston, Jarad 1998-90 Howard, Jim 19	Harrington, Billy	
Harris, Jerry 1951-53 Harwood, W.S. 1921-22, 24 Hatcher, James 1992-0 Heurly, James 1998-00 Hedrick 1913 Hemmelgarn, Jerry 1968 Henderson, Aurelius 1988 Henley, John 1919-20 Hess, Adam 2002-04 Hewitt, Robert 1945 Hickey, Jim 1940, 42 Hicks, Horace 1922-24 Hilling, Harry 1948, 50 Hobbs, Bruce 1958 Hoitsma, Bob 1952, 56-57 Holle, Ed 19444 Holley, Bob 1946-49 Holtzmuller, Dave 2004 Hooker, Lester 1941-43 Hord, Jack 1950 Horne, Christopher 1995-96 Houston, Jarad 1998-99 Howard, Jim 1965 Howell, Brett 2003 Hubbard, Sam 1912-13 Hudson, Ed 1919-20 Hunge, Joe 1952-53, 55 Hume, Joe 1952-53, 55 Hume, John 1960-62		
Harwood, W.S. 1921-22, 24 Hatcher, James 1922 Haunty, James 1998-00 Hedrick 1913 Hemmelgarn, Jerry 1968 Henderson, Aurelius 1988 Henley, John 1919-20 Hess, Adam 2002-04 Hewitt, Robert 1945 Hickey, Jim 1940, 42 Hicks, Horace 1922-24 Hilling, Harry 1948, 50 Hobbs, Bruce 1958 Hoitsma, Bob 1952, 56-57 Holle, Ed 1944 Holley, Bob 1946-49 Holt 1946 Hotzmuller, Dave 2004 Hooker, Lester 1941-43 Hord, Jack 1950 Horne, Christopher 1998-99 Howard, Jim 1965 Howell, Brett 2003 Hughes, Alton 1909 Hungeford, Dick 1947-48 Hunter, Dave 1962-64 Huut, Brian 1909 Jancaitis, Tom 1970-71 Jennings, Terence 1995-96		
Hatcher, James 1922 Haunty, James 1998-00 Hedrick 1913 Hemmelgarn, Jerry 1968 Henderson, Aurelius 1988 Henley, John 1919-20 Hess, Adam 2002-04 Hewitt, Robert 1945 Hickey, Jim 1940, 42 Hicks, Horace 1922-24 Hilling, Harry 1948, 50 Hobbs, Bruce 1958 Hoitsma, Bob 1952, 56-57 Holle, Ed 1944 Holley, Bob 1946-49 Holt 1946 Holtzmuller, Dave 2004 Howard, Jack 1950 Horne, Christopher 1995-96 Howard, Jack 1950 Howell, Brett 2003 Hubbard, Sam 1912-13 Hudson, Ed 1919-20 Hughes, Houston 1909 Hancaitis, Tom 1966-62 Hume, Joe 1952-53, 55 Hume, John 1960-62 Hunger, Grid, Dick 1947-48<		
Hedrick 1913 Hemderson, Aurelius 1988 Henley, John 1919-20 Hess, Adam 2002-04 Hewitt, Robert 1945 Hickey, Jim 1940, 42 Hicks, Horace 1922-24 Hilling, Harry 1948, 50 Hobbs, Bruce 1958 Hoitsma, Bob 1952, 56-57 Holle, Ed 1944 Holley, Bob 1946-49 Holt 1946 Holtzmuller, Dave 2004 Hooker, Lester 1941-43 Hord, Jack 1950 Horne, Christopher 1995-96 Houston, Jarad 1998-99 Howard, Jim 1965 Howell, Brett 2003 Hubbard, Sam 1912-13 Hudson, Ed 1919-20 Hunge, Houston 1909 Hume, Joe 1952-53, 55 Hume, John 1960-62 Hungerford, Dick 1947-48 Hunter, Dave 1962-64 Hutt, Brian 1909 Jancaitis, Tom 1970-71 Jennin	Hatcher, James	1922
Hemmelgarn, Jerry 1968 Henderson, Aurelius 1988 Henley, John 1919-20 Hess, Adam 2002-04 Hewitt, Robert 1945 Hickey, Jim 1940, 42 Hicks, Horace 1922-24 Hilling, Harry 1948, 50 Hobbs, Bruce 1958 Hoitsma, Bob 1952, 56-57 Holle, Ed 1944 Holley, Bob 1946-49 Holt 1944 Hole, Ed 1944 Holey, Bob 1946-49 Holt 1946 Holtzmuller, Dave 2004 Hooker, Lester 1941-43 Hord, Jack 1950 Horne, Christopher 1995-96 Howard, Jim 1965 Howell, Brett 2003 Hubbard, Sam 1912-13 Hudson, Ed 1919-20 Hunge, Joe 1952-53, 55 Hume, Joe 1962-64 Hutt, Brian 2004-06 Janesitis, Tom 1970-71 <		
Henderson, Aurelius 1988 Henley, John 1919-20 Hess, Adam 2002-04 Hewitt, Robert 1945 Hickey, Jim 1940, 42 Hicks, Horace 1922-24 Hilling, Harry 1948, 50 Hobbs, Bruce 1958 Hoitsma, Bob 1952, 56-57 Holle, Ed 1944 Holley, Bob 1946-49 Holt 1946 Holtzmuller, Dave 2004 Hooker, Lester 1941-43 Hord, Jack 1950 Horne, Christopher 1995-96 Howard, Jim 1965 Howell, Brett 2003 Hubbard, Sam 1912-13 Hudson, Ed 1919-20 Hughes, Alton 1909 Hungerford, Dick 1947-48 Hunter, Dave 1962-64 Hutt, Brian 2004-06 Jackette, Justin 1999 Jancaitis, Tom 1970-71 Jennings, Terence 1995-98 Jennings, Jack <td< td=""><td></td><td></td></td<>		
Henley, John 1919-20 Hess, Adam 2002-04 Hewitt, Robert 1945 Hickey, Jim 1940, 42 Hicks, Horace 1922-24 Hilks, Horace 1922-24 Hilling, Harry 1948, 50 Hobbs, Bruce 1958 Hoitsma, Bob 1952, 56-57 Holle, Ed 1944 Holley, Bob 1946-49 Holt 1946 Holtzmuller, Dave 2004 Hooker, Lester 1941-43 Hord, Jack 1950 Horne, Christopher 1995-96 Howard, Jim 1965 Howard, Jim 1965 Howell, Brett 2003 Hubbard, Sam 1912-13 Hudson, Ed 1919-20 Hunge, Alton 1909 Hume, Joe 1952-53, 55 Hume, John 1960-62 Hungerford, Dick 1947-48 Hunter, Dave 1962-64 Hutt, Brian 2004-06 Jackette, Justin 1999 Jancaitis, Tom 1969 Jancaiti	Henderson, Aurelius	
Hewitt, Robert 1945 Hickey, Jim 1940, 42 Hicks, Horace 1922-24 Hilling, Harry 1948, 50 Hobbs, Bruce 1958 Hoitsma, Bob 1952, 56-57 Holle, Ed 1944 Holley, Bob 1946-49 Holt 1946 Holtzmuller, Dave 2004 Hooker, Lester 1941-43 Hord, Jack 1950 Horne, Christopher 1995-96 Houston, Jarad 1998-99 Howard, Jim 1965 Howard, Jarad 1999-90 Hudson, Ed 1919-20 Hughes, Houston 1909 Hume, Joe 1952-53, 55 Hume, Joe 1952-53, 55 Hume, Joe 1952-54 Hutt, Brian 2004-06 Jackette, Justin 1999 Jancaitis, Tom 1969 Jancaitis, Tom 1969 Jancaitis, Tom 1969 Jancaitis, Tom 1969 Jancaitis, Tom 1966-68 <td>Henley, John</td> <td></td>	Henley, John	
Hickey, Jim 1940, 42 Hicks, Horace 1922-24 Hilling, Harry 1948, 50 Hobbs, Bruce 1958 Hoitsma, Bob 1952, 56-57 Holle, Ed 1944 Holley, Bob 1946-49 Holt 1946 Holtzmuller, Dave 2004 Hooker, Lester 1941-43 Hord, Jack 1950 Horne, Christopher 1995-96 Houston, Jarad 1998-99 Howard, Jim 1965 Howard, Jim 1965 Howard, Jarad 1998-99 Howard, Jarad 19920 Hughes, Alton 1909 Hudson, Ed 1919-20 Hughes, Houston 1909 Hume, Joe 1952-53, 55 Hume, John 1960-62 Hume, Joe 1952-64 Hutt, Brian 2004-06 Jackette, Justin 1999 Jancaitis, Tom 1969 Jasper, Tom 1970-71 Jennings, Terence 1995-98 Jensen, Christopher 1991, 94		
Hicks, Horace 1922-24 Hilling, Harry 1948, 50 Hobbs, Bruce 1958 Hoitsma, Bob 1952, 56-57 Holle, Ed 1944 Holley, Bob 1946-49 Holt 1946 Holtzmuller, Dave 2004 Hooker, Lester 1941-43 Hord, Jack 1950 Horne, Christopher 1995-96 Houston, Jarad 1998-99 Howard, Jim 1965 Howell, Brett 2003 Hubbard, Sam 1912-13 Hudson, Ed 1919-20 Hughes, Houston 1909 Hung, Joe 1952-53, 55 Hume, Joe 1952-53, 55 Hume, Joe 1960-62 Hungerford, Dick 1947-48 Hunter, Dave 1962-64 Hutt, Brian 2004-06 Jackette, Justin 1999 Jancaitis, Tom 1970-71 Jenning, Terence 1995-98 Jensen, Christopher 1991, 94 Jerningan, Mike 1960-02 Jones, John 1921		
Hilling, Harry 1948, 50 Hobbs, Bruce 1958 Hoitsma, Bob 1952, 56-57 Holle, Ed 1944 Holley, Bob 1946-49 Holt 1946 Holtzmuller, Dave 2004 Hooker, Lester 1941-43 Hord, Jack 1950 Horne, Christopher 1995-96 Houston, Jarad 1998-99 Howard, Jim 1965 Howell, Brett 2003 Hubbard, Sam 1912-13 Hudson, Ed 1919-20 Hughes, Houston 1909 Hunge, Joe 1952-53, 55 Hume, Joe 1952-53, 55 Hume, Joe 1952-53, 55 Hume, Joe 1952-64 Hutt, Brian 2004-06 Jackette, Justin 1999 Jancaitis, Tom 1969 Jasper, Tom 1970-71 Jennings, Terence 1995-98 Jennings, Terence 1995-98 Jennings, John 1921 Jones, John 1921 Jones, John 1921		
Hoitsma, Bob 1952, 56-57 Holle, Ed 1944 Holle, Ed 1944 Holley, Bob 1946-49 Holt 1946 Holtzmuller, Dave 2004 Hooker, Lester 1941-43 Hord, Jack 1950 Horne, Christopher 1995-96 Houston, Jarad 1998-99 Howard, Jim 1965 Howard, Jim 1965 Howard, Jack 1919-20 Hughes, Alton 1909 Hunghes, Houston 1909 Hunge, Joe 1952-53, 55 Hume, Joe 1952-53, 55 Hume, Joe 1952-53, 55 Hume, Joe 1962-64 Hutt, Brian 2004-06 Jackette, Justin 1969 Jancaitis, Tom 1969 Janeker, Biran 1999-90 Johnson, Mi	Hilling, Harry	
Holle, Ed 1944 Holley, Bob 1946-49 Holt 1946 Holtzmuller, Dave 2004 Hooker, Lester 1941-43 Hord, Jack 1950 Horne, Christopher 1995-96 Houston, Jarad 1998-99 Howard, Jim 1965 Howell, Brett 2003 Hubbard, Sam 1912-13 Hudson, Ed 1919-20 Hughes, Alton 1909 Hughes, Houston 1909 Hume, Joe 1952-53, 55 Hume, John 1960-62 Hungerford, Dick 1947-48 Hunter, Dave 1962-64 Hutt, Brian 2004-06 Jackette, Justin 1999 Jancaitis, Tom 1969 Jasper, Tom 1970-71 Jennings, Terence 1995-98 Jensen, Christopher 1991, 94 Jernigan, Brian 1989-90 Johnson, Mike 1966-68 Johnson, Mike 1966-68 Johnson, Johnny 1947 Jorgenson, Johnny 1947		
Holley, Bob 1946-49 Holt 1946 Holtzmuller, Dave 2004 Hooker, Lester 1941-43 Hord, Jack 1950 Horne, Christopher 1995-96 Houston, Jarad 1998-99 Howard, Jim 1965 Howell, Brett 2003 Hubbard, Sam 1912-13 Hudson, Ed 1919-20 Hughes, Alton 1909 Hughes, Houston 1909 Hung, Joe 1952-53, 55 Hume, John 1960-62 Hungerford, Dick 1947-48 Hunter, Dave 1962-64 Hutt, Brian 2004-06 Jackette, Justin 1999 Jancaitis, Tom 1970-71 Jenkins, Jack 2003-04 Jenning, Terence 1995-98 Jensen, Christopher 1991, 94 Jernigan, Brian 1989-90 Johnson, Mike 1966-68 Johnson, Mike 1966-70 Jones, John 1921 Jorgenson, Johnny 1947 Joyner, Alex 1920		
Holt 1946 Holtzmuller, Dave 2004 Hooker, Lester 1941-43 Hord, Jack 1950 Horne, Christopher 1995-96 Houston, Jarad 1998-99 Howard, Jim 1965 Howell, Brett 2003 Hubbard, Sam 1912-13 Hudson, Ed 1919-20 Hughes, Alton 1909 Huuge, Satton 1909 Hume, Joe 1952-53, 55 Hume, Joe 1952-53, 55 Hume, Joe 1962-64 Hutt, Brian 2004-06 Jackette, Justin 1999 Jancaitis, Tom 1969 Jasper, Tom 1970-71 Jenkins, Jack 2003-04 Jennings, Terence 1995-98 Jennings, Terence 1995-98 Jensen, Christopher 1991, 94 Jernigan, Brian 1989-90 Johnson, Mike 2000-02 Jones, John 1921 Jorgenson, Johnny 1947 Joynes <td< td=""><td></td><td></td></td<>		
Hooker, Lester 1941-43 Hord, Jack 1950 Horne, Christopher 1995-96 Houston, Jarad 1998-99 Howard, Jim 1965 Howard, Jim 1965 Howard, Jim 1912-13 Hudson, Ed 1919-20 Hughes, Alton 1909 Hunghes, Houston 1909 Hunge, Joe 1952-53, 55 Hume, Joe 1952-53, 55 Hume, Joe 1952-53, 55 Hungerford, Dick 1947-48 Hunter, Dave 1962-64 Hutt, Brian 2004-06 Jackette, Justin 1999 Jancaitis, Tom 1969 Jancaitis, Tom 1970-71 Jennings, Terence 1995-98 Jensen, Christopher 1991, 94 Jernigan, Brian 1989-90 Johnson, Mike 2000-02 Jones, John 1921 Jorgenson, Johnny 1947 Joynes 1945 Kahn, Owen 1925-57 Kennedy, Milton 1962 Kert, Bill 1953-54		
Hord, Jack 1950 Horne, Christopher 1995-96 Houston, Jarad 1998-99 Howard, Jim 1965 Howell, Brett 2003 Hubbard, Sam 1912-13 Hudson, Ed 1919-20 Hughes, Alton 1909 Hume, Joe 1952-53, 55 Hume, Joe 1952-53, 55 Hume, Joe 1952-64 Hutt, Brian 2004-06 Jackette, Justin 1969 Jancaitis, Tom 1969 Jancaitis, Tom 1969 Jancaitis, Tom 1969 Jancaitis, Tom 1970-71 Jennings, Terence 1995-98 Jensen, Christopher 1991, 94 Jernigan, Brian 1989-90 Johnson, Mike 1966-68 Johnson, Mike 1966-68 Johnson, Mike 1966-68 Johnson, Johnny 1947 Jorgenson, Johnny 1947 Jorgenson, Johnny 1947 Joynes 1945 Joynes		
Horne, Christopher 1995-96 Houston, Jarad 1998-99 Howard, Jim 1965 Howell, Brett 2003 Hubbard, Sam 1912-13 Hudson, Ed 1919-20 Hughes, Alton 1909 Hughes, Houston 1909 Hume, Joe 1952-53, 55 Hume, Joe 1952-64 Hutt, Brian 2004-06 Jackette, Justin 1999 Jancaitis, Tom 1969 Jancaitis, Tom 1959-58 Jennings, Terence 1995-98 Jensen, Christopher 1913-16 Jones, John 1921 Jorgenson, Johnny		
Houston, Jarad 1998-99 Howard, Jim 1965 Howell, Brett 2003 Hubbard, Sam 1912-13 Hudson, Ed 1919-20 Hughes, Alton 1909 Hughes, Alton 1909 Hughes, Houston 1909 Hume, Joe 1952-53, 55 Hume, Joe 1952-53, 55 Hume, Joe 1962-64 Hutt, Brian 2004-06 Jackette, Justin 1999 Jancaitis, Tom 1969 Jasper, Tom 1970-71 Jenkins, Jack 2003-04 Jennings, Terence 1995-98 Jensen, Christopher 1991, 94 Jernigan, Brian 1989-90 Johnson, Mike 1966-68 Johnson, Mike 1966-68 Johnson, Mike 1907-71 Jensen, Christopher 1991, 94 Jernigan, Brian 1989-90 Jones, John 1921 Jorgenson, Johnny 1947 Joynes 1945 Kahn, Owen 1925-26 Kamen, Stan 1938-39		
Howard, Jim 1965 Howell, Brett 2003 Hubbard, Sam 1912-13 Hudson, Ed 1919-20 Hughes, Alton 1909 Hughes, Alton 1909 Hughes, Houston 1909 Hume, Joe 1952-53, 55 Hume, Joe 1962-62 Hungerford, Dick 1947-48 Hunter, Dave 1962-64 Hutt, Brian 2004-06 Jackette, Justin 1999 Jancaitis, Tom 1970-71 Jenkins, Jack 2003-04 Jennings, Terence 1995-98 Jensen, Christopher 1991, 94 Jernigan, Brian 1989-90 Johnson, Mike 1966-68 Johnson, Mike 1966-68 Johnson, Mike 1900-02 Jones, Howard 1913-16 Jones, John 1921 Jorgenson, Johnny 1947 Joyner, Alex 1920 Joynes 1945 Kahn, Owen 1925-26 Kamen, Stan <td< td=""><td>Houston, Jarad</td><td></td></td<>	Houston, Jarad	
Hubbard, Sam 1912-13 Hudson, Ed 1919-20 Hughes, Alton 1909 Hughes, Houston 1909 Hughes, Houston 1909 Hume, Joe 1952-53, 55 Hume, John 1960-62 Hungerford, Dick 1947-48 Hunter, Dave 1962-64 Hutt, Brian 2004-06 Jackette, Justin 1999 Jancaitis, Tom 1969 Jasper, Tom 1970-71 Jennings, Terence 1995-98 Jensen, Christopher 1991, 94 Jernigan, Brian 1989-90 Johnson, Mike 1966-68 Johnson, Mike 1966-68 Johnson, Mike 1906-62 Jones, John 1921 Jorgenson, Johnny 1947 Joynes 1945 Joynes 1945 Kahn, Owen 1925-26 Kamen, Stan 1938-39 Kaplan, Jim 1952-57 Kenn, Bill 1953-54 Kersey, Al 1951 Keyes, Mike 1965 King		1965
Hudson, Ed 1919-20 Hughes, Alton 1909 Hughes, Houston 1909 Hughes, Houston 1909 Hume, Joe 1952-53, 55 Hume, John 1960-62 Hungerford, Dick 1947-48 Hunter, Dave 1962-64 Hutt, Brian 2004-06 Jackette, Justin 1999 Jancaitis, Tom 1969 Jasper, Tom 1970-71 Jennings, Terence 1995-98 Jensen, Christopher 1991, 94 Jernigan, Brian 1989-90 Johnson, Mike 1966-68 Johnson, Mike 2000-02 Jones, Howard 1913-16 Jones, John 1921 Jorgenson, Johnny 1947 Joynes 1945 Kahn, Owen 1925-26 Kamen, Stan 1938-39 Kaplan, Jim 1955 Joynes 1945 Kern, Bill 1953-57 Kennedy, Milton 1962 Kern, Bill 1953-54 <td>Howell, Brett</td> <td></td>	Howell, Brett	
Hughes, Alton 1909 Hughes, Houston 1909 Hume, Joe 1952-53, 55 Hume, John 1960-62 Hungerford, Dick 1947-48 Hunter, Dave 1962-64 Hutt, Brian 2004-06 Jackette, Justin 1999 Jancaitis, Tom 1969 Jasper, Tom 1970-71 Jennings, Terence 1995-98 Jensen, Christopher 1991, 94 Jernigan, Brian 1989-90 Johnson, Mike 1966-68 Johnson, Mike 1906-62 Jones, John 1921 Jorgenson, Johnny 1947 Joynes, John 1921 Jorgenson, Johnny 1947 Joynes 1945 Kahn, Owen 1925-26 Kamen, Stan 1938-39 Kaplan, Jim 1955-57 Kennedy, Milton 1962 Kert, Bill 1951 Keyes, Mike 1965 King, Daniel 1958 Kersey, Al 1951 Keyes, Mike 1965 King,		
Hughes, Houston 1909 Hume, Joe 1952-53, 55 Hume, John 1960-62 Hungerford, Dick 1947-48 Hunter, Dave 1962-64 Hutt, Brian 2004-06 Jackette, Justin 1999 Jancaitis, Tom 1969 Jasper, Tom 1970-71 Jenkins, Jack 2003-04 Jennings, Terence 1995-98 Jensen, Christopher 1991, 94 Jernigan, Brian 1989-90 Johnson, Mike 1966-68 Johnson, Mike 1966-68 Jones, John 1921 Jorgenson, Johnny 1947 Joynes, John 1921 Joynes 1945 Kahn, Owen 1925-26 Kamen, Stan 1938-39 Kaplan, Jim 1952 Kern, Bill 1953-57 Kennedy, Milton 1962 Kern, Bill 1953-54 Kersey, Al 1951 Keyes, Mike 1955 King, Daniel 1958 King, Paul 1983 Kinnamo		
Hume, John 1960-62 Hungerford, Dick 1947-48 Hunter, Dave 1962-64 Hutt, Brian 2004-06 Jackette, Justin 1999 Jancaitis, Tom 1969 Jancaitis, Tom 1969 Jancaitis, Tom 1970-71 Jennings, Terence 1995-98 Jensen, Christopher 1991, 94 Jernigan, Brian 1989-90 Johnson, Mike 2000-02 Jones, Howard 1913-16 Jones, John 1921 Jorgenson, Johnny 1947 Joynes 1945 Kahn, Owen 1925-26 Kamen, Stan 1938-39 Kaplan, Jim 1955-57 Kennedy, Milton 1962 Kern, Bill 1953-54 Kersey, Al 1951 Keyes, Mike 1965 King, Daniel 1958 King, Paul 1951 Keyes, Mike 1965 King, Paul 1953 King, Paul 1958 King, Paul 1955 King, Paul		
Hungerford, Dick 1947-48 Hunter, Dave 1962-64 Hutt, Brian 2004-06 Jackette, Justin 1999 Jancaitis, Tom 1969 Jasper, Tom 1970-71 Jenkins, Jack 2003-04 Jennings, Terence 1995-98 Jensen, Christopher 1991, 94 Jernigan, Brian 1989-90 Johnson, Mike 2000-02 Jones, Howard 1913-16 Jones, Jim 1958 Jones, John 1921 Jorgenson, Johnny 1947 Joyner, Alex 1920 Joynes 1945 Kahn, Owen 1925-26 Kamen, Stan 1938-39 Kaplan, Jim 1955-57 Kennedy, Milton 1962 Kert, Bill 1951 Keyes, Mike 1965 King, Daniel 1958 King, Paul 1951 Keyes, Mike 1965 King, Paul 1951 Keyes, Mike 1965 King, Paul 1983 Kinnamon, Woody		
Hunter, Dave 1962-64 Hutt, Brian 2004-06 Jackette, Justin 1999 Jancaitis, Tom 1969 Jasper, Tom 1970-71 Jennings, Terence 1995-98 Jensen, Christopher 1991, 94 Jernigan, Brian 1989-90 Johnson, Mike 1966-68 Johnson, Mike 1906-02 Jones, John 1921 Jorgenson, Johnny 1947 Joyner, Alex 1920 Joynes 1945 Kahn, Owen 1925-26 Kamen, Stan 1938-39 Kaplan, Jim 1955-57 Kennedy, Milton 1962 Kert, Bill 1953-54 Kersey, Al 1951 Keyes, Mike 1965 King, Daniel 1953 King, Paul 1983 Kinnamon, Woody 1946-47 Kiselius, Laimis 2005-06 Klapp, Herb 1955 Klein, Alex 1998-01 Kinck, Walt 1955 <		
Hutt, Brian 2004-06 Jackette, Justin 1999 Jancaitis, Tom 1969 Jasper, Tom 1970-71 Jenkins, Jack 2003-04 Jennings, Terence 1995-98 Jensen, Christopher 1991, 94 Jerningan, Brian 1989-90 Johnson, Mike 1966-68 Johnson, Mike 1966-68 Jones, Howard 1913-16 Jones, John 1921 Jorgenson, Johnny 1947 Joyner, Alex 1920 Joynes 1945 Kahn, Owen 1925-26 Kamen, Stan 1938-39 Kaplan, Jim 1955-57 Kennedy, Milton 1962 Kern, Bill 1953-54 Kersey, Al 1951 Keyes, Mike 1965 King, Daniel 1958 King, Paul 1969-70 Kiney, Paul 1983 Kinnamon, Woody 1946-47 Kiselius, Laimis 2005-06 Klapp, Herb 1955 <td></td> <td></td>		
Jancaitis, Tom 1969 Jasper, Tom 1970-71 Jenkins, Jack 2003-04 Jennings, Terence 1995-98 Jensen, Christopher 1991, 94 Jerningan, Brian 1989-90 Johnson, Mike 1966-68 Johnson, Mike 2000-02 Jones, Howard 1913-16 Jones, Jim 1958 Jones, John 1921 Jorgenson, Johnny 1947 Joyner, Alex 1920 Joynes 1945 Kahn, Owen 1925-26 Kamen, Stan 1938-39 Kaplan, Jim 1955-57 Kennedy, Milton 1962 Kert, Harry 1968-70 Kent, Oliver 1927-28 Kern, Bill 1953-54 Kersey, Al 1951 Keyes, Mike 1965 King, Daniel 1958 King, Paul 1983 Kinamon, Woody 1946-47 Kiselius, Laimis 2005-06 Klapp, Herb 1955		
Jancaitis, Tom 1969 Jasper, Tom 1970-71 Jenkins, Jack 2003-04 Jennings, Terence 1995-98 Jensen, Christopher 1991, 94 Jerningan, Brian 1989-90 Johnson, Mike 1966-68 Johnson, Mike 2000-02 Jones, Howard 1913-16 Jones, Jim 1958 Jones, John 1921 Jorgenson, Johnny 1947 Joyner, Alex 1920 Joynes 1945 Kahn, Owen 1925-26 Kamen, Stan 1938-39 Kaplan, Jim 1955-57 Kennedy, Milton 1962 Kert, Harry 1968-70 Kent, Oliver 1927-28 Kern, Bill 1953-54 Kersey, Al 1951 Keyes, Mike 1965 King, Daniel 1958 King, Paul 1983 Kinamon, Woody 1946-47 Kiselius, Laimis 2005-06 Klapp, Herb 1955		
Jancaitis, Tom 1969 Jasper, Tom 1970-71 Jenkins, Jack 2003-04 Jennings, Terence 1995-98 Jensen, Christopher 1991, 94 Jerningan, Brian 1989-90 Johnson, Mike 1966-68 Johnson, Mike 2000-02 Jones, Howard 1913-16 Jones, Jim 1958 Jones, John 1921 Jorgenson, Johnny 1947 Joyner, Alex 1920 Joynes 1945 Kahn, Owen 1925-26 Kamen, Stan 1938-39 Kaplan, Jim 1955-57 Kennedy, Milton 1962 Kert, Harry 1968-70 Kent, Oliver 1927-28 Kern, Bill 1953-54 Kersey, Al 1951 Keyes, Mike 1965 King, Daniel 1958 King, Paul 1983 Kinamon, Woody 1946-47 Kiselius, Laimis 2005-06 Klapp, Herb 1955		
Jancaitis, Tom 1969 Jasper, Tom 1970-71 Jenkins, Jack 2003-04 Jennings, Terence 1995-98 Jensen, Christopher 1991, 94 Jerningan, Brian 1989-90 Johnson, Mike 1966-68 Johnson, Mike 2000-02 Jones, Howard 1913-16 Jones, Jim 1958 Jones, John 1921 Jorgenson, Johnny 1947 Joyner, Alex 1920 Joynes 1945 Kahn, Owen 1925-26 Kamen, Stan 1938-39 Kaplan, Jim 1955-57 Kennedy, Milton 1962 Kert, Harry 1968-70 Kent, Oliver 1927-28 Kern, Bill 1953-54 Kersey, Al 1951 Keyes, Mike 1965 King, Daniel 1958 King, Paul 1983 Kinamon, Woody 1946-47 Kiselius, Laimis 2005-06 Klapp, Herb 1955	Jackette, Justin	1999
Jenkins, Jack 2003-04 Jennings, Terence 1995-98 Jensen, Christopher 1991, 94 Jernigan, Brian 1989-90 Johnson, Mike 1966-68 Johnson, Mike 2000-02 Jones, Howard 1913-16 Jones, Jim 1958 Jones, John 1921 Jorgenson, Johnny 1947 Joynes 1945 Kahn, Owen 1925-26 Kamen, Stan 1938-39 Kaplan, Jim 1955-57 Kennedy, Milton 1962 Kern, Bill 1953-54 Kersey, Al 1951 Keyes, Mike 1965 King, Daniel 1958 King, Paul 1947 Kinag, Paul 1947 Joynes 1941-43 King, Paul 1953 King, Paul 1946-47 Kiselius, Laimis 2005-06 Klapp, Herb 1955 Klein, Alex 1998-01 Kinck, Walt 1955	Jancaitis, Tom	
Jennings, Terence 1995-98 Jensen, Christopher 1991, 94 Jernigan, Brian 1989-90 Johnson, Mike 1966-68 Johnson, Mike 2000-02 Jones, Howard 1913-16 Jones, Jim 1958 Jones, John 1921 Jorgenson, Johnny 1947 Joyner, Alex 1920 Joynes 1945 Kahn, Owen 1925-26 Kamen, Stan 1938-39 Kaplan, Jim 1955-57 Kennedy, Milton 1962 Kert, Harry 1968-70 Kent, Bill 1953-54 Kersey, Al 1951 Keyes, Mike 1965 King, Daniel 1958 King, Paul 1941-43 King, Paul 1983 Kinnamon, Woody 1946-47 Kiselius, Laimis 2005-06 Klapp, Herb 1955 Klein, Alex 1998-01		
Jensen, Christopher 1991, 94 Jernigan, Brian 1989-90 Johnson, Mike 1966-68 Johnson, Mike 2000-02 Jones, Howard 1913-16 Jones, Jim 1958 Jones, John 1921 Jorgenson, Johnny 1947 Joyner, Alex 1920 Joynes 1945 Kahn, Owen 1925-26 Kamen, Stan 1938-39 Kaplan, Jim 1955-57 Kennedy, Milton 1962 Kern, Bill 1953-54 Kersey, Al 1951 Keyes, Mike 1965 King, Daniel 1958 King, Paul 1969-70 Kinley, Paul 1983 Kinnamon, Woody 1946-47 Kiselius, Laimis 2005-06 Klapp, Herb 1955 Klein, Alex 1998-01		
Jernigan, Brian 1989-90 Johnson, Mike 1966-68 Johnson, Mike 2000-02 Jones, Howard 1913-16 Jones, Jim 1958 Jones, John 1921 Jorgenson, Johnny 1947 Joyner, Alex 1920 Joynes 1945 Kahn, Owen 1925-26 Kamen, Stan 1938-39 Kaplan, Jim 1955-57 Kennedy, Milton 1962 Kert, Harry 1968-70 Kent, Oliver 1927-28 Kern, Bill 1953-54 Kersey, Al 1951 Keyes, Mike 1965 King, Daniel 1958 King, Paul 1969-70 Kinley, Paul 1983 Kinnamon, Woody 1946-47 Kiselius, Laimis 2005-06 Klapp, Herb 1955 Klein, Alex 1988-01	Jensen, Christopher	
Johnson, Mike 2000-02 Jones, Howard 1913-16 Jones, Jim 1958 Jones, John 1921 Jorgenson, Johnny 1947 Joyner, Alex 1920 Joynes 1945 Kahn, Owen 1925-26 Kamen, Stan 1938-39 Kaplan, Jim 1955-57 Kennedy, Milton 1962 Kern, Bill 1953-54 Kersey, Al 1951 Keyes, Mike 1965 King, Daniel 1958 King, Paul 1969-70 Kinley, Paul 1983 Kinnamon, Woody 1946-47 Kiselius, Laimis 2005-06 Klapp, Herb 1955 Klein, Alex 1998-01 Knick, Walt 1955		
Jones, Howard 1913-16 Jones, Jim 1958 Jones, John 1921 Jorgenson, Johnny 1947 Joynes 1947 Joynes 1947 Joynes 1947 Joynes 1945 Kahn, Owen 1925-26 Kamen, Stan 1938-39 Kaplan, Jim 1955-57 Kennedy, Milton 1962 Kert, Harry 1968-70 Kern, Bill 1953-54 Kersey, Al 1951 Keyes, Mike 1965 King, Daniel 1958 King, Paul 1969-70 Kinley, Paul 1983 Kinnamon, Woody 1946-47 Kiselius, Laimis 2005-06 Klapp, Herb 1955 Klein, Alex 1998-01 Knick, Walt 1955		
Jones, Jim 1958 Jones, John 1921 Jorgenson, Johnny 1947 Joyner, Alex 1920 Joynes 1945 Kahn, Owen 1925-26 Kamen, Stan 1938-39 Kaplan, Jim 1955-57 Kent, Harry 1968-70 Kent, Oliver 1927-28 Kern, Bill 1953-54 Kersey, Al 1951 Keyes, Mike 1965 King, Daniel 1958 King, Paul 1969-70 Kinley, Paul 1983 Kinnamon, Woody 1946-47 Kiselius, Laimis 2005-06 Klapp, Herb 1955 Klein, Alex 1998-01 Knick, Walt 1955		
Jones, John 1921 Jorgenson, Johnny 1947 Joyner, Alex 1920 Joynes 1945 Kahn, Owen 1925-26 Kamen, Stan 1938-39 Kaplan, Jim 1955-57 Kent, Harry 1968-70 Kent, Oliver 1927-28 Kern, Bill 1953-54 Kersey, Al 1951 Keyes, Mike 1965 King, Daniel 1958 King, Paul 1969-70 Kinley, Paul 1983 Kinnamon, Woody 1946-47 Kiselius, Laimis 2005-06 Klapp, Herb 1955 Klein, Alex 1998-01 Knick, Walt 1955	Jones, lim	
Joyner, Alex 1920 Joynes 1945 Kahn, Owen 1925-26 Kamen, Stan 1938-39 Kaplan, Jim 1955-57 Kennedy, Milton 1962 Kent, Harry 1968-70 Kern, Bill 1953-54 Kersey, Al 1951 Keyes, Mike 1965 King, Daniel 1958 King, Paul 1969-70 Kiney, Paul 1983 Kinnamon, Woody 1946-47 Kiselius, Laimis 2005-06 Klapp, Herb 1955 Klein, Alex 1998-01 Knick, Walt 1955		
Joynes 1945 Kahn, Owen 1925-26 Kamen, Stan 1938-39 Kaplan, Jim 1955-57 Kennedy, Milton 1968-70 Kent, Harry 1968-70 Kern, Bill 1953-54 Kersey, Al 1951 Keyes, Mike 1965 King, Daniel 1958 King, Paul 1969-70 Kinley, Paul 1983 Kinnamon, Woody 1946-47 Kiselius, Laimis 2005-06 Klapp, Herb 1955 Klein, Alex 1998-01 Knick, Walt 1955		
Kahn, Owen 1925-26 Kamen, Stan 1938-39 Kaplan, Jim 1955-57 Kennedy, Milton 1962 Kent, Harry 1968-70 Kent, Oliver 1927-28 Kern, Bill 1953-54 Kersey, Al 1951 Keyes, Mike 1965 King, Daniel 1958 King, Paul 1969-70 Kinley, Paul 1983 Kinnamon, Woody 1946-47 Kiselius, Laimis 2005-06 Klapp, Herb 1955 Klein, Alex 1998-01 Knick, Walt 1955		
Kamen, Stan 1938-39 Kaplan, Jim 1955-57 Kennedy, Milton 1962 Kent, Harry 1968-70 Kent, Oliver 1927-28 Kern, Bill 1953-54 Kersey, Al 1951 Keyes, Mike 1965 King, Daniel 1958 King, Paul 1969-70 Kinley, Paul 1983 Kinnamon, Woody 1946-47 Kiselius, Laimis 2005-06 Klapp, Herb 1955 Klein, Alex 1998-01 Knick, Walt 1955	Joynes	1945
Kamen, Stan 1938-39 Kaplan, Jim 1955-57 Kennedy, Milton 1962 Kent, Harry 1968-70 Kent, Oliver 1927-28 Kern, Bill 1953-54 Kersey, Al 1951 Keyes, Mike 1965 King, Daniel 1958 King, Paul 1969-70 Kinley, Paul 1983 Kinnamon, Woody 1946-47 Kiselius, Laimis 2005-06 Klapp, Herb 1955 Klein, Alex 1998-01 Knick, Walt 1955	$\Box \Box$	
Kamen, Stan 1938-39 Kaplan, Jim 1955-57 Kennedy, Milton 1962 Kent, Harry 1968-70 Kent, Oliver 1927-28 Kern, Bill 1953-54 Kersey, Al 1951 Keyes, Mike 1965 King, Daniel 1958 King, Paul 1969-70 Kinley, Paul 1983 Kinnamon, Woody 1946-47 Kiselius, Laimis 2005-06 Klapp, Herb 1955 Klein, Alex 1998-01 Knick, Walt 1955		1025.26
Kaplan, Jim 1955-57 Kennedy, Milton 1962 Kent, Harry 1968-70 Kent, Oliver 1927-28 Kern, Bill 1953-54 Kersey, Al 1951 Keyes, Mike 1965 King, Daniel 1958 King, Paul 1969-70 Kinley, Paul 1983 Kinnamon, Woody 1946-47 Kiselius, Laimis 2005-06 Klapp, Herb 1955 Klein, Alex 1998-01 Knick, Walt 1955		
Kennedy, Milton 1962 Kent, Harry 1968-70 Kent, Oliver 1927-28 Kern, Bill 1953-54 Kersey, Al 1951 Keyes, Mike 1965 King, Daniel 1958 King, Paul 1969-70 Kinley, Paul 1983 Kinnamon, Woody 1946-47 Kiselius, Laimis 2005-06 Klapp, Herb 1955 Klein, Alex 1998-01 Knick, Walt 1955	Kaplan, Jim	
Kent, Oliver 1927-28 Kern, Bill 1953-54 Kersey, Al 1951 Keyes, Mike 1965 King, Daniel 1958 King, Hal 1941-43 King, Paul 1969-70 Kinley, Paul 1983 Kinnamon, Woody 1946-47 Kiselius, Laimis 2005-06 Klapp, Herb 1955 Klein, Alex 1998-01 Knick, Walt 1955	Kennedy, Milton	
Kern, Bill 1953-54 Kersey, Al 1951 Keyes, Mike 1965 King, Daniel 1958 King, Hal 1941-43 King, Paul 1969-70 Kinley, Paul 1983 Kinnamon, Woody 1946-47 Kiselius, Laimis 2005-06 Klapp, Herb 1955 Klein, Alex 1998-01 Knick, Walt 1955		
Kersey, Al 1951 Keyes, Mike 1965 King, Daniel 1958 King, Hal 1941-43 King, Paul 1969-70 Kinley, Paul 1983 Kinnamon, Woody 1946-47 Kisielius, Laimis 2005-06 Klapp, Herb 1955 Klein, Alex 1998-01 Knick, Walt 1955		
Keyes, Mike 1965 King, Daniel 1958 King, Hal 1941-43 King, Paul 1969-70 Kinley, Paul 1983 Kinnamon, Woody 1946-47 Kisielius, Laimis 2005-06 Klapp, Herb 1955 Klein, Alex 1998-01 Knick, Walt 1955		
King, Daniel 1958 King, Hal 1941-43 King, Paul 1969-70 Kinley, Paul 1983 Kinnamon, Woody 1946-47 Kiselius, Laimis 2005-06 Klapp, Herb 1955 Klein, Alex 1998-01 Knick, Walt 1955		
King, Paul 1969-70 Kinley, Paul 1983 Kinnamon, Woody 1946-47 Kisielius, Laimis 2005-06 Klapp, Herb 1955 Klein, Alex 1998-01 Knick, Walt 1955	King, Daniel	
Kinley, Paul 1983 Kinnamon, Woody 1946-47 Kisielius, Laimis 2005-06 Klapp, Herb 1955 Klein, Alex 1988-01 Knick, Walt 1955		
Kinnamon, Woody 1946-47 Kisielius, Laimis 2005-06 Klapp, Herb 1955 Klein, Alex 1998-01 Knick, Walt 1955		
Kisielius, Laimis 2005-06 Klapp, Herb 1955 Klein, Alex 1998-01 Knick, Walt 1955		
Klein, Alex1998-01Knick, Walt1955	Kisielius, Laimis	2005-06
Knick, Walt 1955		

MEDIA

1929

Dunbar, Errol

85

HISTORY

1600110	
Knox, Glenn	1941-43, 45
Kratzer, John	1975-78 1933-34
Kremen, Max	1955-54
Ladd, Dave	1958
Lamb, Tom	1982-84
Lambiotte, Ken Lammersen, Grant	1986-87 1995-97
Lane, James	1915
Lange, Roy	1956-59
Larisch, Doug	1979
Lascara, Anthony	1941-42
Lasky, Harvey	1954-56
Lazarus, Rhea Lee, Jonathan	<u>1951-52</u> 2002
Lembeck, Jack	1932-34
Leone, John	1988-91
Levvy, Lionel	1922
Lewis, Peery	1949-51
Lex, Buddy	1948
Light, Harry Litwin, Lester	<u>1928-30</u> 1932-33
Loehrke, Nate	2003-06
Long	1909
Lowenhaupt, John	1975-78
Lucas, Bill	1947
Lusardi, Vincent	1938
Lynn, Wallace	1931-33
Lyons, John	1920
<u> </u> ¥	
Mackey, Morgan	1939-41
Mackiewicz, Chet	1945-46
Macleod, Norman	<u>1934</u> 1916-17
<u>Maddox, Arthur</u> Maddox, Milton	1910-17
Madgziak, Stan	1945-46
Mahoney, John	1952-55
Mann, Gregory	1944-45
Mann, Nathan	2005-06
Manning, Frank Manning, Mike	1933-35 1988
Marden, William	1933
Markham, Reid	2001-05
Markos, Pete	1951-53
Marriner, Harvey	1943
Marsden, Henry	1906-07
Marshall, John	1925-26
<u>Martin, Bill</u> Matsu, Arthur	<u> </u>
Matthews, Robert	1940-41
Matthews, Troy	1989
McCallen, Howie	1951-53
McCandlish, Edgar	1908
McClellan, Jason McCray, Bill	<u>1944</u> 1956-58
McCurry, Idus	1953-54
McDonough, Jim	1974-77
McFarlane, Neil	1983-84
McLennan, Scott	1968-69
McMenniman, Lester	1930
<u>McMillan, Ed</u> McNair, Gil	<u>1948-51</u> 1957
McRay, Bill	1957-58
Melton, George	1977-79
Melton, George Metcalf, John	1924-25
Metcalf, Wayne	1910-13
Metcalf, Will	1913
Metheny, Bud Meyers, Howard	<u>1936-38</u> 1911
Meyers, Howard Miller, Al	1957-58
Miller, Howie	1960-61
Miller, Hugh	1962, 64
Milmoe, Patrick	1957
Mitchell, Frank	1912
Mitchell, Randy	1965-67

A 100 KM	
Moats, Dale	1979-82
Mokris, Taylor	2003-06
Monckton, Dan	1975-78
Montgomery, Sam	1911
Mooney, Milt	1972
Moran, Jim	1998-01
Morris, Martin	1963-65
Morrow, Charlie	1955
Morton, Doug	1962
Moss, Herbie	1970, 72
Mountain, Marty	1953-54, 56
Mozelski, Frank	1930-32
Mozelski, Mitchell	1928-31
Murry, Deane	1917
Musselman, Rod	1973-76
Myers, Doug	1975-76, 79
Newman, Tom	1924-25
	I IZ4-ZJ

newman, iom		Λ	1924-25	
Niles, Tom		/	1965	
Nourse, Walter ^l			1913	
\bigcirc				

O'Gorman, Ted			1977-79
Och, Joe		J	1944
Ofori Attah, Edwin			2005
Olive, Ben			1995
Oliver, Larry			1936-39
Ollice, Lew		1965-66	
O'Reilly, Matt		1987-90	
Osbon, Jim			1957-60
Ouseley, Bill			1955-57
Ozenburger, Bi	ill		1948-50


1964-66
1932
1966-68
1973-74
1993-96
1944
1975-78
1953-54
1950
2006
1992
1944-46
1955-56
1990-93
1922
1973-74
1998
1919-22
1920-23
1953, 55-56
1965-67
1964-65
1988-91
1936
1910
1987-90
1992-95

Ragazzo, Vito	1945
Rama, Jim	1966-68
Ramsey, Ron	L 1960
Rash, Steve	1971
Reed, James	1931-33
Reichert, Doug	1974
Renfro, John	1950
Richardson, Kevin	1982-85
Risinger, Mark	1976-79
Ritter, Mark	1972-74
Rivers, Sherman	2000-03

ALL-TIME ROSTER

Deberte Kenny	
	1960-62
Roberts, Kenny Roberts, Thomas	1990-93
Robertson, Issac	1915-17
Robinson, Sherman	1948-49
Rocke, Alex	1985-86
Rodney Rothwell, Stuart	1945
Rothwell, Stuart	1915
Roy, Jim	1962-64
Rutledge, Warren	1952-55
	1932-33
()	
	1007.00
Salvadori, Chris	1987-88
Salyers, Sal	1946
Sanders, Charlie	1957-60
Sandidge, Phil	1965
Satterthwaite, Ron	1974-77
Sauerbaun, John	1928-31
Savage, Dick	1952-53, 56
Savage, Mike	1986
Scarborough, Jack	1908
Schefer, Ed	1955
Scheie, Leif	1913
Schemering, Mike	1970
Schlossberg, Nathan	
Schubent A	
Schubert, Axel	1986-87
Scott, Charles	1929
Scott, Scotty	1997, 99-00
Scully, Jack	1929-30
Seay, Terry	1972
Seward, Steve	1971-73
Several Vincent	
Sexton, Vincent	1923-25
Shafer, Michael	1991, 93-94
Shaffer, Lawrence	1930-32
Sherman, Wray	1949
Sherrill, Jud	1936
Sherwood, Bob	1968, 70
Siegert, Steve	1948-50
Silvermen Abe	
Silverman, Abe	1928-30
Small, Kurt	1992-95
Small, Raymond	1906-07
Smidl, Bob	1943
Smith, Alex	
Smith, Alex	2006
Smith, Arthur	2006 1906
Smith, Arthur Smith, Hawley	2006 1906 2005-06
Smith, Arthur Smith, Hawley Smith, Scott	2006 1906 2005-06 1989-92
Smith, Arthur Smith, Hawley Smith, Scott	2006 1906 2005-06 1989-92 1927
Smith, Arthur Smith, Hawley Smith, Scott Snyder, Isador Sokol, Charlie	2006 1906 2005-06 1989-92 1927 1947-49
Smith, Arthur Smith, Hawley Smith, Scott Snyder, Isador Sokol, Charlie Sorenson, Steve	2006 1906 2005-06 1989-92 1927 1947-49 2002-04
Smith, Arthur Smith, Hawley Smith, Scott Snyder, Isador Sokol, Charlie Sorenson, Steve	2006 1906 2005-06 1989-92 1927 1947-49 2002-04
Smith, Arthur Smith, Hawley Smith, Scott Snyder, Isador Sokol, Charlie Sorenson, Steve	2006 1906 2005-06 1989-92 1927 1947-49 2002-04 1971-73
Smith, Arthur Smith, Hawley Smith, Scott Snyder, Isador Sokol, Charlie Sorenson, Steve Spack, George Steen, Sam	2006 1906 2005-06 1989-92 1927 1947-49 2002-04 1971-73 1996-98
Smith, Arthur Smith, Hawley Smith, Scott Snyder, Isador Sokol, Charlie Sorenson, Steve Spack, George Steen, Sam Steib, Bart	2006 1906 2005-06 1989-92 1927 1947-49 2002-04 1971-73 1996-98 1965, 67
Smith, Arthur Smith, Hawley Smith, Scott Snyder, Isador Sokol, Charlie Sorenson, Steve Spack, George Steen, Sam Steib, Bart Stein, Peter	2006 1906 2005-06 1989-92 1927 1947-49 2002-04 1971-73 1996-98 1965,67 2006
Smith, Arthur Smith, Hawley Smith, Scott Snyder, Isador Sokol, Charlie Sorenson, Steve Spack, George Steen, Sam Steib, Bart Steib, Bart Stephens, Eugene	2006 1906 2005-06 1989-92 1927 1947-49 2002-04 1971-73 1996-98 1965, 67 2006 1917
Smith, Arthur Smith, Hawley Smith, Scott Snyder, Isador Sokol, Charlie Sorenson, Steve Spack, George Steen, Sam Steib, Bart Steib, Bart Stephens, Eugene Stone, Webster	2006 1906 2005-06 1989-92 1927 1947-49 2002-04 1971-73 1996-98 1965,67 2006 1917 1915
Smith, Arthur Smith, Hawley Smith, Scott Snyder, Isador Sokol, Charlie Sorenson, Steve Spack, George Steen, Sam Steib, Bart Steib, Bart Steip, Peter Stephens, Eugene Stone, Webster Stout, David	2006 1906 2005-06 1989-92 1927 1947-49 2002-04 1971-73 1996-98 1965,67 2006 1917 1915 1968-70
Smith, Arthur Smith, Hawley Smith, Scott Snyder, Isador Sokol, Charlie Sorenson, Steve Spack, George Steen, Sam Steib, Bart Steib, Bart Stein, Peter Stophens, Eugene Stone, Webster Stout, David Stovall, David	2006 1906 2005-06 1989-92 1927 1947-49 2002-04 1971-73 1996-98 1965,67 2006 1917 1915
Smith, Arthur Smith, Hawley Smith, Scott Snyder, Isador Sokol, Charlie Sorenson, Steve Spack, George Steen, Sam Steib, Bart Steib, Bart Stein, Peter Stophens, Eugene Stone, Webster Stout, David Stovall, David	2006 1906 2005-06 1989-92 1927 1947-49 2002-04 1971-73 1996-98 1965,67 2006 1917 1915 1968-70
Smith, Arthur Smith, Hawley Smith, Scott Snyder, Isador Sokol, Charlie Sorenson, Steve Spack, George Steen, Sam Steib, Bart Steib, Bart Stein, Peter Stone, Webster Stone, Webster Stout, David Stovall, David Stratton, Chris	2006 1906 2005-06 1989-92 1927 1947-49 2002-04 1971-73 1996-98 1965,67 2006 1917 1915 1968-70 1971 2005-06
Smith, Arthur Smith, Hawley Smith, Scott Snyder, Isador Sokol, Charlie Sorenson, Steve Spack, George Steen, Sam Steib, Bart Steib, Bart Stein, Peter Stone, Webster Stout, David Stovall, David Stratton, Chris Strayhorn, Mike	2006 1906 2005-06 1989-92 1927 1947-49 2002-04 1971-73 1996-98 1965, 67 2006 1917 1915 1968-70 1971 2005-06 1980-83
Smith, Arthur Smith, Hawley Smith, Scott Snyder, Isador Sokol, Charlie Sorenson, Steve Spack, George Steen, Sam Steib, Bart Steib, Bart Steib, Bart Stephens, Eugene Stone, Webster Stout, David Stovall, David Stratton, Chris Strayhorn, Mike Streckroth, Bob	2006 1906 2005-06 1989-92 1927 1947-49 2002-04 1971-73 1996-98 1965, 67 2006 1917 1915 1968-70 1971 1915 1968-70 1971 2005-06 1980-83 1943
Smith, Arthur Smith, Hawley Smith, Scott Snyder, Isador Sokol, Charlie Sorenson, Steve Spack, George Steen, Sam Steib, Bart Steib, Bart Steib, Bart Stephens, Eugene Stone, Webster Stoval, David Stovall, David Stratton, Chris Strayhorn, Mike Streckroth, Bob Strohbehn, Tom	2006 1906 2005-06 1989-92 1927 1947-49 2002-04 1971-73 1996-98 1965,67 2006 1917 1915 1968-70 1971 2005-06 1980-83 1943 1999-02
Smith, Arthur Smith, Hawley Smith, Scott Snyder, Isador Sokol, Charlie Sorenson, Steve Spack, George Steen, Sam Steib, Bart Steib, Bart Stephens, Eugene Stone, Webster Stout, David Stovall, David Strayhorn, Mike Strayhorn, Mike Streckroth, Bob Strohbehn, Tom Strong, Kim	2006 1906 2005-06 1989-92 1927 1947-49 2002-04 1971-73 1996-98 1965,67 2006 1917 1915 1968-70 1971 2005-06 1980-83 1943 1999-02 1971
Smith, Arthur Smith, Hawley Smith, Scott Snyder, Isador Sokol, Charlie Sorenson, Steve Spack, George Steen, Sam Steib, Bart Steib, Bart Stein, Peter Stophens, Eugene Stone, Webster Stout, David Stovall, David Stratton, Chris Strayhorn, Mike Streckroth, Bob Strohbehn, Tom Strong, Kim	2006 1906 2005-06 1989-92 1927 1947-49 2002-04 1971-73 1996-98 1965,67 2006 1917 1915 1968-70 1971 2005-06 1980-83 1943 1999-02 1971 1916
Smith, Arthur Smith, Hawley Smith, Scott Snyder, Isador Sokol, Charlie Sorenson, Steve Spack, George Steen, Sam Steib, Bart Steib, Bart Stein, Peter Stone, Webster Stout, David Stovall, David Stratton, Chris Strayhorn, Mike Streckroth, Bob Strohbehn, Tom Stryker, Henry Stubbs, Tam	2006 1906 2005-06 1989-92 1927 1947-49 2002-04 1971-73 1996-98 1965, 67 2006 1917 1915 1968-70 1971 2005-06 1980-83 1943 1999-02 1971 1916 1953-54
Smith, Arthur Smith, Hawley Smith, Scott Snyder, Isador Sokol, Charlie Sorenson, Steve Spack, George Steen, Sam Steib, Bart Steib, Bart Stein, Peter Stone, Webster Stout, David Stovall, David Stratton, Chris Strayhorn, Mike Streckroth, Bob Strohbehn, Tom Stryker, Henry Stubbs, Tam	2006 1906 2005-06 1989-92 1927 1947-49 2002-04 1971-73 1996-98 1965, 67 2006 1917 1915 1968-70 1971 1971 2005-06 1980-83 1943 1999-02 1971 1916 1953-54 1946
Smith, Arthur Smith, Hawley Smith, Scott Snyder, Isador Sokol, Charlie Sorenson, Steve Spack, George Steen, Sam Steib, Bart Steib, Bart Stein, Peter Stone, Webster Stout, David Stovall, David Stratton, Chris Strayhorn, Mike Streckroth, Bob Strohbehn, Tom Stryker, Henry Stubbs, Tam	2006 1906 2005-06 1989-92 1927 1947-49 2002-04 1971-73 1996-98 1965,67 2006 1917 1915 1968-70 1971 2005-06 1980-83 1943 1999-02 1971 1916 1953-54 1946 1942
Smith, Arthur Smith, Hawley Smith, Scott Snyder, Isador Sokol, Charlie Sorenson, Steve Spack, George Steen, Sam Steib, Bart Steib, Bart Steib, Bart Steib, Bart Steib, Peter Stout, David Stovall, David Stovall, David Stratton, Chris Strayhorn, Mike Streckroth, Bob Strohbehn, Tom Strohg, Kim Stryker, Henry Stubbs, Tam Sudkamp, Don Sullivan, Charles	2006 1906 2005-06 1989-92 1927 1947-49 2002-04 1971-73 1996-98 1965,67 2006 1917 1915 1968-70 1971 2005-06 1980-83 1943 1999-02 1971 1916 1953-54 1946 1942
Smith, Arthur Smith, Hawley Smith, Scott Snyder, Isador Sokol, Charlie Sorenson, Steve Spack, George Steen, Sam Steib, Bart Steib, Bart Steib, Bart Steib, Rart Stephens, Eugene Stone, Webster Stout, David Stovall, David Stratton, Chris Strayhorn, Mike Streckroth, Bob Strohbehn, Tom Strong, Kim Stryker, Henry Stubbs, Tam Sudkamp, Don Sullivan, Charles Sundin, Corky	2006 1906 2005-06 1989-92 1927 1947-49 2002-04 1971-73 1996-98 1965,67 2006 1917 1915 1968-70 1971 2005-06 1980-83 1943 1999-02 1971 1916 1953-54 1946 1942 1930-32
Smith, Arthur Smith, Hawley Smith, Scott Snyder, Isador Sokol, Charlie Sorenson, Steve Spack, George Steen, Sam Steib, Bart Steib, Bart Stephens, Eugene Stone, Webster Stovall, David Strovall, David Strovall, David Stratton, Chris Strayhorn, Mike Streckroth, Bob Strohbehn, Tom Strong, Kim Stryker, Henry Stubbs, Tam Sudkamp, Don Sullivan, Charles Sundin, Corky Supplee, Jim	2006 1906 2005-06 1989-92 1927 1947-49 2002-04 1971-73 1996-98 1965,67 2006 1917 1915 1968-70 1971 2005-06 1980-83 1943 1999-02 1971 1916 1953-54 1946 1942 1930-32 1969
Smith, Arthur Smith, Hawley Smith, Scott Snyder, Isador Sokol, Charlie Sorenson, Steve Spack, George Steen, Sam Steib, Bart Steib, Bart Stephens, Eugene Stone, Webster Stout, David Stovall, David Strayhorn, Mike Strayhorn, Mike Strayhorn, Mike Strayhorn, Mike Streckroth, Bob Strohbehn, Tom Strong, Kim Stryker, Henry Stubbs, Tam Sudkamp, Don Sullivan, Charles Sundin, Corky Supplee, Jim	2006 1906 2005-06 1989-92 1927 1947-49 2002-04 1971-73 1996-98 1965,67 2006 1917 1915 1968-70 1971 2005-06 1980-83 1943 1999-02 1971 1916 1953-54 1942 1930-32 1969 1944
Smith, Arthur Smith, Hawley Smith, Scott Snyder, Isador Sokol, Charlie Sorenson, Steve Spack, George Steen, Sam Steib, Bart Steib, Bart Stephens, Eugene Stone, Webster Stovall, David Strovall, David Strovall, David Stratton, Chris Strayhorn, Mike Streckroth, Bob Strohbehn, Tom Strong, Kim Stryker, Henry Stubbs, Tam Sudkamp, Don Sullivan, Charles Sundin, Corky Supplee, Jim	2006 1906 2005-06 1989-92 1927 1947-49 2002-04 1971-73 1996-98 1965,67 2006 1917 1915 1968-70 1971 2005-06 1980-83 1943 1999-02 1971 1916 1953-54 1946 1942 1930-32 1969
Smith, Arthur Smith, Hawley Smith, Scott Snyder, Isador Sokol, Charlie Sorenson, Steve Spack, George Steen, Sam Steib, Bart Steib, Bart Stephens, Eugene Stone, Webster Stout, David Stovall, David Strayhorn, Mike Strayhorn, Mike Strayhorn, Mike Strayhorn, Mike Streckroth, Bob Strohbehn, Tom Strong, Kim Stryker, Henry Stubbs, Tam Sudkamp, Don Sullivan, Charles Sundin, Corky Supplee, Jim	2006 1906 2005-06 1989-92 1927 1947-49 2002-04 1971-73 1996-98 1965,67 2006 1917 1915 1968-70 1971 2005-06 1980-83 1943 1999-02 1971 1916 1953-54 1942 1930-32 1969 1944
Smith, Arthur Smith, Hawley Smith, Scott Snyder, Isador Sokol, Charlie Sorenson, Steve Spack, George Steen, Sam Steib, Bart Steib, Bart Stephens, Eugene Stone, Webster Stout, David Stovall, David Strayhorn, Mike Strayhorn, Mike Strayhorn, Mike Strayhorn, Mike Streckroth, Bob Strohbehn, Tom Strong, Kim Stryker, Henry Stubbs, Tam Sudkamp, Don Sullivan, Charles Sundin, Corky Supplee, Jim	2006 1906 2005-06 1989-92 1927 1947-49 2002-04 1971-73 1996-98 1965,67 2006 1917 1915 1968-70 1971 2005-06 1980-83 1943 1999-02 1971 1916 1953-54 1942 1930-32 1969 1944
Smith, Arthur Smith, Hawley Smith, Scott Snyder, Isador Sokol, Charlie Sorenson, Steve Spack, George Steen, Sam Steib, Bart Steib, Bart Steib, Bart Steib, Bart Steib, Bart Steib, Bart Steib, Bart Stephens, Eugene Stone, Webster Stovall, David Stovall, David Stovall, David Strotall, David Stratton, Chris Strayhorn, Mike Streckroth, Bob Strohbehn, Tom Strong, Kim Stryker, Henry Stubbs, Tam Sudkamp, Don Sullivan, Charles Sundin, Corky Supplee, Jim Swindell Sykes, Bin	2006 1906 2005-06 1989-92 1927 1947-49 2002-04 1971-73 1996-98 1965,67 2006 1917 1915 1968-70 1971 2005-06 1980-83 1943 1999-02 1971 1916 1953-54 1946 1942 1930-32 1969 1944 1930-32
Smith, Arthur Smith, Hawley Smith, Scott Snyder, Isador Sokol, Charlie Sorenson, Steve Spack, George Steen, Sam Steib, Bart Stein, Peter Stone, Webster Stout, David Stovall, David Stovall, David Strayhorn, Mike Strayhorn, Mike Streckroth, Bob Strohbehn, Tom Strong, Kim Stryker, Henry Stubbs, Tam Sudkamp, Don Sullivan, Charles Sundin, Corky Supplee, Jim Swindell Sykes, Bin	2006 1906 2005-06 1989-92 1927 1947-49 2002-04 1971-73 1996-98 1965, 67 2006 1917 1915 1968-70 1971 2005-06 1980-83 1943 1999-02 1971 1916 1953-54 1946 1942 1930-32 1956
Smith, Arthur Smith, Hawley Smith, Scott Snyder, Isador Sokol, Charlie Sorenson, Steve Spack, George Steen, Sam Steib, Bart Steib, Bart Stein, Peter Stout, David Stovall, David Stovall, David Stroall, David Stratton, Chris Strayhorn, Mike Streckroth, Bob Strohbehn, Tom Strohbehn, Tom Strong, Kim Stryker, Henry Stubbs, Tam Sudkamp, Don Sullivan, Charles Sundin, Corky Supplee, Jim Swindell Sykes, Bin	2006 1906 2005-06 1989-92 1927 1947-49 2002-04 1971-73 1996-98 1965,67 2006 1917 1915 1968-70 1971 2005-06 1980-83 1943 1999-02 1971 1916 1953-54 1946 1942 1930-32 1969 1944 1930-32
Smith, Arthur Smith, Hawley Smith, Scott Snyder, Isador Sokol, Charlie Sorenson, Steve Spack, George Steen, Sam Steib, Bart Steib, Bart Steib, Bart Steib, Bart Steib, Bart Stout, David Stout, David Stovall, David Strotall, David Stratton, Chris Strayhorn, Mike Streckroth, Bob Strohbehn, Tom Strong, Kim Stryker, Henry Stubbs, Tam Sudkamp, Don Sullivan, Charles Sundin, Corky Supplee, Jim Swindell Sykes, Bin	2006 1906 2005-06 1989-92 1927 1947-49 2002-04 1971-73 1996-98 1965, 67 2006 1917 1915 1968-70 1971 2005-06 1980-83 1943 1999-02 1971 1916 1953-54 1946 1942 1930-32 1956
Smith, Arthur Smith, Hawley Smith, Scott Snyder, Isador Sokol, Charlie Sorenson, Steve Spack, George Steen, Sam Steib, Bart Steib, Bart Steib, Bart Steib, Bart Steib, Bart Stout, David Stout, David Stovall, David Strotall, David Stratton, Chris Strayhorn, Mike Streckroth, Bob Strohbehn, Tom Strong, Kim Stryker, Henry Stubbs, Tam Sudkamp, Don Sullivan, Charles Sundin, Corky Supplee, Jim Swindell Sykes, Bin	2006 1906 2005-06 1989-92 1927 1947-49 2002-04 1971-73 1996-98 1965,67 2006 1917 1915 1968-70 1971 2005-06 1980-83 1943 1999-02 1971 1916 1953-54 1946 1942 1930-32 1964 1930-32 1956 1939-41 1966-68
Smith, Arthur Smith, Hawley Smith, Scott Snyder, Isador Sokol, Charlie Sorenson, Steve Spack, George Steen, Sam Steib, Bart Steib, Bart Steib, Bart Stein, Peter Stone, Webster Stout, David Stovall, David Stovall, David Stratton, Chris Stratyhorn, Mike Streckroth, Bob Strohbehn, Tom Strohg, Kim Stryker, Henry Stubbs, Tam Sudkamp, Don Sullivan, Charles Sundin, Corky Supplee, Jim Swindell Sykes, Bin Tabscott, Robert Taffe, John Taylor, Billy Taylor, Greg	2006 1906 2005-06 1989-92 1927 1947-49 2002-04 1971-73 1996-98 1965,67 2006 1917 1915 1968-70 1971 2005-06 1980-83 1943 1999-02 1971 1916 1953-54 1943 1942 1956 1942 1930-32 1969 1944 1930-32 1956 1939-41 1966-68 1987-89
Smith, Arthur Smith, Hawley Smith, Scott Snyder, Isador Sokol, Charlie Sorenson, Steve Spack, George Steen, Sam Steib, Bart Steib, Bart Steib, Bart Steib, Bart Steib, Bart Steib, Bart Steib, Bart Stout, David Stovall, David Stovall, David Stovall, David Stovall, David Stroth, Chris Strayhorn, Mike Streckroth, Bob Strohbehn, Tom Strong, Kim Stryker, Henry Stubbs, Tam Sudkamp, Don Sullivan, Charles Sundin, Corky Supplee, Jim Swindell Sykes, Bin Tabscott, Robert Taffe, John Taylor, Billy Taylor, Greg Taylor, Horace	2006 1906 2005-06 1989-92 1927 1947-49 2002-04 1971-73 1996-98 1965,67 2006 1917 1915 1968-70 1971 2005-06 1980-83 1943 1999-02 1971 1916 1953-54 1943 1943 1999-02 1971 1916 1953-54 1942 1930-32 1969 1944 1930-32 1956 1939-41 1966-68 1987-89 1927-28
Smith, Arthur Smith, Hawley Smith, Scott Snyder, Isador Sokol, Charlie Sorenson, Steve Spack, George Steen, Sam Steib, Bart Steib, Bart Steib, Bart Stein, Peter Stone, Webster Stout, David Stovall, David Stovall, David Stratton, Chris Stratyhorn, Mike Streckroth, Bob Strohbehn, Tom Strohg, Kim Stryker, Henry Stubbs, Tam Sudkamp, Don Sullivan, Charles Sundin, Corky Supplee, Jim Swindell Sykes, Bin Tabscott, Robert Taffe, John Taylor, Billy Taylor, Greg	2006 1906 2005-06 1989-92 1927 1947-49 2002-04 1971-73 1996-98 1965,67 2006 1917 1915 1968-70 1971 2005-06 1980-83 1943 1999-02 1971 1916 1953-54 1943 1942 1956 1942 1930-32 1969 1944 1930-32 1956 1939-41 1966-68 1987-89


A REAL PROPERTY.	144-046
Feckler,	1931
Finker, Dave	1972
Fodd, John	1922-25
Fodd, Lee	1924-27
Frammell, Jeff	1971-73
Traver, Tony 198	81, 83-85
Trimble, Scott	1984-87
Trout, Tim	1985-88
Frueheart, John	1935
Frumbower, Adam Fucker, Rudy	2004-06 1973
Furk, Bill	1973
Furner, Bud	1980
Furner, Henry	1912-14
Tyler, Ken	1986-87
	1074 76
/ail, Dennis / / ///////////////////////////////	<u>1974-76</u> 1913
Van Home, Hany Vandeweghe, Al	1942-43
Varga, Ray 19	56-57, 59
/aughan, Dick	1946
/aughn, Bev	1958-61
/eres, Rich	1980-81
/erkey, Matt	1993-96
/iglianco, Thomas	2002-03
Wagner, Tim	1978-81
Wakefield, Eric	1989-92
Walker, Dave	1966-67
Wallace,	1915-16
Nallick, Clair	1926-27
Walter, Tim	1964-66
Ward, Jim	1942-43
Narns, Jim	1970-72
Natkins, Sam Natson, Bruce	<u>1923</u> 1906
Watson, Bruce Weaver, Walter	1900
Webb, Paul	1948
Weidner, Brant	1980-83
Wenk, Walter	1964-66
Wesson, Harrison	1925
White, Doc	1944-45
Whitley, Scott	1978-81
Williams, Harvey 19	13, 15-16
Williams, Woody	<u>1946</u> 1934
<u>Wilson, Connie</u> Wilson, Paul	1954
Wilson, Paul Wilson, Willard	1912
Winn, Waffles	1927-29
Winter, Mit	1998-01
Nithers, H.V.	1966
Nolf, Brian	1966
Noods, Bettle	1913
Noollum, Charles	1960-62
Norrell	1933
Nortman, Chuck	<u>1973-74</u> 1944-45
Wright, Austin Wright, Jack	1944-45
Wyatt, Albert	1915
\ V /	
\"/	
reager, Frank	1938-39
Young, Clyde	1926
Young, Whiting	1920-23
Younkin, Ed	1962-63



2006-07 WILLIAM AND MARY MEN'S BASKETBALL MEDIA GUIDE

STAFF

HISTORY



SCORING

ANNUAL SCORING LEADERS

Year	PLAYER	POINTS	Avg
2006	Calvin Baker	324	11.6
2005	Corey Cofield	382	13.2
2004 2003	Adam Hess Adam Hess	568 564	20.3 20.1
2003	Mike Johnson	334	11.5
2002	Jim Moran	382	13.6
2000	Jim Moran	387	14.1
1999	Jim Moran	357	13.2
	Randy Bracy	240	13.3
1998	Randy Bracy	448	17.2
1997	Bobby Fitzgibbons	409	14.6
1996 1995	Carl Parker Kurt Small	396 484	15.2 17.9
1993	Kurt Small	404 423	17.9
1993	Thomas Roberts	470	17.4
1992	Thomas Roberts	449	15.5
1991	Thomas Roberts	454	16.8
1990	Scott Smith	409	14.6
1989	Tom Bock	408	16.3
1988	Tim Trout	489	16.9
1987	Tim Trout	346	12.8
1986 1985	Scott Coval Keith Cieplicki	341 566	12.2 20.2
1985	Keith Cieplicki	429	15.3
1983	Keith Cieplicki	465	16.0
1982	Keith Cieplicki	352	12.6
1981	Scott Whitley	297	10.6
	Mike Strayhorn	266	11.1
1980	Scott Whitley	349	13.4
1979	Scott Whitley	322	12.4
1978 1977	John Lowenhaupt John Lowenhaupt	504 518	19.4 17.3
1977	John Lowenhaupt	447	17.5
1970	Ron Satterthwaite	372	16.9
1975	Ron Satterthwaite	473	16.9
1974	Mike Arizin	471	17.4
1973	Mike Arizin	465	17.2
1972	Jeff Trammell	437	16.2
1971	Tom Jasper	519	19.2
1970 1969	Bob Sherwood Dave Daugherty	506 372	18.7 14.3
1968	Bob Sherwood	545	22.7
1967	Ron Panneton	516	20.6
1966	Ben Pomeroy	411	17.1
1965	Walter Wenk	358	14.3
	Martin Morris	335	16.0
1964	Dave Hunter	380	17.3
1963	Bob Harris	353	14.7
1962 1961	Roger Bergey Jeff Cohen	361 575	15.0
1960	Jeff Cohen	628	24.0 24.2
1959	Jeff Cohen	395	16.5
	Roy Lange	340	17.0
1958	Roy Lange	583	20.1
1957	Don Engelken	372	13.8
1956	Dick Savage	431	16.6
1955	John Mahoney	656	27.3
1954 1953	John Mahoney Bill Chambers	456 465	19.8 20.2
1953 1952	Bill Chambers	465 459	20.2 16.4
1952	Bill Chambers	532	17.2
1950	Chet Giermak	646	20.8
1949	Chet Giermak	740	21.8
1948	Chet Giermak	394	17.1

45 Chet Giermak vs. Baltimore (1/11/49) 5. 39 Scott Smith at George Mason (2/15/90) 6. 38 Tom Bock at Towson (1/16/89) 38 Ron Panneton vs. The Citadel (2/3/68) 38 Ron Panneton at Richmond (1/14/67) 38 Jeff Cohen vs. West Virginia (3/3/61) 10. 37 Bill Chambers vs. Virginia (2/14/53) 11. 36 Adam Hess at Drexel (2/7/04) 36 Mit Winter vs. James Madison (1/24/01) 36 Chet Giermak at Colby (12/6/49) 14. 35 Adam Hess vs. VCU (2/19/03) 35 Adam Hess at Hampton (2/3/03) 35 Mike Arizin vs. Richmond (12/11/73) 35 Tom Jasper vs. Georgetown (12/7/70) 35 Jeff Cohen at Richmond (1/9/60) 35 Jim Kaplan at VMI (2/18/57) 20. 34 Adam Hess vs. VCU (1/18/03) 34 Keith Cieplicki vs. Drexel (12/1/84) 34 Bob Sherwood at Richmond (2/24/68) 34 Jeff Cohen vs. West Virginia (2/26/60) 34 Jeff Cohen West Virginia (1/30/60) 25. 33 Adam Hess vs. Char. Southern (1/2/03) 33 Mike Arizin vs. Furman (3/1/74) 33 Dave Daugherty vs. Air Force (12/28/68) Ron Panneton at J'ville (12/20/65) 33 33 Ben Pomeroy vs. Virginia (12/1/65) 33 Dave Hunter at Virginia Tech (2/10/64) 31. 32 Jim Moran at Hampton (11/28/98) 32 Randy Bracy at Wichita St. (12/28/97) 32 Matt Verkey vs. GMU (2/27/95) 32 Keith Cieplicki vs. GMU (2/23/85) 32 Ron Satterthwaite at Furman (1/25/75) 32 Tom Jasper at Duke (12/13/69) 32 Ron Panneton vs. Loyola (1/6/68) 32 Tim Walter at Georgia Tech (12/21/64) 32 Bill Chambers vs. VMI (2/10/51) 32 Chet Giermak vs. Randolph-Macon (1949) 32 Chet Giermak vs. Pens. NAS (1949-50) 42. 31 Adam Hess at Campbell (12/30/02)

SINGLE-GAME SCORING

(all 30-point games) 1. 49 Jeff Cohen vs. Richmond (2/25/61)

47 John Mahoney at Furman (12/3/54)

45 Bill Chambers vs. Wash. & Lee (2/21/53)

2.

3.



HECORDS

Adam Hess had six games of 30 or more points during his W&M career.

- 31 Adam Duggins vs. ORU (11/28/99)
- 31 Terence Jennings at ECU (1/10/98)
- 31 Kurt Small at Loyola (1/30/94)
- 31 Thomas Roberts at ECU (2/26/92)
- 31 Jimmy Apple vs. Loyola (1/3/90)
- 31 Tim Trout vs. George Mason (3/6/88)
- 31 Keith Cieplicki vs. Navy (3/8/85) John Lowenhaupt vs. ECU (3/5/75) 31
- Ran Panneton vs. Hamp.-Syd. (1/11/67) 31
- 31 Jeff Cohen vs. VMI (12/15/59)
- 31 Bill Chambers at VMI (2/19/52)
- 54. 30 Nick D'Antoni at The Citadel (11/26/01) 30 Justin Jackette vs. American (2/25/99)
 - 30 Jim Moran vs. Elon (12/22/98)
 - 30 Carl Parker vs. Marymount (11/29/95)
 - Kurt Small at UNCW (2/12/94) 30
 - 30 Tom Bock at Stetson (12/30/88) 30 Scott Whitley vs. Richmond (2/26/80)
 - 30 John Lowenhaupt at ECU (2/10/77)
 - 30 Ron Satterthwaite vs. ODU (2/5/76)
 - 30 Jeff Trammell at Rice (12/22/71)
 - 30 Steve Dodge vs. Rice (1/6/71)
 - 30 Tom Jasper vs. East Carolina (2/18/70)
 - 30 Tom Jasper vs. NC State (12/1/69)
 - 30 Bob Sherwood vs. Loyola (1/6/68)
 - Ron Panneton at Furman (2/13/67) 30 30
 - Jeff Cohen vs. West Virginia (2/27/59)
 - 30 Jeff Cohen vs. Navy (2/8/58) 30 John Mahoney at Wash. & Lee (2/6/54)
 - 30 Chet Giermak at Seton Hall (12/30/50)

SINGLE-SEASON SCORING


PLAYER	S EASON	G	Ρτs
1. Chet Giermak	1949	34	740
2. John Mahoney	1955	24	656
3. Chet Giermak	1950	31	646
4. Jeff Cohen	1960	26	628
5. Roy Lange	1958	29	583
6. Jeff Cohen	1961	24	575
7. Adam Hess	2004	28	568
8. Keith Cieplicki	1985	28	566
9. Adam Hess	2003	28	564
10. Bob Sherwood	1968	24	545
11. Bill Chambers	1951	31	532

STAFF

MEDIA

Jeff Cohen scored a W&M record 49 points against Richmond on Feb. 25, 1961.

SCORING



Bob Sherwood averaged 22.7 points per game in 1968.

12. Tom Jasper	1971	27	519
13. John Lowenhaupt	1977	30	518
14. Ron Panneton	1967	25	516
15. Bob Sherwood	1970	27	506
16. John Lowenhaupt	1978	26	504
17. Tim Trout	1988	29	489
18. Kurt Small	1995	27	484
19. Ron Satterthwaite	1975	28	473
20. Mike Arizin	1974	27	471

CAREER SCORING


(all 1,000-point scorers)

PLAYER	Seasons	G	Ртѕ
1. Chet Giermak	JEASONS 1947-50	G 111	2052
2. Jeff Cohen	1947-50	103	2032
3. John Lowenhaupt	1975-78	112	1866
4. Keith Cieplicki	1982-85	113	1812
5. Thomas Roberts	1990-93	111	1765
6. Kurt Small	1992-95	108	1487
7. Bill Chambers	1951-53	82	1456
8. John Mahoney	1952-55	78	1446
9. Ron Satterthwaite	1974-77	106	1394
10. Adam Hess	2002-04	75	1341
11. Ed McMillan	1948-51	120	1340
12. Scott Smith	1989-92	107	1339
13. Jim Moran	1998-01	107	1324
14. Randy Bracy	1996-99	92	1229
15. Matt Verkey	1993-96	106	1209
16. Roy Lange	1956-59	88	1192
17. Bev Vaughan	1958-61	88	1185
18. Ron Panneton	1966-68	73	1182
19. Matt Courage	1973-75, 77	110	1164
20. Carl Parker	1993-96	107	1150
21. Kevin Richardson	1982-85	113	1139
22. Ben Pomeroy	1965-67	74	1085
23. Scott Whitley	1978-81	101	1061
24. Bob Sherwood	1968, 70	51	1051
25. Corey Cofield	2004-P	85	1039
26. Bill Barnes	1979-82	109	1028
27. Jimmy Apple	1988-91	86	1017
28. Tim Trout	1985-88	100	1011

SINGLE-SEASON SCORING AVERAGE

(minimum 15 games)				
PLAYER	SEASON	G	Pτs	Avg
1. John Mahoney	1955	24	656	27.3
2. Jeff Cohen	1960	26	628	24.2
3. Jeff Cohen	1961	24	575	24.0
4. Bob Sherwood	1968	24	545	22.7
5. Chet Giermak	1949	34	740	21.8
6. Chet Giermak	1950	31	646	20.8
7. Ron Panneton	1967	25	516	20.6
8. Adam Hess	2004	28	568	20.3
9. Bill Chambers	1953	23	465	20.2
10. Keith Cieplicki	1985	28	566	20.2
11. Adam Hess	2003	28	564	20.1
12. Roy Lange	1958	29	583	20.1
13. John Mahoney	1954	23	456	19.8
14. John Lowenhaupt	1978	26	504	19.4
15. Tom Jasper	1971	27	519	19.2
16. Bob Sherwood	1970	27	506	18.7
17. Kurt Small	1995	27	484	17.9
18. Mike Arizin	1974	27	471	17.4
19. Thomas Roberts	1993	27	470	17.4
20. Dave Hunter	1964	22	380	17.3

CAREER SCORING AVERAGE (minimum 50 games) PLAYER SEASONS G PTS AVG 1. Bob Sherwood 1968-70 51 1051 20.6 2. Jeff Cohen 1958-61 103 2003 19.4 3. John Mahoney 1952-55 78 1446 18.5 4. Chet Giermak 1947-50 111 2052 18.5 5. Tom Jasper 1970-71 982 18.2 54 6. Adam Hess 2002-04 75 1341 17.9 7. Bill Chambers 1951-53 82 1456 17.8 8. Mike Arizin 1973-74 54 936 17.3 9. John Lowenhaupt 1975-78 112 1866 16.7 10. Ron Panneton 1966-68 73 1182 16.2 11. Keith Cieplicki 1982-85 113 1812 16.0 12. Thomas Roberts 1990-93 111 1765 15.9 13. Ben Pomeroy 1965-67 74 1085 14.7 14. Steve Dodge 1969-71 63 892 14.2 15. Dave Hunter 1963-64 60 829 13.8 16. Kurt Small 1992-95 108 1487 13.8



John Lowenhaupt is one of only four W&M players to score 1,800 points in his career.



RECORDS

John Ma

8.

9

10.

1993

1961

1996

27

24

26

2025

1800

1923

75.0

75.0

74.0

18. Bok 19. Bev	v Lange oby Fitzgibbo v Vaughan ndy Bracy	ons	1956-59 1996-97 1958-61 1996-99	88 54 88 92	1192 13.5 728 13.5 1185 13.5 1229 13.4
1	FEAM SING	LE-S	SEASON S	SCOI	RING
	YEAR	G	Ρτ	5	
1.	1949	34	219	93	
2.	1977	30	21	75	
3.	1970	27	21	17	
4.	1958	29	21	10	
5.	1951	31	20	52	
6.	1988	29	20	51	
7.	1973	27	204	47	
8.	1955	25	20.	35	
9.	1993	27	202	25	
10.	1952	28	20	13	
Т	EAM SEASO	DN S	SCORING	AVE	RAGE
	Year	G	Ρτ	5	Avg.
1.	1955	25	20	35	81.4
2.	1953	23	18	17	79.0
3.	1970	27	21	17	78.4
4.	1960	26	20	11	77.3
5.	1968	24	184	46	76.9
6.	1973	27	204	47	75.8
7.	1956	26	19	55	75.2

ahoney averaged a school record 27.3
points per game in 1955.

	1958-61	88	1185	13.5
	1996-99	92	1229	13.4
LE-S	SEASON (SCO	RING	
G	Ρτ	5		
34	219	93		
30	21	75		
27	21	17		
29	21	10		
31	200	52		
29	20	51		
27	204	47		
25	20	35		
27	202	25		
28	20	13		
DN S	SCORING	AVE	RAGE	
G	Ρτ	5	Ave	i.
25	20	35	81.4	4
23	18	17	79.0	0
27	21	17	78.4	4
26	201	1 1	77.	2

1
RDS
2

THE COLLEGE

PREVIEW

STAFF

THE TRIBE

OPPONENTS

2005-06 REVIEW

HISTORY

REBOUNDING

ANNUAL REBOUND LEADERS

			-
Year	PLAYER	REBOUNDS	Avg.
2006	Corey Cofield	132	4.7
2005	Corey Cofield	200	6.9
2004	Adam Hess	187	6.7
2003	Adam Hess	177	6.3
2002	Mike Johnson	218	7.5
2001 2000	Mike Johnson	203	7.3
2000	Adam Duggins Tom Strohbehn	155 154	5.5 5.5
1999	Tom Strohbehn	191	5.5 7.1
1998	David Grabuloff	167	6.2
1997	Shaka Arnold	209	7.5
1996	David Cully	244	9.8
1995	David Cully	287	10.6
1994	David Cully	233	9.0
1993	Todd Cauthorn	235	8.7
1992	Ben Blocker	203	7.0
1991	Ben Blocker	175	6.3
1990	Scott Smith	157	5.6
1989	Tom Bock	155	6.2
1988	Tim Trout	267	9.2
1987	Tim Trout	190	7.0
1986	Ken Lambiotte	137	5.1
1985	Kevin Richardson	206	7.4
1984	Kevin Richardson	188	6.7
1983	Brant Weidner	179	6.2
1982	Brant Weidner	137	4.9
1981	Bill Barnes	140	5.0
1980	Bill Barnes	112	4.1
	Ken Bowen	111	4.3
1979	Scott Whitley	124	4.8
1978	John Lowenhaup		6.3
1977	Matt Courage	264	8.8
1976	John Lowenhaup		6.4
1975	John Lowenhaup		5.6 6.0
1974	Mike Courage Mike Arizin	157 210	6.0 7.8
1974	Mike Arizin	197	7.8
1972	Jeff Trammell	230	8.5
1971	Tom Jasper	230	8.6
1970	Bob Sherwood	271	10.0
1969	Dave Daugherty	243	9.3
1968	Bob Sherwood	253	10.5
1967	Ben Pomeroy	308	12.3
1966	Ben Pomeroy	300	12.5
1965	Ben Pomeroy	278	11.1
1964	Martin Morris	264	12.0
1963	Kirk Gooding	302	15.1
1962	Bob Harris	159	6.6
	Kirk Gooding	146	10.4
1961	Jeff Cohen	424	17.7
1960	Jeff Cohen	471	18.1
1959	Jeff Cohen	413	17.2
1958	Jeff Cohen	371	12.8
1957	Bob Hoitsma	277	10.3
1956	Dick Savage	201	7.7
1956	Bob Hoitsma	200	8.0
1955 1954	John Mahoney John Mahoney	312	13.0
1954 1953	Bill Chambers	306 498	13.3 21.7
1953	Bill Chambers	498 509	18.2
1952	Sin Chambers	309	10.2

7. John Mahoney

8. John Mahoney

10. Ben Pomeroy

9. Jeff Cohen

1. Jeff Cohen

3. Kirk Gooding

4. Ben Pomeroy

9. David Cully

10. Tom Jasper

2. Bill Chambers 1951-53

5. John Mahoney 1952-55

6. Bob Sherwood 1968, 70

7. Martin Morris 1963-65

8. Bob Hoitsma 1952, 56-57 58

PLAYER

1954

1955

1958

1966

CAREER REBOUND AVERAGE

(minimum 50 games)

SEASONS

1958-61

1961-63

1965-67

1993-96

1970-71

23

24

29

24

G Reb

82

58

74 886 12.0

78 869

51 524

67 629 9.4

306

312

371

300

103 1679 16.3

710

512 8.8

93 783 8.4

54 444 8.2

1270 15.5

13.3

13.0

12.8

12.5

Avg

12.2

11.1

10.3

SINGLE-GAME REBOUNDS


5	INGLE-U	iAME KE	BUU	ND2	
1. 51* Bil	1. 51* Bill Chambers vs. Virginia (2/14/53)				
2. 31 Jef	2. 31 Jeff Cohen vs. Richmond (2/25/61)				
31 Ch	, , , , , , , , , , , , , , , , , , ,				
4. 27 Kir	k Goodir	ng vs. GW	(2/19	9/63)	
27 Jef	f Cohen	at Richm	ond (12/30/	59)
6. 26 Da	vid Cully	vs. VMI (1/17/	96)	
7. 25 Jef	f Cohen	at West V	irgini	a (12/3	/60)
8. 24 Too	dd Cautho	orn vs. Th	e Cita	del (12/	(5/92)
24 Jef	f Cohen	vs. Richm	ond	(1/10/5	i9)
10. 23 Jef	f Cohen	vs. Richm	ond	(3/1/58	3)
23 Jol	hn Maho	ney vs. Vl	MI (2/	12/55)	
* NCAA Red	cord				
SI	NGI F-SF	ASON R	FRA	INNS	
PLAYER		SEASO	-	G	Reb.
1. Bill Cham	hore	1952	N I	28	509
2. Bill Char		1952		23	498
3. Jeff Cohe		1960		26	471
4. Jeff Cohe		1961		24	424
5. Jeff Cohe		1959		24	413
6. Jeff Cohe		1958		29	371
7. John Ma		1955		24	312
8. Ben Pom		1967		25	308
9. John Ma		1954		23	306
10. Kirk Go		1963		20	302
	ounig	1905		20	502
_	CARE	ER REBO	-	-	_
PLAYER		SEASO		G	REB
1. Jeff Cohe		1958-		103	1679
2. Bill Cham		1951-		82	1270
3. Ben Pom		1965-		74	886
4. John Ma		1952-		78	869
5. David Cu		1993-		93	783
6. Chuck Sa		1957-		94	717
7. Matt Cou	5	1973-		110	714
8. Kirk Goo		1961-		58	710
9. John Lov				112	669
10. Thomas	; Roberts	1990-	93	111	655
SINLG	E-SEASO	N REBO	UND	AVER	AGE
PLAYER		S EASON	G	Reb	Avg
1 .Bill Cham		1953	23	498	21.7
2. Bill Cham		1952	28	509	18.2
3. Jeff Cohe		1960	26	471	18.1
4. Jeff Cohe		1961	24	424	17.7
5. Jeff Cohe		1959	24	413	17.2
6. Kirk Goo	ding '	1963	20	302	15.1

RECORDS

	TEAM SIN	GLE-SEAS	ON REBOUNDS
	YEAR	G	Reb
1.	1952	28	1534
2.	1960	26	1359
3.	1961	24	1313
4.	1953	23	1219
5.	1977	30	1206
6.	1970	27	1202
7.	1975	28	1152
	1957	27	1152
9.	1973	27	1129
10.	1959	24	1126

TEAM SINLGE-SEASON REBOUNDING AVERAGE

	Year	G	Reb	Avg
1.	1952	28	1534	54.8
2.	1961	24	1313	54.7
3.	1953	23	1219	53.0
4.	1960	26	1359	52.3
5.	1959	24	1126	46.9
б.	1963	24	1094	45.6
7.	1965	25	1125	45.0
8.	1970	27	1202	44.5
9.	1962	24	1060	44.2
10.	1964	22	961	43.7



Bill Chambers holds the NCAA record for rebounds in a game with 51 against Virginia on Feb. 14, 1953.

2006-07 WILLIAM AND MARY MEN'S BASKETBALL MEDIA GUIDE

STAFF

HISTORY



SINGLE-GAME ASSISTS

- 15 Scott Coval vs. George Mason (2/23/85) 1.
- 2. Scotty Scott vs. Elon (12/22/98) 14
- 3. 12 David Cox vs. George Mason (2/27/95) 4.
 - 11 Nick D'Antoni at GMU (1/31/04)
 - 11 Nick D'Antoni at Towson (1/14/04) 11
 - Scotty Scott vs. Campbell (12/22/99) 11 Randy Bracy vs. Geo. Mason (2/26/96)
 - 11 Matt O'Reilly at Towson (1/16/89)
 - Scott Coval vs. Delaware (1/30/85) 11
 - Billy Barnes vs. Richmond (1/20/82) 11
 - 11 John Lowenhaupt at Furman (1/22/77)
- 12. 10 Nick D'Antoni at Hofstra (1/24/04)
 - Kurt Small vs. George Mason (2/27/95) 10
 - 10 David Cox vs. American (2/15/95)
 - 10 David Cox vs. James Madison (2/7/94)
 - 10 David Cox at Holy Cross (1/5/93)
 - Curtis Pride vs. East Carolina (2/24/88) 10
 - Scott Coval vs. Drexel (12/1/84) 10
 - 10 George Spack vs. Richmond (2/26/72)

SINGLE-SEASON ASSISTS

PLAYER	S EASON	G	Азт
1. Scott Coval	1985	27	168
2. Nick D'Antoni	2004	28	159
3. Bill Barnes	1982	28	128
4. John Lowenhaupt	1977	30	123
5. Matt O'Reilly	1989	28	121
6. David Cox	1994	27	120
7. Randy Bracy	1996	26	119
8. John Lowenhaupt	1978	26	118
9. David Cox	1995	26	116
10. Ron Satterthwaite	1975	28	113

CAREER ASSISTS PLAYER **S**EASONS G 1. Scott Coval 1983-86 110 1975-78 2. John Lowenhaupt 112 3. Brendan Connor 1990-93 102 4. Randy Bracy 1996-99 92

1975-78

5. Mike Enoch

Азт

409

369

358


351

344

110

10.

1996



Randy Bracy holds the W&M career assists average record with 3.82 per game over his four-year career.

6. Bill Barnes	1979-82	109	341
7. Nick D'Antoni	2002-05	107	340
8. David Cox	1992-95	109	336
9. Ron Satterthwaite	1974-77	106	331
10. Matt O'Reilly	1987-90	106	297

SINGLE-SEASON ASSIST AVERAGE

PLAYER	S EASON	G	Asт	Avg
1. Scott Coval	1985	27	168	6.22
2. Nick D'Antoni	2004	28	159	5.68
3. Randy Bracy	1996	26	119	4.58
4. Bill Barnes	1982	28	128	4.57
5. John Lowenhaupt	1978	26	118	4.54
6. David Cox	1995	26	116	4.46
7. David Cox	1994	27	120	4.44
8. Matt O'Reilly	1989	28	121	4.32
9. Randy Bracy	1998	26	107	4.12
10. John Lowenhaupt	1977	30	123	4.10

CAREER ASSIST AVERAGE

(minimum 50 games) PLAYER SEASONS G Азт Avg 1. Randy Bracy 1996-99 92 351 3.82 2. Scott Coval 1983-86 110 409 3.72 3. Brendan Connor 1990-93 102 358 3.51 4. John Lowenhaupt 1975-78 112 369 3.29 5. Nick D'Antoni 2002-05 340 107 3.17 6. Bill Barnes 1979-82 109 341 3.13 7. Mike Enoch 1975-78 110 344 3.13 8. Ron Satterthwaite 1974-77 106 331 3.12 9. David Cox 1992-95 109 336 3.08 10. Curtis Pride 1987-90 94 287 3.05

TEAM SINGLE-SEASON ASSISTS

	ILAM JINU	ILL-ULMU	
	YEAR	G	Азт
1.	1977	30	508
2.	1985	28	455
3.	2004	28	442
4.	1988	29	435
5.	1978	26	419
6.	1990	28	411
7.	1992	29	405
8.	1989	28	397
9.	1984	28	396
10.	1998	27	395

TEA	M SINGLE-S	SEASON A	SSIST AV	ERAGE
	YEAR	G	Ast	Avg
1.	1977	30	508	17.0
2.	1985	28	455	16.3
3.	1978	26	419	16.1
4.	2004	28	442	15.8
5.	1988	29	435	15.0
6.	1990	28	411	14.7
7.	1998	27	395	14.6
8.	1993	27	391	14.5
9.	1987	27	388	14.4

26

373

14.4

RECORDS

ANNUAL ASSIST LEADERS

Year	PLAYER	Assists	Avg
2006	Calvin Baker	100	3.57
2005	Nathan Mann	76	2.62
2004	Nick D'Antoni	159	5.68
2003	Sherman Rivers	71	2.54
2002	Nick D'Antoni	79	2.72
2001	Sherman Rivers	74	2.64
2000	Scotty Scott	84	3.36
1999	Scotty Scott	71	2.63
1998	Randy Bracy	107	4.12
1997	Randy Bracy	59	2.68
1996	Randy Bracy	119	4.58
1995	David Cox	116	4.46
1994	David Cox	120	4.44
1993	Brendan Connor	97	3.73
1992	Thomas Roberts	67	2.31
	Brendan Connor	64	3.05
1991	Brendan Connor	108	4
1990	Curtis Pride	95	3.52
1989	Matt O'Reilly	121	4.32
1988	Curtis Pride	102	3.78
1987	Scott Trimble	85	3.4
1986	Scott Coval	111	3.96
1985	Scott Coval	168	6.22
1984	Scott Coval	100	3.7
1983	Keith Cieplicki	91	3.14
1982	Bill Barnes	128	4.57
1981	Bill Barnes	88	3.14
1980	Bill Barnes	82	3.04
1979	Scott Whitley	55	2.12
1978	John Lowenhaupt	118	4.54
1977	John Lowenhaupt	123	4.1
1976	John Lowenhaupt	85	3.04
1975	Not available		
1974	Ron Satterthwait	92	0.86
1973	Tom Pfingst	81	1.13
1972	George Spack	101	3.74

REVIEW

MEDIA

FIELD COAL

ANNUAL FIELD GOAL PCT. LEADERS			
	(minimum 200 a	ttempts)	
Year	PLAYER	FGM-FGA	Рст.
2006	Corey Cofield	112-202	.554
2005	Corey Cofield	119-248	.480
2004	Corey Cofield	126-224	.563
2003	Adam Hess	191-409	.467
2002	Mike Johnson	107-260	.412
2001	Jim Moran	135-289	.467
2000	Jim Moran	140-303	.462
1999	Jim Moran	129-265	.487
1998	Terence Jennings	129-260	.496
1997	Terence Jennings	103-214	.481
1996	Carl Parker	164-274	.599
1995	Carl Parker	166-305	.544
1994	Matt Verkey	116-275	.422
1993	Todd Cauthorn	132-244	.541
1992	Scott Smith	146-317	.461
1991	Scott Smith	149-303	.492
1990	Scott Smith	163-302	.540
1989	Tom Bock	162-328	.494
1988	Tim Trout	190-364	.522
1987	Tom Bock	98-205	.478
1986	Ken Lambiotte	112-236	.475
1985	Keith Cieplicki	235-413	.569
1984	Gary Bland	115-201	.572
1983	Keith Cieplicki	167-310	.539
1982	Keith Cieplicki	144-275	.524
1981	Mike Strayhorn	115-219	.525
1980	Bill Barnes	99-204	.485
1979	Ken Bowen	110-204	.539
1978	John Lowenhaupt	195-337	.579
1977	John Lowenhaupt	192-374	.513
1976	John Lowenhaupt	180-358	.503
1975 1974	John Lowenhaupt Mike Arizin	167-350 176-381	.477 .462
1974 1973	Mike Arizin	173-365	.402
1973	Jerry Fisher	126-269	.474
1972	Tom Jasper	215-505	.408
1970	Bob Sherwood	209-399	.524
1969	Dave Daugherty	145-271	.535
1968	Bob Sherwood	222-438	.507
1967	Ron Panneton	172-340	.507
1966	Ben Pomeroy	165-362	.456
1965	Tim Walter	93-206	.451
1964	Dave Hunter	155-338	.459
1963	Dave Hunter	126-245	.514
1962	Bob Harris	105-225	.467
1961	Jeff Cohen	193-404	.478
1960	Jeff Cohen	230-458	.502
1959	Roy Lange	129-276	.467
1958	Roy Lange	178-364	.489
1957	Bob Hoitsma	117-216	.542
1956	Paul Furlong	116-239	.485
1955	John Mahoney	220-474	.464
1954	John Mahoney	145-302	.480
1953	Jerry Harris	104-212	.491
1952	Bill Chambers	168-368	.457
1951	Bill Chambers	199-413	.482
1950	Chet Giermak	258-630	.410
1949	Chet Giermak	301-673	.447
1948	Chet Giermak	168-448	.375

SINGLE-	GAME FIELD	GOALS MADE	
---------	------------	-------------------	--

- 1. 21 Jeff Cohen vs. Richmond (2/25/61) 21 Chet Giermak at Baltimore (1/11/49)
- 3. 18
- Bill Chambers vs. Wash. & Lee (2/21/53) John Mahoney at Furman (12/3/54) 4. 17
- Scott Smith at George Mason (2/15/90) 5. 16
 - Bill Chambers vs. Virginia (2/14/53) 16
- Chet Giermak at Colby (12/6/49) Keith Cieplicki vs. Drexel (12/1/84) Tom Jasper vs. Georgetown (12/7/70) 16 8. 15
 - 15
 - Dave Hunter at Virginia Tech (2/10/64) 15

PLAYER 1. Chet Giermak	-	ALS M	
	SEASON	G	FGM
	1949	34	301
2. Chet Giermak	1950	31	258
3. Keith Cieplicki	1985	28	235
4. Jeff Cohen 5. Bob Sherwood	1960	26	230 222
	1968	24	
6. John Mahoney	1955 1971	24 27	220 215
7. Tom Jasper 8. Bob Sherwood	1971	27	215
9. Tom Jasper	1970	27	209
10. Bill Chambers	1970	31	199
TO. DIII Chambers	1551	51	177
CAREER FIE	LD GOALS	MADE	
PLAYER	S EASONS	G	FGM
1. Chet Giermak	1947-50	111	847
2. John Lowenhaupt	1975-78	112	734
Keith Cieplicki	1982-85	113	726
4. Jeff Cohen	1958-61	103	719
5. Thomas Roberts	1990-93	111	637
6. Scott Smith	1989-92	107	556
7. Ed McMillan	1948-51	120	532
8. Bill Chambers	1951-53	82	524
9. Ron Satterthwaite	1974-77	106	522
10. Kurt Small	1992-95	108	486
SINGLE-GAME FIE	I N GAALS	ATTEN	IPTFN
1. 34 Bill Chambers			
2. 31 Jeff Cohen at			
3. 29 Jeff Cohen vs.	West Virgin	nia (2/2	6/60)
4. 28 Jeff Cohen vs.	Richmond	(2/25/6	51)
28 John Mahone			
6. 27 Kurt Small vs.			
27 Dave Hunter a	at Virginia T	ech (2/	10/64)
SINGLE-SEASON FI	FIN GOALS	S ATTF	MPTER
PLAYER	SEASON	G	
1. Chet Giermak	1949	-	FGA
		-≺4	FGA 673
2. Chet Giermak	1950	34 31	673
2. Chet Giermak 3. Tom Jasper	1950 1970	31	673 630
3. Tom Jasper	1970	31 27	673 630 510
		31	673 630
3. Tom Jasper 4. Tom Jasper	1970 1971	31 27 27	673 630 510 505
3. Tom Jasper 4. Tom Jasper 5. John Mahoney	1970 1971 1955	31 27 27 24	673 630 510 505 474
3. Tom Jasper 4. Tom Jasper 5. John Mahoney 6. Adam Hess	1970 1971 1955 2004	31 27 27 24 28	673 630 510 505 474 461 458 450
3. Tom Jasper 4. Tom Jasper 5. John Mahoney 6. Adam Hess 7. Jeff Cohen	1970 1971 1955 2004 1960	31 27 27 24 28 26	673 630 510 505 474 461 458
3. Tom Jasper 4. Tom Jasper 5. John Mahoney 6. Adam Hess 7. Jeff Cohen 8. Don Engelken	1970 1971 1955 2004 1960 1958	31 27 27 24 28 26 29	673 630 510 505 474 461 458 450
3. Tom Jasper 4. Tom Jasper 5. John Mahoney 6. Adam Hess 7. Jeff Cohen 8. Don Engelken 9. Chet Giermak 10. Ed McMillan	1970 1971 1955 2004 1960 1958 1948 1951	31 27 27 24 28 26 29 23 31	673 630 510 505 474 461 458 450 448 444
3. Tom Jasper 4. Tom Jasper 5. John Mahoney 6. Adam Hess 7. Jeff Cohen 8. Don Engelken 9. Chet Giermak 10. Ed McMillan CAREER FIELD	1970 1971 1955 2004 1960 1958 1948 1951 GOALS AT	31 27 27 24 28 26 29 23 31 TEMP1	673 630 510 505 474 461 458 450 448 444
3. Tom Jasper 4. Tom Jasper 5. John Mahoney 6. Adam Hess 7. Jeff Cohen 8. Don Engelken 9. Chet Giermak 10. Ed McMillan CAREER FIELD PLAYER	1970 1971 1955 2004 1960 1958 1948 1951 GOALS AT SEASONS	31 27 24 28 26 29 23 31 TEMPT G	673 630 510 505 474 461 458 450 448 444 (ED) FGA
3. Tom Jasper 4. Tom Jasper 5. John Mahoney 6. Adam Hess 7. Jeff Cohen 8. Don Engelken 9. Chet Giermak 10. Ed McMillan CAREER FIELD PLAYER 1. Chet Giermak	1970 1971 1955 2004 1960 1958 1948 1951 GOALS AT SEASONS 1947-50	31 27 27 24 28 26 29 23 31 TEMP1 G 111	673 630 510 505 474 461 458 450 448 444 (ED) FGA 1751
3. Tom Jasper 4. Tom Jasper 5. John Mahoney 6. Adam Hess 7. Jeff Cohen 8. Don Engelken 9. Chet Giermak 10. Ed McMillan CAREER FIELD PLAYER 1. Chet Giermak 2. Jeff Cohen	1970 1971 1955 2004 1960 1958 1948 1951 GOALS AT SEASONS 1947-50 1958-61	31 27 24 28 26 29 23 31 TEMP1 G 111 103	673 630 510 505 474 461 458 450 448 444 ED FGA 1751 1545
3. Tom Jasper 4. Tom Jasper 5. John Mahoney 6. Adam Hess 7. Jeff Cohen 8. Don Engelken 9. Chet Giermak 10. Ed McMillan CAREER FIELD PLAYER 1. Chet Giermak 2. Jeff Cohen 3. Ed McMillan	1970 1971 1955 2004 1960 1958 1948 1951 GOALS AT SEASONS 1947-50 1958-61 1948-51	31 27 24 28 26 29 23 31 TEMP1 G 111 103 120	673 630 510 505 474 461 458 450 448 444 ED FGA 1751 1545 1512
3. Tom Jasper 4. Tom Jasper 5. John Mahoney 6. Adam Hess 7. Jeff Cohen 8. Don Engelken 9. Chet Giermak 10. Ed McMillan CAREER FIELD PLAYER 1. Chet Giermak 2. Jeff Cohen 3. Ed McMillan 4. John Lowenhaupt	1970 1971 1955 2004 1960 1958 1948 1951 GOALS AT SEASONS 1947-50 1958-61 1948-51 1975-78	31 27 24 28 26 29 23 31 TEMP1 G 111 103 120 112	673 630 510 505 474 461 458 450 448 444 ED FGA 1751 1545 1512 1419
3. Tom Jasper 4. Tom Jasper 5. John Mahoney 6. Adam Hess 7. Jeff Cohen 8. Don Engelken 9. Chet Giermak 10. Ed McMillan CAREER FIELD PLAYER 1. Chet Giermak 2. Jeff Cohen 3. Ed McMillan 4. John Lowenhaupt 5. Thomas Roberts	1970 1971 1955 2004 1958 1948 1951 GOALS AT Seasons 1947-50 1958-61 1948-51 1975-78 1990-93	31 27 24 28 26 29 23 31 TEMP1 G 111 103 120 112 111	673 630 510 505 474 461 458 450 448 440 ED FGA 1751 1545 1512 1419 1382
3. Tom Jasper 4. Tom Jasper 5. John Mahoney 6. Adam Hess 7. Jeff Cohen 8. Don Engelken 9. Chet Giermak 10. Ed McMillan CAREER FIELD PLAYER 1. Chet Giermak 2. Jeff Cohen 3. Ed McMillan 4. John Lowenhaupt 5. Thomas Roberts 6. Keith Cieplicki	1970 1971 1955 2004 1960 1958 1948 1951 GOALS AT SEASONS 1947-50 1958-61 1948-51 1975-78 1990-93 1982-85	31 27 27 24 28 26 29 23 31 TEMP1 G 111 103 120 112 111 113	673 630 510 505 474 461 458 450 448 440 ED FGA 1751 1545 1512 1419 1382 1341
3. Tom Jasper 4. Tom Jasper 5. John Mahoney 6. Adam Hess 7. Jeff Cohen 8. Don Engelken 9. Chet Giermak 10. Ed McMillan CAREER FIELD PLAYER 1. Chet Giermak 2. Jeff Cohen 3. Ed McMillan 4. John Lowenhaupt 5. Thomas Roberts	1970 1971 1955 2004 1958 1948 1951 GOALS AT Seasons 1947-50 1958-61 1948-51 1975-78 1990-93	31 27 24 28 26 29 23 31 TEMP1 G 111 103 120 112 111	673 630 510 505 474 461 458 450 448 440 ED FGA 1751 1545 1512 1419 1382
3. Tom Jasper 4. Tom Jasper 5. John Mahoney 6. Adam Hess 7. Jeff Cohen 8. Don Engelken 9. Chet Giermak 10. Ed McMillan CAREER FIELD PLAYER 1. Chet Giermak 2. Jeff Cohen 3. Ed McMillan 4. John Lowenhaupt 5. Thomas Roberts 6. Keith Cieplicki 7. Kurt Small	1970 1971 1955 2004 1960 1958 1948 1951 GOALS AT SEASONS 1947-50 1958-61 1948-51 1975-78 1990-93 1982-85 1992-95	31 27 27 24 28 26 29 23 31 TEMP1 G 111 103 120 112 111 113 108	673 630 510 505 474 461 458 450 448 444 FD FGA 1751 1545 1512 1419 1382 1341 1161
3. Tom Jasper 4. Tom Jasper 5. John Mahoney 6. Adam Hess 7. Jeff Cohen 8. Don Engelken 9. Chet Giermak 10. Ed McMillan CAREER FIELD PLAYER 1. Chet Giermak 2. Jeff Cohen 3. Ed McMillan 4. John Lowenhaupt 5. Thomas Roberts 6. Keith Cieplicki 7. Kurt Small 8. Ron Satterthwaite	1970 1971 1955 2004 1960 1958 1948 1951 GOALS AT SEASONS 1947-50 1958-61 1948-51 1948-51 1975-78 1990-93 1982-85 1992-95 1974-77	31 27 27 24 28 26 29 23 31 TEMP1 G 111 103 120 112 111 113 108 106	673 630 510 505 474 461 458 450 448 444 FD FGA 1751 1545 1512 1419 1382 1341 1161 1141
3. Tom Jasper 4. Tom Jasper 5. John Mahoney 6. Adam Hess 7. Jeff Cohen 8. Don Engelken 9. Chet Giermak 10. Ed McMillan CAREER FIELD PLAYER 1. Chet Giermak 2. Jeff Cohen 3. Ed McMillan 4. John Lowenhaupt 5. Thomas Roberts 6. Keith Cieplicki 7. Kurt Small 8. Ron Satterthwaite 9. Scott Smith 10. Bill Chambers	1970 1971 1955 2004 1960 1958 1948 1951 GOALS AT SEASONS 1947-50 1958-61 1948-51 1948-51 1948-51 1975-78 1990-93 1982-85 1992-95 1974-77 1989-92 1951-53	31 27 27 24 28 26 29 23 31 TEMP1 G 111 103 120 112 111 113 108 106 107 82	673 630 510 505 474 461 458 450 448 444 ED FGA 1751 1545 1512 1419 1382 1341 1161 1141 1117 1113
3. Tom Jasper 4. Tom Jasper 5. John Mahoney 6. Adam Hess 7. Jeff Cohen 8. Don Engelken 9. Chet Giermak 10. Ed McMillan CAREER FIELD PLAYER 1. Chet Giermak 2. Jeff Cohen 3. Ed McMillan 4. John Lowenhaupt 5. Thomas Roberts 6. Keith Cieplicki 7. Kurt Small 8. Ron Satterthwaite 9. Scott Smith 10. Bill Chambers SINGLE-GAM	1970 1971 1955 2004 1960 1958 1948 1951 GOALS AT SEASONS 1947-50 1958-61 1948-51 1948-51 1948-51 1975-78 1990-93 1982-85 1992-95 1974-77 1989-92 1951-53	31 27 27 24 28 26 29 23 31 TEMP1 G 111 103 120 112 111 113 108 106 107 82 DAL PC	673 630 510 505 474 461 458 450 448 444 ED FGA 1751 1545 1512 1419 1382 1341 1161 1141 1117 1113

 1.000 (10-10)
 Tom Bock at Navy (2/15/89)

 1.000 (10-10) J. McDonough at UR (2/21/76)
 Nc. Cieplicki vs. VCU (2/23/82)

 1.000 (9-9)
 K. Cieplicki vs. VCU (2/23/82)
 1.

RECORDS

1.000 (9-9)	Corey Cofield vs. JMU (2/4/04)
1.000 (7-7)	Jack Jenkins vs. ODU (2/5/03)
1.000 (7-7)	Zeb Cope at Mary. (12/27/01)
1.000 (7-7)	Carl Parker vs. UR (2/3/96)
1.000 (7-7)	K. Cieplicki vs. VA Wes. (2/1/84)
· ,	K. Cieplicki vs. Drex. (12/1/84) J. Lowenhaupt at UR (2/18/78) John Mahoney at W&L (2/6/54)

SINLGE-SEASON FIELD GOAL PCT.

9.

10

(minimum 200 Attempts)			
PLAYER	SEASON	FGM-FGA	Рст.
 Carl Parker 	1996	164-274	.599
2. John Lowenhaupt	1978	195-337	.579
3. Gary Bland	1984	115-201	.572
4. Keith Cieplicki	1985	235-413	.569
5. Corey Cofield	2004	126-224	.563
6. Corey Cofield	2006	112-202	.554
7. Kevin Richardson	1984	124-226	.549
8. Carl Parker	1995	166-305	.544
9. Bob Hoitsma	1957	117-216	.542
10. Todd Cauthorn	1993	132-244	.541

CAREER FIELD GOAL PCT.

(minimum 500 Attempts)			
PLAYER	S EASONS	FGM-FGA	Рст.
 Carl Parker 	1993-96	478-853	.560
2. Mike Strayhorn	1980-83	392-710	.552
3. Ben Blocker	1989-92	329-603	.546
4. Keith Cieplicki	1982-85	726-1341	.541
5. Kevin Richardson	1982-85	441-829	.532
6. Corey Cofield	2004-P	357-674	.530
7. Todd Cauthorn	1990-93	311-590	.527
8. John Lowenhaupt	1975-78	734-1419	.517
9. Dave Daugherty	1967-69	337-654	.515
10. Bob Sherwood	1968-70	431-837	.515
TEAM SINGLE-SEA	SON FIEL	D GOALS N	IADE

YEAR	G	FGM
1977	30	864
1949	34	852
1970	27	827
1976	28	800
1973	27	782
1975	28	765
1992	29	764
1951	31	760
1991	28	750
1952	28	740
	1977 1949 1970 1976 1973 1975 1992 1951 1991	1977 30 1949 34 1970 27 1976 28 1973 27 1975 28 1992 29 1951 31 1991 28

TEAM SINGLE-SEASON FIELD GOALS ATTEMPTED

	YEAR	G	FGA
1.	1949	34	2357
2.	1950	32	2067
3.	1951	31	2015
4.	1952	28	1978
5.	1970	27	1930
6.	1977	30	1800
7.	1958	29	1790
8.	1973	27	1762
9.	1955	25	1733
10.	1957	27	1705

TE	AM SINGL	E-SEASON FIELI	GOAL PCT.
	YEAR	FGM-FGA	FGM
1.	1983	723-1379	.524
2.	1984	711-1369	.519
3.	1982	676-1324	.511
4.	1978	689-1370	.503
5.	1985	738-1473	.501
6.	1980	670-1361	.492
7.	1977	864-1800	.480
8.	1981	690-1438	.480
9.	1991	750-1566	.479
10.	1976	800-1691	.473

2006-07 WILLIAM AND MARY MEN'S BASKETBALL MEDIA GUIDE

PREVIEW



SINGLE-GAME FF 1. 20 John Mahone 2. 19 Kurt Small at 1 3. 18 Jeff Cohen at 1 4. 17 Mit Winter vs. 17 Bev Vaughan a 6. 16 Steve Dodgev 16 Jeff Cohen vs. 16 John Mahone 9. 15 Tony Traver vs 15 Bob Hoitsma v SINGLE-SEASON F	y vs. GW (12, The Citadel (Richmond (1 James Madii at Tennessee vs. Rice (1/6/ Navy (2/8/5) y vs. Marylar . East Carolir vs. Richmone REE THROI	/29/54) 12/4/93 /7/61) son (1/2 (12/5/ 71) 8) nd (2/25 na (2/9/ d (2/25/	3) 24/01) 59) 5/54) 83) '56) DE	S 1. 1.00 1.00 1.00 1.00 1.00 1.00 8938 .938 10933 .933
PLAYER	Season 1958	G 29	FTM 227	SIN
1. Roy Lange 2. John Mahoney	1955	24	216	_
3. Jeff Cohen 4. Ron Panneton	1961 1967	24 25	189 172	Player 1. Scott
5. Jeff Cohen	1960	26	168	2. Dave
6. John Mahoney 7. Bill Chambers	1954 1953	23 23	166 151	3. Tony 1 4. John I
8. Kurt Small 9. Bev Vaughan	1993 1960	27 26	150 147	5. Tom F 6. Keith
10. Corey Cofield	2005	20 29	147	7. Ron P
CAREER FREE	THROWS N	MADE		8. Adam 9. Georg
P LAYER 1. Jeff Cohen	Seasons 1958-61	G 103	FTM 565	10. John
2. John Mahoney	1952-55	78	492	
3. Kurt Small 4. Bev Vaughan	1992-95 1958-61	108 88	429 417	PLAYER
5. Thomas Roberts 6. Roy Lange	1990-93 1956-59	111 88	416 408	1. Scott 2. Mike
Bill Chambers	1951-53	82	408	3. Keith
8. John Lowenhaupt 9. Ron Panneton	1975-78 1966-68	112 73	398 370	4. John l 5. Georg
10. Keith Cieplicki	1982-85	113	360	6. Tony T 7. Ron P
SINGLE-GAME FREE 1. 24 Kurt Small at 1 2. 22 Jeff Cohen at 1 22 Bev Vaughan at 22 John Mahone 5. 21 Jeff Cohen vs. 6. 19 John Mahone	The Citadel (Richmond (1 at Tennessee y vs. GW (12, Navy (2/8/5)	12/4/93 /7/61) (12/5/ /29/54) 8)	s) 59)	8. Mit W 9. Adam 10. Matt TEAM S 1.
19 John Mahone	y at Marylan	d (12/8	/53)	2.
8. 18 Thomas Robe 18 Ron Panneton			3)	3. 4.
18 Jeff Cohen vs.18 Joe Agee vs. W				5. 6.
SINGLE-SEASON FRE		3		7. 8.
PLAYER	SEASON	G	FTA	9.
1. Roy Lange 2. John Mahoney	1958 1955	29 24	288 286	10.
3. Jeff Cohen 4. Jeff Cohen	1961 1960	24 26	246 232	TEAM S
4. Jen conen				
5. John Mahoney	1954	23	223	1.
5. John Mahoney 6. Ron Panneton 7. Bill Chambers				1. 2. 3.
6. Ron Panneton 7. Bill Chambers 8. Kurt Small	1954 1967 1951 1993	23 25 31 27	223 213 212 208	2. 3. 4.
6. Ron Panneton 7. Bill Chambers 8. Kurt Small 9. Bob Hoitsma 10. Bev Vaughan	1954 1967 1951 1993 1957 1960	23 25 31 27 27 26	223 213 212 208 207 199	2. 3. 4. 5. 6.
6. Ron Panneton 7. Bill Chambers 8. Kurt Small 9. Bob Hoitsma 10. Bev Vaughan Chet Giermak	1954 1967 1951 1993 1957 1960 1949	23 25 31 27 27 26 34	223 213 212 208 207 199 199	2. 3. 4. 5.
 Ron Panneton Bill Chambers Kurt Small Bob Hoitsma Bev Vaughan Chet Giermak 	1954 1967 1951 1993 1957 1960 1949 ROWS ATT	23 25 31 27 27 26 34 EMPTE	223 213 212 208 207 199 199	2. 3. 4. 5. 6. 7. 8. 9.
6. Ron Panneton 7. Bill Chambers 8. Kurt Small 9. Bob Hoitsma 10. Bev Vaughan Chet Giermak CAREER FREE TH PLAYER 1. Jeff Cohen	1954 1967 1951 1993 1957 1960 1949 ROWS ATT Seasons 1958-61	23 25 31 27 26 34 EMPTE G 103	223 213 212 208 207 199 199 D FTA 784	2. 3. 4. 5. 6. 7. 8. 9. 10.
6. Ron Panneton 7. Bill Chambers 8. Kurt Small 9. Bob Hoitsma 10. Bev Vaughan Chet Giermak CAREER FREE TH PLAYER 1. Jeff Cohen 2. John Mahoney	1954 1967 1951 1953 1957 1960 1949 ROWS ATT Seasons 1958-61 1952-55	23 25 31 27 26 34 EMPTE G 103 78	223 213 212 208 207 199 199 D FTA 784 670	2. 3. 4. 5. 6. 7. 8. 9.
 6. Ron Panneton 7. Bill Chambers 8. Kurt Small 9. Bob Hoitsma 10. Bev Vaughan Chet Giermak CAREER FREE TH PLAYER 1. Jeff Cohen 2. John Mahoney 3. Thomas Roberts 4. Kurt Small 	1954 1967 1951 1957 1960 1949 ROWS ATT Seasons 1958-61 1952-55 1990-93 1992-95	23 25 31 27 26 34 EMPTE G 103 78 111 108	223 213 212 208 207 199 199 FTA 784 670 608 593	2. 3. 4. 5. 6. 7. 8. 9. 10. TEAM 1.
6. Ron Panneton 7. Bill Chambers 8. Kurt Small 9. Bob Hoitsma 10. Bev Vaughan Chet Giermak CAREER FREE TH PLAYER 1. Jeff Cohen 2. John Mahoney 3. Thomas Roberts 4. Kurt Small 5. Bev Vaughan 6. Bill Chambers	1954 1967 1951 1957 1960 1949 ROWS ATTT SEASONS 1958-61 1952-55 1990-93 1992-95 1958-61 1951-53	23 25 31 27 26 34 EMPTE G 103 78 111 108 88 82	223 213 212 208 207 199 199 FTA 784 670 608 593 575 574	2. 3. 4. 5. 6. 7. 8. 9. 10. TEAM 1. 2. 3.
6. Ron Panneton 7. Bill Chambers 8. Kurt Small 9. Bob Hoitsma 10. Bev Vaughan Chet Giermak CAREER FREE TH PLAYER 1. Jeff Cohen 2. John Mahoney 3. Thomas Roberts 4. Kurt Small 5. Bev Vaughan 6. Bill Chambers 7. Roy Lange	1954 1967 1951 1957 1960 1949 ROWS ATT Seasons 1958-61 1952-55 1990-93 1992-95 1958-61 1951-53 1956-59	23 25 31 27 26 34 EMPTE G 103 78 111 108 88 88 82 88	223 213 212 208 207 199 199 50 FTA 784 670 608 593 575 574 528	2. 3. 4. 5. 6. 7. 8. 9. 10. TEAM 1. 2. 3. 4.
6. Ron Panneton 7. Bill Chambers 8. Kurt Small 9. Bob Hoitsma 10. Bev Vaughan Chet Giermak CAREER FREE TH PLAYER 1. Jeff Cohen 2. John Mahoney 3. Thomas Roberts 4. Kurt Small 5. Bev Vaughan 6. Bill Chambers 7. Roy Lange 8. Bill Barnes 9. Chet Giermak	1954 1967 1951 1957 1957 1960 1949 ROWS ATT Seasons 1958-61 1952-55 1990-93 1992-95 1958-61 1951-53 1956-59 1957-82 1947-50	23 25 31 27 27 26 34 EMPTE G 103 78 111 108 88 82 88 109 111	223 213 212 208 207 199 199 FTA 784 670 608 593 575 574 528 521 517	2. 3. 4. 5. 6. 7. 8. 9. 10. TEAM 1. 2. 3. 4. 5. 6.
6. Ron Panneton 7. Bill Chambers 8. Kurt Small 9. Bob Hoitsma 10. Bev Vaughan Chet Giermak CAREER FREE TH PLAYER 1. Jeff Cohen 2. John Mahoney 3. Thomas Roberts 4. Kurt Small 5. Bev Vaughan 6. Bill Chambers 7. Roy Lange 8. Bill Barnes	1954 1967 1951 1957 1960 1949 ROWS ATT Seasons 1958-61 1952-55 1990-93 1992-95 1958-61 1951-53 1956-59 1979-82	23 25 31 27 27 26 34 EMPTE G 103 78 111 108 88 88 88 82 88 109	223 213 212 208 207 199 199 FTA 784 670 608 593 575 574 528 521	2. 3. 4. 5. 6. 7. 8. 9. 10. TEAM 1. 2. 3. 4. 5.

S	INGLE-GAM	E FREE TH	ROW PCT.
1.00 1.00 1.00 1.00 1.00 8933 .933 10933 .933	D0 (16-16) St D0 (14-14) Sc D0 (13-13) Bii D0 (12-12) Ac D0 (11-11) Mc D0 (11-11) Bc S (15-16) Tc S (15-16) Tc S (14-15) Tc S (14-15) Rc	eve Dodge ott Coval v II Chambers dam Hess v ike Arizin v bb Harris vs ony Traver v ob Hoitsma m Bock at ff Cohen W by Lange vs	: JMU (1/24/01) vs. Rice (1/6/71) s. JMU (2/15/86) s at UVa (2/13/52) s. VCU (1/18/03) s. UR (12/11/73) . VT (2/28/63) vs. UR (2/25/56) Tow. (1/16/89) VU (1/30/60) . H-SC (12/1/56)
SI	NGLE-SEAS	UN FREE T um 80 Atten	
3. Tony 4. John 5. Tom 6. Keith 7. Ron f 8. Adan 9. Geor	Coval Daugherty Traver Lowenhaupt Farrington Cieplicki Panneton	SEASON 1986 1967 1983 1978 1960 1983 1968 2003 1972	
	CAREER FR		
4. John 5. Geor 6. Tony 7. Ron F 8. Mit W 9. Adan	Coval Arizin Cieplicki Lowenhaupt ge Spack Traver Panneton Vinter	1971-73	FTM-FTA PcT 259-288 .899 238-288 .826 360-437 .824 398-485 .821 182-222 .820 15 236-294 .803 370-466 .794 164-208 .788 283-363 780
TEAM S			THROWS MADE
1. 2. 3. 4. 5. 6. 7. 8. 9. 10.	Year 1958 1955 1957 1960 1953 1961 1971 1951 1952 1956	G 29 25 27 26 23 24 27 31 28 26	FTA 670 645 552 559 551 550 547 542 533 513
TEAM S	INGLE-SEASO Year	N FREE THR G	OWS ATTEMPTED
1. 2. 3. 4. 5. 6. 7. 8. 9. 10.	1958 1955 1957 1952 1951 1956 1953 1961 1960 1971	29 25 27 28 31 26 23 24 26 27	922 907 867 843 832 808 794 783 781 755
TEAM	SINGLE-SE YEAR	ASON FRE FTM-FT	E THROW PCT.
1. 2. 3. 4. 5. 6. 7. 8. 9. 10.	теак 1983 1973 1974 1980 1984 1985 1967 1958 1968 2005	470-609 483-636 410-552 512-695 345-470 386-526 513-704 670-922 476-656 481-663	.772 .759 .743 .737 .734 .734 .734 .729 .727 .726

ANNUAL FREE THROW PCT. LEADERS (minimum 80 attempts) Рст. YEAR PLAYER FTM-FTA 2006 Calvin Baker 65-87 .747 2005 **Corey Cofield** 144-179 .804 2004 Adam Hess 123-163 .755 2003 Adam Hess 114-135 .844 **Mike Johnson** 68-94 2002 .723 2001 Mike Johnson 71-96 .740 Adam Duggins 2000 64-96 .667 1999 Jim Moran 55-79 .696 1998 **Randy Bracy** 85-122 .697 1997 Terence Jennings 78-107 .729 **Randy Bracy** 1996 62-93 .667 1995 **Kurt Small** 122-166 .735 1994 **Kurt Small** 115-151 .762 Kurt Small 150-208 1993 .721 Thomas Roberts 101-135 1992 .748 Thomas Roberts 103-161 .640 1991 1990 Scott Smith .716 83-116 1989 Tom Bock 81-109 .743 1988 Tim Trout 109-159 .686 1987 Mike Batzel 78-112 .696 1986 Scott Coval 111-121 .917 1985 Keith Cieplicki 96-123 .780 1984 Kevin Richardson 54-86 .628 Tony Traver 1983 111-127 .874 1982 Keith Cieplicki 64-82 .780 1981 Scot Whitley 65-88 .739 Scott Whitley 1980 81-101 .802 1979 Scott Whitley 66-86 .767 1978 John Lowenhaupt 114-132 .864 1977 John Lowenhaupt 134-161 .832 1976 John Lowenhaupt 87-110 .791 1975 John Lowenhaupt 63-82 .768 Mike Arizin 1974 119-143 .832 1973 Mike Arizin 119-145 .821 1972 George Spack 86-103 .835 Neil Gewirtzman 75-96 .781 1971 1970 Steve Dodge 76-109 .697 1969 Harry Kent 92-120 .767 1968 **Ron Paneton** 112-132 .848 1967 **Dave Daugherty** 77-88 .875 1966 **Tim Walter** 60-83 .723 Martin Morris 1965 73-99 .737 1964 **Martin Morris** 73-94 .777 1963 **Dave Hunter** 89-108 .824 1962 **Kenny Roberts** 68-85 .800 1961 **Kenny Roberts** 98-125 .784 1960 **Tom Farrington** 75-87 .862 1959 **Tom Farrington** 70-95 .737 1958 **Bev Vaughn** 105-132 .795 1957 Roy Lange 89-118 .754 1956 Harry Cornell 64-94 .681 1955 John Mahoney 216-286 .755 1954 John Mahoney 166-223 .744 1953 **Bill Chambers** 151-197 .766 1952 **Bill Chambers** 123-165 .745 1951 Ed McMillan 86-121 .711 1950 Ed McMillan 82-112 .732 1949 **Charlie Sokol** 90-123 .732 1948 Chet Giermak 58-122 .475

RECORDS

W&M BASKETBALL

PREVIEW

STAFF

THE TRIBE

MEDIA

3-Point

I.

ANNUAL 3-POINT PCT. LEADERS						
	(minimum 75 attempts)					
Year	PLAYER	FTM-FTA	Рст.			
2006	Nathan Mann	51-124	.411			
2005	Nick D'Antoni	35-102	.343			
2004	Zeb Cope	39-103	.379			
2003	Adam Hess	68-183	.372			
2002	Mike Johnson	52-139	.374			
2001	Jim Moran	31-92	.337			
2000	Scotty Scott	37-85	.435			
1999	Jim Moran	44-106	.415			
1998	Terence Jennings	47-124	.379			
1997	Bobby Fitzgibbons	62-157	.395			
1996	Bobby Fitzgibbons	57-131	.435			
1995	Matt Verkey	49-146	.336			
1994	Matt Verkey	63-164	.384			
1993	Matt Verkey	50-121	.413			
1992	Brendan Connor	34-78	.436			
1991	Christopher Jensen	32-85	.376			
1990	Jimmy Apple	32-96	.333			
1989	Jimmy Apple	41-111	.369			
1988	Greg Burzell	75-170	.441			
1987	Greg Burzell	38-84	.452			

SINGLE-GAME 3-POINT FG MADE

- 1. 9 Matt Verkey vs. George Mason (2/27/95)
- 2. 8 Matt Verkey at George Mason (1/24/96)
- 8 Greg Burzell at Richmond (2/27/88) 4. 7 Adam Hess at Hampton (2/3/03)
- 7
- Greg Burzell vs. George Mason (3/6/88) Greg Burzell at Stanford (12/4/87) 7
- 7. 6 Nick D'Antoni at James Madison (1/28/04)
 - Nick D'Antoni at The Citadel (11/26/01) 6
 - Bobby Fitzgibbons at JMU(2/19/97) 6 6
 - Bobby Fitzgibbons vs. Richmond (2/3/96) Matt Verkey vs. VMI (1/17/96) 6
 - 6 Matt Verkey at James Madison (1/6/96)
 - 6 Matt Verkey at Old Dominion (2/27/93)
 - 6 Greg Burzell at Miami (OH) (11/30/87)

SINGLE-SEASON 3-POINT FG MADE

PLAYER	SEASON	G	3PM
1. Greg Burzell	1988	29	75
2. Adam Hess	2003	28	68
3. Randy Bracy	1998	26	65
4. Matt Verkey	1994	27	63
5. Bobby Fitzgibbons	1997	28	62
6. Adam Hess	2004	28	57
Bobby Fitzgibbons	1996	26	57
David Cox	1994	27	57
9. Matt Verkey	1996	26	56
10. Mike Johnson	2002	29	52

CAREER 3-POINT FG MADE

PLAYER	SEASONS	G	3PM
 Matt Verkey 	1993-96	106	218
2. Randy Bracy	1996-99	92	171
3. Greg Burzell	1987-89	82	150
4. Adam Hess	2002-04	75	144
5. Jim Moran	1998-01	107	141
6. David Cox	1992-95	109	137
7. Mike Johnson	2000-02	79	129
8. Jimmy Apple	1988-91	86	124
9. Bobby Fitzgibbons	1996-97	54	119
10. Nick D'Antoni	2002-05	107	104

IULC-	UANE	9-LAIN	I FU AI	TEMPTS

	SI	NGLE-GAME 3-	POINT FO	G ATTEN	APTS
1.	16	Greg Burzell at	Richmon	d (2/27/	88)
2.	15	Matt Verkey at	George N	lason (1	/24/96)
	15	Greg Burzell at	Stanford	(12/4/82	7)
4.	14	Adam Hess at I	Radford (1	1/24/03	3)
	14	Adam Hess at V	/CU (2/19	/03)	
6.	13	Matt Verkey vs			
7.	12	Randy Bracy vs			
	12	Greg Burzell at			
9.	11	Nathan Mann v			
	11	Adam Hess vs.	5	•	,
	11	Jim Moran vs. I		•	,
	11	Mike Johnson		•	,
	11	Mike Johnson a			• • •
	11	Justin Jackette			
	11 Randy Bracy at Old Dominion (2/3/98)				
	11 Bobby Fitzgibbons vs. UAB (12/28/96)				
	11	Bobby Fitzgibb			6/96)
	11	Matt Verkey vs			
	11	Sean Duff at U			
	11	Jimmy Apple a			
	11	Jimmy Apple a	t Richmo	nd (1/28	/89)
	SIN	GLE-SEASON 3	-POINT F	G ATTE	MPTS
P۱	AYER		SEASON	G	3PA
1.	Ada	m Hess	2004	28	189
2.	Ada	m Hess	2003	28	183
3.	Ran	dy Bracy	1998	26	172
4.	Greg	g Burzell	1988	29	170
5.	Mat	t Verkey	1994	27	164
6.	Dav	id Cox	1994	27	158
		by Fitzgibbons	1997	28	157
8.	Calv	in Baker	2006	28	156
9.		t Verkey	1996	26	152
10	NA:	and the later states of	2001	20	140

CAREER 3-POINT FG ATTEMPTS

10. Mike Johnson

2001

149

28

PLAYER	SEASONS	G	3PA
1. Matt Verkey	1993-96	106	583
2. Randy Bracy	1996-99	92	495
3. Adam Hess	2002-04	75	447
4. David Cox	1992-95	109	395
5. Jim Moran	1998-01	107	376
6. Mike Johnson	2000-02	79	373
7. Greg Burzell	1987-89	82	358
8. Jimmy Apple	1988-91	86	341
9. Nick D'Antoni	2002-05	107	331
10. Bobby Fitzgibbons	s 1996-97	54	288

SINGLE-GAME 3-POINT FG PCT.

	(minimum 4 Attempts)					
1. 1.000 (4-4	4) Terence Jennings vs. ODU (2/5/97)					
2857 (6-7)	Nick D'Antoni at JMU (1/28/04)					
3833 (5-6)	Nathan Mann at GSU (1/14/06)					
.833 (5-6)	Jim Moran vs. Elon (12/22/98)					
.833 (5-6)	David Grabuloff vs. UR (2/7/98)					
.833 (5-6)	Greg Burzell at ECU (1/27/88)					
SINGI	SINGLE-SEASON 3-POINT FG PCT.					
	(minimum 75 Attempts)					
D	C					

PLAYER	SEASONS	3PM-3PA	Рст.
1. Greg Burzell	1988	75-170	.441
2. Brendan Connor	1992	34-78	.436
3. Bobby Fitzgibbons	1996	57-131	.435
4. Jim Moran	1999	44-106	.415
5. Matt Verkey	1993	50-121	.413
6. Nathan Mann	2006	51-124	.411
7. Bobby Fitzgibbons	1997	62-157	.395
8. Matt Verkey	1994	63-164	.384
9. Jimmy Apple	1988	51-134	.381
10. Terence Jennings	1998	47-124	.379

PAREER 3-DOINT EC DOT

RECORDS

	CAREER 3			T.	
		n 200 Atte		204	
	Player 1. Greg Burzell	Seasons 1987-89		-3PA	Рст .419
	2. Bobby Fitzgibbons				.413
	3. Jim Moran	1998-01			.375
	4. Matt Verkey	1993-96			.374
	5. Mit Winter	1998-01			.366
	6. Brendan Connor Jimmy Apple	1990-93 1988-91	88-2- 124-1		.364 .364
	8. Nathan Mann	2005-P	88-2		.359
	9. David Cox	1992-95	137-		.347
	10. Mike Johnson	2000-02	129-	373	.346
	SINGLE-SEASON 3-I	POINT FG	MADE	PER	GAME
	PLAYER	SEASON	G	3PM	
	1. Greg Burzell	1988	29	75	2.59
	2. Randy Bracy 3. Adam Hess	1998 2003	26 28	65 68	2.50 2.43
	4. Matt Verkey	1994	20	63	2.43
	5. Bobby Fitzgibbons	1997	28	62	2.21
	6. Bobby Fitzgibbons		26	57	2.19
	7. Matt Verkey	1996	26	56	2.15
	9. David Cox 8. Adam Hess	1994 2004	27 28	57 57	2.11 2.04
	10. Matt Verkey	1993	26	50	1.92
	CAREER 3-POIN	Т ЕС МАГ		р слі	
	DANEEN J-FUIN Player	SEASON	G G	n UAI 3PM	
	1. Bobby Fitzgibbons		54	119	2.20
	2. Matt Verkey	1993-96		218	2.06
	3. Adam Hess	2002-04		144	1.92
	4. Randy Bracy 5. Greg Burzell	1996-99 1987-89	92 82	171 150	1.86 1.83
	6. Nathan Mann	2005-P	₀∠ 57	88	1.65 1.54
	7. Mike Johnson	2000-02	79	129	1.63
	8. Jimmy Apple	1988-91	86	124	1.44
	9. Jim Moran 10. David Cox	1998-01 1992-95	107	141	1.32
			109	137	1.26
	TEAM SINGLE-SEA				IADE
	Year 1. 2000	G 28		PM 88	
	2. 1998	27		87	
	3. 2002	29	1	85	
	4. 1994	27		83	
	5. 1999	27	Б	80	
1	TEAM SINGLE-SEAS				MPTS
ų,		G 29	-	PA 79	
d	1. 2002 2. 2004	29		79 56	
	3. 1999	27		48	
	4. 2003	28		39	
1	5. 2000	28	5	37	
l		87			
1	TEAM SINGLE-SE				PCT.
		3PM-3PA 148-374		ст 396	
		56-171		386	
	3. 1996 ⁻	173-470		368	
		108-298		362	
	5. 1993	159-440		361	
	TEAM SI	NGLE-SE	SON		
1	3-POINT FG				
	Year G	3P		A	
	1. 1998 27	18		6.9	
	2. 1994 27	18		6.	

W&M BASKETBALL

STAFF

HISTORY

THE COLLEGE

3. 4. 5.

2000

1999

1996

28

27

26

188

180


173

6.71

6.67

6.65

STARS



Kurt Small ranks sixth on the W&M career steals list with 144 swipes.

SINGLE-GAME STEALS

- 8 Rod Musselman vs. Wash. Coll. (1/10/76) 1.
- Randy Bracy at The Citadel (12/2/98) 7 2.
- 7 Randy Bracy vs. Old Dominion (2/5/97) 4. 6 Adam Hess at George Mason (1/31/04)
 - 6 Randy Bracy at American (1/13/99)
 - 6 Randy Bracy vs. Stetson (11/15/97)
 - 6 Jim Moran at UNCG (11/29/97)
 - 6 Matt Verkey at American (1/24/94)
 - 6 Scott Coval vs. Drexel (11/30/85)
 - 6 Mike Strayhorn vs. Richmond (1/20/82)
 - 6 Billy Barnes vs. Virginia Tech (2/12/79)

SINGLE-SEASON STEALS

PLAYER	SEASON	G	S⊤∟
1. Jim McDonough	1976	25	112
2. John Lowenhaupt	1976	28	58
3. Randy Bracy	1998	26	57
John Lowenhaupt	1978	26	57
5. Mike Strayhorn	1983	29	56
6. Bill Barnes	1981	28	55
7. Bill Barnes	1982	28	54
Bill Barnes	1980	27	54
9. Randy Bracy	1996	26	47
Scott Whitley	1980	26	47
CAREE	R STEALS		
PLAYER	Seasons	G	Stl
1. Bill Barnes	1979-82	109	207
2. Randy Bracy	1996-99	92	175

2. Randy Bracy	1996-99	92	175
3. John Lowenhaupt	1976-78	84	160
4. Mike Strayhorn	1980-83	103	148
5. Jim Moran	1998-01	107	145
6. Kurt Small	1992-95	108	144
7. Curtis Pride	1987-90	94	136
8. Brendan Connor	1990-93	102	128
Scott Whitley	1978-81	101	128
10. Jim McDonough	1976-77	55	125

SINGLE-SEASO	N STEAL	S AV	ERAG	E
PLAYER	SEASON	G	STL	Avg
1. Jim McDonough	1976	25	112	4.48
2. Randy Bracy	1998	26	57	2.19
John Lowenhaupt	1978	26	57	2.19
4. John Lowenhaupt	1976	28	58	2.07
5. Bill Barnes	1980	27	54	2.00
6. Bill Barnes	1981	28	55	1.96
7. Mike Strayhorn	1983	29	56	1.93
8. Bill Barnes	1982	28	54	1.93
9. Randy Bracy	1999	18	34	1.89
10. Randy Bracy	1996	26	47	1.81
Scott Whitley	1980	26	47	1.81

CAREER STEALS AVERAGE

um 50 aar	nac)		
SEASONS	G	STL	Avg
1976-77	55	125	2.27
1976-78	84	160	1.90
1996-99	92	175	1.90
1979-82	109	207	1.90
1987-90	94	136	1.45
1976-78	83	120	1.45
1980-83	103	148	1.44
1998-01	107	145	1.36
1992-95	108	144	1.33
1978-81	101	128	1.27
	Seasons 1976-77 1976-78 1996-99 1979-82 1987-90 1976-78 1980-83 1998-01 1992-95	1976-77551976-78841996-99921979-821091987-90941976-78831980-831031998-011071992-95108	Seasons G STL 1976-77 55 125 1976-78 84 160 1996-99 92 175 1979-82 109 207 1987-90 94 136 1976-78 83 120 1980-83 103 148 1998-01 107 145 1992-95 108 144

TEAM SINGLE-SEASON STEALS

	YEAR	G	STL	
1.	1976	28	282	
2.	1980	27	240	
3.	1981	28	233	
4.	1977	30	219	
5.	1998	27	215	
6.	1992	29	213	
7.	1988	29	206	
8.	2006	28	196	
9.	1978	26	191	
	1983	29	191	


TEAM SINGLE-SEASON STEALS AVERAGE

	YEAR	G	STL	Avg
1.	1976	28	282	10.07
2.	1980	27	240	8.89
3.	1981	28	233	8.32
4.	1998	27	215	7.96
5.	1978	26	191	7.35
6.	1992	29	213	7.34
7.	1977	30	219	7.30
8.	1979	26	186	7.15
9.	1988	29	206	7.10
10.	2006	28	196	7.00
	1993	27	189	7.00

RECORDS

ANNUAL STEALS LEADERS

	_		
Year	PLAYER	STEALS	Avg
2006	Adam Payton	45	1.61
2005	Hawley Smith	29	1.00
2004	Adam Hess	46	1.64
2003	Sherman Rivers	34	1.21
2002	Cody Carbaugh	32	1.10
	Sherman Rivers	32	1.10
2001	Jim Moran	26	0.93
	Sherman Rivers	26	0.93
2000	Jim Moran	38	1.41
1999	Jim Moran	40	1.48
	Randy Bracy	34	1.89
1998	Randy Bracy	57	2.19
1997	Randy Bracy	37	1.68
1996	Randy Bracy	47	1.81
1995	Kurt Small	44	1.63
1994	Kurt Small	33	1.22
	Matt Verkey	33	1.22
1993	Todd Cauthorn	40	1.48
1992	Brendan Connor	37	1.76
1991	Brendan Connor	31	1.15
1990	Curtis Pride	38	1.41
1989	Matt O'Reilly	33	1.18
1988	Curtis Pride	45	1.67
1987	Curtis Pride	39	1.44
1986	Scott Coval	35	1.25
1985	Kevin Richardson	30	1.07
1984	Kevin Richardson	30	1.07
1983	Mike Strayhorn	56	1.93
1982	Bill Barnes	54	1.93
1981	Bill Barnes	55	1.96
1980	Bill Barnes	54	2.00
1979	Bill Barnes	44	1.69
1978	John Lowenhaupt	57	2.19
1977	John Lowenhaupt	45	1.50
1976	Jim McDonough	112	4.48



Curtis Pride led the Tribe in steals during the 1987, 1988 and 1990 seasons.

MEDIA

BLOCKED SHOT

ANNUAL BLOCKED SHOT LEADERS

Year	PLAYER	BLOCKS	Avg
2006	Brian Hutt	13	0.62
2005	Nate Loehrke	17	0.63
	Brian Hutt	17	0.61
	Corey Cofield	17	0.59
2004	Brian Hutt	20	0.71
2003	Adam Duggins	52	1.86
2002	Adam Duggins	17	0.59
2001	Jim Moran	25	0.89
	Adam Duggins	17	1.13
2000	Adam Duggins	53	1.89
1999	Jermaine Harmon	13	1.63
	Jim Moran	24	0.89
1998	Jermaine Harmon	29	1.07
1997	Shaka Arnold	22	0.79
1996	David Cully	84	3.36
1995	David Cully	91	3.37
1994	David Cully	71	2.73
1993	Todd Cauthorn	27	1.00
1992	Todd Cauthorn	33	1.14
	Thomas Roberts	33	1.14
1991	Thomas Roberts	29	1.07
1990	Thomas Roberts	19	0.68
1989	Ben Blocker	18	0.64
1988	Tim Trout	12	0.41
1987	Mark Boddy	9	0.35
1986	Mark Boddy	21	0.78
1985	Mark Boddy	4	0.27
1984	Herb Harris	7	0.25
1983	Brant Weidner	31	1.07
1982	Brant Weidner	24	0.86
1981	Mike Strayhorn	8	0.33
1980	Brant Weidner	15	0.56
1979	Bill Barnes	7	0.27
1978	Ted O'Gorman	21	0.81
1977	Matt Courage	20	0.67
1976	Dennis Vail	32	1.19



David Cully is W&M career, single-season and single-game record holder for blocked shots.

SINGLE-GAME BLOCKED SHOTS

	 1.10 David Cully vs. George Mason (2/26/96) 2.9 David Cully vs. American (2/15/95) 9 David Cully at Richmond (1/24/95) 4. 7 David Cully vs. Richmond (2/3/96) 				/96)
٦.	7	David Cully at VM		,	
	7	David Cully vs. Si	· ,		
	7	David Cully vs. Na	avy (1/4/94	.)	
8.	6	David Cully at Ric	hmond (1/	/10/96)	
	6 David Cully at Old Dominion (2/25/95)				95)
	6	David Cully vs VM	1I (2/9/94)		
	SINGLE-SEASON BLOCKED SHOTS				
PL	AYEF	1	SEASON	G	Blk
1. David Cully		vid Cully	1995	27	91
2 David Cully		vid Cully	1996	25	84

2. David Cully	1996	25	84
3. David Cully	1994	26	71
4. Adam Duggins	2000	28	53
5. Adam Duggins	2003	28	52
6. Todd Cauthorn	1992	29	33
Thomas Roberts	1992	29	33
8. Dennis Vail	1976	27	32
9. Carl Parker	1996	26	31
Brant Weidner	1983	29	31

CAREER BLOCKED SHOTS

PLAYER	SEASONS	G	Blk
1. David Cully	1993-96	93	248
2. Adam Duggins	2000-03	100	139
3. Thomas Roberts	1990-93	111	107
4. Carl Parker	1993-96	107	95
5. Todd Cauthorn	1990-93	105	93
6. Jim Moran	1998-01	107	88
7. Brant Weidner	1980-83	111	76
8. Ben Blocker	1989-92	105	60
9. Jermaine Harmon	1996-99	79	56
10. Randy Bracy	1996-99	92	54

SINGLE-SEASON BLOCKED SHOT AVERAGE

••••••					
PLAYER	S EASON	G	Blk	Avg	
1. David Cully	1995	27	91	3.37	
2. David Cully	1996	25	84	3.36	
3. David Cully	1994	26	71	2.73	
4. Adam Duggins	2000	28	53	1.89	
5. Adam Duggins	2003	28	52	1.86	
6. Jermaine Harmon	1999	8	13	1.63	
7. Carl Parker	1996	26	31	1.19	
8. Dennis Vail	1976	27	32	1.19	
9. Todd Cauthorn	1992	29	33	1.14	
9. Thomas Roberts	1992	29	33	1.14	

CAREER BLOCKED SHOT AVERAGE

ORNEEN BLOOKED ONO'I AVENAUE				
(minimum 50 games)				
PLAYER	SEASONS	G	Blk	Avg
1. David Cully	1993-96	93	248	2.67
2. Adam Duggins	2000-03	100	139	1.39
3. Thomas Roberts	1990-93	111	107	0.96
4. Carl Parker	1993-96	107	95	0.89
5. Todd Cauthorn	1990-93	105	93	0.89
6. Jim Moran	1998-01	107	88	0.82
7. Jermaine Harmon	1996-99	79	56	0.71
8. Brant Weidner	1980-83	111	76	0.68
9. David Grabuloff	1996-98	76	51	0.67
10. Brian Hutt	2004-06	76	50	0.65

RECORDS



Adam Duggins led the Tribe in blocked shots during all four of his seasons at the College.

TEAM SINGLE-SEASON BLOCKED SHOTS

	YEAR	G	Вьк
1.	1996	26	164
2.	1995	27	153
3.	1994	27	129
4.	2000	28	122
	1998	27	122
6.	1992	29	117
7.	1976	28	102
8.	2001	28	99
9.	1991	28	97
10.	1999	27	93

TEAM SINGLE-SEASON BLOCKED SHOT AVERAGE


	YEAR	G	BLK	Avg
1.	1996	26	164	6.31
2.	1995	27	153	5.67
3.	1994	27	129	4.78
4.	1998	27	122	4.52
5.	2000	28	122	4.36
6.	1992	29	117	4.03
7.	1976	28	102	3.64
8.	2001	28	99	3.54
9.	1991	28	97	3.46
10.	1999	27	93	3.44

STAFF

THE COLLEGE

MEDIA

RECORDS



PRESIDENT

GENE R. NICHOL



Gene R. Nichol President

Gene R. Nichol became the 26th president of the College of William and Mary on July 1, 2005.

Before returning to Williamsburg, where he taught two decades ago, Nichol was Burton Craige Professor and Dean of the law school at the University of North Carolina. He served as Law Dean at the

University of Colorado from 1988 to 1995, and as James Gould Cutler Professor and Director of the Institute of Bill of Rights Law at William and Mary from 1985 to 1988. Nichol was also a faculty member at the University of Florida and West Virginia University. He founded the Byron White Center of Constitutional Law at the University of Colorado (1990) and the Center for Civil Rights at the University of North Carolina (2001).

Nichol teaches courses in constitutional law and civil rights. He is the co-author of *Federal Courts: Cases, Comments, and Questions* (West, 2000) and a contributor to *Where We Stand: Voices of Southern Dissent* (NewSouth Books, 2004). Nichol has published articles and essays in the *Harvard Law Review*, the *Yale Law Journal*, the *University of Chicago Law Review*, the *Michigan Law Review*, the *Pennsylvania Law Review*, the *California Law Review*, the *Virginia Law Review* and an array of other leading legal journals. From 1998 to 1999, he was a political columnist for the *Rocky Mountain News* and the *Colorado Daily*. From 1999 to 2005, he was a regular op-ed writer for the *Raleigh News & Observer*. He has also written for *The Nation* and other periodicals.

Nichol has been significantly involved in public affairs. He has testified before a number of committees of the United States Congress and various state legislatures. In 1991, he was appointed special master by a three-judge federal court in Colorado to mediate a redistricting dispute between the governor and the legislature. The accord was ratified by statute. A year later he helped head the Colorado Reapportionment Commission. In 2004, Nichol led the North Carolina Bi-Partisan Commission on Lobbying Reform. Legis-





President Nichol joined a sellout crowd of enthusiastic students (left), staff, alumni (above), and friends for the Tribe's first regular season night game against James Madison on Nov. 5, 2005, as the two state rivals battled under the lights. (Photos by Jeff Aldrich)

lation was passed enacting commission recommendations. He ran unsuccessfully for national political office while in Colorado. He has been elected to membership in the American Law Institute and the American Bar Foundation Fellows.

In 2003, Nichol won the American Bar Association's Edward R. Finch Award for delivering the nation's best Law Day address. Two years later, Governor Michael Easley inducted Nichol into the Order of the Long Leaf Pine, the state of North Carolina's highest civilian honor, and the national judicial access organization, Equal Justice Works, named him pro bono law dean of the year.

Nichol attended Oklahoma State University, where he received a degree in philosophy and played varsity football. He obtained his J.D. from the University of Texas, graduating Order of the Coif in 1976. He is married to Glenn George, a scholar of employment and labor law who joins the faculty at the William and Mary School of Law this fall. They have three daughters: Jesse (18), Jenny (17), and Soren (13).

W&M BASKETBALL

PREVIEW

STAFF

CHANGELLOR

SANDRA DAY O'CONNOR

HE TRIBI

DPPONENTS

2005-06 REVIEW

RECORDS



Sandra Day O'Connor Chancellor

Sandra Day O'Connor, who in July of 2005 announced her intention to retire as Associate Justice of the United States Supreme Court, was named 23rd Chancellor of the College of William and Mary by its Board of Visitors on October 4, 2005. Justice O'Connor succeeds Dr. Henry A. Kissinger, former United States Secretary of State, who was appointed in 2000.

The post of Chancellor has been an important one since the College was chartered in 1693 by King William III and Queen Mary II of Great Britain. Until 1776, the Chancellor was an English subject–usually the Archbishop of Canterbury or the Bishop of London–who served as the

College's advocate to the crown, while the president oversaw the day-to-day activities of the Williamsburg campus. Following the Revolutionary War, George Washington was appointed as the first American Chancellor; later President John Tyler held the post.

The first woman to serve on the United States Supreme Court, Justice O'Connor was born in El Paso, Texas, on March 26, 1930. She earned a B.A. in economics (magna cum laude) from Stanford University, and went on to receive an LL.B. from Stanford Law School, where she graduated third in her class. Her classmate, the late Chief Justice William H. Rehnquist, graduated first in the class.

She served as Deputy County Attorney of San Mateo County, California, from 1952 to 1953, and as a civilian attorney for the Quartermaster Market Center, Frankfurt, Germany, from 1954 to 1957. From 1958 to 1960, she practiced law in Maryvale, Arizona, and served as Assistant Attorney General of Arizona from 1965 to 1969. She was appointed to the Arizona State Senate in 1969, and was subsequently reelected to a pair two-year terms.

In 1975, she was elected Judge of the Maricopa County Superior Court and served until 1979, when she was appointed to the Arizona Court of Appeals.

President Ronald Reagan nominated her as an Associate Justice of the Supreme Court, and she took her seat September 25, 1981. She is married to John Jay O'Connor III, and the couple has three sons: Scott, Brian and Jay.

"Through her remarkable combination of wisdom, courage, judgment, and skill, Justice O'Connor has become one of the most influential and effective jurists in American history," said President Gene R. Nichol. "I am thrilled that she is willing to share her ability and rich experience with William and Mary students. As a former constitutional lawyer, I am also honored to welcome one of my heroes to the College community."



Sandra Day O'Connor was named 23rd Chancellor of the College of William and Mary by its Board of Visitors on October 4, 2005. O'Connor was presented with a Tribe football jersey during inauguration ceremonies on April 7, 2006. (Photo by Steve Salpukas)

Board of Visitors

Michael K. Powell '85 D.P.S. '02 - Rector Fairfax Station, Va.

Henry C. Wolf '64 J.D. '66 - Vice Rector Norfolk, Va.

Suzann W. Matthews '71 Secretary McLean, Va.

Alvin P. Anderson '70 J.D. '72 Williamsburg, Va.

Robert A. Blair '68 Washington, D.C.

Janet M. Brashear '82 Virginia Beach, Va.

Thomas E. Capps Richmond, Va.

John W. Gerdelman '75 McLean, Va.

> Sarah I. Gore '56 Newark, Del.

R. Philip Herget III Alexandria, Va.

Jeffrey L. McWaters Virginia Beach, Va.

Joseph J. Plumeri II '66 Bedminster, N.J.

Anita O. Poston, J.D. '74 Norfolk, Va.

> John C. Thomas Richmond, Va.

Charles A. Banks Gloucester, Va.

Jeffrey B. Trammell '73 Washington, D.C.

Barbara B. Ukrop '61 Richmond, Va.

2006-2007 Student Representatives:

Ryan M. Scofield College of William and Mary

Joell Christodonte Richard Bland College

2006-2007 Faculty Representatives:

Colleen S. Kennedy College of William and Mary

> Roger Franklin Richard Bland College

ATHLETICS DIRECTOR

TERRY DRISCOLL



STAFF

W&M BASKETBALI



Terry Driscoll Athletics Director

With an extensive resumé that includes four years as a student-athlete, a professional playing career and numerous jobs in the athletic business world, Edward C. "Terry" Driscoll is entering his 11th year as the athletics director at the College of William and Mary.

Driscoll's tenure has seen a wealth of improvements across the board in the W&M athletics department, from


new and refurbished facilities to increased fundraising for the Tribe. In addition, the Tribe has reached all-time highs in the annual Director's Cup rankings that summarize excellence in all sports.

Upon the death of legendary Tribe athletics director John Randolph, former W&M president Timothy J. Sullivan chose Driscoll to be the new leader of the department, saying "Terry brings outstanding management and leadership skills to the position."

Since Driscoll took over as athletics director, he has overseen the construction of more than \$16 million in new facilities, including Plumeri Park (baseball), Albert-Daly Field (soccer, lacrosse) and the Busch Courts (tennis). That figure will continue to increase significantly in the future, as Driscoll announced plans last year to build the \$11 million Jimmye Laycock Football Complex at Zable Stadium. Already, the football program has seen the installation of permanent lighting, a \$650,000 project, and a new state-of-the-art artificial playing surface, Field Turf Pro, a \$840,000 project, at Zable Stadium in the last 10 months.

Driscoll has also increased the annual fundraising totals for noncapital projects from \$1.36 million in 1995 to around \$2.7 million currently. He also has served on numerous conference and NCAA committees, including a stint as president of the Atlantic 10 Football Conference.

The Tribe has also had outstanding success across the board since Driscoll came to Williamsburg. In 2002-03, W&M had a schoolrecord 10 teams compete in the NCAA Tournament. Four teams won conference titles, while six were in the top 25 at the end of their respective seasons. One of the department's goals each year is to finish in the top 100 in the annual Director's Cup rankings, and that has happened in all but one of the years that Driscoll has been the AD, with a high ranking of 42 occurring in 1997. In addition, W&M had captured 84 CAA Championships coming into the 2005-06



school year, by far the highest total among all conference schools.

Driscoll's leadership skills were developed in his collegiate years. As a student-athlete at Boston College, Driscoll captained the basketball team to the National Invitation Tournament Finals as a senior, and was named the tournament MVP. In addition to being named an All-American, his success in the classroom with a major in biology garnered him an Academic All-America honor.

After graduating from BC, he was the fourth pick of the

NBA Draft, selected by the Detroit Pistons, just three picks after the Milwaukee Bucks chose UCLA's Lew Alcindor, later to be known as Kareem Abdul-Jabbar. Driscoll chose to play a year in Italy first, but then returned to the U.S. to play for the Pistons, Washington Bullets and Milwaukee Bucks before going back to Italy as a player and coach until 1980.

Driscoll then entered the corporate world in 1980, working for Kazmaier Associates, Inc., an international sporting goods sales and sports marketing firm. After Kazmaier purchased Bike Athletic in 1986, KSG Inc. was formed with the objective of becoming the first, and only, national sales agency in the sporting goods industry. By 1987, Driscoll was president of the company and had expanded the agency to all 50 states just two years later. In early 1990, Driscoll's contribution to a marketing research project for the NCAA was the initial step moving him from product marketing and sales to sports marketing and management. The result of the project was a joint venture between Kazmaier Associates and Host Communication with Driscoll being named managing director and chief operating officer of NCAA International.

In 1993, Driscoll diversified his experience in the athletic world by working as the executive director of the 1994 World Cup site in Boston. In September of that year, Driscoll was again enlisted to launch a new business, Eagle International Group, an event management and services company. As vice president, Driscoll worked with Hawaii Pacific Sports as well as organizing the Women's World Volleyball Grand Prix, a five-week competition in Honolulu.

Driscoll resides in Williamsburg with his wife, Susan. The couple has two children – Keith, a 1997 graduate of Holy Cross and Leslie, a 2001 graduate of William and Mary.

DRISCOLL'S BASKETBALL ACCOMPLISHMENTS

Boston College High School

1966 Boston Globe all-scholastic; BCHS Hall of Fame

Boston College

1967 NCAA Tournament All-East Region Team

Academic All-American
National Invitational Tournament
Most Valuable Player
ECAC Co-Player of the Year
Coaches All-American
Gator Bowl Most Valuable Player
Team captain
Scholar-Athlete

Boston College Hall of Fame Jersey Retired (1/24/99)

Averaged 18.5 points and 13.9 rebounds per game in threeyear career. Holds BC records in career rebounds (1,071), career rebounds per game (13.9), season rebounds (498), and rebounds in a single game (31). Twelfth-leading scorer in BC history (1,426), fifth-best career scoring average (18.5), tied for second-most points in a single game (46), 10th-best career free throw percentage (.779)

Professional Basketball

- 1969 First round draft pick (fourth overall)
- 1971 Detroit Pistons
- 1972 Washington Bullets
- 1973-75 Milwaukee Bucks
- 1975 Spirit of St. Louis
- 1976 Outstanding Foreign Player, Virtus Pallacanestro (Italian Professional League)

Coaching Career

Coached Sinudyne to Italian Professional League Championships in 1979 and 1980.

100

HISTORY

RECORDS

ATHLETICS STAFF



Barbara Blosser Senior Associate Athletics Director

After serving 12 years as the College's associate athletics director, **Barbara Blosser** was promoted to her current position of senior associate athletic director in April of 2004. Blosser started her career at William and Mary as the head women's basketball coach in 1978 and guided the Tribe to a VAIAW crown in her first season with a school-record 16 wins (16-13). Her 1980 Tribe team (11-14) placed third, while the 1981 squad (16-16) was VAIAW run-

ner-up. She was also at the helm during the 1984-85 season when William and Mary made the jump to NCAA Division I. Overall, she finished her coaching career with 115 wins, 84 of which came at William and Mary.

When the College's men's and women's athletic programs merged in May of 1986, she moved to administration, first serving as the Assistant to the Associate Athletics Director. Over the past 16 years, her administrative responsibilities at W&M have included the monitoring of financial aid matters, coordinating the scheduling of athletic facilities, supervision of coaches and staff and, currently, serving as the person primarily responsible for administering the day-to-day operations of the department.

From October 1992 to June 1993 and August 1995 to July 1996, Blosser also served as acting athletics director in an interim capacity. For her efforts, she was named the first recipient of the John Randolph Inspiration Award. Blosser has served on various committees such as the NCAA Strategic Planning Committee and the Colonial Athletic Association Competition Committee.

Blosser began her coaching career at the helm of the women's basketball program at Ashland College in Ohio. During two seasons there, she led the Eagles to successive 15-7 and 16-8 ledgers. Her 1977 squad won the AIAW Region V Championship, while her 1978 team took the OAISW Small College title.

A former three-sport standout at Ohio State, Blosser graduated Cum Laude in 1975 with a Bachelor of Science degree in physical education. At OSU, she was selected to both Phi Beta Kappa and Mortar Board. She competed in basketball, field hockey and tennis and captained both the basketball and field hockey squads her senior year. She went on to earn her master's degree from the University of North Carolina Greensboro in 1978.



Pete Clawson Assistant AD, Media Relations

Pete Clawson, now in his 11th year at the College, was promoted to Assistant Athletics Director for Media Relations during the summer of 2006.

Clawson, a 1990 graduate of the University of Pittsburgh, has spent the previous 10 years working in the College's sports information office, including the last six as the Sports Information Director.

In the position, Clawson over sees all workings of the Media Relations Department and was the primary contact for the Tribe's nationally-recognized pastics programs.

football and men's gymnastics programs. Prior to his stint at W&M, Clawson was an assistant at Fresno State. Claw-

son has also spent time as an assistant at his alma mater and at Florida. A native of Dillsburg, Pennsylvania, Clawson and his wife, Catherine,

were married on July 19, 2003 and reside in Williamsburg.



Steve Cole Assistant AD. Health Services

Steve Cole enters his 24th year at the helm of the W&M Sports Medicine program. One who is familiar with the logistics and scope of the sports medicine field on all levels, Cole has a comprehensive knowledge of the broad discipline and all its components.

Under the direction of Cole, Tribe athletes have the luxury of rehabilitating and treating injuries in a state-of-the-art athletic training facility.

A certified athletic trainer (BOC) and strength

and conditioning specialist (NSCA), Cole graduated from West Virginia University in 1976 with a bachelor's degree in physical education and athletic training. He subsequently earned a master's degree in sports medicine in 1978 from the University of Virginia.

This past summer, the National Athletic Trainers Association recognized

Cole as the College/University National Athletic Trainer of the Year. In 1997, Cole received his 25-year membership pin from NATA. He was also recognized for his service to the profession, receiving the Athletic Trainer Service Award, one of only three recipients from the Mid-Atlantic Region. In 2000, Cole was honored by the College for his many years of service to William and Mary

2006-07

with the recognition as an honorary alumnus. A true fitness buff, Cole is an exemplary model for all the athletes. He is an avid competitor who has participated in a variety of triathlons since 1980, spending countless hours of his spare time in training. Cole resides in Williamsburg with his wife Lonna, eight-year-old daughter Sydney Janaé, and three-year-old daughter Jahnessa Yaxin.

Deidre Connelly Sports Psychologist



Deidre Connelly is entering her 14th year with the William and Mary athletic department. Connelly came to the College from the University lowa, where she was a professor and the director of the sport psychology program. She has been published many times and has been invited to speak at numerous conferences and seminars. Connelly received her undergraduate degree from the University of Bridgeport, and did graduate work at

William and Mary. She received her master's and Ph.D. in sports psychology from Virginia.

Robb Dunn Associate A



Associate AD, Internal Affairs

Robb Dunn is in his sixth year with the College, and his third as the Associate Athletics Director for Internal Affairs.

Dunn oversees the facilities and operations for William and Mary athletics. In this position, Dunn is responsible for maintenance, budgets, capital projects and game day operations of all Tribe athletic facilities, as well as summer camps and equipment operations.

Dunn also oversees the day-to-day operations of the baseball, men's soccer, and men's and women's gymnastics programs. In addition to his duties within the athletics department, Dunn coordinates all outside events held at William and Mary Hall.

Prior to arriving in Williamsburg, Dunn spent eight years at the University of Michigan, the last three as Facilities and Game Management Supervisor. He also worked at Michigan's Yost Arena, oversaw the consulting portion of the Sport Facilities Research Laboratory and taught in the Sports Management and Urban Planning departments.

A California native, Dunn earned a bachelor of arts degree in history from the University of California at Berkeley in 1993. During his undergraduate days, he lettered as a member of the Golden Bears' football program and also worked for Cal's department of intercollegiate athletics and recreational sports. He then went on to earn a master's degree in kinesiology from Michigan and completed coursework on a Ph.D. in Urban Planning at Michigan.

Bobby Dwyer Associate AD, Development



Dwyer was promoted to Associate Athletics Director in the spring of 2004. Dwyer heads up the fund-raising efforts for the athletics department, keting and promotions and special events depart.

and supervises the marketing and promotions and special events departments.

Dwyer graduated from Wake Forest in 1974 where he was a member of the varsity basketball team for three years and captained the squad as a senior. He received his master's degree in higher education from W&M in 1994.

He is a past president of the Williamsburg chapter of the American Cancer Society and the American Heart Association. He and his wife Patti have two sons, Patrick (22) and Peter (20), and live in Williamsburg.

2006-07

ATHLETICS STAFF



Frank Hardymon Associate AD, External/Business Affairs

Frank Hardymon is in his ninth year at W&M and third year as Associate Athletics Director for External/Business Affairs. Hardymon joined the Tribe staff in October of 1997 as Assistant Athletics Director for Business Affairs. Previously, he managed the athletics budget at Villanova University as the Associate Business Manager and Coordinator of Corporate Finance.

In his current role, Hardymon assists in formulating the athletic budget, and working with all head coaches and directors to manage the budget. He manages the day-to-day operations of the Athletics Business Office, with the assistance of athletic business managers Cathy Rossi and Dan Wakely. In addition, Hardymon oversees the sports information and ticket offices. He also handles the day-to-day oversight of the men's and women's track and field, cross country and golf programs.

A University of Kentucky graduate, Hardymon worked in corporate finance for five years. He earned an MBA from DePaul University in 1992 and a MEd from the University of Georgia in Sport Management in 1995. He is a member of the Collegiate Athletic Business Managers Association, serving on their membership and publicity programs committees.

Hardymon resides in Williamsburg with his wife Lisa. They have a six-year old daughter, Emma, and a four-year old daughter, Grace.



Pete Kresky Director of Marketing and Promotions

Pete Kresky, in his fifth year at William & Mary, has transformed the marketing department to one of ultimate success by more than doubling the number of corporate sponsors and thus significantly increasing revenue. Key to this progress has been the successful inclusion of the Williamsburg community into operations and the cultivation of both new and old supporters of Tribe Athletics.

Kresky came to William & Mary in 2002 with over twenty years of sports retail experience. Most notable of his accomplishments were the creation of one of the most successful sporting goods franchises in the Athlete's Foot organization with over 20 locations, as well as his time as a professional consultant for corporations such as Brooks Shoes and Reebok. Pete has also worked in commercial and mortgage banking.

Pete is a certified rowing coach and currently resides in Stonehouse with his wife Bonnie.



Pamela Mason Director of Compliance

Pamela Mason took over full time duties as the College's Director of Compliance on April 1, 2006, after previously working as the Associate Director of Development for two years.

Under Mason, the compliance office works with the NCAA Clearinghouse to determine initial eligibility of all student-athletes and continues to monitor eligibility throughout their college careers. Mason is also responsible for educating all student-

athletes, coaches and staff to the NCAA rules.

Mason graduated from Southern Methodist University in 1994 as a marketing major, with a minor in psychology. She continued her education at the College and earned a law degree and an MBA in four years (1996-2000). She is a member of the Bar in both VA and NC.

A native of Marion, Ohio, Mason brings a diverse range of athletic administrative experience to the position. Prior to arriving in Williamsburg, Mason worked as the Assistant Director of Compliance at James Madison University from 2003-04, where she assisted in many facets of the department's day-today operations.

After completing her postgraduate studies at William and Mary, Mason served as the primary Compliance Officer and Sports Information Director for the University of North Carolina, Pembroke during the 2001 and 2002 athletic seasons. In this position, she oversaw all of the daily compliance duties for the school, as well as coordinated the day-to-day media relations activities for the school's 16 varsity sports. Her first position out of college came with the NFL's Dallas Cowboys, as she served as the Marketing and Media Relations Assistant with the team's nationally acclaimed cheerleading squad from 1993-96. A member of the varsity cheer squad at SMU, Mason also served a three-year stint as William and Mary's cheerleading coach, while she was pursuing her double graduate degrees. She spent one year doing an externship in William and Mary's compliance office during law school.

Mason and her husband, Monty, a 1989 graduate of the College and AEF Executive committee member, reside in Williamsburg.



Spencer Milne Director of Ticket Operations

Spencer Milne is in his first year at the College after taking over the duties of the Director of Ticket Operations on March 27.

Milne comes to W&M from Florida Atlantic University, where he had been the Owls' director of ticket operations since January of 2005. Prior to Florida Atlantic, he was an assistant in the ticket office at Wake Forest from July of 2004 through December of 2005. Before that, Milne worked in the

ticket office at Ohio University, as he earned his master's degrees in business administration (2003) and sports administration (2004).

Milne brings a working knowledge of the Tribe's dynamic new ticketing system, Ticket Return, which has significantly improved the Tribe ticket office's ability to more easily serve William and Mary's fans and alumni.

Milne graduated from Ohio University in 2001 with a bachelor's degree in sports industry and a minor in business administration. After earning his degree, he worked for one year as a facilities and operations intern at Southern Methodist University. Milne also has experience as a promotions and operations intern with Major League Soccer's D.C. United.

Milne and his wife, Lisa, reside Williamsburg.



Millie West Director of Special Projects

An integral part of William and Mary athletics for more than 40 years, Millie West began another chapter of her affiliation with the College in 1991 when she retired as Associate Athletics Director and assumed the role of Director of Special Projects.

A highly successful fund raiser, she has been a key in the success of the four BASF Wightman Cup tennis tournaments held at the College, as well as the annual Plumeri Pro-Am golf tournament which

has reaped great benefits for the College. West coordinated W&M's Indoor Tennis Center Project, which brought the McCormack-Nagelsen Tennis Center onto campus. She is also the curator, and 1998 inductee, of the ITA Women's Tennis Hall of Fame at the center.

A 1957 graduate of Georgia College, West, who was awarded the USTA Educational Merit Award, is also a member of the W&M Athletic Hall of Fame. She also serves on executive committees for the Virginia Sports Hall of Fame and Williamsburg Community Health Foundation.

PREVIEW

THE TRIBE

RECORDS

W&M BASKETBALI

DPPONENTS

HISTORY



TRIBE CLUB





Bobby Dwyer Associate AD, Development



Al Albert Associate Director of Development



J. Batt Assistant Director of Development



Tribe Club

P.O. Box 399

Villiamsburg, VA 23187 (757) 221-3350

TribeClub@wm.edu

www.TribeClub.com

Lisa Garwood **Director of Special Events**



Jean Beall **Business Manager**



Peggy Lukas Sr. Administrative Assistant



Guy Crittenden, David Murphy, Lee Glenn and Ron Barden to the Sports Outing golf tournament.

Established in 1948 to create support for William and Mary Athletics, the Tribe Club is made up of alumni and friends of the College's athletics programs. Due to the fact that W&M receives no aid from the state for its sports programs, the Tribe Club is the sole provider of scholarships for William and Mary's student-athletes. Additionally, money raised annually by the Tribe Club helps defray a portion of the operating expenses for program support.

2006-07

Whether you are a former Tribe student-athlete, a proud alum, a Tribe parent or a fan of William and Mary Athletics, you are invited to join the Tribe Club. By donating to the unrestricted fund or to a specific sport, you are providing opportunities for many young men and women to experience both academic and athletic excellence here at the College. In addition to supporting our student-athletes with generous gifts, Tribe Club members receive exclusive benefits based on their giving level, as well as invitations to tailgates, pre-game and halftime events, golf outings and regional Tribe Club social events.

To join, you can make a contribution to the Tribe Club online at www.tribeclub.com or send your donation to PO Box 399, Williamsburg, VA, 23187. Thanks to all those who are loyal members of the Tribe Club family. Your support of our gifted and talented athletes is truly appreciated. We could not succeed without you!



Joe Plumeri and Jim Kaplan at the 2006 Lord Botetourt Auction. The event raised more than \$140,000.



Tribe Club Williamsburg President John Mitrovic (center) welcomes Alumni Association President Pete Stout presents the Alumni Service Award to Nancy Mathews, a two-time chair of the Lord **Botetourt Auction.**

William & Mary "A College of Champions"

<u>NCAA Championships</u> (2) Men's Tennis (2) *1947, 1948*

CAA Championships (84) Baseball (1) 2001 Men's Cross Country (13) 1990, 1991, 1993, 1994, 1995, 1996, 1997, 2000, 2001, 2002, 2003, 2004, 2005 Women's Cross Country (13) 1987, 1988, 1990, 1991, 1992, 1993, 1994, 1996, 1997, 1998, 2003, 2004, 2005 Men's Golf (1) 1985 Women's Lacrosse (1) 1992 Men's Soccer (6) 1983, 1987, 1995, 1996, 1999, 2000 Women's Soccer (9) 1993, 1994, 1996, 1997, 1998, 1999, 2000, 2001, 2003 Men's Tennis (3) 1988, 1990, 2005 Women's Tennis (18) 1986, 1987, 1988, 1989, 1990, 1991, 1992, 1993, 1994, 1995, 1996, 1997, 1998, 1999, 2000, 2002, 2004, 2005 Men's Track and Field (4) 1992, 1993, 2003, 2004 Women's Track and Field (6) 1999, 2001, 2002, 2003, 2004, 2005, 2006 Volleyball (8) 1985, 1986, 1987, 1988, 1989, 1990, 1991, 2001 Atlantic 10 Football Championships (3) 1996, 2001, 2004

<u>ECAC Championships</u> (7) Men's Gymnastics (3) *1992, 1994, 2006* Women's Gymnastics (4) *1999, 2001, 2002, 2003*

Southern Conference Championships (48)

Men's Cross Country (15) 1955, 1956, 1957, 1963, 1964, 1966, 1967, 1968, 1969, 1970, 1971, 1972, 1973, 1974, 1975 Football (4) 1942, 1947, 1966, 1970 Men's Soccer (1) 1976 Men's Indoor Track and Field (11) 1957, 1966, 1967, 1968, 1969, 1970, 1971, 1972, 1973, 1974, 1975 Men's Outdoor Track and Field (12) 1957, 1958, 1966, 1967, 1968, 1969, 1970, 1971, 1972, 1973, 1974, 1975

Wrestling (5) 1968, 1969, 1970, 1971, 1977

ATHLETIC SUCCESS

A charter member of the CAA 1986, W&M has been the CAA's most successful program over the past two decades. The 2005-06 year was another banner season for the College, as it added three more conference titles. The Tribe has now captured 84 total CAA Championships since 1986, over 30 more than the closest rival.

The men's cross country team won its sixth consecutive title, while the women's cross country team captured its third-straight. The women's track and field team completed the sweep in the spring, bringing its sixth consecutive championship back to Williamsburg. Additionally, the men's gymnastics team won the ECAC Championship, its third overall.

Individually, women's tennis standout Megan Moulton-Levy earned All-America honors after advancing to the "Final Four" of the NCAA Singles Tournament.

The athletic achievements this past season continue the program's latest run of success, which

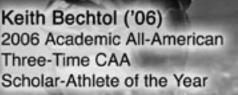


saw W&M finish 76th in the 2004-05 NACDA Director's Cup standings as the highest ranked team in the CAA.



Women's Cross Country 2005 CAA Champions

Kyra Kaylor 2006 CAA Player of the Yea



Ramon Jackson ('06) 2004 National Champion 2005, 2006 All-American

 \boldsymbol{n}

Whitney Pezza 2006 CAA Champion 200 Fly, 400 Medley Relay

"Exercise and recreation ... are as necessary as reading; I will say rather more necessary, because health is worth more than learning. A strong body makes the mind strong." —Thomas Jefferson, W&M Class of 1762

> Megan Moulton-Levy 2006 Singles All-American 2005 Doubles All-American

> > Ian Fitzgerald 2006 CAA Men's Cross Count Athlete of the Year

Kim Mount 2005 CAA Rookie of the Year

Anna Davis ('05) 2005 CAA Defensive Player of the Year All-American (womensfieldhockey.com)

> Meghan Bishop Three-Time CAA Scholar-Athlete of the Year

Lang Campbell ('05) 2004 Payton Award Winner Consensus First Team All-American

> Christo Landry 2004 Cross Country All-American 2005 Track CAA Rookie of the Year

William and Mary offers a broad range of competitive opportunities for our students, including intercollegiate athletics, club and intramural competition, and a broad array of recreational sports, both team and individual.

For intercollegiate athletes, the balance between academics and athletics is appropriate and student-athletes excel at both.

Competitive athletics is an integral and meaningful part of the William and Mary experience and contributes in unique and fundamental ways to the educational mission of the College and to the diverse nature of our community.

The task force feels that William and Mary represents a national "Green and Gold standard" for balanced excellence and unassailable integrity in athletics.

-- 2006 Athletic Task Force Report

ACADEMIC EXCELLENCE

The Tribe's athletic accomplishments do not come at the expense of its student's academic responsibilities, as W&M ranked fourth, the highest of any scholarship-granting school and of any public university, in the nation among institutions with two or more Division I teams when the NCAA released its inaugural Academic Progress Rate scores in March of 2005.

This year, the NCAA specifically listed 18 W&M athletic squads as recipients of its public recognition award for 2005-06. The Tribe teams recognized were baseball, men's and women's basketball, men's and women's cross country, football, men's and women's golf, men's and women's gymnastics, men's and women's indoor and outdoor track and field, men's soccer, men's and women's tennis and volleyball.

Since 1992, 36 Tribe athletes have been designated Academic All-Americans, including Keith Bechtol, who was a third team selection in the spring, and since 1996, 39 student-athletes have been members of Phi Beta Kappa.

In 2002-03, the CAA created a Scholar-Athlete of the Year Award in each of its 21 sports, and not surprisingly, William and Mary has set the pace with 18, including Keith Bechtol and Meghan Bishop in both men's and women's cross country and track and field this past year, while former men's basketball standout Adam Hess was named the conference's male scholar athlete of the year in 2004. Also, men's gymnast Jeff Jaekle and women's gymnast Christina Padilla were honored as ECAC Scholar Athletes of the Year in 2006.

In addition, three of William and Mary's five Rhodes scholars participated in varsity sports.



The College *"At a Glance*

12.5

For more than 300 years, William and Mary has been a symbol of academic distinction in America. Now, in its fourth century, the College is prepared to educate the leaders of the 21st century.

The College of William and Mary was founded in 1693 by King William III and Queen Mary II of England. Four Presidents of the United States received their education at the College - George Washington, Thomas Jefferson, James Monroe and John Tyler.

William and Mary was the first college to institute an honor code of conduct. The premier academic society, Phi Beta Kappa, was founded by William and Mary students in 1776. The Society of the Alumni, founded in 1842, is the sixth oldest alumni group in the nation. Now the College is designated as a "Public Ivy", and ranks sixth among all public universities (U.S. News and World Report).

W&M Facts

 W&M is the best small public university in the nation, according to an analysis by U.S. News and World Report.

 W&M ranked sixth among all public universities in the analysis.

 W&M ranked 31st overall among the nation's best universities.

 W&M ranked 16th in graduation rates, and second among public universities.

The average freshman retention rate is 94%.

 The 2005 average incoming freshman SAT score was 1344.

The College's student/faculty ratio is 12/1.

 Over 42% of the classes at W&M have less than 20 students.

 The maximum enrollment for freshman seminars is 15 students.

 Over 20,000 internships are posted on the school's web site.

 10,610 high school students applied for 1,340 spots in the freshman class for the 2004-05 school year.

 75% of W&M graduates who apply to medical school are accepted, compared to a national average of 50%.





America's "HOTTEST SMALL STATE UNIVERSITY"

-- Newsweek's Kaplan College Guide



The W&M Mission Statement

The College of William & Mary, a public university in Williamsburg Virginia, is the second-oldest institution of higher learning in the United States. Established in 1693 by British royal charter, William & Mary is proud of its role as the Alma Mater of generations of American patriots, leaders and public servants. Now, in its fourth century, it continues this tradition of excellence by combining the best features of an undergraduate college with the opportunities offered by a modern research university. Its moderate size, dedicated faculty, and distinctive history give William & Mary a unique character among public institutions, and create a learning environment that fosters close interaction among students and teachers.

The university's predominantly residential undergraduate program provides a broad liberal education in a stimulating academic environment enhanced by a talented and diverse student body. This nationally acclaimed undergraduate program is integrated with selected graduate and professional programs in five faculties—Arts and Sciences, Business, Education, Law, and Marine Science. Masters and doctoral programs in the humanities, the sciences, the social sciences, business, education, and law provide a wide variety of intellectual opportunities for students at both graduate and undergraduate levels.

At William & Mary, teaching, research, and public service are linked through programs designed to preserve, transmit, and expand knowledge. Effective teaching imparts knowledge and encourages the intellectual development of both student and teacher. Quality research supports the educational program by introducing students to the challenge and excitement of original discovery, and is a source of the knowledge and understanding needed for a better society. The university recognizes its special responsibility to the citizens of Virginia through public and community service to the Commonwealth as well as to national and international communities. Teaching, research, and public service are all integral parts of the mission of William & Mary.

Goals

In fulfilling its mission, William & Mary adopts the following specific goals:

to attract outstanding students from diverse backgrounds;

 to develop a diverse faculty which is nationally and internationally recognized for excellence in both teaching and research;

 to provide a challenging undergraduate program with a liberal arts and sciences curriculum thatencourages creativity, independent thought, and intellectual depth, breadth, and curiosity;

 to offer high quality graduate and professional programs that prepare students for intellectual, professional, and public leadership;

 to instill in its students an appreciation for the human condition, a concern for the public well-being, and a life-long commitment to learning; and

 to use the scholarship and skills of its faculty and students to further human knowledge and understanding, and to adress specific problems confronting the Commonwealth of Virginia, the nation, and the world.

Applette Facilities

The College of William and Mary and its student-athletes take a great deal of pride in the quality of its athletic facilities. Over the last several years, the College has bolstered its lineup of venues to match the success that the Tribe has shown in the athletic arena, which has been unmatched in the Colonial Athletic Association, William and Mary boasts some of the finest athletic arenas in the nation, from its newest venue, Albert-Daly Field, to the oldest, Walter J. Zable Stadium at Cary Field, a campus landmark since 1935. The College is committed to providing the student-athlete the most enjoyable and rewarding atmosphere possible.

Albert-Daly Field

- . Home of the Tribe men's and women's soccer and lacrosse teams
- · Made possible by a generous grant from Mr. and Mrs. Jim Ukrop Natural grass playing surface
- Named after longtime soccer coaches AI Albert and John Daly

Busch Courts

- Home of the Tribe tennis teams for the outdoor season
- · Eight individual hard court surfaces
- Features California Corners, a unique design that includes quarter
- fences that run along the sidelines to allow uninterrupted play
- Stadium seating for approximately 500
- . State of the art lighting for night matches

Busch Turf Field

· Home of the Tribe's field hockey team

- Made possible by a generous grant from Anheuser-Busch, Inc.
- · Playing surface is a unique combination of a poured pad with
- AstroTurf playing surface
- Seats over 2,200
- · State-of-the-art computerized lighting and an elevated press box

McCormack-Nagelsen Tennis Center

- Home of the Tribe's tennis teams
- Six indoor courts.
- Houses the ITA Women's Tennis Hall of Fame.
- Mezzanine and stadium seating areas - Built with a gift from W&M graduate Mark McCormack and his
- wife Betsy Nagelsen
- State-of-the-art lighting and scoreboard

Plumeri Park

- Home of the Tribe baseball program
- Made possible by a generous grant from loe Plumeri
- Seating for over 1,000
- . Indoor and outdoor batting cages
- Lighting for night games
- . Locker room, box seats and concessions

Kaplan Arena at Willan and Mary Hall

- Home of the Tribe's basketball, gymnastics and volleyball teams and the ticket box office
- Seats over 8,500
- · Three-level building includes 12 locker room areas, a spacious training room, 5,000 square foot weight room and gymnastics training center
- · The concourse and lower levels house administrative and coaching staff offices.

Zable Stadium

- · Home of the Tribe's football and track and field teams
- Campus landmark since 1935
- Seating for more than 12,000
- · Field Turf surface was installed in summer of 2006 · Permanent lighting was installed in 2005
- · Brand new state-of-the-art track around the field scheduled for
- completion in spring 2006
- Joseph Montgomery football practice facility is located adjacent to the stadium





Busch Turf Field



Plumeri Park





Busch Courts



McCormack-Nagelsen **Tennis Center**



Zable Stadium

Kaplan Arena at William and Mary Hall







2006-07

W&M MEDIA SERVICES



dentials.

Credential Requests

Media Parking

and Mary Hall.

Media Services

Kris Sears Associate Sports Information Director

Kris Sears is in his first year as the associate sports information director at the College of William and Mary.

Prior to joining the W&M staff, Sears spent five years in the Media Relations office at Indiana University as a student, graduate and staff assistant. He worked with the seven-time national champion IU men's soccer team as well as the men's basketball program. Sears handled publicity for the 2004 NCAA Championship men's soccer team and for the 2004 Missouri Athletic Club Hermann Trophy winner. In 2004 and 2005, Sears' men's soccer and water polo guides were voted the 'Best in the Nation' by CoSIDA.

In addition to working with the men's basketball program, Sears also serves at the primary media contact for the College's men's soccer, field hockey and men's and women's tennis programs.

A native of Kokomo, Ind., Sears earned his bachelor's degree in sports marketing and management from IU in 2004, before receiving his master's from Indiana in December of 2005 in athletic administration and sports management.

The William and Mary Sports Information Office is lo-

cated in Rooms 211-213 in the southeast corner of

William and Mary Hall. The sports information office is

always available to assist the media in its coverage of

Tribe men's basketball. Please contact associate sports

information director Kris Sears with any requests for

information, interviews, photographs and game cre-

All media credentials should be arranged by contacting

Kris Sears in the William and Mary Sports Information

Office. Requests must be made on company letter-

head and received at least 48 hours in advance of the

game. Credentials will be mailed if time allows, or may

be picked up at the Ticket Office Will Call window in the

A limited number of media parking spaces are avail-

able in the lot immediately adjacent to the south side

of William and Mary Hall. Parking passes will be mailed

if requested at least one week prior to the game. Spaces

in the media parking lot are available on a first-come,

first-served basis. A parking pass does not guarantee a

space in the media parking lot. General parking is avail-

able in the large parking lot on the north side of William

The media workroom (Room 221) is located off of the

hallway on the north (scorers table) side of the arena.

Press row is located on the south side of the arena. All

seats are assigned. Game notes, media guides, rosters

southeast corner of William and Mary Hall.



PETE Clawson Assistant A.D. for Media Relations

CHO X

Rob Turner Associate Sports Information Director



MARK HOSKINS Assistant Sports Information Director



JACOB Skipper Sports Information Intern

Sports Information Student Assistants:

William and Mary Sports Information (757) 221-3344 • (757) 221-3412 (fax)

Meghan Atkins, Lisa Basile, Kimberly Compton, Aaron Gregory, Julliana Jennings, Jeff Lunardi, Andrew Pike, Jen Showker, Allie Veinote

Athletics/SID Directory — All Area Codes are 757

Athletics Department	221-3400
Ticket Office	221-3340
Marketing Office	221-3353
Tribe Club	221-3350
Facilities/Operations	221-3355
Sports Medicine	221-3409
Basketball Office	221-3391
W&M Hall Press Row	221-3348

Rob Turner	
	rrturn@wm.edu
Pete Clawson	
	pmclaw@wm.edu
Kris Sears	
••••••	kasear@wm.edu
Mark Hoskins	
	mjhosk@wm.edu
Jacob Skipper	
	, , , ,

William and Mary Sports Information and programs will be

and programs will be available in the media workroom. A meal will also be available approximately one hour before game time. Access to the media workroom is limited to those with proper credentials. Statistics, play-by-play and scores from college basketball games around the country will be available during and after the game.

POLICIES AND PROCEDURES

Radio

Visiting radio lines may be rented through the Sports Information Office at a cost of \$75 per line. An ISDN line may be installed at additional request given enough advance notice. Radio stations should make arrangements with Kris Sears in the sports information office at least one month in advance of the game. Requests for the line will be honored on a first-come, first-served basis. Only collect, toll-free and incoming calls will be available through this phone line. Please contact Kris Sears at least 24 hours in advance if you wish to tape an interview with any William and Mary coaches to be broadcast before a game.

Post-Game Press Conference

The W&M locker room is closed to the media at all times. A member of the W&M Sports Information Office will take requests for players near the end of each game. After each game, both head coaches and selected players from each team will be brought to the media workroom for the post game press conference.

Interview Policy

All William and Mary players and head coaches will be available for interviews throughout the season. **All interview requests** must be coordinated through Kris Sears in the Sports Information Office. Please give at least 24 hours notice whenever possible. Home phone numbers will not be made available and members of the media are asked not to contact players or coaches at home.

Practices

All W&M practices are closed to the media.

Internet Access

The official web site of William and Mary Athletics is www.TribeAthletics.com. This web site contains information for all 23 of William and Mary's sports, including schedules and results, statistics, releases, game notes and media guides. Information about the Colonial Athletic Association can be found at www.caasports.com.

Press Releases

Game notes will be available at least one day prior to each contest. All William and Mary basketball game notes and releases will be e-mailed, faxed and posted on the Tribe's web site. Please contact Kris Sears if you would like to be added to either the fax or e-mail distribution list.

CAA Teleconference

Members of the media are invited to participate in the CAA's weekly telephonic press conferences. The first call will occur on January 2 and run each Tuesday morning through February 27. CAA coaches will be available to answer questions beginning at 10:00 AM. W&M coach **Tony Shaver will be available from 10:40-10:50 AM**. The phone number for the call is (888) 677-9010. Contact Kris Sears or Rob Washburn in the CAA office at (804) 754-1616 for the password to access the call.

THE TRIBE RADIO NETWORK

Teaming up once again to call all the exciting action of William and Mary basketball over the airwaves will be Jay Colley and Bill McDonald. For the fifth season the pair will be joined by former W&M basketball coach and player, Charlie Woollum, who will add his insight and experience to the broadcast.

Colley is a veteran broadcaster who shifts from sport to sport with ease. He calls the play-by-play for the Tribe on the gridiron and is also a veteran baseball commentator, who was previously the voice of the Rochester Redwings as well as the Richmond Braves and the Tidewater Tides.

In recognition of Colley's years of service to the College, he was selected as an honorary alumnus of William and Mary and was officially presented with the honor at Charter Day in February, 2003. A mass communications graduate of Middle Tennessee State University, Jay is entering his 25th season of broadcasting Tribe basketball. Jay and his wife Cindy have a daughter, Carleigh Danielle (15) and a son, Benjamin William (12).

A 1962 graduate of William and Mary, Charlie Woollum was the head coach of the Tribe from the 1994-95 through the 1999-2000 seasons, leading the Tribe to 20 wins and a regular season tie for first place in the CAA in 1998. Bill McDonald, a 1974 graduate of the College, has been a working broadcast journalist who has been involved with the Tribe radio network for many years.

Stretching over 150 miles of the state, the Tribe Radio Network is the gateway to all of the W&M action over the air. The flagship stations for the network are 92.3 FM "The Tide" and 107.9 FM "WBACH" in Williamsburg.

The listening format for basketball games is similar to past Tribe broadcasts with a pre-game show with head coach Tony Shaver, a halftime scoreboard and a post-game wrap-up.

92.3 FM

107.9 FM

1050 AM

1450 AM

2006-07

"The Tide" WBACH WBRG WCLM

THE TRIBE RADIO NETWORK Williamsburg Williamsburg Lynchburg Richmond



W&M Radio Network (from left): Bill McDonald, Jay Colley and Charlie Woollum.

William and Mary Media Outlets

Print

Daily Press 7505 Warwick Boulevard, Newport News, VA 23607 (0) 757-247-4630; (F) 757-247-9420 Doug Roberson, Sports Editor 757-247-4638; droberson@dailypress.com Marty O'Brien, Beat Writer 757-247-4963; mobrien@dailypress.com

Richmond Times-Dispatch

P.O. Box 85333, Richmond, VA 23293 (0) 804-649-6554; (F) 804-775-8085 tdsports@timesdispatch.com Sports Editor, TBA John O'Connor, Beat Writer 804-649-6233; joconnor@timesdispatch.com

Virginia Gazette 216 Ironbound Road, Williamsburg, VA 23188 (0) 757-220-1736; (F) 757-220-1665 Bryan L. Fuell, Sports Editor 757-345-2352; bfuell@vagazette.com

Virginian Pilot

150 West Brambleton Ave., Norfolk, VA 23510 (0) 757-446-2366; (F) 757-533-9004 Tom White, College Sports Editor 757-446-2368; tomw@pilotonline.com Ed Miller, Beat Writer 757-446-2374; ed.miller@pilotonline.com

Flat Hat

W&M Campus Center, Williamsburg, VA 23185 (0) 757-221-3281; (F) 757-221-3242 fhsprt@wm.edu

Associated Press (Richmond) 600 E. Main St., Suite 1250, Richmond, VA 23219 (0) 800-552-9935; (F) 804-643-6223 Hank Kurz, College Sports hkurz@ap.org

Television

WTKR (CBS - Norfolk) Channel 3 720 Boush Street, Norfolk, VA 23510 (0) 757-446-1361; (F) 757-446-1376 Troy Brettson, Sports Director - troy.brettson@wtkr.com

WTVR (CBS - Richmond) Channel 6 3301 West Broad Street, Richmond, VA 23230 (0) 804-254-3645; (F) 804-254-3697 Lane Casadonte, Sports Director - Icasadonte@wtvr.com

WRIC (ABC - Richmond) Channel 8 301 Arboretum Place, Richmond, VA 23236 (0) 804-330-8829; (F) 804-330-8883 Rick Stoss, Executive Sports Producer - rstoss@wric.com

WAVY (NBC - Virginia Beach) Channel 10 300 Wavy Street, Portsmouth, VA 23704 (0) 757-673-5440; (F) 757-397-8279 Bruce Rader, Sports Director - wavy.sports@lintv.com

WWBT (NBC - Richmond) Channel 12 5710 Midlothian Turnpike, Richmond, VA 23225 (0) 804-230-2614; (F) 804-230-2789 Ben Hamlin, Sports Director - bhamlin@nbc12.com

WVEC (ABC - Hampton Roads) Channel 13 613 Woodis Avenue, Norfolk, VA 23510 (0) 757-628-6217/6215; (F) 757-628-5855 Scott Cash, Sports Director - scash@wvec.com

Radio

Bill McDonald

"The Tide," WYTD, 92.3 FM 5000 New Point Rd., Suite 2102, Williamsburg, VA 23188 (0) 757-565-1079 Ext. 101 Tom Davis

Jay Colley 7 Forest Hill Drive, Williamsburg, VA 23185

11340 Caruthers Way, Glen Allen, VA 23059 **Charlie Woollum** 113 Swinley Forest, Williamsburg, VA 23188

WBRG (1050 AM) - Lynchburg 239 Ragland Road, Lynchburg, VA 24572 (0) 434-845-5916; (F) 434-845-5917 Brent Epperson

Weekly CAA Coaches Call

Every Tuesday from Jan. 2-Feb. 27, the Atlantic 10 will conduct a teleconference from 10:00 a.m.-12:00 p.m. (eastern time) with each of its head men's basketball coaches. Each coach will have a 10-minute slot to discuss his team and answer questions from the media. For the access number, contact Kris Sears or the CAA communications office at (804) 754-1616.

10 a.m.	Tom Pecora, Hofstra
10:10	Bill Coen, Northeastern
10:20	Anthony Grant, VCU
10:30	Blaine Taylor, ODU
10:40	Tony Shaver, W&M
10:50	Brad Brownell, UNCW
11:00	Dean Keener, JMU
11:10	Jim Larranaga, MASON
11:20	Pat Kennedy, Towson
11:30	Monte' Ross, Delaware
11:40	Bruiser Flint, Drexel
11:50	Michael Perry, Georgia State

2006-07

12

Nov. 10 Monmouth at ODU 1	6:30/9 pm
	0.50/5 pm
Nov. 11	
JMU at Wake Forest Charleston at Georgia State	2:00 pm 2:00 pm
George Mason at Cleveland St.	3:00 pm
Hofstra at Charlotte	4:00 pm
Arkansas State at ODU 1	4/6:30 pm
W&M at Kansas State	TBA
Nov. 12	
Clemson at ODU	2/4:30 pm
No. 12	
Nov. 13 Hartford at Towson	7:00 pm
VCU at Longwood	7:00 pm
UNCW vs. Belmont 2	TBA
Nov. 14 Marist at Delaware	7:00 pm
JMU at Mount St. Mary's	7:00 pm
UNCW vs. Tennessee/Fordham 2	TBA
N 45	
Nov. 15 Northeastern at Syracuse	7:00 pm
Florida Gulf Coast at Drexel	7:30 pm
Nov. 16	
Samford at Towson	7:00 pm
Georgia State at Georgia Tech	8:00 pm
Nov. 17	
VCU vs. Xavier 3	6:00 pm
Delaware at Albany	7:00 pm
Florida Atlantic at ODU Northeastern at Pittsburgh 3	7:00 pm TBA
Northeastern at Pittsburgh 5	IDA
Nov. 18	$\sim $
Drexel at Vermont	2:00 pm
Hofstra at Manhattan Wichita St. at George Mason	2:00 pm 4:00 pm
Northeastern vs. Oakland 4	TBA
VCU at Paradise Jam	TBA
Nov. 19 Winston-Salem St. at Georgia St.	2.00 pm
ODU at Georgetown	2:00 pm 6:00 pm
Towson at Kansas 5	7:00 pm
Northeastern vs. Massachusetts 4	
Nov. 20	
UNCW at Campbell	7:00 pm
Wagner at W&M	7:00 pm
VCU at Paradise Jam	TBA
Nov. 21	
Rider at Delaware	7:00 pm
George Mason at Hampton	7:00 pm
Alabama State at Georgia State	7:00 pm
Boston Univ. at Northeastern Towson at Western Kentucky 5	7:00 pm
Drexel at Penn	TBA TBA
Nov. 22	7.00
VMI at JMU UNCW at NIT Tip-Off Semifinals	7:00 pm TBA
onew action rip-on semiilhais	IDA
Nov. 23	
Hofstra vs. Hawaii 6	9:30 pm
Nov. 24	
Hofstra at Great Alaskan Shootou	ut TBA
UNCW at NIT Tip-Off Finals	TBA
Towson vs. Chattanooga 5	TBA
Nov. 25	
W&M at Holy Cross	1:00 pm
George Mason at Creighton	2:00 pm
Northeastern at Rider	3:00 pm
Georgia State at Charlotte	7:00 pm
Wofford at JMU Richmond at ODU	7:00 pm 7:00 pm
Hampton at VCU	7:30 pm
Towson vs. Tenn. St./Prairie View	5 TBA
Hofstra at Great Alaskan Shootou	
Nov. 26	
Cleveland State at Delaware	1:00 pm
UNCW at Coll. of Charleston	2:00 pm
Nov 27	
Nov. 27 FIU at George Mason	7:00 pm
Drexel at Rider	7:30 pm

1 1 5 M 1 5 L	Sec. 1
Nov. 28	7.00
Eastern Kentucky at JMU VCU at Elon	7:00 pm 7:00 pm
W&M at Navy	7:00 pm
Nov. 29	
Delaware at Loyola (Md.)	7:00 pm
Hofstra at Siena Colorado at UNCW	7:00 pm 7:00 pm
Toledo at Drexel	7:30 pm
ODU at Marist	7:30 pm
Nov. 30	7.00
Savannah State at Georgia State	7:00 pm
Dec. 1	
Vermont at Towson	7:00 pm
Jacksonville St. at W&M 7	8:30 pm
Dec. 2	
*Georgia State at Hofstra	4:00 pm
*UNCW at Northeastern	7:00 pm
*JMU at ODU	7:00 pm
Houston at VCU	7:30 pm
Cornell/VMI at W&M 7 Drexel at Saint Joseph's	8:30 pm TBA
Diekei at Jaint Josephs	IDA
Dec. 3	
Vermont at Delaware	1:00 pm
George Mason vs. Bucknell 8	TBA
Dec. 5	0
*Towson at W&M	7:00 pm
Hofstra at Stony Brook East Carolina at UNCW	7:00 pm
East Carolina at UNCW	7:00 pm
Fairleigh Dickinson at Drexel JMU at Georgetown	7:30 pm 7:30 pm
Sind at Georgetown	7.50 pm
Dec. 6	
Delaware at C. Connecticut	7:00 pm
George Mason at Radford	7:00 pm
VCU at Albany ODU at Virginia Tech	7:00 pm 7:00 pm
Northeastern at Connecticut	7:30 pm
Dec. 7	
	- A.
Florida State at Georgia State	7:00 pm
	7:00 pm
Florida State at Georgia State	7:00 pm 7:00 pm
Florida State at Georgia State Dec. 8 North Florida at W&M	
Florida State at Georgia State Dec. 8 North Florida at W&M Dec. 9	7:00 pm
Florida State at Georgia State Dec. 8 North Florida at W&M	7:00 pm Noon
Florida State at Georgia State Dec. 8 North Florida at W&M Dec. 9 George Mason at Duke Drexel at Villanova Missouri State at UNCW	7:00 pm Noon TBA 7:00 pm
Florida State at Georgia State Dec. 8 North Florida at W&M Dec. 9 George Mason at Duke Drexel at Villanova	7:00 pm Noon TBA
Florida State at Georgia State Dec. 8 North Florida at W&M Dec. 9 George Mason at Duke Drexel at Villanova Missouri State at UNCW VCU at Richmond	7:00 pm Noon TBA 7:00 pm
Florida State at Georgia State Dec. 8 North Florida at W&M Dec. 9 George Mason at Duke Drexel at Villanova Missouri State at UNCW	7:00 pm Noon TBA 7:00 pm
Florida State at Georgia State Dec. 8 North Florida at W&M Dec. 9 George Mason at Duke Drexel at Villanova Missouri State at UNCW VCU at Richmond Dec. 10 Dartmouth at JMU	7:00 pm Noon TBA 7:00 pm TBA
Florida State at Georgia State Dec. 8 North Florida at W&M Dec. 9 George Mason at Duke Drexel at Villanova Missouri State at UNCW VCU at Richmond Dec. 10 Dartmouth at JMU Dec. 12	7:00 pm Noon TBA 7:00 pm TBA 2:00 pm
Florida State at Georgia State Dec. 8 North Florida at W&M Dec. 9 George Mason at Duke Drexel at Villanova Missouri State at UNCW VCU at Richmond Dec. 10 Dartmouth at JMU	7:00 pm Noon TBA 7:00 pm TBA
Florida State at Georgia State Dec. 8 North Florida at W&M Dec. 9 George Mason at Duke Drexel at Villanova Missouri State at UNCW VCU at Richmond Dec. 10 Dartmouth at JMU Dec. 12 St. Francis (NY) at Hofstra Dec. 16	7:00 pm Noon TBA 7:00 pm TBA 2:00 pm 8:00 pm
Florida State at Georgia State Dec. 8 North Florida at W&M Dec. 9 George Mason at Duke Drexel at Villanova Missouri State at UNCW VCU at Richmond Dec. 10 Dartmouth at JMU Dec. 12 St. Francis (NY) at Hofstra Dec. 16 Temple at Towson	7:00 pm Noon TBA 7:00 pm TBA 2:00 pm 8:00 pm
Florida State at Georgia State Dec. 8 North Florida at W&M Dec. 9 George Mason at Duke Drexel at Villanova Missouri State at UNCW VCU at Richmond Dec. 10 Dartmouth at JMU Dec. 12 St. Francis (NY) at Hofstra Dec. 16 Temple at Towson UNCW at Toledo	7:00 pm Noon TBA 7:00 pm TBA 2:00 pm 8:00 pm 4:00 pm TBA
Florida State at Georgia State Dec. 8 North Florida at W&M Dec. 9 George Mason at Duke Drexel at Villanova Missouri State at UNCW VCU at Richmond Dec. 10 Dartmouth at JMU Dec. 12 St. Francis (NY) at Hofstra Dec. 16 Temple at Towson UNCW at Toledo South Carolina State at ODU UAB at VCU	7:00 pm Noon TBA 7:00 pm TBA 2:00 pm 8:00 pm 4:00 pm TBA 7:00 pm
Florida State at Georgia State Dec. 8 North Florida at W&M Dec. 9 George Mason at Duke Drexel at Villanova Missouri State at UNCW VCU at Richmond Dec. 10 Dartmouth at JMU Dec. 12 St. Francis (NY) at Hofstra Dec. 16 Temple at Towson UNCW at Toledo South Carolina State at ODU	7:00 pm Noon TBA 7:00 pm TBA 2:00 pm 8:00 pm 4:00 pm TBA
Florida State at Georgia State Dec. 8 North Florida at W&M Dec. 9 George Mason at Duke Drexel at Villanova Missouri State at UNCW VCU at Richmond Dec. 10 Dartmouth at JMU Dec. 12 St. Francis (NY) at Hofstra Dec. 16 Temple at Towson UNCW at Toledo South Carolina State at ODU UAB at VCU Georgia State at Alabama St.	7:00 pm Noon TBA 7:00 pm TBA 2:00 pm 8:00 pm TBA 4:00 pm TBA 7:00 pm 7:30 pm
Florida State at Georgia State Dec. 8 North Florida at W&M Dec. 9 George Mason at Duke Drexel at Villanova Missouri State at UNCW VCU at Richmond Dec. 10 Dartmouth at JMU Dec. 12 St. Francis (NY) at Hofstra Dec. 16 Temple at Towson UNCW at Toledo South Carolina State at ODU UAB at VCU Georgia State at Alabama St. Dec. 18	7:00 pm Noon TBA 7:00 pm TBA 2:00 pm 8:00 pm 7:30 pm 7:30 pm 8:00 pm
Florida State at Georgia State Dec. 8 North Florida at W&M Dec. 9 George Mason at Duke Drexel at Villanova Missouri State at UNCW VCU at Richmond Dec. 10 Dartmouth at JMU Dec. 12 St. Francis (NY) at Hofstra Dec. 16 Temple at Towson UNCW at Toledo South Carolina State at ODU UAB at VCU Georgia State at Alabama St.	7:00 pm Noon TBA 7:00 pm TBA 2:00 pm 8:00 pm TBA 4:00 pm TBA 7:00 pm 7:30 pm
Florida State at Georgia State Dec. 8 North Florida at W&M Dec. 9 George Mason at Duke Drexel at Villanova Missouri State at UNCW VCU at Richmond Dec. 10 Dartmouth at JMU Dec. 12 St. Francis (NY) at Hofstra Dec. 16 Temple at Towson UNCW at Toledo South Carolina State at ODU UAB at VCU Georgia State at Alabama St. Dec. 18 Northeastern at New Hampshire UAB at ODU	7:00 pm Noon TBA 7:00 pm TBA 2:00 pm 8:00 pm 7:00 pm 7:00 pm 7:00 pm
Florida State at Georgia State Dec. 8 North Florida at W&M Dec. 9 George Mason at Duke Drexel at Villanova Missouri State at UNCW VCU at Richmond Dec. 10 Dartmouth at JMU Dec. 12 St. Francis (NY) at Hofstra Dec. 16 Temple at Towson UNCW at Toledo South Carolina State at ODU UAB at VCU Georgia State at Alabama St. Dec. 18 Northeastern at New Hampshire UAB at ODU Dec. 19	7:00 pm Noon TBA 7:00 pm TBA 2:00 pm 8:00 pm 7:00 pm 7:00 pm 7:00 pm 7:00 pm
Florida State at Georgia State Dec. 8 North Florida at W&M Dec. 9 George Mason at Duke Drexel at Villanova Missouri State at UNCW VCU at Richmond Dec. 10 Dartmouth at JMU Dec. 12 St. Francis (NY) at Hofstra Dec. 16 Temple at Towson UNCW at Toledo South Carolina State at ODU UAB at VCU Georgia State at Alabama St. Dec. 18 Northeastern at New Hampshire UAB at ODU Dec. 19 Drexel at Syracuse	7:00 pm Noon TBA 7:00 pm TBA 2:00 pm 8:00 pm 7:00 pm 7:00 pm 7:00 pm
Florida State at Georgia State Dec. 8 North Florida at W&M Dec. 9 George Mason at Duke Drexel at Villanova Missouri State at UNCW VCU at Richmond Dec. 10 Dartmouth at JMU Dec. 12 St. Francis (NY) at Hofstra Dec. 16 Temple at Towson UNCW at Toledo South Carolina State at ODU UAB at VCU Georgia State at Alabama St. Dec. 18 Northeastern at New Hampshire UAB at ODU Dec. 19	7:00 pm Noon TBA 7:00 pm TBA 2:00 pm 8:00 pm 7:00 pm 7:00 pm 7:00 pm 7:00 pm
Florida State at Georgia State Dec. 8 North Florida at W&M Dec. 9 George Mason at Duke Drexel at Villanova Missouri State at UNCW VCU at Richmond Dec. 10 Dartmouth at JMU Dec. 12 St. Francis (NY) at Hofstra Dec. 16 Temple at Towson UNCW at Toledo South Carolina State at ODU UAB at VCU Georgia State at Alabama St. Dec. 18 Northeastern at New Hampshire UAB at ODU Dec. 19 Drexel at Syracuse Youngstown State at JMU 7:00 pm	7:00 pm Noon TBA 7:00 pm TBA 2:00 pm 8:00 pm 7:00 pm 7:00 pm 7:00 pm 7:00 pm
Florida State at Georgia State Dec. 8 North Florida at W&M Dec. 9 George Mason at Duke Drexel at Villanova Missouri State at UNCW VCU at Richmond Dec. 10 Dartmouth at JMU Dec. 12 St. Francis (NY) at Hofstra Dec. 16 Temple at Towson UNCW at Toledo South Carolina State at ODU UAB at VCU Georgia State at Alabama St. Dec. 18 Northeastern at New Hampshire UAB at ODU Dec. 19 Drexel at Syracuse Youngstown State at JMU 7:00 pm	7:00 pm Noon TBA 7:00 pm TBA 2:00 pm 8:00 pm 7:00 pm 7:00 pm 7:00 pm 7:00 pm
Florida State at Georgia State Dec. 8 North Florida at W&M Dec. 9 George Mason at Duke Drexel at Villanova Missouri State at UNCW VCU at Richmond Dec. 10 Dartmouth at JMU Dec. 12 St. Francis (NY) at Hofstra Dec. 16 Temple at Towson UNCW at Toledo South Carolina State at ODU UAB at VCU Georgia State at Alabama St. Dec. 18 Northeastern at New Hampshire UAB at ODU Dec. 19 Drexel at Syracuse Youngstown State at JMU 7:00 pm Dec. 20 "Delaware at VCU	7:00 pm Noon TBA 7:00 pm TBA 2:00 pm 8:00 pm 7:00 pm 7:00 pm 7:00 pm 7:00 pm 7:00 pm
Florida State at Georgia State Dec. 8 North Florida at W&M Dec. 9 George Mason at Duke Drexel at Villanova Missouri State at UNCW VCU at Richmond Dec. 10 Dartmouth at JMU Dec. 12 St. Francis (NY) at Hofstra Dec. 16 Temple at Towson UNCW at Toledo South Carolina State at ODU UAB at VCU Georgia State at Alabama St. Dec. 18 Northeastern at New Hampshire UAB at ODU Dec. 19 Drexel at Syracuse Youngstown State at JMU 7:00 pm Dec. 20 *Delaware at VCU	7:00 pm Noon TBA 7:00 pm TBA 2:00 pm 8:00 pm 7:00 pm 7:00 pm 7:00 pm 7:00 pm
Florida State at Georgia State Dec. 8 North Florida at W&M Dec. 9 George Mason at Duke Drexel at Villanova Missouri State at UNCW VCU at Richmond Dec. 10 Dartmouth at JMU Dec. 12 St. Francis (NY) at Hofstra Dec. 16 Temple at Towson UNCW at Toledo South Carolina State at ODU UAB at VCU Georgia State at Alabama St. Dec. 18 Northeastern at New Hampshire UAB at ODU Dec. 19 Drexel at Syracuse Youngstown State at JMU 7:00 pm Dec. 20 "Delaware at VCU	7:00 pm Noon TBA 7:00 pm TBA 2:00 pm 8:00 pm 7:00 pm 7:00 pm 7:00 pm 7:00 pm 7:00 pm
Florida State at Georgia State Dec. 8 North Florida at W&M Dec. 9 George Mason at Duke Drexel at Villanova Missouri State at UNCW VCU at Richmond Dec. 10 Dartmouth at JMU Dec. 12 St. Francis (NY) at Hofstra Dec. 16 Temple at Towson UNCW at Toledo South Carolina State at ODU UAB at VCU Georgia State at Alabama St. Dec. 18 Northeastern at New Hampshire UAB at ODU Dec. 19 Drexel at Syracuse Youngstown State at JMU 7:00 pm Dec. 20 *Delaware at VCU Towson at Georgetown Georgia State at Iowa 8:00 pm	7:00 pm Noon TBA 7:00 pm TBA 2:00 pm 8:00 pm 7:00 pm 7:00 pm 7:00 pm 7:00 pm 7:00 pm
Florida State at Georgia State Dec. 8 North Florida at W&M Dec. 9 George Mason at Duke Drexel at Villanova Missouri State at UNCW VCU at Richmond Dec. 10 Dartmouth at JMU Dec. 12 St. Francis (NY) at Hofstra Dec. 16 Temple at Towson UNCW at Toledo South Carolina State at ODU UAB at VCU Georgia State at Alabama St. Dec. 18 Northeastern at New Hampshire UAB at ODU Dec. 19 Drexel at Syracuse Youngstown State at JMU 7:00 pm Dec. 20 *Delaware at VCU Towson at Georgetown Georgia State at Iowa 8:00 pm	7:00 pm Noon TBA 7:00 pm TBA 2:00 pm 8:00 pm 7:00 pm 7:00 pm 7:00 pm 7:00 pm 7:00 pm 7:00 pm 7:00 pm
Florida State at Georgia State Dec. 8 North Florida at W&M Dec. 9 George Mason at Duke Drexel at Villanova Missouri State at UNCW VCU at Richmond Dec. 10 Dartmouth at JMU Dec. 12 St. Francis (NY) at Hofstra Dec. 16 Temple at Towson UNCW at Toledo South Carolina State at ODU UAB at VCU Georgia State at Alabama St. Dec. 18 Northeastern at New Hampshire UAB at ODU Dec. 19 Drexel at Syracuse Youngstown State at JMU 7:00 pm Dec. 20 *Delaware at VCU Towson at Georgetown Georgia State at Iowa 8:00 pm	7:00 pm Noon TBA 7:00 pm TBA 2:00 pm 8:00 pm 7:00 pm 7:00 pm 7:00 pm 7:00 pm 7:00 pm
Florida State at Georgia State Dec. 8 North Florida at W&M Dec. 9 George Mason at Duke Drexel at Villanova Missouri State at UNCW VCU at Richmond Dec. 10 Dartmouth at JMU Dec. 12 St. Francis (NY) at Hofstra Dec. 16 Temple at Towson UNCW at Toledo South Carolina State at ODU UAB at VCU Georgia State at Alabama St. Dec. 19 Drexel at Syracuse Youngstown State at JMU 7:00 pm Dec. 20 *Delaware at VCU Towson at Georgetown Georgia State at Iowa 8:00 pm	7:00 pm Noon TBA 7:00 pm TBA 2:00 pm 8:00 pm 7:00 pm 7:00 pm 7:00 pm 7:00 pm 7:00 pm 7:30 pm 7:30 pm
Florida State at Georgia State Dec. 8 North Florida at W&M Dec. 9 George Mason at Duke Drexel at Villanova Missouri State at UNCW VCU at Richmond Dec. 10 Dartmouth at JMU Dec. 12 St. Francis (NY) at Hofstra Dec. 16 Temple at Towson UNCW at Toledo South Carolina State at ODU UAB at VCU Georgia State at Alabama St. Dec. 18 Northeastern at New Hampshire UAB at VCU Georgia State at Alabama St. Dec. 19 Drexel at Syracuse Youngstown State at JMU 7:00 pm Dec. 20 *Delaware at VCU Towson at Georgetown Georgia State at Iowa 8:00 pm Dec. 21 George Mason at Holy Cross Dec. 22 Hofstra at Syracuse	7:00 pm Noon TBA 7:00 pm TBA 2:00 pm 8:00 pm 4:00 pm TBA 7:00 pm 7:30 pm 7:00 pm 7:00 pm 7:00 pm 7:00 pm 7:00 pm
Florida State at Georgia State Dec. 8 North Florida at W&M Dec. 9 George Mason at Duke Drexel at Villanova Missouri State at UNCW VCU at Richmond Dec. 10 Dartmouth at JMU Dec. 12 St. Francis (NY) at Hofstra Dec. 16 Temple at Towson UNCW at Toledo South Carolina State at ODU UAB at VCU Georgia State at Alabama St. Dec. 18 Northeastern at New Hampshire UAB at ODU Dec. 19 Drexel at Syracuse Youngstown State at JMU 7:00 pm Dec. 20 *Del. 21 Georgia State at Iowa 8:00 pm Dec. 21 Georgia State at Holy Cross Dec. 22 Hofstra at Syracuse UMBC at W&M	7:00 pm Noon TBA 7:00 pm TBA 2:00 pm 8:00 pm 7:00 pm 7:00 pm 7:00 pm 7:30 pm 7:30 pm 7:30 pm 7:30 pm 7:30 pm
Florida State at Georgia State Dec. 8 North Florida at W&M Dec. 9 George Mason at Duke Drexel at Villanova Missouri State at UNCW VCU at Richmond Dec. 10 Dartmouth at JMU Dec. 12 St. Francis (NY) at Hofstra Dec. 16 Temple at Towson UNCW at Toledo South Carolina State at ODU UAB at VCU Georgia State at Alabama St. Dec. 18 Northeastern at New Hampshire UAB at VCU Georgia State at Alabama St. Dec. 19 Drexel at Syracuse Youngstown State at JMU 7:00 pm Dec. 20 *Delaware at VCU Towson at Georgetown Georgia State at Iowa 8:00 pm Dec. 21 George Mason at Holy Cross Dec. 22 Hofstra at Syracuse	7:00 pm Noon TBA 7:00 pm TBA 2:00 pm 8:00 pm 4:00 pm TBA 7:00 pm 7:30 pm 7:00 pm 7:00 pm 7:00 pm 7:00 pm 7:00 pm
Florida State at Georgia State Dec. 8 North Florida at W&M Dec. 9 George Mason at Duke Drexel at Villanova Missouri State at UNCW VCU at Richmond Dec. 10 Dartmouth at JMU Dec. 12 St. Francis (NY) at Hofstra Dec. 16 Temple at Towson UNCW at Toledo South Carolina State at ODU UAB at VCU Georgia State at Alabama St. Dec. 18 Northeastern at New Hampshire UAB at ODU Dec. 19 Drexel at Syracuse Youngstown State at JMU 7:00 pm Dec. 20 "Delaware at VCU Towson at Georgetown Georgia State at Iowa 8:00 pm Dec. 21 George Mason at Holy Cross Dec. 22 Hofstra at Syracuse UMBC at W&M Drexel at Temple	7:00 pm Noon TBA 7:00 pm TBA 2:00 pm 8:00 pm 7:00 pm 7:00 pm 7:00 pm 7:30 pm 7:30 pm 7:30 pm 7:30 pm 7:30 pm 7:30 pm

	2 2	Start Start
Dec. 23 Delaware at UNC Greensboro	2:00 pm	*JMU at Northeastern *W&M at ODU
Dec. 27 Northeastern at Louisville	ТВА	Jan. 27 *Delaware at Northeastern
Dec. 28		*VCU at Drexel *Hofstra at Towson
Delaware vs. Niagara 9	7:00 pm	*George Mason at JMU
Hampton at W&M	7:00 pm	*Georgia State at W&M *ODU at UNCW
*George Mason at Drexel Hofstra vs. St. Joseph's 10	7:30 pm TBA	"ODU at UNCW
		Jan. 29
Dec. 29	5.00	*Hofstra at Delaware *Drexel at Northeastern
Delaware at La Salle 9 Winston-Salem State at Towson	5:00 pm 7:00 pm	*George Mason at UNCW
Hofstra vs. Boston/St. John's 10	TBA	*Georgia State at ODU
JMU vs. Texas-Pan American 11	TBA	*Towson at JMU
Winthrop at ODU	7:00 pm	*W&M at VCU
Dec. 30		Jan. 31
UNCW at N.C. State	Noon	*Delaware at George Mason
Mississippi St. at George Mason Delaware vs. Holy Cross 9	4:00 pm 7:00 pm	*UNCW at Georgia State *VCU at Hofstra
Appalachian State at VCU	7:30 pm	*JMU at W&M
JMU vs. UCF/NJIT 11	ŤВА	*Northeastern at Towson
Dec. 31		*ODU at Drexel
Georgia State at Clemson	2:00 pm	Feb. 3
Richmond at W&M	2:00 pm	*Towson at Drexel *ODU at George Mason
Northeastern at Boston College	4:00 pm	*Northeastern at Hofstra
Jan. 3		*JMU at Delaware
*Drexel at Georgia State	Noon	7:00 pm
*Delaware at JMU	7:00 pm	*UNCW at W&M *Georgia State at VCU
*W&M at George Mason *Hofstra at UNCW	7:00 pm 7:00 pm	
*ODU at Northeastern	7:00 pm	Feb. 7
*VCU at Towson	7:00 pm	*UNCW at Delaware *Drexel at Hofstra
Jan. 6	1	*ODU at Georgia State
*Towson at Georgia State	2:00 pm	*W&M at JMU
*Northeastern at W&M	2:00 pm	7:00 pm
*Delaware at Hofstra *UNCW at Drexel	4:00 pm 4:00 pm	*Towson at Northeastern *George Mason at VCU
*George Mason at ODU	7:00 pm	deorge mason at veo
*VCU at JMU	7:00 pm	Feb. 10
Jan. 8	. 18	*Hofstra at George Mason *Delaware at Drexel
*W&M at Georgia State	6:00 pm	*Georgia State at Towson
*Towson at Delaware	7:00 pm	*Northeastern at JMU
*Drexel at JMU *UNCW at George Mason	7:00 pm	*W&M at UNCW *VCU at ODU
*ODU at Hofstra	7:00 pm 7:00 pm	Veolutobo
*Northeastern at VCU	7:00 pm	Feb. 14
Jan. 10	11	*George Mason at Delaware *Drexel at W&M
*Delaware at ODU	7:00 pm	*Northeastern at Georgia State
*George Mason at Towson	7:00 pm	*Hofstra at ODU
*Georgia State at Northeastern *JMU at UNCW	7:00 pm 7:00 pm	*JMU at Towson *VCU at UNCW
*VCU at W&M	7:00 pm	
*Hofstra at Drexel	7:30 pm	Feb. 16-17 ESPN BracketBusters
Jan. 13		
*Hofstra at Northeastern	1:00 pm	Feb. 21
*JMU at George Mason *W&M at Delaware	2:00 pm	*Northeastern at Delaware *Georgia State at George Mason
*Drexel at ODU	7:00 pm 7:00 pm	*Towson at ODU
*Georgia State at UNCW	7:00 pm	*W&M at Drexel
*Towson at VCU	7:30 pm	*JMU at VCU *UNCW at Hofstra
Jan. 15		_
Towson at Loyola (Md.)	TBA	Feb. 24 *George Mason at Northeastern
Jan. 17		*VCU at Georgia State
*Georgia State at Delaware	7:00 pm	*ODU at W&M
*George Mason at W&M	7:00 pm	*Drexel at Towson *Hofstra at JMU
*Towson at Hofstra *ODU at JMU	7:00 pm 7:00 pm	*Delaware at UNCW

March 2-5 CAA Championship

7:30 pm

7:30 pm

2:00 pm

4:00 pm

4:00 pm

4:00 pm

7:00 pm

7:30 pm

7:00 pm 7:00 pm

7:00 pm

7:00 pm

(Richmond Coliseum – Richmond, Va.)

1 - Cox Classic • 2 - Preseason NIT • 3 Paradise Jam • 4 - Colonial Classic • 5 - Las
 Vegas Classic • 6 - Great Alaskan Shootout •
 7 - W&M Tip-Off Classic • 8 - BB&T Classic • 9 - La Salle Classic • 10 - Holiday Classic • 11 - UCF Classic

CAA Composite Schedule

7:00 pm

7:00 pm

1:00 pm 4:00 pm

4:00 pm

7:00 pm 7:00 pm

7:30 pm

7:00 pm 7:00 pm 7:00 pm

7:00 pm 7:00 pm

7:30 pm

2:00 pm 4:00 pm 4:00 pm

7:00 pm

7:30 pm

7:00 pm 7:00 pm 7:00 pm

7:00 pm

7:30 pm

4:00 pm 4:00 pm

4:00 pm

7:00 pm 7:00 pm TBA

7:00 pm 7:00 pm 7:00 pm

7:00 pm

7:00 pm 7:00 pm

7:00 pm

7:00 pm

7:00 pm 7:30 pm

7:30 pm

9:00 pm

1:00 pm 2:00 pm

2:00 pm 4:00 pm

7:00 pm

7:00 pm

TBA

W&M BASKETBALI

STAFF

RECORDS

THE COLLEGE

112

*Northeastern at Drexel

*JMU at Georgia State

*Northeastern at George Mason

*UNCW at VCU

*W&M at Hofstra

*UNCW at Towson

*Drexel at Delaware *ODU at VCU

*Delaware at Towson

*Hofstra at Georgia State

*Drexel at UNCW *VCU at George Mason

Jan. 20

Jan. 24