

2007-08 W&M Men's BASKETBALL SCHEDULE

Overall: 0-3 Home: 0-0 Away: 0-3 Conference: 0-0

NOVEMBER

6	ST. ANDREWS PRESBYTERIAN (exh.)	W, 85-51
10	at No. 5/5 Georgetown ^	L, 53-68
15	at No. 21/22 N.C. State	L, 47-66
20	at Wagner	L, 81-88
25	HOUSTON BAPTIST	2 PM
28	at Richmond	7 PM
DEC	CEMBER	
5	at Virginia Commonwealth *	7:30 PM
7	at North Florida	7 PM
20	VIRGINIA MILITARY INSTITUTE	8 PM
22	MONTREAT COLLEGE	2 PM
29	at Hampton	7 PM
31	FAIRFIELD	2 PM
	IUARY	
2	DELAWARE *	7 PM
5	at Old Dominion * CSN-MA	8 PM
9	JAMES MADISON *	7 PM
12	· · · · J · · · ·	2 PM
16	NORTHEASTERN *	7 PM
19	TOWSON * CSN-MA	2 PM
23	at Drexel *	7:30 PM
26		7 PM
30	at James Madison *	7 PM
	DUADY	
		7.04
2		7 PM
-	HOFSTRA *	7 PM
	at Northeastern *	1 PM
	at UNC Wilmington *	7 PM
16	at Towson * CSN-MA	4 PM
20		7 PM
22-2	3 O'REILLY ESPNU BRACKETBUSTER	

27	at George Mason * MASN

MARCH

1	VIRGINIA COMMONWEALTH *	7 PN
7	CAA Tournament First Round (Richmond, Va.)	
8	CAA Tournament Quarterfinals (Richmond, Va.)	
9	CAA Tournament Semifinals (Richmond, Va.)	

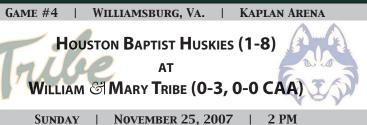
10 CAA Tournament Final (Richmond, Va.)

* Colonial Athletic Association game

CSN-MA - Comcast SportsNet Mid-Atlantic

MASN - Mid-Atlantic Sports Network

Home Games are in BOLD CAPS and played at Kaplan Arena



W&M OPENS HOME SLATE AGAINST HBU

The William and Mary men's basketball team will open the home portion of its schedule, welcoming Division I transitional Houston Baptist to Williamsburg for a post-Thanksgiving tilt. W&M and HBU will battle on Sunday, Nov. 25, at 2 p.m. It will be the first ever meeting between the two schools.

The Tribe is coming off its third straight road loss, falling at Wagner, 88-81, despite connecting on 14 3-point field goals against the Seahawks. Sophomores Danny Sumner and David Schneider led the way for the Tribe as each scored a career-high 18 points. Houston Baptist will play its third game in six days and are currently 0-2 over the stretch, following a 78-75 loss at Shenandoah on Friday. Kevin Amend led four Huskies in double figures with 13 points to go along with seven rebounds.

The W&M-HBU battle will be broadcast over the Tribe Radio Network with Jay Colley, Charlie Woollum and Bill McDonald on the call. The game can also be heard live over the Internet at TribeAthletics.com.

STORY LINES

- The Tribe is a perfect 4-0 under head coach Tony Shaver in home openers.

- W&M has won each of its last four home openers by an average of more than 24 points.

- Over the opening three games of the season, the Tribe has connected on 9.3 3-pointers per game.

PROBABLE STARTING LINEUPS

WILLIAM AND MARY TRIBE

9 PM

M

Pos.	No.	Name	Ht.	Wt.	CI./EI.	PPG	APG	RPG Other
G	2	David Schneider	6-3	175	So./So.	13.7	2.7	5.3 .529 3FG%
G	11	Nathan Mann	6-2	190	Sr./Sr.	9.3	2.3	5.0
G	13	Laimis Kisielius	6-8	225	Sr./Sr.	12.7	3.3	3.0
F	23	Chris Darnell	6-9	235	Jr./Jr.	6.0	1.7	4.7 1.0 BPG
F	15	Peter Stein	6-9	235	Jr./Jr.	5.7	1.3	3.0
Ηοι	HOUSTON BAPTIST HUSKIES							
Pos.	No.	Name	Ht.	Wt.	CI./EI.	PPG	APG	RPG Other
G	12	Baron Sauls	6-2	180	Jr/Jr.	17.7	5.2	4.4 2.0 SPG
				100	01/01.		0.2	4.4 2.0010
G	23	Andrew Puzyk	6-3	185	Jr./Jr.	10.1	1.1	2.2 .373 3FG%
G G	23 3	Andrew Puzyk Sean Morris						
			6-3	185	Jr./Jr.	10.1	1.1	2.2 .373 3FG%



SCOUTING HOUSTON BAPTIST

The Huskies enter the Sunday affair with the Tribe at 1-8 on the year, following an 78-75 loss at Shenandoah. The only win this season for HBU was a 67-62 season-opening victory over Trinity in its only home contest so far this year. The W&M contest will be Houston Baptist's third in six days. HBU opened the trip with a 105-96 loss at Northwestern State prior to its defeat at Shenandoah. The Huskies have lost eight straight.

Houston Baptist is in its first season as a Division I transitional under the direction of Ron Cottrell, who is in his 18th season with the Huskies. Last season, the Huskies finished 22-7 overall and won their ninth straight conference title. HBU also finished the year ranked No. 10 in the NAIA rankings.

Baron Sauls, a transfer from the University of Texas-Arlington, leads the Huskies in scoring at 17.7 points per game. He is also the only player to have started all nine games for HBU and is averaging 5.2 assists per contest as well. Emanuel Willis ranks second on the team in scoring and is the Huskies low-post threat. The 6-8 Auburn transfer is averaging 10.8 points per game to go along with 6.2 rebounds and 2.8 blocked shots. Andrew Puzyk rounds out the trio of double-digit scorers for Houston Baptist at 10.1 points per game. He is also the top 3-point shooter for HBU, having knocked down 22 treys and shooting 37.3 percent from deep.

In the loss at Northwestern State, Sauls and Puzyk both scored over 20 points led by the 27 from Sauls. Puzyk drilled seven 3-pointers to finish with 23 points.

HOME OPENERS AT KAPLAN ARENA

Since William and Mary Hall was completed in 1970, the Tribe has amassed a 27-10 mark in home openers. W&M has won seven of its last eight home openers, and is a perfect 4-0 under head coach Tony Shaver. Those four opening victories at home have come by an average of over 24 points per game.

W&M Last 10 Home Openers

Wolf Lust	To Home openers			
11/23/97	UNC Greensboro	W		69-57
11/17/98	Furman		L	67-79
11/20/99	Washington College	W		92-39
11/17/00	High Point	W		87-62
11/28/01	Washington & Lee	W		71-60
11/22/02	Fordham		L	76-79
11/23/03	Liberty	W		91-64
11/19/04	Hartford	W		84-71
11/18/05	Maine	W		89-55
11/20/06	Wagner	W		77-53

WAGNER RECAP

The Tribe dropped its third-straight road contest to open the season, falling at Wagner, 88-81, on Nov. 20. The College connected on 14 3-point field goals, the most since 2003, but could not overcome the Seahawk's sizzling second-half shooting.

Sophomores David Schneider and Danny Sumner led a quartet of Tribe players in double figures as each established a career-high with 18 points. Schneider was 5-of-9 from the field and 4-of-6 from 3-point range, while Sumner connected on 6-of-8 from the floor and 4-of-5 from deep. Senior co-captains Nathan Mann and Laimis Kisielius finished with 14 and 10 points, respectively. Kisielius also dished out a career-high seven assists in the contest.

The College opened up its largest lead of the first 20 minutes as Sumner connected on his second 3-pointer of the half. The trifecta gave the Tribe a 13-8 advantage with 12:51 remaining. Wagner answered with 11 straight points to take its biggest advantage of the first half. Durell Vinson and Lewchean Radford spear-headed the 11-point run with five and four points respectively.

W&M scored seven straight points of its own to regain the lead. It was again a Sumner 3-pointer from the left wing that put the College on top, 20-19, with 7:13 remaining. The two teams battled back and forth, before a Chris Darnell jump hook in the paint tied the contest at 29 with under two minutes remaining. It was the Seahawks that would take the lead, 31-29, to the locker room though as Vinson scored the final bucket of the first half with 46 seconds remaining.

Wagner's lead ballooned to eight points just over two minutes into the second half as the Seahawks scored eight of the opening 10 points of the stanza. The Tribe responded by scoring eight straight points to pull even at 39. Schneider scored five consecutive

MEDIA INFORMATION

WILLIAM AND MARY SPORTS INFORMATION Kris Sears, Assoc. Director (MBB Contact) Office: (757) 221-3368 Cell: (765) 860-1205 E-mail: kasear@wm.edu Fax: (757) 221-3412 Website: www.TribeAthletics.com

CAA TELEPHONIC PRESS CONFERENCES

Members of the media are invited to participate in the CAA weekly telephonic press conference series. The first call will occur on January 8 and run each Tuesday morning through March 4. CAA coaches will be available to answer questions beginning at 10:00 a.m. The phone number to take part in the call is 866-809-6768. Members of the media should contact Rob Washburn (804-754-1616 x19) at the CAA office with any questions. Comments from the call will also be available on the web at www.caasports. com on Tuesday afternoons.

10:00 am 10:10 am	Tom Pecora (Hofstra) Bill Coen (Northeastern)
10:20 am	Anthony Grant (VCU)
10:30 am	Blaine Taylor (Old Dominion)
10:40 am	Tony Shaver (W&M)
10:50 am	Benny Moss (UNCW)
11:00 am	Dean Keener (James Madison)
11:10 am	Jim Larranaga (George Mason)
11:20 am	Pat Kennedy (Towson)
11:30 am	Monte' Ross (Delaware)
11:40 am	Bruiser Flint (Drexel)
11:50 am	Rod Barnes (Georgia State)
Noon S	Selected CAA Women's Coaches

WILLIAM AND MARY RADIO NETWORK

Teaming up once again to call all the action of Tribe basketball over the airwaves will be Jay Colley, Charlie Woollum and Bill Mc-Donald.

The flagship stations for the radio network are WYTD, 92.3 FM, and WBACH, 107.9 FM. W&M games can be heard on all of the following stations:

WYTD (92.3 FM)	Williamsburg
WBACH (107.9 FM)	Williamsburg
WCLM (1450 AM)	Richmond
WBRG (1050 AM)	Lynchburg

Tribe basketball games can also be heard live via the Internet. Go to the W&M website: **www.TribeAthletics.com** and click on the "Live Audio" link for more information.

ON THE INTERNET

For complete coverage of all 23 of William and Mary's teams on the Internet, go to www.TribeAthletics.com. The official site of Tribe athletics features the most recent press releases, statistics and schedule information, as well as the latest basketball game notes and season updates.

VIA CELL PHONE

Fans can have final scores for all W&M sports sent as a text message to a cell phone. "eS-CORES" is a free service available from Stretch Internet, the Tribe's Internet broadcast partner. To sign up for this service, go to the W&M web site: www.TribeAthletics. com and click on the "eSCORES" link at the top of the page.



HOUSTON BAPTIST

NOV.

25

2007

WILLIAMSBURG,

5

2 **P**M

R

TALE OF THE TAPE

Series History	First Me First Me	eeting eeting
Points Per Game Opp. Points Per Game	W&M 60.3 74.0 -13.7	HBU 74.9 90.9 -16.0
Field Goal Percentage	.369	.438
Opp. Field Goal Percentage	.503	.472
3-Point Percentage	.341	.346
Opp. 3-Point Percentage	.299	.372
Free Throw Percentage	.674	.726
Opp. Free Throw Percentage	e.667	.737
Rebounds Per Game	29.3	32.8
Off. Rebounds Per Game	11.0	9.4
Def. Rebounds Per Game	18.3	23.4
Opp. Rebounds Per Game	38.3	42.1
Opp. Off. Reb. Per Game	11.3	15.0
Opp. Def. Reb. Per Game	27.0	27.1
Rebound Differential	-9.0	-9.3
Assists Per Game	13.0	13.0
Opp. Assists Per Game	15.0	19.3
Turnovers per game	12.0	18.7
Opp. Turnovers per game	13.3	15.2
Blocks Per Game	1.7	3.7
Opp. Blocks Per Game	4.7	2.3
Steals Per Game	5.0	6.7
Opp. Steals Per Game	6.0	10.8
CONFERENCE STATS	W&M	HBU
Points Per Game	63.3	83.1
Opp. Points Per Game	65.6	72.4
Scoring Differential	-2.3	+10.7
Field Goal Percentage	.431	.476
Opp. Field Goal Percentage	.446	.429
3-Point Percentage	.324	.291
Opp. 3-Point Percentage	.348	.325
Free Throw Percentage	.725	.664
Opp. Free Throw Percentage	e.707	.702
Rebounds Per Game	30.8	40.6
Off. Rebounds Per Game	9.1	15.0
Def. Rebounds Per Game	21.7	25.6
Opp. Reb. Per Game	31.6	37.0
Opp. Off. Reb. Per Game	9.5	12.8
Opp. Def. Reb. Per Game	22.1	24.2
Rebound Differential	-0.8	+3.6
Assists Per Game	13.0	16.0
Opp. Assists Per Game	13.4	12.7
Turnovers per game	12.7	14.5
Opp. Turnovers per game	11.8	12.7
Block Shots Per Game	1.5	4.3
Opp. Block Shots Per Game	2.3	1.8
Steals Per Game	4.9	8.9
Opp. Steals Per Game	6.8	6.1

Both conference stats are from the 2006-07 season

points on a trey and two free throws, before Mann connected from the right corner at the 16:30 mark.

The Seahawks used a 19-2 run over the next seven minutes to take control of the contest. W&M battled to the end, but could only pull to within seven points on two occasions with under a minute remaining.

W&M knocked down 46.7 percent from 3-point range, hitting on 14-of-30 from deep. It was the most threes since the College hit 14 on Nov. 23, 2003 against Liberty. The last time a Tribe team hit for more than 14 treys in a game, the College connected on a school-record 16 against George Mason on Jan. 24, 1996. Wagner countered the Tribe's long-distance accuracy with some hot shooting from the field. The Seahawks ended the game shooting 56.1 percent from the field for the game and 69 percent in the second half.

CAREER NIGHT FOR SUMNER

Sophomore Danny Sumner turned in the best performance of his W&M career at Wagner on Nov. 20. The 6-7 wing scored a career and team-high 18 points on 6-of-8 from the floor and 4-of-5 from 3-point range. He also pulled down a team-high four rebounds, which equaled a career-high. He also established career marks for field goals made and attempted, 3-pointers made and attempted, free throws made, rebounds and minutes.

The night was part of a hot shooting start to the season for Sumner. He is shooting 80 percent from the floor and 83.3 percent from 3-point range over the opening three games. Sumner is averaging 7.7 points off the Tribe bench in 13.7 minutes per game.

BOMBS AWAY

The Tribe has been dangerous from deep this season and that has been no more evident than at Wagner. The College connected on 14-of-30 from long range against the Seahawks, including a 10-of-20 effort in the second half. The 14 treys tied for the third-most in school history, trailing only the school-record marks of 16 hit against George Mason on Jan. 24, 1996 and versus UNC Greensboro on Dec. 21, 1993. The 14 3-pointers were the most for the Tribe since the College connected on 14 vs. Liberty on Nov. 23, 2003.

Over the opening three games of the season, the Tribe has attempted 30 or more treys on two occasions. W&M is averaging 9.3 3-pointers per game, which leads the CAA. The College also leads the league in 3-pointers attempted.

TOUGH START

W&M will find the opening portion of its 2007-08 schedule a little difficult. Not only did the Tribe open with back-to-back top-25 teams, but six of its first seven games will come on the road.

The College opened the regular season on the road against a pair of top 25 teams in No. 5/5 Georgetown and No. 21/22 N.C. State on Nov. 15. W&M then made the trek to Staten Island, N.Y., to face Wagner on Nov. 20, before it opens the home portion of its slate on Sunday, Nov. 25, against Houston Baptist. The Tribe will then travel to Richmond on Nov. 28, VCU on Dec. 5 and North Florida on Dec. 7, before a two-week break for final exams at the College.

The six road games in the opening seven contests start is the toughest stretch since the 2001-02 season. During that campaign, the College played nine of its first 10 games away from Williamsburg. Of those nine games, seven were road games and another two were played at neutral sites as part of tournaments.

TOUGH START PART TWO

With the Tribe's back-to-back games to open the year against No. 5/5 Georgetown and No. 21/22 N.C. State, it marked the sixth time in school history that the Tribe played back-to-back games against nationally ranked opponents. It also was the first time in over 20 years as the College last played back-to-back top-25 teams during the 1983-84 season. During that campaign, the College traveled to No. 5 Maryland on Jan. 7 and No. 12 Wake Forest on Jan. 11. W&M also played back-to-back ranked foes during the 1971-72, 1956-57, 1954-55 and 1953-54 seasons.

CHASING 400

W&M head coach Tony Shaver is in his 22nd season patrolling the sidelines in college basketball. Prior to his stint at W&M, Shaver spent 17 seasons as the head man at Hampden-Sydney College in Virginia. Shaver currently has 396 career wins between W&M and Hampden-Sydney, needing only four wins to join the 400-win club.



I,000 WITHIN REACH

Both Tribe seniors Laimis Kisielius and Nathan Mann are within reach of the 1,000point club. The duo could become the 29th and 30th members of the exclusive club in the 103-year history of Tribe basketball. Kisielius currently has 809 career points, needing only 191, while Mann has 746 career points and needs 254. Those numbers equate to Kisielius needing to average 7.3 points per game over the rest of the regular season to reach 1,000 points and Mann needing a 9.8 points per contest scoring average.

If the Tribe duo reaches the milestone this season, they would become only the third pair in history to score their 1,000th career points in the same season. Matt Courage and John Lowenhaupt both scored their 1,000th career points in 1997, while Matt Verkey and Carl Parker reached the mark in 1996. Kisielius and Mann would be the first to do it in the same season after spending their entire careers together at the College. Two other duos, Bev Vaughan and Jeff Cohen (1958-61) as well as Kevin Richardson and Keith Cieplicki (1982-85), played their entire careers together, but scored their 1,000th career points in separate seasons.

MANN ON THE MARK

Senior guard Nathan Mann moved up the Tribe's all-time career 3-pointers made list. He connected on a pair of trifectas against Georgetown before hitting on another against N.C. State. The treys pushed Mann's career total into fourth on the career list a head of former All-CAA player Adam Hess, who is currently playing professionally over in France. Mann needs two more 3-point field goals to tie Greg Burzell for third on the all-time list.

Mann also ranks among the top-10 in W&M history in career 3-pointers attempted, made per game and percentage. He currently sits fourth on the career 3-point field goals attempted list. He has connected on 148-of-433 from deep for a percentage of 34.2 over his career. That number ranks 10th on the Tribe career 3-point field goal percentage list. On average, Mann has knocked down 1.64 treys per game, which ranks sixth in the program's annals.

TRIBE SIGNS PAIR TO NATIONAL LETTERS OF INTENT

The Tribe added a pair of players during the early signing period in the form of Quinn McDowell (Mason, Ohio/Archbishop Moeller) and Kendrix Brown (Norfolk, Va./Norview). Both players signed National Letters of Intent and will be eligible to compete for the Tribe during the 2008-09 season.

Kendrix Brown (Norfolk, Va./Norview)

Last season, Brown was a First-Team All-Eastern District selection, while averaging 15 points, seven assists, five rebounds and two steals per game at Norview. The 6-3 guard was the District Newcomer of the Year in 2004-05 and earned honorable mention all-district honors. As a sophomore, he was a second-team all-district choice.

Each of the last four years, Brown has played on the highly regarded Boo Williams AAU Travel Team. He played alongside a number of Division I basketball recruits on the squad, including national top-20 recruit and North Carolina signee Ed Davis. Brown has also taken part in the Rbk Proving Ground Regional Combine.

Quinn McDowell (Mason, Ohio/Archbishop Moeller)

McDowell is a second-generation athlete at the College. His father, Dave, graduated from W&M in 1985 after competing on the football field for current Tribe head coach Jimmye Laycock from 1982-84. Last season, McDowell led Moeller to the Division I Ohio High School Athletic Association (OHSAA) Boys State Championship in front of a crowd of over 14,000. He averaged a team-best 15.1 points per game, while chipping in 4.6 rebounds and 2.0 assists per contest. McDowell shot 52 percent from the floor, 36.6 percent from 3-point range and 79.7 percent from the free throw line.

In the state semifinal against Lake St. Edward High School, the 6-5, 195-pounder finished with 19 points on 6-of-11 shooting from the field to go along with a pair of assists and two steals, while being matched up with Michigan State signee and top-15 recruit Delvon Roe, who is 6-8, 220 pounds. For his performance in the Final Four, McDowell was a First-Team Final Four All-Tournament team choice. During his junior campaign, he led Moeller to a 25-2 record and garnered First-Team All-Greater Catholic League honors as well as Third-Team All-Southwest Ohio and Cincinnati Enquirer All-City accolades.

As a sophomore, McDowell averaged 10.5 points, 2.0 rebounds and 1.8 assists per game, while shooting 45 percent from 3-point range and 79.6 percent from the free throw line. He garnered Greater Catholic League Second Team honors in 2006, while also reg-

TRIBE TRENDS

By Month	06-07 SHAVER ERA
In November In December In January In February In March	0-3 9-12 0-0 11-11 0-0 10-31 0-0 8-22 0-0 1-4
RECORD IN Decided by 5 pts or less Decided by 5-10 pts Decided by 11 or more pts At night (After 6 p.m.) During the day Decided in OT Televised	0-0 9-15 0-1 14-33 0-2 21-45 0-2 32-53 0-1 5-24 0-0 2-4 0-0 1-11
SCORING Less than 60 points 60-69 points 70-79 points 80-89 points 90-99 points 100 or more points	0-2 3-35 0-0 10-29 0-0 8-12 0-1 12-3 0-0 5-1 0-0 0-0
ALLOWING Less than 60 points 60-69 points 70-79 points 80-89 points 90-99 points 100 or more points	0-0 15-6 0-2 14-20 0-0 8-28 0-1 1-17 0-0 0-7 0-0 0-2
RECORD WHEN Leading at the half Trailing at the half Tied at the half Lead with 5 min. left Trailing with 5 min. left Tied with 5 min. left Three in double digits Four in double digits Five in double digits	0-0 28-11 0-3 8-65 0-0 1-3 0-0 35-8 0-3 2-71 0-0 1-1 0-0 14-24 0-1 11-9 0-0 3-0
SHOOTING FROM THE FIELD 50 percent or better between 40 and 50% Less than 40% Opp. shooting 50% Opp. shoots 40-50% Opp. shoots less than 40% Better than opponent Worse than opponent Hits 8 or more 3-pt. FGs More 3-pt. FG than opp. Shoots 50% from 3-pt. FGs	$\begin{array}{ccccc} 0-0 & 15-0 \\ 0-1 & 19-40 \\ 0-2 & 4-40 \\ 0-2 & 1-38 \\ 0-1 & 20-31 \\ 0-0 & 17-11 \\ 0-0 & 34-9 \\ 0-3 & 3-67 \\ 0-2 & 14-15 \\ 0-1 & 17-19 \\ 0-0 & 6-4 \end{array}$
SHOOTING FROM THE FREE THRO Makes More Than Opp. Makes Less than Opp. Shoots 70% or better Opp. Shoots 70% or better	W LINE 0-0 32-28 0-3 5-47 0-1 21-37 0-2 11-41
REBOUNDING Outrebounding opp. Outrebounded by opp. Wins Offensive glass Loses Offensive glass Wins Defensive glass Loses Defensive glass	0-0 27-30 0-3 8-44 0-1 16-45 0-1 20-33 0-0 35-25 0-3 3-46
TURNOVERS Fewer Turnovers than opp. More Turnovers than opp. 10 or fewer turnovers more than 10 turnovers	0-2 17-21 0-0 18-52 0-1 3-6 0-2 35-74



SCORING BREAKDOWN

C∟ass	Р тs	Р ст.
Freshmen	2	1.1
Sophomore	64	35.4
Junior	42	23.2
Senior	73	40.3
Starters Bench	Р тs 142 39	Р ст. 78.5 21.5
Points in the Paint	Р тs	APG
W&M	50	16.7
Opponents	102	34.0
POINTS OFF TURNOVERS	Рт	APG
W&M	37	12.3
Opponents	36	12.0
Венсн S coring	Ртs	APG
W&M	39	13.0
Opponents	16	5.3
FT% Last 5 minutes + OT	FTM-A	Рст.
W&M	5-8	.625
Opponents	13-20	.650
FG% Last 5 minutes + OT	FGM-A	Р ст .
W&M	13-27	.481
Opponents	12-21	.571
3FG% Last 5 minutes + OT	3FGM-A	Р ст.

 W&M
 7-15
 .467

 Opponents
 2-6
 .333

LEADING SCORERS

2 - Laimis Kisielius (16 at Georgetown, 12 at NC State)

1 - David Schneider (18 at Wagner); Danny Sumner (18 at Wagner)

LEADING REBOUNDERS

2 - David Schneider (7 at Georgetown, 6 at NC State)

1 - Nathan Mann (7 at Georgetown), Danny Sumnen (4 at Wagner), Peter Stein (4 at Wagner)

LEADING ASSISTS

1 - David Schneider (4 at Georgetown), Nathan Mann (2 at NC State), Chris Darnell (2 at NC State), Laimis Kisielius (7 at Wagner)

W-L RECORDS OF STARTING LINEUPS

0-3 - Schneider, Mann, Kisielius, Darnell, Stein - (L - at GU, at NCSU, at Wagner)

TOTAL DUNKS

2 - D. Sumner (2)

TOTAL CHARGES TAKEN 7 - P. Stein (4), D. Schneider (2), J. Sexton (1) istering honorable mention All-Southwest district distinction. McDowell played AAU for Shining Star Sports. He helped to capture eight AAU State Championships and four top-10 AAU National finishes.

NO ANSWERS

The Tribe led 2007 Final Four participant and No. 5-ranked Georgetown for long stretches in the opening half and by as many as five. W&M's success in the opening half can be directly attributed to the play of senior Laimis Kisielius. The Hoyas had no answers for the Vilnius, Lithuania native as he tallied all 16 of his points in the opening 20 minutes of the game. He connected on 6-of-8 from the field, displaying a plethora of offensive moves. He also connected on 3-of-4 from the charity stripe in the opening 20 minutes.

GUARDS CRASHING THE BOARDS

W&M stayed close on the boards with a much taller Georgetown team, due in large part to the successful rebounding of the Tribe's guards. Sophomore guard David Schneider and senior Nathan Mann both led the Tribe with seven rebounds apiece. Schneider followed that performance up by leading the Tribe in rebounding for a second-straight game against N.C. State.

The success of W&M guards on the boards is nothing new to the program. Last season, the Tribe's backcourt was a significant reason for the Tribe's success in the rebounding department. The College outrebounded 16 opponents in 2006-07. On 25 occasions and in 20 of the Tribe's 30 games last season, a guard led the Tribe in rebounding. In fact, all three of the College's starting guards averaged over 3.4 rebounds per contest. In total, the Tribe received over 15 rebounds a game from the guard position.

RETURNING EXPERIENCE

W&M head coach Tony Shaver has boasted about the experience and depth the Tribe returns from a season ago. The College returns four starters and 11 letterwinners from last year's milestone campaign.

Senior co-captains Laimis Kieslius and Nathan Mann are three-year returning starters, while nine different players on the W&M roster have earned starting nods at some point in their College career. It total, the Tribe's returning roster has 493 career games played and 192 career starts. Six returning players have played in nearly 50 games for the College over their careers, while seven return after averaging 10-plus minutes per game last season.

PLAYING FINAL FOUR COMPETITION

For the second straight season and the 19th time overall, the W&M men's basketball team faced a NCAA Final Four opponent from the previous season in No. 5/5 Georgetown. The Hoyas advanced to their fifth Final Four last season, before falling in the semi-finals to Ohio State.

Last season, the Tribe defeated 2006 Final Four participant George Mason, 67-63, on Jan.3, marking the fifth time in school history that the College defeated a Final Four participant from the previous season. The Tribe also accomplished the feat with wins over N.C. State during the 1950-51 season, West Virginia during the 1959-60 season, North Carolina during the 1977-78 season and Virginia during the 1984-85 campaign.

The victory for the 2006-07 version of the Tribe was the first to pull the trick on the road. The previous four wins all came in contests considered home games, while W&M downed the Patriots in Fairfax, Va. The win over George Mason was also the first over a Final Four participant since the NCAA Tournament field expanded to 64. The 1984 NCAA Tournament was the final event with a 48-team field. The Tribe's victories over N.C. State in 1951 and West Virginia in 1960 were both played in Norfolk, Va., but both were considered home games.

The College played Duke on four occasions (1986-87, 1988-89, 1989-90, 1991-92 and 1999-2000) and North Carolina on three occasions (1957-58, 1977-78 and 1981-82) following Final Four trips for the schools. W&M also played West Virginia on three occasions during the 1959-60 season after the Mountaineers went to the 1959 Final Four. The Tribe has battled Jacksonville in 1970-71, Providence in 1973-74 and Maryland in 2001-02 following Final Four trips for those programs.



SMITH GOES INTERNATIONAL WITH PANAMA

Junior forward Alex Smith spent the summer competing with the Panamanian Senior National Team. He played with the squad at the FIBA Americas Championship in Las Vegas, Nev., Aug. 22-Sept. 2 as well as at the Pan-American Games, June 29-July 1.

At the FIBA Americas Championship, Smith averaged 2.5 points and 1.3 rebounds per game, coming off the Panamanian bench. In a loss to Puerto Rico, Smith notched his best statistical game with five points and three rebounds in 20 minutes of action. He also added three points, two rebounds and a steal in Panama's lone victory of the championship against Mexico on Aug. 24.

At the Pan-American Games, Smith played in four games, including one start, and averaged 4.3 points and 1.2 rebounds per game, while shooting 75 percent from the floor. He turned in his best game of the tournament against the U.S. in the fifth-place game, scoring seven points and pulling down two rebounds. Georgetown's Roy Hibbertt was a member of that U.S. Team at the Pan-American Games. Smith also competed in a third tournament with Panama over the summer in Chile. He averaged 7.3 points and 3.0 rebounds in 26.3 minutes of action over the three-game Chile Top 4 Tournament.

TRIBE ON TV

W&M will once again have a number of games televised as part of the Colonial Athletic Association's (CAA) television package for the 2007-08 season. W&M will have four games broadcast as part of the league's most comprehensive TV package in the 23-year history of the conference.

The Tribe will have a trio of games broadcast on Comcast SportsNet Mid-Atlantic and a game televised on the Mid-Atlantic Sports Network. Three of the Tribe's four TV games will be on the road and one will come in the friendly confines of Kaplan Arena in Williamsburg. The Tribe's contest at Old Dominion on Jan. 5, slated for an 8 p.m. tipoff, will be televised on CSN-MA. The network will also broadcast both W&M games against Towson on Jan. 19 and Feb. 16. The Jan. 19 contest is slated for a 4 p.m. tip in Williamsburg, while the Feb. 16 match up in Towson, Md., will start at 2 p.m. The Tribe's final regular season road contest at George Mason on Feb. 27 will also be a part of the television package. MASN will show the game, which is set to begin at 9 p.m.

The 80-game CAA men's basketball composite broadcast slate features 38 appearances on the various ESPN platforms, including four regular-season games and the CAA Championship on ESPN/ESPN2, 14 games on ESPNU and six syndicated games on ESPN Regional Television. The largest-ever Comcast syndicated package features more than 30 games syndicated on the Comcast family of Networks (Comcast SportsNets, SportsNet New York, CSS, CN8), allowing consistent exposure in many of the nation's largest media markets.

O'REILLY ESPNU BRACKETBUSTERS

For the second straight season, the Tribe will take part in O'Reilly ESPNU BracketBusters. All 12 CAA teams will compete in the sixth-annual event. After serving as a road team in 2007, the Tribe will host a game during the 2008 two-day event, Feb. 22-23. BracketBusters will feature 14 nationally televised contests on ESPN2, ESPNU, ESPN Classic and ESPN360.com.

A pool of 100 teams from 16 different conferences will participate in the 2008 BracketBusters. The field includes teams with 74 appearances in the last five NCAA Tournaments, including a team in the Final Four and seven Sweet Sixteen squads. This year's coverage will feature the addition of a game on ESPN Classic. For the third straight year, ESPNU, the 24-hour college sports network, will televise five BracketBusters games while ESPN360.com, ESPN's customized broadband service, will offer two. ESPN2 will televise six contests. ESPN360.com will also simulcast ESPN2's six telecasts. The Bracket-Busters matchups will be announced Feb. 4, while game time and network assignments will be announced Feb. 11.

The 100-team field will feature 12 teams from the CAA and the Mid-American Conference; 11 from the Ohio Valley Conference; 10 from the Missouri Valley, Horizon League and Metro Atlantic Athletic; nine from the Western Athletic Conference and Big West; four from the America East and Southern; two from the Patriot, Big Sky and Big South; one from the West Coast, Summit League and Atlantic Sun.

GENERAL INFO

NAME -	The College of Wi	lliam & Mary msburg, Va.		
	93 (2nd oldest col	0,		
UNDERGRADUATE ENROLLMENT 5,500				
NICKNAME		Tribe		
COLORS	Green, Go	d and Silver		
ARENA (CAPACI		aplan Arena		
at	William and Mary			
AFFILIATION		AA Division I		
CONFERENCE	Colonial Athletic			
PRESIDENT	Ge	ne R. Nichol		
Alma Mater		State, 1973		
CHANCELLOR		ay O'Connor		
Alma Mater	Sta	anford, 1950		
DIRECTOR OF A		erry Driscoll		
Alma Mater		ollege, 1969		
SR. Assoc. AD		oara Blosser		
Alma Mater	Ohio	State, 1975		
TICKET OFFICE	P HONE (75	7) 221-3340		

MEN'S HOOPS INFO

Head Coach Alma Mater	Tony Shaver North Carolina, 1976		
	,		
RECORD AT W&M	38-80 (Fifth Season)		
CAREER RECORD	396-201 (22nd Season)		
ASSISTANT COACHES			
Dee Vick (Hampden-Sydney, 1994)		
Antwon Jackson (Pikeville College, 1993)			
Ben Wilkins (North Carolina State, 2001)			
DIRECTOR OF BASKETBALL OPERATIONS			
Jamie Smi	th (North Carolina, 2006)		
2006-07 Record	15-15		
CONFERENCE RECORD/FINISH 8-10/T7th			
CAA TOURNAMENT RECORD 0-1 (.000)			
STARTERS RETURNING/LOST 4/1			
LETTERWINNERS RETURNING/LOST 11/2			
FIRST YEAR OF BASKETBALL 1905-06			
ALL-TIME RECORD	1047-1207 (.465)		

W&M INDIVIDUAL SUPERLATIVES

	07-08	CAREER
DOUBLE-DIGIT SCORING GAN	IES	
Laimis Kisielius	3	41
Nathan Mann	1	34
David Schneider	2	11
Peter Stein	0	7
Alex Smith	0	6
Kyle Carrabine	0	1
Danny Sumner	1	2
Marcus Barnett	0	0
Chris Darnell	0	0
Steven Hess	0	0
Chris Stratton	0	0
20-Point Games Laimis Kisielius Nathan Mann	0 0	4 4
10-Rebound Games None		
5-A ssist G AMES David Schneider Nathan Mann Laimis Kisielius	0 0 1	5 5 5
Double-Doubles		

HOUSTON BAPTIST | NOV. 25, 2007 | WILLIAMSBURG, VA. | 2

2



HOUSTON BAPTIST

- -

IOV.

.25

,2007

WILLIAMSBURG,

5

2 **P**M

W&M OPPONENT RATINGS

TEAM William & Mary Georgetown N.C. State Wagner Houston Baptist Richmond VCU North Florida VMI Montreat Hampton Fairfield Delaware Old Dominion James Madison Georgia State Northeastern Towson Drexel UNC Wilmington Hofstra	College RPI.com 250 114 66 290 - 224 67 303 251 - 118 138 319 160 162 321 102 58 60 120 143	SAGARIN RATINGS 262 31 70 242 - 240 79 334 278 - 179 213 255 63 162 317 109 142 88 147 157
•		
George Mason	8	50

Теам	Pomery Rating	07-08 Record
William & Mary	230	0-3
•	230	
Georgetown		3-0
N.C. State	72	3-1
Wagner	228	2-2
Houston Baptist	-	1-8
Richmond	237	3-3
VCU	84	2-2
North Florida	331	1-4
VMI	202	2-2
Montreat	-	2-5
Hampton	111	1-3
Fairfield	253	2-2
Delaware	197	0-2
Old Dominion	80	3-2
James Madison	104	2-1
Georgia State	313	0-3
Northeastern	79	1-2
Towson	175	2-1
Drexel	169	4-1
UNC Wilmington	160	2-2
Hofstra	183	1-2
George Mason	87	4-1

* as of Nov. 24

EXPERIENCE BEYOND HIS YEARS

Sophomore David Schneider faced a gauntlet of experienced point guards during his rookie season with the Tribe in 2006-07. The Phoenix, Ariz., native demonstrated maturity beyond his years during his first season in the Green and Gold, helping the College to its best season in nearly a decade. Schneider had the fewest turnovers of any primary point guard in the CAA. He only turned the ball over 48 times while averaging over 30 minutes per game. Schneider averaged only one turnover per 16:22 minutes played.

Schneider ranked 11th in the CAA in assists to turnover ratio. That number ranked second among the league's rookies. On 12 occasions, Schneider has turned the ball over one or few times, while dishing out five or more assists on five occasions. He led the Tribe in assists per game at 2.7.

Player	Turnovers (Games)
1. David Schneider, W&M	48 (26)
2. Drew Williamson, ODU	54 (33)
3. Adrian Martinez, NU	54 (31)
4. Ron Larris, GSU	59 (31)
5. Carlos Rivera, Hofstra	67 (32)
6. Eric Maynor, VCU	73 (35)
7. C. C. Williams, Towson	77 (32)

REACHING NEW HEIGHTS

The 2006-07 version of William and Mary basketball joined some elite company in the school's annals. With its 60-47 win over Drexel on Feb. 14, the Tribe became only the fifth team in W&M men's basketball history to win 15 games against Division I opponents. The 2006-07 squad joined the 1950-51, 1982-83, 1984-85 and 1997-98 teams in winning 15 Division I games. Only the 1997-98 team (20) and the 1982-83 team (16) have posted more than 15 wins over Division I opponents in a season.

The 15 wins also marked only the second time in the last 20 years that the College collected 15 victories in a season. The Tribe is one of only 21 teams in school history to win 15 games in a season (both Division I and other opponents).

The victory over Drexel was monumental in another way as well. The Dragons entered the game ranked No. 53 in the RPI according to CollegeRPI.com. It marked the highest rated opponent the Tribe had defeated since downing Richmond in 2001 when the Spiders were No. 43 in the RPI.

MAKING SOME HISTORY

The 2006-07 season provided some memorable moments for the W&M men's basketball program. Here is a look at some of the winning accomplishments from last season:

- The College tallied its most victories in a season since the 1997-98 campaign when it won its 15th game of the year vs. Drexel on Feb. 14.

- W&M's 60-47 victory over Drexel on Feb. 14 marked the first time that the Tribe has defeated the Dragons since Drexel joined the CAA in 2001-02.

- On Feb. 10, W&M recorded its first win in Trask Coliseum since the 1993-94 season, defeating UNCW, 61-55.

- The Tribe was one of only 21 teams in school history to win 15 or more games (Division I or other) in a season and one of only five teams to win 15 or more Division I games.

- W&M jumped out to a 10-4 start to the season, the best start for the College since going 11-3 during the 1997-98 season.

- It marked the 12th occasion in W&M basketball history that the Tribe started the season 10-4 or better. The 2006-07 team was only the fifth team since 1950 to start the season 10-4 or better.

- The College won seven straight contests from Dec. 8-Jan. 8. It marked only the 17th winning streak of seven or more games in W&M history. The streak also was only the sixth of seven or more games since the 1950-51 campaign.



2 PM

2007-08 W&M MEN'S BASKETBALL GAMES NOTES

- The 2006-07 team became only the fourth team to win seven or more in a row as the 1982-83 and 1997-98 team both did it twice.

- On Jan. 3, the Tribe tallied its first win in Fairfax, Va., over George Mason, 67-63, since the 1997-98 season. The Tribe also snapped George Mason's 14-game home conference winning streak that span nearly two years.

- W&M jumped out to only its fourth 3-1 start in the school's 22 years in the CAA. Only the 1994-95 (4-1) and 1997-98 (4-1) teams jumped out to better records in CAA play.

- The College finished with eight CAA victories making it one of only three teams in W&M's 22-years as part of the CAA to win eight or more games.

50 PERCENT EQUALS VICTORIES

The Tribe has been flawless under head coach Tony Shaver when it hits on 50 percent or better from the floor. The Tribe tallied five contests of 50-percent or better from the field in 2006-07. Here is a look at the Tribe's 50-percent or better shooting from the field under Shaver:

Date	Team	Result	Percentage	(FGM-FGA)
2/7/07	James Madison	W, 71-56	.540 (27-50)	. ,
1/27/07	Georgia State	W, 81-65	.609 (28-46)	
12/28/06	Hampton	W, 72-67	.512 (21-41)	
12/22/06	UMBC	W, 70-58	.500 (21-42)	
11/20/06	Wagner	W, 77-53	.500 (32-64)	
2/4/06	Georgia State	W, 90-73	.633 (31-49)	
1/28/06	James Madison	W, 86-68	.518 (29-56)	
12/21/05	UNC Greensboro	W, 83-73	.536 (30-56)	
11/26/05	Campbell	W, 93-79	.589 (33-56)	
1/26/05	Towson	W, 83-65	.521 (25-48)	
12/1/04	Longwood	W, 90-60	.500 (30-60)	
1/28/04	at James Madison	W, 99-86	.600 (33-55)	
1/26/04	Old Dominion	W, 86-77	.545 (30-55)	
12/30/03	Campbell	W, 82-67	.500 (29-58)	
11/23/03	Liberty	W, 91-64	.540 (34-63)	
	STARTERS	-BENCH	COMPARISO	N
		TAL	POINTS	REBOUNDS
OPPONENT at Georgeto		Rebounds -30	Starters-Bench 43-10	STARTERS-BENCH 25-5
at N.C. Stat		-33	42-5	25-5
at Wagner		-25	57-24	16-6
Houston Ba at Richmone	ptist	-20	01-24	10-0

STARTERS-BENCH COMPARISON

	Total	POINTS	REBOUNDS	Elon at VCU ODU vs. Lo
OPPONENT at Georgetown at N.C. State at Wagner	POINTS-REBOUNDS 53-30 47-33 81-25	Starters-Bench 43-10 42-5 57-24	Starters-Bench 25-5 24-6 16-6	Nov. 25 Houston Ba George Ma
Houston Baptist at Richmond at VCU at North Florida				Nov. 27 Hampton at North Carol
VMI Montreat at Hampton Fairfield Delaware at Old Dominion James Madison				Nov. 28 JMU at Eas Northeaster Georgetown Toledo at U Georgia Sta W&M at Rio
at Georgia State Northeastern Towson at Drexel Old Dominion				Nov. 29 Towson at N Drexel at G VCU at Har
at James Madison UNC Wilmington Hofstra				Nov. 30 Delaware a
at Northeastern at UNCW at Towson Drexel at George Mason VCU				1 – Philly Cla - Puerto Rico - Old Spice Ir
Totals				

CAA

	С	AA	Overall		
	W-L	Pct.	W-L	Pct.	
Drexel	0-0	.000	4-1	.800	
George Mason	0-0	.000	4-1	.800	
James Madison	0-0	.000	2-1	.667	
Towson	0-0	.000	2-1	.667	
Old Dominion	0-0	.000	3-2	.600	
VCU	0-0	.000	2-2	.500	
UNC Wilmington	0-0	.000	2-2	.500	
Hofstra	0-0	.000	1-2	.333	
Northeastern	0-0	.000	1-2	.333	
Delaware	0-0	.000	0-2	.000	
William and Mary	0-0	.000	0-3	.000	
Georgia State	0-0	.000	0-3	.000	

Nov. 20

Florida State 78. Georgia State 48 Indiana 95, UNCW 71 ODU 74, Iona 63 Wagner 88, W&M 81 Towson 73, Samford 66 Virginia 72, Drexel 58

Nov. 21 St. Francis (NY) 60, Hofstra 57 VMI 90, JMU 83

Nov. 22

George Mason 87, Kansas St. 77

Nov. 23

Villanova 84, George Mason 76 Drexel 56, Robert Morris 40 UNCW 80, Longwood 65 North Carolina 99, ODU 82

Nev 24

NUV. 24	
Northeastern at Maine	12 PM
Towson at Vermont	1 PM
Mount St. Mary's at JMU	2 PM
Drexel vs. Loyola (Md.)1	2 PM
UNCW at Coppin State ⁴	3 PM
Troy at Georgia State	5 PM
Elon at VCU	7:30 PM
ODU vs. Louisville ²	7:30 PM

aptist at W&M 2 PM ason vs. South Carolina⁵4:30 PM

7:00 PM at Delaware olina Central at Towson 7:00 PM

Nov. 29	
W&M at Richmond	7:00 PM
Georgia State at Jacksonville	7:30 PM
Toledo at UNCW	7:00 PM
Georgetown at Old Dominion	7:00 PM
Northeastern at Rhode Island	7:00 PM
JMU at Eastern Kentucky	7:00 PM

Navy 7:00 PM George Mason 7:00 PM ampton 8:00 p.m.

at Iona

lassic; 2 - Las Vegas Invitational; 3 co Tip-Off; 4 - Chicago Invitational; 5

7:30 PM

Invitational

OPPONENT

at Wagner

VMI Montreat at Hampton Fairfield

Delaware at Old Dominion James Madison at Georgia State Northeastern Towson at Drexel Old Dominion at James Madison **UNC** Wilmington

Hofstra at Northeastern at UNCW at Towson Drexel

VCU

at George Mason

at Georgetown

Houston Baptist at Richmond at VCU at North Florida

at N.C. State



HOUSTON BAPTIST | NOV. 25, 2007 | WILLIAMSBURG, VA. |

| 2 PM

g

NATIONAL POLLS

ESPN/USA TODAY COA 1. North Carolina	снез Р 2-0		/ 07) 1
			•
1. UCLA	3-0	744 (10)	2 3
3. Memphis	4-0		
4. Kansas	3-0	680 (1)	4
5. Georgetown	2-0	636	5
Louisville	2-0	612	6
7. Tennessee	3-0	603	7
8. Indiana	2-0	520	8
Washington State	3-0	517	9
10. Duke	2-0	422	10
11. Michigan State	2-0	417	12
11. Oregon	4-0	417	13
13. Marquette	2-0	413	11
14. Gonzaga	3-0	342	14
15. Texas A&M	4-0	328	15
16. Texas	3-0	294	16
17. Pittsburgh	4-0	261	19
18. Southern Illinois	1-0	208	21
19. Villanova	2-0	172	23
20. Kansas State	2-0 3-0	152	23
		128	24
21. Syracuse	3-0		
22. Clemson	3-0	93	NR
23. Butler	3-0	79	NR
24. Florida	4-0	65	NR
25. Davidson	1-1	59	NR

RECEIVING VOTES: Wisconsin 54, Virginia 53, Arkansas 46, Arizona 44, Stanford 33, Brigham Young 24, Ohio State 21, **North Carolina State 21**, Washington 20, Alabama 19, Illinois 12, Connecticut 11, Vanderbilt 11, Xavier 10, Old Dominion 10, George Mason 9, USC 9, Utah 7, Boston College 7, Providence 7, Miami (FL) 7, Notre Dame 5, California 3, Auburn 2, Maryland 2, San Diego State 2, Siena 1, Missouri 1.

ASSOCIATED PRESS POLL (11/19/07)

ASSOCIATED PRESS POLL	(11/19	/0/)	
 North Carolina 	2-0		
2. UCLA	3-0	1,716 (26	6) 2
3. Memphis	4-0	1,689 (19	
4. Kansas	3-0	1,566	4
Georgetown	2-0	1,508 (1	
6. Louisville	2-0	1,396	6
7. Tennessee	3-0	1,384	7
8. Indiana	2-0	1,200	8
Washington State	3-0	1,170	9
Michigan State	2-0	1,042	12
11. Marquette	2-0	1,039	10
12. Oregon	4-0	1,021	11
13. Duke	2-0	962	13
14. Gonzaga	3-0	834	14
15. Texas	3-0	789	16
16. Texas A&M	4-0	759	15
17. Pittsburgh	4-0	582	19
Kansas State	3-0	487	22
19. Southern Illinois	1-0	400	23
20. Villanova	2-0	297	24
21. Syracuse	3-0	257	NR
22. Butler	3-0	244	25
23. Virginia	3-0	227	NR
24. Clemson	3-0	187	NR
25. Florida	4-0	135	NR

RECEVING VOTES: Arizona 128, Arkansas 106, Ohio State 77, Wisconsin 74, Davidson 45, Stanford 43, North Carolina State 41, Connecticut 30, West Virginia 29, Miami (FL) 27, Alabama 26, Mississippi State 23, Vanderbilt 23, Xavier 22, Brigham Young 22, Missouri Washington 8, USC 6, San Diego State
 Kentucky 6, Winthrop 5, Rhode Island
 Maryland 3, George Mason 3, Baylor 2, Ohio 2, Providence 2, New Orleans 1, Illinois 1, Creighton 1.

W&M Opponents in Bold

LEAD-DEFICIT COMPARISON

LARGEST LEAD 5 (1st - 19:04) 1 (1st - 9:04) 5 (1st - 12:51) LARGEST DEFICIT 18 (2nd - 1:27) 19 (Final) 21 (2nd - 6:51)

RESULT L, 53-68 L, 47-66 L, 81-88

W&M VS. OPPONENTS

Below is a game-by-game breakdown of how W&M has fared against its opponents in the following categories: Free Throws, Bench Points, Points in the Paint, Second Chance Points and Fast Break Points. W&M stats shown first followed by opponents stats.

GAME at Georgetown at N.C. State at Wagner Houston Baptist at Richmond at VCU at North Florida VMI Montreat at Hampton Fairfield Delaware at Old Dominion James Madison at Georgia State Northeastern Towson at Drexel Old Dominion at James Madison UNC Wilmington Hofstra at Northeastern at UNCW at Towson	FT 4-11 10-13 15-18	Велсн 10-2 5-6 24-8	PAINT 14-20 16-36 20-46	OFF TO 8-10 7-7 22-19	2ND CHANCE 10-8 12-20 9-13	FB 2-0 0-8 13-16
Drexel at George Mason VCU Totals	29-42	39-16	50-102	37-36	31-41	15-24



2007-08 W&M MEN'S BASKETBALL GAMES NOTES

lo.	1ERICAL Name	Pos.	CL./EL.	Ηт.	₩т.	Hometown/High School	
00	Steven Hess	F	So./So.	6-10	235	Charlotte, N.C./Gaston Day School	
l	Vali Lazarescu	G	Fr./Fr.	6-4	190	Brossard, Quebec/Champlain St. Lambert	
2	David Schneider	G	So./So.	6-3	175	Phoenix, Ariz./Brophy Prep	F
3	John Sexton	G	Fr./Fr.	6-3	190	Myrtle, Miss./West Union	1
4	Alex Smith	F	Jr./Jr.	6-5	250	Greenville, S.C./Oak Hill Academy (Va.)	
10	Nils-Paul Skåra	G	Fr./Fr.	6-1	195	Kolsås, Norway/The Norwegian College of Elite Sport	
11	Nathan Mann	G	Sr./Sr.	6-2	190	Overland Park, Kan./St. Thomas Aquinas	
12	Marcus Barnett	G	Sr./Sr.	6-2	195	Hampton, Va./Phoebus	
13	Laimis Kisielius	F	Sr./Sr.	6-8	225	Vilnius, Lithuania/Miller School (Va.)	i
15	Peter Stein	F	Jr./Jr.	6-9	235	Houston, Texas/Westbury Christian	
20	Kyle Carrabine	G	Sr./Sr.	6-7	210	Naperville, Ill./Neuqua Valley	ł
22	Danny Sumner	F	So./So.	6-7	205	Fairfax, Va./Paul VI	1
23	Chris Darnell	F	Jr./Jr.	6-9	235	Stafford, Va./North Stafford	
24	Sean McCurdy *	G	Jr./Jr.	6-1	186	Jersey City, N.J./St. Anthony/Arkansas	
25	Chris Stratton	F	Sr./Sr.	6-6	225	Burke, Va./Lake Braddock	6
45	Marcus Kitts	F	Fr./Fr.	6-9	210	Holly Springs, N.C./Middle Creek	
	HABETICAL						F
No.		Pos.	CL./EL.	Ηт.	Wт.	Hometown/High School	
12	Marcus Barnett	G	Sr./Sr.	6-2	195	Hampton, Va./Phoebus	
20	Kyle Carrabine	G	Sr./Sr.	6-7	210	Naperville, Ill./Neuqua Valley	
23	Chris Darnell	F	Jr./Jr.	6-9	235	Stafford, Va./North Stafford	(
00	Steven Hess	F	So./So.	6-10	235	Charlotte, N.C./Gaston Day School	6
13	Laimis Kisielius	F	Sr./Sr.	6-8	225	Vilnius, Lithuania/Miller School (Va.)	6
45	Marcus Kitts	F	Fr./Fr.	6-9	210	Holly Springs, N.C./Middle Creek	(
1	Vali Lazarescu	G	Fr./Fr.	6-4	190	Brossard, Quebec/Champlain St. Lambert	3
11	Nathan Mann	G	Sr./Sr.	6-2	190	Overland Park, Kan./St. Thomas Aquinas	6
24	Sean McCurdy *	G	Jr./Jr.	6-1	186	Jersey City, N.J./St. Anthony/Arkansas	Ν
2	David Schneider	G	So./So.	6-3	175	Phoenix, Ariz./Brophy Prep	6
3	John Sexton	G	Fr./Fr.	6-3	190	Myrtle, Miss./West Union	3
10	Nils-Paul Skåra	G	Fr./Fr.	6-1	195	Kolsås, Norway/The Norwegian College of Elite Sport	
4	Alex Smith	F	Jr./Jr.	6-5	250	Greenville, S.C./Oak Hill Academy (Va.)	
15	Peter Stein	F	Jr./Jr.	6-9	235	Houston, Texas/Westbury Christian	4
25	Chris Stratton	F	Sr./Sr.	6-6	225	Burke, Va./Lake Braddock	
22	Danny Sumner	F	So./So.	6-7	205	Fairfax, Va./Paul VI	
* - mus	t sit out the 2007-08 so	eason du	e to NCAA'	Fransfer	rules		
HEA	D COACH		Tony Sha	aver			ſ
Record	l at William and Ma	ury	38-80 (.32	22)/Fift	h seasor	n	
Recore	at william and wi	uy	50-00 (.52	<i>22)/1</i> III	II scasul	11	

ASSISTANT COACHES

Record overall

Dee Vick (Hampden-Sydney, 1994) - Fifth Season Antwon Jackson (Pikeville College, 1993) - Third Season Ben Wilkins (North Carolina State, 2001) - Second Season

DIRECTOR OF BASKETBALL OPERATIONS

Jamie Smith (North Carolina, 2006) - First Season

PRONUNCIATION GUIDE

Kyle Carrabine	CARE – uh – byne
Laimis Kisielius	LIE - muss kiss - ILL - ee – us
Peter Stein	STYNE
Nils-Paul Skåra	Neals-Paul Su-car-a
Vali Lazarescu	Laz-ar-es-cue

396-201 (.663)/22nd season

ROSTER BREAKDOWN

BY CLASS

FRESHMEN (4): Marcus Kitts, Vali Lazarescu, John Sexton, Nils-Paul Skåra

SOPHOMORES (3): Steven Hess, David Schneider, Danny Sumner **JUNIORS (4):** Chris Darnell, Sean McCurdy, Alex Smith, Peter Stein **SENIORS (5):** Marcus Barnett, Kyle Carrabine, Laimis Kisielius, Nathan Mann, Chris Stratton

BY HEIGHT

5-10: Steven Hess
5-9: Chris Darnell, Marcus Kitts, Peter Stein
5-8: Laimis Kisielius
5-7: Kyle Carrabine, Danny Sumner
5-6: Chris Stratton
5-5: Alex Smith
5-4: Vali Lazarescu
5-3: David Schneider, John
Sexton
5-2: Marcus Barnett, Nathan
Mann
5-1: Sean McCurdy, Nils-Paul
5kåra

BY STATE

ARIZONA (1): David Schneider ILLINOIS (1): Kyle Carrabine KANSAS (1): Nathan Mann NEW JERSEY (1): Sean McCurdy MISSISSIPPI (1): John Sexton NORTH CAROLINA (2): Steven Hess, Marcus Kitts SOUTH CAROLINA (1): Alex Smith TEXAS (1): Peter Stein VIRGINIA (4): Marcus Barnett, Chris Darnell, Chris Statton, Danny Sumner

BY COUNTRY

CANADA (1): Vali Lazarescu LITHUANIA (1): Laimis Kisielius Norway (1): Nils-Paul Skåra

BY POSITION

GUARDS (8): Marcus Barnett, Kyle Carrabine, Vali Lazarescu, Nathan Mann, Sean McCurdy, David Schneider, John Sexton, Nils-Paul Skåra Forwards (8): Steven Hess, Chris Darnell, Laimis Kisielius, Marcus Kitts, Alex Smith, Peter Stein, Chris Startton, Danny Sumner

HOUSTON BAPTIST | NOV. 25, 2007 | WILLIAMSBURG, VA. | 2 PM



THE LAST TIME...

TEAM

Played AP No. 1 team: at #1 Duke, L - 97-61, 12/30/91 Defeated team ranked 2-10 by AP: vs. #2 North Carolina, 78-75, 12/7/77

Defeated team ranked in the AP Top 25: vs. #2 North Carolina, 78-75, 12/7/77

Defeated A.P. top 25 on the road: at #8 West Virginia, 89-76, 3/3/61

W&M INDIVIDUALS

Had a triple-double: not since1986-87

Had a double-double: Corey Cofield (19 pts., 11 rebs.) at Northeastern, 2/2/06

Had 30-plus points and 10-plus rebounds: Jeff Cohen (49 pts., 31 rebs.) vs. Richmond, 2/25/61

Four players in double figures: Danny Sumner (18), David Schneider (18), Nathan Mann (14) and Laimis Kisielius (10) at Wagner, 11/20/07

Five players in double figures: Brian Hutt (13), Corey Cofield (12), Calvin Baker (11), Laimis Kiselius (10) and Taylor Mokris (10) at James Madison 2/11/06

Six players in double figures: Todd Cauthorn (17), Thomas Roberts (14), Brendan Connor, Matt Verkey (13 each), Sean Duff (12), and David Cully (11) vs. Shenandoah, 12/22/92

Scored 30-39 points: Adam Hess (36) at Drexel, 2/7/04

Scored 40-49 points: Jeff Cohen (49) vs. Richmond, 2/25/61 Two or more players score 20-29 points in the same game: Nick D'Antoni (25) and Nathan Mann (25) vs. George Mason, 2/12/05 Perfect at FT line (10 att.): Adam Hess (12-12) vs. VCU, 1/18/03 Perfect beyond 3-point line (5 att.): Never

Had 15-19 Rebounds: Adam Hess (15) at VCU, 2/25/02 Had 10 or more assists: Nick D'Antoni (11) at George Mason, 1/31/04

Had 6 or more steals: Adam Hess (6) at George Mason, 1/31/04 Had 5 or more blocked shots: David Cully (10) vs. George Mason, 2/26/96

OPPONENT INDIVIDUALS

Had a triple-double: Michael Anderson (10 pts., 11 rebs., 10 assts.), Drexel, 11/30/85

Had a double-double: Mark Porter (22 pts, 10 assists), Wanger, 11/20/07

Four players in double figures: Roy Hibbert (23), Jesse Sapp (18), Jon Wallace (15) and DaJuan Summers (10) at Georgetown, 11/10/07

Five players in double figures: Durell Vinson (27 pts.), Mark Porter (22), Jamal Smith (11), Joey Mundweiler (10) and James Ulrich (1), Wagner, 11/20/07

Six players in double figures: Vic Hamilton (24), Jonathan Kerner (16), Deron Rippey (14), Tim Basham (11), Othello Meadows (11), and Tony Parham (11), East Carolina, 2/14/96

Scored 30-39 points: J.J. Hickson (31 pts.), N.C. State, 11/15/07 Scored 40-49 points: Anton Gill (40 pts.), East Carolina, 1/19/94 Two or more players score 20-29 points in the same game: Durell Vinson (27) and Mark Porter (22), Wagner, 11/20/07 Perfect at FT line (10 att.): Bill Mayew (14-14), UNCW, 1/29/97 Had 15-19 Rebounds: Loren Stokes (15 Rebs.), Hofstra, 1/20/07 Had 10 or more assists: Mark Porter (10), Wagner, 11/20/07 Had 6 or more steals: Keith Simmons (7), Holy Cross, 11/25/06 Had 5 or more blocked shots: Shawn James (8), Northeastern, 2/2/06

W&M FIELD GOAL SHOOTING

Shot 50 percent or better: .540 at James Madison, 2/7/07 Shot 60 percent or better: .609 vs. Georgia State, 1/27/07 Shot 70 percent or better: .746 vs. Virginia Wesleyan, 2/1/84 Made 30-39 field goals: 32 vs. Wagner, 11/20/06 Made 40-49 field goals: 43 vs. George Mason, 2/27/95 Made 50 or more field goals: not since1986-87 Attempted 60-69 field goals: 64 vs. Wagner, 11/20/06 Attempted 70-79 field goals: 72 at Northeastern, 2/2/06 Attempted 80-89 field goals: 84 vs. George Mason, 2/12/05 Attempted 90 or more field goals: not since1986-87

OPPONENT FIELD GOAL SHOOTING

Shot 50 percent or better: .561, at Wagner, 11/20/07 Shot 60 percent or better: .614, Navy, 11/28/06 Shot 70 percent or better: .705, Navy, 3/8/85 Made 30-39 field goals: 32, Wagner, 11/20/07 Made 40-49 field goals: 40, George Mason, 2/27/95 Made 50 or more field goals: not since 1986-87 Attempted 60-69 field goals: 60, Drexel, 2/14/07 Attempted 70-79 field goals: 71, Old Dominion, 2/9/06 Attempted 80-89 field goals: 80, Kansas State, 11/11/06 Attempted 90 or more field goals: 94, George Mason, 2/27/95

W&M THREE-POINT SHOOTING

Shot 50 percent or better: .500 vs. UNC-Greensboro, 12/21/05 Shot 60 percent or better: .750 vs. Old Dominion, 2/16/01 Shot 70-79 percent: .750 vs. Old Dominion, 2/17/01 Made 10-14 3-point field goals: 14 at Wagner, 11/20/07 Made 15 or more 3-pt. field goals: 16 vs. George Mason, 1/24/96 Attempted 20-29 3-point field goals: 28 vs. ODU, 2/24/07 Attempted 30-39 3-point field goals: 30 at Wagner, 11/20/07

OPPONENT THREE-POINT SHOOTING

Shot 50 percent or better: .579, Georgia State, 3/2/07 Shot 60 percent or better: .643 at Navy, 11/28/06 Shot 70-79 percent: .750 vs. Richmond, 11/30/88 Shot 80 percent or better: .800 vs. Wake Forest, 2/4/91 Made 10-14 3-point field goals: 11, Georgia State, 3/2/07 Made 15 or more 3-point field goals: 17 at VCU, 2/19/03 Attempted 20-29 3-point field goals: 24 at N.C. State, 11/15/07 Attempted 30-39 3-point field goals: 30 vs. Richmond, 12/31/06 HOUSTON BAPTIST | NOV. 25, 2007 | WILLIAMSBURG, VA. | 2 PM



THE LAST TIME...

W&M FREE THROW SHOOTING

Shot 80 percent or better: .857 (12-14) at VCU, 1/29/07 Shot 90 percent or better: .955 (21-22) vs. UMBC, 12/22/06 Shot 100 percent: 1.000 (13-13) at Drexel, 2/7/04 Made 20-29 free throws: 20 vs. Drexel, 2/14/07 Made 30-39 free throws: 32 vs. Hartford, 11/19/04 Made 40 or more free throws: not since1964 Attempted 10 or fewer free throws: 7 at Georgetown (11/10/07) Attempted 30-39 free throws: 34 vs. VCU, 1/10/07 Attempted 40-49 free throws: 41 vs. Hartford, 11/19/04 Attempted 50-59 free throws: not since 1986-87 Attempted 60 or more free throws: not since1964

OPPONENT FREE THROW SHOOTING

Shot 80 percent or better: .800 (12-15) at Fairfield, 2/17/07 Shot 90 percent or better: .917 (11-12) vs. Northeastern, 1/6/07 Shot 100 percent: 1.000 at George Mason, 1/26/06 Made 20-29 free throws: 31 vs. VCU, 1/10/07 Made 30-39 free throws: 31 vs. VCU, 1/10/07 Made 40 or more free throws: not since1964 Attempted 10 or fewer free throws: 8 vs. North Florida, 12/8/06 Attempted 30-39 free throws: 37 vs. VCU, 1/10/07 Attempted 40-49 free throws: 42 at George Mason, 1/3/02 Attempted 50-59 free throws: not since 1986-87 Attempted 60 or more free throws: not since1964

W&M SCORING

Scored 80 or more points: 81 at Wagner, 11/20/07 Scored 90 or more points: 90 vs. Georgia State, 2/4/06 Scored 100 or more points: 101 vs. Elon, 12/22/98 Scored 110 or more points: 116 vs. George Mason, 2/27/94

OPPONENT SCORING

Scored 80 or more points: 88 at Wagner, 11/20/07 Scored 90 or more points: 90 at VCU, 1/29/07 Scored 100 or more points: 104 vs. George Mason, 2/12/05 Scored 110 or more points: 127 at Virginia Tech, 1/29/73

W&M REBOUNDING

Had 40 or more rebounds: 40 vs. Richmond, 12/31/06 Had 50 or more rebounds: 51 vs. Maine, 11/18/06 Had 60 or more rebounds: 67 vs. Marymount, 11/29/95

OPPONENT REBOUNDING

Had 40 or more rebounds: 42 at N.C. State, 11/15/07 Had 50 or more rebounds: 59 at Kansas State, 11/11/06 Had 60 or more rebounds: 60 at VMI, 2/10/65

W&M ASSISTS

Had 20 or more assists: 25 vs. Georgia State, 2/4/06 Had 30 or more assists: 33 vs. George Mason, 2/27/95

OPPONENT ASSISTS

Had 20 or more assists: 20 at Wagner, 11/20/07 Had 30 or more assists: not since 1964

W&M BLOCKED SHOTS

Had 10 or more blocked shots: 17 vs. George Mason, 2/26/96

OPPONENT BLOCKED SHOTS

Had 10 or more blocked shots: 13 vs. Drexel, 1/5/06

W&M STEALS

Had 10 or more steals: 12 vs. North Florida, 12/8/06 Had 15 or more steals: 19 at Virginia Tech, 12/23/03

OPPONENT STEALS

Had 10 or more steals: 12 at Drexel, 2/21/07 Had 15 or more steals: 19 at Towson, 12/3/05

MISCELLANEOUS

Two W&M PLAYERS HAD A DOUBLE-DOUBLE IN THE SAME GAME: Adam Hess (23 pts., 10 rebs.) and Zeb Cope (11 pts., 11 rebs.) vs. Towson, 3/5/04

W&M PLAYER LED THE TEAM IN POINTS, REBOUNDS AND ASSISTS IN THE SAME GAME: Laimis Kisielius (22 points, 4 rebounds, 3 assists) at VCU, 1/29/07

W&M PLAYED 2OT: vs. George Mason, 2/12/05 (L, 104-99)

W&M PLAYED 3OT: vs. Virginia Tech, 1/21/81 (W 48-46)

W&M PLAYED 4OT: Never

W&M Shot 70 Percent from the floor in a half: .762 (2nd Half) at James Madison, 2/7/07

W&M Shot 60 PERCENT FROM THE FLOOR IN A HALF: .625 (15-of-24) (2nd half) vs. Georgia State, 1/27/07

W&M Shot less than 30 percent from the floor in a half: .281 (9-of-32) (2nd Half) at N.C. State, 11/15/07

W&M Held an **Opponent Below 10** percent shooting in a half: .091 (2-of-22) (1st Half) James Madison, 1/24/01

W&M OVERCAME A DEFICIT IN THE FINAL FIVE MINUTES TO WIN A GAME: Overcame 59-46 deficit to win 73-68 in OT vs. Cornell, 12/2/06

W&M overcame a HALFTIME DEFICIT IN TWO CONSECUTIVE GAMES: Overcame 33-31 deficit to win 67-63 (George Mason, A, 1/3/07) Overcame 27-26 deficit to win 60-57 (Northeastern, H, 1/6/07)

Þ



In four seasons at W&M, head coach Tony Shaver has led a turnaround of Tribe basketball. During 2006-07 season, W&M enjoyed a breakout season, winning 15 Division I games for only the fifth time in school history. Shaver, though, believes 15 wins is only a rung on the ladder to becoming a perennial Colonial Athletic Association contender. Shaver has spent 21 seasons of coaching at the collegiate level and enters his 32nd season as a head coach.

"I do not want anyone to limit the vision of our program," Shaver said. "I am used to winning as a coach, and last season was a great step towards where I know this program can end up. As a staff, we expect big things not only from our players, but from our program as a whole."

Shaver earned CollegeInsider.com Colonial Athletic Association Coach of the Year honors after guiding the Tribe to a 15-15 record. It marked just the second time in the last 20 years W&M had won 15 games. Shaver also led his troops to eight wins during the tough CAA portion; only the third time in the 22-year history of the league the Tribe has accomplished that feat. Another telling stat of the progression of the program was the four CAA road victories, highlighted by a 67-63 win over 2006 Final Four participant George Mason. In Shaver's first four seasons, W&M had won only three road affairs.

The 2006-07 season brought about a change in styles for the 31st W&M head coach. After spending much of his career coaching an up-tempo offense, featuring a trapping defense, Shaver switched over to a more perimeter-oriented attack last season. The Tribe offensive scheme now spreads the floor and relies on spacing, effective perimeter shooting and players reading and reacting to teammates' cuts and motion. Defensively, W&M employs a plethora of defensive systems to throw off opposing offenses.

The new style led to the Tribe ranking among the top 50 in the country in 3-point field goal defense as well as holding its opponents to 64.2 points per game, the best mark since the 1997-98 season. The College also established school records for 3-point field goals made and 3-point field goals attempted. The success of the new approach was never more evident than in the Tribe's Feb. 14 victory over eventual National Invitational Tournament participant Drexel, 60-47, in Williamsburg. It was the lowest point production for Drexel in four seasons, and marked the highest ranked team, in terms of RPI, that W&M had defeated since 2001.

During the 2005-06 season, W&M started 4-1, marking the best start for the Tribe team since opening the 1992-93 campaign with a 6-1 record. The 4-1 start for the 2005-06 squad though was the first time in school history that the Tribe has opened a year with at least four wins in its first five games against current Division I opponents. Included in those four victories was a 70-60 win at Hampton, which went on to make the NCAA Tournament.

In November 2005, Shaver was inducted into the Episcopal High School Hall of Fame. He led EHS for 10 seasons from 1976-86. Shaver has been inducted into the Hall of Fame at both of his head coaching stops prior to taking over the reigns at W&M.

There have been individual successes as well for the Green and Gold under Shaver's reign. On four occasions, a W&M player has been named All-CAA under Shaver, while another four have been named to the CAA All-Rookie Team. 2004 graduate Adam Hess, currently playing professionally in France, became the first player in school history to lead the CAA in scoring. An outstanding student and athlete, Hess was named the CAA Male Scholar-Athlete of the Year (for all sports) and was a First-Team Academic All-American and all-conference selection as a senior. W&M players have also enjoyed success in the classroom under Shaver, as on seven occasions a Tribe player has been named to the CAA All-Academic team over the last four seasons, including a programhigh three in 2007.

Shaver was named the head coach of the Tribe on May 2, 2003. He came to W&M after coaching 17 seasons at Hampden-Sydney, compiling a record of 358-121 (.747). He turned the Tigers into a Division III national powerhouse, leading the men's basketball team to eight Old Dominion Athletic Conference titles, 12 20-win seasons and 11 NCAA Division III Tournament appearances. The winningest basketball coach in the program's history, he was named the ODAC and South Region Coach of the Year in 1995, 1999 and 2000, and was picked as the Virginia Sports Information Directors Division II-III Coach of the Year in 1997, 1999 and 2000.

In 2003, Shaver took the Tigers to the NCAA Division III Final Four, as his team finished with a record of 28-4. In 1999, Shaver led H-SC to the national championship game, where the Tigers lost by one point in double-overtime to Wisconsin-Platteville. The team finished 29-3, setting a school record for most wins in a season.

Prior to taking over at Hampden-Sydney for the 1986-87 campaign, Shaver spent 10 years as the head boys' basketball coach at Episcopal High School in Alexandria, Virginia. He was named the Virginia State Private School Coach of the Year in 1986, and was twice picked as the Alexandria Coach of the Year, while winning 73 percent of his games.

IOUSTON BAPTIST

NOV.

. 25

, 2007

WILLIAMSBURG, VA.

| 2 PN

íR


A 1976 graduate of North Carolina, Shaver was a guard on the Tar Heel men's basketball team from 1972-75 under head coach Dean Smith. Originally a walk-on, he earned a scholarship his rookie season, when he was awarded the prestigious Butch Bennett Award, presented to the freshman who exemplifies determination, sportsmanship and sacrifice for the team. Shaver was voted the honoree by his teammates.

A native of High Point, North Carolina, Shaver and his wife, Ann, are the parents of three sons: Christopher (26), Austin (23) and Jackson (16). Christopher is currently pitching with the Chicago Cubs organization after a former standout career with the Tribe's baseball team. Austin is working toward a graduate degree in sports leadership at VCU, while working as a graduate assistant with the Ram basketball program. Jackson is a junior at Jamestown High School, and plays both basketball and baseball for the Eagles.





5 So. - F/C - 6-10 - 235 - Charlotte, N.C./Gaston Day School



Saw nine minutes of action in the Tribe's exhibition game against St. Andrews and finished with two points and two rebounds

 With the frontline in foul trouble, came off the bench and contributed a career-high tying four points to go along with a rebound and a block in 14 minutes at James Madison (2/7/07)

• Played a career-high 15 minutes off the bench at Old Dominion (1/24/07) and finished

· Registered his first career assist and tallied a career-best four points vs. UMBC

• Equalled a career high in minutes played (11) while adding three points vs. North Florida

 After missing most of the week prior to the Kansas State game due to illness, came off the bench to score three points, pull down three rebounds and block a shot in 11 minutes

· Garnered All-Southern Piedmont Athletic Association honors as a junior and senior

• As a junior at Gaston Day, helped his team reach the semifinals of the state tournament

B 0 **s** 0 Pts 0 0 0 0 D29 D31 J2 J5 J9 J12 J16 James Madison at Georgia State Northeastern J19 J23 J26 Towson at Drexel Old Dominion J30 F2 F6 at James Madison UNC Wilmington Hofstra F0 F9 F13 F16 at Northeastern at UNCW Career at Towson Drexel F20 F27 at George Mason M1 VCU

· Games started

HESS' C	HESS' CAREER STATISTICS															
Season	G-GS	Min-Avg	FG-A	Pct	3FG-A	Pct	FT-A	Pct	OR-DR	Reb-Avg	PF-FO	Α	то	Blk	St	Pts-Avg
2006-07	23-0	141-6.1	9-17	.539	0-0	.000	7-16	.438	4-18	22-1.0	28-1	5	11	6	2	25-1.1
2007-08	3-0	16-5.3	0-4	.000	0-1	.000	0-0	.000	1-1	2-0.7	5-1	0	1	0	0	0-0.0
Career	26-0	157-6.0	9-21	.429	0-1	.000	7-16	.438	5-19	24-0.9	33-2	5	12	6	2	25-1.0

HESS' CAA STATISTICS

Season	G-GS	Min-Avg	FG-A	Pct	3FG-A	Pct	FT-A	Pct	OR-DR	Reb-Avg	PF-FO	Α	то	Blk	St	Pts-Avg
2006-07	13-0	74-5.7	4-5	.800	0-0	.000	0-1	.000	1-10	11-0.8	16-1	4	7	4	2	8-0.6
2007-08	0-0	0-0.0	0-0	.000	0-0	.000	0-0	.000	0-0	0-0.0	0-0	0	0	0	0	0-0.0
Career	13-0	74-5.7	4-5	.800	0-0	.000	0-1	.000	1-10	11-0.8	16-1	4	7	4	2	8-0.6

SINGLE-GAME HIGHS

4 at James Madison (2/7/07)

POINTS Season

Career

4 vs. UMBC (12/22/06) FIELD GOALS Season Career 2 at James Madison (2/7/07) FIELD GOAL ATTEMPTS 4 at N.C. State (11/15/07) Season 4 at N.C. State (11/15/07) Career 3-POINT FIELD GOALS Season Career None **3-POINT FIELD GOAL ATTEMPTS** Season 1 at N.C. State (11/15/07) Career 1 at N.C. State (11/15/07) **FREE THROWS** Season 2 vs. Hampton (12/28/06) Career 2 vs. UMBC (12/22/06) FREE THROW ATTEMPTS Season Career 4 vs. North Florida (12/8/06) 4 at Kansas State (11/11/06) REBOUNDS 2 at N.C. State (11/15/07) Season 3, four times, most recently Career vs. Drexel (2/14/07) Assists Season Career 1, five times, most recently vs. Drexel (2/14/07) STEALS Season Career 2 at Old Dominion (1/24/07) **BLOCKED SHOTS** Season Career 1, six times, most recently vs. Drexel (2/14/07)

MINUTES Season

12 at N.C. State (11/15/07) 15 at Old Dominion (1/24/07)



Fr. - G

- 6-4 - 190 - Brossard, Ouebec/Champlain St, Lambert

SINGLE-GAME HIGHS

POINTS Season Career

· Played three minutes in the Tribe's exhibition opener vs. St. Andrews Presbyterian • Played for head coach John Dangelas, regarded as one of the top coaches in Canada, at FIELD GOALS the College of Champlain St. Lambert in Montreal, Quebec, which is known for producing Season **Division I talent** Career · Rated the No. 5 2007 prospect in Canada by HoopstarsCanada.com · Earned MVP honors at the Hagen Tournament FIELD GOAL ATTEMPTS Season An excellent leaper, has won numerous dunk contests throughout his career, including Career the Q-Ball All-Star Classic dunk contest · Averaged 20 points per game at the Prep Canada Challenge against top teams from Toronto and Ottawa **3-POINT FIELD GOALS** • At the 2005-06 Canadian Colleges Athletic Association (CCAA) Nationals, helped his Season Career Champlain team to a bronze medal **3-POINT FIELD GOAL ATTEMPTS** Season Career **FREE THROWS** Season Career FREE THROW ATTEMPTS Season Career REBOUNDS Season Career Assists Season Career LAZARESCU'S 2007-08 GAME-BY-GAME STATISTICS **S**TEALS **Opp** at Georgetown at N.C. State at Wagner Min Pct 3FG-A Pct FT-A DNP Pct Tot PF Date O-D FG-A Α Season N10 N15 N20 DNP DNP Career N25 Houston Baptist BLOCKED SHOTS N28 D5 D7 at Richmond at VCU Season at North Florida Career D20 D22 D29 VMI Montreat MINUTES at Hampton D31 Fairfield Season J2 J5 Delaware Career at Old Dominion J9 J12 J16 James Madison at Georgia State Northeastern J19 J23 J26 Towson at Drexel Old Dominion at James Madison UNC Wilmington J30 F2 F6 Hofstra F0 F9 F13 F16 at Northeastern at UNCW at Towson Drexel at George Mason F20 F27 VCU M1 · Games started

LAZARESCU'S CAREER STATISTICS G-GS 3FG-A **OR-DR** PF-FO то Blk Season Min-Avg FG-A Pct Pct FT-A Pct Reb-Avg Α St Pts-Avg 2007-08 0-0 0-0.0 0-0 .000 0-0 .000 0-0 .000 0-0 0-0.0 0-0 0 0-0.0 0 0 0 0-0 0-0.0 .000 0-0 .000 0-0 0-0.0 0-0 0-0.0 Career 0-0 .000 0-0 0 0 0 0 LAZARESCU'S CAA STATISTICS Pct 3FG-A FT-A PF-FO то Blk Season G-GS Min-Avg FG-A Pct Pct OR-DR Reb-Avg Α St Pts-Avg 2007-08 0-0 0-0.0 0-0 .000 0-0 .000 0-0 .000 0-0 0-0.0 0-0 0 0 0-0.0 0 0 0-0 0-0.0 0-0 .000 0-0 .000 0-0 .000 0-0.0 0 0 0 0-0.0 0-0 0-0 0 Career

HOUSTON BAPTIST | NOV. 25, 2007 | WILLIAMSBURG, VA. | 2 PM

15

то в s Pts

ISCHNEIDER



So G - 6-3 - 175 - Phoenix, Ariz./Brophy Prep • Led W&M with a career-high 18 points, all in the second half, at Wagner (11/20/07), while	
• Led W&M with a career-high 18 points all in the second half at Wagner (11/20/07) while	Points Season 18 at Wagner (11/20/0
hitting on four 3-pointers for the second time this season	Career 18, three times, most recer 18 at Wagner (11/20/0
 Topped the Tribe in rebounding for the second straight game at N.C. State (11/15/07) with six boards and finished with nine points on a perfect 6-of-6 from the free throw line Led W&M in minutes (38), rebounds (7), assists (4), 3-point field goals (4) and steals (2) in the Tribe's game against No. 5 Georgetown (11/10/07) Finished with 14 points against the Hoyas 	FIELD GOALS Season 5 at Wagner (11/20/0 5 at Georgetown (11/10/0 Career 5, four times, most recer at Wagner (11/20/0
 CAA All-Rookie Selection in 2006-07 Broke out of a slump with 11 points, including back-to-back 3-pointers in the second half to extend the Tribe's lead to double digits at James Madison (2/7/07) Dished out five or more assists in a game on five occasions 	FIELD GOAL ATTEMPTSSeason12 at Georgetown (11/10/0Career14 at Kansas State (11/11/0
 Named CAA Rookie of the Week on two occasions (Nov. 13 and Jan. 8) Connected on a career-high tying four 3-point field goals, scoring 13 points and pulling down a team-high eight rebounds vs. Northeastern (1/6/07) Tallied 10 points to go along with four assists in his first career CAA road game at George Mason (1/3/07) 	3-POINT FIELD GOALS Season 4 at Wagner (11/20/0 4 at Georgetown (11/10/0 Career 4, four times, most recer at Wagner (11/20/0
 After missing three games with an injury returned to the floor, coming off the bench to lead W&M with 18 points, including four 3-point field goals against Towson (12/5/06) Led the Tribe in points (18), rebounds (9), assists (7), steals (4) and minutes played (38) at Kansas State (11/11/06) 	3-POINT FIELD GOAL ATTEMPTS Season 8 at Georgetown (11/10/0) Career 9 at Kansas State (11/11/0)
 Turned in an impressive performance in the Tribe's exhibition victory over Barton College with 14 points on 5-of-7 shooting to go along with team-highs in assists (7), rebounds (8) and steals (8) His eight steals would have established a Kaplan Arena and W&M school-record 	FREE THROWSSeason6 at N.C. State (11/15/0Career6 at N.C. State (11/15/06 at Hofstra (1/20/0
• Father, Jeff Schneider, played basketball at Virginia Tech and was drafted by the Houston Rockets in the fifth round of the 1982 NBA Draft	FREE THROW ATTEMPTSSeason6 at Wagner (11/20/06 at N.C. State (11/15/0Career7 at Hofstra (1/20/0
	7 at Kansas State (11/11/0
SCHNEIDER'S 2007-08 GAME-BY-GAME STATISTICS Date Opp Min FG-A Pct 3FG-A Pct FT-A Pct O-D Tot PF A TO B S Pts N10 • at Georgetown 38 5-12 4.17 4-8 500 0-0 .000 3.4 7 0 4 4 0 2 14 N15 • at N.C. State 34 1-5 .200 1-3 .333 6-6 1.000 4-2 6 0 1 2 0 2 9 N20 • at Wagner 32 5-9 .556 4-6 .667 0-3 3 4 3 3 0 0 18	
Date Opp Min FG-A Pct 3FG-A Pct FT-A Pct O-D Tot PF A TO B S Pts N10 • at Georgetown 38 5-12 .417 4-8 .500 0-0 .000 3-4 7 0 4 4 0 2 14 N15 • at N.C. State 34 1-5 .200 1-3 .333 6-6 1.000 4-2 6 0 1 2 0 2 9	7 at Kansas State (11/11/0 Reвоимов Season 7 at Georgetown (11/10/0
Date Opp Min FG-A Pct 3FG-A Pct FT-A PC O-D Tot PF A TO B S Pts N10 • at Georgetown 38 5-12 .417 4-8 .500 0-0 .000 3-4 7 0 4 4 0 2 14 N15 • at N.C. State 34 1-5 .200 1-3 .333 6-6 1.000 4-2 6 0 1 2 0 2 9 N20 • at Wagner 32 5-9 .556 4-6 .667 0-3 3 4 3 3 0 0 18 N25 Houston Baptist -556 4-6 .667 4-6 .667 0-3 3 4 3 3 0 0 18 N26 at Richmond - - - - - - - - -	7 at Kansas State (11/11/0 REBOUNDS Season 7 at Georgetown (11/10/0 Career 9 at Kansas State (11/11/0 Assists Season Season 4 at Georgetown (11/10/0 Career 7 at Kansas State (11/11/0 Steason 4 at Georgetown (11/10/0 Career 7 at Kansas State (11/11/0 Steason 2 at N.C. State (11/15/0 2 at Georgetown (11/10/0
Date Opp Min FG-A Pct 3FG-A Pct FT-A PCt O-D Tot PF A TO B S Pts N10 -at Georgetown 38 5-12 .417 4-8 .500 0-0 .000 3-4 7 0 4 4 0 2 14 N15 -at N.C. State 34 1-5 .200 1-3 .333 6-6 1.000 4-2 6 0 1 2 0 2 9 N20 -at Wagner 32 5-9 .556 4-6 .667 0-3 3 4 3 3 0 0 18 N25 Houston Baptist	7 at Kansas State (11/11/0 REBOUNDS Season 7 at Georgetown (11/10/0 Career 9 at Kansas State (11/11/0 Assists Season Season 4 at Georgetown (11/10/0 Career 7 at Kansas State (11/11/0 Steason 4 at Georgetown (11/10/0 Steason 2 at N.C. State (11/15/0

SCHNEIDED'S CADEED STATISTICS

LIL D .	SANEEN S	141311													
G-GS	Min-Avg	FG-A	Pct	3FG-A	Pct	FT-A	Pct	OR-DR	Reb-Avg	PF-FO	Α	то	Blk	St	Pts-Avg
26-24	786-30.2	60-186	.323	42-141	.298	49-73	.672	22-69	91-3.5	64-0	69	48	0	24	211-8.1
3-3	104-34.7	11-26	.423	9-17	.529	10-12	.833	7-9	16-5.3	4-0	8	9	0	4	41-13.7
29-27	890-30.7	71-212	.335	51-158	.323	59-85	.694	29-78	107-3.7	68-0	77	57	0	28	252-8.7
2	G-GS 6-24 3-3	G-GS Min-Avg 6-24 786-30.2 3-3 104-34.7	G-GS Min-Avg FG-A 66-24 786-30.2 60-186 3-3 104-34.7 11-26	6-24786-30.260-186.3233-3104-34.711-26.423	G-GS Min-Avg FG-A Pct 3FG-A 26-24 786-30.2 60-186 .323 42-141 3-3 104-34.7 11-26 .423 9-17	G-GS Min-Avg FG-A Pct 3FG-A Pct 26-24 786-30.2 60-186 .323 42-141 .298 3-3 104-34.7 11-26 .423 9-17 .529	G-GS Min-Avg FG-A Pct 3FG-A Pct FT-A 26-24 786-30.2 60-186 .323 42-141 .298 49-73 3-3 104-34.7 11-26 .423 9-17 .529 10-12	G-GS Min-Avg FG-A Pct 3FG-A Pct FT-A Pct 26-24 786-30.2 60-186 .323 42-141 .298 49-73 .672 3-3 104-34.7 11-26 .423 9-17 .529 10-12 .833	G-GS Min-Avg FG-A Pct 3FG-A Pct FT-A Pct OR-DR 26-24 786-30.2 60-186 .323 42-141 .298 49-73 .672 22-69 3-3 104-34.7 11-26 .423 9-17 .529 10-12 .833 7-9	G-GS Min-Avg FG-A Pct 3FG-A Pct FT-A Pct OR-DR Reb-Avg 26-24 786-30.2 60-186 .323 42-141 .298 49-73 .672 22-69 91-3.5 3-3 104-34.7 11-26 .423 9-17 .529 10-12 .833 7-9 16-5.3	G-GS Min-Avg FG-A Pct 3FG-A Pct FT-A Pct OR-DR Reb-Avg PF-FO 26-24 786-30.2 60-186 .323 42-141 .298 49-73 .672 22-69 91-3.5 64-0 3-3 104-34.7 11-26 .423 9-17 .529 10-12 .833 7-9 16-5.3 4-0	G-GS Min-Avg FG-A Pct 3FG-A Pct FT-A Pct OR-DR Reb-Avg PF-O A 26-24 786-30.2 60-186 .323 42-141 .298 49-73 .672 22-69 91-3.5 64-0 69 3-3 104-34.7 11-26 .423 9-17 .529 10-12 .833 7-9 16-5.3 4-0 8	G-GS Min-Avg FG-A Pct 3FG-A Pct FT-A Pct OR-DR Reb-Avg PF-FO A TO 16-24 786-30.2 60-186 .323 42-141 .298 49-73 .672 22-69 91-3.5 64-0 69 48 3-3 104-34.7 11-26 .423 9-17 .529 10-12 .833 7-9 16-5.3 4-0 8 9	G-GS Min-Avg FG-A Pct 3FG-A Pct FT-A Pct OR-DR Reb-Avg PF-FO A TO Blk 16-24 786-30.2 60-186 .323 42-141 .298 49-73 .672 22-69 91-3.5 64-0 69 48 0 3-3 104-34.7 11-26 .423 9-17 .529 10-12 .833 7-9 16-5.3 4-0 8 9 0	G-GS Min-Avg FG-A Pct 3FG-A Pct FT-A Pct OR-DR Reb-Avg PF-FO A TO Blk St 26-24 786-30.2 60-186 .323 42-141 .298 49-73 .672 22-69 91-3.5 64-0 69 48 0 24 3-3 104-34.7 11-26 .423 9-17 .529 10-12 .833 7-9 16-5.3 4-0 8 9 0 4

SCHNEIDER'S CAA STATISTICS

Season	G-GS	Min-Avg	FG-A	Pct	3FG-A	Pct	FT-A	Pct	OR-DR	Reb-Avg	PF-FO	Α	то	Blk	St	Pts-Avg
2006-07	17-15	521-30.6	41-126	.325	27-96	.281	29-43	.674	17-46	63-3.7	41-0	42	27	0	12	139-8.2
2007-08	0-0	0-0.0	0-0	.000	0-0	.000	0-0	.000	0-0	0-0.0	0-0	0	0	0	0	0-0.0
Career	17-15	521-30.6	41-126	.325	27-96	.281	29-43	.674	17-46	63-3.7	41-0	42	27	0	12	139-8.2

SINGLE-GAME HIGHS

	SINC	
e I	Р оімтя Season Career	18 at Wagner (11/20/07) 18, three times, most recent: 18 at Wagner (11/20/07)
)	FIELD GOALS Season Career	5 at Wagner (11/20/07) 5 at Georgetown (11/10/07) 5, four times, most recent: at Wagner (11/20/07)
f	FIELD GOAL A Season Career	Аттемртs 12 at Georgetown (11/10/07) 14 at Kansas State (11/11/06)
9	3-POINT FIEL Season Career	D GOALS 4 at Wagner (11/20/07) 4 at Georgetown (11/10/07) 4, four times, most recent:
ł		at Wagner (11/20/07) D GOAL ATTEMPTS
)	Season Career FREE THROW	8 at Georgetown (11/10/07) 9 at Kansas State (11/11/06) s
)	Season Career	6 at N.C. State (11/15/07) 6 at N.C. State (11/15/07) 6 at Hofstra (1/20/07)
ו	FREE THROW Season Career	Аттемртз 6 at Wagner (11/20/07) 6 at N.C. State (11/15/07) 7 at Hofstra (1/20/07) 7 at Kansas State (11/11/06)
	R EBOUNDS Season Career	7 at Georgetown (11/10/07) 9 at Kansas State (11/11/06)
	Assists Season Career	4 at Georgetown (11/10/07) 7 at Kansas State (11/11/06)
	Steals Season Career	2 at N.C. State (11/15/07) 2 at Georgetown (11/10/07) 4 at Kansas State (11/11/06)
	В LOCKED S H Season Career	отs None
	MINUTES Season Career	38 at Georgetown (11/10/07) 38 at Georgetown (11/10/07) 38 at Kansas State (11/11/06)

16

SINGLE-GAME HIGHS

Career2 aFIELD GOALS Season CareerFIELD GOAL ATTEMPTS SeasonSeason1 a3-POINT FIELD GOALS Season Career3-POINT FIELD GOAL ATT SeasonSeason1 aFREE THROWS SeasonSeason2 aFREE THROW ATTEMPTS SeasonSeason2 aREBOUNDS Season1 a thread	t Wagner (11/20/07) t Wagner (11/20/07) t Wagner (11/20/07) t Wagner (11/20/07)	<section-header><section-header><section-header><section-header></section-header></section-header></section-header></section-header>
	t Wagner (11/20/07) t Wagner (11/20/07)	Date Opp Min FG-A Pct 3FG-A Pct FT-A Pct O-D Tot PF A TO B S Pts N10 at Georgetown DNP DNP DNP 0

SEXTO	N'S CAI	REER STAT	FISTICS													
Season	G-GS	Min-Avg	FG-A	Pct	3FG-A	Pct	FT-A	Pct	OR-DR	Reb-Avg	PF-FO	Α	то	Blk	St	Pts-Avg
2007-08	2-0	15-7.5	0-1	.000	0-1	.000	2-3	.667	0-1	1-0.5	0-0	0	1	0	0	2-1.0
Career	2-0	15-7.5	0-1	.000	0-1	.000	2-3	.667	0-1	1-0.5	0-0	0	1	0	0	2-1.0
SEXTO	N'S CA	A STATIST	ICS													
Season	G-GS	Min-Avg	FG-A	Pct	3FG-A	Pct	FT-A	Pct	OR-DR	Reb-Avg	PF-FO	Α	то	Blk	St	Pts-Avg
2007-08	0-0	0-0.0	0-0	.000	0-0	.000	0-0	.000	0-0	0-0.0	0-0	0	0	0	0	0-0.0
Career	0-0	0-0.0	0-0	.000	0-0	.000	0-0	.000	0-0	0-0.0	0-0	0	0	0	0	0-0.0

17





- Led the Tribe bench in scoring and rebounding with five points and three boards against
- No. 5 Georgetown (11/10/07)
- Tribe's leading scorer in the exhibition win over St. Andrews, earning the start and scoring
- 15 points on 6-of-7 shooting and pulling down a team-high six rebounds
- Was a pefrect 2-of-2 from 3-point range against the Knights
- Scored seven or more points off the Tribe bench in 11 games last season
- Led the Tribe bench in scoring on 12 occasions and was the leading scorer off the bench averaging 5.5 points per game
- Despite only starting four games, has led the Tribe in rebounding on a team-high eight different occasions
- Scored nine points and pulled down a team-high six rebounds at Drexel (2/21/07)

• Pulled down five rebounds and notched a career-high three blocked shots against Drexel (2/14/07)

• Hit his second 3-pointer of the season at Hofstra on his way to eight points and a teamhigh six rebounds

• Turned a career effort at Delaware (1/13/07) with 16 points on 5-of-9 from the field and 6-of-6 from the free throw line, including a team-high nine rebounds

• Scored 12 points and pulled down a team high five rebounds in 23 minutes vs. VCU (1/10/07)

- Connected on first career 3-pointer at Georgia State (1/8/07)
- Came off the bench and scored 11 points on 4-of-5 shooting from the field to go along with four rebounds in the Tribe's win at George Mason (1/3/07)
- Had a trio of 3-point plays on the block vs. the Patriots

• Played for national power Oak Hill Academy in 2004-05, which ended the season ranked No. 1 in the nation in the USA Today Super 25 Boys' Basketball Rankings and finished the season with a record of 34-2

					2007-0											
Date		Min	FG-A	Pct			FT-A			Tot	PF	Α	то	в	s	Pts
	at Georgetown	17	2-6	.333	1-4	.250	0-0	.000	1-2	3	3	0	1	1	0	5
	at N.C. State	_					DNP			-						
	at Wagner	5	1-3	.333	0-0	.000	0-0	.000	1-1	2	0	0	0	0	1	2
	Houston Baptist															
	at Richmond															
	at VCU															
	at North Florida															
	VMI Montreat															
	at Hampton															
	Fairfield															
	Delaware															
	at Old Dominion															
	James Madison															
	at Georgia State															
	Northeastern															
J19	Towson															
	at Drexel															
	Old Dominion															
J30	at James Madiso	n														
F2	UNC Wilmington															
	Hofstra															
F9	at Northeastern															
-13	at UNCW															
	at Towson															
	Drexel															
F27	at George Masor	า														
M1	VCU															

SMITH'S CAREER STATISTICS

Season	G-GS	Min-Avg	FG-A	Pct	3FG-A	Pct	FT-A	Pct	OR-DR	Reb-Avg	PF-FO	Α	то	Blk	St	Pts-Avg
2005-06	27-3	252-9.3	23-51	.451	0-1	.000	23-35	.657	16-40	56-2.1	25-1	4	21	6	5	69-2.6
2006-07	30-4	442-14.7	61-116	.526	2-9	.222	41-59	.695	48-59	107-3.6	65-1	12	36	8	7	165-5.5
2007-08	2-0	22-11.0	3-9	.333	1-4	.250	0-0	.000	2-3	5-2.5	3-0	0	1	1	1	7-3.5
Career	59-7	716-12.1	87-176	.494	3-14	.214	64-94	.681	66-102	168-2.8	93-2	16	58	15	13	241-4.1

SMITH'S CAA STATISTICS

Season	G-GS	Min-Avg	FG-A	Pct	3FG-A	Pct	FT-A	Pct	OR-DR	Reb-Avg	PF-FO	Α	то	Blk	St	Pts-Avg
2005-06	17-1	160-9.4	14-29	.483	0-1	.000	13-20	.650	10-27	37-2.2	17-1	2	11	2	3	41-2.4
2006-07	18-2	260-14.4	33-63	.524	2-7	.286	29-37	.784	35-34	69-3.8	35-0	9	22	3	3	97-5.4
2007-08	0-0	0-0.0	0-0	.000	0-0	.000	0-0	.000	0-0	0-0.0	0-0	0	0	0	0	0-0.0
Career	35-3	420-12.0	47-92	.511	2-8	.250	42-57	.737	45-61	106-3.0	52-1	11	33	5	6	138-3.9



Ροιντς	
Season	5 at Georgetown (11/10/07)
Career	16 at Delaware (1/13/07)
	· · · · ·
FIELD GOALS	3
Season	2 at Georgetown (11/10/07)
Career	5 at Delaware (1/13/07)
Galool	
FIELD GOAL	
Season	6 at Georgetown (11/10/07)
Career	9 at Delaware (1/13/07)
Career	3 at Delaware (1/13/07)
3-POINT FIEL	D GOALS
Season	1 at Georgetown (11/10/07)
	1, three times, most recently:
Career	
	at Georgetown (11/10/07)
2 D	
	D GOAL ATTEMPTS
Season	4 at Georgetown (11/10/07)
Career	4 at Georgetown (11/10/07)
FREE THROW	'S
Season	
Career	6 at Delaware (1/13/07)
FREE THROW	ATTEMPTS
Season	
Career	6, four times, most recently
	vs. Georgia State (3/2/07)
REBOUNDS	
Season	3 at Georgetown (11/10/07)
Career	9 at Delaware (1/13/07)
Assists	
Season	
Career	2 vs. Old Dominion (2/24/07)
STEALS	
Season	1 at Wagner (11/20/07)
Season Career	1 at Wagner (11/20/07) 2 at Navy (11/28/06)
	2 at Navy (11/28/06)
	1 at Wagner (11/20/07) 2 at Navy (11/28/06) 2 at Towson (12/3/05)
Career	2 at Navy (11/28/06) 2 at Towson (12/3/05)
Career BLOCKED SH	2 at Navy (11/28/06) 2 at Towson (12/3/05)
Career ВLOCKED SH Season	2 at Navy (11/28/06) 2 at Towson (12/3/05) hors 1 at Georgetown (11/10/07)
Career BLOCKED SH	2 at Navy (11/28/06) 2 at Towson (12/3/05) hors 1 at Georgetown (11/10/07) 3, two times, most recently
Career ВLOCKED SH Season	2 at Navy (11/28/06) 2 at Towson (12/3/05) hors 1 at Georgetown (11/10/07)
Career BLOCKED SH Season Career	2 at Navy (11/28/06) 2 at Towson (12/3/05) hors 1 at Georgetown (11/10/07) 3, two times, most recently
Career BLOCKED SH Season Career MINUTES	2 at Navy (11/28/06) 2 at Towson (12/3/05) ors 1 at Georgetown (11/10/07) 3, two times, most recently vs. Drexel (2/14/07)
Career BLOCKED SH Season Career MINUTES Season	2 at Navy (11/28/06) 2 at Towson (12/3/05) ors 1 at Georgetown (11/10/07) 3, two times, most recently vs. Drexel (2/14/07) 17 at Georgetown (11/10/07)
Career BLOCKED SH Season Career MINUTES	2 at Navy (11/28/06) 2 at Towson (12/3/05) ors 1 at Georgetown (11/10/07) 3, two times, most recently vs. Drexel (2/14/07)
Career BLOCKED SH Season Career MINUTES Season	2 at Navy (11/28/06) 2 at Towson (12/3/05) ors 1 at Georgetown (11/10/07) 3, two times, most recently vs. Drexel (2/14/07) 17 at Georgetown (11/10/07)
Career BLOCKED SH Season Career MINUTES Season	2 at Navy (11/28/06) 2 at Towson (12/3/05) ors 1 at Georgetown (11/10/07) 3, two times, most recently vs. Drexel (2/14/07) 17 at Georgetown (11/10/07)
Career BLOCKED SH Season Career MINUTES Season	2 at Navy (11/28/06) 2 at Towson (12/3/05) ors 1 at Georgetown (11/10/07) 3, two times, most recently vs. Drexel (2/14/07) 17 at Georgetown (11/10/07)

2 PM

SINGLE-GAME HIGHS

Роімтs Season Career

FIELD GOALS Season Career FIELD GOAL ATTEMPTS Season Career 3B 3-POINT FIELD GOALS national teams Season Career **3-POINT FIELD GOAL ATTEMPTS** Season Career **FREE THROWS** Season Career FREE THROW ATTEMPTS Season Career REBOUNDS Season Career Assists Season Career **S**TEALS Season Career BLOCKED SHOTS Season Career MINUTES Season Career

SKADAYS CADEED STATISTICS

- Fr. G 6-1 195 Kolas, Norway/Norwegian College of Elite Sport
- Played in the Tribe's exhibition win over St. Andrews, scoring two points in two minutes
- A three-year co-captain at the Norwegian College of Elite Sport
- Played for BÆrums Verk in the Norwegian Junior National Team League
- \bullet Won back-to-back Norwegian National Junior Men's Championship with BÆrums Verk in 2005 and 2006
- Selected as the league's MVP in 2006
- \bullet Won the Norwegian 2nd division men's league and the U20 championship with Club 3B
- Averaged 16 points per game in the Norwegian Elite League (BLNO)

• A member of the Norwegian Senior National Team and has played on numerous youth national teams

HOUSTON BAPTIST | NOV. 25, 2007 | WILLIAMSBURG, VA. |

| 2 PM

19

	SKARA'S 2007-0	8 GAME-BY-GAME S	STATISTICS		
DateOppMinN10at GeorgetownN15at N.C. StateN20at WagnerN25Houston BaptistN28at RichmondD5at VCUD7at North FloridaD20VMID22MontreatD29at HamptonD31FairfieldJ2DelawareJ5at Old DominionJ9James MadisonJ12at Georgia StateJ16NortheasternJ19TowsonJ23at James MadisonJ24DelawareJ30at James MadisonJ25Old DominionJ30at James MadisonF2UNC WilmingtonF6HofstraF9at NortheasternF13at UNCWF16at TowsonF20DrexelF27at George MasonM1VCU• Games started	Min FG-A Pct 3FG-A town ate " "Baptist lorida lorida on minion adison a State ern nion Madison ington astern			то в	S Pts

JKAKA	S CAR	CER SIAII	21162													
Season	G-GS	Min-Avg	FG-A	Pct	3FG-A	Pct	FT-A	Pct	OR-DR	Reb-Avg	PF-FO	Α	то	Blk	St	Pts-Avg
2007-08	0-0	0-0.0	0-0	.000	0-0	.000	0-0	.000	0-0	0-0.0	0-0	0	0	0	0	0-0.0
Career	0-0	0-0.0	0-0	.000	0-0	.000	0-0	.000	0-0	0-0.0	0-0	0	0	0	0	0-0.0
SKARA	SKARA'S CAA STATISTICS															
Season	G-GS	Min-Avg	FG-A	Pct	3FG-A	Pct	FT-A	Pct	OR-DR	Reb-Avg	PF-FO	Α	то	Blk	St	Pts-Avg
2007-08	0-0	0-0.0	0-0	.000	0-0	.000	0-0	.000	0-0	0-0.0	0-0	0	0	0	0	0-0.0
Career	0-0	0-0.0	0-0	.000	0-0	.000	0-0	.000	0-0	0-0.0	0-0	0	0	0	0	0-0.0



Sr. - G - 6-2 - 190 - Overland Park, Kan./St. Thomas Aquinas



Season · Scored 14 points, all in the second half, while knocking down 5-of-10 from the floor and Career 3-of-7 from 3-point range at Wagner (11/20/07) to go along with three assists and two

- Led the Tribe in rebounding with seven to go along with eight points on a pair of 3-pointers against No. 5 Georgetown (11/10/07)
- Over the final 13 games of last season, shot 40.7 percent (35-of-86) from 3-point range Averaging 13.3 points over the Tribe's last nine games of 2007
- · Knocked down a pair of vital 3-pointers in the Tribe's furious comeback against Georgia State (3/2/07) in the CAA Tournament
- Scored 12 points, including three 3-point field goals against Drexel (2/14/07)
- Equaled his career high with 25 points on 9-of-14 shooting at UNCW (2/10/07), including 18 second-half points
- Knocked down the eventual game-winning jumper with 2:08 at UNCW
- Led W&M in scoring with a season-high 21 points on 8-of-11 shooting, including 5-of-6 from 3-point range against James Madison (1/31/07)
- The five 3-point field goals tied a career-high, marking the fifth time in his career he has connected on five treys in a game
- · Has knocked down four or more 3-pointers on 12 occasions

steals

2 PM

WILLIAMSBURG. VA.

- Shooting 51.9 percent (14-of-27) from 3-point range over the last six games
- Scored 11 of his team-high 14 points in the first half of the Tribe's win at George Mason
- (1/3/07), hitting on four 3-pointers for the second time this season
- Led W&M with 13 points and a career-high nine rebounds in the victory over North Florida (12/8/06)
- Notched his second career 20-plus point game with a season-high 21 at Georgia State (1/14/06), including five 3-point field goals
- Scored career-high 25 points, shooting 10-of-19 from the floor and 5-of-11 from the 3-point
- line in 41 minutes in double-overtime game against George Mason (2/12/05)

• Sc	ored career-ł in 41 minute	nigh	25 po	ints,	shooti	ng 10	-of-19								ne 3-	point	FREE TH Season
						0	0		0					,			Career
											TTO	~					REBOUN
Data	Орр	Min	FG-A	Pct	2007-0 3FG-A	Pct	FT-A	Pct	0-D	Tot	PF	>	то	в	s	Pts	Seasor
N10	• at Georgetown		3-11	.273	2-9	.222	0-0	.000	2-5	7	1	2	0	0	1	8	Career
N15	at N.C. State	32	2-9	.222	1-5	.200	1-2	.500	2-3	5	2	2	1	ŏ	ò	6	Career
N20	 at Wagner 	30	5-10	.500	3-7	429	1-2	.500	0-3	3	2 5	3	4	Ō	2	14	
N25	Houston Baptist																Assists
N28	at Richmond																Seasor
D5	at VCU																
D7 D20	at North Florida VMI																Career
D20	Montreat																
D29	at Hampton																STEALS
D31	Fairfield																Seasor
J2	Delaware																
J5	at Old Dominion																Career
J9	James Madison																
J12 J16	at Georgia State Northeastern																
J10 J19	Towson																_
J23	at Drexel																BLOCKE
J26	Old Dominion																Seasor
J30	at James Madiso	n															Career
F2	UNC Wilmington																Career
F6	Hofstra																
F9	at Northeastern																
F13	at UNCW																
F16 F20	at Towson Drexel																
F20 F27	at George Masor	h															Seasor
M1	VCU																Career
	nes started																

MANN'S CAREER STATISTICS

	S CAIL															
Season	G-GS	Min-Avg	FG-A	Pct	3FG-A	Pct	FT-A	Pct	OR-DR	Reb-Avg	PF-FO	Α	то	Blk	St	Pts-Avg_
2004-05	29-18	696-24.0	82-226	.363	37-121	.306	25-36	.694	10-58	68-2.3	37-0	76	67	3	25	226-7.8
2005-06	28-7	611-21.8	72-196	.367	51-124	.411	23-30	.767	7-56	63-2.3	46-0	46	31	0	21	218-7.8
2006-07	30-27	833-27.8	97-251	.386	54-167	.323	26-33	.788	12-89	101-3.4	49-2	63	45	2	20	274-9.1
2007-08	3-3	91-30.3	10-30	.333	6-21	.286	2-4	.500	4-11	15-5.0	8-1	7	4	0	3	28-9.3
Career	90-65	2231-24.8	261-703	.371	148-433	.342	76-103	.738	33-214	247-2.7	139-3	190	147	5	69	746-8.3

MANN'S CAA STATISTICS Pct G-GS FG-A 3FG-A OR-DR Reb-Avg PF-FO то Blk St Pts-Avg Season Min-Ava Pct FT-A Pct 2004-05 18-1 460-25.6 54-150 360 21-7 16-22 7-36 43-2.4 25-0 33 145-8.1 2005-06 18-3 365-20.3 45-124 363 34-81 420 16-22 727 4-29 33-1.8 26-0 26 18 0 8 140-7.8 54-3.0 2006-07 18-16 511-28.3 63-155 406 40-110 364 15-19 789 5-49 27-' 3 28 13 181-10.1 2007-08 000 0-0 000 0-0 0-0.0 0-0 0 - 0 00-0 0-0 0 0-0 0 - 0Ω n Ω 161-429 95-268 54-30 1315-24 4 466-8 6 Career 375 354 47-63 746 16-114 130-24 78-1 111 79 3 34

SINGLE-GAME HIGHS

POINTS

14 at Wagner (11/20/07) 25 at UNC Wilmington (2/10/07) 25 vs. George Mason (2/12/05)

FIELD GOALS

5 at Wagner (11/20/07) Season Career 10 vs. George Mason (2/12/05)

FIELD GOAL ATTEMPTS

11 at Georgetown (11/10/07) Season 19 vs. George Mason (2/12/05) Career

3-POINT FIELD GOALS

Season 3 at Wagner (11/20/07) 5, five times, most recently Career vs. James Madison (1/31/07)

3-POINT FIELD GOAL ATTEMPTS

Season	9 at Georgetown (11/10/07)
Career	11 vs. UNC Wilmington (2/3/07)
	11 vs. George Mason (2/12/05)

FREE THROWS

S

C

Season	1 at Wagner (11/20/07)
	1 at N.C. State (11/15/07)
Career	4, six times, most recently
	vs. North Florida (12/8/06)

FREE THROW ATTEMPTS

Season	2 at Wagner (11/20/07)
	2 at N.C. State (11/15/07)
Career	6 vs. Hampton (12/30/04)

REBOUNDS 7 at Georgetown (11/10/07) Season Career 9 vs. North Florida (12/8/06)

3 at Wagner (11/20/07) 6 vs. Towson (1/26/05)

2 at Wagner (11/20/07) 5 vs. Maine (11/18/05) 5 vs. Longwood (12/1/04)

BLOCKED SHOTS

1, five times, most recently

vs. Northeastern (1/6/07)

VINUTES

32 at N.C. State (11/15/07) Season

41 vs. George Mason (2/12/05) Career

SING	LE-GAME HIGHS
Points Season Career	None
FIELD GOALS Season Career	None
FIELD GOAL A Season Career	ттемртs 1 at Georgetown (11/10/07) I at James Madison (2/7/07)
3-Point Field Season Career	Goals
3-Point Field Season Career	Goal Attempts 1 at Georgetown (11/10/07) 1 at Georgetown (11/10/07)
Free Throws Season Career	None
FREE THROW A Season Career	Аттемртs 1 vs. Wagner (11/20/06)
Rевоиноs Season Career	1 at Georgetown (11/10/07) 1 at Georgetown (11/10/07) 1 vs. Wagner (11/20/06)
Assists Season Career	None
S teals Season Career	None
В LOCKED S HO Season Career	rs 1 vs. Wagner (11/20/06)
М імитеs Season Career	1 at N.C. State (11/15/07) 1 at Georgetown (11/10/07) 2 vs. Wagner (11/20/06)





- Played against No. 5 Georgetown (11/10/07) and pulled down a rebound
- · Saw eight minutes of action in the Tribe's exhibition win over St. Andrews
- Finished with two points, two rebounds, an assist, a blocked shot and a steal against the Knights
- Played in five games as a junior in 2006-07
- Saw the first action of his W&M career against Wagner (11/20/06) and finished with a rebound and a blocked shot
- Joined the Tribe as a walk-on prior to the 2006-07 season
- A three-year letterwinner as a point and shooting guard at Phoebus
- A 2004 Basketball Zooms Scholar-Athlete Award winner
- Was the Phoebus team captain in 2003-04
- · Lived and grew up in Italy

None	Date N10 N15 N20 N25 N28 D5	Opp at Georgetown at N.C. State at Wagner Houston Baptist at Richmond at VCU	 Min 1 1	BARNI FG-A 0-1 0-0 0-0	Pct .000 .000 .000	2007 3FG-A 0-1 0-0 0-0	Pct .000 .000	FT-A 0-0 0-0 0-0	BY-G <u>Pct</u> .000 .000 .000	AME S 0-D 0-1 0-0 0-0	TAT Tot 1 0 0	ISTI PF 0 0 0	CS 0 0 0	TO 0 0 0	B 0 0	S 0 0	Pts 0 0 0
None	D7 D20 D22 D29 D31 J2 J5	at North Florida VMI Montreat at Hampton Fairfield Delaware at Old Dominion															
Wagner (11/20/06)	J9 J12 J16	James Madison at Georgia State Northeastern															
.C. State (11/15/07)	J19 J23	Towson at Drexel															
orgetown (11/10/07) Wagner (11/20/06)	J26 J30 F2	Old Dominion at James Madisc UNC Wilmington															
	F6 F9	Hofstra at Northeastern															
	F13 F16 F20	at UNCW at Towson Drexel															
	F27 M1 • Gan	at George Masor VCU nes started	n														

BARNETT'S CAREER STATISTICS

Season	G-GS	Min-Avg	FG-A	Pct	3FG-A	Pct	FT-A	Pct	OR-DR	Reb-Avg	PF-FO	Α	то	Blk	St	Pts-Avg
2006-07	5-0	5-1.0	0-1	.000	0-0	.000	0-1	.000	0-1	1-0.2	1-0	0	2	1	0	0-0.0
2007-08	3-0	3-1.0	0-1	.000	0-1	.000	0-0	.000	0-1	1-0.3	0-0	0	0	0	0	0-0.0
Career	8-0	8-1.0	0-2	.000	0-1	.000	0-1	.000	0-2	2-0.3	1-0	0	2	1	0	0-0.0

BARNE	TT'S C/	AA STATIS	STICS													
Season	G-GS	Min-Avg	FG-A	Pct	3FG-A	Pct	FT-A	Pct	OR-DR	Reb-Avg	PF-FO	Α	то	Blk	St	Pts-Avg
2006-07	3-0	2-0.7	0-1	.000	0-0	.000	0-0	.000	0-0	0-0.0	0-0	0	2	0	0	0-0.0
2007-08	0-0	0-0.0	0-0	.000	0-0	.000	0-0	.000	0-0	0-0.0	0-0	0	0	0	0	0-0.0
Career	3-0	2-0.7	0-1	.000	0-0	.000	0-0	.000	0-0	0-0.0	0-0	0	2	0	0	0-0.0

HOUSTON BAPTIST | NOV. 25, 2007 | WILLIAMSBURG, VA. | | 2 PM

2

Sr. - G/F - 6-8 - 225 - Vilnius. Lithuania/The Miller School



Dichod out a	coroor high	covon	acciete	ot	Magnar	(11/20/07)	
Dished out a	career-nign	seven	assists	aı	vvagner	(11/20/07))

 Scored 16 points, all in the first half, to lead the Tribe in scoring against the No. 5 Hoyas (11/10/07)

· CAA All-Academic Second Team honoree last season

• His 40.4 percent (36-of-86) from 3-point range last season ranked eighth in W&M history

. Led W&M in scoring on 10 occasions, in rebounding on seven occasions and in assists on eight occasions in 2006-07

• Played a career-high 36 minutes in the CAA Tournament against Georgia State (3/2/07) and finished with 13 points to go along with five rebounds and career highs in steals (3) and blocked shots (2)

• Led the Tribe to a 60-47 win over Drexel with team-highs in 17 points and eight rebounds

• Scored a season-high 22 points on 8-of-17 from the field at VCU (1/29/07)

• Equalled a career-high with five assists to go along with a team-high 17 points vs. Georgia State (1/27/07)

• Tallied a team-high 17 points on 7-of-11 shooting against George Mason (1/16/07)

• Had an all-around game at George Mason (1/3/07), equalling a season-high with eight rebounds and tying a then career-high with five assists

• In a win over UMBC (12/22/06), led W&M for the fourth time on the year with 19 points and tied a career-high with two blocked shots

• Posted back-to-back 20-point games vs. Cornell (12/2/06) and Jacksonville State (12/1/06) to earn W&M Tip-Off Classic All-Tournament team honors

• Played for Lithuania in the Global Games over the summer of 2006 and helped his squad to a silver medal in the tournament

- CAA All-Rookie selection in 2004-05
- Tallied a career-high 23 points, along with five assists, at UNCW (2/9/04)

rat Georgetown 34 6-14 .429 1-7 .143 3-4 .750 1-1 2 3 3 2 0 • at N.C. State 29 5-15 .333 2-5 .400 0-2 .000 1-3 4 4 0 1 0	0 1 16	B 0 0
• at N.C. Štate 29 5-15 .333 2-5 .400 0-2 .000 1-3 4 4 0 1 0 • at Wagner 29 2-7 .286 1-4 .250 5-6 .833 1-2 3 4 7 2 0 Houston Baptist at Richmond at VCU at North Florida VMI Montreat at Hampton	0 0 12	0
+ at Wagner 29 2-7 .286 1-4 .250 5-6 .833 1-2 3 4 7 2 0 Houston Baptist at Richmond at VCU at North Florida VMI Montreat at Hampton	0 0 1: 0 0 10	0
Houston Baptist at Richmond at VCU at North Florida VMI Montreat at Hampton	0 0 10	
at Richmond at VCU at North Florida VMI Montreat at Hampton		0
at VCU at North Florida VMI Montreat at Hampton		
at North Florida VMI Montreat at Hampton		
VMI Montreat at Hampton		
Montreat at Hampton		
at Hampton		
Fairfield		
Delaware		
at Old Dominion		
James Madison		
at Georgia State Northeastern		
Towson at Drexel		
Old Dominion		
at James Madison		
UNC Wilmington		
Hofstra		
at Northeastern		
at UNCW		
a GNGW		
Drexel		
at George Mason		
VCU		
is started		

KISIELIUS' CAREER STATISTICS

Season	G-GS	Min-Avg	FG-A	Pct	3FG-A	Pct	FT-A	Pct	OR-DR	Reb-Avg	PF-FO	Α	то	Blk	St	Pts-Avg
2004-05	28-20	710-25.4	78-203	.384	19-63	.302	69-90	.767	22-65	87-3.1	55-3	53	60	4	14	244-8.7
2005-06	28-25	634-22.6	68-198	.343	12-60	.200	51-68	.750	30-67	97-3.5	53-2	41	64	1	14	199-7.1
2006-07	29-28	846-29.2	112-241	.465	36-89	.404	68-93	.731	36-73	111-3.8	66-1	67	69	13	18	328-11.3
2007-08	3-3	92-30.7	13-36	.361	4-16	.250	8-12	.667	3-6	9-3.0	11-0	10	5	0	1	38-12.7
Career	88-76	2282-25.9	265-664	.399	71-228	.311	196-263	.745	91-213	304-3.5	185-6	168	196	18	46	809-9.2

KISIELIUS' CAA STATISTICS

Season	G-GS	Min-Avg	FG-A	Pct	3FG-A	Pct	FT-A	Pct	OR-DR	Reb-Avg	PF-FO	Α	то	Blk	St	Pts-Avg
2004-05	18-14	504-28.0	57-145	.393	13-36	.361	54-69	.783	17-46	63-3.5	35-1	36	39	4	4	181-10.1
2005-06	18-15	390-21.7	40-125	.320	6-36	.167	31-40	.775	18-27	45-2.5	37-2	25	38	1	9	117-6.5
2006-07	17-17	476-28.0	60-152	.395	20-56	.357	27-37	.730	19-46	65-3.8	45-1	44	35	4	5	167-9.8
2007-08	0-0	0-0.0	0-0	.000	0-0	.000	0-0	.000	0-0	0-0.0	0-0	0	0	0	0	0-0.0
Career	53-46	1372-25.9	157-422	.372	39-128	.305	112-146	.767	54-119	173-3.3	117-4	105	112	9	18	465-8.8

SINGLE-GAME HIGHS

Pon

Se Ca

Se

Са

1113	
ason	16 at Georgetown (11/10/07)
reer	23 at UNC Wilmington (2/9/05)

FIELD GOALS	
Season	6 at Georgetown (11/10/07)
Career	8 at VCU (1/29/07)
	8 vs. Wagner (11/20/06)

FIELD GOAL ATTEMPTS

15 at N.C. State (11/15/07) Season 15 at N.C. State (11/15/07) Career 15 at UNC Wilmington (2/9/05)

3-POINT FIELD GOALS

ason	2 at N.C. State (11/15/07)
reer	3, six times, most recently
	vs. George Mason (1/16/07)

3-POINT FIELD GOAL ATTEMPTS

Season 7 at Georgetown (11/10/07) Career 8 at UNC Wilmington (2/9/05)

FREE THROWS

Career Assists Season

Career

5 at Wagner (11/20/07) Season Career 9 vs. Jacksonville State (12/1/06)

FREE THROW ATTEMPTS

Season 6 at Wagner (11/20/07) 12 vs. Hampton (12/28/06) Career 12 vs. Jacksonville State (12/1/06)

REBOUNDS	
Season	4 at N

4 at N.C. Sta	ate (11/15/07)
9 at UME	BC (12/17/05)

7 at Wagner (11/20/07)

7 at Wagner (11/20/07)

STEALS 1 at Georgetown (11/10/07) Season 3 vs. Georgia State (3/2/07) Career 3 vs. Wagner (11/20/06)

BLOCKED SHOTS

Season Career

2, five times, most recently vs. Georgia State (3/2/07)

MINUTES Season Career

34 at Georgetown (11/10/07) 36 vs. Georgia State (3/2/07)



2 PM

HOUSTON BAPTIST | NOV. 25, 2007 | WILLIAMSBURG, VA.

SINGLE-GAME HIGHS

POINTS

Season 7 at Wagner (11/20/07) 7 at N.C. State (11/15/07) Career 17 at James Madison (2/7/07)

FIELD GOALS

3 at N.C. State (11/15/07) Season Career 7 at James Madison (2/7/07)

FIELD GOAL ATTEMPTS

9 at N.C. State (11/15/07) Season 10 at James Madison (2/7/07) Career

3-POINT FIELD GOALS

Season	2 at Wagner (11/20/07)
Career	2 at Wagner (11/20/07)
	2 vs. Georgia State (1/27/07)

3-POINT FIELD GOAL ATTEMPTS

Season	3 at Wagner (11/20/07)
Career	3 at Wagner (11/20/07)

FREE THROWS

Season	1, three times, most recent:
	at Wagner (11/20/07)
Caroor	8 ve Jamos Madison (1/28/06)

FREE THROW ATTEMPT

Season	3 at Wagner (11/20/07)
	3 at Georgetown (11/10/07)
Career	11 vs. James Madison (1/28/06)

REBOUNDS

Season	4 at Wagner (11/20/07) 4 at N.C. State (11/15/07)
Career	8 vs. Richmond (12/31/06)
Assists Season Career	2 at Georgetown (11/10/07) 4, three times, most recently at Georgia State (1/8/07)
S TEALS Season Career	2 at Wagner (11/20/07) 2, five times, most recently at Wagner (11/20/07)
BLOCKED SH	IOTS
Season Career	2, four times, most recently vs. Drexel (2/14/07)
MINUTES Season Career	25 at Georgetown (11/10/07) 30 vs. Cornell (12/2/06)



- F - 6-9 - 235 - Houton, Texas/Westbury Christian

 Posted back-to-back 	games of s	seven	points	and	four	rebounds	against N.C.	State
(11/15/07) and Wagner	(11/20/07)							

· Connected on 2-of-3 from 3-point range at Wagner

• Saw 16 minutes of action in the exhibition against St. Andrews, finishing with two points, a rebound and a steal

• Turned in an impressive all-around effort with four points, seven rebounds and two blocks, but provided solid post defense against Drexel (2/14/07)

• Had a career-high at James Madison (2/7/07) with 17 points on 7-of-10 shooting, including a pair of dunks in the closing minutes

· Scored 12 points while connecting on two 3-point field goals against Georgia State (1/27/07)

 Connected on 3-pointer for the second straight game at Georgia State (1/8/07) finishing with five points and team-highs in rebounds (7) and assists (4)

• Tallied nine points, including his first career 3-point field goal vs. Northeastern (1/6/07) Led the Tribe with a career-high eight rebounds in the College's victory over Richmond (12/31/06)

• Tallied his fourth career double-digit performance with 10 points against North Florida to go along with a career-high two blocked shots

• Led the Tribe with six rebounds and four assists against Jacksonville State (12/1/06), both totals were career highs

 Started the Tribe's exhibition opening victory over Barton College, scoring seven points and pulling down two rebounds

• Had a career high 16 points on a perfect 4-of-4 from the field and 8-of-11 from the free throw line in an 86-68 victory over James Madison (1/28/06)

Helped Westbury Christian win three Texas Private School state championships

4 at Wagner (11/20/07)																	
at N.C. State (11/15/07)				CTET		2007-0	0 ~ 4	MED			• • • • • •	TTO	F				
s. Richmond (12/31/06)	Dete	0	Min	FG-A		3FG-A								то	в	~	Die
	N10	 Opp at Georgetown 	Min	г с-а 1-4	Pct .250	0-0	Pct .000	FT-A 1-3	Pct .333	О-D 0-1	Tot 1	PF 4	A 2	TO	B 0 0	S 0	Pts 3
	N15	 at N.C. State 	22	3-9	.333	0-0	.000	1-3	.500	2-2	4	5	1	2	ő	1	7
	N20	 at Wagner 	23	2-5	.400	2-3	.667	1-3	.333	3-1	4	ŏ	1	2 2 3	ŏ	2	7 7
Georgetown (11/10/07)	N25	Houston Baptist															
ee times, most recently	N28	at Richmond															
· · · · · ·	D5	at VCU															
Georgia State (1/8/07)	D7 D20	at North Florida VMI															
	D20	Montreat															
	D29	at Hampton															
2 at Wagner (11/20/07)	D31	Fairfield															
o (/	J2	Delaware															
ve times, most recently	J5 J9	at Old Dominion James Madison															
at Wagner (11/20/07)	J9 J12	at Georgia State															
	J16	Northeastern															
	J19	Towson															
	J23	at Drexel															
	J26	Old Dominion															
our times, most recently	J30 F2	at James Madiso UNC Wilmington															
vs. Drexel (2/14/07)	F6	Hofstra															
/	F9	at Northeastern															
	F13	at UNCW															
	F16	at Towson															
Georgetown (11/10/07)	F20	Drexel															
30 vs. Cornell (12/2/06)	F27 M1	at George Masor VCU	1														
(nes started															

STEIN'S CAREER STATISTICS

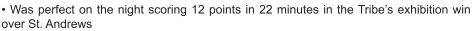
FINDS CAA STATISTICS

Season	G-GS	Min-Avg	FG-A	Pct	3FG-A	Pct	FT-A	Pct	OR-DR	Reb-Avg	PF-FO	Α	то	Blk	St	Pts-Avg
2005-06	25-3	371-14.8	41-71	.577	0-6	.000	19-32	.594	19-30	49-2.0	44-1	18	33	4	9	101-4.0
2006-07	30-26	634-21.1	68-119	.571	9-26	.346	26-45	.578	29-68	97-3.2	83-2	35	49	15	11	171-5.7
2007-08	3-3	70-23.3	6-18	.333	2-4	.500	3-8	.375	5-4	9-3.0	9-1	4	7	0	3	17-5.7
Career	58-32	1075-18.5	116-208	.558	11-36	.306	48-85	.565	53-102	155-2.7	132-4	55	87	19	23	289-5.0

SIEIN'S	CAA S		.2													
Season	G-GS	Min-Avg	FG-A	Pct	3FG-A	Pct	FT-A	Pct	OR-DR	Reb-Avg	PF-FO	Α	то	Blk	St	Pts-Avg
2005-06	17-1	270-15.9	28-51	.549	0-5	.000	18-30	.600	16-19	35-2.1	31-1	13	24	4	6	74-4.4
2006-07	18-17	394-21.9	47-86	.547	8-21	.381	12-19	.632	14-42	56-3.1	50-2	24	28	8	8	109-6.1
2007-08	0-0	0-0.0	0-0	.000	0-0	.000	0-0	.000	0-0	0-0.0	0-0	0	0	0	0	0-0.0
Career	35-18	664-19.0	75-137	.547	8-26	.308	30-49	.612	30-61	91-2.6	81-3	37	52	12	14	183-5.2

10USTON BAPTIST _ NOV. 25, 2007 | WILLIAMSBURG, VA. | 2 PM

Sr. - F - 6-7 - 210 - Naperville, Ill./Neugua Valley



• Connected on 4-of-4 from the field, 2-of-2 from 3-point range and 2-of-2 from the charity strip, while adding four rebounds

CAA All-Academic Second Team honoree in 2006-07

• A key reserve for the Tribe averaging 13.2 minutes and 3.5 points per game off the bench, shooting 32.8 percent from 3-point range

• Had a pair of backdoor lay ups for four points to go along with three rebounds, two assists and a steal against Drexel (2/14/07)

• Pulled down a career-high five rebounds at UNCW (2/10/07)

• Played 19 minutes at Georgia State (1/8/07) and scored five straight points to answer a Panther run, including an NBA 3-pointer as the shot clock expired

• Gave W&M its first lead at George Mason (1/3/07) with a 3-pointer from the right wing midway through the first half

• Connected on a pair of 3-pointers during a two-minute span late in the first half to give the Tribe a halftime lead against Hampton (12/28/06)

• In his second career start vs. Towson (12/5/06), scored a career-high 10 points, while connecting on 3-of-6 from 3-point range

• Started his first career game against Jacksonville State (12/1/06) and finished with two points, two rebounds and an assist

• Notched then-career highs in minutes (18), points (9) and 3-point field goals made (3) against Navy (11/28/06)

• Knocked down his lone 3-point field goal on the season on his way to scoring a then career-high five points at Old Dominion (2/9/06)

					'S 200											
		Min	FG-A		3FG-A	Pct	FT-A	Pct	O-D	Tot	PF	Α	то	в	s	Pts
N10	at Georgetown	14	1-4	.250	1-4	.250	0-0	.000	0-0	0	1	1	0	0	0	3
N15	at N.C. State	15	1-4	.250	0-1	.000	0-0	.000	0-3	3	0	0	1	0	1	2 2
N20	at Wagner	14	1-3	.333	0-1	.000	0-0	.000	0-0	0	2	2	1	0	0	2
N25	Houston Baptist															
V28	at Richmond															
D5	at VCU															
D7	at North Florida															
D20	VMI															
D22	Montreat															
D29	at Hampton															
D31	Fairfield															
J2	Delaware															
J5	at Old Dominion															
J9	James Madison															
J12	at Georgia State															
J16	Northeastern															
J19	Towson															
J23 J26	at Drexel Old Dominion															
J26 J30	at James Madiso															
	UNC Wilmington	11														
-2 -6	Hofstra															
F0 F9	at Northeastern															
=13	at UNCW															
=16	at Towson															
= 10	Drexel															
F27	at George Masor															
M1	VCU															

CARRABINE'S CAREER STATISTICS

		CANEEN.	, , , , , , , , , , , , , , , , , , , ,													
Season	G-GS	Min-Avg	FG-A	Pct	3FG-A	Pct	FT-A	Pct	OR-DR	Reb-Avg	PF-FO	Α	то	Blk	St	Pts-Avg
2004-05	15-0	75-5.0	6-16	.375	2-10	.200	1-2	.500	2-4	6-0.4	5-0	3	1	0	3	15-1.0
2005-06	8-0	30-3.8	3-11	.273	1-6	.167	2-3	.667	0-4	4-0.5	0-0	0	2	0	0	9-1.1
2006-07	30-2	396-13.2	36-94	.383	22-67	.328	12-23	.522	9-42	51-1.7	14-0	13	11	1	6	106-3.5
2007-08	3-0	43-14.3	3-11	.273	1-6	.167	0-0	.000	0-3	3-1.0	1-0	3	2	0	1	7-2.3
Career	56-2	554-9.9	48-132	.364	26-89	.292	15-28	.536	11-53	64-1.1	19-0	19	16	1	10	137-2.4

CARRABINE'S CAA STATISTICS Pct 3FG-A Pct FT-A Pct OR-DR Reb-Avg PF-FO TO Blk St Pts-Avg_ Season G-GS Min-Avg FG-A Δ 2004-05 52-5.8 .200 .200 9-0 4-9 .444 1-5 .500 6-0.7 4-0 0 10-1. 1-20 7-0 23-3.3 3-8 375 1-5 2-3 .667 0-1 1-0.1 0-0 0 0 0 9-1.3 2005-06 2006-0 18-1 261-14.5 21-59 300 9-18 12-40 .500 35-1.9 9-0 63-3 6-29 11 .000 2007-08 0-0 0-0.0 0-0 .000 0-0 0-0 .000 0-0 0-0.0 0-0 0 0 0-0.0 Career 34-1 336-9.9 28-76 .368 14-50 280 13-23 .565 8-34 42-1.2 13-0 11 82-2.4

SINGLE-GAME HIGHS

	Points
ion win	Season 3 at Georgetown (11/10/07) Career 10 vs. Towson (12/5/06)
charity	FIELD GOALSSeason1 at Georgetown (11/10/07)Career3 vs. Towson (12/5/06)2 at Nawy (14/22/02)
bench,	3 at Navy (11/28/06)
assists	FIELD GOAL ATTEMPTS Season 4 at N.C. State (11/15/07) 4 at Georgetown (11/10/07)
iswer a	Career 7 at Old Dominion (1/24/07) 7 at Navy (11/28/06)
ht wing	3-POINT FIELD GOALS Season 1 at Georgetown (11/10/07)
to give	Season 1 at Georgetown (11/10/07) Career 3 vs. Towson (12/5/06) 3 at Navy (11/28/06)
s, while	3-POINT FIELD GOAL ATTEMPTS
vith two	Season 4 at Georgetown (11/10/07) Career 7 at Navy (11/28/06)
ade (3)	Free Throws Season
a then	Career 3 vs. Old Dominion (2/24/07)
	Free Throw Attempts Season
	Career 4 vs. Old Dominion (2/24/07)
	REBOUNDS Season 3 at N.C. State (11/15/07) Career 5 at UNCW (2/10/07)
S Pts 0 3 1 2 0 2	Assists Season 2 at Wagner (11/20/07) Career 2, four times, most recently at Wagner (11/20/07)
	STEALSSeason1 at N.C. State (11/15/07)Career1, 10 times, most recently at N.C. State (11/15/07)
	BLOCKED SHOTS Season Career 1 vs. Northeastern (1/6/07)
	Мімитея Season 15 at N.C. State (11/15/07) Career 22 vs. Old Dominion (2/24/07)

SINGLE-GAME HIGHS

POINTS	
Season	18 at Wagner (11/20/07)

Career

Se

Ca

FIELD GOALS	
Season	6 at Wagner (11/20/07)
Career	6 at Wagner (11/20/07)

18 at Wagner (11/20/07)

FIELD GOAL ATTEMPTS

Season	8 at Wagner (11/20/07)
Career	10 vs. Wagner (11/20/06)

3-POINT FIELD GOALS

Season	4 at Wagner (11/20/07)
Career	4 at Wagner (11/20/07)

3-POINT FIELD GOAL ATTEMPTS

	O CAL MITTERIN TO
eason	5 at Wagner (11/20/07)
areer	5 at Wagner (11/20/07)
	5 vs. Wagner (11/20/06)

FREE THROWS Season

2 at Wagner (11/20/07) 2 at Wagner (11/20/07) Career 2 at Delaware (1/13/07)

FREE THROW ATTEMPTS

Season 2 at Wagner (11/20/07) Career 6 vs. Jacksonville State (12/1/06)

REBOUNDS

Career

Season Career	4 at Wagner (11/20/07) 4 at Wagner (11/20/07) 4 at Holy Cross (11/25/06)
Assists	
Season	1 at Wagner (11/20/07)
	1 at N.C. State (11/15/07)
Career	3 at Drexel (2/21/07)
•	
STEALS	
Season	1 at Wagner (11/20/07)
-	1 at Georgetown (11/10/07)
Career	2 at VCU (1/29/07)
BLOCKED SHO	
Season	1 at N.C. State (11/15/07)
Career	1, four times, most recently
	at N.C. State (11/15/07)
MINUTES	
Season	21 at Wagner (11/20/07)





• Had a career game against Wagner (11/20/07) with 18 points on 6-of-8 shooting from the floor to go along with four rebounds in 21 minutes of play

- Connected on 4-of-5 from 3-point range against Wagner
- Played 21 minutes and scored 13 points while pulling down four rebounds, including three offensive boards, in the Tribe's exhibition victory over St. Andrews
- Tallied five points, including a 3-pointer, to go along with a career and team-high three assists at Drexel (2/21/07)
- Came off the bench and scored four points with a blocked shot at Fairfield (2/17/07)
- Led the W&M bench in scoring with seven points on 3-of-4 shooting from the field to go along with a career-high two steals at VCU (1/29/07)
- Slammed a highlight reel two-handed dunk after driving the left baseline in the first half at Georgia State (1/8/07)
- Made first career start against Cornell (12/2/06)
- Scored his first collegiate points against Wagner (11/20/06) with 12 on 5-of-10 from the field
- · Pulled down three rebounds, all offensive, against the Seahawks
- · Played 12 minutes and finished with two points, three rebounds and a block against **Barton College**
- Named to the Washington Post First-Team All-Metro squad as a senior
- A First-Team D.C. Examiner and WCAC All-Conference selection
- Named the Virginia Independent Schools State Player of the Year in 2006
- Averaged 19.3 points, 8.6 rebounds, 2.0 assists and 2.0 blocks per game as a senior at Paul VI Catholic
- First W&M player from PVI since David Cully, who graduated from W&M in 1996 as the College's all-time blocked shots leader (248)

at holy Closs (11/25/06)																	
				SUMN	IER'S	2007	-08 G	AME-	BY-GA		ΤΑΤΙ	STI	CS				
1 at Wagner (11/20/07) at N.C. State (11/15/07) 3 at Drexel (2/21/07)	Date N10 N15 N20 N25 N28 D5	Opp at Georgetown at N.C. State at Wagner Houston Baptist at Richmond at VCU	Min 11 9 21	FG-A 1-1 1-1 6-8	Pct 1.000 1.000 .750	3FG-A 0-0 1-1 4-5	Pct .000 1.000 .800	FT-A 0-0 0-0		O-D 1-0 0-0 2-2	Tot 1 0 4	PF 0 1 0	A 0 1	TO 0 1	B 0 1 0	S 1 0 1	Pts 2 3 18
1 at Wagner (11/20/07) t Georgetown (11/10/07) 2 at VCU (1/29/07)	D7 D20 D22 D29 D31 J2 J5 J9	at North Florida VMI Montreat at Hampton Fairfield Delaware at Old Dominion James Madison															
at N.C. State (11/15/07) four times, most recently at N.C. State (11/15/07)	J12 J16 J19 J23 J26 J30 F2	at Georgia State Northeastern Towson at Drexel Old Dominion at James Madiso UNC Wilmington	on														
21 at Wagner (11/20/07) 21 at Wagner (11/20/07)	F6 F9 F13 F16 F20 F27 M1 • Gar	Hofstra at Northeastern at UNCW at Towson Drexel at George Mason VCU mes started	n														

SUMNE	R'S CA	REER STA	TISTICS													
Season	G-GS	Min-Avg	FG-A	Pct	3FG-A	Pct	FT-A	Pct	OR-DR	Reb-Avg	PF-FO	Α	то	Blk	St	Pts-Avg
2006-07	21-1	154-7.3	20-54	.370	3-17	.176	4-17	.235	12-7	19-0.9	4-0	6	14	3	6	47-2.2
2007-08	3-0	41-13.7	8-10	.800	5-6	.833	2-2	1.000	3-2	5-1.7	1-0	2	1	1	2	23-7.7
Career	24-1	195-8.1	28-64	.438	8-23	.348	6-19	.316	15-9	24-1.0	5-0	8	15	4	8	70-2.9

SUMNE	R'S CA	A STATIST	ICS													
Season	G-GS	Min-Avg	FG-A	Pct	3FG-A	Pct	FT-A	Pct	OR-DR	Reb-Avg	PF-FO	Α	то	Blk	St	Pts-Avg
2006-07	12-0	67-5.6	9-19	.474	1-5	.200	4-10	.400	4-5	9-0.8	2-0	4	9	0	4	23-1.9
2007-08	0-0	0-0.0	0-0	.000	0-0	.000	0-0	.000	0-0	0-0.0	0-0	0	0	0	0	0-0.0
Career	12-0	67-5.6	9-19	.474	1-5	.200	4-10	.400	4-5	9-0.8	2-0	4	9	0	4	23-1.9



Jr. - F - 6-9 - 235 - Stafford, Va./North Stafford



• Equaled his career-high in scoring each of the last two games, tallying eight points at N.C. State (11/15/07) and at Wagner (11/20/07)

- Blocked a career-high two shots at Wagner
- Pulled down five rebounds while dishing out two assists at N.C. State (11/15/07)
- Pulled down six rebounds in a start against No. 5 Georgetown (11/10/07)
- Started the Tribe's exhibition win over St. Andrews and finished with five points and four rebounds in 19 minutes
- Equalled his career high with eight points against Georgia State (1/27/07), including a thunderous baseline dunk
- Played a career-high 26 minutes and pulled down four rebounds at Old Dominion (1/24/07)
- · Had a career-high two blocked shots vs. Cornell (12/2/06)
- Started his first game of the season and second of his career at Navy (11/28/06)
- Turned in an all-around solid performance against Wagner (11/20/06) with seven points, five rebounds and a career-high three assists in 15 minutes off the bench
- Came off the bench in Tribe's exhibition win over Barton College, finishing with three
- points, three rebounds and two assists in 14 minutes of action
- Earned his first career start against Hofstra (2/20/06)
- In his first career game against Maine (11/18/05), knocked down a pair of 3-point field goals on his way to six points, four rebounds and two assists in 15 minutes
- Tallied a season-high eight points on 3-of-5 from the field to go along with a career-best seven rebounds against Delaware (2/15/06)
- Led the team in rebounding on three occasions, including back-to-back games with seven boards against Delaware (2/15/06) and four vs. Hofstra (2/20/06)
- Selected to the Virginia Group AAA All-State Second-Team by the Associated Press
- Set North Stafford High School's career scoring record with 1,464 points

Date	Орр М		DARNE FG-A	Pct		-08 G Pct	FT-A		AME S	Tot	ISTI PF	CS	то	в	s	Pts
N10	 at Georgetown 	29	1-3	.333	0-0	.000	0-0	.000	1-5	6	2	1	1	0	0	2
N15		32	3-8	.375	0-2	.000		1.000	3-2	5	2 5	2	0	1	0	8
N20		33	4-11	.364	0-3	.000	0-0	.000	2-1	3	5	2	2	0	0	8
N25	Houston Baptist															
N28	at Richmond															
D5	at VCU															
D7	at North Florida															
D20	VMI															
D22	Montreat															
D29	at Hampton															
D31	Fairfield															
J2	Delaware															
J5	at Old Dominion															
J9	James Madison															
J12	at Georgia State															
J16	Northeastern															
J19 J23	Towson															
J23 J26	at Drexel Old Dominion															
J26 J30	at James Madison															
-2	UNC Wilmington															
-2	Hofstra															
-9	at Northeastern															
-13	at UNCW															
-16	at Towson															
20	Drexel															
=27	at George Mason															
M1	VCU															

DARNELL'S CAREER STATISTICS

Season	G-GS	Min-Avg	FG-A	Pct	3FG-A	Pct	FT-A	Pct	OR-DR	Reb-Avg	PF-FO	Α	то	Blk	St	Pts-Avg
2005-06	21-1	237-11.3	23-60	.383	4-18	.222	5-8	.625	14-32	46-2.2	5-0	13	13	3	3	55-2.6
2006-07	28-2	292-10.4	20-52	.385	4-14	.286	8-18	.444	12-37	49-1.8	31-0	18	20	5	4	52-1.9
2007-08	3-3	96-32.0	8-22	.364	0-5	.000	2-2	1.000	6-8	14-4.7	9-1	5	3	3	0	18-6.0
Career	52-6	623-12.0	51-134	.381	8-37	.216	15-28	.536	32-77	109-2.1	43-1	36	35	11	7	125-2.4

DARNELL'S CAA STATISTICS

Season	G-GS	Min-Avg	FG-A	Pct	3FG-A	Pct	FT-A	Pct	OR-DR	Reb-Avg	PF-FO	Α	то	Blk	St	Pts-Avg
2005-06	15-1	174-11.6	16-47	.340	2-13	.154	5-8	.625	12-23	35-2.3	3-0	9	10	3	3	39-2.6
2006-07	16-0	167-10.4	11-30	.367	2-10	.200	7-14	.500	7-21	28-1.8	17-0	8	6	3	2	31-1.9
2007-08	0-0	0-0.0	0-0	.000	0-0	.000	0-0	.000	0-0	0-0.0	0-0	0	0	0	0	0-0.0
Career	31-1	344-11.1	27-77	.351	4-23	.174	12-22	.545	19-44	63-2.0	20-0	17	16	6	5	70-2.3

SING	LE-GAME HIGHS
POINTS	
Season	8 at Wagner (11/20/07)
Career	8 at N.C. State (11/15/07) 8, four times, most recently
Caleel	at Wagner (11/20/07)
	, , , , , , , , , , , , , , , , , , ,
FIELD GOALS Season	4 at Wagner (11/20/07)
Career	4 at Wagner (11/20/07)
FIELD GOAL A	аттемется 11 at Wagner (11/20/07)
Career	11 at Wagner (11/20/07)
3-POINT FIELD Season	GOALS
Career	2 vs. Maine (11/18/05)
	GOAL ATTEMPTS
Season Career	3 at Wagner (11/20/07) 3, three times, most recently
Garcer	at Wagner (11/20/07)
FREE THROWS Season	2 at N.C. State (11/15/07)
Career	2, four times, most recently
ourcor	at N.C. State (11/15/07)
	•
FREE THROW	Аттемртs 2 at N.C. State (11/15/07)
Career	2, 10 times, most recently
	at N.C. State (11/15/07)
REBOUNDS	
Season	6 at Georgetown (11/10/07)
Career	7 vs. Delaware (2/15/06)
Assists	
Season	2 at N.C. State (11/15/07)
Career	3, four times, most recently
	vs. Cornell (12/2/06)
STEALS	
Season	
Career	1, seven times, most recently
	at Drexel (2/21/07)
BLOCKED SHO	DTS
Season	2 at Wagner (11/20/07)
Career	2 at Wagner (11/20/07)
	2 vs. Cornell (12/2/06)
MINUTES	
Season	
	33 at Wagner (11/20/07) 33 at Wagner (11/20/07)

2 PM

SINGLE-GAME HIGHS

POINTS

Season

10 at Mississippi St. (2/14/07) Career 10, vs. Texas-Pan American (12/30/05)

FIELD GOALS

Season Career 4, vs. Texas-Pan Am. (12/30/05)

FIELD GOAL ATTEMPTS

Season 8 vs. Texas-Pan Am. (12/30/05) Career

3-POINT FIELD GOALS

Season 2, four times, most recent Career at Mississippi St. (2/14/07)

3-POINT FIELD GOAL ATTEMPTS

Season 4 at Mississippi St. (2/14/07) Career 4 vs. Western Illinois (1/1/06)

FREE THROWS

Season

Career

R S C

A S C

s S C

В S C

Μ S C

Season Career 3, five times, most recent vs. Tennessee (2/24/07)

FREE THROW ATTEMPTS

4, fivetimes, most recent vs. Tennessee (2/24/07)



Jr. - G - 6-1 - 186 - Jersey City, N.J./St. Anthonys

 Must sitout the 2007-08 season due to NCAA transfer rules and will be eligible to play for the Tribe during the 2008-09 season after spending his first two seasons at Arkansas • Helped the Razorbacks advance to the NCAA Tournament and produce a pair of 20-win seasons

• Finished with a career-high 10 points on 2-of-4 shooting from 3-point range to go along with three rebounds and three assists, while playing 25 minutes in a start against Mississippi State (2/14/07)

· Dished out four or more assists on five occasions, including five in victories over UMKC (12/2/06) and Oakland (12/14/06)

• In his collegiate debut against Portland State (11/18/05), scored seven points to go along with six assists and four rebounds

• Hit a halfcourt, bank shot at the halftime buzzer to give Arkansas a 39-36 lead against Texas Tech and the play was voted second on ESPN's "Plays of the Day" for Dec. 21

· Missed his senior season due to a broken bone in his right foot

 As a junior, led St. Anthony to a 30-0 record and a national ranking of No. 2 in the country by USAToday

• Averaged 15 points, eight assists and four steals per game under the direction of legendary high school coach Bob Hurley

· Garnered second-team all-state honors and first-team all-junior accolades that season • Prior to his injury, was rated the No. 128 player nationally by recruiting website Rivals. com

 Father, Bob McCurdy, played at Richmond and earned All-America honors, while leading the nation in scoring with 33 points per game in 1975

· Mother, Cindy, is a part of the well-known Shepherd family from Indiana, which includes her father (William) and brothers (Billy and Dave) are all in the Indiana High School Basketball Hall of Fame, and both Billy (1968) and Dave (1970) were named Indiana Mr. **Basketball**

REBOUND	S																	
Season	_																	
					4cCUR	DY'S	2007-	-08 G/	AME-I	BY-G/	AME S	STAT	ISTI	CS				
Career	4, three times, most recent	Date	Орр	Min	FG-A	Pct	3FG-A	Pct	FT-A	Pct	O-D	Tot	PF	A	то	в	s	Pts
	vs. Louisiana Tech (12/30/06)	N10	at Georgetown						DNP									
		N15	at N.C. State						DNP									
		N20	at Wagner						DNP									
Assists		N25	Houston Baptist															
Season		N28	at Richmond															
		D5	at VCU															
Career	6 vs. Portland St. (11/18/05)	D7	at North Florida															
	· , ,	D20	VMI															
-		D22	Montreat															
STEALS		D29	at Hampton															
Season	-	D31 J2	Fairfield Delaware															
Career	3 vs. Southern Illinois (11/23/06)	J2 J5	at Old Dominion															
Jareer	· · · · · · · · · · · · · · · · · · ·	J9	James Madison															
	3 vs. Western Illinois (1/1/06)	J12	at Georgia State															
		J16	Northeastern															
BLOCKED	Sucre	J19	Towson															
	SHOTS	J23	at Drexel															
Season	-	J26	Old Dominion															
Career	1 at Florida (1/9/07)	J30	at James Madis															
Jaroor	r at honda (horor)	F2	UNC Wilmingtor	1														
		F6	Hofstra															
MINUTES		F9	at Northeastern															
Season		F13 F16	at UNCW at Towson															
		F16	Drexel															
Career	25 at Mississippi St. (2/14/07)	F20	at George Maso	n														
		M1	VCU															
			nes started															

M c CUR	DY'S CA	AREER ST/	ATISTICS	5												
Season	G-GS	Min-Avg	FG-A	Pct	3FG-A	Pct	FT-A	Pct	OR-DR	Reb-Avg	PF-FO	Α	то	Blk	St	Pts-Avg
2005-06	30-0	232-7.7	18-56	.321	11-32	.344	7-10	.700	3-21	24-0.8	22-0	40	18	0	6	54-1.8
2006-07	31-6	288-9.3	12-41	.293	8-23	.348	22-29	.759	2-29	31-1.0	40-1	40	32	1	12	54-1.7
2007-08					Resh	nirt (Trar	isfer)									
Career	61-6	520-8.5	30-97	.309	19-55	.345	29-39	.744	5-50	55-0.9	62-1	80	50	1	18	108-1.8

IOUSTON BAPTIST

NON

. 25, 2007 | WILLIAMSBURG, VA.

| 2 PN

╞ Sr. - F - 6-6 - 225 - Burke, Va./Lake Brad



• Came off the bench with the Tribe frontline in foul trouble against N.C. State (11/15/07) · Saw four minutes of action in W&M's exhibition contest against St. Andrews and pulled down a rebound

 Equalled a career-high playing 18 minutes off the bench at James Madison and pulled down a season-high three rebounds

· Came off the bench and provided a spark in 11 minutes of action against UNC Wilmington (2/3/07)

· Equalled his career high against the Seahawks for four points on 2-of-2 shooting to go along with a blocked shot

• Capped the Tribe's 81-65 win over Georgia State (1/27/07) with a two-handed dunk

· Saw first action of the 2006-07 season against Wagner (11/20/06) and scored two points

· Walk on forward from Burke, Va.

• Appeared in nine games, averaging 0.3 points and 0.7 rebounds per game in 2005-06

• Notched a season-high two points in six minutes of action at Towson (12/3/05)

· Pulled down a season-high three rebounds in the season-opening victory over Maine (11/18/05)

• Played in 14 games and earned first career start against Hofstra (1/31/05) as a freshman

Scored a career-high four points against Longwood (12/1/04)

Pct 3FG-A Pct

0-0 .000

• Pulled down four rebounds, including three offensive, at UNC Greensboro (12/20/04)

STRATTON'S 2007-08 GAME-BY-GAME STATISTICS

FT-A DNP

0-0 DNP .000

Pct

O-D

0-0

Tot PF

> 0 0 0 0 0 0

то в s

Α

SINGLE-GAME HIGHS

POINTS Season 4 vs. UNC Wilmington (2/3/07) Career 4 vs. Longwood (12/1/04)

FIELD GOALS Season Career 2 vs. UNC Wilmington (2/3/07)

FIELD GOAL ATTEMPTS Season Career 3 at UNC Greensboro (12/20/04)

3-POINT FIELD GOALS Season Career

None

3-POINT FIELD GOAL ATTEMPTS Season Career 1 at George Mason (1/29/05)

FREE THROWS Season 2 vs. Longwood (12/1/04) Career

FREE THROW ATTEMPTS

Season Career 2 at UNC Wilmington (2/10/07) 2 vs. Hofstra (2/20/06)

REBOUNDS

Season Career 4 at UNC Greensboro (12/20/04)

Assists Season Career

Pts

0

1, four times, most recently at UNC Wilmington (2/10/07)

STEALS Season Career

1, four times, most recently at James Madison (2/7/07)

BLOCKED SHOTS

Season 1 vs. UNC Wilmington (2/3/07) Career 1 vs. Hofstra (2/20/06)

MINUTES

Season Career

5 at N.C. State (11/15/07) 18 at James Madison (2/7/07) 18 at Hofstra (1/31/05)

STRATTON'S CAREER STATISTICS

G-GS	Min-Avg	FG-A	Pct	3FG-A	Pct	FT-A	Pct	OR-DR	Reb-Avg	PF-FO	Α	то	Blk	St	Pts-Avg
14-1	82-5.9	5-9	.556	0-1	.000	2-2	1.000	7-7	14-1.0	6-0	2	5	0	1	12-0.9
9-0	24-2.7	1-3	.333	0-0	.000	1-2	.500	2-4	6-0.7	1-0	1	1	1	2	3-0.3
9-0	48-5.3	4-5	.800	0-0	.000	1-3	.333	1-3	4-0.4	5-0	1	3	1	1	9-1.0
1-0	5-5.0	0-0	.000	0-0	.000	0-0	.000	0-0	0-0.0	0-0	0	0	0	0	0-0.0
33-1	159-4.8	10-17	.588	0-1	.000	4-6	.667	10-14	24-0.7	14-0	4	9	2	4	24-0.7
	14-1 9-0 9-0 1-0	14-1 82-5.9 9-0 24-2.7 9-0 48-5.3 1-0 5-5.0	14-1 82-5.9 5-9 9-0 24-2.7 1-3 9-0 48-5.3 4-5 1-0 5-5.0 0-0	14-1 82-5.9 5-9 .556 9-0 24-2.7 1-3 .333 9-0 48-5.3 4-5 .800 1-0 5-5.0 0-0 .000	14-1 82-5.9 5-9 .556 0-1 9-0 24-2.7 1-3 .333 0-0 9-0 48-5.3 4-5 .800 0-0 1-0 5-5.0 0-0 .000 0-0	14-1 82-5.9 5-9 .556 0-1 .000 9-0 24-2.7 1-3 .333 0-0 .000 9-0 48-5.3 4-5 .800 0-0 .000 1-0 5-5.0 0-0 .000 0-0 .000	14-1 82-5.9 5-9 .556 0-1 .000 2-2 9-0 24-2.7 1-3 .333 0-0 .000 1-2 9-0 48-5.3 4-5 .800 0-0 .000 1-3 1-0 5-5.0 0-0 .000 0-0 .000 0-0	14-1 82-5.9 5-9 .556 0-1 .000 2-2 1.000 9-0 24-2.7 1-3 .333 0-0 .000 1-2 .500 9-0 48-5.3 4-5 .800 0-0 .000 1-3 .333 1-0 5-5.0 0-0 .000 0-0 .000 0-0 .000	14-1 82-5.9 5-9 .556 0-1 .000 2-2 1.000 7-7 9-0 24-2.7 1-3 .333 0-0 .000 1-2 .500 2-4 9-0 48-5.3 4-5 .800 0-0 .000 1-3 .333 1-3 1-0 5-5.0 0-0 .000 0-0 .000 0-0 .000 0-0	14-1 82-5.9 5-9 .556 0-1 .000 2-2 1.000 7-7 14-1.0 9-0 24-2.7 1-3 .333 0-0 .000 1-2 .500 2-4 6-0.7 9-0 48-5.3 4-5 .800 0-0 .000 1-3 .333 1-3 4-0.4 1-0 5-5.0 0-0 .000 0-0 .000 0-0 .000 0-0	14-1 82-5.9 5-9 .556 0-1 .000 2-2 1.000 7-7 14-1.0 6-0 9-0 24-2.7 1-3 .333 0-0 .000 1-2 .500 2-4 6-0.7 1-0 9-0 48-5.3 4-5 .800 0-0 .000 1-3 .333 1-3 4-0.4 5-0 1-0 5-5.0 0-0 .000 0-0 .000 0-0 0-0 0-0	14-1 82-5.9 5-9 .556 0-1 .000 2-2 1.000 7-7 14-1.0 6-0 2 9-0 24-2.7 1-3 .333 0-0 .000 1-2 .500 2-4 6-0.7 1-0 1 9-0 48-5.3 4-5 .800 0-0 .000 1-3 .333 1-3 4-0.4 5-0 1 1-0 5-5.0 0-0 .000 0-0 .000 0-0 .000 0-0 0	14-1 82-5.9 5-9 .556 0-1 .000 2-2 1.000 7-7 14-1.0 6-0 2 5 9-0 24-2.7 1-3 .333 0-0 .000 1-2 .500 2-4 6-0.7 1-0 1 1 9-0 48-5.3 4-5 .800 0-0 .000 1-3 .333 1-3 4-0.4 5-0 1 3 1-0 5-5.0 0-0 .000 0-0 .000 0-0 .000 0-0 0 0	14-1 82-5.9 5-9 .556 0-1 .000 2-2 1.000 7-7 14-1.0 6-0 2 5 0 9-0 24-2.7 1-3 .333 0-0 .000 1-2 .500 2-4 6-0.7 1-0 1 1 1 9-0 48-5.3 4-5 .800 0-0 .000 1-3 .333 1-3 4-0.4 5-0 1 3 1 1-0 5-5.0 0-0 .000 0-0 .000 0-0 .000 0-0 0 0 0	14-1 82-5.9 5-9 .556 0-1 .000 2-2 1.000 7-7 14-1.0 6-0 2 5 0 1 9-0 24-2.7 1-3 .333 0-0 .000 1-2 .500 2-4 6-0.7 1-0 1 1 1 2 9-0 48-5.3 4-5 .800 0-0 .000 1-3 .333 1-3 4-0.4 5-0 1 3 1 1 1-0 5-5.0 0-0 .000 0-0 .000 0-0 .000 0-0 0-0 0 0 0 0

STRATTON'S CAA STATISTICS

Season	G-GS	Min-Avg	FG-A	Pct	3FG-A	Pct	FT-A	Pct	OR-DR	Reb-Avg	PF-FO	Α	то	Blk	St	Pts-Avg
2004-05	7-1	51-7.3	2-3	.667	0-1	.000	0-0	.000	2-3	5-0.7	6-0	0	2	0	1	4-0.6
2005-06	8-0	18-2.3	1-2	.500	0-0	.000	1-2	.500	0-3	3-0.4	1-0	1	1	1	2	3-0.4
2006-07	6-0	41-6.8	3-4	.750	0-0	.000	1-3	.333	0-3	3-0.8	5-0	1	2	1	1	7-1.4
2007-08	0-0	0-0.0	0-0	.000	0-0	.000	0-0	.000	0-0	0-0.0	0-0	0	0	0	0	0-0.0
Career	21-1	110-5.2	6-9	.667	0-1	.000	2-5	.400	2-9	11-0.6	14-0	2	5	2	4	14-0.7



Date

N10

N15 N20 N25

N28 D5 D7

D20 D22 D29

D31 J2 J5

J9 J12 J16

J19 J23 J26

J30 F2 F6

F0 F9 F13 F16

F20 F27

M1

Opp at Georgetown

at N.C. State at Wagner Houston Baptist

at Richmond

at VCU at North Florida

VMI Montreat

at Hampton Fairfield

at Old Dominion

James Madison at Georgia State

Northeastern

Towson at Drexel Old Dominion

Hofstra

at Towson Drexel

VCU Games started

at James Madison UNC Wilmington

at Northeastern at UNCW

at George Mason

Delaware

Min

5

FG-A

0-0 .000

2 PM

State (11/15/07)

· A three-time all-conference player

led his team in rebounding with 10 • A McDonald's All-American nominee

minutes

Fr. - F - 6-9 - 210 - Holly Springs. N.C./Middle Creek

• Saw the first action of his W&M career, coming off the bench to play five minutes at N.C.

· Saw action in against St. Andrews and finished with three rebounds and an assist in five

• During his senior campaign, led Middle Creek to its first Tri-Eight Conference champion-

• Selected as a North Carolina All-Star for the 10th Annual Carolinas All-State Classic and

• As a senior, scored 17 points and pulled down 11 rebounds to help Middle Creek to a

ship and the school's first-ever 4-A state playoff appearance and victory

· Earned MVP honors at the 2006 North Carolina State Games Tournament

· Played AAU basketball for the Carolina Celtics and Garner Road in Raleigh

59-46 victory over Apex in the Tri-Eight Conference tournament • Scored a season-high 29 points against Panther Creek on Jan. 9

· Averaged 19 points and 12 rebounds as a junior.

SINGLE-GAME HIGHS

Роімтs Season Career

FIELD GOALS Season Career

FIELD GOAL ATTEMPTS Season Career

3-POINT FIELD GOALS Season Career

3-POINT FIELD GOAL ATTEMPTS Season Career

FREE THROWS Season Career

FREE THROW ATTEMPTS Season Career

REBOUNDS Season Career

Assists Season Career



KITTS'	CAREE	R STATIST	ICS													
Season	G-GS	Min-Avg	FG-A	Pct	3FG-A	Pct	FT-A	Pct	OR-DR	Reb-Avg	PF-FO	Α	то	Blk	St	Pts-Avg
2007-08	1-0	5-5.0	0-0	.000	0-0	.000	0-0	.000	0-0	0-0.0	0-0	0	0	0	0	0-0.0
Career	1-0	5-5.0	0-0	.000	0-0	.000	0-0	.000	0-0	0-0.0	0-0	0	0	0	0	0-0.0
KITTS'		FATISTICS														
Season	G-GS	Min-Avg	FG-A	Pct	3FG-A	Pct	FT-A	Pct	OR-DR	Reb-Avg	PF-FO	Α	то	Blk	St	Pts-Avg
2007-08	0-0	0-0.0	0-0	.000	0-0	.000	0-0	.000	0-0	0-0.0	0-0	0	0	0	0	0-0.0

HOUSTON BAPTIST | NOV. 25, 2007 | WILLIAMSBURG, VA. | 2 PM



GAME 3

GAME I #5/5 GEORGETOWN 68, W&M 53 NOVEMBER 10 2007

*****	-	GAME I #5/5 GEORGETOWN 68, W&M 53 NOVEMBER 10, 2007	GAME 3 WAGNER 88, W&M 81 NOVEMBER 20, 2007
	3-Pt. FG%	tot-fg $3-\mu$ returned returned <thr></thr> returned returned	W&Mfot-fg fg 3 -ptreburdsWfgfgafgfgaftftaofde totpftpatoblksmin15Stein, f25231ftftaofde totpftpatoblksmin15Stein, f252311407130222323Darnell, f41103002135822203311Mann, g51037120334107200292Schneider, g59464600000000222142Schneider, g594646000000002221414141414141414141414141613418330000000000000000000000001414141414141414
WILLIAMSBURG, VA. 2 PM		$ \begin{array}{c c c c c c c c c c c c c c c c c c c $	tot-fg fg3-pt fgreboundsWagnerfgfgfgafgfgafttoofdetotpftpatoblksmin15Ulrich, f35004632541004001925Vinson, f13170012364272213820Smith, g411241127921124013023Porter, g582510130553221103335Mundweiler, g36252602211020112712Harris000000000000012712Harris000000000000000112712Harris00000000000000000000000000000000000
M		Connell, William Bush, Ed Corbett Illiam & Mary-Team. Georgetown-Team	Officials: John Sweeney, Joseph Battiato, Andrew Maira Technical fouls: William & Mary-None. Wagner-Vinson, Durell. Attendance: 875
2007	Score by Periods William & Mary Georgetown	1st 2nd Total 30 23 53 35 33 68	Score by Periods 1st 2nd Total William & Mary 29 52 81 Wagner 31 57 88
NOV. 25, 3		GAME 2 #21/22 N.C. STATE 66, W&M 47 NOVEMBER 15, 2007	
HOUSTON BAPTIST NO	W&M 02 Schneider, g 11 Mann, g 13 Kisielius, g 15 Stein, f 23 Darnell, f 00 Hess 03 Sexton 12 Barnett 20 Carrabine 22 Sumner 25 Stratton 45 Kitts TEAM Totals	tot-fg 6g fg fg <th< td=""><td></td></th<>	
Ξ	TOTAL FG% 3-Pt. FG% F Throw %	1st Half: 7-23 30.4% 2nd Half: 9-32 28.1% Game: 29.1% 1st Half: 3-10 30.0% 2nd Half: 2-9 22.2% Game: 26.3% 1st Half: 9-10 90.0% 2nd Half: 1-5 20.0% Game: 66.7%	
	N.C. State 01 Hickson, c 04 Fells, g 11 Grant, f 12 Degand, g 33 Costner, f 02 Harris 10 Gonzalez 15 Ferguson 23 Smith 31 Horner 34 McCauley TEAM Totals	tot-fg 3-pt reburst st fg	
	TOTAL FG% 3-Pt. FG%	1st Half: 13-27 48.1% 2nd Half: 11-27 40.7% Game: 44.4% 1st Half: 3-12 25.0% 2nd Half: 2-12 16.7% Game: 20.8%	
	Technical fouls: Wi	1st Half: 10-14 71.4% 2nd Half: 3-4 75.0% Game: 72.2% or, Earl Walton, Mike Stuart Illiam & Mary-None. NC State-None.	
30	Attendance: 12549 Score by Periods William & Mary NC State	1st 2nd Total 26 21 47 39 27 66	

2006-07 William and Mary Basketball William and Mary Season Schedule/Results & Leaders (as of Nov 20, 2007) All games

RECORD: ALL GAMES CONFERENCE NON-CONFERENC		/ERALL)-3))-0))-3)	HO (0- (0- (0-	0) 0)		(0 (0	WAY -3) -0) -3)	NEUTRAL (0-0) (0-0) (0-0)	
DATE TIME	OPPONENT			SCORE		ATTEND	HIGH POINTS		HIGH REBOUNDS
11/10/07 12:00 pm	at Georgetown			53-68	L	11364	(16)Kisielius,	Laimis	(7)Mann, Nathan (7)Schneider, David
11/15/07 7:00 p.m.	at NC State			47-66	L	12549	(12)Kisielius,	Laimis	(6)Schneider, David
11/20/07 7:05 pm	at WAGNER			81-88	L	875	(18)Sumner, Da (18)Schneider,		(4)Sumner, Danny (4)Stein, Peter
* - Conference game									
ATTENDANCE S	SUMMARY	G/	AMES	T0	ГА	LS /	AVG/GAME		
HOME			0	-		0	0		
AWAY			3	24	478	88	8263		
NEUTRAL			Ō	_	_	0	0		
			3	24	47	88	8263		

2006-07 William and Mary Basketball William and Mary Combined Team Statistics (as of Nov 20, 2007) All games

RECORD: ALL GAMES CONFERENCE NON-CONFERENCE		OVERAL (0-3) (0-0) (0-3)	L	HOME (0-0) (0-0) (0-0)			AWAY (0-3) (0-0) (0-3)								
## Player GP-GS		-TOTAL -FGA Pct	3-PT 3FG-FGA		FT-FTA	Pct	REBO Off Def			PF	F0	A	T0	Blk Stl	Pts Avg
02 Schneider, David 3-3 13 Kisielius, Laimis 3-3 11 Mann, Nathan 3-3	104 34.7 11- 92 30.7 13- 91 30.3 10-	-36 .361 -30 .333	9-17 4-16 6-21	.529 .250 .286	10-12 8-12 2-4	.833 .667 .500	79 36 411	16 9 15	3.0 5.0	4 11 8	0 0 1	8 10 7	9 5 4	0 4 0 1 0 3	41 13.7 38 12.7 28 9.3
22 Sumner, Danny 3-0 23 Darnell, Chris 3-3 15 Stein, Peter 3-3 04 Smith, Alex 2-0	94 31.3 8- 70 23.3 6-	-10 .800 -22 .364 -18 .333 -9 .333	5-6 0-5 2-4 1-4	.833 .000 .500 .250	2-2 2-2 3-8 0-0	1.000 1.000 .375 .000	3 2 6 8 5 4 2 3	5 14 9 5	3.0	1 9 9 3	0 1 1 0	2 5 4 0	1 3 7 1	1 2 3 0 0 3 1 1	23 7.7 18 6.0 17 5.7 7 3.5
20 Carrabine, Kyle 3-0 03 Sexton, John 2-0 25 Stratton, Chris 1-0 45 Kitts, Marcus 1-0	43 14.3 3- 15 7.5 0- 5 5.0 0- 5 5.0 0-	000. 0	1-6 0-1 0-0 0-0	.167 .000 .000 .000	0-0 2-3 0-0 0-0	.000 .667 .000 .000	0 3 0 1 0 0 0 0	3 1 0 0	0.0	3 0 0 0	0 0 0 0	3 0 0 0	2 1 0 0	0 1 0 0 0 0 0 0	7 2.3 2 1.0 0 0.0 0 0.0
12 Barnett, Marcus 3-0 00 Hess, Steven 3-0 Team	2 0.7 0- 16 5.3 0-	-1 .000	0-1 0-1	.000 .000	0-0 0-0	.000	0 1 1 1 2 6	1 2	0.3	0 5 0	0 1	0 0	0 2 1	0 0 0	0 0.0 0 0.0 0 0.0
Total 3 Opponents 3		-168 .369 -159 .503	28-82 20-67	.341 .299	29-43 42-63	.674 .667	33 55 34 81		29.3 38.3	53 49	4 0	39 45	36 40	5 15 14 18	181 60.3 222 74.0
TEAM STATISTICS	W&M	OPP		DATE			PONENT						/L 	SCORE	ATTEND
SCORING Points per game Scoring margin FIELD GOALS-ATT	181 60.3 -13.7 62-168	222 74.0 - 80-159		11/1	0/07 5/07 0/07		eorgetown State GNER						L L L	53-68 47-66 81-88	11364 12549 875
Field goal pct 3 POINT FG-ATT 3-point FG pct	.369 28-82 .341	.503 20-67 .299													
3-pt FG made per game FREE THROWS-ATT Free throw pct REBOUNDS	9.3 29-43 .674 88	6.7 42-63 .667 115													
Rebounds per game Rebounding margin ASSISTS Assists per game	29.3 -9.0 39 13.0	38.3 - 45 15.0													
TURNOVERS Turnovers per game Turnover margin Assist/turnover ratio	36 12.0 +1.3 1.1	40 13.3 - 1.1													
STEALS Steals per game BLOCKS	15 5.0 5	18 6.0 14													
Blocks per game WINNING STREAK Home win streak ATTENDANCE	1.7 0 0 0	4.7 - - 24788													
Home games-Avg/Game Neutral site-Avg/Game	0-0	3-8263 0-0													
SCORE BY PERIODS:	1st 2nd	l Total													
William and Mary Opponents		5 - 181													

2006-07 William and Mary Basketball William and Mary Team Game-by-Game Comparison (as of Nov 20, 2007) All games

WAGNER	NC State	Georgetown	//	Opponent 1st
2/57	1/27	3/33	-/	2nd
81-88	47-66	53-68	/	Score
3	(19)	(15)	ł	Mar
26-57/32-57	16-55/24-54	20-56/24-48	/	Total FG
.456/.561	.291/.444	.357/.500	/	FG Pct
14-30/ 6-17 .	5-19/ 5-24 .	9-33/ 9-26 .		1st 2nd Score Mar Total FG FG Pct 3-Pointers 3FG Pct Free Throws
467/.353	263/.208	273/.346	/	3FG Pct
15-21/18-28	10-15/13-18	4-7 /11-17	/	Free Throws
.714/.643	.667/.722	.571/.647	/	FT Pct Rebounds Assist TOver Block Steal Fouls
25/38	33/42	30/35	/	Reboun
(13) 1	ම	5	:	ds A
9/20	7/13	3/12	-/	ssist
15/16	10/10	11/14	/	T 0ver
2/3	2/7	1/4	/	Block
6/7	4/4	5/7	/	Steal
20/18	19/17	1/4 5/7 14/14	/	Fouls

Note: Game totals are displayed in the format TEAM/OPPONENT for each category

2006-07 William and Mary Basketball William and Mary Team Game-by-Game (as of Nov 20, 2007) All games

TEAM STATISTICS

			TOTA	L	3-PTI	RS				REBO	UNDS-								
ate	Score	W/L	FG-FGA	Pct	3FG-FGA	Pct	FT-FTA	Pct	0ff	Def	Tot	Avg	PF	A	т0	B1k	St1	Pts-	Avg
1/10/07	53-68	L	20-56	.357	9-33	.273	4-7	.571	9	21	30	30.0	14	13	11	1	5	53	53.0
1/15/07	47-66	L	16-55	.291	5-19	.263	10-15	.667	14	19	33	31.5	19	7	10	2	4	47	50.0
1/20/07	81-88	L	26-57	.456	14-30	.467	15-21	.714	10	15	25	29.3	20	19	15	2	6	81	60.3
	 181		62-168	.369	28-82	.341	29-43	.674	33	55	88	29.3	53	39	36	5	15	181	60.3
	1/10/07 1/15/07 1/20/07	1/10/07 53-68 1/15/07 47-66	1/10/07 53-68 L 1/15/07 47-66 L 1/20/07 81-88 L	ate Score W/L FG-FGA 1/10/07 53-68 L 20-56 1/15/07 47-66 L 16-55 1/20/07 81-88 L 26-57	ate Score W/L FG-FGA Pct 1/10/07 53-68 L 20-56 .357 1/15/07 47-66 L 16-55 .291 1/20/07 81-88 L 26-57 .456	ate Score W/L FG-FGA Pct 3FG-FGA 1/10/07 53-68 L 20-56 .357 9-33 1/15/07 47-66 L 16-55 .291 5-19 1/20/07 81-88 L 26-57 .456 14-30	ate Score W/L FG-FGA Pct 3FG-FGA Pct 1/10/07 53-68 L 20-56 .357 9-33 .273 1/15/07 47-66 L 16-55 .291 5-19 .263 1/20/07 81-88 L 26-57 .456 14-30 .467	1/10/07 53-68 L 20-56 .357 9-33 .273 4-7 1/15/07 47-66 L 16-55 .291 5-19 .263 10-15 1/20/07 81-88 L 26-57 .456 14-30 .467 15-21	Ate Score W/L FG-FGA Pct 3FG-FGA Pct FT-FTA Pct 1/10/07 53-68 L 20-56 .357 9-33 .273 4-7 .571 1/15/07 47-66 L 16-55 .291 5-19 .263 10-15 .667 1/20/07 81-88 L 26-57 .456 14-30 .467 15-21 .714	Ate Score W/L FG-FGA Pct 3FG-FGA Pct FT-FTA Pct Off 1/10/07 53-68 L 20-56 .357 9-33 .273 4-7 .571 9 1/15/07 47-66 L 16-55 .291 5-19 .263 10-15 .667 14 1/20/07 81-88 L 26-57 .456 14-30 .467 15-21 .714 10	Ate Score W/L FG-FGA Pct 3FG-FGA Pct FT-FTA Pct Off Def 1/10/07 53-68 L 20-56 .357 9-33 .273 4-7 .571 9 21 1/15/07 47-66 L 16-55 .291 5-19 .263 10-15 .667 14 19 1/20/07 81-88 L 26-57 .456 14-30 .467 15-21 .714 10 15	Ate Score W/L FG-FGA Pct 3FG-FGA Pct FT-FTA Pct Off Def Tot 1/10/07 53-68 L 20-56 .357 9-33 .273 4-7 .571 9 21 30 1/15/07 47-66 L 16-55 .291 5-19 .263 10-15 .667 14 19 33 1/20/07 81-88 L 26-57 .456 14-30 .467 15-21 .714 10 15 25	Ate Score W/L FG-FGA Pct 3FG-FGA Pct FT-FTA Pct Off Def Tot Avg 1/10/07 53-68 L 20-56 .357 9-33 .273 4-7 .571 9 21 30 30.0 1/15/07 47-66 L 16-55 .291 5-19 .263 10-15 .667 14 19 33 31.5 1/20/07 81-88 L 26-57 .456 14-30 .467 15-21 .714 10 15 25 29.3	Ate Score W/L FG-FGA Pct 3FG-FGA Pct FT-FTA Pct Off Def Tot Avg PF 1/10/07 53-68 L 20-56 .357 9-33 .273 4-7 .571 9 21 30 30.0 14 1/15/07 47-66 L 16-55 .291 5-19 .263 10-15 .667 14 19 33 31.5 19 1/20/07 81-88 L 26-57 .456 14-30 .467 15-21 .714 10 15 25 29.3 20	Ate Score W/L FG-FGA Pct 3FG-FGA Pct FT-FTA Pct Off Def Tot Avg PF A 1/10/07 53-68 L 20-56 .357 9-33 .273 4-7 .571 9 21 30 30.0 14 13 1/15/07 47-66 L 16-55 .291 5-19 .263 10-15 .667 14 19 33 31.5 19 7 1/20/07 81-88 L 26-57 .456 14-30 .467 15-21 .714 10 15 25 29.3 20 19	Ate Score W/L FG-FGA Pct 3FG-FGA Pct FT-FTA Pct Off Def Tot Avg PF A TO 1/10/07 53-68 L 20-56 .357 9-33 .273 4-7 .571 9 21 30 30.0 14 13 11 1/15/07 47-66 L 16-55 .291 5-19 .263 10-15 .667 14 19 33 31.5 19 7 10 1/20/07 81-88 L 26-57 .456 14-30 .467 15-21 .714 10 15 25 29.3 20 19 15	Ate Score W/L FG-FGA Pct 3FG-FGA Pct FT-FTA Pct Off Def Tot Avg PF A TO Blk 1/10/07 53-68 L 20-56 .357 9-33 .273 4-7 .571 9 21 30 30.0 14 13 11 1 1/15/07 47-66 L 16-55 .291 5-19 .263 10-15 .667 14 19 33 31.5 19 7 10 2 1/20/07 81-88 L 26-57 .456 14-30 .467 15-21 .714 10 15 25 29.3 20 19 15 2	Ate Score W/L FG-FGA Pct 3FG-FGA Pct FT-FTA Pct Off Def Tot Avg PF A TO Blk St1 1/10/07 53-68 L 20-56 .357 9-33 .273 4-7 .571 9 21 30 30.0 14 13 11 1 5 1/15/07 47-66 L 16-55 .291 5-19 .263 10-15 .667 14 19 33 31.5 19 7 10 2 4 1/20/07 81-88 L 26-57 .456 14-30 .467 15-21 .714 10 15 25 29.3 20 19 15 2 6	Ate Score W/L FG-FGA Pct 3FG-FGA Pct FT-FTA Pct Off Def Tot Avg PF A TO Blk Stl Pts- 1/10/07 53-68 L 20-56 .357 9-33 .273 4-7 .571 9 21 30 30.0 14 13 11 1 5 53 1/15/07 47-66 L 16-55 .291 5-19 .263 10-15 .667 14 19 33 31.5 19 7 10 2 4 47 1/20/07 81-88 L 26-57 .456 14-30 .467 15-21 .714 10 15 25 29.3 20 19 15 2 6 81

Games played: 3 Points/game: 60.3 FG Pct: 36.9 3FG Pct: 34.1 FT Pct: 67.4 Rebounds/game: 29.3 Assists/game: 13.0 Turnovers/game: 12.0 Assist/turnover ratio: 1.1 Steals/game: 5.0 Blocks/game: 1.7

2006-07 William and Mary Basketball William and Mary Game-by-Game Points-Rebounds-Assists (as of Nov 20, 2007) All games

			00	2	3	4	11	12	13	15	20
Opponent	Date	Score	WL HESS,STEV	SCHNEIDER	SEXTON, JO	SMITH,ALE	MANN, NATH	BARNETT,M	KISIELIUS	STEIN, PET	CARRABINE
at Georgetown	11/10/07	53-68	L 0-0-0	14- 7- 4	DNP	5-3-0	8-7-2	0- 1- 0	16- 2- 3	3- 1- 2	3- 0- 1
at NC State	11/15/07	47-66	L 0-2-0	9-6-1	0- 1- 0	DNP	6-5-2	0- 0- 0	12- 4- 0	7-4-1	2-3-0
at WAGNER	11/20/07	81-88	L 0-0-0	18- 3- 3	2- 0- 0	2-2-0	14- 3- 3	0- 0- 0	10- 3- 7	7-4-1	2-0-2
			22	23	25	45					
Opponent	Date	Score	WL SUMNER,DA	DARNELL,C	STRATTON,	KITTS,MAR					
at Georgetown	11/10/07	53-68	L 2-1-0	2-6-1	DNP	DNP					
at NC State	11/15/07	47-66	L 3-0-1	8-5-2	0- 0- 0	0-0-0					
at WAGNER	11/20/07	81-88	L 18-4-1	8-3-2	DNP	DNP					

2006-07 William and Mary Basketball William and Mary Season Box - Average per 40 Minutes (as of Nov 20, 2007) All games

Total Opponents	12 Barnett, Marcus 20 Carrabine, Kyle 23 Darnell, Chris 00 Hess, Steven 13 Kisielius, Laimis 45 Kitts, Marcus 11 Mann, Nathan 02 Schneider, David 03 Sexton, John 04 Smith, Alex 15 Stein, Peter 25 Stratton, Chris 22 Sumner, Danny	## Player
40 40	40	Min
20.7 26.7	7.8 0.0 0.0 0.0 0.0 0.0 0.0 0.0 0.0 0.0 0	FGM
56.0 53.0	20.0 10.2 9.4 10.0 15.7 10.0 13.2 10.0 10.3 10.3	FGA
.369	. 000 . 273 . 364 . 361 . 333 . 423 . 333 . 423 . 333 . 333 . 333 . 333	Pct
9.3 6.7	0.0 0.0 0.0 0.0 0.0 0.0 0.0 1.7 1.8 1.8 1.1	3FGM
27.3	20.0 5.6 9.2 2.7 2.5 5.9 5.9	3FGA
.341 .299	. 000 . 000 . 250 . 226 . 286 . 200	Pct
9.7 14.0	2.0 2.0 2.0	FTM
14.3 21.0	0.0 0.0 0.0 0.0 0.0 0.0 0.0 0.0 0.0 0.0	FTA
.674 .667		Pct
11.0	0.0 0.0 0.0 0.0 2.5 2.7 2.9	OReb
18.3 27.0	20.0 2.8 2.8 2.8 2.8 2.5 2.5 2.5 2.5 2.5 2.5 2.5 2.5 2.5 2.5	DReb
29.3	20.0 5.0 5.1 5.1 5.1 5.1 5.1	TReb
17.7 16.3	12.28 0.0 1.5 0.0 1.5 1.5 1.5 1.5 1.5 1.5 1.5 1.5 1.5 1.5	PF
13.0 15.0	2.000.000000000000000000000000000000000	A
12.0 13.3	0.00 0.00	0T
1.08	0.00 0.00 0.00 0.00 0.00 0.00 0.00 0.0	A/TO
1.7 4.7	1.0	B1k
6. 0	0.0 0.0 0.0 0.0 0.0 0.0 0.0 0.0	St]
60.3 74.0	0.0 6.5 12.3 12.3 9.7 22.4	Pts

Note: All statistics are pro-rated based on an average per 40-minute game.

William and Mary - TEAM GAME HIGHS

POINTS	81	at WAGNER (11/20/07)
	53	at Georgetown (11/10/07)
	47	at NC State (11/15/07)
FIELD GOALS MADE	26	at WAGNER (11/20/07)
	20	at Georgetown (11/10/07)
FIELD GOAL ATTEMPTS	57	at WAGNER (11/20/07)
	56	at Georgetown (11/10/07)
FIELD GOAL PERCENTAGE	.456 (26-57)	at WAGNER (11/20/07)
	.357 (20-56)	
3 PT FIELD GOALS MADE	14	at WAGNER (11/20/07)
	9	at Georgetown (11/10/07)
3 PT FG ATTEMPTS	33	at Georgetown (11/10/07)
	30	at WAGNER (11/20/07)
3 PT FG PERCENTAGE		at WAGNER (11/20/07)
	• •	at Georgetown (11/10/07)
FREE THROWS MADE	15	at WAGNER (11/20/07)
	10	at NC State (11/15/07)
FREE THROW ATTEMPTS	21	at WAGNER (11/20/07)
	15	at NC State (11/15/07)
FREE THROW PERCENTAGE		at WAGNER (11/20/07)
		at NC State (11/15/07)
REBOUNDS	33	at NC State (11/15/07)
1007070	30	at Georgetown (11/10/07)
ASSISTS	19	at WAGNER (11/20/07)
CTEN C	13	at Georgetown (11/10/07)
STEALS	6	at WAGNER (11/20/07)
	5 2	at Georgetown (11/10/07)
BLOCKED SHOTS	2	at WAGNER (11/20/07)
TURNOVERS	15	at NC State (11/15/07)
	15	at WAGNER (11/20/07) at Georgetown (11/10/07)
FOULS	20	at WAGNER (11/20/07)
FUULJ	20 19	at NC State (11/15/07)
	13	at NC State (11/13/07)

Opponent - GAME HIGHS

POINTS	88	at WAGNER (11/20/07)
	68	at Georgetown (11/10/07)
	66	at NC State (11/15/07)
FIELD GOALS MADE	32	at WAGNER (11/20/07)
	24	at NC State (11/15/07)
	24	at Georgetown (11/10/07)
FIELD GOAL ATTEMPTS	57	at WAGNER (11/20/07)
	54	at NC State (11/15/07)
FIELD GOAL PERCENTAGE	.561 (32-57)	at WAGNER (11/20/07)
	.500 (24-48)	at Georgetown (11/10/07)
3 PT FIELD GOALS MADE	9	at Georgetown (11/10/07)
	6	at WAGNER (11/20/07)
3 PT FG ATTEMPTS	26	at Georgetown (11/10/07)
	24	at NC State (11/15/07)
3 PT FG PERCENTAGE	• •	at WAGNER (11/20/07)
	• •	at Georgetown (11/10/07)
FREE THROWS MADE	18	at WAGNER (11/20/07)
	13	at NC State (11/15/07)
FREE THROW ATTEMPTS	28	at WAGNER (11/20/07)
	18	at NC State (11/15/07)
FREE THROW PERCENTAGE		at NC State (11/15/07)
		at Georgetown (11/10/07)
REBOUNDS	42	at NC State (11/15/07)
	38	at WAGNER (11/20/07)
ASSISTS	20	at WAGNER (11/20/07)
	13	at NC State (11/15/07)
STEALS	7	at WAGNER (11/20/07)
	7	at Georgetown (11/10/07)
BLOCKED SHOTS	7	at NC State (11/15/07)
	4	at Georgetown (11/10/07)
TURNOVERS	16	at WAGNER (11/20/07)
	14	at Georgetown (11/10/07)
FOULS	18	at WAGNER (11/20/07)
	17	at NC State (11/15/07)

William and Mary - GAME LOWS

POINTS	47	at NC State (11/15/07)
	53	at Georgetown (11/10/07)
	81	at WAGNER (11/20/07)
FIELD GOALS MADE	16	at NC State (11/15/07)
	20	at Georgetown (11/10/07)
FIELD GOAL ATTEMPTS	55	at NC State (11/15/07)
	56	at Georgetown (11/10/07)
FIELD GOAL PERCENTAGE	.291 (16-55) at NC State (11/15/07)
	.357 (20-56)) at Georgetown (11/10/07)
3 PT FIELD GOALS MADE	5	at NC State (11/15/07)
	9	at Georgetown (11/10/07)
3 PT FG ATTEMPTS	19	at NC State (11/15/07)
	30	at WAGNER (11/20/07)
3 PT FG PERCENTAGE) at NC State (11/15/07)
) at Georgetown (11/10/07)
FREE THROWS MADE	4	at Georgetown (11/10/07)
	10	
FREE THROW ATTEMPTS	7	at Georgetown (11/10/07)
	15	at NC State (11/15/07)
FREE THROW PERCENTAGE) at Georgetown (11/10/07)
) at NC State (11/15/07)
REBOUNDS	25	at WAGNER (11/20/07)
	30	at Georgetown (11/10/07)
ASSISTS	7	at NC State (11/15/07)
675 M 6	13	at Georgetown (11/10/07)
STEALS	4	at NC State (11/15/07)
	5	at Georgetown (11/10/07)
BLOCKED SHOTS	1	at Georgetown (11/10/07)
	2 2	at NC State (11/15/07)
		at WAGNER (11/20/07)
TURNOVERS	10	at NC State (11/15/07)
FOULS	11	at Georgetown $(11/10/07)$
FUULS	14	at Georgetown $(11/10/07)$
	19	at NC State (11/15/07)

Opponent - GAME LOWS

POINTS	66	at NC State (11/15/07)
	68	at Georgetown (11/10/07)
	88	at WAGNER (11/20/07)
FIELD GOALS MADE	24	at Georgetown (11/10/07)
	24	at NC State (11/15/07)
FIELD GOAL ATTEMPTS	48	at Georgetown (11/10/07)
	54	at NC State (11/15/07)
FIELD GOAL PERCENTAGE	.444 (24-54)	at NC State (11/15/07)
	.500 (24-48)	at Georgetown (11/10/07)
3 PT FIELD GOALS MADE	5	at NC State (11/15/07)
	6	at WAGNER (11/20/07)
3 PT FG ATTEMPTS	17	at WAGNER (11/20/07)
	24	at NC State (11/15/07)
3 PT FG PERCENTAGE	• •	at NC State (11/15/07)
		at Georgetown (11/10/07)
FREE THROWS MADE	11	at Georgetown (11/10/07)
	13	at NC State (11/15/07)
FREE THROW ATTEMPTS	17	at Georgetown (11/10/07)
	18	at NC State (11/15/07)
FREE THROW PERCENTAGE		at WAGNER (11/20/07)
		at Georgetown (11/10/07)
REBOUNDS	35	at Georgetown (11/10/07)
	38	at WAGNER (11/20/07)
ASSISTS	12	at Georgetown (11/10/07)
	13	at NC State (11/15/07)
STEALS	4	at NC State (11/15/07)
	7	at Georgetown (11/10/07)
	7	at WAGNER (11/20/07)
BLOCKED SHOTS	3	at WAGNER (11/20/07)
	4	at Georgetown (11/10/07)
TURNOVERS	10	at NC State (11/15/07)
	14	at Georgetown (11/10/07)
FOULS	14	at Georgetown (11/10/07)
	17	at NC State (11/15/07)

William and Mary - INDIVIDUAL GAME HIGHS

POINTS	18 18 16 14	Sumner, Danny at WAGNER (11/20/07) Schneider, David at WAGNER (11/20/07) Kisielius, Laimis at Georgetown (11/10/07) Mann, Nathan at WAGNER (11/20/07)
	14	Schneider, David at Georgetown (11/10/07)
FIELD GOALS MADE	6	Sumner, Danny at WAGNER (11/20/07)
	ő	Kisielius, Laimis at Georgetown (11/10/07)
FIELD GOAL ATT	15	Kisielius, Laimis at NC State (11/15/07)
	14	Kisielius, Laimis at Georgetown (11/10/07)
FG PCT (min 5 made)	.750 (6-8)	Sumner, Danny at WAGNER (11/20/07)
	.556 (5-9)	Schneider, David at WAGNER (11/20/07)
3 PT FG MADE	4	Schneider, David at WAGNER (11/20/07)
	4	Sumner, Danny at WAGNER (11/20/07)
	4	Schneider, David at Georgetown (11/10/07)
3 PT FG ATTEMPTS	9	Mann, Nathan at Georgetown (11/10/07)
	8	Schneider, David at Georgetown (11/10/07)
3-PT FG PCT (min 2 made)		Sumner, Danny at WAGNER (11/20/07)
		Schneider, David at WAGNER (11/20/07) Stein, Peter at WAGNER (11/20/07)
FREE THROWS MADE	.007 (2-3)	Schneider, David at NC State (11/15/07)
FREE THROWS MADE	5	Kisielius, Laimis at WAGNER (11/20/07)
FREE THROW ATT	6	Schneider, David at WAGNER (11/20/07)
	6	Kisielius, Laimis at WAGNER (11/20/07)
	6	Schneider, David at NC State (11/15/07)
FT PCT (min 3 made)	1.000 (6-6)	Schneider, David at NC State (11/15/07)
		Kisielius, Laimis at WAGNER (11/20/07)
REBOUNDS	7	Mann, Nathan at Georgetown (11/10/07)
	7	Schneider, David at Georgetown (11/10/07)
ASSISTS	7	Kisielius, Laimis at WAGNER (11/20/07)
	4	Schneider, David at Georgetown (11/10/07)
STEALS	2	Stein, Peter at WAGNER (11/20/07)
	2	Mann, Nathan at WAGNER (11/20/07)
	2 2	Schneider, David at NC State (11/15/07)
BLOCKED SHOTS	2	Schneider, David at Georgetown (11/10/07) Darnell, Chris at WAGNER (11/20/07)
BLOCKED SHUTS	1	Sumner, Danny at NC State (11/15/07)
	1	Darnell, Chris at NC State (11/15/07)
	1	Smith, Alex at Georgetown (11/10/07)
TURNOVERS	4	Schneider, David at Georgetown (11/10/07)
	3	Schneider, David at WAGNER (11/20/07)
	3	Mann, Nathan at WAGNER (11/20/07)
	3	Stein, Peter at WAGNER (11/20/07)
FOULS	5	Mann, Nathan at WAGNER (11/20/07)
	5	Darnell, Chris at WAGNER (11/20/07)
	5	Stein, Peter at NC State (11/15/07)
	5	Hess, Steven at NC State (11/15/07)