

MBB CONTACT/ASSOCIATE SID: KRIS SEARS

PHONE: 757-221-3368

EMAIL: KASEAR@WM.EDU

2007-08 W&M Men's BASKETBALL SCHEDULE

Overall: 10-9 Home: 6-3 Away: 4-6 Conference: 6-3

NO DDEODVTEDIAN (

NOVEMBER

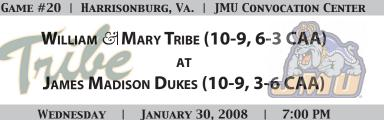
10	at No. 5/5 Georgetown ^	L, 53-68
15	at No. 21/22 N.C. State	L, 47-66
20	at Wagner	L, 81-88
25	HOUSTON BAPTIST	W, 79-70
28	at Richmond	L, 55-58
DEC	EMBER	
5	at Virginia Commonwealth *	L, 57-71
7	at North Florida	W, 68-45
20	VIRGINIA MILITARY INSTITUTE	L, 72-83
22	MONTREAT COLLEGE	W, 87-52
29		L, 63-70
31	FAIRFIELD	W, 71-50
JAN	UARY	
2	DELAWARE *	L, 51-58
5	at Old Dominion * CSN PLUS	W, 70-61
9	JAMES MADISON *	W, 69-66
12	at Georgia State *	W, 60-58
16	NORTHEASTERN *	W, 55-53
19	TOWSON * CSN-MA	W, 61-51
23	at Drexel *	W, 73-72 OT
26		L, 59-72
30	at James Madison *	7 PM
FEB	RUARY	
2		7 PM
6		7 PM
9	at Northeastern *	1 PM
13		7 PM
16	at Towson * CSN-MA	4 PM
	DREXEL *	7 PM
	O'REILLY ESPNU BRACKETBUSTER	
27	at George Mason * MASN	9 PM

MARCH

VIRGINIA COMMONWEALTH *	7 PM						
CAA Tournament First Round (Richmond, Va.)							
CAA Tournament Quarterfinals (Richmond, Va.)							
CAA Tournament Semifinals (Richmond, Va.)							
CAA Tournament Final (Richmond, Va.)							
 CAA Tournament Final (Richmond, Va.) * Colonial Athletic Association game CSN-MA - Comcast SportsNet Mid-Atlantic 							
	CAA Tournament First Round (Richmond, Va.) CAA Tournament Quarterfinals (Richmond, Va.) CAA Tournament Semifinals (Richmond, Va.) CAA Tournament Final (Richmond, Va.) onial Athletic Association game						

MASN - Mid-Atlantic Sports Network

Home Games are in BOLD CAPS and played at Kaplan Arena



W&M TRAVELS TO JAMES MADISON

The William and Mary men's basketball team will look to get back on the winning track when it travels to James Madison on Wednesday. Jan. 30. Tip-off is slated for 7 p.m. in Harrisonburg, Va., at the JMU Convocation Center. It will be the second meeting between the two squads this season as W&M notched a come-from-behind 69-66 win on Jan. 5.

The Tribe had its six-game winning streak snapped by Old Dominion, 72-59, on Jan. 26. W&M canned 10 3-point field goals against the Monarchs, and despite a 37-36 halftime advantage, the College could not overcome the rebounding and second-half shooting of ODU. Senior Laimis Kisielius earned CAA Player of the Week honors after tallying a career-high 26 points against the Monarchs. James Madison dropped its fourth straight game, 73-64, at Towson on Jan. 26.

Fans can catch the action over the Tribe Radio Network with Jay Colley, Bill McDonald and Charlie Woollum on the call. The broadcast will also be available over the Web at TribeAthletics.com. Live video for the W&M-JMU game will also be available at the Duke's Web site via the MadiZone. The cost for the live video and audio for Wednesday night's game is \$7.95. For more information visit JMUSports.com.

STORY LINES

- W&M has won seven straight against James Madison and is 8-2 against the Dukes under head coach Tony Shaver.

- Senior forward Laimis Kisielius is averaging 21 points per game over the Tribe last three games.

- Kisielius is only eight points shy of becoming the 29th player in W&M history to score 1,000 career points.

PROBABLE STARTING LINEUPS

WILLIAM AND MARY TRIBE CI./EI. PPG APG RPG Other Pos. No. Name Ht. Wt. G David Schneider 4.7 .846 FT% 175 So./So. 11.2 3.4 6-3 2 G Nathan Mann 3.2.394 3FG% 11 6-2 190 Sr./Sr. 9.1 2.2 G 22 Danny Sumner 6-7 205 So./So. 9.5 0.6 2.9 F 13 Laimis Kisielius 6-8 225 Sr./Sr. 12.3 2.3 3.7 F 15 Peter Stein 6-9 235 8.0 1.7 4.6 .550 FG% Jr./Jr. JAMES MADISON DUKES CI./EI. PPG APG RPG Other Pos. No. Name Ht. Wt. F 33 Juwann James 225 Jr./Jr. 12.6 0.9 5.9 .580 FG% 6-6 F 34 **Terrance** Carter 6-5 215 Sr./Sr. 14.4 2.1 7.4 F 55 Dazzmond Thornton 6-7 275 Jr./So. 55 01 26 5.5.361 3FG% G 10 Abdulai Jalloh 6-2 190 Sr./Jr. 14.6 2.9 G 51 Pierre Curtis 6-3 170 So./So. 11.1 4.3 2.9 1.4 SPG



Z

HARRISONBURG, VA. | 7:00

AT JAMES MADISON | JAN. 30, 2008 |

2007-08 W&M MEN'S BASKETBALL GAMES NOTES

SCOUTING JAMES MADISON

After opening the year with its best start since the 1986-86 season at 9-3, the Dukes have struggled as of late, dropping six of its last seven games. JMU downed UNCW, 93-74, following its loss to the Tribe on Jan. 12, but have since lost its last four contests. The losing streak started with a loss at Old Dominion (79-52), before falling at home to George Mason (96-75) and Delaware (66-65). Most recently, James Madison dropped a 73-64 decision at Towson on Jan. 26. JMU is 10-9 overall on the season and 3-6 in CAA player under the direction of fourth-year head coach Dean Keener.

In the loss at Towson, Juwann James paced the Dukes with 23 points on 9-of-15 shooting from the floor to go along with nine rebounds. St. Joseph's transfer Abdulai Jalloh chipped in a double-double with 13 points and 10 rebounds, while freshman Heiden Ratner round out the double digit scorers at 10. Towson shot 50 percent from the floor to outdistance the Dukes, but JMU held a 43-30 advantage on the glass, including 23 offensive rebounds.

When the Tribe and Dukes faced off in Williamsburg, Ratner and James led JMU in scoring with 14 points apiece. James added 11 rebounds for a double-double, while Jalloh and Terrance Carter each chipped in double digits with 13 and 10 points, respectively.

Jalloh tops the Dukes in scoring on the season with 14.6 points per game, followed by Carter at 14.4. Carter also tops the squad in rebounding at 7.4 per game. James and sophomore Pierre Curtis round out the double-digit scorers for JMU at 12.6 and 11.1 points, respectively. James shoots 58 percent from the floor and pulls down 5.9 rebounds per game.

James Madison is still the top scoring team in the CAA at 75.9 points per game, while also ranking among the leaders in field goal percentage (46.4 percent) and free throw percentage (73.1). On the flip side, the Dukes are among the worst in the league in field goal percentage defense (46.4 percent), 3-point field goal percentage defense (35.6 percent) and scoring defense (74.6 points per game).

W&M PLAYERS CAREER VS. JAMES MADISON

			W&M	PLA	AY ER	IS CA	KEE	:R V	5. JA	MES	S MA	DIS	O	N			
	Marcus B												-	-		~	-
	Date	Starts	Min 1	FG-A 0-1	Pct .000	3FG-A 0-0	Pct .000	FT-A 0-0	Pct .000	О-D 0-0	Tot 0	PF 0	A 0	TO 0	B 0	S 0	Pts 0
	2/7/07 Totals	1/0	1-1.0	0-1 0-1	0.000	0-0	.000	0-0	.000	0-0	0-0.0	0	0	0	0	0	0-0.0
	IUIdis	1/0	1-1.0	0-1	0.000	0-0	.000	0-0	.000	0-0	0-0.0	v	v	0	v	U	0-0.0
	Kyle Carı	rabine															
	Date	Starts	Min	FG-A	Pct	3FG-A	Pct	FT-A	Pct	O-D	Tot	PF	Ā	то	В	S	Pts
	2/16/05		2	0-1	.000	0-1	.000	0-0	.000	0-1	1	0	0	0	0	0	0
	3/4/05		2	0-0	.000	0-0	.000	0-0	.000	0-0	0	0	0	0	0	0	0
	1/28/06		0	0-0	.000	0-0	.000	0-0	.000	0-0	0	0	0	0	0	0	0
	1/31/07		9	0-1	.000	0-1	.000	0-0	.000	0-2	2	0	0	0	0	0	0
-	2/7/07		5	0-0	.000	0-0	.000	0-0	.000	0-0	0	0	1	0	0	0	0
	1/9/08		4	0-0	.000	0-0	.000	0-0	.000	0-0	0	1	0	0	0	0	0
	Totals	6/0	22-3.7	0-2	.000	0-2	.000	0-0	.000	0-3	3-0.5	1	1	0	0	0	0-0.0
	Chris Dai	rnoll															
	Date	Starts	Min	FG-A	Pct	3FG-A	Pct	FT-A	Pct	O-D	Tot	PF	Ā	то	в	s	Pts
	1/28/06	Sturts	3	2-3	.667	0-0	.000	0-0	.000	1-0	1	0	0	1	0	0	4
	2/11/06		3	0-1	.000	0-1	.000	0-0	.000	1-0	1	õ	õ	ō	õ	õ	Ō
	1/31/07		6	0-0	.000	0-0	.000	0-0	.000	1-0	1	2	ŏ	ĩ	õ	ŏ	ŏ
	2/7/07		1	0-0	.000	0-0	.000	0-0	.000	0-0	ō	õ	ŏ	ō	õ	ŏ	õ
	1/9/08	*	29	1-5	.200	0-3	.000	4-4	1.000	2-2	4	ĩ	3	4	õ	ŏ	6
	Totals	5/1	42-8.4	3-9	.333	0-4	.000	4-4	1.000	5-2	7-1.4	3	3	6	ŏ		10-2.0
	Steven He												_		_	-	-
	Date	Starts	Min	FG-A	Pct	3FG-A	Pct	FT-A	Pct	O-D	Tot	PF	A	TO	B	S	Pts
	1/31/07		3	1-1	1.000	0-0	.000	0-0	.000	0-0	0	0	0	1	0	0	2
	2/7/07		14	2-2	1.000	0-0	.000	0-0	.000	1-0	1	3	1	0	1	0	4
	1/9/08	a (a	21	3-3	1.000	0-0	.000	0-1	.000	0-3	3	2 5	0	3	0	1	6
	Totals	3/0	38-12.7	6-6	1.000	0-0	.000	0-1	.000	1-3	4-1.3	5	1	4	1	1	12-4.0
	Laimis K	isielius															
	Date	Starts	Min	FG-A	Pct	3FG-A	Pct	FT-A	Pct	O-D	Tot	PF	Ā	то	в	S	Pts
	1/12/05		30	1-4	.250	0-1	.000	2-2	1.000	0-2	2	1	2	3	0	0	4
	2/16/05	*	26	2-3	.400	0-1	.000	8-11	.727	2-4	6	1	2	2	0	0	12
•	3/4/05	*	5	0-1	.000	0-1	.000	0-0	.000	0-0	0	1	0	1	0	0	0
	1/28/06	*	17	0-2	.000	0-1	.000	4-4	1.000	0-2	2	1	1	2	0	1	4
1	2/11/06	*	25	4-11	.364	0-1	.000	2-2	1.000	3-2	5	5	1	2	0	1	10
i -	1/31/07	*	30	4-10	.400	2-4	.500	3-5	.600	2-2	4	2	2	2	1	1	13
	2/7/07	*	20	1-4	.250	0-1	.000	0-0	.000	0-1	1	4	2	0	0	0	2
	Totals	7/6	153-21.9	12-35	.343	2-10	.200	19-24	.792	7-13	20-2.9	15	10	12	1	3	45-6.4
	Nathan M	Iann															
	Date	Starts	Min	FG-A	Pct	3FG-A	Pct	FT-A	Pct	O-D	Tot	PF	Ā	то	В	S	Pts
	1/12/05	*	18	1-7	.143	0-2	.000	0-0	.000	2-1	3	2	1	1	0	0	2
	2/16/05	*	31	2-9	.222	1-5	.200	3-3	1.000	2-2	4	2	2	3	Ō	2	8
	3/4/05	*	30	2-11	.182	1-4	.250	0-0	.000	1-4	5	1	4	3	ī	1	5
	1/28/06		24	0-2	.000	0-1	.000	4-4	1.000	0-3	3	0	5	õ	0	0	4
	2/11/06		20	2-7	.286	1-4	.250	0-4	.000	0-4	4	ī	ī	ī	õ	ĩ	5
	1/31/07	*	33	8-11	.727	5-6	.833	0-0	.000	0-2	2	î	2	2	õ	Ô	21
	2/7/07	*	31	5-11	.455	3-8	.375	1-2	.500	1-5	6	Ô	3	ī	õ	2	14
	1/9/08	*	35	5-7	.714	4-6	.667	5-6	.833	0-2	2	2	2	4	õ	ī	18
	Totals	8/6	222-27.8	25-65	.385	15-36	.417	13-19	.684	6-23	29-3.6	9	20	15	ĭ		87-10.9
												-			-		

MEDIA INFORMATION

WILLIAM AND MARY SPORTS INFORMATION Kris Sears, Assoc. Director (MBB Contact) Office: (757) 221-3368 Cell: (765) 860-1205 E-mail: kasear@wm.edu Fax: (757) 221-3412 Website: www.TribeAthletics.com

CAA TELEPHONIC PRESS CONFERENCES

Members of the media are invited to participate in the CAA weekly telephonic press conference series. The first call will occur on January 8 and run each Tuesday morning through March 4. CAA coaches will be available to answer questions beginning at 10:00 a.m. The phone number to take part in the call is 866-809-6768. Members of the media should contact Rob Washburn (804-754-1616 x19) at the CAA office with any questions. Comments from the call will also be available on the web at www.caasports. com on Tuesday afternoons.

10:00 am 10:10 am	Tom Pecora (Hofstra) Bill Coen (Northeastern)
10:10 am	Anthony Grant (VCU)
10:30 am	Blaine Taylor (Old Dominion)
10:40 am	Tony Shaver (W&M)
10:50 am	Benny Moss (UNCW)
11:00 am	Dean Keener (James Madison)
11:10 am	Jim Larranaga (George Mason)
11:20 am	Pat Kennedy (Towson)
11:30 am	Monte' Ross (Delaware)
11:40 am	Bruiser Flint (Drexel)
11:50 am	Rod Barnes (Georgia State)
Noon	Selected CAA Women's Coaches

WILLIAM AND MARY RADIO NETWORK

Teaming up once again to call all the action of Tribe basketball over the airwaves will be Jay Colley, Charlie Woollum and Bill Mc-Donald.

The flagship stations for the radio network are WYTD, 92.3 FM, and WBACH, 107.9 FM. W&M games can be heard on all of the following stations:

WYTD (92.3 FM)	Williamsburg
WBACH (107.9 FM)	Williamsburg
WCLM (1450 AM)	Richmond
WBRG (1050 AM)	Lynchburg

Tribe basketball games can also be heard live via the Internet. Go to the W&M website: **www.TribeAthletics.com** and click on the "Live Audio" link for more information.

ON THE INTERNET

For complete coverage of all 23 of William and Mary's teams on the Internet, go to www.TribeAthletics.com. The official site of Tribe athletics features the most recent press releases, statistics and schedule information, as well as the latest basketball game notes and season updates.

VIA CELL PHONE

Fans can have final scores for all W&M sports sent as a text message to a cell phone. "eS-CORES" is a free service available from Stretch Internet, the Tribe's Internet broadcast partner. To sign up for this service, go to the W&M web site: www.TribeAthletics. com and click on the "eSCORES" link at the top of the page.

TALE OF THE TAPE

Series HistoryJMU leads, 39-31 Last MeetingW&M won 69-66 (1/9/08)					
Overall Stats	W&M	JMU			
Points Per Game	64.8	75.9			
Opp. Points Per Game	63.8	74.6			
Scoring Differential	+1.0	+1.3			
Field Goal Percentage	.429	.464			
Opp. Field Goal Percentage	.412	.464			
3-Point Percentage	.353	.332			
Opp. 3-Point Percentage	.305	.356			
Free Throw Percentage	.693	.731			
Opp. Free Throw Percentage	e.687	.638			
Rebounds Per Game	33.3	35.7			
Off. Rebounds Per Game	10.7	13.5			
Def. Rebounds Per Game	22.6	22.2			
Opp. Rebounds Per Game	34.0	34.2			
Opp. Off. Reb. Per Game	12.1	12.8			
Opp. Def. Reb. Per Game	21.9	21.4			
Rebound Differential	-0.7	+1.5			
Assists Per Game	13.4	13.7			
Opp. Assists Per Game	11.7	11.4			
Turnovers per game	14.8	17.6			
Opp. Turnovers per game	14.1	16.9			
Blocks Per Game	2.1	2.6			
Opp. Blocks Per Game	3.3	2.8			
Steals Per Game	5.9	7.9			
Opp. Steals Per Game	8.6	6.0			
CONFERENCE STATS	W&M	JMU			
Points Per Game	61.7	67.2			
Opp. Points Per Game	62.4	72.1			
Scoring Differential	-0.8	-4.9			
Field Goal Percentage	.433	.422			
Opp. Field Goal Percentage	.413	.490			
3-Point Percentage	.369	.270			
Opp. 3-Point Percentage	.308	.389			
Free Throw Percentage	.717	.716			
Opp. Free Throw Percentage	e.714	.644			
Rebounds Per Game	29.6	32.2			
Off. Rebounds Per Game	7.8	13.1			
Def. Rebounds Per Game	21.8	19.1			
Opp. Reb. Per Game	33.9	35.3			
Opp. Off. Reb. Per Game	12.0	11.7			
Opp. Def. Reb. Per Game	21.9	23.6			
Rebound Differential	-4.3	-3.1			
Assists Per Game	12.2	12.8			
Opp. Assists Per Game	11.3	12.3			
Turnovers per game	14.3	13.3			
Opp. Turnovers per game	13.3	15.7			
Block Shots Per Game	1.9	2.2			
Opp. Block Shots Per Game	3.1	4.1			
Steals Per Game	3.9	7.4			
Opp. Steals Per Game	8.0	6.1			

David Sch	neider																
Date	Starts	Min	FG-A	Pct	3FG-A	Pct	FT-A	Pct	O-D	Tot	PF	A	то	в	S	Pts	
1/31/07	*	30	1-6	.167	0-5	.000	0-0	.000	0-2	2	0	6	1	0	2	2	
2/7/07	*	32	3-6	.500	2-5	.400	3-7	.429	0-4	4	3	2	2	0	1	11	
1/9/08	*	37	4-9	.444	2-6	.333	6-9	.667	1-2	3	4	2	4	0	0	16	
Totals	3/3	99-33.0	8-21	.381	4-16	.250	9-16	.563	1-8	9-3.0	7	10	7	0	3	29-9.7	
Peter Stei	n																
Date	 Starts	Min	FG-A	Pct	3FG-A	Pct	FT-A	Pct	O-D	Tot	PF	Ā	то	в	s	Pts	
1/28/06		19	4-4	1.000	0-0	.000	8-11	727	1-1	2	4	3	0	0	1	16	
2/11/06		18	1-3	.333	0-0	.000	1-2	.500	3-0	3	5	1	1	1	0	3	
1/31/07	*	22	3-4	.750	1-1	1.000	0-0	.000	0-2	2	3	1	1	2	0	7	
2/7/07	*	24	7-10	.700	1-2	.500	2-2	1.000	0-3	3	3	2	2	0	1	17	
1/9/08	*	19	2-3	.667	0-0	.000	2-2	1.000	3-3	6	5	0	2	0	0	6	
Totals	5/3	102-20.4	17-24	.708	2-3	.667	13-17	.765	7-9	16-3.2	20	T	6	3	2	49-9.8	
Chris Stra	tton																
Date	Starts	Min	FG-A	Pct	3FG-A	Pct	FT-A	Pct	O-D	Tot	PF	Ā	то	в	s	Pts	
2/16/05		2	1-1	1.000	0-0	.000	0-0	.000	0-1	1	0	0	0	0	0	2	
3/4/05		1	0-0	.000	0-0	.000	0-0	.000	0-1	1	0	0	0	0	0	0	
1/28/06		Ō	0-0	.000	0-0	.000	0-0	.000	0-0	Ō	Ō	Ō	Ō	0	0	Ō	
2/7/07		18	0-1	.000	0-0	.000	0-1	.000	0-3	3	4	0	1	0	1	0	
1/9/08		8	0-1	.000	0-1	.000	0-1	.000	0-0	0	1	0	2	0	0	0	
Totals	5/0	29-5.8	1-3	.333	0-1	.000	0-2	.000	0-5	5-1.0	5	0	3	0	1	2-0.4	
Danny Su	mner																
Date	Starts	Min	FG-A	Pct	3FG-A	Pct	FT-A	Pct	O-D	Tot	PF	Ā	то	в	S	Pts	
1/31/07		4	0-0	.000	0-0	.000	0-0	.000	0-0	0	0	0	0	0	0	0	
2/7/06		ī	0-0	.000	0-0	.000	0-0	.000	0-0	Ō	Ō	Ō	Ō	0	0	Ō	
1/9/08	*	35	7-9	.778	0-2	.000	3-7	.429	1-4	5	1	2	Ō	1	2	17	
Totals	3/1	40-13.3	7-9	.778	0-2	.000	3-7	.429	1-4	5-1.7	1	2	0	1	2	17-5.7	

JAMES MADISON SERIES HISTORY

IT JAMES MADISON

JAN.

. မိ

,2008

HARRISONBURG,

, A

7:00

3

James Madison leads the all-time series with the Tribe at 39-31, but W&M has owned the recent history. The College has won 10 of the last 12 in the series, including a sevengame winning streak dating back to the 2004-05 season. The Dukes hold the all-time advantage in Harrisonburg at 18-11. Last season, W&M downed JMU, 71-56, in Harrisonburg. Four Tribe players scored in double figures at JMU last season, while the Tribe shot 54 percent overall and 76.2 percent in the second half. Peter Stein had 17 points, while Nathan Mann and David Schneider finished with 14 and 11 points, respectively. Earlier this season, W&M overcame an 11-point deficit with 8:55 remaining to claim a 69-66 victory over the Dukes. Nathan Mann led the way for the Tribe with 18 points, while Danny Sumner and David Schneider finished with 17 and 16 points, respectively. The College shot 55 percent from the floor in the victory over the Dukes.

KISIELIUS EARNS CAA PLAYER OF THE WEEK LAURELS

Senior forward Laimis Kisielius has had the hot hand for the Tribe recently and earned Colonial Athletic Association Player of the Week for his efforts on Jan. 28. The Vilnius, Lithuania native averaged 23 points per game in the Tribe contests at Drexel on Jan. 23 and versus Old Dominion on Jan. 26. He became the first W&M player to earn conference player of the week honors since Corey Cofield won the accolade in November of 2004.

Along with his 23 points per game over the two-game stretch, Kisielius shot 55.2 percent (16-of-29) from the floor and 56.3 percent (9-of-16) from 3-point range. He also added three assists and 1.5 steals per game during the week. Kisielius has put up impressive numbers over his last three games, while leading the Tribe in scoring during all three contests. He is averaging 21 points per game over the stretch, while connecting on 50 percent from the field (21-of-42) and from 3-point range (11-of-22).

He started the streak of impressive play against Towson when he led the Tribe with 17 points and nine rebounds on Jan. 19. In the Tribe's overtime victory at Drexel, Kisielius finished with 20 points to go along with a 4-of-6 effort from 3-point range. He canned back-to-back trifectas to start the overtime period, staking the Tribe to an early five-point lead. Kisielius turned in a career scoring night on Saturday against Old Dominion. The 6-8, 225-pounder finished with 26 points on 9-of-16 shooting from the floor. He connected on a career-high five 3-pointers in the victory.

Kisielius had three assists against Drexel and ODU to bring his career total to 200. He now ranks 18th on the Tribe's career assists list. Following his career effort against ODU, Kisielius is only eight points shy of the 1,000-point milestone. He will become the 29th player in the 103-year history of Tribe basketball to score 1,000 points in his career.

FANS IN THE STANDS

The fans of Williamsburg are starting to get behind the Tribe, and it is showing in the Green and Gold's attendance figures recently. On Jan. 26, a crowd of 5,284 watched W&M battle Old Dominion. It marked the largest crowd at Kaplan Arena since 5,605 witnessed the College down Richmond, 73-70, on Feb. 7, 1998. The game against ODU is a growing trend for the College as the Tribe has averaged 3,735 fans over the last three home CAA games and a total of 11,207 people have come through the turnstiles at Kaplan Arena. Last season, the Tribe had its highest average attendance in a decade.



2

S

30.

2

R

- -

MADISO

JAMES

4

2007-08 W&M MEN'S BASKETBALL GAMES NOT

MANN-ING UP AGAINST IMU

No Tribe player has enjoyed more success against James Madison than senior guard Nathan Mann, and the Dukes will not mind when the Tribe tri-captain graduates from the College in May. Over his career, Mann has averaged 10.9 points per game against James Madison, while also knocking down 41.7 percent from 3-point range. Over the Tribe's last three victories over JMU, Mann has hit for 17.7 points per game, while shooting a sizzling 60 percent (12-of-20) from 3-point range.

In two of the last three games, he has tallied team and game high scoring honors with 21 points on Jan. 31, 2007 in Williamsburg and most recently with 18 on Jan. 8, 2008 also in Kaplan Arena. The last time, Mann visited the JMU Convocation Center he scored 14 points in the Tribe's 71-56 win. As a sophomore in 2006, Mann only scored five points at JMU, but none bigger than the two points on his baseline jumper at the buzzer that gave the Tribe a 72-70 victory.

ANOTHER SEASON OF FIRSTS

7:00 Last season, the Tribe enjoyed a historic and memorable season achieving numerous milestones that had not been seen in Williamsburg in some time. While the 2007-08 version of W&M hoops got off to a slow start, it has not derailed the number of benchmarks from coming to fruition as the Green and Gold have caught fire recently. Here is a look at some of the firsts in recent Tribe history:

- The Tribe won its first-ever game in the Ted Constant Center against Old Dominion on Jan. 5. The 70-61 triumph was the first for W&M in Norfolk since the 1997-98 season.

HARRISONBURG, - With its overtime victory over Drexel, the Tribe not only picked up its first win over the Dragons in Philadelphia, but the program's first-ever win as a whole in the City of Brotherly Love. It was also the first W&M win in the state of Pennsylvania since the 1985-86 season.

- W&M had a six-game CAA winning streak from Jan. 5 through Jan. 23. It marked only the 2008 third such winning streak in Tribe history and the first since the 1997-98 campaign.

- The Tribe's victory at Drexel in overtime was the first W&M victory on the road in overtime since downing George Mason in Fairfax, Va., on Feb. 16, 1998.

BY THE NARROWEST OF MARGINS

The sign of a good team is finding a way to pull out a victory no matter the cost. The Tribe has displayed the ability to snatch victory from the jaws of defeat in 2008. The Green and Gold is starting to show its mantra as a team with a great will to win. W&M has won four of its last six games by three points of fewer. In three of those contests, the Tribe overcame double-digit second-half deficits to tally victories.

W&M defeated James Madison by three on Jan. 9 after trailing by 11 points with 8:55 remaining. The College knocked off Georgia State by two points on Jan. 12, overcoming a 16-point deficit with 15:14 left. W&M downed Northeastern, 55-53, on Jan. 16 rallving from a 12-point halftime deficit. Most recently, the College pulled out a one-point overtime win at Drexel on Jan. 23.

The fours victories by three or fewer points equal the Tribe's total from the previous four seasons under head coach Tony Shaver. W&M's ability to win close games in 2008 is just another in the long list of valuable steps the programs has taken under Shaver.

WINNING STREAKS

For the second straight season, the Tribe had an extended winning streak. In 2006-07, W&M won seven straight contests from Dec. 8 through Jan. 8. This season, the Green and Gold won six consecutive conference games from Jan. 5-Jan. 23.

It marks the eighth time in W&M history that the College has had winning streaks of six or more games in back-to-back seasons. It marks the first time the Tribe has achieved the milestone in nearly 25 years. The College also accomplished the feature during the following two-year stretches: 1920-21 and 1921-22; 1929-30 and 1930-31; 1930-31 and 1931-32; 1931-32 and 1932-33; 1941-42 and 1942-43; 1948-49 and 1949-50; 1982-83 and 1983-84.

The Tribe's most recent six-game winning streak was the 23rd such winning streak in the 103-year history of W&M basketball. It is only the 10th streak of six or more games since 1950.

SENIORS STEPPING UP

The Tribe's senior class has been an integral part of turning around the W&M program. The group of Laimis Kisielius, Nathan Mann, Chris Stratton, Kyle Carrabine and

TRIBE TRENDS

		,
By Month	06-07	Shaver Era
In November In December In January In February In March	1-4 3-3 6-2 0-0 0-0	10-13
RECORD IN Decided by 5 pts or less Decided by 5-10 pts Decided by 11 or more pts At night (After 6 p.m.) During the day Decided in OT Televised	4-1 3-3 3-5 5-8 5-1 1-0 2-1	13-16 17-35 24-48 37-59 10-24 3-4 3-12
SCORING Less than 60 points 60-69 points 70-79 points 80-89 points 90-99 points 100 or more points	1-6 4-1 4-1 1-1 0-0 0-0	4-39 14-30 12-13 13-3 5-1 0-0
ALLOWING Less than 60 points 60-69 points 70-79 points 80-89 points 90-99 points 100 or more points	6-2 2-2 2-3 0-2 0-0 0-0	21-8 16-20 10-31 1-18 0-7 0-2
RECORD WHEN Leading at the half Trailing at the half Tied at the half Lead with 5 min. left Trailing with 5 min. left Tied with 5 min. left Three in double digits Four in double digits Five in double digits	5-1 4-8 1-0 6-0 3-8 1-1 6-4 3-1 0-0	33-12 12-70 2-3 41-8 5-76 2-2 20-28 14-9 3-0
SHOOTING FROM THE FIELD 50 percent or better between 40 and 50% Less than 40% Opp. shooting 50% Opp. shoots 40-50% Opp. shoots less than 40% Better than opponent Worse than opponent Hits 8 or more 3-pt. FGs More 3-pt. FG than opp. Shoots 50% from 3-pt. FGs	3-0 6-4 1-5 0-3 4-5 6-1 9-2 1-7 5-5 8-3 2-0	18-0 25-43 5-43 1-39 24-35 23-12 43-11 4-71 19-18 24-21 8-4
SHOOTING FROM THE FREE THRO Makes More Than Opp. Makes Less than Opp. Shoots 70% or better Opp. Shoots 70% or better	w Line. 8-1 2-8 7-4 5-6	40-29 7-52 28-40 16-45
REBOUNDING Outrebounding opp. Outrebounded by opp. Wins Offensive glass Loses Offensive glass Wins Defensive glass Loses Defensive glass	4-4 5-5 2-5 8-3 9-2 1-7	31-34 13-46 18-49 28-35 44-27 4-50
TURNOVERS Fewer Turnovers than opp. More Turnovers than opp. 10 or fewer turnovers more than 10 turnovers	5-3 4-4 2-1 8-8	22-22 22-56 5-6 43-80



JAMES MADISON

JAN.

. ອ

,2008

HARRISONBURG,

| 7:00

PM

5

SCORING BREAKDOWN

CLASS	Ртs	Р ст.
Freshmen	46	3.7
Sophomore	435	35.3
Junior	284	23.1
Senior	466	37.9
S coring	Ртs	Рст.
Starters	899	73.0
Bench	332	27.0
Points in the Paint	Р тs	APG
W&M	438	23.1
Opponents	419	22.1
Points off Turnovers	Ртs	APG
W&M	272	14.3
Opponents	289	15.2
Bench Scoring	Р т ѕ	APG
W&M	332	17.5
Opponents	257	13.5
FT% Last 5 minutes + OT	FTM-A	Рст.
W&M	70-96	.729
Opponents	70-100	.700
FG% Last 5 minutes + OT	FGM-A	Рст.
W&M	69-141	.489
Opponents	53-124	.427
3FG% Last 5 MINUTES + OT	3FGM-A	Рст.
W&M	21-62	.339
Opponents	11-48	.229

LEADING SCORERS

6 - David Schneider (18 at Wagner, 19 vs. HBU, 15 at VCU, 16 vs. VMI, 14 at HU, 24 at ODU), Laimis Kisielius (16 at Georgetown, 12 at NC State, 19 vs. HBU, 17 vs. TU, 20 at DU. 26 vs. ODU)

5 - Danny Sumner (18 at Wagner, 12 at UNF, 16 vs. Montreat, 14 at HU, 13 vs. FFD) 4 - Nathan Mann (13 at UR, 12 at UNF, 18

vs. JMU, 11 at GSU)2 - Chris Darnell (16 vs. Montreat, 12 vs. NU) 1 - Peter Stein (23 vs. UD)

LEADING REBOUNDERS

7 - Peter Stein (4 at Wagner, 7 at UNF, 5 vs. FFD, 8 vs. UD, 6 vs. JMU, 9 at DU, 6 vs. ODU)

5 - Nathan Mann (7 at Georgetown, 6 vs. VMI, 5 vs. FFD, 8 at ODU, 4 vs. NU)

3 - David Schneider (7 at Georgetown, 6 at NC State, 7 at GSU)

2 - Danny Sumner (4 at Wagner, 6 at VCU), Chris Darnell (9 vs. HBU, 9 at HU)

1 - Chris Stratton (7 at UR), Marcus Kitts (7

vs. Montreat), Laimis Kisielius (9 vs. TU)

LEADING ASSISTS

13 - David Schneider (4 at Georgetown, 7 at UR, 4 at VCU, 4 at UNF, 4 vs. VMI, 5 vs. Montreat, 4 at HU, 5 vs. FFD, 2 vs. UD, 3 at ODU, 3 at GSU. 2 vs. TU. 6 vs. ODU)

5 - Nathan Mann (2 at NC State, 2 vs. UD, 3 at GSU, 4 vs. NU, 2 vs. TU)

4 - Chris Darnell (2 at NC State, 4 vs. VMI, 2 vs. UD, 3 vs. JMU)

3 - Laimis Kisielius (7 at Wagner, 5 vs. HBU, 2 vs. TU)

2 - Peter Stein (2 vs. TU, 4 at DU)

1 - Chris Stratton (2 vs. TU)

Marcus Barnett was the first recruiting class under head coach Tony Shaver and have been the cornerstone of the recent Tribe resurgence. As juniors in 2007, the group helped W&M to its first 15-win season in a decade. So far in their senior campaigns, the quintet appears to have the Green and Gold on track for another memorable season. The Tribe's transformation this season can be attributed to both the senior class's basketball skills as well as its development as vocal and positive leaders.

In the College's most recent win at Drexel, the tandem of Kisielius and Mann put the Tribe on its back in leading them to an overtime victory. The pair combined for 38 points and a remarkable 10-of-15 from 3-point range. Both players tallied season-highs in points and career-highs in 3-pointers made. Kisielius finished with 20 points and four 3-point field goals, including a pair in the decisive overtime period. Mann hit for 18 points on six triples.

The senior class has stepped up on numerous occasions this season. Here some more examples of the group's leadership recently for the College:

- Against Towson, Kisielius led W&M in scoring and rebounding with 17 points and a career-high tying nine rebounds. Stratton hit a clutch 3-pointer from the top of the key to extend the W&M lead back to five, 41-36, after Towson had closed to its closest gap of the game at two points. Mann did his part as well, drilling a critical jumper with the shot clock running down under a minute to play, pushing the W&M lead out to six points at 57-51.

- The seniors spearheaded the Tribe's 16-point second-half comeback at Georgia State. Over the final 15:14 of the game against the Panthers, Kisielius, Mann and Stratton scored 20 of the Tribe's final 28 points in rallying from a 16-point deficit.

MANN STROKING IT FROM DEEP

Senior guard Nathan Mann has put his mark on the W&M 3-point record book during his four-year career in the Green and Gold. His final campaign for the Tribe has been no difference. In the Tribe's overtime victory at Drexel, Mann became just the sixth player in W&M history to hit at least six 3-pointers in a game. It marked the 15th such occasion in school history and was also a career-high for the Overland Park, Kan., native. The last time a Tribe player connected on six triples was Nick D'Antoni at James Madison in 2004.

Over the last seven games, Mann is shooting 44.2 percent (19-of-43) from 3-point range, lifting his season average to 39.4 percent, which ranks seventh in the CAA. It also currently ranks as the ninth best 3-point percentage in school history and the third highest for a Tribe senior. The best 3-point percent for a W&M senior in school history is the 39.6 percent from Thomas Roberts in 1992-93. Mann is also averaging 2.26 3-pointers per game, which also ranks fifth in the CAA. The per game clip is currently the fifth best single-season total in W&M history.

LEAGUE WINNING STREAK

The Tribe won sixth straight Colonial Athletic Association games prior to its setback against Old Dominion on Jan. 26. Over the stretch, W&M has claimed a trio of victories at home and three more on the road. The streak began with a road win at Old Dominion, before returning home to defeat James Madison. W&M downed Georgia State on the road and then, disposed of Northeastern and Towson at home. The final victory of the streak came as the College tallied an overtime win at Drexel on Jan. 23.

The six-game CAA winning streak was the Tribe's first since the 1997-98 season, and in fact, it is only the third time since joining the CAA that W&M has won six or more league games straight. The1997-98 squad was the last time to do it, winning seven straight league games during the month of February. The 1982-83 squad, which played the ECAC South as the CAA was known before the 1985-86 season, won 10 straight league games. The team completed the nine-game conference season unbeaten and won its opening ECAC South Tournament game.

It is the seventh time overall in the 103-year history of Tribe basketball that it has had a league winning streak of six or more games. W&M had four other winning streaks of six or more games when it was a part of the Southern Conference from 1936-77. The Tribe had six straight conference wins in 1949-50, 1957-58 and 1965-66. The 1962-63 won nine straight contests as a member of the Southern conference.

DEFENSIVE INTENSITY

One of the main reasons behind the Tribe's recent sucess has been its play on the defensive end. The College ranks among the CAA leaders in numerous defensive categories this season, including scoring defense, field goal percentage defense and 3-point field goal percentage defense.

The Tribe is third in the league in scoring defense, limiting opponents to just 63.8



Z

7:00

S

HARRISONBURG.

2008

30,

JAN.

MADISON

JAMES

2007-08 W&M MEN'S BASKETBALL GAMES NOTES

points per game. At its current rate, the scoring defense average would be the lowest since the 1998 team held opponents to just 61.8 points per game. The last time W&M held opponents below 60 points per game was during the 1983-84 season when foes averaged just 59.4 points per game against the Green and Gold. W&M also ranks second in the CAA in field goal percentage defense and third in 3-point field goal percentage defense. Opponents are only shooting 41.2 percent from the field and just 30.6 percent from 3-point range against the Tribe.

W&M's defensive numbers are also impressive on a national scale. As of Jan. 27, W&M ranked 71st in scoring defense and 74th in field goal percentage defense. Its defensive 3-point percentage ranks 29th nationally according to Kenpom.com as of Jan. 28.

SCHNEIDER LEADING THE WAY

After earning CAA All-Rookie team honors a season ago, much was expected of sophomore guard David Schneider and the Phoenix, Ariz., native has done little to disappoint. He currently ranks second on the Tribe in points per game 11.2, while leading the squad in minutes played, assists, rebounds and steals. Schneider currently ranks among the CAA leaders in nine statistical categories.

Schneider has led the Tribe in scoring on a team-high six occasions. He had a career best 24, including 22 in the second half against ODU. His other top scoring outputs of the season came with 18 at Wagner and a career-high 19 in the home-opening win over Houston Baptist. He has also led the Tribe in rebounding on three occasions, while topping the squad in assists 13 times.

The Phoenix, Ariz., native has been shooting the ball well from deep, shooting 35.9 percent. Schneider has knocked down four 3-pointers on four occasions this season. He ranks eighth in the CAA in 3-pointers made per game and 13th in 3-point field goal percentage. The 6-2 guard has also been nearly flawless from the free throw line, leading the CAA at 84.6 percent from the charity stripe. As of Jan. 27, Schneider ranked 60th nationally in free throw percentage. He also ranks among the CAA leaders in rebounds (4.7 - 20th), assists (3.6 - 10th), assist-to-turnover ratio (1.65 - 5th), minutes (34.5 - 6th), defensive rebounds (3.63 - 14th) and steals (1.58 - 8th).

CARDIAC KIDS CONTINUE TO STRIKE

In each of the Tribe's CAA victories over James Madison, at Georgia State and against Northeastern, the College rallied from double-digit second-half deficits on its way to victory. W&M displayed its never-say-die attitude at home, overcoming an 11-point deficit with 8:55 remaining in tallying a 69-66 win over James Madison on Jan. 9. The Tribe followed that up with a 16-point rally to notch a 60-58 victory at Georgia State. The Green and Gold completed the trilogy versus the Huskies as W&M trailed by 12 at halftime, only to notch a 55-53 triumph.

The comeback victories marked the fifth, sixth and seventh times under head coach Tony Shaver that the Tribe has overcome a double-digit deficit in recording a victory. Last season, W&M trailed Cornell by 13 with five minutes remaining before picking up an over-time victory. The Tribe also overcame double-digit deficits in wins over James Madison (2/11/06), Radford (11/10/04) and UNC Wilmington (12/4/03) during Shaver's tenure.

The three straight double-digit second-half comebacks for the College are the most consecutive double-digit rallies for the College in more than 25 years. Dating back to the 1980-81 season, the Tribe had never overcome back-to-back double-digit deficits to record wins, let alone three straight.

The 16-point comeback against Georgia State was the largest by a W&M team since the Tribe trailed by 18 (21-3) with 10:47 left in the opening half against James Madison in Kaplan Arena on Jan. 4, 1997. The Tribe rallied to record at 64-61 win over the Dukes. The last time a W&M team overcame a deficit of at least 16 points on the road in the second half to tally a victory came at UNC Greensboro during the 1992-93 season. The College trailed UNCG, 42-26, with 18:21 remaining, but came back for an 81-76 overtime victory on Dec. 1, 1992.

IT ONLY MATTERS AT THE END

In come-from-behind wins over Georgia State and Northeastern, W&M has shown that it doesn't matter who leads for most of the game, it only matters what the scoreboard says at the end. The College has only led once in each of its last two comeback wins and that came with the final margin.

At Georgia State, W&M never held the lead until a Peter Stein lay-up gave the Tribe a 60-58 lead with 1:17 remaining. In the comeback against Northeastern, junior Chris Darnell's 3-point play with 1:26 remaining gave the Tribe a 55-53 advantage. Both buckets were the first and only time the Green and Gold held a lead in each contest.

GENERAL INFO

NAME -	The College of V	William & Mary Iliamsburg, Va.
	93 (2nd oldest o	0,
UNDERGRADUAT		5,500
NICKNAME		Tribe
COLORS	Green, C	Sold and Silver
ARENA (CAPACI	тү)	Kaplan Arena
at	William and Ma	
AFFILIATION		CAA Division I
CONFERENCE		tic Association
PRESIDENT	(Gene R. Nichol
Alma Mater		na State, 1973
CHANCELLOR	Sandra	Day O'Connor
Alma Mater		Stanford, 1950
DIRECTOR OF A	THLETICS	Terry Driscoll
Alma Mater	Boston	College, 1969
SR. Assoc. AD	D/SWA B	arbara Blosser
Alma Mater	Oł	nio State, 1975
TICKET OFFICE	PHONE (757) 221-3340

MEN'S HOOPS INFO

HEAD COACH	Tony Shaver
Alma Mater	North Carolina, 1976
RECORD AT W&M	48-86 (Fifth Season)
CAREER RECORD	406-207 (22nd Season)
ASSISTANT COACHES	
Dee Vick (Hampden-Sydney, 1994)
Antwon Jackson	(Pikeville College, 1993)
Ben Wilkins (No	rth Carolina State, 2001)
DIRECTOR OF BASKET	IBALL OPERATIONS
Jamie Smi	th (North Carolina, 2006)
2006-07 Record	15-15
CONFERENCE RECOR	D/FINISH 8-10/T7th
CAA TOURNAMENT F	R ECORD 0-1 (.000)
STARTERS RETURNING	з/Losт 4/1
LETTERWINNERS RET	URNING/LOST 11/2
FIRST YEAR OF BASK	етваll 1905-06
ALL-TIME RECORD	1058-1212 (.465)

W&M INDIVIDUAL SUPERLATIVES

	07-08	CAREER
DOUBLE-DIGIT SCORING GAM Laimis Kisielius Nathan Mann David Schneider Peter Stein Danny Sumner Alex Smith Chris Darnell Kyle Carrabine Chris Stratton	es 13 9 11 4 11 1 5 0 1	51 42 20 11 12 7 5 1
20-POINT GAMES Laimis Kisielius Nathan Mann David Schneider Peter Stein	2 0 1 1	6 4 1 1
10-Rebound Games None		
5-A ssist GAMES David Schneider Laimis Kisielius Nathan Mann	4 2 0	9 6 5
Double-Doubles None		



JAMES MADISON

JAN.

. ຜູ

,2008

HARRISONBURG,

Ĭ

7:00

PN

W&M OPPONENT RATINGS

-	COLLEGE	
Теам	RPI.com #	
William & Mary	173	185
Georgetown	9	7
N.C. State	49	77
Wagner	145	177
Houston Baptist	-	-
Richmond	137	167
VCU	57	56
North Florida	338	339
VMI	222	243
Montreat	-	-
Hampton	111	156
Fairfield	216	226
Delaware	144	174
Old Dominion	147	137
James Madison	190	175
Georgia State	290	278
Northeastern	205	195
Towson	231	235
Drexel	204	211
UNC Wilmington	170	165
Hofstra	224	231
George Mason	60	81
	_	

	POMERY	07-08
Теам	RATING *	Record
William & Mary	193	10-9
Georgetown	7	16-2
N.C. State	92	13-6
Wagner	247	14-5
Houston Baptist	-	7-15
Richmond	156	10-8
VCU	70	15-4
North Florida	335	1-18
VMI	269	10-9
Montreat	-	9-12
Hampton	170	11-7
Fairfield	216	7-13
Delaware	205	9-10
Old Dominion	128	10-11
James Madison	197	10-9
Georgia State	265	5-14
Northeastern	185	7-12
Towson	248	8-11
Drexel	253	9-12
UNC Wilmington	190	13-8
Hofstra	210	6-13
George Mason	76	14-6

* as of Jan. 28

at of Jan. 27

TRAILING AT THE HALF

The Tribe has won four games this season when trailing at the half. W&M trailed Houston Baptist, James Madison, Georgia State and Northeastern at the half, before rallying to pick up victories.

The last time W&M tallied back-back-to-back wins when rallying from a halftime deficits was 17 years ago. In November of 1990, the Tribe overcame three straight halftime deficits to tally victories. In the season opener on Nov. 24, 1990, the College trailed a Tony Shaver-coached Hampden-Sydney team at the half, 40-37, but ended up with an 89-83 victory. On Nov. 27, 1990, W&M trailed Davidson, 28-27, on the road, but notched a one-point, 59-58, victory. Two days later, Army led W&M, 34-33, at the break, but the College picked up a 73-71 win with a second-half surge.

More impressive than its rallying from a halftime hole has been the College's ability to overtake its opponent when trailing with five minutes remaining. Under Shaver, the Tribe has record five victories when trailing with five minutes remaining in a game and three of those wins have come with this season's version of the 'cardiac kids.'

DECISIVE STRETCHES ON DEFENSE

The Tribe has relied heavily on its defense this season. W&M has limited its opponents to only 57.8 points a game in the wins victories. Included in each of those games was a decisive defensive stretch. Here is a look at an important defensive stretches for W&M in recent Tribe victories:

- Over an eight-minute stretch, the Tribe turned an 11-point deficit at the 8:55 mark into a four-point lead with 38 seconds remaining in the comeback win over James Madison. The College limited JMU to 2-of-8 shooting over the stretch to go along with four turnovers, while outscoring the Dukes, 22-7.

- W&M limited Georgia State to 17.6 percent (3-of-17) from the field over the final 15:14 of the game to rally from a 16-point hole. In contrast, the Tribe hit 10 of its final 13 shots, including each of its last seven.

- In the comeback win over Northeastern, W&M held the Huskies to just one field goal over the final 12 minutes of the game, allowing the Green and Gold to overcome a 12-point halftime deficit. NU turned the ball over six times over the stretch and was only 1-of-5 from the field. W&M also held Northeastern off the scoreboard over the final 4:43 of the game, scoring the final eight points of the contest in tallying the win.

- Leading, 53-50, following back-to-back 3-pointers by Towson with 5:48 remaining, the Tribe put the clamps on the Tigers to earn its fifth straight win. Over the final 5:45 of the game, W&M limited Towson to just a single point on a free throw, while the Tigers were 0-of-6 from the field with two turnovers.

QUIET ASSASSIN

Despite his laidback and quiet demeanor both on and off the court, sophomore Danny Sumner continues to impress as an impact scorer for the Tribe in 2007-08. The Fairfax, Va., native has scored in double figures in eight of the Tribe's last 11 games. Over that stretch, he ranks second on the team in scoring at 10.7 points per game. W&M is 8-3 over that stretch as well. After starting the season coming off the bench, Sumner has become a fixture in the W&M starting lineup, starting the last seven games for the College. In fact, the Tribe is an impressive 7-2 with Sumner in the starting lineup.

In the last 14 games for the Tribe, Sumner has eclipsed the double-digit mark on 10 occasions. The Tribe is 7-4 this season when Sumner has scored in double figures. Sumner has shown the ability to contribute both as a starter and off the bench. In nine starts this season, he is averaging 11.4 points per game, but has also led the W&M bench in scoring on six occasions, including a career-high 18 at Wagner.

TRIBE DISPLAYS GROWTH, MATURITY

While W&M enjoyed its best campaign in a decade last season, there were still some growing pains involved with a team that was maturing as a unit. The Tribe started the 2007-08 season a little slow, but the Tribe's road victory at Old Dominion may serve as this year's turning point.

The Tribe's maturity came out in many forms at Old Dominion, but none more valuable than holding a halftime advantage against the Monarchs. Last season, W&M led at the half in both contests against ODU only to see the cushion dissipate in the second stanza. W&M led by 13 at Old Dominion a season ago, but the Monarchs went on an impressive second-half run to claim a 59-44 victory. The Tribe once again led 33-30 at the break in Williamsburg. Despite leading for the majority of the second half, ODU's senior-laden team



Z

7:00

S

2008

JAN.

AT JAMES MADISON

2007-08 W&M MEN'S BASKETBALL GAMES NOTES

took over for a 62-57 triumph.

On Jan. 5, the Tribe would not be denied turning in one of its best performances of the season. The College took a 28-24 lead into the locker room on Saturday night, and came out firing in the second half on its way to a 70-61 victory. It marked the Tribe's first victory in Norfolk since the 1998 season and its first-ever win in the Ted Constant Center. The College shot 52.6 percent (10-of-19) from the floor and knocked down 17 free throws in the second 20 minutes.

MARKED IMPROVEMENT FROM THE CHARITY STRIPE

A number of Tribe players have increased their productively from the free throw line this season and are shooting better percentages than they did in 2006-07 or over their careers. The largest improvement in free throw shooting from a season ago belongs to senior Chris Stratton, who is shooting 84.2 percent from the foul line this year.

Sophomores David Schneider and Danny Sumner have also seen their free throw number improve from their rookie seasons. Schneider currently leads the CAA in free throw shooting at 84.6 percent, while Sumner improved his free throw shooting by over 40 percent from last season and is knocking down 65.7 percent of his chances in 2007-08. Juniors Chris Darnell and Peter Stein have also bettered their free throw shooting numbers from last season and their careers. Here is a look at the Tribe's improvement at the free throw line this season:

RG,		FREE THROV	V Percentage Impro	VEMENT		
B	PLAYER Chris Stratton	07-08 FT%	06-07 FT%	Імр	CAREER FT% [^]	Імр
	Chris Stratton	.842 (16-of-19)	.333 (1-of-3)	+.509	.571	+.271
Ō	Danny Sumner	.667 (26-of-39)	.235 (4-of-17)	+.432	.235	+.432
S	Chris Darnell	.783 (18-of-23)	.444 (8-of-18)	+.339	.500	+.283
æ	David Schneider	.846 (66-of-78)	.671 (49-of-73)	+.173	.671	+.173
	David Schneider Peter Stein	.694 (25-of-36)	.578 (26-of-45)	+.116	.584	+.110
	^ prior to the 2007-08	season				

DIFFERENCE BETWEEN WINNING AND LOSING

The difference between a Tribe victory and a W&M defeat this season can probably summed up in one simple phrase, shooting the basketball. In its 10 victories in 2007-08, W&M is shooting 46.9 percent from the field and 38.9 percent from 3-point range. Compared to percentages of 38.7 from the field and 31.9 from 3-point land in W&M losses, the solution is when the Tribe shoots the basketball at a high percentage it wins games. When the Tribe connects on 42 percent or better from the floor this season, the College is 8-2.

STARTERS-BENCH COMPARISON

	TOTAL	POINTS	REBOUNDS
OPPONENT	POINTS-REBOUNDS	STARTERS-BENCH	STARTERS-BENCH
at Georgetown	53-30	43-10	25-5
at N.C. State	47-33	42-5	24-6
at Wagner	81-25	57-24	16-6
Houston Baptist	79-35	52-17	20-11
at Richmond	55-38	37-18	20-15
at VCU	57-34	35-22	17-11
at North Florida	68-42	40-28	20-16
VMI	72-35	56-26	21-11
Montreat	87-48	33-54	12-33
at Hampton	63-45	43-20	25-16
Fairfield	71-36	48-23	21-13
Delaware	51-34	43-8	19-12
at Old Dominion	70-31	64-6	20-8
James Madison	69-25	63-6	20-3
at Georgia State	60-29	35-25	15-12
Northeastern	55-25	37-18	13-8
Towson	61-34	52-9	26-7
at Drexel	73-30	65-8	21-8
Old Dominion	59-24	54-5	13-7
at James Madison			
UNC Wilmington			
Hofstra			
at Northeastern			
at UNCW			
at Towson			
Drexel			
at George Mason			
VCU			

CAA

	CAA		Overall	
	W-L	Pct.	W-L	Pct.
VCU	8-1	.889	15-4	.789
William and Mary	6-3	.667	10-9	.526
Delaware	6-3	.667	9-10	.474
George Mason	6-3	.667	14-6	.700
UNC Wilmington	6-3	.667	13-8	.619
Old Dominion	5-4	.556	10-11	.476
Towson	4-5	.444	8-11	.421
James Madison	3-6	.333	10-9	.526
Northeastern	3-6	.333	7-12	.368
Hofstra	3-6	.333	6-13	.316
Drexel	2-7	.222	9-12	.429
Georgia State	2-7	.222	5-14	.263

Jan. 16

- VCU 60, Delaware 39
- UNCW 81, Towson 68
- William & Mary 55, Northeastern 53
- Drexel 58, Georgia State 51
- Old Dominion 79, James Madison 52
- Jan 17
- George Mason 85, Hofstra 78 (2OT)

Jan. 19

- Hofstra 67, Drexel 58
- W&M 61, Towson 51
- VCU 78, Old Dominion 68
- Northeastern 73, Delaware 69
- UNCW 68, Georgia State 61
- George Mason 96, JMU 75

Jan. 23

- UNCW 77, Northeastern 69
- Towson 58, Georgia State 57
- VCU 82, Hofstra 65
- W&M 73, Drexel 72 (OT)
- Delaware 66, James Madison 65
- George Mason 86, Old Dominion 53

Jan. 26

- · Hofstra 70, Northeastern 65
- · Georgia State 54, Delaware 53
- VCU 76. Drexel 62
- UNCW 61, George Mason 58
- Old Dominion 72, W&M 59
- Towson 73, James Madison 64

Jan. 28 Hofstra 75, Longwood 60

Jan. 29 . .

VCU at George Mason	7:00 PM
Jan. 30	

 W&M at James Madison 	7:00 PM
 UNCW at Old Dominion 	7:00 PM
 Drexel at Georgia State 	7:30 PM

- Hofstra at Towson 7:00 PM
- Northeastern at Delaware 7:00 PM

Feb. 2

- · James Madison at George Mason2:00 PM
- Delaware at Hofstra 4:00 PM
- Georgia State at Old Dominion 4:00 PM
- Northeastern at Drexel 5:00 PM
- UNCW at W&M 7:00 PM Towson at VCU 7:30 PM

VCU TOTALS



'JAMES MADISON | JAN. 30, 2008 | HARRISONBURG, VA. | 7:00 PN

NATIONAL POLLS

ESPN/USA TODAY COAC	CHES POL	∟ (1/28 /	08)
1. Memphis (20)	19-0	764	1
2. Kansas (11)	20-0	755	2
3. Duke	17-1	700	3
 North Carolina 	19-1	663	4
5. UCLA	18-2	650	7
6. Georgetown	16-2	605	9
Michigan State	18-2	584	10
8. Tennessee	17-2	567	5
9. Washington State	17-2	515	6
10. Texas	16-3	473	12
11. Indiana	17-2	450	8
12. Butler	19-2	405	14
13. Wisconsin	16-3	395	11
14. Stanford	16-3	348	21
15. Xavier	17-4	252	22
16. Marquette	14-4	223	20
17. Drake	18-1	220	23
18. Vanderbilt	17-3	219	13
19. Florida	18-3	201	NR
20. Saint Mary's	17-2	183	24
21. Pittsburgh	16-4	165	17
Mississippi	15-3	157	15
23. Texas A&M	16-4	136	16
24. Kansas State	14-4	62	NR
Mississippi State	14-5	60	NR

RECEIVING VOTES: Arizona 40, Connecticut 35, Notre Dame 35, Baylor 30, Rhode Island 29, USC 29, Villanova 25, West Virginia 25, Louisville 18, Gonzaga 10, Purdue 9, Miami (FL) 8, South Alabama 6, UNLV 5, Arizona State 5, Davidson 3, Clemson 3, Kent State 3, Dayton 2, Brigham Young 2, Houston 1.

Associated Press Poll (1/28/08)

Associated Press Poll	(1/28/0	8)	
1. Memphis (46)	19-0	, 1,774	1
2. Kansas (26)	20-0	1,754	2
3. Duke	17-1	1,625	4
 North Carolina 	19-1	1,596	5
5. UCLA	18-2	1,500	8
6. Georgetown	16-2	1,377	9
7. Tennessee	17-2	1,339	3
8. Michigan State	18-2	1,320	10
Washington State	17-2	1,261	6
10. Texas	16-3	1,129	12
11. Indiana	17-2	1,065	7
12. Butler	19-2	948	15
13. Wisconsin	16-3	848	11
14. Stanford	16-3	786	20
15. Xavier	17-4	638	23
16. Drake	18-1	616	22
17. Marquette	14-4	513	21
18. Pittsburgh	16-4	464	13
19. Vanderbilt	17-3	397	14
20. Florida	18-3	374	NR
21. Saint Mary's	17-2	310	NR
22. Kansas State	14-4	281	NR
23. Texas A&M	16-4	277	18
24. Mississippi	15-3	217	17
25. Baylor	16-3	166	25

RECEVING VOTES: Mississippi State 112, Connecticut 108, Arizona 102, Dayton 69, Notre Dame 63, USC 63, West Virginia 63, Louisville 40, Purdue 34, Oklahoma 28, Villanova 27, South Alabama 22, Clemson 20, Rhode Island 17, Gonzaga 17, Arizona State 16, Houston 9, Miami (FL) 7, UNLV 4, Saint Joseph's 3, Virginia Commonwealth 1.

W&M Opponents in Bold

The Green and Gold has also done a better job of taking care of the basketball in victories this season. The Tribe is averaging two fewer turnovers a game in victories and has an assist-to-turnover ratio of 1.0 compared to 0.82 in losses. The Tribe's defense is also a staple in victories as the College allows just 57.8 points per game in wins, while limiting opponents to 37 percent shooting from the field and 28.3 percent from 3-point range. W&M is 6-1 when holding opponents below 40 percent from the field.

STEIN COMING ON STRONG

Junior forward Peter Stein has been one of the Tribe's most consistent and solid performers this season. The Houston, Texas native has been one of the driving forces behind the W&M defense throughout his career, and in his third season with the Green and Gold, he is putting his offensive skills on display. Stein had his coming out party against Delaware on Jan. 2, leading all scorers with a career-high 23 points. He showed the ability to not only score in the post, but knock down the 3-point shot as well as take the ball to the basket. Playing against Nebraska-transfer Jim Ledsome and preseason First-Team All-CAA choice Herb Courtney, Stein dominated on his way to 8-of-9 shooting from the floor and 6-of-7 from the free throw line, while adding eight rebounds.

While the Delaware game was the best of Stein's career, it is only part of what has been a growing trend of impressive play from the junior forward. Over the last nine games, Stein is averaging 9.6 points and 5.4 rebounds per game. The scoring average ranks fourth on the team over the stretch, while the rebounding total tops the squad. Stein has also had the hot hand shooting the basketball, knocking down 60.4 percent of his shots from the field and 83.3 percent from the free throw line over the nine games. Stein has been even more impressive in CAA play, averaging 9.7 points and 5.2 rebounds per game.

BOMBS AWAY

W&M has proven that opposing defenses need to be well aware of the Tribe's ability to shot the basketball from 3-point range. On five occasions this season, W&M has knocked double-digit treys, including 14 on a pair of occasions. The College also connected on 14 at Wagner, before hitting on 10 in the home opener against Houston Baptist. W&M hit 12 against Fairfield on Dec. 31. In each of the College's last two games W&M has hit for double-digit treys. W&M connected on 14 for the second time in an overtime victory at Drexel and drilled 10 against Old Dominion. The Tribe has now connected on 10 or more 3-point field goals in a game on 14 occasions under head coach Tony Shaver.

W&M VS. OPPONENTS

Below is a game-by-game breakdown of how W&M has fared against its opponents in the following categories: Free Throws, Bench Points, Points in the Paint, Second Chance Points and Fast Break Points. W&M stats shown first followed by opponents stats.

GAME at Georgetown at N.C. State at Wagner Houston Baptist at Richmond at VCU at North Florida VMI Montreat at Hampton Fairfield Delaware at Old Dominion James Madison at Georgia State Northeastern Towson at Georgia State Northeastern Towson at James Madison UNC Wilmington Hofstra at Northeastern at UNCW at Towson Drexel at George Mason VCU Totals	FT 4-11 10-13 15-18 15-14 7-2 6-10 10-18 14-16 18-12 12-13 15-12 13-18 22-13 20-13 10-9 8-7 15-8 5-20 5-17	Велсн 10-2 5-6 24-8 17-19 18-22 22-18 28-12 26-10 54-8 20-15 23-11 8-8 6-22 6-34 25-8 18-8 9-18 8-5 5-23	PAINT 14-20 16-36 20-46 22-16 20-10 22-38 40-14 28-28 48-4 40-32 18-16 18-29 20-24 26-22 18-16 16-4 20-30 20-18	OFF TO 8-10 7-7 22-19 15-11 16-9 14-21 12-3 17-28 20-15 20-26 14-18 7-14 20-5 12-21 8-10 18-9 18-15 13-31 10-17	2ND CHANCE 10-8 12-20 9-13 8-13 13-6 11-8 21-2 7-13 21-2 15-20 16-20 6-8 11-18 13-13 14-16 8-4 6-4 4-17 8-18	FB 2-0 0-8 13-16 0-0 0-0 0-0 0-0 4-4 0-0 0-0 4-5 0-0 5-2 0-0 0-0 4-8 0-0
TOTALS	224-244	332-25/	438-419	272-289	213-223	32-49



HARRISONBURG, VA. | 7:00 PM

AT JAMES MADISON | JAN. 30, 2008

2007-08 W&M MEN'S BASKETBALL GAMES NOTES

W&M is 8-6 in those 13 games.

The Green and Gold have had back-to-back double-digit 3-pointers made performances on two occasions this season, against Wagner and Houston Baptist as well as at Drexel and vs. ODU. It marks the second and third times that has happened under Shaver. W&M also knocked down 10-plus threes in two straight games during his first season in 2003-04. The College connected on 14 treys against Liberty on Nov. 23, 2003, before hitting for 11 vs. Radford on Nov. 24, 2003.

Against Wagner, W&M connected on 14-of-30 from long range, including a 10-of-20 effort in the second half. The 14 treys tied for the third-most in school history, trailing only the school-record marks of 16 hit against George Mason (1/24/96) and vs. UNC Greensboro (12/21/93). The 10 second-half triples were also the third most in a half for W&M.

At Drexel, W&M canned eight treys in the first half, before finding on the mark on four in the second half and two more in OT. W&M also shot better than 50 percent from long range against the Dragons, hitting on 14-of-26 of its attempts for 53.8 percent.

The Tribe leads the CAA in 3-pointers made per game, knocking down 7.74 treys per contest. That average also ranks 86th natonally as of Jan. 27. The College is on pace to once again better the school-record mark for 3-pointers made. Last season, W&M set the program standards with 200 made treys on 624 attempts. The Green and Gold is on pace to knock down 224 3-point field goals on attempt 635 from downtown this season. The 7.74 3-pointers per game would also establish a program mark, bettering the mark to 6.93 set in 1998.

SUMNER FINDING HIS WAY

Sophomore wing Danny Sumner saw limited playing time during his rookie season with the Tribe, but in the early going of the 2007-08 season, the Fairfax, Va., native has shown himself to be an impact player on the Tribe roster. He has progressively become more comfortable in the Tribe offense, while also developing a better understanding of the team's various defensive alignments. Sumner has appeared in all 19 games for the Tribe. On five different occasions, he has been the Tribe's overall leading scorer.

This season, Sumner is averaging 9.5 points per game, which ranks third on the squad. He is the College's most efficient scorer, while knocking down 51.9 percent of his shots in only 21.6 minutes per game. With his numbers projected over 40 minutes, Sumner leads the Tribe regulars with a 17.6 points per game average. He is also adding 2.9 rebounds per game, while shooting 39.5 percent from 3-point range.

400-WIN MILESTONE

W&M head coach Tony Shaver reached 400-win mark with the Tribe's convincing victory over Fairfield on Dec. 31. Shaver is in his 22nd season patrolling the sidelines in college basketball. Prior to his stint at W&M, he spent 17 seasons as the head man at Hampden-Sydney College in Virginia.

STEPPING UP THE DEFENSIVE PRESSURE

The Tribe has limited a pair of opponents below 30 percent shooting this season. W&M held North Florida to 27.9 percent (12-of-43) shooting from the floor on Dec. 7 before limiting Fairfield to 28.1 percent (16-of-57) on Dec. 31. It marks the first time since the 1999-2000 season that the College has limited two opponents to less than 30 percent shooting from the field.

During the 1999-2000 campaign, the Tribe held Washington College to 20.5 percent (15-of-73) from the floor on Nov. 20, 1999 and limited American to 28.8 percent (19-of-66) on Feb. 26, 2000. The last time the College held three or more opponents below 30 percent shooting in a season was during the 1990-91 campaign. The Tribe held Loyola (Md.) to 25.5 percent on Jan. 7, 1991, VMI to 28.4 percent on Jan. 23, 1991 and East Carolina to 29.4 percent on Feb. 16, 1991.

The 27.9 percent shooting for North Florida this season was the lowest field goal percentage that W&M had held an opponent to in three seasons. The last time a W&M opponent shot worse from the field, Towson was 27 percent (17-of-63) on Feb. 26, 2005. W&M limited the Ospreys to only 12 field goals, which was the fewest for a Tribe opponent in 27 seasons. The last time a W&M foe made fewer than 12 field goals in a game, Catholic hit for 11 field goals in a 36-29 loss on Jan. 19, 1981.

SENIOR STATESMEN

Senior captains Nathan Mann and Laimis Kisielius have long been fixtures in the W&M lineup and are slowly working their way into the ranks of Tribe longevity. Both players already rank among the top 20 in career minutes played for the Green and Gold and before their careers are up at the end of the 2007-08, they could rank among the top five in both career games and minutes played for the Tribe.

Mann has appeared in 108 games and played 2,708 minutes during his W&M ca-

CAA RANKINGS

All Games (as of Jan. 26)			
TEAM (TOP 5) Scoring Defense			
3. W&M	63.8		
Scoring Margin 4. W&M	+1.0		
Free Throw Percentage 5. W&M	.693		
Field Goal Percentage 5. W&M	.429		
Field Goal Percentage Defense 2. W&M	.412		
3-Point Field Goal Pct. 5. W&M	.353		
3-Point Field Goal Pct. Defense 3. W&M	.305		
3-Point Field Goals Made 1. W&M	7.74		
INDIVIDUAL			
Rebounding T20. David Schneider	4.7		
Assists 10. David Schneider	3.57		
Free Throw Pct. 1. David Schneider	.846		
Steals T8. David Schneider	1.58		
3-Point FG Pct. 7. Nathan Mann T13. David Schneider	.394 .359		
3-Point FG Made T5. Nathan Mann T8. David Schneider	2.26 1.95		
Assist-to-Turnover Ratio 5. David Schneider	1.65		
Defensive Rebounds 14. David Schneider	3.63		
Minutes Played 6. David Schneider	34.53		



CAA RANKINGS

CAA Games Only (as of Jan	26)
TEAM (TOP 5) Scoring Defense 4. W&M	62.4
Free Throw Percentage 4. W&M	.717
Field Goal Percentage Defense 3. W&M	.413
3-Point Field Goal Percentage 4. W&M	.369
3-Point Field Goal Percentage D 3. W&M	efense .308
3-Point Field Goals Made 3. W&M	7.67
INDIVIDUAL	
Rebounding 13. Laimis Kisielius	14.1
Rebounding 18. Peter Stein	5.2
Assists 15. David Schneider	2.89
Free Throw Percentage 8. David Schneider	.800
Free Throw Percentage T12. David Schneider	1.5
Steals T14. David Schneider	1.33
3-Point Field Goal Percentage	
4. Laimis Kisielius	.444
8. Nathan Mann	.404
15. David Schneider	.319
0 Deliver Field One de Marda	
3-Point Field Goals Made 5. Nathan Mann	2.33
T11. Laimis Kisielius	2.00
14. David Schneider	1.67
Defensive Rebounds	
14. David Schneider	3.78
15. Peter Stein	3.67
Minutes	25 50
David Schneider	35.56

reer. His career minutes played ranks 12th in school history. Kisielius has appeared in 103 games for the Tribe, logging 2,702 minutes in the Green and Gold. His minutes played rank 13th in the program's annals.

With 10 remaining regular season games, if Mann and Kisielius play in every contest for the College, they would rank second and third in career games played for the Tribe at 116 and 113, respectively. The duo could also join an elite list of only four W&M players to finish their career with 3,000 minutes played. Both players competed in their 100th career games for the Tribe this season as Mann pulled the trick at Old Dominion on Jan. 5, while Kisielius saw action in his 100th career game against Northeastern on Jan. 16.

MANN ON THE MARK

Senior guard Nathan Mann continues to establish himself as one of the top 3-point shooters in W&M history. With his trio of treys against Georgia State on Jan. 12, Mann moved into second place on the Tribe career 3-point field goals made list passing Randy Bracey. The Overland Park, Kan., native has knocked down 185 treys over his W&M career on 521 chances.

Mann also ranks among the top-10 in W&M history in career 3-pointers attempted, made per game and percentage. He currently sits second on the career 3-point field goals attempted list and eighth on the Tribe career 3-point field goal percentage list at 35.5. On average, Mann has knocked down 1.75 treys per game, which ranks sixth in the program's annals. The all-time leader in 3-point field goals made by a W&M player is Matt Verkey who hit 218-of-583 from 1993-96.

1.000 WITHIN REACH

Both Tribe seniors Laimis Kisielius and Nathan Mann are within reach of the 1,000point club. The duo could become the 29th and 30th members of the exclusive club in the 103-year history of Tribe basketball. Kisielius currently has 992 career points, needing only eight points, while Mann has 891 career points and needs 109. At his current rate, Kisielius will surpass the 1,000 point barrier at on Wednesday at James Madison. Mann will need to average 10.9 points per game over the remainder of the regular season.

If the duo reaches the milestone this season, they would become only the third pair in history to score their 1,000th career points in the same season. Matt Courage and John Lowenhaupt both scored their 1,000th career points in 1977, while Matt Verkey and Carl Parker reached the mark in 1996. Kisielius and Mann would be the first to do it in the same season after spending their entire careers together. Two other duos, Bey Vaughan and Jeff Cohen (1958-61) as well as Kevin Richardson and Keith Cieplicki (1982-85), played their entire careers together, but scored their 1,000th career points in separate seasons.

LEAD-DEFICIT COMPARISON

OPPONENT at Georgetown at N.C. State at Wagner Houston Baptist at Richmond at VCU at North Florida VMI Montreat at Hampton Fairfield Delaware
at Old Dominion
James Madison
at Georgia State
Northeastern
Towson
at Drexel
Old Dominion
at James Madison
UNC Wilmington
Hofstra
at Northeastern
at UNCW
at Towson
Drexel
at George Mason VCU

2 (OT)

JAMES MADISON JAN. . မိ ,2008 HARRISONBURG, VA. | 7:00 PM



W&M PLAYERS IN THE PROS

Five former W&M players are currently playing professionally overseas, including three who graduated within the last three years. All five are playing in their country's top division of professional basketball.

ZECOPE

Entente Orleans 45 (France - LNB)

In his second season with Entente Orleans 45 of the French Pro A league ... After averaging 10 points and five rebounds per game last season, is averaging 11.5 points and 5.1 rebounds per game this year ... Shooting 46 percent from both 2-point and 3-point range ... Had back-to-back games of 20-plus points with 24 against Strasbourg on Jan. 5 and 23 versus Dijon on Jan. 11 ... Orleans is in ninth place in the French Pro A League at 8-7 overall ... Helped Boncourt from the top division in Switzerland advance to the finals of the LNA Championship in 2005-06, after the team claimed the Swiss regular season crown with an 18-4 record ... Ranked fifth in the LNA with 9.8 rebounds per game in 2005-06.

With an 18-4 reco

ā

Roanne (France - LNB)

Averaging 10.4 points and 5.7 rebounds per game with Roanne of the French Pro A League ... Roanne is fourth in the league at 10-5 overall ... Over the last three games, is averaging 14 points per game, including 17 in a 97-72 win over Chalon ... Scored a a season-high 19 points on a pair of occasions this season ... Played with the Phoenix Suns in the NBA Las Vegas Summer League for the second straight year ... Played in the German Bundesliga with Artland in 2006-07 and earned Second-Team All-Bundesliga honors while ranking fourth in the league in scoring ... In each of his first three professional season have earned all-star honors in Germany and the Czech Republic

<u>lim</u>moran

' Gran Canaria (Spain - ACB)

In his ninth season with Gran Canaria of the ACB (top division) in Spain ... Averaging 5.7 points, 2.3 rebounds and 1.1 assists per game in 18 contests ... Is shooting 42 percent from 3-point range ... Gran Canaria is 10th in the 18-team ACB league at 8-10 ... Played in all 34 regular season games last year, averaging 7.6 points while shooting 35 percent from three-point range to go along with 2.7 rebounds per game.

AD:MPAYTON

BC Boncourt (Switzerland - LNA)

In his first season of professional basketball overseas playing for BC Boncourt of the LNA league in Switzerland ... Averaging 14.2 points, 3.7 rebounds, 3.3 assists, and 2.4 steals per game ... Ranks second on the team in scoring, evaluation (15.5 per game) and minutes played (32.9) ... Leads Boncourt in assists and steals ... Ranks eighth in the LNA in steals per game ... Team is in sixth in the LNA with 12 points and six wins ... Most recently scored 15 points on 6-of-10 shooting, including 2-of-3 from 3-point range to go with five rebounds in an 89-61 win over Geneva Devils on Jan. 12 ... Has scored 20-plus points on three occasions including a season high 23 points against Bristol on Dec. 13.

SHERMAN RIVERS

Academica de Coimbra (Portugal - Proliga)

Competing in his first season with Academica de Coimbra of the Portuguese Proliga ... Academica is in ninth place in the league at 7-8 overall ... Averaging 11.8 points, five rebounds and 2.3 assists per game with Academica ... Spent previous two seasons with BK Sadska of the NBL (top division) in the Czech Republic ... Averaged 13.8 points and 2.8 rebounds per game in his first season with BK Sadska in 2005-06 and averaged 12.2 points, 4.0 rebounds and 2.1 assists for BK Sadska in 2006-07.

Updated as of Jan. 20.

MISCELLANEOUS STATS

W-L RECORDS OF STARTING LINEUPS 3-6 - Schneider, Mann, Kisielius, Darnell, Stein - (W - vs. HBU, at UNF, vs. FFD; L - at GU, at NCSU, at Wagner, at UR, vs. VMI, vs. UD)

4-0 - Schneider, Mann, Sumner, Kisielius, Stein - (W - at ODU, vs. NU, vs. TU, at DU)

2-1 - Schneider, Mann, Sumner, Darnell, Stein - (W - vs. JMU, at GSU; L - at HU)

1-0 - Barnett, Carrabine, Sumner, Stratton, Stein - (W - vs. Montreat)

0-1 - Schneider, Mann, Kisielius, Darnell, Smith - (L - at VCU)

TOTAL 3-POINT PLAYS

11 - D. Sumner (4), C. Darnell (3), D. Schneider (2), L. Kisielius (1), S. Hess (1)

TOTAL DUNKS

21 - D. Sumner (15), C. Darnell (4), S. Hess (1), L. Kisieilius (1)

TOTAL CHARGES TAKEN

26 - P. Stein (11), D. Schneider (6), J. Sexton (4), N. Mann (1), M. Barnett (1), A. Smith (1), K. Carrabine (1), C. Darnell (1)

CAREER GAMES

-		
PLAYERS	GP	GS
Nathan Mann	106	70
Laimis Kisielius	103	88
Peter Stein	73	47
Chris Darnell	68	16
Kyle Carrabine	67	3
Alex Smith	61	8
Sean McCurdy [^]	61	6
Chris Stratton	46	2
David Schneider	45	42
Danny Sumner	40	10
Steven Hess	40	0
John Sexton	16	0
Marcus Barnett	14	1
Marcus Kitts	6	0
Nils-Paul Skara	3	0
Vali Lazarescu	3	0

^ includes 61 games and 6 starts at Arkansas



- 7 Number of CAA road wins out of the Tribe's 14 conference victories over the last two seasons
- **11.4** Points per game that Danny Sumner is averaging as a starter this season
- **17.7** Points per game that Nathan Mann is averaging against James Madison over the last three games against the Dukes
- 26 Career-high number of points scored by senior Laimis Kisielius against Old Dominion on Jan. 26
- **55** Season-high field goal percentage that the Tribe shot against James Madison in Williamsburg on Jan. 9
- **57.8** Points per game W&M is holding opponents to in victories this season
- **185** Number of career 3-pointers by junior guard Nathan Mann, which ranks second in W&M history
- **.305** 3-point field goal percentage Tribe opponents are shooting in 2007-08, which is the 29th lowest in the nation
- 406 Career coaching victories for W&M head coach Tony Shaver
- .846 Free throw percentage of David Schneider, the best mark in the CAA
- **992** Number of point Laimis Kisielius has scored in his W&M career
- **2,708** Career minutes played by senior guard Nathan Mann, the 12th highest total in school history
- **3,954** Miles from Kolas, Norway (home of Nils-Paul Skara) to Williamsburg
- **4,675** Miles from Vilnius, Lithuania (home of Laimis Kisielius) to Williamsburg, Va.

TRIBE SIGNS PAIR TO NATIONAL LETTERS OF INTENT

The Tribe added a pair of players during the early signing period in the form of Quinn McDowell (Mason, Ohio/Archbishop Moeller) and Kendrix Brown (Norfolk, Va./Norview). Both players signed National Letters of Intent and will be eligible to compete for the Tribe during the 2008-09 season.

Kendrix Brown (Norfolk, Va./Norview)

Last season, Brown was a First-Team All-Eastern District selection, while averaging 15 points, seven assists, five rebounds and two steals per game at Norview. The 6-3 guard was the District Newcomer of the Year in 2004-05 and earned honorable mention all-district honors. As a sophomore, he was a second-team all-district choice.

"Kendrix Brown is a great addition to our recruiting class," Shaver said. "He is a very bright young man who excels in the classroom, and he will make an immediate impact in our basketball program. Kendrix is the ultimate combo guard. He shoots it well enough to play the shooting guard position, and he handles it well enough to play the point. He is exactly what we were searching for, and we can't wait to get him here."

Each of the last four years, Brown has played on the highly regarded Boo Williams AAU Travel Team. He played alongside a number of Division I basketball recruits on the squad, including national top-20 recruit and North Carolina signee Ed Davis. Brown has also taken part in the Rbk Proving Ground Regional Combine.

Quinn McDowell (Mason, Ohio/Archbishop Moeller)

McDowell is a second-generation athlete at the College. His father, Dave, graduated from W&M in 1985 after competing on the football field for current Tribe head coach Jimmye Laycock from 1982-84. Last season, McDowell led Moeller to the Division I Ohio High School Athletic Association (OHSAA) Boys State Championship in front of a crowd of over 14,000. He averaged a team-best 15.1 points per game, while chipping in 4.6 rebounds and 2.0 assists per contest. McDowell shot 52 percent from the floor, 36.6 percent from 3-point range and 79.7 percent from the free throw line.

"We are ecstatic to add Quinn McDowell to our program," Shaver said of the program's newest addition. "Quinn is the type of student-athlete that every college program in the country would enjoy. He is a winner, who possesses leadership qualities that we need to continue to attract. He has great passion to compete and hates to lose. The mental side of the game is what separates Quinn from others. Our players will enjoy playing with him because he has that rare trait that allows him to make those around him better. He is a versatile player that will play multiple positions for us ranging from the point guard position to the forward position. Quinn plays at Archbishop Moeller in Cincinnati for Coach Karl Kramer, who is one of the nation's finest coaches at any level."

In the state semifinal against Lake St. Edward High School, the 6-5, 195-pounder finished with 19 points on 6-of-11 shooting from the field to go along with a pair of assists and two steals, while being matched up with Michigan State signee and top-15 recruit Delvon Roe, who is 6-8, 220 pounds. For his performance in the Final Four, McDowell was a First-Team Final Four All-Tournament team choice. During his junior campaign, he led Moeller to a 25-2 record and garnered First-Team All-Greater Catholic League honors as well as Third-Team All-Southwest Ohio and Cincinnati Enquirer All-City accolades.

As a sophomore, McDowell averaged 10.5 points, 2.0 rebounds and 1.8 assists per game, while shooting 45 percent from 3-point range and 79.6 percent from the free throw line. He garnered Greater Catholic League Second Team honors in 2006, while also registering honorable mention All-Southwest district distinction. McDowell played AAU for Shining Star Sports. He helped to capture eight AAU State Championships and four top-10 AAU National finishes.

PM



teven Hess 'ali Lazarescu David Schneider ohn Sexton Jex Smith Jils-Paul Skåra Jathan Mann farcus Barnett aimis Kisielius eter Stein Lyle Carrabine	Pos. F G G G F G G F F	So./So. Fr./Fr. So./So. Fr./Fr. Jr./Jr. Fr./Fr. Sr./Sr. Sr./Sr.	6-10 6-4 6-3 6-3 6-5 6-1 6-2	235 190 175 190 250	Charlotte, N.C./Gaston Day School Brossard, Quebec/Champlain St. Lambert Phoenix, Ariz./Brophy Prep Myrtle, Miss./West Union
David Schneider Dhn Sexton Jex Smith Jils-Paul Skåra Jathan Mann Iarcus Barnett aimis Kisielius eter Stein Tyle Carrabine	G F G G F	So./So. Fr./Fr. Jr./Jr. Fr./Fr. Sr./Sr.	6-3 6-3 6-5 6-1	175 190 250	Phoenix, Ariz./Brophy Prep
ohn Sexton Ilex Smith Jils-Paul Skåra Jathan Mann Iarcus Barnett aimis Kisielius eter Stein Jyle Carrabine	G F G G F	Fr./Fr. Jr./Jr. Fr./Fr. Sr./Sr.	6-3 6-5 6-1	190 250	
lex Smith Jils-Paul Skåra Jathan Mann farcus Barnett aimis Kisielius Jeter Stein Tyle Carrabine	F G G G F	Jr./Jr. Fr./Fr. Sr./Sr.	6-5 6-1	250	Myrtle, Miss./West Union
Iils-Paul Skåra Jathan Mann Iarcus Barnett aimis Kisielius Jeter Stein Tyle Carrabine	G G G F	Fr./Fr. Sr./Sr.	6-1		
Vathan Mann Marcus Barnett aimis Kisielius eter Stein Cyle Carrabine	G G F	Sr./Sr.			Greenville, S.C./Oak Hill Academy (Va.)
Iarcus Barnett aimis Kisielius eter Stein Cyle Carrabine	G F	,	6-2	195	Kolsås, Norway/The Norwegian College of Elite Sport
aimis Kisielius eter Stein Tyle Carrabine	F	Sr./Sr.		190	Overland Park, Kan./St. Thomas Aquinas
eter Stein Cyle Carrabine			6-2	195	Hampton, Va./Phoebus
Lyle Carrabine		Sr./Sr.	6-8	225	Vilnius, Lithuania/Miller School (Va.)
	F	Jr./Jr.	6-9	235	Houston, Texas/Westbury Christian
	G	Sr./Sr.	6-7	210	Naperville, Ill./Neuqua Valley
Danny Sumner	F	So./So.	6-7	205	Fairfax, Va./Paul VI
hris Darnell	F	Jr./Jr.	6-9	235	Stafford, Va./North Stafford
ean McCurdy *	G	Jr./Jr.	6-1	186	Jersey City, N.J./St. Anthony/Arkansas
hris Stratton	F	Sr./Sr.	6-6	225	Burke, Va./Lake Braddock
larcus Kitts	F	Fr./Fr.	6-9	210	Holly Springs, N.C./Middle Creek
ABETICAL					
	Pos.	CL./EL.	Hт.	₩т.	Hometown/High School
larcus Barnett	G	Sr./Sr.	6-2	195	Hampton, Va./Phoebus
Lyle Carrabine	G	Sr./Sr.	6-7	210	Naperville, Ill./Neuqua Valley
hris Darnell	F	Jr./Jr.	6-9	235	Stafford, Va./North Stafford
teven Hess	F	So./So.	6-10	235	Charlotte, N.C./Gaston Day School
aimis Kisielius	F	Sr./Sr.	6-8	225	Vilnius, Lithuania/Miller School (Va.)
larcus Kitts	F	Fr./Fr.	6-9	210	Holly Springs, N.C./Middle Creek
ali Lazarescu	G	Fr./Fr.	6-4	190	Brossard, Quebec/Champlain St. Lambert
lathan Mann	G	Sr./Sr.	6-2	190	Overland Park, Kan./St. Thomas Aquinas
ean McCurdy *	G	Jr./Jr.	6-1	186	Jersey City, N.J./St. Anthony/Arkansas
David Schneider	G	So./So.	6-3	175	Phoenix, Ariz./Brophy Prep
ohn Sexton	G	Fr./Fr.	6-3	190	Myrtle, Miss./West Union
lils-Paul Skåra	G	Fr./Fr.	6-1	195	Kolsås, Norway/The Norwegian College of Elite Sport
lex Smith	F	Jr./Jr.	6-5	250	Greenville, S.C./Oak Hill Academy (Va.)
eter Stein	F	Jr./Jr.	6-9	235	Houston, Texas/Westbury Christian
hris Stratton	F	Sr./Sr.	6-6	225	Burke, Va./Lake Braddock
Danny Sumner	F	So./So.	6-7	205	Fairfax, Va./Paul VI
		,			Fairfax, Va./Paul VI
СОАСН		Tony Sha	<u>aver</u>		
	ıry	(· · ·	/		
erall		406-207 (.662)/2	2nd sea	son
	hris Stratton farcus Kitts BETICAL farcus Barnett farcus Barnett yle Carrabine hris Darnell teven Hess aimis Kisielius farcus Kitts ali Lazarescu lathan Mann ean McCurdy * ovid Schneider ohn Sexton lils-Paul Skåra lex Smith eter Stein hris Stratton oanny Sumner out the 2007-08 se COACH William and Ma erall CANT COAC	hris Stratton F Iarcus Kitts F BETICAL IAME Pos. Iarcus Barnett G iyle Carrabine G hris Darnell F teven Hess F aimis Kisielius F Iarcus Kitts F ait Lazarescu G Iathan Mann G ean McCurdy * G David Schneider G ohn Sexton G lex Smith F eter Stein F hris Stratton F out the 2007-08 season du COACH William and Mary erall CANT COACHES (Hampden-Sydney, 199)	hris Stratton F Sr./Sr. farcus Kitts F Fr./Fr. ABETICAL Jame Pos. CL./EL. farcus Barnett G Sr./Sr. yle Carrabine G Sr./Sr. hris Darnell F Jr./Jr. teven Hess F So./So. aimis Kisielius F Sr./Sr. farcus Kitts F Fr./Fr. fait Lazarescu G Fr./Fr. lathan Mann G Sr./Sr. ean McCurdy * G Jr./Jr. bavid Schneider G So./So. ohn Sexton G Fr./Fr. lils-Paul Skåra G Fr./Fr. lex Smith F Jr./Jr. hris Stratton F Sr./Sr. out the 2007-08 season due to NCAA T COACH Tony Sha William and Mary 48-86 (.35 erall 406-207 (CANT COACHES (Hampden-Sydney, 1994) - Fifth So	hris Stratton F Sr./Sr. 6-6 farcus Kitts F Fr./Fr. 6-9 ABETICAL IAME Pos. CL./EL. HT. farcus Barnett G Sr./Sr. 6-2 yle Carrabine G Sr./Sr. 6-7 hris Darnell F Jr./Jr. 6-9 teven Hess F So./So. 6-10 aimis Kisielius F Sr./Sr. 6-8 farcus Kitts F Fr./Fr. 6-9 fai Lazarescu G Fr./Fr. 6-4 lathan Mann G Sr./Sr. 6-2 ean McCurdy * G Jr./Jr. 6-1 David Schneider G So./So. 6-3 ohn Sexton G Fr./Fr. 6-1 lex Smith F Jr./Jr. 6-5 eter Stein F Jr./Jr. 6-5 eter Stein F Jr./Jr. 6-7 hris Stratton F Sr./Sr. 6-6 Danny Sumner F So./So. 6-7 out the 2007-08 season due to NCAA Transfer COACH Tony Shaver William and Mary erall 48-86 (.358)/Fift 406-207 (.662)/2 CANT COACHES (Hampden-Sydney, 1994) - Fifth Season	hris StrattonFSr./Sr.6-6225Iarcus KittsFFr./Fr.6-9210 BETICAL IamePos.CL./EL.Hr.Wr.Iarcus BarnettGSr./Sr.6-2195Igrus BarnettGSr./Sr.6-7210Ihris DarnellFJr./Jr.6-9235teven HessFSo./So.6-10235aimis KisieliusFSr./Sr.6-8225Iarcus KittsFFr./Fr.6-9210ali LazarescuGFr./Fr.6-4190Iathan MannGSr./Sr.6-2190ean McCurdy *GJr./Jr.6-1186David SchneiderGSo./So.6-3175ohn SextonGFr./Fr.6-1190lils-Paul SkåraGFr./Fr.6-1195lex SmithFJr./Jr.6-5250eter SteinFJr./Jr.6-6225out the 2007-08 season due to NCAA Transfer rulesCOACHTony ShaverWilliam and Mary erall48-86 (.358)/Fifth seasor406-207 (.662)/22 nd seasor

HEAD COACH	<u>Tony Shaver</u>
Record at William and Mary	48-86 (.358)/Fifth season
Record overall	406-207 (.662)/22nd season

ASSISTANT COACHES

Dee Vick (Hampden-Sydney, 1994) - Fifth Season Antwon Jackson (Pikeville College, 1993) - Third Season Ben Wilkins (North Carolina State, 2001) - Second Season

DIRECTOR OF BASKETBALL OPERATIONS

Jamie Smith (North Carolina, 2006) - First Season

PRONUNCIATION GUIDE

Kyle Carrabine	CARE – uh – byne
Laimis Kisielius	LIE - muss kiss - ILL - ee – us
Peter Stein	STYNE
Nils-Paul Skåra	Neals-Paul Scar-a
Vali Lazarescu	Laz-ar-es-cue

er Breakdown

BY CLASS (4): Marcus Kitts, Vali John Sexton, Nils-

RES (3): Steven Hess, nneider, Danny Sumner I): Chris Darnell, Sean Alex Smith, Peter Stein 5): Marcus Barnett, abine, Laimis Kisielius, ann. Chris Stratton

BY HEIGHT

ven Hess Darnell, Marcus Kitts, in is Kisielius Carrabine, Danny Stratton Smith azarescu d Schneider, John us Barnett, Nathan McCurdy, Nils-Paul

BY STATE

1): David Schneider): Kyle Carrabine): Nathan Mann EY (1): Sean McCurdy (1): John Sexton NORTH CAROLINA (2): Steven Hess, Marcus Kitts SOUTH CAROLINA (1): Alex Smith TEXAS (1): Peter Stein VIRGINIA (4): Marcus Barnett, Chris Darnell, Chris Statton, Danny Sumner

BY COUNTRY

CANADA (1): Vali Lazarescu LITHUANIA (1): Laimis Kisielius Norway (1): Nils-Paul Skåra

BY POSITION

GUARDS (8): Marcus Barnett, Kyle Carrabine, Vali Lazarescu, Nathan Mann, Sean McCurdy, David Schneider, John Sexton, Nils-Paul Skåra FORWARDS (8): Steven Hess, Chris Darnell, Laimis Kisielius, Marcus Kitts. Alex Smith. Peter Stein. Chris Startton, Danny Sumner



TEAM

Played AP No. 1 team: at #1 Duke, L - 97-61, 12/30/91 Defeated team ranked 2-10 by AP: vs. #2 North Carolina, 78-75, 12/7/77

Defeated team ranked in the AP Top 25: vs. #2 North Carolina, 78-75, 12/7/77

Defeated A.P. top 25 on the road: at #8 West Virginia, 89-76, 3/3/61

W&M INDIVIDUALS

Had a triple-double: not since1986-87

Had a double-double: Corey Cofield (19 pts., 11 rebs.) at Northeastern, 2/2/06

Had 30-plus points and 10-plus rebounds: Jeff Cohen (49 pts., 31 rebs.) vs. Richmond, 2/25/61

Four players in double figures: Laimis Kisielius (17), Peter Stein (15), Danny Sumner (10) and Nathan Mann (10) vs. Towson, 1/19/08

Five players in double figures: Brian Hutt (13), Corey Cofield (12), Calvin Baker (11), Laimis Kiselius (10) and Taylor Mokris (10) at James Madison 2/11/06

Six players in double figures: Todd Cauthorn (17), Thomas Roberts (14), Brendan Connor, Matt Verkey (13 each), Sean Duff (12), and David Cully (11) vs. Shenandoah, 12/22/92

Scored 30-39 points: Adam Hess (36) at Drexel, 2/7/04 Scored 40-49 points: Jeff Cohen (49) vs. Richmond, 2/25/61 Two or more players score 20-29 points in the same game: Nick

D'Antoni (25) and Nathan Mann (25) vs. George Mason, 2/12/05 Perfect at FT line (10 att.): Adam Hess (12-12) vs. VCU, 1/18/03 Perfect beyond 3-point line (5 att.): Never

Had 15-19 Rebounds: Adam Hess (15) at VCU, 2/25/02

Had 10 or more assists: Nick D'Antoni (11) at George Mason, 1/31/04

Had 6 or more steals: Adam Hess (6) at George Mason, 1/31/04 Had 5 or more blocked shots: David Cully (10) vs. George Mason, 2/26/96

OPPONENT INDIVIDUALS

Had a triple-double: Michael Anderson (10 pts., 11 rebs., 10 assts.), Drexel, 11/30/85

Had a double-double: Frank Elegar (24 pts, 15 rebounds), Drexel, 1/23/08

Four players in double figures: Gerald Lee (15), Darius James (12), Brian Henderson (11) and Frank Hassell (10) vs. Old Dominion, 1/26/08

Five players in double figures: Durell Vinson (27 pts.), Mark Porter (22), Jamal Smith (11), Joey Mundweiler (10) and James Ulrich (1), Wagner, 11/20/07

Six players in double figures: Vic Hamilton (24), Jonathan Kerner (16), Deron Rippey (14), Tim Basham (11), Othello Meadows (11), and Tony Parham (11), East Carolina, 2/14/96

Scored 30-39 points: J.J. Hickson (31 pts.), N.C. State, 11/15/07 Scored 40-49 points: Anton Gill (40 pts.), East Carolina, 1/19/94 Two or more players score 20-29 points in the same game: Reggie Williams (27) and Austin Kenon (25), VMI, 12/20/07 Perfect at FT line (10 att.): Bill Mayew (14-14), UNCW, 1/29/97 Had 15-19 Rebounds: Frank Elegar (15 Rebs.), Drexel, 1/23/08 Had 10 or more assists: Mark Porter (10), Wagner, 11/20/07 Had 6 or more steals: Tramayne Hawthorne (6), Drexel, 1/23/08 Had 5 or more blocked shots: Shawn James (8), Northeastern, 2/2/06

W&M FIELD GOAL SHOOTING

Shot 50 percent or better: .529 at Drexel, 1/23/08 Shot 60 percent or better: .609 vs. Georgia State, 1/27/07 Shot 70 percent or better: .746 vs. Virginia Wesleyan, 2/1/84 Made 30-39 field goals: 33 vs. Montreat, 12/22/07 Made 40-49 field goals: 43 vs. George Mason, 2/27/95 Made 50 or more field goals: not since1986-87 Attempted 60-69 field goals: 65 at Hamtpon, 12/29/07 Attempted 70-79 field goals: 72 at Northeastern, 2/2/06 Attempted 80-89 field goals: 84 vs. George Mason, 2/12/05 Attempted 90 or more field goals: not since1986-87

OPPONENT FIELD GOAL SHOOTING

Shot 50 percent or better: .509, at VCU, 12/5/07 Shot 60 percent or better: .614, Navy, 11/28/06 Shot 70 percent or better: .705, Navy, 3/8/85 Made 30-39 field goals: 32, Wagner, 11/20/07 Made 40-49 field goals: 40, George Mason, 2/27/95 Made 50 or more field goals: not since 1986-87 Attempted 60-69 field goals: 63, VMI, 12/20/07 Attempted 70-79 field goals: 71, Old Dominion, 2/9/06 Attempted 80-89 field goals: 80, Kansas State, 11/11/06 Attempted 90 or more field goals: 94, George Mason, 2/27/95

W&M THREE-POINT SHOOTING

Shot 50 percent or better: .538 at Drexel, 1/23/08 Shot 60 percent or better: .750 vs. Old Dominion, 2/16/01 Shot 70-79 percent: .750 vs. Old Dominion, 2/17/01 Made 10-14 3-point field goals: 10 vs. Old Dominion, 1/26/08 Made 15 or more 3-pt. field goals: 16 vs. George Mason, 1/24/96 Attempted 20-29 3-point field goals: 29 vs. Old Dominion, 1/26/08

Attempted 30-39 3-point field goals: 30 at Wagner, 11/20/07

OPPONENT THREE-POINT SHOOTING

Shot 50 percent or better: .579, Georgia State, 3/2/07 Shot 60 percent or better: .643 at Navy, 11/28/06 Shot 70-79 percent: .750 vs. Richmond, 11/30/88 Shot 80 percent or better: .800 vs. Wake Forest, 2/4/91 Made 10-14 3-point field goals: 11 vs. Towson, 1/19/08 Made 15 or more 3-point field goals: 17 at VCU, 2/19/03 Attempted 20-29 3-point field goals: 21 vs. Old Dominion, 1/26/08

Attempted 30-39 3-point field goals: 35 vs. VMI, 12/20/07



2

7:00

A.

HARRISONBURG.

2008

30,

AN.

AT JAMES MADISON

64

2007-08 W&M MEN'S BASKETBALL GAMES NOTES

THE LAST TIME...

W&M FREE THROW SHOOTING

Shot 80 percent or better: .938 (15-16) vs. HBU, 11/25/07 Shot 90 percent or better: .938 (15-16) vs. HBU, 11/25/07 Shot 100 percent: 1.000 (13-13) at Drexel, 2/7/04 Made 20-29 free throws: 20 vs. James Madison, 1/9/08 Made 30-39 free throws: 32 vs. Hartford, 11/19/04 Made 40 or more free throws: not since1964 Attempted 10 or fewer free throws: 6 vs. Old Dominion, 1/26/08 Attempted 30-39 free throws: 30 vs. James Madison, 1/9/08 Attempted 40-49 free throws: 41 vs. Hartford, 11/19/04 Attempted 50-59 free throws: not since 1986-87 Attempted 60 or more free throws: not since1964

OPPONENT FREE THROW SHOOTING

Shot 80 percent or better: .800 (12-15) at Fairfield, 2/17/07 Shot 90 percent or better: .917 (11-12) vs. Northeastern, 1/6/07 Shot 100 percent: 1.000 (17-17) vs. Old Dominion, 1/26/08 Made 20-29 free throws: 20 at Drexel, 1/23/08 Made 30-39 free throws: 31 vs. VCU, 1/10/07 Made 40 or more free throws: not since1964 Attempted 10 or fewer free throws: 2 at Richmond, 11/28/07 Attempted 30-39 free throws: 37 vs. VCU, 1/10/07 Attempted 40-49 free throws: 42 at George Mason, 1/3/02 Attempted 50-59 free throws: not since 1986-87 Attempted 60 or more free throws: not since1964

W&M SCORING

Scored 80 or more points: 87 vs. Montreat, 12/22/07 Scored 90 or more points: 90 vs. Georgia State, 2/4/06 Scored 100 or more points: 101 vs. Elon, 12/22/98 Scored 110 or more points: 116 vs. George Mason, 2/27/94

OPPONENT SCORING

Scored 80 or more points: 83 vs. VMI, 12/20/07 Scored 90 or more points: 90 at VCU, 1/29/07 Scored 100 or more points: 104 vs. George Mason, 2/12/05 Scored 110 or more points: 127 at Virginia Tech, 1/29/73

W&M REBOUNDING

Had 40 or more rebounds: 45 at Hampton, 12/29/07 Had 50 or more rebounds: 51 vs. Maine, 11/18/06 Had 60 or more rebounds: 67 vs. Marymount, 11/29/95

OPPONENT REBOUNDING

Had 40 or more rebounds: 43 vs. Old Dominion, 1/26/08 Had 50 or more rebounds: 59 at Kansas State, 11/11/06 Had 60 or more rebounds: 60 at VMI, 2/10/65

W&M ASSISTS

Had 20 or more assists: 25 vs. Georgia State, 2/4/06 Had 30 or more assists: 33 vs. George Mason, 2/27/95

OPPONENT ASSISTS

Had 20 or more assists: 20 at Wagner, 11/20/07 Had 30 or more assists: not since 1964

W&M BLOCKED SHOTS

Had 10 or more blocked shots: 17 vs. George Mason, 2/26/96

OPPONENT BLOCKED SHOTS

Had 10 or more blocked shots: 13 vs. Drexel,1/5/06

W&M STEALS

Had 10 or more steals: 12 vs. North Florida, 12/8/06 Had 15 or more steals: 19 at Virginia Tech, 12/23/03

OPPONENT STEALS

Had 10 or more steals: 15 at Drexel, 1/23/08 Had 15 or more steals: 15 at Drexel, 1/23/08

MISCELLANEOUS

Two W&M PLAYERS HAD A DOUBLE-DOUBLE IN THE SAME GAME: Adam Hess (23 pts., 10 rebs.) and Zeb Cope (11 pts., 11 rebs.) vs. Towson, 3/5/04

W&M PLAYER LED THE TEAM IN POINTS, REBOUNDS AND ASSISTS IN THE SAME GAME: Laimis Kisielius (22 points, 4 rebounds, 3 assists) at VCU, 1/29/07

W&M PLAYED 2OT: vs. George Mason, 2/12/05 (L, 104-99)

W&M PLAYED 3OT: vs. Virginia Tech, 1/21/81 (W 48-46)

W&M PLAYED 4OT: Never

W&M Shot 70 Percent from the Floor in a half: .762 (2nd Half) at James Madison, 2/7/07

W&M SHOT 60 PERCENT FROM THE FLOOR IN A HALF: .625 (15-of-24) (2nd half) vs. Georgia State, 1/27/07

W&M SHOT LESS THAN **30** PERCENT FROM THE FLOOR IN A HALF: .296 (8-of-27) (2nd Half) vs. Old Dominion, 1/26/08

W&M Held an Opponent Below 10 percent shooting in a half: .091 (2-of-22) (1st Half) James Madison, 1/24/01

W&M Held an Opponent Below 20 percent shooting for the game: .197 (15-of-76), VMI, 1/17/96

W&M OVERCAME A DEFICIT IN THE FINAL FIVE MINUTES TO WIN A GAME: Overcame 51-47 deficit to win 55-53 (Northeastern, H, 1/16/09)

W&M OVERCAME A HALFTIME DEFICIT IN TWO CONSECUTIVE GAMES: Overcame 35-26 deficit to win 60-58 (Georgia State, A, 1/12/09) Overcame 34-22 deficit to win 55-53 (Northeastern, H, 1/16/09)

W&M OVERCAME A HALFTIME DEFICIT IN THREE CONSECUTIVE GAMES: Overcame 30-27 deficit to win 69-66 (James Madison, H, 1/9/09) Overcame 35-26 deficit to win 60-58 (Georgia State, A, 1/12/09) Overcame 34-22 deficit to win 55-53 (Northeastern, H, 1/16/09)



In four seasons at W&M, head coach Tony Shaver has led a turnaround of Tribe basketball. During 2006-07 season, W&M enjoyed a breakout season, winning 15 Division I games for only the fifth time in school history. Shaver, though, believes 15 wins is only a rung on the ladder to becoming a perennial Colonial Athletic Association contender. Shaver has spent 21 seasons of coaching at the collegiate level and enters his 32nd season as a head coach.

"I do not want anyone to limit the vision of our program," Shaver said. "I am used to winning as a coach, and last season was a great step towards where I know this program can end up. As a staff, we expect big things not only from our players, but from our program as a whole."

Shaver earned CollegeInsider.com Colonial Athletic Association Coach of the Year honors after guiding the Tribe to a 15-15 record. It marked just the second time in the last 20 years W&M had won 15 games. Shaver also led his troops to eight wins during the tough CAA portion; only the third time in the 22-year history of the league the Tribe has accomplished that feat. Another telling stat of the progression of the program was the four CAA road victories, highlighted by a 67-63 win over 2006 Final Four participant George Mason. In Shaver's first four seasons, W&M had won only three road affairs.

The 2006-07 season brought about a change in styles for the 31st W&M head coach. After spending much of his career coaching an up-tempo offense, featuring a trapping defense, Shaver switched over to a more perimeter-oriented attack last season. The Tribe offensive scheme now spreads the floor and relies on spacing, effective perimeter shooting and players reading and reacting to teammates' cuts and motion. Defensively, W&M employs a plethora of defensive systems to throw off opposing offenses.

The new style led to the Tribe ranking among the top 50 in the country in 3-point field goal defense as well as holding its opponents to 64.2 points per game, the best mark since the 1997-98 season. The College also established school records for 3-point field goals made and 3-point field goals attempted. The success of the new approach was never more evident than in the Tribe's Feb. 14 victory over eventual National Invitational Tournament participant Drexel, 60-47, in Williamsburg. It was the lowest point production for Drexel in four seasons, and marked the highest ranked team, in terms of RPI, that W&M had defeated since 2001.

During the 2005-06 season, W&M started 4-1, marking the best start for the Tribe team since opening the 1992-93 campaign with a 6-1 record. The 4-1 start for the 2005-06 squad though was the first time in school history that the Tribe has opened a year with at least four wins in its first five games against current Division I opponents. Included in those four victories was a 70-60 win at Hampton, which went on to make the NCAA Tournament.

In November 2005, Shaver was inducted into the Episcopal High School Hall of Fame. He led EHS for 10 seasons from 1976-86. Shaver has been inducted into the Hall of Fame at both of his head coaching stops prior to taking over the reigns at W&M.

There have been individual successes as well for the Green and Gold under Shaver's reign. On four occasions, a W&M player has been named All-CAA under Shaver, while another four have been named to the CAA All-Rookie Team. 2004 graduate Adam Hess, currently playing professionally in France, became the first player in school history to lead the CAA in scoring. An outstanding student and athlete, Hess was named the CAA Male Scholar-Athlete of the Year (for all sports) and was a First-Team Academic All-American and all-conference selection as a senior. W&M players have also enjoyed success in the classroom under Shaver, as on seven occasions a Tribe player has been named to the CAA All-Academic team over the last four seasons, including a programhigh three in 2007.

Shaver was named the head coach of the Tribe on May 2, 2003. He came to W&M after coaching 17 seasons at Hampden-Sydney, compiling a record of 358-121 (.747). He turned the Tigers into a Division III national powerhouse, leading the men's basketball team to eight Old Dominion Athletic Conference titles, 12 20-win seasons and 11 NCAA Division III Tournament appearances. The winningest basketball coach in the program's history, he was named the ODAC and South Region Coach of the Year in 1995, 1999 and 2000, and was picked as the Virginia Sports Information Directors Division II-III Coach of the Year in 1997, 1999 and 2000.

In 2003, Shaver took the Tigers to the NCAA Division III Final Four, as his team finished with a record of 28-4. In 1999, Shaver led H-SC to the national championship game, where the Tigers lost by one point in double-overtime to Wisconsin-Platteville. The team finished 29-3, setting a school record for most wins in a season.

Prior to taking over at Hampden-Sydney for the 1986-87 campaign, Shaver spent 10 years as the head boys' basketball coach at Episcopal High School in Alexandria, Virginia. He was named the Virginia State Private School Coach of the Year in 1986, and was twice picked as the Alexandria Coach of the Year, while winning 73 percent of his games.

JAMES MAD

NOSI

JAN

. 30

,2008

HARRISONBURG, VA. | 7:00 PN

A 1976 graduate of North Carolina, Shaver was a guard on the Tar Heel men's basketball team from 1972-75 under head coach Dean Smith. Originally a walk-on, he earned a scholarship his rookie season, when he was awarded the prestigious Butch Bennett Award, presented to the freshman who exemplifies determination, sportsmanship and sacrifice for the team. Shaver was voted the honoree by his teammates.

A native of High Point, North Carolina, Shaver and his wife, Ann, are the parents of three sons: Christopher (26), Austin (23) and Jackson (16). Christopher is currently pitching with the Chicago Cubs organization after a former standout career with the Tribe's baseball team. Austin is working toward a graduate degree in sports leadership at VCU, while working as a graduate assistant with the Ram basketball program. Jackson is a junior at Jamestown High School, and plays both basketball and baseball for the Eagles.





Ę So. - F/C - 6-10 - 235 - Charlotte, N.C./Gaston Day School

- · Led the W&M bench in scoring on three occasions
- Pulled down at least three rebounds off the bench in 10 of the last 12 games

• Had a career day at Georgia State (1/12/08) with nine points on 4-of-6 shooting to go along with a career-best six rebounds

• Scored six points and pulled down three important rebounding in the Tribe's comeback victory over James Madison (1/9/08)

• Tallied four points against Delaware (1/2/08), hitting 2-of-3 from the field, including a nifty driving lay-up in the first half

• Logged 16 minutes against Fairfield (12/31/07) and finished with two points and pull down at four rebounds

Tallying five rebounds against Montreat (12/22/07)

· Scored four points and pulled down three rebounds off the bench against VMI (12/20/07)

• With the frontline in foul trouble, came off the bench and contributed a career-high tying four points to go along with a rebound and a block in 14 minutes at James Madison (2/7/07)

• Had a two-handed dunk in the second-half against James Madison (1/31/07)

• Played a then-career-high 15 minutes off the bench at Old Dominion (1/24/07) and finished with two points, three rebounds, a blocked shot and two steals

• Registered his first career assist and tallied a career-best four points vs. UMBC (12/22/06)

 After missing most of the week prior to the Kansas State game due to illness, came off the bench to score three points, pull down three rebounds and block a shot in 11 minutes of action

			HE	55' 20	07-08	GAN	AF-BY	-GAM	IF STA	TIST	TICS						l
Date	Орр	Min	FG-A	Pct	3FG-A	Pct	FT-A	Pct	0-D	Tot	PF	Α	то	в	s	Pts	
N10	at Georgetown	2	0-0	.000	0-0	.000	0-0	.000	0-0	0	0	0	1	0	Ō	0	
N15	at N.C. State	12	0-4	.000	0-1	.000	0-0	.000	1-1	2	5	0	1	0	0	0	
N20	at Wagner	2	0-0	.000	0-0	.000	0-0	.000	0-0	0	0	0	0	0	0	0	
N25	Houston Baptist	3	0-0	.000	0-0	.000	0-0	.000	0-0	0	1	0	1	0	0	0	
N28	at Richmond						DNP										
D5	at VCU						DNP										
D7	at North Florida	2	1-1	1.000	0-0	.000	0-0	.000	0-1	1	1	0	0	0	0	2	
D20	VMI	8	1-1	1.000	0-0	.000	2-2	1.000	0-3	3	1	1	0	0	0	4	
D22	Montreat	8	1-3	.333	0-0	.000	2-5	.400	3-2	5	0	1	1	0	1	4	
D29	at Hampton	7	2-3	.667	0-0	.000	0-2	.000	3-1	4	0	0	0	0	0	4	
D31	Fairfield	16	1-3	.333	0-1	.000	0-0	.000	1-3	4	2 2	1	1	1	0	2	
J2	Delaware	15	2-3	.667	0-0	.000	0-0	.000	0-4	4	2	0	1	0	2	4	
J5	at Old Dominion	14	1-1	1.000	0-0	.000	2-3	.667	1-3	4	3	1	1	0	2	4	
J9	James Madison	21	3-3 4-6	1.000	0-0 0-0	.000	0-1 1-1	.000 1.000	0-3 1-5	3 6	2 0	0 2	3 2	0 0	1 2	6 9	
J12 J16	at Georgia State Northeastern	20 11	4-6	.667 .000	0-0	.000. 000.	0-0	.000	0-2	2	2	2	2	1	2	0	
J10 J19	Towson	5	0-0	.000	0-0	.000	0-0	.000	0-2	2	2	0	1	0	0	0	
J23	at Drexel	9	0-0	.000	0-0	.000	0-0	.000	1-3	4	1	0	0	1	0	0	
J26	Old Dominion	14	1-2	.500	0-0	.000	0-0	.000	0-3	3	1	0	2	1	0	2	
J30	at James Madisc		1-2	.500	0-0	.000	0-0	.000	0-5	5		0	2		0	2	
F2	UNC Wilmington																
F6	Hofstra																
F9	at Northeastern																
F13	at UNCW																
F16	at Towson																
F20	Drexel																
F27	at George Masor	n															
M1	VCU																
 Gam 	nes started																

SING	LE-GAME HIGHS
Роінтs Season Career	9 at Georgia State (1/12/08) 9 at Georgia State (1/12/08)
FIELD GOALS Season Career	4 at Georgia State (1/12/08) 4 at Georgia State (1/12/08)
FIELD GOAL A Season Career	ттемртs 6 at Georgia State (1/12/08) 6 at Georgia State (1/12/08)
3-Point Field Season Career	Goals None None
3-POINT FIELD Season	Goal ATTEMPTS 1 vs. Fairfield (12/31/07)
Career	1 at N.C. State (11/15/07) 1 vs. Fairfield (12/31/07) 1 at N.C. State (11/15/07)
Free Throws Season	2, three time, most recently
Career	at Old Dominion (1/5/08) 2, five times, most recently at Old Dominion (1/5/08)
FREE THROW A	
Season Career	5 vs. Montreat (12/22/07) 5 vs. Montreat (12/22/07)
R евоимов Season Career	6 at Georgia State (1/12/08) 6 at Georgia State (1/12/08)
Assists Season Career	2 at Georgia State (1/12/08) 2 at Georgia State (1/12/08)
Steals Season	2, three times, most recently
Career	at Georgia State (1/12/08) 2, four times, most recently
	at Georgia State (1/12/08)
BLOCKED SHO	τs 1, four times, most recently
Career	vs. Old Dominion (1/26/08) 1, 10 times, most recently vs. Old Dominion (1/26/08)
	vs. James Madison (1/9/08) vs. James Madison (1/9/08)

HESS' CAREER STATISTICS

Season	G-GS	Min-Avg	FG-A	Pct	3FG-A	Pct	FT-A	Pct	OR-DR	Reb-Avg	PF-FO	Α	ТО	Blk	St	Pts-Avg
2006-07	23-0	141-6.1	9-17	.539	0-0	.000	7-16	.438	4-18	22-1.0	28-1	5	11	6	2	25-1.1
2007-08	17-0	169-9.9	17-29	.586	0-2	.000	7-14	.500	11-35	46-2.7	21-1	6	14	4	8	41-2.2
Career	40-0	310-7.8	26-46	.565	0-2	.000	14-30	.457	15-53	68-1.7	49-2	11	25	10	10	66-1.7

HESS' CAA STATISTICS

Season	G-GS	Min-Avg	FG-A	Pct	3FG-A	Pct	FT-A	Pct	OR-DR	Reb-Avg	PF-FO	Α	то	Blk	St	Pts-Avg
2006-07	13-0	74-5.7	4-5	.800	0-0	.000	0-1	.000	1-10	11-0.8	16-1	4	7	4	2	8-0.6
2007-08	8-0	109-13.6	11-15	.733	0-0	.000	3-5	.600	3-24	27-3.4	12-0	3	11	3	7	25-3.1
Career	21-0	184-8.8	15-20	.750	0-0	.000	3-6	.500	4-34	38-1.8	28-1	7	18	7	9	33-1.6

Z

7:00

Ś

5]

SINGLE-GAME HIGHS

				~	_										_	-	_	
POINTS	2 at North Florida (19/7/07)		🔲 Fr.	- G -	6-4	1-19	90 - B	ross	sard,	Que	bec/	Cha	mp	lai	n St	. La	mb	ərt 📲
Season Career	3 at North Florida (12/7/07) 3 at North Florida (12/7/07)		aw the first act														colle	giate
FIELD GOALS			nts on a lay-u layed three m														riar	
Season Career	1 at North Florida (12/7/07) 1 at North Florida (12/7/07)	• Pl	ayed for head	l coad	ch Jo	ohn E	Dangel	as, re	egarde	d as	one c	of the	op c	coa	ches	in C	ana	da, at 💧
	× ,		College of Cl	namp	lain	5î. L	.ambe	rt in N	viontre	ai, Q	uepe	c, wni	ch is	s kn	iown	tor	oroa	
FIELD GOAL A Season Career	1 at North Florida (12/7/07) 1 at North Florida (12/7/07)	• R • E	ated the No. arned MVP he	onors	s at t	he H	lagen [·]	Tourn	namen	t								
3-Р оімт F ield Season Career	GOALS	the • A	n excellent le Q-Ball All-Sta veraged 20 p onto and Otta	ar Cla oints	assio	c dun	ik cont	est										from
3-Роінт Field Season Career	GOAL ATTEMPTS	• A	t the 2005-06 amplain team	6 Can				s Ath	letic A	SSOC	iation	(CC/	λA)	Nat	tiona	ls, h	elpe	Ē
Free Throws Season Career	1 at North Florida (12/7/07) 1 at North Florida (12/7/07)																	
FREE THROW A Season Career	Aттемртs 2 at North Florida (12/7/07) 2 at North Florida (12/7/07)																	-
Rebounds Season Career	1 at North Florida (12/7/07) 1 at North Florida (12/7/07)																	3AN: 00, 2000
Assists Season Career																		
S TEALS Season Career		Date N10 N15 N20	at Georgetown at N.C. State	LAZ Min F			'S 200 3FG-A		GAME FT-A DNP DNP DNP	-BY-(Pct				ICS A	то	в	s	Pts
BLOCKED SHO	TS	N25 N28	at Wagner Houston Baptist						DNP									
Season		D5	at Richmond at VCU						DNP DNP									
Career		D5 D7 D20	at VCU at North Florida VMI	1		1.000	0-0	.000	DNP 1-2 DNP	.500	0-1	1	0	0	0	0	0	3
		D5 D7 D20 D22 D29	at VCU at North Florida VMI Montreat at Hampton	4	0-0	.000	0-0	.000	DNP 1-2 DNP 0-0 DNP	.000	0-0	1 0	0	0	2	0	0	3
Career	4 vs. Montreat (12/22/07) 4 vs. Montreat (12/22/07)	D5 D7 D20 D22 D29 D31 J2 J10 J12 J19 J23 J26 J10 J30 F2 F6 F9 F13 F16 F20 F27 M1	at VCU at North Florida VMI Montreat at Hampton Fairfield Delaware at Old Dominion James Madison at Georgia State Northeastern Towson at Drexel Old Dominion at James Madisor UNC Wilmington Hofstra at Northeastern at Northeastern at Northeastern at Nortwastern at Towson Drexel at George Mason	4 3					DNP 1-2 DNP 0-0			1 0 0	-					9

LAZAR	E2CO/2	CAREER 3		ics												
Season	G-GS	Min-Avg	FG-A	Pct	3FG-A	Pct	FT-A	Pct	OR-DR	Reb-Avg	PF-FO	Α	то	Blk	St	Pts-Avg
2007-08	3-0	8-2.7	1-1	1.000	0-0	.000	1-2	.500	0-1	1-0.3	0-0	0	2	0	0	3-1.0
Career	3-0	8-2.7	1-1	1.000	0-0	.000	1-2	.500	0-1	1-0.3	0-0	0	2	0	0	3-1.0
				_		_		_				_			_	_
Season	G-GS	Min-Avg	FG-A	Pct	3FG-A	Pct	FT-A	Pct	OR-DR	Reb-Avg	PF-FO	Α	то	Blk	St	Pts-Avg
2007-08	0-0	0-0.0	0-0	.000	0-0	.000	0-0	.000	0-0	0-0.0	0-0	0	0	0	0	0-0.0
Career	0-0	0-0.0	0-0	.000	0-0	.000	0-0	.000	0-0	0-0.0	0-0	0	0	0	0	0-0.0

So. - G - 6-3 - 175 - Phoenix, Ariz./Brophy Prep



• Despite scoring only five points against Drexel (1/23/08) turned in a solid floor game with season-best seven rebounds and three assists compared to just one turnover in 39 minutes

• Hit for 16 points in the Tribe's comeback victory over James Madison (1/9/08)

• Scored a career-high 24 points, including 22 in the second half at Old Dominion (1/5/08), and also added a career-high tying four steals

 \bullet Broke out of a shooting slump, knocking down 4-of-6 from 3-point range against the Monarchs

- Ranks among the CAA leaders in nine statistical categories
- Led W&M in points (15) and assists (4) in the CAA opener at VCU (12/5/07)

• Equaled his career high with seven assists compared to only one turnover at Richmond (11/28/07)

• Has led W&M in scoring with 18 at Wagner (11/20/07) and 19 agianst Houston Baptist (11/25/07)

- Topped the Tribe in rebounding for the second straight game at N.C. State (11/15/07) with six boards and finished with nine points on a perfect 6-of-6 from the free throw line
- Led W&M in minutes (38), rebounds (7), assists (4), 3-point field goals (4) and steals (2)
- in the Tribe's game against No. 5 Georgetown (11/10/07)
- CAA All-Rookie Selection in 2006-07

Z

7:00

Š

HARRISONBURG.

AT JAMES MADISON | JAN. 30, 2008

• Broke out of a slump with 11 points, including back-to-back 3-pointers in the second half to extend the Tribe's lead to double digits at James Madison (2/7/07)

- Named CAA Rookie of the Week on two occasions (Nov. 13 and Jan. 8)
- Connected on a career-high tying four 3-point field goals, scoring 13 points and pulling down a team-high eight rebounds vs. Northeastern (1/6/07)
- Led the Tribe in points (18), rebounds (9), assists (7), steals (4) and minutes played (38) at Kansas State (11/11/06)

• Father, Jeff Schneider, played basketball at Virginia Tech and was drafted by the Houston Rockets in the fifth round of the 1982 NBA Draft

		50	CHNET		's 200'	7-08	GAME-BY-	GAME	STA.	ттет	TCS				
Date	Орр М	/lin	FG-A	Pct	3FG-A	Pct	FT-A Pct	O-D	Tot	PF	A	то	в	s	Pts
N10	 at Georgetown 	38	5-12	.417	4-8	.500	0-0 .000	3-4	7	0	4	4	0	2	14
N15	 at N.C. State 	34	1-5	.200	1-3	.333	6-6 1.000	4-2	6	0	1	2	0	2	9
N20	 at Wagner 	32	5-9	.556	4-6	.667	4-6 .667	0-3	3	4	3	3	0	0	18
N25	Houston Baptist	28	6-11	.545	4-7	.571	3-3 1.000	1-1	2	2	3	0	0	2	19
N28	 at Richmond 	36	2-9	.222	2-7	.286	2-2 1.000	1-5	6	2	7	1	0	2	8
D5	 at VCU 	36	4-12	.333	2-6	.333	5-6 .833	1-4	5	1	4	1	0	1	15
D7	 at North Florida 	36	2-10	.200	1-3	.333	2-2 1.000	2-3	5	1	4	2	0	2	7
D20	• VMI	34	4-11	.364	3-9	.333	5-7 .714	1-4	5	3	4	5	0	1	16
D22	Montreat	26	2-5	.400	1-3	.333	4-4 1.000	2-4	6	1	5	1	0	3	9
D29	 at Hampton 	36	3-10	.300	1-5	.200	7-7 1.000	2-5	7	4	4	6	0	2	14
D31	 Fairfield 	36	1-7	.143	1-5	.200	3-4 .750	0-4	4	3	5	2	0	2	6
J2	 Delaware 	34	0-7	.000	0-6	.000	3-4 .750	1-3	4	4	2	2	0	0	3
J5	 at Old Dominion 	34	5-7	.714	4-6	.667	10-12 .833	0-2	2	0	3	1	0	4	24
J9	 James Madison 	37	4-9	.444	2-6	.333	6-9 .667	1-2	3	4	2	4	0	0	16
J12	· at Georgia State	34	4-7	.571	2-4	.500	0-0 .000	1-6	7	0	3	1	0	0	10
J16	 Northeastern 	35	2-6	.333	2-6	.333	4-4 1.000	1-2	3	2	1	3	0	2	10
J19	 Towson 	34	0-5	.000	0-2	.000	0-0 .000	0-6	6	4	2	0	0	2	0
J23	 at Drexel 	39	2-6	.333	1-5	.200	0-0 .000	0-7	7	4	3	1	0	3	5
J26	 Old Dominion 	37	3-8	.375	2-6	.333	2-2 1.000	0-2	2	1	6	1	0	0	10
J30	at James Madison	1													
F2	UNC Wilmington														
F6	Hofstra														
F9	at Northeastern														
F13	at UNCW														
F16	at Towson														
F20	Drexel														
F27	at George Mason														
M1	VCU														
• Gam	es started														

SINGLE-GAME HIGHS

POINTS Season 24 at Old Dominion (1/5/08) 24 at Old Dominion (1/5/08) Career FIELD GOALS Season 6 vs. Houston Baptist (11/25/07) Career 6 vs. Houston Baptist (11/25/07) FIELD GOAL ATTEMPTS 12 at VCU (12/5/07) Season 12 at Georgetown (11/10/07) 14 at Kansas State (11/11/06) Career 3-POINT FIELD GOALS Season 4, four times, most recent: at Old Dominion (1/5/08) Career 4, six times, most recent: at Old Dominion (1/5/08) **3-POINT FIELD GOAL ATTEMPTS** 9 vs. VMI (12/20/07) Season Career 9 vs. VMI (12/20/07) 9 at Kansas State (11/11/06) **FREE THROWS** Season 10 at Old Dominion (1/5/08) 10 at Old Dominion (1/5/08) Career FREE THROW ATTEMPTS 12 at Old Dominion (1/5/08) Season Career 12 at Old Dominion (1/5/08) REBOUNDS 7, three time, most recently Season at Drexel (1/23/08) 9 at Kansas State (11/11/06) Career Assists Season 7 at Richmond (11/28/07) Career 7 at Richmond (11/28/07) 7 at Kansas State (11/11/06) **S**TEALS Season 4 at Old Dominion (1/5/08) 4 at Old Dominion (1/5/08) Career 4 at Kansas State (11/11/06) **BLOCKED SHOTS** Season None Career None

MINUTES Season Career

39 at Drexel (1/23/08) 39 at Drexel (1/23/08)

SCHNEIDER'S CAREER STATISTICS

Season	G-GS	Min-Avg	FG-A	Pct	3FG-A	Pct	FT-A	Pct	OR-DR	Reb-Avg	PF-FO	Α	то	Blk	St	Pts-Avg
2006-07	26-24	786-30.2	60-186	.323	42-141	.298	49-73	.672	22-69	91-3.5	64-0	69	48	0	24	211-8.1
2007-08	19-18	656-34.5	55-156	.353	37-103	.359	66-78	.846	21-69	90-4.7	40-0	66	40	0	30	213-11.2
Career	45-42	1442-32.0	115-342	.336	79-244	.324	115-151	.762	43-138	181-4.0	104-0	135	88	0	54	424-9.4

SCHNEIDER'S CAA STATISTICS

Season	G-GS	Min-Avg	FG-A	Pct	3FG-A	Pct	FT-A	Pct	OR-DR	Reb-Avg	PF-FO	Α	то	Blk	St	Pts-Avg
2006-07	17-15	521-30.6	41-126	.325	27-96	.281	29-43	.674	17-46	63-3.7	41-0	42	27	0	12	139-8.2
2007-08	9-9	320-35.5	24-67	.358	15-47	.319	30-37	.811	5-34	39-4.3	20-0	26	14	0	12	93-10.3
Career	26-24	841-32.3	65-193	.337	42-143	.294	59-80	.738	22-79	102-3.9	61-0	68	41	0	24	232-8.9

](|)

SEXTON

SINGLE-GAME HIGHS

Р оімтs Season	5 vc Montroat (12/22/07)	Fr G - 6-3 - 180 - Myrtle, Miss./West Union
Career	5 vs. Montreat (12/22/07) 5 vs. Montreat (12/22/07)	 Knocked down a 3-pointer in each of the last four games
	, , , , , , , , , , , , , , , , , , ,	• Dished out a career-high two assists in the victory at Old Dominion (1/5/08)
FIELD GOAL Season	s 1, eight times, most recently	• Scored a career-high five points while also blocking his first career shot and tallying his
Season	vs. Old Dominion (1/26/08)	first career steal against Montreat (12/22/07)
Career	1, eight times, most recently	Dished out his first career assist at North Florida (12/7/07)
	vs. Old Dominion (1/26/08)	Pulled down a career-high three rebounds at Richmond (11/28/07)
FIELD GOAL		• Knocked down his first career 3-pointer to give W&M a 36-33 lead in the first half against
Season	3 at Georgia State (1/12/08)	Houston Baptist (11/25/07)
Caroor	3 vs. Fairfield (12/31/07)	• Scored his first collegiate points knocking down a pair of free throws, while playing a 11
Career	3 at Georgia State (1/12/08) 3 vs. Fairfield (12/31/07)	minutes off the bench at Wagner (11/20/07)
	· · · · · ·	• Came off the bench for the first action of his W&M career against N.C. State (11/15/07)
3-POINT FIE		and pulled down a rebound
Season	1, seven times, most recently vs. Old Dominion (1/26/08)	• Saw five minutes of action in the Tribe's exhibition win and pulled down a rebound
Career	1, seven times, most recently	Earned second-team all-state honors in Mississippi as a senior
	vs. Old Dominion (1/26/08)	• Finished his high school career with 2,969 career points
3-POINT FIE	LD GOAL ATTEMPTS	• As a senior at West Union, averaged a triple-double with 32.7 points, 12 rebounds and 11.1 assists per game to go along with four steals per contest
Season	2, five time, most recently	Played his freshman and sophomore seasons at Munford in Memphis, Tenn.
0	vs. Old Dominion (1/26/08)	Named District AAA Player of the Year as a sophomore
Career	2, five times, most recently vs. Old Dominion (1/26/08)	• Garnered <i>Covington Star Ledger</i> and <i>Mullington Star</i> Player of the Year honors at
	va. old Dominion (1/20/00)	Munford
FREE THROW		• Had nine games of over 40 points in two seasons at West Union, including a career-high
Season	2 vs. Montreat (12/22/07) 2 at Wagner (11/20/07)	50 points against South Pontotoc on Dec. 15, 2006
Career	2 vs. Montreat (12/22/07)	Named a pre-season Clarian Ledger Mississippi Dandy Dozen list
	2 at Wagner (11/20/07)	 Garnered District 2-A Player of the Year honors as a senior
FREE THROW	N ATTEMPTS	 Set the North Mississippi All-Star Game scoring record with 38 points
Season	5 at North Florida (12/7/07)	
Career	5 at North Florida (12/7/07)	
REBOUNDS		
Season	3 at Richmond (11/28/07)	SEXTON'S 2007-08 GAME-BY-GAME STATISTICS Date Opp Min FG-A Pct 3FG-A Pct FT-A Pct O-D Tot PF A TO B S Pts
Career	3 at Richmond (11/28/07)	N10 at Georgetown DNP N15 at N.C. State 4 0-0 .000 0-0 .000 0-1 .000 0-1 1 0 0 1 0 0 0
Assists		N20 at Wagner 11 0-1 .000 0-1 .000 2-2 1.000 0-0 0 0 0 0 0 0 2
Season Career	2 at Old Dominion (1/5/08)	N28 at Richmond 7 0-0 .000 0-0 .000 0-0 .000 0-3 3 1 0 2 0 0 0
Career	2 at Old Dominion (1/5/08)	D5 at VCU DNP D7 at North Florida 10 0-1 .000 0-1 .000 1-5 .200 1-1 2 3 1 0 0 0 1
STEALS		D20 VMI DNP D22 Montreat 8 1-1 1.000 1-1 1.000 2-2 1.000 0-2 2 1 0 0 1 1 5
Season	1 at Georgia State (1/12/08) 1 vs. Montreat (12/22/07)	D29 at Hampton 10 0-1 .000 0-1 .000 0-0 .000 0-1 1 1 0 1 0 0 0
Career	1 at Georgia State (1/12/08)	J2 Delaware 10 0-3 .000 0-1 .000 0-0 .000 0-1 1 0 0 0 0 0 0
00.00	1 vs. Montreat (12/22/07)	J5 at Old Dominion 9 0-0 .000 0-0 .000 0-0 .000 0-0 0 2 0 0 0 0 J9 James Madison 10 0-2 .000 0-1 .000 0-0 .000 0-0 0 0 0 0 0 0 0 0
Di sover C		J12 at Georgia State 15 1-3 .333 0-2 .000 0-0 .000 1-0 1 1 0 0 1 1 2 J16 Northeastern 8 1-2 .500 1-1 1.000 0-0 .000 0-1 1 0 0 0 3
BLOCKED SI Season		J19 Towson 13 1-2 .500 1-2 .500 0-0 .000 0-0 0 1 0 0 0 0 3
000000		
	1 at Georgia State (1/12/08) 1 vs. Montreat (12/22/07)	J23 at Drexel 11 1-1 1.000 1-1 0.000 0-1 1 2 0 2 0 0 3 J26 Old Dominion 11 1-2 .500 1-2 .500 0-0 .000 1-0 1 0 0 0 3
Career	1 vs. Montreat (12/22/07) 1 at Georgia State (1/12/08)	
Career	1 vs. Montreat (12/22/07)	J26 Old Dominion 11 1-2 .500 1-2 .000 1-0 1 0 0 0 3 J30 at James Madison F2 UNC Wilmington F2 UNC Wilmington F6 Hofstra
MINUTES	1 vs. Montreat (12/22/07) 1 at Georgia State (1/12/08) 1 vs. Montreat (12/22/07)	J26 Old Dominion 11 1-2 .500 1-0 0 0 0 0 3 J30 at James Madison F2 UNC Wilmington 1 0 0 0 0 3 F6 Hofstra F9 at Northeastern 1 <td< td=""></td<>
MINUTES Season	1 vs. Montreat (12/22/07) 1 at Georgia State (1/12/08) 1 vs. Montreat (12/22/07) 15 at Georgia State (1/12/08)	J26 Old Dominion 11 1-2 .500 1-2 .500 1-0 1 0 0 0 0 3 J30 at James Madison F2 UNC Wilmington F6 Hofstra F9 at Northeastern F13 at UNCW F16 at Towson F2 Drexel F2 F3 F3 F3 F3 F3 F4 F4
MINUTES	1 vs. Montreat (12/22/07) 1 at Georgia State (1/12/08) 1 vs. Montreat (12/22/07)	J26 Old Dominion 11 1-2 .500 1-2 .500 1-0 1 0 0 0 0 3 J30 at James Madison F2 UNC Wilmington 1 1 0 0 0 0 3 F6 Hofstra F6 F1 at Northeastern 5 1
MINUTES Season	1 vs. Montreat (12/22/07) 1 at Georgia State (1/12/08) 1 vs. Montreat (12/22/07) 15 at Georgia State (1/12/08)	J26 Old Dominion 11 1-2 .500 1-2 .500 1-0 1 0 0 0 0 3 J30 at James Madison F2 UNC Wilmington 1 0 0 0 0 3 F2 UNC Wilmington 1 1 0 0 0 0 3 F6 Hofstra 1 1 1 0 0 0 0 3 F13 at Northeastern 1

SEXTO	N'S CA	REER STAT	ΓΙSTICS													
Season	G-GS	Min-Avg	FG-A	Pct	3FG-A	Pct	FT-A	Pct	OR-DR	Reb-Avg	PF-FO	Α	то	Blk	St	Pts-Avg
2007-08	16-0	152-9.5	8-24	.333	7-18	.389	5-10	.500	3-12	15-0.9	10-0	3	7	2	2	28-1.8
Career	16-0	152-9.5	8-24	.333	7-18	.389	5-10	.500	3-12	15-0.9	10-0	3	7	2	2	28-1.8
SEXTO		Α STATIST														
JEATU	N 3 CA		103													
Season	G-GS	Min-Avg	FG-A	Pct	3FG-A	Pct	FT-A	Pct	OR-DR	Reb-Avg	PF-FO	Α	то	Blk	St	Pts-Avg
2007-08	8-0	87-10.9	5-15	.333	4-10	.400	0-0	.000	2-3	5-0.6	4-0	2	2	1	1	14-1.8
Career	8-0	87-10.9	5-15	.333	4-10	.400	0-0	.000	2-3	5-0.6	4-0	2	2	1	1	14-1.8

AT JAMES MADISON JAN. 30, 2008 | HARRISONBURG, VA. | 7:00 PM

24



Z

7:00

Z.

HARRISONBURG.

AT JAMES MADISON | JAN. 30, 2008 |

2007-08 W&M MEN'S BASKETBALL GAMES NOTES

Jr. - F - 6-5 - 250 - Greenville, S.C./Oak Hill Academy (Va.)

- · Had surgery and will missed the remainder of the 2007-08 season
- Led the Tribe bench in scoring and rebounding with five points and three boards against No. 5 Georgetown (11/10/07)
- Tribe's leading scorer in the exhibition win over St. Andrews, earning the start and scoring
- 15 points on 6-of-7 shooting and pulling down a team-high six rebounds
- Was a pefrect 2-of-2 from 3-point range against the Knights
- Scored seven or more points off the Tribe bench in 11 games last season
- Led the Tribe bench in scoring on 12 occasions and was the leading scorer off the bench averaging 5.5 points per game
- Despite only starting four games, has led the Tribe in rebounding on a team-high eight different occasions
- Scored nine points and pulled down a team-high six rebounds at Drexel (2/21/07)

• Pulled down five rebounds and notched a career-high three blocked shots against Drexel (2/14/07)

• Hit his second 3-pointer of the season at Hofstra on his way to eight points and a teamhigh six rebounds

• Turned a career effort at Delaware (1/13/07) with 16 points on 5-of-9 from the field and 6-of-6 from the free throw line, including a team-high nine rebounds

• Scored 12 points and pulled down a team high five rebounds in 23 minutes vs. VCU (1/10/07)

• Connected on first career 3-pointer at Georgia State (1/8/07)

• Came off the bench and scored 11 points on 4-of-5 shooting from the field to go along with four rebounds in the Tribe's win at George Mason (1/3/07)

• Played for national power Oak Hill Academy in 2004-05, which ended the season ranked No. 1 in the nation in the USA Today Super 25 Boys' Basketball Rankings and finished the season with a record of 34-2

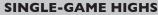
					2007-0					TATIS		S				
		Min	FG-A	Pct		Pct	FT-A	Pct	O-D	Tot	PF	Α	то	в	s	Pts
V10	at Georgetown	17	2-6	.333	1-4	.250	0-0	.000	1-2	3	3	0	1	1	0	5
V15	at N.C. State	_					DNP				_					_
V20	at Wagner	5	1-3	.333	0-0	.000	0-0	.000	1-1	2	0	0	0	0	1	2
V25	Houston Baptist						DNP				-		-		-	
128	at Richmond	16	4-10	.400	0-0	.000	2-5	.400	4-0	4	3	0	0	1	0	10
05	at VCU	10	0-3	.000	0-0	.000	1-2	.500	1-1	2	0	1	0	0	0	1
07	at North Florida						DNP									
220	VMI						DNP									
022 029	Montreat						DNP DNP									
D29 D31	at Hampton Fairfield						DNP									
12	Delaware						DNP									
12 15	at Old Dominion						DNP									
9	James Madison						DNP									
112	at Georgia State						DNP									
116	Northeastern						DNP									
119	Towson						DNP									
123	at Drexel						DNP									
26	Old Dominion						DNP									
130	at James Madisor	n														
2	UNC Wilmington															
-6	Hofstra															
9	at Northeastern															
13	at UNCW															
16	at Towson															
20	Drexel															
-27	at George Mason VCU															

SMITH'S CAREER STATISTICS

Season	G-GS	Min-Avg	FG-A	Pct	3FG-A	Pct	FT-A	Pct	OR-DR	Reb-Avg	PF-FO	Α	то	Blk	St	Pts-Avg
2005-06	27-3	252-9.3	23-51	.451	0-1	.000	23-35	.657	16-40	56-2.1	25-1	4	21	6	5	69-2.6
2006-07	30-4	442-14.7	61-116	.526	2-9	.222	41-59	.695	48-59	107-3.6	65-1	12	36	8	7	165-5.5
2007-08	4-1	48-12.0	7-22	.318	1-4	.250	3-7	.429	7-4	11-2.8	5-0	1	1	2	1	18-4.5
Career	61-8	742-12.2	91-189	.481	3-14	.214	67-101	.663	71-103	174-2.9	95-2	17	58	16	13	252-4.1

SMITH'S CAA STATISTICS

Season	G-GS	Min-Avg	FG-A	Pct	3FG-A	Pct	FT-A	Pct	OR-DR	Reb-Avg	PF-FO	Α	то	Blk	St	Pts-Avg
2005-06	17-1	160-9.4	14-29	.483	0-1	.000	13-20	.650	10-27	37-2.2	17-1	2	11	2	3	41-2.4
2006-07	18-2	260-14.4	33-63	.524	2-7	.286	29-37	.784	35-34	69-3.8	35-0	9	22	3	3	97-5.4
2007-08	1-1	10-10.0	0-3	.000	0-0	.000	1-2	.500	1-1	2-2.0	0-0	1	0	0	0	1-1.0
Career	36-4	430-11.9	47-95	.495	2-8	.250	43-59	.729	46-62	108-3.0	52-1	12	33	5	6	139-3.9



	SING	E-GAME HIGHS
nst	Р оімтs Season Career	10 at Richmond (11/28/07) 16 at Delaware (1/13/07)
ng	FIELD GOALS Season Career	4 at Richmond (11/28/07) 5 at Delaware (1/13/07)
ch	FIELD GOAL AT Season Career	темртя 10 at Richmond (11/28/07) 10 at Richmond (11/28/07)
jht	3-POINT FIELD Season Career 1	GOALS 1 at Georgetown (11/10/07) , three times, most recently:
kel		at Georgetown (11/10/07)
m-	3-POINT FIELD Season Career	GOAL ATTEMPTS 4 at Georgetown (11/10/07) 4 at Georgetown (11/10/07)
nd		4 at Georgetown (11/10/07)
U	Free Throws Season Career	2 at Richmond (11/28/07) 6 at Delaware (1/13/07)
ng ed he	FREE THROW A Season Career REBOUNDS Season Career	5 at Richmond (11/28/07) 6, four times, most recently vs. Georgia State (3/2/07) 4 at Richmond (11/28/07) 9 at Delaware (1/13/07)
ts 5	Assists Season Career 2 Steals	1 at VCU (12/5/07) 2 vs. Old Dominion (2/24/07)
2 10 1	Season Career	1 at Wagner (11/20/07) 2 at Navy (11/28/06) 2 at Towson (12/3/05)
	BLOCKED SHOT Season Career	s 1 at Richmond (11/28/07) 1 at Georgetown (11/10/07) 3, two times, most recently vs. Drexel (2/14/07)
	MINUTES Season Career	17 at Georgetown (11/10/07) 24 at Delaware (1/13/07)

SINGLE-GAME HIGHS

- G - 6-1 - 195 - Kolas, Norway/Norwegian College of Elite Sport Fr. POINTS Season 1 vs. Montreat (12/22/07) • Pulled down his first career rebound against Fairfield (12/31/07) 1 vs. Montreat (12/22/07) Career · Scored his first collegiate point on a free throw in five minutes of action against Montreat FIELD GOALS (12/22/07)Season · Saw the first action of his W&M career and finished with an assist at North Florida Career (12/7/07)• Played in the Tribe's exhibition win over St. Andrews, scoring two points in two minutes FIELD GOAL ATTEMPTS 1 vs. Montreat (12/22/07) A three-year co-captain at the Norwegian College of Elite Sport Season 1 vs. Montreat (12/22/07) · Played for BÆrums Verk in the Norwegian Junior National Team League Career · Won back-to-back Norwegian National Junior Men's Championship with BÆrums Verk 3-POINT FIELD GOALS in 2005 and 2006 Season · Selected as the league's MVP in 2006 Career · Won the Norwegian 2nd division men's league and the U20 championship with Club 3-POINT FIELD GOAL ATTEMPTS 3B Season Averaged 16 points per game in the Norwegian Elite League (BLNO) Career A member of the Norwegian Senior National Team and has played on numerous youth national teams **FREE THROWS** Season 1 vs. Montreat (12/22/07) Career 1 vs. Montreat (12/22/07) FREE THROW ATTEMPTS Season 2 vs. Montreat (12/22/07) Career 2 vs. Montreat (12/22/07) REBOUNDS 1 vs. Fairfield (12/31/07) Season 1 vs. Fairfield (12/31/07) Career Assists Season 1 at North Florida (12/7/07) Career 1 at North Florida (12/7/07) STEALS SKARA'S 2007-08 GAME-BY-GAME STATISTICS **Opp** at Georgetown at N.C. State at Wagner Min Pct 3FG-A Pct FT-A DNP то в s Pts Pct O-D Tot Α Date FG-A Season N10 Career N15 N20 DNP DNP N25 Houston Baptist DNP **BLOCKED SHOTS** at Richmond at VCU N28 DNP Season DNF D5 D7 at North Florida 0-0 .000 .000 0 Career 2 0-0 .000 0-0 0-0 0 1 0 0 0 D20 D22 D29 VMI Montreat DNP 0-1 .000 0-0 .500 0-0 0 0 0 0 0 5 .000 0 1 MINUTES at Hampton DNF D31 Fairfield 2 0-0 .000 0-0 .000 0-0 .000 0-1 0 0 0 0 0 0 5 vs. Montreat (12/22/07) Season DNF J2 J5 Delaware Career 5 vs. Montreat (12/22/07) at Old Dominion DNP J9 J12 J16 James Madison at Georgia State DNP DNF Northeastern DNP Towson at Drexel DNP DNP J19 J23 J26 Old Dominion DNP at James Madison UNC Wilmington J30 F2 F6 Hofstra F0 F9 F13 F16 at Northeastern at UNCW at Towson Drexel F20 at George Mason F27 M1 VCU · Games started

AT JAMES MADISON

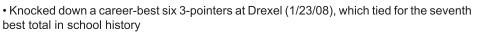
JAN. 30, 2008 | HARRISONBURG, VA.

7:00 PM

SKARA	S CAR	EER STATI	STICS													
Season	G-GS	Min-Avg	FG-A	Pct	3FG-A	Pct	FT-A	Pct	OR-DR	Reb-Avg	PF-FO	Α	то	Blk	St	Pts-Avg
2007-08	3-0	9-3.0	0-1	.000	0-0	.000	1-2	.500	0-1	1-0.3	0-0	1	1	0	0	1-0.3
Career	3-0	9-3.0	0-1	.000	0-0	.000	1-2	.500	0-1	1-0.3	0-0	1	1	0	0	1-0.3
SKARA	'S CAA	STATISTI	CS													
Season	G-GS	Min-Avg	FG-A	Pct	3FG-A	Pct	FT-A	Pct	OR-DR	Reb-Avg	PF-FO	Α	то	Blk	St	Pts-Avg
2007-08	0-0	0-0.0	0-0	.000	0-0	.000	0-0	.000	0-0	0-0.0	0-0	0	0	0	0	0-0.0
Career	0-0	0-0.0	0-0	.000	0-0	.000	0-0	.000	0-0	0-0.0	0-0	0	0	0	0	0-0.0



Sr. - G - 6-2 - 190 - Overland Park, Kan./St. Thomas Aquinas



• Became only the sixth W&M player to connect on six or more treys in a game

• Dished out a team and season-high four assists to go along with a team-best four rebounds against Northeastern (1/16/08)

• Led W&M to a comeback victory with 11 points, including eight in the second half at Georgia State (1/12/08)

• More important than his points was the defensive effort he put on GSU's leading scorer Leonard Mendez in the final 15 minutes, limiting him to just two points when W&M switch from zone to a man-to-man defense

• Led W&M with a season and game-high 18 points, hitting on 3-of-4 from 3-point range and a career-best 5-of-6 from the free throw line in a comeback win over JMU (1/9/08)

• Produced back-to-back double-digit scoring games for the first time in 2007-08 with 12 points against Fairfield (12/31/07) and Delaware (1/2/08)

• Scored his 800th collegiate point on one of his four 3-pointers in the victory over Fairfield

• Led W&M in scoring on two occasions this season with 13 at Richmond (11/28/07) and 12 at North Florida (12/7/07)

• Equaled his career high with 25 points on 9-of-14 shooting at UNCW (2/10/07), including 18 second-half points

• Led W&M in scoring with a season-high 21 points on 8-of-11 shooting, including 5-of-6 from 3-point range against James Madison (1/31/07)

• Has knocked down four or more 3-pointers on 15 occasions during his career

• Notched his second career 20-plus point game with a season-high 21 at Georgia State (1/14/06), including five 3-point field goals

• Scored career-high 25 points, shooting 10-of-19 from the floor and 5-of-11 from the 3-point line in 41 minutes in double-overtime game against George Mason (2/12/05)

Date	Opp Min	FG-A	Pct	2007-0 3FG-A	Pct	FT-A	Pct	0-D	Tot	PF	Ā	то	в	s	Pts
N10	 at Georgetown 29 	3-11	.273	2-9	.222	0-0	.000	2-5	7	1	2	0	0	1	8
N15	at N.C. State 32	2-9	.222	1-5	.200	1-2	.500	2-3	5	2	2	1	0	0	6
N20	 at Wagner 30 	5-10	.500	3-7	429	1-2	.500	0-3	3	2 5	3	4	0	2	14
N25	Houston Baptist 31	3-6	.500	2-4	.500	0-0	.000	1-2	3	1	2	1	0	2	8
N28	• at Richmond 30	4-7	.571	4-6	.667	1-2	.500	0-2	2	1	3	2	0	0	13
D5	• at VCU 30	1-5	.2000	0-4	.000	0-0	.000	0-1	1	0	2	4	0	0	2
D7	at North Florida 29	4-12	.333	3-7	.429	1-2	.500	0-2	2	2	1	1	0	2	12
D20	• VMI 32	3-4	.750	2-3	.667	0-0	.000	0-6	6	1	1	7	1	1	8
D22	Montreat 19	2-5	.400	1-3	.333	0-0	.000	1-2	3	2 2	3	1	0	1	5
D29	at Hampton 22	0-7	.000	0-5	.000	0-0	.000	0-0	0	2	0	2	0	4	0
D31	Fairfield 31	4-8	.500	4-8	.500	0-0	.000	0-5	5	1	2	0	0	0	12
J2	Delaware 30	5-10	.500	2-5	.400	0-0	.000	0-1	1	0	2 2	2	0	1	12
J5	 at Old Dominion 30 	2-5	.400	2-3	.667	1-2	.500	1-7	8	2	2	1	0	1	7
J9	 James Madison 34 	5-7	.714	3-4	.750	5-6	.833	0-2	2	2 2 2 2 2 2 2 2	2	4	0	1	18
J12	 at Georgia State 30 	4-10	.400	3-8	.375	0-1	.000	0-1	1	2	3	2	0	2	11
J16	Northeastern 36	2-7	.286	2-6	.333	0-0	.000	0-4	4	2	4	2	0	0	6
J19	Towson 30	3-8	.375	2-6	.333	2-2	1.000	2-1	3	2	2	0	0	1	10
J23	at Drexel 38	6-10	.600	6-9	.667	0-0	.000	0-2	2	2	2	7	0	1	18
J26	Old Dominion 25	1-9	.111	1-7	.143	0-0	.000	1-1	2	2	3	1	0	1	3
J30	at James Madison														
F2	UNC Wilmington														
F6	Hofstra														
F9	at Northeastern														
F13	at UNCW														
F16	at Towson														
F20	Drexel														
F27	at George Mason														
M1	VCU nes started														

SINGLE-GAME HIGHS

SI	NGLE-GAME HIGHS
Р оімтs Season Career	18 at Drexel (1/23/08) 18 vs. James Madison (1/9/08) 25 at UNC Wilmington (2/10/07)
FIELD GO	6 at Drexel (1/23/08)
	10 vs. George Mason (2/12/05) AL ATTEMPTS
Season Career	12 at North Florida (12/7/07) 19 vs. George Mason (2/12/05)
Season Career	6 at Drexel (1/23/08) 6 at Drexel (1/23/08)
3-Р оімт F Season	EILD GOAL ATTEMPTS 9 at Drexel (1/23/08) 9 at Georgetown (11/10/07)
Career	11 vs. UNC Wilmington (2/3/07) 11 vs. George Mason (2/12/05)
FREE THR Season Career	ows 5 vs. James Madison (1/9/08) 5 vs. James Madison (1/9/08)
FREE THR Season Career	оw Аттемртз 6 vs. James Madison (1/9/08) 6 vs. James Madison (1/9/08) 6 vs. Hampton (12/30/04)
REBOUNDS Season Career	s 8 at Old Dominion (1/5/08) 9 vs. North Florida (12/8/06)
Assists Season Career	4 vs.Northeastern (1/16/08) 6 vs. Towson (1/26/05)
Steals Season Career	4 at Hampton (12/29/07) 5 vs. Maine (11/18/05) 5 vs. Longwood (12/1/04)
BLOCKED Season Career	Sнотs 1 vs. VMI (12/20/07) 1, six times, most recently vs. VMI (12/20/07)
MINUTES Season Career	38 at Drexel (1/23/08) 41 vs. George Mason (2/12/05)

MANN'S CAREER STATISTICS

1 1/ 11 11 1	S SAILE															
Season	G-GS	Min-Avg	FG-A	Pct	3FG-A	Pct	FT-A	Pct	OR-DR	Reb-Avg	PF-FO	Α	то	Blk	St	Pts-Avg
2004-05	29-18	696-24.0	82-226	.363	37-121	.306	25-36	.694	10-58	68-2.3	37-0	76	67	3	25	226-7.8
2005-06	28-7	611-21.8	72-196	.367	51-124	.411	23-30	.767	7-56	63-2.3	46-0	46	31	0	21	218-7.8
2006-07	30-27	833-27.8	97-251	.386	54-167	.323	26-33	.788	12-89	101-3.4	49-2	63	45	2	20	274-9.1
2007-08	19-18	568-29.9	59-150	.393	43-109	.394	12-19	.632	19-50	59-3.1	33-1	41	41	1	21	173-9.1
Career	106-70	2708-25.5	310-823	.377	185-521	.355	87-118	.737	39-253	292-2.8	164-3	226	183	6	87	891-8.4

MANN'S CAA STATISTICS Pct G-GS FG-A 3FG-A OR-DR Reb-Avg PF-FO то Blk Pts-Avg Season Min-Ava Pct FT-A Pct St 54-150 360 2004-05 18-11 460-25.6 21-7 16-22 7-36 43-2.4 25-0 33 145-8.1 2005-06 18-3 365-20.3 45-124 363 34-81 420 16-22 .727 4-29 33-1.8 26-0 26 37 18 0 8 140-7.8 2006-07 18-16 511-28.3 63-155 .406 40-110 364 15 - 19789 5-49 54-3.0 27-' 28 13 181-10.1 4-20 2007-08 9-9 29-71 408 404 8-10 800 24. 14-0 87-97 283 .31 4 n 8 63-35 1598-25 4 116-320 133 102 190-500 20-135 154-24 42 553-8.8 Career .380 .363 55-73 .753 92-1

SINGLE-GAME HIGHS

5 vs. Montreat (12/22/07)

5 vs. Montreat (12/22/07)

None

Роімтs Season

Career

Field Goals Season Career	2 vs. Montreat (12/22/07) 2 vs. Montreat (12/22/07)

FIELD GOAL ATTEMPTS

 Season
 4 vs. Montreat (12/22/07)

 Career
 4 vs. Montreat (12/22/07)

3-POINT FIELD GOALS

Season	
Career	

3-POINT FIELD GOAL ATTEMPTS

J-I OINT I IELD	OUAL ATTEMPTS
Season	1 at Georgetown (11/10/07)
Career	1 at Georgetown (11/10/07)

Free Throws Season

Care

Career

son	1 vs. Montreat (?	12/22/07)
eer	1 vs. Montreat (?	12/22/07)

FREE THROW ATTEMPT

FREE I HROW A	ATTEMPTS
Season	2 vs. Montreat (12/22/07) 2 at North Florida (12/7/07)
Career	2 vs. Montreat (12/22/07) 2 at North Florida (12/7/07)
REBOUNDS	
Season	3 vs. Montreat (12/22/07)
Career	3 vs. Montreat (12/22/07)
Assists	
Season	1 at North Florida (12/7/07) 1 at VCU (12/5/07)
Career	1 at North Florida (12/7/07) 1 at VCU (12/5/07)
STEALS	
Season	2 vs. Montreat (12/22/07)
Career	2 vs. Montreat (12/22/07)
BLOCKED SHOT	rs
Season	
Career	1 vs. Wagner (11/20/06)
MINUTES	
Season	14 vs. Montreat (12/22/07)



Sr. - G - 6-2 - 195 - Hampton, Va./Phoebus

• Scored on a driving lay-up in the Tribe's win over Fairfield (12/31/07)

- Started his first collegiate game against Montreat (12/22/07) and finished with five points, three rebounds and two steals
- Scored his first collegiate points on a backdoor lay-up in the opening half against the Cavaliers
- Saw eight minutes of action at North Florida (12/7/07) and recorded an assist to go along with his first career steal
- Played seven minutes against VCU (12/5/07), while dishing out his first career assist and finishing with a rebound
- Played against No. 5 Georgetown (11/10/07) and pulled down a rebound
- Saw eight minutes of action in the Tribe's exhibition win over St. Andrews
- Finished with two points, two rebounds, an assist, a blocked shot and a steal against the Knights
- Played in five games as a junior in 2006-07
- Saw the first action of his W&M career against Wagner (11/20/06) and finished with a rebound and a blocked shot

AT JAMES MADISON | JAN. 30, 2008 | HARRISONBURG, VA. | 7:00 PN

- Joined the Tribe as a walk-on prior to the 2006-07 season
- A three-year letterwinner as a point and shooting guard at Phoebus
- A 2004 Basketball Zooms Scholar-Athlete Award winner
- Was the Phoebus team captain in 2003-04
- · Lived and grew up in Italy

n Florida (12/7/07)		_				2007									_	-	_
· · · ·		Орр	Min	FG-A	Pct	3FG-A	Pct	FT-A	Pct	O-D	Tot	PF	A	то	B 0	S	Pts
at VCU (12/5/07)	N10	at Georgetown	1	0-1	.000	0-1	.000	0-0	.000	0-1	1	0	0	0		0	
1 Florida (12/7/07)	N15 N20	at N.C. State	1	0-0 0-0	.000	0-0 0-0	.000.	0-0 0-0	.000.	0-0 0-0	0	0	0	0	0	0	
· · · ·	N20	at Wagner Houston Baptist		0-0	.000	0-0	.000	DNP	.000	0-0	0	0	0	0	0	0	
at VCU (12/5/07)	N25	at Richmond						DNP									
	D5	at VCU	7	0-1	.000	0-0	.000	0-0	.000	0-1	1	0	1	2	0	0	
	D7	at North Florida	8	0-0	.000	0-0	.000	0-2	.000	0-0	Ó	1	1	õ	Ő	1	
	D20	VMI	2	0-0	.000	0-0	.000	0-0	.000	1-0	1	3	ò	ŏ	ŏ	Ö	
ontreat (12/22/07)	D22	 Montreat 	14	2-4	.500	0-0	.000	1-2	.500	0-3	3	1	0	2 0 3 2 0	0	2 0	
ontreat (12/22/07)	D29	at Hampton	2	0-0	.000	0-0	.000	0-0	.000	0-1	1	1	0	2	0	0	
	D31	Fairfieldq	2	1-1	1.000	0-0	.000	0-0	.000	0-0	0	0	0	0	0	0	
	J2	Delaware						DNP									
	J5	at Old Dominion						DNP									
	J9	James Madison						DNP									
Normon (11/20/00)	J12	at Georgia State						DNP									
Vagner (11/20/06)	J16	Northeastern						DNP									
	J19	Towson						DNP DNP									
	J23 J26	at Drexel Old Dominion						DNP									
	J20 J30	at James Madiso	'n					DINP									
ontreat (12/22/07)	F2	UNC Wilmingtor															
ontreat (12/22/07)	F6	Hofstra															
	F9	at Northeastern															
	F13	at UNCW															
	F16	at Towson															
	F20	Drexel															
	F27	at George Maso	n														
	M1 • Gan	VCU															

BARNETT'S CAREER STATISTICS

14 vs

Season	G-GS	Min-Avg	FG-A	Pct	3FG-A	Pct	FT-A	Pct	OR-DR	Reb-Avg	PF-FO	Α	то	Blk	St	Pts-Avg
2006-07	5-0	5-1.0	0-1	.000	0-0	.000	0-1	.000	0-1	1-0.2	1-0	0	2	1	0	0-0.0
2007-08	9-1	38-4.2	3-7	.429	0-1	.000	1-4	.250	1-5	7-0.8	5-0	2	7	0	3	7-0.8
Career	14-1	43-3.1	3-8	.375	0-1	.000	1-5	.200	1-6	8-0.6	6-0	2	9	1	3	7-0.5

BARNE'	TT'S C/	AA STATIS	STICS													
Season	G-GS	Min-Avg	FG-A	Pct	3FG-A	Pct	FT-A	Pct	OR-DR	Reb-Avg	PF-FO	Α	то	Blk	St	Pts-Avg
2006-07	3-0	2-0.7	0-1	.000	0-0	.000	0-0	.000	0-0	0-0.0	0-0	0	2	0	0	0-0.0
2007-08	1-0	7-7.0	0-1	.000	0-0	.000	0-0	.000	0-1	1-1.0	0-0	1	2	0	0	0-0.0
Career	4-0	9-2.3	0-2	.000	0-0	.000	0-0	.000	0-1	1-0.3	0-0	1	4	0	0	0-0.0

Sr. - G/F - 6-8 - 225 - Vilnius, Lithuania/The Miller School



Named CAA Player of the Week after averaging 23 points on 55.2 percent (16-of-29) from the field and 56.3 percent (9-of-16) from 3-point range against Drexel and ODU

· Scored a career-high 26 points against ODU, while knocking down a career-best five 3-point field goals

· Scored the College's first six points of overtime with a pair of 3-pointers against Drexel on his way to a team-best 20 points

Averaging 21 points per game over the last three contests

 Led W&M with 17 points and a career-high tying nine rebound against Towson (1/19/08)

Ranks seventh among active CAA players in career points with 992

· Came off the bench and scored 13 points, while pulling down a season-best six rebound at Hampton (12/29/07)

• Led W&M with 19 points including a 6-of-7 effort from the free throw line to go along with five assists against Houston Baptist (11/25/07)

• Dished out a career-high seven assists at Wagner (11/20/07)

• Scored 16 points, all in the first half, to lead the Tribe in scoring against the No. 5 Hoyas (11/10/07)

CAA All-Academic Second Team honoree last season

 Played a career-high 36 minutes in the CAA Tournament against Georgia State (3/2/07) and finished with 13 points to go along with five rebounds and career highs in steals (3) and blocked shots (2)

• Led the Tribe to a 60-47 win over Drexel with team-highs in 17 points and eight rebounds

Scored a season-high 22 points on 8-of-17 from the field at VCU (1/29/07)

• Had five assists to go along with a team-high 17 points vs. Georgia State (1/27/07)

• Posted back-to-back 20-point games vs. Cornell (12/2/06) and Jacksonville State (12/1/06)

to earn W&M Tip-Off Classic All-Tournament team honors

CAA All-Rookie selection in 2004-05

Z

7:00

Ż

HARRISONBURG.

AT JAMES MADISON | JAN. 30, 2008

			KISIEL	TIIC	2007	-08 (AME-	BV-C		тата	тстт	<u></u>				
Date	Орр	Min	FG-A	Pct	3FG-A	Pct	FT-A	Pct	O-D	Tot	PF	A	то	в	s	Pts
N10	 at Georgetown 	34	6-14	.429	1-7	.143	3-4	.750	1-1	2	3	3	2	0	1	16
N15	 at N.C. State 	29	5-15	.333	2-5	.400	0-2	.000	1-3	4	4	0	1	0	0	12
N20	 at Wagner 	29	2-7	.286	1-4	.250	5-6	.833	1-2	3	4	7	2	0	0	10
N25	 Houston Baptist 	34	5-13	.385	3-9	.333	6-7	.587	0-4	4	2	5	3	0	0	19
N28	 at Richmond 	16	2-7	.286	0-1	.000	0-0	.000	0-4	4	4	2	4	0	0	4
D5	 at VCU 	31	5-9	.556	3-4	.750	0-4	.000	0-4	4	0	1	2	0	2	13
D7	 at North Florida 	27	4-9	.444	1-3	.333	2-3	.667	0-2	2	4	2	1	0	2	11
D20	• VMI	23	3-7	.429	0-2	.000	1-2	.500	0-3	3	4	3	3	1	0	7
D22	Montreat	18	3-7	.429	0-1	.000	0-0	.000	0-4	4	2	1	3 3	0	1	6
D29	at Hampton	32	6-13	.462	0-2	.000	1-3	.333	4-2	6	1	1	1	0	0	13
D31	 Fairfield 	28	3-4	.750	2-2	1.000	2-5	.400	2-2	4	2 4	3	2	1	1	10
J2	 Delaware 	28	1-10	.100	1-2	.500	2-4	.500	3-1	4	4	1	1	0	2	5
J5	 at Old Dominion 	27	4-12	.333	1-2	.500	5-8	.625	1-3	4	4	2	2	0	0	14
J9	James Madison						DNP									
J12	at Georgia State	25	3-7	.429	0-1	.000	4-4	1.000	0-5	5	2	1	1	0	1	10
J16	Northeastern	27	4-14	.286	0-5	.000	0-0	.000	1-1	2	2 3	2	1	0	1	8
J19	 Towson 	30	5-13	.385	2-6	.333	5-6	.833	3-6	9	0	2	2	0	1	17
J23	 at Drexel 	39	7-13	.538	4-6	.667	2-2	1.000	1-1	2	2	3	2 5	Ō	2	20
J26	Old Dominion	34	9-16	.563	5-10	.500	3-4	.750	0-1	1	2	3	1	0	1	26
J30	at James Madisor	1														
F2	UNC Wilmington															
F6	Hofstra															
F9	at Northeastern															
F13	at UNCW															
F16	at Towson															
F20	Drexel															
F27	at George Mason															
M1	VCU															
	nes started															
Jun																

SINGLE-GAME HIGHS

POINTS

Season 26 vs. Old Dominion (1/26/08) 26 vs. Old Dominion (1/26/08) Career

FIELD GOALS

9 vs. Old Dominion (1/26/08) Season 9 vs. Old Dominion (1/26/08) Career

FIELD GOAL ATTEMPTS

16 vs. Old Dominion (1/26/08) Season Career 16 vs. Old Dominion (1/26/08)

3-POINT FIELD GOALS

5 vs. Old Dominion (1/26/08) Season 5 vs. Old Dominion (1/26/08) Career

3-POINT FIELD GOAL ATTEMPTS

Season 10 vs. Old Dominion (1/26/08) 10 vs. Old Dominion (1/26/08) Career

FREE THROWS

Season 6 vs. Houston Baptist (11/25/07) Career 9 vs. Jacksonville State (12/1/06)

FREE THROW ATTEMPTS

8 at Old Dominion (1/5/08) Season 12 vs. Hampton (12/28/06) Career 12 vs. Jacksonville State (12/1/06)

REBOUNDS

Ass

Sea Car

STEALS Season

Career

Career

Season Career

9 vs. Towson (1/19/08) 9 vs. Towson (1/19/08) 9 at UMBC (12/17/05)

SISTS	
ason	7 at Wagner (11/20/07)
reer	7 at Wagner (11/20/07)

agner (11/20/07) 2, four times, most recently

at Drexel (1/23/08) 3 vs. Georgia State (3/2/07) 3 vs. Wagner (11/20/06)

BLOCKED SHOTS

1 vs. Fairfield (12/31/07) Season 1 vs. VMI (12/20/07) 2, five times, most recently vs. Georgia State (3/2/07)

MINUTES Season Career

39 at Drexel (1/23/08) 39 at Drexel (1/23/08)

KISIELIUS' CAREER STATISTICS

Season	G-GS	Min-Avg	FG-A	Pct	3FG-A	Pct	FT-A	Pct	OR-DR	Reb-Avg	PF-FO	Α	то	Blk	St	Pts-Avg
2004-05	28-20	710-25.4	78-203	.384	19-63	.302	69-90	.767	22-65	87-3.1	55-3	53	60	4	14	244-8.7
2005-06	28-25	634-22.6	68-198	.343	12-60	.200	51-68	.750	30-67	97-3.5	53-2	41	64	1	14	199-7.1
2006-07	29-28	846-29.2	112-241	.465	36-89	.404	68-93	.731	36-73	111-3.8	66-1	67	69	13	18	328-11.3
2007-08	18-15	511-28.4	77-190	.405	26-72	.361	41-64	.641	18-49	67-3.7	47-0	42	37	2	15	221-12.3
Career	103-88	2701-26.2	329-818	.402	93-284	.327	229-315	.727	106-256	362-3.5	217-6	200	225	20	61	992-9.6

KISIELIUS' CAA STATISTICS

Season	G-GS	Min-Avg	FG-A	Pct	3FG-A	Pct	FT-A	Pct	OR-DR	Reb-Avg	PF-FO	Α	то	Blk	St	Pts-Avg
2004-05	18-14	504-28.0	57-145	.393	13-36	.361	54-69	.783	17-46	63-3.5	35-1	36	39	4	4	181-10.1
2005-06	18-15	390-21.7	40-125	.320	6-36	.167	31-40	.775	18-27	45-2.5	37-2	25	38	1	9	117-6.5
2006-07	17-17	476-28.0	60-152	.395	20-56	.357	27-37	.730	19-46	65-3.8	45-1	44	35	4	5	167-9.8
2007-08	8-7	241-30.1	38-97	.392	16-36	.444	21-29	.724	9-22	31-3.9	17-0	15	16	0	10	113-14.1
Career	61-53	1613-26.4	195-516	.378	55-164	.335	133-178	.747	63-141	204-3.3	134-4	120	127	9	28	578-9.5

SINGLE-GAME HIGHS

23 vs. Delaware (1/2/08) 23 vs. Delaware (1/2/08)	• Av 60.4
8 vs. Delaware (1/2/08) 8 vs. Delaware (1/2/08)	• Pu with • Tu
10 vs. Towson (1/19/08) 10 at North Florida (12/7/07) 10, three times, most recently vs. Towson (1/19/08)	whi • So (1/1 • H sho • Po
2 at Wagner (11/20/07) 2 at Wagner (11/20/07) 2 vs. Georgia State (1/27/07)	poir • So in th • Co
ieLD Goal Attempts 3 at Wagner (11/20/07) 3 at Wagner (11/20/07)	• Tu but • Ha
6 vs. Delaware (1/2/08) 8 vs. James Madison (1/28/06)	• Se (1/2 • Ta • Le
о w Аттемртs 7 vs. Delaware (1/2/08) 11 vs. James Madison (1/28/06)	(12) • Le • Ha
9 at Drexel (1/23/08) 9 at Drexel (1/23/08)	86-
4 vs. Old Dominion (1/26/08) 4 at Drexel (1/23/08)	Date N10
4, five times, most recently vs. Old Dominion (1/26/08)	N15 N20 N25 N28
2 at Wagner (11/20/07) 2, five times, most recently at Wagner (11/20/07)	D5 D7 D20 D22 D29 D31 J2
Sнотs 2 vs. Old Dominion (1/26/08) 2, five times, most recently vs. Old Dominion (1/26/08)	J5 J9 J12 J16 J19 J23 J26
36 at Drexel (1/23/08) 36 at Drexel (1/23/08)	J30 F2 F6 F9 F13 F16 F20 F27 M1
	23 vs. Delaware (1/2/08) 8 vs. Delaware (1/2/08) 8 vs. Delaware (1/2/08) 10 at North Florida (12/7/07) 10, three times, most recently vs. Towson (1/19/08) 10 at Wagner (11/20/07) 2 at Wagner (11/20/07) 2 vs. Georgia State (1/27/07) 10 dt Wagner (11/20/07) 3 at Wagner (11/20/07) 11 vs. James Madison (1/28/06) 9 at Drexel (1/23/08) 9 at Drexel (1/23/08) 4 vs. Old Dominion (1/26/08) 4 vs. Old Dominion (1/26/08) 4 vs. Old Dominion (1/26/08) 2 at Wagner (11/20/07) 2, five times, most recently vs. Old Dominion (1/26/08) 2 at Wagner (11/20/07) 2, five times, most recently vs. Old Dominion (1/26/08) 2 twagner (11/20/07) Shors 2 vs. Old Dominion (1/26/08) 2, five times, most recently vs. Old Dominion (1/26/08) 2, five times, most recently vs. Old Dominion (1/26/08) 2, five times, most recently vs. Old Dominion (1/26/08) 36 at Drexel (1/23/08)





veraging 9.6 points and 5.4 rebounds per game over the last nine contests, while shooting 4 percent from the floor and 83.3 percent from the free throw line ulled down a career-best nine rebounds at Drexel (1/23/08), while also leading W&M h a career-high tying four assists. urned in another dominating performance in the post with 15 points and five rebounds, ile helping limit Towson's leading scorer Junior Hariston to just eight points cored in double digits for the third time this season with 10 against Northeastern 16/08) lad a career night against Delaware (1/2/08) with a game-high 23 points on 8-of-9 poting to go along with a career-high tying eight rebounds ulled down seven rebounds against North Florida (12/7/07), while also scoring eight nts and dishing out a trio of assists compared to zero turnovers cored a season-high nine points on 4-of-5 shooting, including a 3-pointer, off the bench he CAA opener at VCU (12/5/07) onnected on 2-of-3 from 3-point range at Wagner (11/20/07) urned in an impressive all-around effort with four points, seven rebounds and two blocks, provided solid post defense against Drexel (2/14/07) ad a career-high at James Madison (2/7/07) with 17 points on 7-of-10 shooting cored 12 points while connecting on two 3-point field goals against Georgia State 27/07) allied nine points, including his first career 3-point field goal vs. Northeastern (1/6/07) ed the Tribe with a career-high eight rebounds in the College's victory over Richmond 2/31/06) ed the Tribe with six rebounds and four assists against Jacksonville State (12/1/06) ad 16 points on a perfect 4-of-4 from the field and 8-of-11 from the free throw line in an -68 victory over James Madison (1/28/06) STEIN'S 2007-08 GAME-BY-GAME STATISTICS Pct .250 3FG-A 0-0 FT-A 1-3 Pct .333 0-D то Pts 3 7 4 2 9 8 Opp • at Georgetown • at N.C. State • at Wagner Mir **S** 0 FG-A 1-4 Pct .000 **PF** 4 A 2 Tot 25 0-1 0 • at N.C. State 22 • at Wagner 23 • Houston Baptist 22 3-9 2-5 2-5 .333 .400 .400 0-1 2-3 0-2 .000 .667 .000 1-2 1-3 0-0 .500 .333 .000 2-2 3-1 0-2 5 0 0 4 2 2 1-4 4-5 4-10 .000 1.000 .000 .000 .000 .000 1-4 1-2 4-3 at Richmond
 at VCU 26 24 22 .250 0-0 1-1 0-1 0-0 0-0 0-0 1-2 0-1 0-0 0-0 0-0 1-2 0-1 0-0 0-0 0-0 0-0 2-4 4-4 6-7 2-2 2-2 2-2 2-2 2-2 2-5 0-0 0-0 5 3 7 24 0 3 3 0 0 0 000 2 0 at North Florida .400 .625 .800 1.000 .000 .000 .000 .000 .000 .000 .500 3-1 3-2 2-2 VMI
 Montreat 19 16 19 5-8 4-5 3-3 2-3 8-9 3-6 5 1 0 0 4 5 4 1202100222442 10 8 23 6 6 10 15 8 2 1 5 at Hampton Fairfield 0 Fairfield 19
 Delaware 30
 at Old Dominion 26 .667 .889 .500 .000 .500 .000 1.000 .857 1.000 4-1 1-7 0-4 3-3 1-2 1-2 0 584633 3 3 4 0000 3 3 0 2-3 2-4 4-6 .667 .500 .667 .000 .000 .000 1.000 1.000 1.000 1.000 James Madison 19
 at Georgia State 23 5 3 4 2 3 2 2 7 001 001 Northeastern 21 .500 .000 .000 400. 000. 000. 0-5 4-5 3-3 Towson
 at Drexel ò 29 6-10 .600 5 9 4 4 5 1 0 2 .500 36 25 4-8 Old Dominion 1-4 0-1 6 Λ at James Madison UNC Wilmington Hofstra

F16 at Towson F20 Drexel F27 at George Mason

at Northeastern at UNCW

• Games started

ST	'EIN'S	CAREER	STATISTICS
		CAREEN	31A1131105

Season	G-GS	Min-Avg	FG-A	Pct	3FG-A	Pct	FT-A	Pct	OR-DR	Reb-Avg	PF-FO	Α	то	Blk	St	Pts-Avg
2005-06	25-3	371-14.8	41-71	.577	0-6	.000	19-32	.594	19-30	49-2.0	44-1	18	33	4	9	101-4.0
2006-07	30-26	634-21.1	68-119	.571	9-26	.346	26-45	.578	29-68	97-3.2	83-2	35	49	15	11	171-5.7
2007-08	19-18	446-23.5	61-111	.561	5-15	.333	25-36	.694	36-52	88-4.6	63-5	32	41	8	8	152-8.0
Career	73-47	1441-19.7	170-301	.565	14-47	.298	70-113	.619	84-150	234-3.2	186-8	83	123	27	28	424-5.8
STEIN'S		STATISTIC	S													

JILIN J	CAA 3															
Season	G-GS	Min-Avg	FG-A	Pct	3FG-A	Pct	FT-A	Pct	OR-DR	Reb-Avg	PF-FO	Α	то	Blk	St	Pts-Avg
2005-06	17-1	270-15.9	28-51	.549	0-5	.000	18-30	.600	16-19	35-2.1	31-1	13	24	4	6	74-4.4
2006-07	18-17	394-21.9	47-86	.547	8-21	.381	12-19	.632	14-42	56-3.1	50-2	24	28	8	8	109-6.1
2007-08	9-8	233-25.9	34-55	.618	3-8	.375	16-20	.800	14-33	47-5.2	36-2	18	28	5	2	87-9.7
Career	44-26	897-20.4	109-192	.568	11-34	.324	46-69	.667	44-94	138-3.1	117-5	55	80	17	16	270-6.1

Sr. - F - 6-7 - 210 - Naperville, III./Neugua Valle



• Started his first game of the season against Montreat (12/22/07)

• Broke out of a shooting slump with nine points on a trio of 3-point field goals against VMI (12/20/07)

• Was perfect on the night scoring 12 points in 22 minutes in the Tribe's exhibition win over St. Andrews

• Connected on 4-of-4 from the field, 2-of-2 from 3-point range and 2-of-2 from the charity strip, while adding four rebounds

CAA All-Academic Second Team honoree in 2006-07

• A key reserve for the Tribe averaging 13.2 minutes and 3.5 points per game off the bench, shooting 32.8 percent from 3-point range

• Had a pair of backdoor lay ups for four points to go along with three rebounds, two assists and a steal against Drexel (2/14/07)

- Pulled down a career-high five rebounds at UNCW (2/10/07)
- Played 19 minutes at Georgia State (1/8/07) and scored five straight points to answer a Panther run, including an NBA 3-pointer as the shot clock expired

• Gave W&M its first lead at George Mason (1/3/07) with a 3-pointer from the right wing midway through the first half

• Connected on a pair of 3-pointers during a two-minute span late in the first half to give the Tribe a halftime lead against Hampton (12/28/06)

• In his second career start vs. Towson (12/5/06), scored a career-high 10 points, while connecting on 3-of-6 from 3-point range

• Started his first career game against Jacksonville State (12/1/06) and finished with two points, two rebounds and an assist

• Notched then-career highs in minutes (18), points (9) and 3-point field goals made (3) against Navy (11/28/06)

• Knocked down his lone 3-point field goal on the season on his way to scoring a then career-high five points at Old Dominion (2/9/06)

CARRABINE'S 2007-08 GAME-BY-GAME STATISTICS	
Date Opp Min FG-A Pct 3FG-A Pct FT-A Pct O-D Tot PF A TO B	Pts
N10 at Georgetown 14 1-4 .250 1-4 .250 0-0 .000 0-0 0 1 1 0 0	3
N15 at N.C. State 15 1-4 .250 0-1 .000 0-0 .000 0-3 3 0 0 1 0	2 2
N20 at Wagner 14 1-3 .333 0-1 .000 0-0 .000 0-0 0 2 2 1 0 N25 Houston Baptist 11 0-2 .000 0-2 .000 0-0 .000 0-3 3 1 0 1 0	2
	0
D5 at VCU 5 0-1 .000 0-1 .000 0-0 .000 0-0 0 0 0 0 0 D7 at North Florida 1 0-0 .000 0-0 .000 0-2 .000 0-0 0 0 0 0 0	
D7 al North Florida 1 0-0 .000 0-0 .000 0-2 .000 0-0 0 0 0 0 0 0 0 0 0 0 0 0 0 0 0	0 9
D20 VMI 20 3-6 .575 3-6 .575 0-0 .000 0-3 3 1 0 3 0 D22 • Montreat 12 0-1 .000 0-1 .000 0-0 .000 1-2 3 0 0 2 0	0
D29 atHampton 8 1-3 333 1-2 500 0-0 000 1-2 5 0 0 2 0	0 3 3
D31 Fairfield 6 1-4 .250 1-2 .500 0-0 .000 1-0 1 0 0 0 0 0	3
J2 Delaware 8 0-1 .000 0-2 .000 0-0 .000 0-0 0 1 0 0 0	0
J5 at Old Dominion 7 0-1 .000 0-0 .000 0-0 .000 0-0 0 1 0 0	0
J9 James Madison 4 0-0.000 0-0.000 0-0.000 0-0 1 0 0 0	Ő
J12 at Georgia State DNP	0
J16 Northeastern DNP	
J19 Towson DNP	
J23 at Drexel DNP	
J26 Old Dominion DNP	
J30 at James Madison	
F2 UNC Wilmington	
F6 Hofstra	
F9 at Northeastern	
F13 at UNCW	
F16 at Towson	
F20 Drexel	
F27 at George Mason	
M1 VCU	
Games started	

SINGLE-GAME HIGHS

Points Season S Career 10 v

9 vs. VMI (12/20/07) 10 vs. Towson (12/5/06)

FIELD GOALS	
Season	
Career	

Career

Cai

3 vs. VMI (12/20/07) 3, three times, most recently vs. VMI (12/20/07)

FIELD GOAL ATTEMPTS Season 8 vs

8 vs. VMI (12/20/07) 8 vs. VMI (12/20/07)

3-POINT FIELD GOALS

Season 3 vs. VMI (12/20/07) Career 3, three times, most recently vs. VMI (12/20/07)

3-POINT FIELD	GOAL ATTEMPTS	
Season	8 vs. VMI	('

ason	8 vs. VMI (12/20/07)
reer	8 vs. VMI (12/20/07)

FREE THROWS Season

Career 3 vs. Old Dominion (2/24/07)

FREE THROW ATTEMPTS

Season2 at North Florida (12/7/07)Career4 vs. Old Dominion (2/24/07)

REBOUNDS

Assists Season

Career

Season 3, four times, most recently vs. Montreat (12/22/07) Career 5 at UNCW (2/10/07)

> 2 at Wagner (11/20/07) 2, four times, most recently at Wagner (11/20/07)

 STEALS

 Season
 1, three times, most recently vs. Delaware (1/2/08)

 Career
 1, 12 times, most recently vs. Delaware (1/2/08)

BLOCKED SHOTS Season

Career 1 vs. Northeastern (1/6/07)

MINUTES

Season 20 vs. VMI (12/20/07) Career 22 vs. Old Dominion (2/24/07)

CA	RR		CAREER	STATISTICS
	INN	AD	CAREER	JIAIIJICJ

		O'TTEETT .														
Season	G-GS	Min-Avg	FG-A	Pct	3FG-A	Pct	FT-A	Pct	OR-DR	Reb-Avg	PF-FO	Α	то	Blk	St	Pts-Avg
2004-05	15-0	75-5.0	6-16	.375	2-10	.200	1-2	.500	2-4	6-0.4	5-0	3	1	0	3	15-1.0
2005-06	8-0	30-3.8	3-11	.273	1-6	.167	2-3	.667	0-4	4-0.5	0-0	0	2	0	0	9-1.1
2006-07	30-2	396-13.2	36-94	.383	22-67	.328	12-23	.522	9-42	51-1.7	14-0	13	11	1	6	106-3.5
2007-08	14-1	135-9.6	8-33	.242	6-23	.261	0-2	.000	2-13	15-1.1	4-0	4	8	0	3	22-1.6
Career	67-3	646-9.6	53-154	.344	31-106	.292	15-30	.500	13-63	76-1.1	22-0	20	22	1	12	152-2.3

CARRA	BINE'S	CAA STA	тізтіся													
Season	G-GS	Min-Avg	FG-A	Pct	3FG-A	Pct	FT-A	Pct	OR-DR	Reb-Avg	PF-FO	Α	то	Blk	St	Pts-Avg
2004-05	9-0	52-5.8	4-9	.444	1-5	.200	1-2	.500	2-4	6-0.7	4-0	0	1	0	1	10-1.1
2005-06	7-0	23-3.3	3-8	.375	1-5	.200	2-3	.667	0-1	1-0.1	0-0	0	0	0	0	9-1.3
2006-07	18-1	261-14.5	21-59	.356	12-40	.300	9-18	.500	6-29	35-1.9	9-0	11	7	1	5	63-3.5
2007-08	4-0	24-6.0	0-3	.000	0-1	.000	0-0	.000	0-0	0-0.0	1-0	1	0	0	1	0-0.0
Career	38-1	360-9.5	28-79	.354	14-51	.275	13-23	.565	8-34	42-1.1	13-0	12	8	1	7	82-2.2



Z

7:00

Ż

SINGLE-GAME HIGHS

POINTS

POINTS	19 at Magner (11/20/07)	 30 u/r -
Season Career	18 at Wagner (11/20/07) 18 at Wagner (11/20/07)	 Ranks second on the team in scori
	Č ()	while scoring in double figures eight t
Season	7 vs. James Madison (1/9/08)	Has led the Tribe in scoring on five
Career	7 vs. James Madison (1/9/08)	performancesAveraging 11.4 points per game as a
FIELD GO	AL ATTEMPTS	Chipped in 14 points at Drexel (1/23)
Season	14 at Hampton (12/29/07)	Poured in 17 points on 7-of-9 shooti
Career	14 at Hampton (12/29/07)	 Scored team-highs with 13 points age
		Continued his impressive start to the
	IELD GOALS	
Season	4 at Wagner (11/20/07)	in his first start of the year against Mo
Career	4 at Wagner (11/20/07)	 Tallied 13 points and pulled down
		(12/5/07)
	FIELD GOAL ATTEMPTS	Had a career game against Wagner
Season	5 at Wagner (11/20/07)	floor to go along with four rebounds in
Career	5 at Wagner (11/20/07) 5 vs. Wagner (11/20/06)	• Connected on 4-of-5 from 3-point ra
	5 vs. wagner (11/20/06)	Played 21 minutes and scored 13 point
FREE THR	ows	
Season	4 vs. Fairfield (12/31/07)	offensive boards, in the Tribe's exhibi
Coucon	4 vs. Montreat (12/22/07)	Tallied five points, including a 3-poi
Career	4 vs. Fairfield (12/31/07)	assists at Drexel (2/21/07)
	4 vs. Montreat (12/22/07)	 Came off the bench and scored four
	, , , , , , , , , , , , , , , , , , ,	 Led the W&M bench in scoring with
FREE THR	OW ATTEMPTS	along with a career-high two steals at
Season	7 vs. James Madison (1/9/08)	Scored his first collegiate points aga
_	7 vs. Fairfield (12/31/07)	field
Career	7 vs. James Madison (1/9/08)	Named to the Washington Post Firs
	7 vs. Fairfield (12/31/07)	• A First-Team <i>D.C. Examiner</i> and W
REBOUNDS		
Season	7 vs. Delaware (1/2/08)	 Named the Virginia Independent Sc
Career	7 vs. Delaware (1/2/08)	
Caroor	1 10. Dolation (112,000)	
Assists		SUMNER'S 2007-0
Season	3 vs. Fairfield (12/31/07)	DateOppMinFG-APct3FG-AN10at Georgetown111-11.0000-0
Career	3 vs. Fairfield (12/31/07)	N15 at N.C. State 9 1-1 1.000 1-1 1
	3 at Drexel (2/21/07)	N20 at Wagner 21 6-8 .750 4-5 N25 Houston Baptist 14 2-5 .400 0-2
		N28 at Richmond 8 1-3 .333 0-1
STEALS		D5 at VCU 25 6-12 .500 1-2 D7 at North Florida 22 5-9 .556 1-4
Season	2 vs. Old Dominion (1/26/08)	D20 VMI 24 3-7 .429 0-2
0	2 vs. James Madison (1/9/08)	D22 • Montreat 19 6-9 .667 0-1 D29 • at Hampton 26 6-14 .429 1-3
Career	2, three time, most recently	D29 • at Hampton 26 6-14 .429 1-3 D31 Fairfield 19 4-8 .500 1-1 1
	vs. Old Dominion (1/26/08)	J2 Delaware 24 1-7 .143 0-1
BLOCKED	Suoto	J5 • at Old Dominion 29 4-8 .500 1-3 J9 • James Madison 35 7-9 .778 0-2
Season	1, nine times, most recently	J12 • at Georgia State 23 2-5 .400 1-1 1
0643011	vs. Old Dominion (1/26/08)	J16 • Northeastern 23 1-4 .250 1-3 J19 • Towson 24 3-6 .500 1-2
Career	1, 12 times, most recently	J23 • at Drexel 24 5-8 .625 1-2
Guicei	vs. Old Dominion (1/26/08)	J26 • Old Dominion 31 6-11 .545 1-2 J30 at James Madison
		F2 UNC Wilmington
MINUTES		F6 Hofstra F9 at Northeastern
Season	35 vs. James Madison (1/9/08)	F13 at UNCW
Career	35 vs. James Madison (1/9/08)	F16 at Towson F20 Drexel
		F20 Drexel
		F27 at George Mason

DARA SUMNER So G/F - 6-7 - 205 - Fairfax, Va./Paul VI
on the team in scoring over the last 11 games at 10.7 points per game, double figures eight times over that stretch

occasions this year and has 11 double-digit scoring

- a starter this season
- 3/08) and 13 points vs. ODU (1/26/08)
- ting against James Madison (1/9/08)
- against Fairfield and 14 at Hampton
- season with a team-best 16 points on 6-of-9 shooting ontreat (12/22/07)
- n a team-high six rebounds off the bench at VCU

(11/20/07) with 18 points on 6-of-8 shooting from the in 21 minutes of play

AT JAMES MADISON

JAN. 30, 2008 | HARRISONBURG, VA. | 7:00 PM

ange against Wagner

pints while pulling down four rebounds, including three vition victory over St. Andrews

- inter, to go along with a career and team-high three
- r points with a blocked shot at Fairfield (2/17/07)
- seven points on 3-of-4 shooting from the field to go at VCU (1/29/07)

ainst Wagner (11/20/06) with 12 on 5-of-10 from the

- st-Team All-Metro squad as a senior
- CAC All-Conference selection
- chools State Player of the Year in 2006

			SUM	NER'S	2007	-08 G	AME-	BY-G	AME S	TAT	STI	cs				
$r_{10} = (10/21/07)$	Date	Opp Min	FG-A	Pct	3FG-A	Pct	FT-A	Pct	O-D	Tot	PF	A	то	в	S	Pts
rfield (12/31/07)	N10	at Georgetown 11	1-1	1.000	0-0	.000	0-0	.000	1-0	1	0	0	0	0	1	2
rfield (12/31/07)	N15	at N.C. State 9	1-1	1.000	1-1	1.000	0-0	.000	0-0	0	1	1	0	1	0	3
Drexel (2/21/07)	N20	at Wagner 21	6-8	.750	4-5	.800	2-2		2-2	4	0	1	1	0	1	18
	N25	Houston Baptist 14	2-5	.400	0-2	.000	0-0	.000	1-3	4	0	2	3	0	0	4
	N28	at Richmond 8	1-3	.333	0-1	.000	0-0	.000	0-0	0	0	0	1	0	0	2
	D5	at VCU 25	6-12	.500	1-2	.500	0-0	.000	2-4	6	2	0	0	1	1	13
minion (1/26/08)	D7	at North Florida 22	5-9	.556	1-4	.250	1-1	1.000	2-4	6	0	0	3	0	1	12
· ·· · · · · · · · · · · · · · · · · ·	D20	VMI 24	3-7	.429	0-2	.000	1-2	.500	0-1	1	2	0	4	1	0	7
ladison (1/9/08)	D22	Montreat 19	6-9	.667	0-1	.000	4-5	.800	0-1	1	3	0	0	1	0	16
e, most recently	D29	at Hampton 26	6-14	.429	1-3	.333	1-2	.500	5-0	5	1	0 3	2	0	1	14
minion (1/26/08)	D31 J2	Fairfield 19 Delaware 24	4-8 1-7	.500 .143	1-1 0-1	1.000	4-7 2-2	.571 1.000	2-2 3-4	4 7	2 2	0	2	0	1	13 4
(,	J2 J5	• at Old Dominion 29	4-8	.143	1-3	.333	2-2	.667	3-4 1-1	2	2	1	23	0	1	11
	19	James Madison 35	7-9	.778	0-2	.000	3-7	.429	1-4	5	1	2	0	1	2	17
	J12	at Georgia State 23	2-5	.400	1-1	1.000	0-0	.000	1-4	2	1	ō	1	1	ō	5
s, most recently	J16	Northeastern 23	1-4	.250	1-3	.333	0-0	.000	0-1	1	Ó	ŏ	ò	1	Ő	3
minion (1/26/08)	J19	Towson 24	3-6	.500	1-2	.500	3-4	.750	0-3	3	2	1	1	ò	õ	10
	J23	at Drexel 24	5-8	.625	1-2	.500	3-4	.750	1-0	1	1	Ó	3	Ő	1	14
s, most recently	J26	Old Dominion 31	6-11	.545	1-2	.500	0-0	.000	0-2	2	2	1	1	1	2	13
minion (1/26/08)	J30	at James Madison														
. ,	F2	UNC Wilmington														
	F6	Hofstra														
	F9	at Northeastern														
ladison (1/9/08)	F13	at UNCW														
ladison (1/9/08)	F16	at Towson														
hadison (1/3/00)	F20	Drexel														
	F27	at George Mason														
	M1	VCU														
	 Gan 	nes started														

SUMNE	R'S CA	REER STA	TISTICS													
Season	G-GS	Min-Avg	FG-A	Pct	3FG-A	Pct	FT-A	Pct	OR-DR	Reb-Avg	PF-FO	Α	то	Blk	St	Pts-Avg
2006-07	21-1	154-7.3	20-54	.370	3-17	.176	4-17	.235	12-7	19-0.9	4-0	6	14	3	6	47-2.2
2007-08	19-9	413-21.7	70-135	.519	15-38	.395	26-39	.667	22-33	55-2.9	23-0	12	26	9	13	181-9.5
Career	40-10	567-14.2	90-189	.476	18-55	.327	30-56	.536	34-40	74-1.9	27-0	18	40	12	19	228-5.7
SUMNE	R'S CA	A STATIS	FICS													

Season	G-GS	Min-Avg	FG-A	Pct	3FG-A	Pct	FT-A	Pct	OR-DR	Reb-Avg	PF-FO	Α	то	Blk	St	Pts-Avg
2006-07	12-0	67-5.6	9-19	.474	1-5	.200	4-10	.400	4-5	9-0.8	2-0	4	9	0	4	23-1.9
2007-08	9-7	238-26.4	35-70	.500	7-16	.438	13-20	.650	9-20	29-3.2	14-0	5	11	6	8	90-10.0
Career	21-7	305-14.5	44-89	.494	8-21	.381	17-30	.567	13-25	38-1.8	16-0	9	20	6	12	113-5.4

Jr. - F - 6-9 - 235 - Stafford, Va./North Stafford



- Led the Tribe with 12 points against NU on 5-of-8 from the field
- Came up with four big free throws and an important offensive rebound in the final two minutes of the comeback victory over James Madison (1/9/08)
- Provided an important spark for the Tribe in the victory over Fairfield (12/31/07), scoring 12 points and converting a pair of conventional 3-point plays, while also knocking down two 3-point field goals
- Equalled his career-high with nine rebound at Hampton (12/29/07)
- Came off the bench and scored a career-high 16 points to lead W&M past Montreat (12/22/07)
- Tallied his second straight game with double-digit points, scoring 10 points on 4-of-5 shooting to go along with a career-high two 3-pointers at Richmond (11/28/07)
- Narrowly missed a double-double with 12 points and nine rebounds against Houston Baptist (11/25/07)
- His point and rebounding totals were career highs, while he shot 5-of-8 from the floor
- Blocked a career-high two shots at Wagner (11/20/07)
- Pulled down five rebounds while dishing out two assists at N.C. State (11/15/07)
- Pulled down six rebounds in a start against No. 5 Georgetown (11/10/07)
- Equalled his then-career high with eight points against Georgia State (1/27/07), including a thunderous baseline dunk
- Had a career-high two blocked shots vs. Cornell (12/2/06)
- In his first career game against Maine (11/18/05), knocked down a pair of 3-point field goals on his way to six points, four rebounds and two assists in 15 minutes
- Tallied a season-high eight points on 3-of-5 from the field to go along with a career-best seven rebounds against Delaware (2/15/06)

 \cdot Led the team in rebounding on three occasions, including back-to-back games with seven boards against Delaware (2/15/06) and four vs. Hofstra (2/20/06)

	DARNELL'S 2007-08 GAME-BY-GAME STATISTICS														
Date	Date Opp Min FG-A Pct 3FG-A Pct FT-A Pct O-D Tot PF A TO B S Pts														
N10	N10 at Georgetown 29 1-3 .333 0-0 .000 0-0 .000 1-5 6 2 1 1 0 2 N15 at N.C. State 32 3-8 .375 0-2 .000 2-2 1.000 3-2 5 2 2 0 1 0 8														
N15	 at N.C. State 	32	3-8	.375	0-2	.000	2-2 1.000	3-2		2			1		8
N20	 at Wagner 	33	4-11	.364	0-3	.000	0-0 .000		3	5	2	2	0	0	8
N25	 Houston Baptist 		5-8	.625	0-1	.000	2-2 1.000		9	3	2	1	0	0	12
N28	 at Richmond 	29	4-5	.800	2-3	.667	0-0 .000		3	0	1	1	1	0	10
D5	 at VCU 	25	2-5	.400	0-2	.000	0-0 .000		5	3	3	3	1	0	4
D7	 at North Florida 	15	1-3	.333	0-0	.000	0-0 .000		4	4	2	0	0	0	2
D20	• VMI	23	2-3	.667	0-0	.000	1-2 .500		3	1	4	5	2	2	5
D22	Montreat	21	7-11	.636	0-1	.000	2-2 1.000		6	0	2	0	0	0	16
D29	 at Hampton 	30	3-10	.300	0-2	.000	1-2 .500		9	1	2	3	1	0	7
D31	 Fairfield 	24	4-7	.571	2-4	.500	2-2 1.000		3	1	1	1	0	0	12
J2	 Delaware 	21	0-4	.000	0-2	.000	0-0 .000		2	4	2	2	0	0	0
J5	at Old Dominion	16	0-3	.000	0-0	.000	0-0 .000		4	2	1	3	0	0	0
J9	 James Madison 	29	1-5	.200	0-3	.000	4-4 1.000		4	1	3	4	0	0	6
J12			1-3	.333	0-1	.000	1-2 .500		2	1	1	1	0	0	3
J16	Northeastern	24	5-8	.625	1-1	1.000	1-3 .333		3	1	1	2	0	1	12
J19	Towson	24	0-4	.000	0-1	.000	2-2 1.000		6	2 3	1	2	0	1	2 5
J23	at Drexel	27	2-5	.400	1-2	.500	0-0 .000		3	3	1	0	0	1	5
J26	Old Dominion	20	0-1	.000	0-1	.000	0-0 .000	0-3	3	2	1	1	0	0	0
J30	at James Madisor	1													
F2	UNC Wilmington														
F6	Hofstra														
F9	at Northeastern														
F13	at UNCW														
F16	at Towson														
F20	Drexel														
F27	at George Mason														
M1	VCU														
 Gam 	nes started														

SINGLE-GAME HIGHS

SINGLE-GAME HIGHS
POINTS Season 16 vs. Montreat (12/22/07) Career 16 vs. Montreat (12/22/07)
FIELD GOALSSeason7 vs. Montreat (12/22/07)Career7 vs. Montreat (12/22/07)
FIELD GOAL ATTEMPTS Season 11 vs. Montreat (12/22/07) 11 at Wagner (11/20/07)
Career 11 vs. Montreat (12/22/07) 11 at Wagner (11/20/07)
3-POINT FIELD GOALS Season 2 vs. Fairfield (12/31/07) 2 at Richmond (11/28/07) Career 2, three times, most recently vs. Fairfield (12/31/07)
3-POINT FIELD GOAL ATTEMPTSSeason4 vs. Fairfield (12/31/07)Career4 vs. Fairfield (12/31/07)
FREE THROWSSeason4 vs. James Madison (1/9/08)Career4 vs. James Madison (1/9/08)
FREE THROW ATTEMPTSSeason4 vs. James Madison (1/9/08)Career4 vs. James Madison (1/9/08)
Besounds Season 9 at Hampton (12/29/07) 9 vs. Houston Baptist (11/25/07) Career 9 at Hampton (12/29/07) 9 vs. Houston Baptist (11/25/07) 9 vs. Houston Baptist (11/25/07)
Assists Season 4 vs. VMI (12/20/07) Career 4 vs. VMI (12/20/07)
STEALS Season 2 vs. VMI (12/20/07) Career 2 vs. VMI (12/20/07)
BLOCKED SHOTS Season 2 vs. VMI (12/20/07) Career 2, three times, most recently vs. VMI (12/20/07)
Мичтея Season 33 vs. Houston Baptist (11/25/07) 33 at Wagner (11/20/07) Career 33 vs. Houston Baptist (11/25/07) 33 at Wagner (11/20/07)

DARNELL'S CAREER STATISTICS

Season	G-GS	Min-Avg	FG-A	Pct	3FG-A	Pct	FT-A	Pct	OR-DR	Reb-Avg	PF-FO	Α	то	Blk	St	Pts-Avg
2005-06	21-1	237-11.3	23-60	.383	4-18	.222	5-8	.625	14-32	46-2.2	5-0	13	13	3	3	55-2.6
2006-07	28-2	292-10.4	20-52	.385	4-14	.286	8-18	.444	12-37	49-1.8	31-0	18	20	5	4	52-1.9
2007-08	19-13	477-25.1	45-107	.421	6-29	.207	18-23	.783	29-54	83-4.4	38-1	33	32	8	5	114-6.0
Career	68-16	1006-14.8	88-219	.402	14-61	.230	31-49	.633	55-123	178-2.6	72-1	64	64	16	12	221-3.3

DARNELL'S CAA STATISTICS

Season	G-GS	Min-Avg	FG-A	Pct	3FG-A	Pct	FT-A	Pct	OR-DR	Reb-Avg	PF-FO	Α	то	Blk	St	Pts-Avg
2005-06	15-1	174-11.6	16-47	.340	2-13	.154	5-8	.625	12-23	35-2.3	3-0	9	10	3	3	39-2.6
2006-07	16-0	167-10.4	11-30	.367	2-10	.200	7-14	.500	7-21	28-1.8	17-0	8	6	3	2	31-1.9
2007-08	9-4	208-23.1	11-38	.289	2-13	.154	8-11	.727	9-23	32-3.6	19-0	14	18	1	3	32-3.6
Career	40-5	527-13.2	38-115	.330	6-36	.167	20-33	.606	28-67	95-2.4	39-0	31	34	7	8	102-2.6

á

7:00

S

SINGLE-GAME HIGHS

POINTS

Season

Career 10 at Mississippi St. (2/14/07) 10, vs. Texas-Pan American (12/30/05)

FIELD GOALS

Season -Career 4, vs. Texas-Pan Am. (12/30/05)

FIELD GOAL ATTEMPTS

Season -Career 8 vs. Texas-Pan Am. (12/30/05)

3-POINT FIELD GOALS

Season -Career 2, four times, most recent at Mississippi St. (2/14/07)

3-POINT FIELD GOAL ATTEMPTS

Season Career 4 at Mississippi St. (2/14/07) 4 vs. Western Illinois (1/1/06)

FREE THROWS

Season

Career

RE

Se Ca

Ass Sea Car Stress Car

BLC Sea Car MIN Sea Car

Season -Career 3, five times, most recent vs. Tennessee (2/24/07)

FREE THROW ATTEMPTS

-4, fivetimes, most recent vs. Tennessee (2/24/07) 24





Must sitout the 2007-08 season due to NCAA transfer rules and will be eligible to play for the Tribe during the 2008-09 season after spending his first two seasons at Arkansas
Helped the Razorbacks advance to the NCAA Tournament and produce a pair of 20-win seasons

• Finished with a career-high 10 points on 2-of-4 shooting from 3-point range to go along with three rebounds and three assists, while playing 25 minutes in a start against Missis-sippi State (2/14/07)

• Dished out four or more assists on five occasions, including five in victories over UMKC (12/2/06) and Oakland (12/14/06)

• In his collegiate debut against Portland State (11/18/05), scored seven points to go along with six assists and four rebounds

• Hit a halfcourt, bank shot at the halftime buzzer to give Arkansas a 39-36 lead against Texas Tech and the play was voted second on ESPN's "Plays of the Day" for Dec. 21

· Missed his senior season due to a broken bone in his right foot

• As a junior, led St. Anthony to a 30-0 record and a national ranking of No. 2 in the country by USAToday

JAMES MADISON

JAN.

. မိ

,2008

HARRISONBURG, VA. | 7:00 PN

31

• Averaged 15 points, eight assists and four steals per game under the direction of legendary high school coach Bob Hurley

Garnered second-team all-state honors and first-team all-junior accolades that season
Prior to his injury, was rated the No. 128 player nationally by recruiting website Rivals. com

• Father, Bob McCurdy, played at Richmond and earned All-America honors, while leading the nation in scoring with 33 points per game in 1975

• Mother, Cindy, is a part of the well-known Shepherd family from Indiana, which includes her father (William) and brothers (Billy and Dave) are all in the Indiana High School Basketball Hall of Fame, and both Billy (1968) and Dave (1970) were named Indiana Mr. Basketball

EBOUND	S																	
eason	-					DV/C		~~~~						~~				
areer	4, three times, most recent vs. Louisiana Tech (12/30/06)	N15 a N20 a	at Georgetown at N.C. State at Wagner	Min	FG-A	Pct	3FG-A		FT-A DNP DNP DNP	Pct	O-D	Tot	1511 PF	A	то	в	S	Pts
ssists eason	-	N28 a	Houston Baptist at Richmond at VCU						DNP DNP DNP									
areer	6 vs. Portland St. (11/18/05)	D7 a D20 \	at North Florida /MI Montreat						DNP DNP DNP									
reals eason		D29 a D31 F	at Hampton Fairfield Delaware						DNP DNP DNP									
areer	3 vs. Southern Illinois (11/23/06) 3 vs. Western Illinois (1/1/06)	J5 a J9 J J12 a	at Old Dominion James Madison at Georgia State Northeastern						DNP DNP DNP DNP DNP									
LOCKED	Shots		lowson at Drexel						DNP DNP									
eason areer	- 1 at Florida (1/9/07)	J26 (J30 a F2 l	Did Dominion at James Madiso JNC Wilmington Hofstra						DNP									
INUTES eason areer	- 25 at Mississippi St. (2/14/07)	F9 a F13 a F16 a F20 [F27 a M1 \	at Northeastern at UNCW at Towson Drexel at George Mason /CU s started	n														

McCURI	DY'S C/	AREER ST/	ATISTICS	5												
Season	G-GS	Min-Avg	FG-A	Pct	3FG-A	Pct	FT-A	Pct	OR-DR	Reb-Avg	PF-FO	Α	то	Blk	St	Pts-Avg
2005-06^	30-0	232-7.7	18-56	.321	11-32	.344	7-10	.700	3-21	24-0.8	22-0	40	18	0	6	54-1.8
2006-07^	31-6	288-9.3	12-41	.293	8-23	.348	22-29	.759	2-29	31-1.0	40-1	40	32	1	12	54-1.7
2007-08					Resh	nirt (Trar	nsfer)									
Career	61-6	520-8.5	30-97	.309	19-55	.345	29-39	.744	5-50	55-0.9	62-1	80	50	1	18	108-1.8

^ at Arkansas

ŀ Sr. - F - 6-6 - 225 - Burke. Va./Lake Braddoc



• Knocked down his first career 3-pointer to push the W&M lead back to five after Towson cut the deficit to its closest at 38-36

Came off the bench and had a huge contribution in the final nine minutes at Georgia State

(1/12/08) as he scored four points and came up with a huge block on the defensive end · Started his first game in three seasons and finished with four points against Montreat (12/22/07)

- Made an impact off the bench for the second straight game finishing with six points and a game and career high seven rebounds at Richmond (11/28/07)
- · Provided a valuable spark off the W&M bench, scoring a career-high 10 points, while pulling down a career best four rebounds against Houston Baptist (11/25/07)

· Saw four minutes of action in W&M's exhibition contest against St. Andrews and pulled down a rebound

• Equalled a career-high playing 18 minutes off the bench at James Madison and pulled down a season-high three rebounds

· Came off the bench and provided a spark in 11 minutes of action against UNC Wilmington (2/3/07)

· Equalled his career high against the Seahawks for four points on 2-of-2 shooting to go along with a blocked shot

• Capped the Tribe's 81-65 win over Georgia State (1/27/07) with a two-handed dunk

· Saw first action of the 2006-07 season against Wagner (11/20/06) and scored two points

- · Walk on forward from Burke, Va.
- Appeared in nine games, averaging 0.3 points and 0.7 rebounds per game in 2005-06
- Notched a season-high two points in six minutes of action at Towson (12/3/05)

• Pulled down a season-high three rebounds in the season-opening victory over Maine (11/18/05)

Scored a career-high four points against Longwood (12/1/04)

• Pulled down four rebounds, including three offensive, at UNC Greensboro (12/20/04)

Date	Орр	Min	FG-A	Pct	5 2007 3FG-A	Pct	FT-A	Pct	O-D	Tot	PF	A	то	в	s	Pts
N10	at Georgetown	_					DNP									
N15 N20	at N.C. State	5	0-0	.000	0-0	.000	0-0 DNP	.000	0-0	0	0	0	0	0	0	0
N25	at Wagner Houston Baptist	18	3-4	.750	0-0	.000		1.000	1-3	4	2	2	2	0	1	10
N28	at Richmond	22	2-5	.400	0-0	.000		1.000	5-2	7	1	1	2	Ő	1	6
D5	at VCU	7	0-1	.000	0-0	.000	0-0	.000	0-1	1	1	ò	ō	ŏ	ò	ŏ
D7	at North Florida	9	2-3	.667	0-0	.000	0-0	.000	2-1	3	ò	2	ŏ	Ő	Ő	4
D20	VMI	15	1-2	.500	0-0	.000		1.000	1-2	3	2	1	2	Ō	Ō	6
D22	 Montreat 	13	1-1	1.000	0-0	.000	2-2	1.000	0-0	0	1	1	1	0	0	4
D29	at Hampton						DNP									
D31	Fairfield						DNP									
J2	Delaware						DNP									
J5	at Old Dominion	8	1-1	1.000	0-0	.000	0-0	.000	0-0	0	0	0	0	0	0	2
J9	James Madison	8	0-1	.000	0-1	.000	0-1	.000	0-0	0	1	0	2 2	0	0	0
J12	at Georgia State	8	1-1	.000	0-0	.000	2-2		0-0	0	0	0		1	0	4
J16	Northeastern	15 11	1-2	.500	0-0	.000 1.000	1-2 1-2	.500 .500	1-1	2	1	0	0	0	1	3
J19 J23	Towson at Drexel	2	1-2 0-0	.500 .000	1-1 0-0	.000	0-0	.000	0-0 0-0	0 0	0 0	2 0	0 0	0 0	0 0	4 0
J23 J26	Old Dominion	2	0-0	.000	0-0	.000	0-0	.000	0-0	0	0	0	0	0	0	0
J30	at James Madisc		0-0	.000	0-0	.000	0-0	.000	0-0	0	0	0	0	0	0	0
F2	UNC Wilmington															
F6	Hofstra															
F9	at Northeastern															
F13	at UNCW															
F16	at Towson															
F20	Drexel															
F27	at George Masor	n														
M1	VCU															
 Gam 	nes started															

SINGLE-GAME HIGHS

POINTS

Season 10 vs. Houston Baptist (11/25/07) Career 10 vs. Houston Baptist (11/25/07)

FIELD GOALS

Season 3 vs. Houston Baptist (11/25/07) Career 3 vs. Houston Baptist (11/25/07)

FIELD GOAL ATTEMPTS

5 at Richmond (11/28/07) Season Career 5 at Richmond (11/28/07)

3-POINT FIELD GOALS

Season None Career None **3-POINT FIELD GOAL ATTEMPTS** None Season 1 vs. James Madison (1/9/08)

Career 1 at George Mason (1/29/05)

FREE THROWS

Season	4 vs. VMI (12/20/07)
	4 vs. Houston Baptist (11/25/07)
Career	4 vs. VMI (12/20/07)
	4 vs. Houston Baptist (11/25/07)

FREE THROW ATTEMPTS

Season	4 vs. VMI (12/20/07)
	4 vs. Houston Baptist (11/25/07)
Career	4 vs. VMI (12/20/07)
	4 vs. Houston Baptist (11/25/07)

REBOUNDS Sea

Season	7 at Richmond (11/28/07)
Career	7 at Richmond (11/28/07)

Assists

STEALS

Season 2 at North Florida (12/7/07) 2 vs. Houston Baptist (11/25/07) 2 at North Florida (12/7/07) Career 2 vs. Houston Baptist (11/25/07)

Season 1, three times, most recenlty vs.Northeastern (1/16/08) 1, seven times, most recently Career vs.Northeastern (1/16/08)

BLOCKED SHOTS

ason	1 at Georgia State (1/12/08)
reer	1, three times, most recently
	at Georgia State (1/12/08)

MINUTES

Sea Car

22 at Richmond (11/28/07) Season Career 22 at Richmond (11/28/07)

STRATTON'S CAREER STATISTICS

Season	G-GS	Min-Avg	FG-A	Pct	3FG-A	Pct	FT-A	Pct	OR-DR	Reb-Avg	PF-FO	Α	то	Blk	St	Pts-Avg
2004-05	14-1	82-5.9	5-9	.556	0-1	.000	2-2	1.000	7-7	14-1.0	6-0	2	5	0	1	12-0.9
2005-06	9-0	24-2.7	1-3	.333	0-0	.000	1-2	.500	2-4	6-0.7	1-0	1	1	1	2	3-0.3
2006-07	9-0	48-5.3	4-5	.800	0-0	.000	1-3	.333	1-3	4-0.4	5-0	1	3	1	1	9-1.0
2007-08	14-1	144-10.3	13-23	.565	1-2	.500	16-19	.842	10-10	20-1.4	9-0	9	11	1	3	43-3.1
Career	46-2	298-6.5	23-40	.575	1-3	.333	20-26	.769	20-24	44-1.0	23-0	13	20	3	7	67-1.5

STRATTON'S CAA STATISTICS

G-GS	Min-Avg	FG-A	Pct	3FG-A	Pct	FT-A	Pct	OR-DR	Reb-Avg	PF-FO	Α	то	Blk	St	Pts-Avg
7-1	51-7.3	2-3	.667	0-1	.000	0-0	.000	2-3	5-0.7	6-0	0	2	0	1	4-0.6
8-0	18-2.3	1-2	.500	0-0	.000	1-2	.500	0-3	3-0.4	1-0	1	1	1	2	3-0.4
6-0	41-6.8	3-4	.750	0-0	.000	1-3	.333	0-3	3-0.8	5-0	1	2	1	1	7-1.4
7-0	54-7.7	3-7	.429	1-2	.500	2-5	.400	1-2	3-0.4	3-0	2	2	0	1	9-1.3
28-1	164-5.9	9-16	.563	1-3	.333	4-10	.400	3-11	14-0.5	16-0	4	7	2	5	23-0.8
	G-GS 7-1 8-0 6-0 7-0	G-GS Min-Avg 7-1 51-7.3 8-0 18-2.3 6-0 41-6.8 7-0 54-7.7	G-GS Min-Avg FG-A 7-1 51-7.3 2-3 8-0 18-2.3 1-2 6-0 41-6.8 3-4 7-0 54-7.7 3-7	G-GS Min-Avg FG-A Pct 7-1 51-7.3 2-3 .667 8-0 18-2.3 1-2 .500 6-0 41-6.8 3-4 .750 7-0 54-7.7 3-7 .429	G-GS Min-Avg FG-A Pct 3FG-A 7-1 51-7.3 2-3 .667 0-1 8-0 18-2.3 1-2 .500 0-0 6-0 41-6.8 3-4 .750 0-0 7-0 54-7.7 3-7 .429 1-2	G-GS Min-Avg FG-A Pct 3FG-A Pct 7-1 51-7.3 2-3 .667 0-1 .000 8-0 18-2.3 1-2 .500 0-0 .000 6-0 41-6.8 3-4 .750 0-0 .000 7-0 54-7.7 3-7 .429 1-2 .500	G-GS Min-Avg FG-A Pct 3FG-A Pct FT-A 7-1 51-7.3 2-3 .667 0-1 .000 0-0 8-0 18-2.3 1-2 .500 0-0 .000 1-2 6-0 41-6.8 3-4 .750 0-0 .000 1-3 7-0 54-7.7 3-7 .429 1-2 .500 2-5	G-GS Min-Avg FG-A Pct 3FG-A Pct FT-A Pct 7-1 51-7.3 2-3 .667 0-1 .000 0-0 .000 8-0 18-2.3 1-2 .500 0-0 .000 1-2 .500 6-0 41-6.8 3-4 .750 0-0 .000 1-3 .333 7-0 54-7.7 3-7 .429 1-2 .500 2-5 .400	G-GS Min-Avg FG-A Pct 3FG-A Pct FT-A Pct OR-DR 7-1 51-7.3 2-3 .667 0-1 .000 0-0 .000 2-3 8-0 18-2.3 1-2 .500 0-0 .000 1-2 .500 0-3 6-0 41-6.8 3-4 .750 0-0 .000 1-3 .333 0-3 7-0 54-7.7 3-7 .429 1-2 .500 2-5 .400 1-2	G-GS Min-Avg FG-A Pct 3FG-A Pct FT-A Pct OR-DR Reb-Avg 7-1 51-7.3 2-3 .667 0-1 .000 0-0 .000 2-3 5-0.7 8-0 18-2.3 1-2 .500 0-0 .000 1-2 .500 0-3 3-0.4 6-0 41-6.8 3-4 .750 0-0 .000 1-3 .333 0-3 3-0.8 7-0 54-7.7 3-7 .429 1-2 .500 2-5 .400 1-2 3-0.4	G-GS Min-Avg FG-A Pct 3FG-A Pct FT-A Pct OR-DR Reb-Avg PF-FO 7-1 51-7.3 2-3 .667 0-1 .000 0-0 .000 2-3 5-0.7 6-0 8-0 18-2.3 1-2 .500 0-0 .000 1-2 .500 0-3 3-0.4 1-0 6-0 41-6.8 3-4 .750 0-0 .000 1-3 .333 0-3 3-0.8 5-0 7-0 54-7.7 3-7 .429 1-2 .500 2-5 .400 1-2 3-0.4 3-0	G-GS Min-Avg FG-A Pct 3FG-A Pct FT-A Pct OR-DR Reb-Avg PF-O A 7-1 51-7.3 2-3 .667 0-1 .000 0-0 .000 2-3 5-0.7 6-0 0 8-0 18-2.3 1-2 .500 0-0 .000 1-2 .500 0-3 3-0.4 1-0 1 6-0 41-6.8 3-4 .750 0-0 .000 1-3 .333 0-3 3-0.8 5-0 1 7-0 54-7.7 3-7 .429 1-2 .500 2-5 .400 1-2 3-0.4 3-0 2	G-GSMin-AvgFG-APct3FG-APctFT-APctOR-DRReb-AvgPF-FOATO7-151-7.32-3.6670-1.0000-0.0002-35-0.76-0028-018-2.31-2.5000-0.0001-2.5000-33-0.41-0116-041-6.83-4.7500-0.0001-3.3330-33-0.85-0127-054-7.73-7.4291-2.5002-5.4001-23-0.43-022	G-GSMin-AvgFG-APct3FG-APctFT-APctOR-DRReb-AvgPF-FOATOBlk7-151-7.32-3.6670-1.0000-0.0002-35-0.76-00208-018-2.31-2.5000-0.0001-2.5000-33-0.41-01116-041-6.83-4.7500-0.0001-3.3330-33-0.85-01217-054-7.73-7.4291-2.5002-5.4001-23-0.43-0220	G-GSMin-AvgFG-APct3FG-APctFT-APctOR-DRReb-AvgPF-FOATOBlkSt7-151-7.32-3.6670-1.0000-0.0002-35-0.76-002018-018-2.31-2.5000-0.0001-2.5000-33-0.41-011126-041-6.83-4.7500-0.0001-3.3330-33-0.85-012117-054-7.73-7.4291-2.5002-5.4001-23-0.43-02201



2

7:00

ZA.

SINGLE-GAME HIGHS

	LE-GAME HIGHS		/165			Ľ	/ / \	Ľ	H		5	X				5		-
POINTS		Ĺ	╶╷╹╹	F	:-F-	6-9	- 21	0 - I	Holly	<i>i</i> Su	ring	s. N .	C ./	Mi	ddl	e C	ree	k
Season	9 vs. Montreat (12/22/07)																	
Career	9 vs. Montreat (12/22/07)		ade his W&I ulled down a			-						,	ainta	in	17 m	inut	00.0	ff th
FIELD GOALS			ich against l					Doun	us an	u tan	ieu ei	yni po	JIIIIS		17 11	mu	es c	
Season	4 vs. Montreat (12/22/07)		cored his first					t Nor	th Flo	rida	(12/7/)7) fir	hishi	na	with	six v	while	also
Career	4 vs. Montreat (12/22/07)		ling down th									, , , , , , , , , , , , , , , , , , ,	norm	ng		0.70		
	TTENDTO		as a perfect									e aga	inst	the	Osp	reve	;	
Season	9 vs. Montreat (12/22/07)		aw the first a															t N.C
Career	9 vs. Montreat (12/22/07)		te (11/15/07															
D	0		aw action in	agai	nst St	. Andı	ews a	and fi	nishe	d wit	h three	e rebo	bund	ls a	nd ar	n as	sist i	n five
eason	GOALS		nutes								<i></i>							
areer			uring his ser													ce c	ham	pion
			o and the sc					tate p	playof	t app	earan	ce ar	nd vi	ctor	У			
B-POINT FIELD	GOAL ATTEMPTS		three-time a elected as a					or for	the 1	0+6 A	امسمم	Cara	lines		Stat			
Career			his team in						uie i	UIIA	IIIuai	Caro	mas	All	-วเลเ	e Ci	a551	c and
			McDonald's			•		e										
REE THROWS	2 at North Florida (12/7/07)		s a senior, s						d dow	vn 11	rebou	unds	to h	elp	Mido	lle C	reel	k to a
areer	2 at North Florida (12/7/07) 2 at North Florida (12/7/07)		46 victory ov											- 1-				
			cored a seas															
REE THROW A		• A\	/eraged 19 p	point	s and	12 re	boun	ds as	a jun	ior.								
Season	2 at North Florida (12/7/07)		arned MVP I															
Career	2 at North Florida (12/7/07)	• PI	ayed AAU b	aske	etball f	or the	Card	olina	Celtic	s and	d Garn	er Ro	oad i	in R	aleig	gh		
REBOUNDS																		
Season	7 vs. Montreat (12/22/07)																	
Career	7 vs. Montreat (12/22/07)																	
SSISTS																		
eason	1 vs. Montreat (12/22/07)																	
	1 at North Florida (12/7/07)																	
	1 at North Florida (12/7/07) 1 vs. Montreat (12/22/07)	-			KIT	rs' 20	07-0	8 GAI	ME-BY	(-GAI	ME ST	ATIST	TICS					
	1 at North Florida (12/7/07)		Opp	Min	KIT FG-A		07-0 3FG-A	8 GAI	FT-A	-GAI Pct	ME STA	ATIST Tot	FICS PF	A	то	в	s	Pts
areer	1 at North Florida (12/7/07) 1 vs. Montreat (12/22/07)	N10 N15	at Georgetown at N.C. State	Min 5					FT-A DNP 0-0					A 0	TO 0	B 0	S 0	Pts 0
Career STEALS Season	1 at North Florida (12/7/07) 1 vs. Montreat (12/22/07)	N10 N15 N20 N25	at Georgetown at N.C. State at Wagner Houston Baptist	5	FG-A	Pct	3FG-A	Pct	FT-A DNP 0-0 DNP DNP	Pct	O-D	Tot	PF					
Career STEALS Season	1 at North Florida (12/7/07) 1 vs. Montreat (12/22/07)	N10 N15 N20	at Georgetown at N.C. State at Wagner	5	FG-A 0-0	Pct .000	3FG-A	Pct	FT-A DNP 0-0 DNP	Pct	O-D	Tot	PF					
Career STEALS Geason Career	1 at North Florida (12/7/07) 1 vs. Montreat (12/22/07) 1 at North Florida (12/7/07)	N10 N15 N20 N25 N28 D5 D7	at Georgetown at N.C. State at Wagner Houston Baptist at Richmond at VCU at North Florida	5	FG-A 0-0	Pct	3FG-A	Pct	FT-A DNP 0-0 DNP DNP DNP 2-2	Pct	O-D	Tot	PF					
Career STEALS Season Career BLOCKED S HOT	1 at North Florida (12/7/07) 1 vs. Montreat (12/22/07) 1 at North Florida (12/7/07) 1 at North Florida (12/31/07) 1 vs. Fairfield (12/31/07)	N10 N15 N20 N25 N28 D5 D7 D20 D22	at Georgetown at N.C. State at Wagner Houston Baptist at Richmond at VCU at North Florida VMI Montreat	5	FG-A 0-0 2-2 4-9	Pct .000 1.000 .444	3FG-A 0-0 0-0 0-0	Pct .000 .000	FT-A DNP 0-0 DNP DNP DNP 2-2 DNP 0-0	Pct .000 1.000 .000	О-D 0-0 2-1 3-4	Tot	PF					0
Career STEALS Season Career BLOCKED SHOT	1 at North Florida (12/7/07) 1 vs. Montreat (12/22/07) 1 at North Florida (12/7/07) 1 at North Florida (12/7/07) 1 vs. Fairfield (12/31/07) 1 vs. Montreat (12/22/07)	N10 N15 N20 N25 D5 D7 D20 D22 D29 D31	at Georgetown at N.C. State at Wagner Houston Baptist at Richmond at VCU at VCU at North Florida VMI Montreat at Hampton Fairfield	5 16	FG-A 0-0 2-2	Pct .000 1.000	3FG-A 0-0 0-0	Pct .000 .000	FT-A DNP 0-0 DNP DNP DNP 2-2 DNP 0-0 0-0 0-0	Pct .000 1.000	О-D 0-0 2-1	Tot	PF				0	0
Career STEALS Season Career BLOCKED SHOT	1 at North Florida (12/7/07) 1 vs. Montreat (12/22/07) 1 at North Florida (12/7/07) 1 vs. Fairfield (12/31/07) 1 vs. Montreat (12/22/07) 1 vs. Fairfield (12/31/07)	N10 N15 N20 N25 N28 D5 D7 D20 D22 D29 D31 J2 J5	at Georgetown at N.C. State at Wagner Houston Baptist at Richmond at VCU at North Florida VMI Montreat at Hampton Fairfield Delaware at Old Dominion	5 16 17 8 5	FG-A 0-0 2-2 4-9 0-1 0-0	Pct .000 1.000 .444 .000 .000	3FG-A 0-0 0-0 0-0 0-0 0-0	Pct .000 .000 .000 .000	FT-A DNP 0-0 DNP DNP 2-2 DNP 0-0 0-0 0-0 0-0 DNP DNP	Pct .000 1.000 .000 .000 .000	0-0 2-1 3-4 1-2 2-0	Tot 0 3 7 3 2	PF 0 1 1 1	0 1 1 0 0	0 0 1 2 4	0 0 1 0 1	0 0 0 0 0	0 6 8 0 0
Career STEALS Season Career BLOCKED SHOT	1 at North Florida (12/7/07) 1 vs. Montreat (12/22/07) 1 at North Florida (12/7/07) 1 at North Florida (12/7/07) 1 vs. Fairfield (12/31/07) 1 vs. Montreat (12/22/07)	N10 N15 N20 N25 N28 D5 D7 D20 D22 D29 D31 J2	at Georgetown at N.C. State at Wagner Houston Baptist at Richmond at VCU at North Florida VMI Montreat at Hampton Fairfield Delaware	5 16 17 8 5 3	FG-A 0-0 2-2 4-9 0-1	Pct .000 1.000 .444 .000	3FG-A 0-0 0-0 0-0 0-0	Pct .000 .000 .000 .000	FT-A DNP 0-0 DNP DNP 2-2 DNP 2-2 DNP 0-0 0-0 0-0 0-0 DNP	Pct .000 1.000 .000 .000	О-D 0-0 2-1 3-4 1-2	Tot 0 3 7 3	PF	0 1 1 0			0 0 0 0	0 6 8 0
Career GTEALS Geason Career GLOCKED SHOT Geason Career	1 at North Florida (12/7/07) 1 vs. Montreat (12/22/07) 1 at North Florida (12/7/07) 1 vs. Fairfield (12/31/07) 1 vs. Montreat (12/22/07) 1 vs. Montreat (12/22/07) 1 vs. Montreat (12/22/07)	N10 N15 N20 N25 D7 D20 D22 D29 D31 J2 J5 J9 J12 J16	af Georgetown at N.C. State at Wagner Houston Baptist at Richmond at VCU at North Florida VMI Montreat at Hampton Fairfield Delaware at Old Dominion James Madison at Georgia State Northeastern	5 16 17 8 5 3	FG-A 0-0 2-2 4-9 0-1 0-0	Pct .000 1.000 .444 .000 .000	3FG-A 0-0 0-0 0-0 0-0 0-0	Pct .000 .000 .000 .000	FT-A DNP 0-0 DNP DNP DNP 2-2 DNP 0-0 0-0 0-0 0-0 DNP DNP 0-0 DNP DNP	Pct .000 1.000 .000 .000 .000	0-0 2-1 3-4 1-2 2-0	Tot 0 3 7 3 2	PF 0 1 1 1	0 1 1 0 0	0 0 1 2 4	0 0 1 0 1	0 0 0 0 0	0 6 8 0 0
Career TEALS eason Career GLOCKED SHOT eason Career Innutes eason	1 at North Florida (12/7/07) 1 vs. Montreat (12/22/07) 1 at North Florida (12/2/07) 1 vs. Fairfield (12/31/07) 1 vs. Montreat (12/22/07) 1 vs. Montreat (12/22/07) 17 vs. Montreat (12/22/07)	N10 N15 N20 N25 D5 D7 D20 D22 D29 D31 J2 J5 J9 J12 J12 J19 J23	at Georgetown at N.C. State at Wagner Houston Baptist at Richmond at VCU at North Florida VMI Montreat at Hampton Fairfield Delaware at Old Dominion James Madison at Georgia State Northeastern Towson at Drexel	5 16 17 8 5 3	FG-A 0-0 2-2 4-9 0-1 0-0	Pct .000 1.000 .444 .000 .000	3FG-A 0-0 0-0 0-0 0-0 0-0	Pct .000 .000 .000 .000	FT-A DNP 0-0 DNP DNP DNP 2-2 DNP 0-0 0-0 0-0 0-0 DNP DNP DNP DNP DNP	Pct .000 1.000 .000 .000 .000	0-0 2-1 3-4 1-2 2-0	Tot 0 3 7 3 2	PF 0 1 1 1	0 1 1 0 0	0 0 1 2 4	0 0 1 0 1	0 0 0 0 0	0 6 8 0 0
Career GTEALS Geason Career Geason Career AINUTES Geason	1 at North Florida (12/7/07) 1 vs. Montreat (12/22/07) 1 at North Florida (12/7/07) 1 vs. Fairfield (12/31/07) 1 vs. Montreat (12/22/07) 1 vs. Montreat (12/22/07) 1 vs. Montreat (12/22/07)	N10 N15 N20 D5 D7 D20 D22 D29 D31 J2 J2 J2 J2 J16 J19 J23 J26 J30	at Georgetown at N.C. State at Wagner Houston Baptist at Richmond at VCU at North Florida VMI Montreat at Hampton Fairfield Delaware at Old Dominion at Georgia State Northeastern Towson at Drexel Old Dominion at James Madissi	5 16 17 8 5 3	FG-A 0-0 2-2 4-9 0-1 0-0	Pct .000 1.000 .444 .000 .000	3FG-A 0-0 0-0 0-0 0-0 0-0	Pct .000 .000 .000 .000	FT-A DNP 0-0 DNP DNP DNP 2-2 DNP 0-0 0-0 0-0 DNP DNP DNP DNP DNP	Pct .000 1.000 .000 .000 .000	0-0 2-1 3-4 1-2 2-0	Tot 0 3 7 3 2	PF 0 1 1 1	0 1 1 0 0	0 0 1 2 4	0 0 1 0 1	0 0 0 0 0	0 6 8 0 0
Season Career Steals Career Blocked Shot Season Career MINUTES Season Career	1 at North Florida (12/7/07) 1 vs. Montreat (12/22/07) 1 at North Florida (12/2/07) 1 vs. Fairfield (12/31/07) 1 vs. Montreat (12/22/07) 1 vs. Montreat (12/22/07) 17 vs. Montreat (12/22/07)	N10 N15 N20 N25 N28 D5 D7 D20 D29 D31 J2 J2 J16 J19 J23 J26 J19 J23 J26 J30 F2 F6	at Georgetown at N.C. State at Wagner Houston Baptist at Richmond at VCU at North Florida VMI Montreat at Hampton Fairfield Delaware at Old Dominion James Madison at Georgia State Northeastern Towson at Drexel Old Dominion at James Madison di J	5 16 17 8 5 3	FG-A 0-0 2-2 4-9 0-1 0-0	Pct .000 1.000 .444 .000 .000	3FG-A 0-0 0-0 0-0 0-0 0-0	Pct .000 .000 .000 .000	FT-A DNP 0-0 DNP DNP DNP 2-2 DNP 0-0 0-0 0-0 0-0 DNP DNP DNP DNP DNP	Pct .000 1.000 .000 .000 .000	0-0 2-1 3-4 1-2 2-0	Tot 0 3 7 3 2	PF 0 1 1 1	0 1 1 0 0	0 0 1 2 4	0 0 1 0 1	0 0 0 0 0	0 6 8 0 0
Career Steals Season Career BLOCKED SHOT Season Career MINUTES Season	1 at North Florida (12/7/07) 1 vs. Montreat (12/22/07) 1 at North Florida (12/2/07) 1 vs. Fairfield (12/31/07) 1 vs. Montreat (12/22/07) 1 vs. Montreat (12/22/07) 17 vs. Montreat (12/22/07)	N10 N15 N20 D5 D7 D22 D29 D31 J2 J5 J9 J12 J16 J19 J23 J26 J26 J26 F2	at Georgetown at N.C. State at Wagner Houston Baptist at Richmond at VCU at North Florida VMI Montreat at Hampton Fairfield Delaware at Old Dominion James Madison at Georgia State Northeastern Towson at Drexel Old Dominion at James Madiss UNC Wilmingtor	5 16 17 8 5 3	FG-A 0-0 2-2 4-9 0-1 0-0	Pct .000 1.000 .444 .000 .000	3FG-A 0-0 0-0 0-0 0-0 0-0	Pct .000 .000 .000 .000	FT-A DNP 0-0 DNP DNP DNP 2-2 DNP 0-0 0-0 0-0 0-0 DNP DNP DNP DNP DNP	Pct .000 1.000 .000 .000 .000	0-0 2-1 3-4 1-2 2-0	Tot 0 3 7 3 2	PF 0 1 1 1	0 1 1 0 0	0 0 1 2 4	0 0 1 0 1	0 0 0 0 0	0 6 8 0 0
Career Steals Geason Career Blocked Shot Geason Career Minutes Geason	1 at North Florida (12/7/07) 1 vs. Montreat (12/22/07) 1 at North Florida (12/2/07) 1 vs. Fairfield (12/31/07) 1 vs. Montreat (12/22/07) 1 vs. Montreat (12/22/07) 17 vs. Montreat (12/22/07)	N10 N15 N20 D5 D7 D20 D22 D29 D311 J2 J2 J2 J16 J19 J23 J26 J30 F2 F6 F9	at Georgetown at N.C. State at Wagner Houston Baptist at Richmond at VCU at North Florida VMI Montreat at Hampton Fairfield Delaware at Old Dominion at Georgia State Northeastern Towson at Drexel Old Dominion at James Madisso Junes Madisson at James Madisson at James Madisson at James Madisson at James Madisson at Northeastern	5 16 17 8 5 3	FG-A 0-0 2-2 4-9 0-1 0-0	Pct .000 1.000 .444 .000 .000	3FG-A 0-0 0-0 0-0 0-0 0-0	Pct .000 .000 .000 .000	FT-A DNP 0-0 DNP DNP DNP 2-2 DNP 0-0 0-0 0-0 0-0 DNP DNP DNP DNP DNP	Pct .000 1.000 .000 .000 .000	0-0 2-1 3-4 1-2 2-0	Tot 0 3 7 3 2	PF 0 1 1 1	0 1 1 0 0	0 0 1 2 4	0 0 1 0 1	0 0 0 0 0	0 6 8 0 0
Career TEALS eason Career GLOCKED SHOT eason Career Innutes eason	1 at North Florida (12/7/07) 1 vs. Montreat (12/22/07) 1 at North Florida (12/2/07) 1 vs. Fairfield (12/31/07) 1 vs. Montreat (12/22/07) 1 vs. Montreat (12/22/07) 17 vs. Montreat (12/22/07)	N10 N15 N20 D5 D7 D20 D22 D29 D31 J2 J5 J9 J12 J12 J19 J23 J26 J19 J23 J26 F6 F9 F13 F13	at Georgetown at N.C. State at Wagner Houston Baptist at Richmond at VCU at North Florida VMI Montreat at Hampton Fairfield Delaware at Old Dominion James Madison at Georgia State Northeastern Towson at Drexel Old Dominion at James Madiss UNC Wilmingtor Hofstra at Northeastern at UNCW	5 16 17 8 5 3 3	FG-A 0-0 2-2 4-9 0-1 0-0	Pct .000 1.000 .444 .000 .000	3FG-A 0-0 0-0 0-0 0-0 0-0	Pct .000 .000 .000 .000	FT-A DNP 0-0 DNP DNP DNP 2-2 DNP 0-0 0-0 0-0 0-0 DNP DNP DNP DNP DNP	Pct .000 1.000 .000 .000 .000	0-0 2-1 3-4 1-2 2-0	Tot 0 3 7 3 2	PF 0 1 1 1	0 1 1 0 0	0 0 1 2 4	0 0 1 0 1	0 0 0 0 0	0 6 8 0 0

Season	G-GS	Min-Avg	FG-A	Pct	3FG-A	Pct	FT-A	Pct	OR-DR	Reb-Avg	PF-FO	Α	то	Blk	St	Pts-Avg
2007-08	6-0	54-9.0	6-13	.462	0-0	.000	2-2	1.000	8-7	15-2.5	4-0	2	7	2	0	14-2.3
Career	6-0	54-9.0	6-13	.462	0-0	.000	2-2	1.000	8-7	15-2.5	4-0	2	7	2	0	14-2.3
кіття		TATISTICS														
Season	G-GS	Min-Avg	FG-A	Pct	3FG-A	Pct	FT-A	Pct	OR-DR	Reb-Avg	PF-FO	Α	то	Blk	St	Pts-Avg
<u>Season</u> 2007-08	G-GS 1-0	Min-Avg 3-3.0	FG-A 0-1	Pct .000	3FG-A 0-0	Pct .000	FT-A 0-0	Pct .000	OR-DR 0-0	Reb-Avg 0-0.0	PF-FO 0-0	A 0	TO	Blk 0	St 0	Pts-Avg 0-0.0



1000			DRGET	ME I OWN 68, W&M 5 BER 10, 2007	3		WAGNER	ME 3 88, W&M 81 BER 20, 2007			
	W&M 02 Schneider, g 11 Mann, g 13 Kisielius, g 15 Stein, f 23 Darnell, f 00 Hess 04 Smith 12 Barnett 20 Carrabine 22 Sumner Team Totals	fg fga fg	8 0 9 0 7 3 0 1 0 0 0 0 4 0 1 0 4 0	reburder fta of eto pf pf 0 2 5 7 0 14 0 2 5 7 1 8 4 1 1 2 3 16 3 0 1 1 4 2 2 0 0 5 6 2 2 0 0 0 0 0 0 0 1 2 3 3 5 0 0 0 0 0 0 0 0 0 1 1 4 3 5 0 0 1 1 0 0 0 0 0 0 0 0 0 0 0 0 0 0 1 3 0 1 1 1 0 0 0 1 1 1 1	$ \begin{array}{cccccccccccccccccccccccccccccccccccc$	15 Stein, f 2 23 Darnell, f 4 11 Mann, g 5 13 Kisielius, g 2 2 Schneider, g 5 00 Hess 0 12 Barnett 0 20 Carrabine 1 22 Sumner 6 3 Sexton 0 4 Smith 1 Team Team 1	ga fg fga ft 5 2 3 1 11 0 3 7 1 0 3 7 1 7 1 4 5 9 4 6 4 0 </td <td>rebounds: fta of de tot pf 3 3 1 4 0 0 2 1 3 5 6 1 2 3 4 0 0 0 0 0 0 0 0 0 0 0 0 0 0 0 0 0 0 0 0 0 0 0 0 0 2 2 2 4 0 0 1 1 2 0 1 1 2 3 4</td> <td>tp a to blk s min 7 1 3 0 2 23 8 2 2 2 0 33 14 3 3 0 2 30 10 7 2 0 0 29 18 3 3 0 0 32 0 0 0 0 0 2 0 0 0 0 0 14 18 1 1 0 1 2 2 0 0 0 11 2 2 0 0 0 1 5 81 19 15 2 6 200</td>	rebounds: fta of de tot pf 3 3 1 4 0 0 2 1 3 5 6 1 2 3 4 0 0 0 0 0 0 0 0 0 0 0 0 0 0 0 0 0 0 0 0 0 0 0 0 0 2 2 2 4 0 0 1 1 2 0 1 1 2 3 4	tp a to blk s min 7 1 3 0 2 23 8 2 2 2 0 33 14 3 3 0 2 30 10 7 2 0 0 29 18 3 3 0 0 32 0 0 0 0 0 2 0 0 0 0 0 14 18 1 1 0 1 2 2 0 0 0 11 2 2 0 0 0 1 5 81 19 15 2 6 200		
M	TOTAL FG% 3-Pt. FG% F Throw %	1st Half: 11-24 45 1st Half: 5-12 41. 1st Half: 3-5 60.0	7%	2nd Half: 9-32 28.1% 2nd Half: 4-21 19.0% 2nd Half: 1-2 50.0%	Game: 35.7% Game: 27.3% Game: 57.1%	3-Pt. FG% 1st Half: 4	10-24 41.7% 1-10 40.0% 5-6 83.3%	2nd Half: 16-33 48.5% 2nd Half: 10-20 50.0% 2nd Half: 10-15 66.7%	Game: 46.7%		
HARRISONBURG, VA. 7:00	Georgetown 02 Wallace, g 03 Summers, f 21 Sapp, g 33 Ewing, f 55 Hibbert, c 01 Macklin 04 Wright 05 Rivers 15 Freeman 22 Crawford Team Totals		5 2 7 3 1 0 0 5 0 0 1 0 2 0 3 0 0 0 26 11	reburds: pf pf 2 0 0 1 15 2 0 6 4 10 5 1 5 6 2 18 0 1 2 3 0 0 8 2 6 8 2 23 0 1 1 2 0 0 0 0 0 1 1 2 0 0 3 3 3 0 0 0 3 3 3 0 0 0 3 3 1 2 0 0 3 3 1 2 0 0 3 3 1 2 0 0 0 0 0 0 0 2 2 4 1 4 6 2 2 4 1 4 </td <td>$\begin{smallmatrix} 5 & 4 & 1 & 0 & 2 & 33 \\ 0 & 0 & 2 & 0 & 0 & 23 \\ 8 & 6 & 4 & 0 & 1 & 33 \\ 0 & 1 & 1 & 3 & 28 \\ 3 & 1 & 1 & 3 & 0 & 28 \\ 0 & 0 & 0 & 0 & 0 & 18 \\ 1 & 3 & 0 & 0 & 9 \\ 0 & 1 & 0 & 1 & 16 \\ 2 & 0 & 1 & 0 & 0 & 12 \\ 0 & 0 & 0 & 0 & 0 & 0 \\ \end{matrix}$</td> <td>15 Ulrich, f 3 25 Vinson, f 13 20 Smith, g 4 23 Porter, g 5 5 Mundweiler, g 3 12 Harris 0 13 Elwell 0 22 Spiller 0 33 Drummond 0 34 Radford 4 55 Orock 0 TEAM Totals 32</td> <td>ga fg fga ft 5 0 0 4 17 0 0 1 11 2 4 1 8 2 5 10 6 2 5 2 0 0 0 0 1 0 1 0 2 0 1 0 2 0 1 0 2 0 1 0 2 0 1 0 2 0 1 0 0 0 0 0 0 0 0 0 57 6 17 18</td> <td>rebounds fta of de tot pf 6 3 2 5 4 2 3 3 6 4 1 2 7 9 2 13 0 5 3 6 4 0 0 2 2 1 1 0 1 1 2 0 0 0 0 0 0 0 0 0 0 0 0 0 0 0 1 1 2 0 0 1 1 2 0 0 1 1 2 0 0 1</td> <td>$\begin{array}{ccccccccccccccccccccccccc$</td>	$ \begin{smallmatrix} 5 & 4 & 1 & 0 & 2 & 33 \\ 0 & 0 & 2 & 0 & 0 & 23 \\ 8 & 6 & 4 & 0 & 1 & 33 \\ 0 & 1 & 1 & 3 & 28 \\ 3 & 1 & 1 & 3 & 0 & 28 \\ 0 & 0 & 0 & 0 & 0 & 18 \\ 1 & 3 & 0 & 0 & 9 \\ 0 & 1 & 0 & 1 & 16 \\ 2 & 0 & 1 & 0 & 0 & 12 \\ 0 & 0 & 0 & 0 & 0 & 0 \\ \end{matrix} $	15 Ulrich, f 3 25 Vinson, f 13 20 Smith, g 4 23 Porter, g 5 5 Mundweiler, g 3 12 Harris 0 13 Elwell 0 22 Spiller 0 33 Drummond 0 34 Radford 4 55 Orock 0 TEAM Totals 32	ga fg fga ft 5 0 0 4 17 0 0 1 11 2 4 1 8 2 5 10 6 2 5 2 0 0 0 0 1 0 1 0 2 0 1 0 2 0 1 0 2 0 1 0 2 0 1 0 2 0 1 0 0 0 0 0 0 0 0 0 57 6 17 18	rebounds fta of de tot pf 6 3 2 5 4 2 3 3 6 4 1 2 7 9 2 13 0 5 3 6 4 0 0 2 2 1 1 0 1 1 2 0 0 0 0 0 0 0 0 0 0 0 0 0 0 0 1 1 2 0 0 1 1 2 0 0 1 1 2 0 0 1	$ \begin{array}{ccccccccccccccccccccccccc$		
RIS	3-Pt. FG% F Throw %	1st Half: 6-17 35. 1st Half: 7-10 70.	0%	2nd Half: 3-9 33.3% 2nd Half: 4-7 57.1%	Game: 34.6% Game: 64.7%		12-28 42.9% 2-10 20.0% 5-6 83.3%	2nd Half: 20-29 69.0% 2nd Half: 4-7 57.1% 2nd Half: 13-22 59.1%	Game: 35.3%		
HA	Officials: Brian O'C Technical fouls: Wi Attendance: 11364	lliam & Mary-Team				Officials: John Sweeney, Jos Technical fouls: William & Ma Attendance: 875	eph Battiato, Andro ary-None. Wagner-	ew Maira Vinson, Durell.			
2008	Score by Periods William & Mary Georgetown	1st 30 35	2nd 23 33	Total 53 68		William & Mary	1st 2nd 29 52 31 57	Total 81 88			
			~ ~								
30,			<mark>N.C.</mark> ST	ME 2 FATE 66, W&M 47 BER 15, 2007	,	W&	M 79, HOUS	ME 4 STON BAPTIST SER 25, 2007	70		
MADISON JAN. 30,	W&M 02 Schneider, g 11 Mann, g 13 Kisielius, g 15 Stein, f 23 Darnell, f 00 Hess 03 Sexton 12 Barnett 20 Carrabine 22 Sumner 25 Stratton 45 Kitts TEAM Totals	t ot-fg 3 fg fga fg	state state <th< td=""><td>ATE 66, W&M 47 BER 15, 2007 fta of de tot pf p6 4 2 6 0 9 2 3 5 2 6 2 3 4 4 12 2 2 2 5 7 3 2 5 2 8 0 1 1 2 0 1 0 1 1 0 0 0 0 3 3 0 2 0 0 1 1 0 0 0 0 3 3 0 2 0 0 0 0 0 0 0 0 0 0 0 0 0 0 0 0 0 0 0 0 0 0 0 0 0 0 0 0 0 0</td><td>$\begin{array}{cccccccccccccccccccccccccccccccccccc$</td><td>tot-1 Houston Baptist fg fg</td><td>T9, HOUS g 3-pt fg fg fg fg fg ft 10 1 4 5 5 4 0 8 2 7 0 0 3 0 0 0 4 0 1 1 2 0 0 0 0 0 0 0 0 0 0 0 0 0 1 2 0 0 1 2 0 0 1 2 0 0 1 2 5 6 19 14 44 42.9% 5 14 42.9% 5 14 42.9% 5 5 14 42.9% 5 14 42.9% 5 14 42.9% 5 14 42.9% 5 14 42.9% 14 14 14 14 14 14 14 14 14 14 14 14 14 14</td><td>STON BAPTIST BER 25, 2007 trading of de tot pf fta of de tot pf 6 1 3 4 3 0 0 0 0 1 0 1 1 2 1 4 1 4 5 1 4 1 5 6 3 0 0 2 2 0 2 1 2 3 2 0 2 2 0 2 2 2 2 4 6 2 1</td><td>tp a to blk s min 14 2 3 0 0 32 9 1 0 0 1 22 8 1 0 1 3 36 9 0 0 0 26 1 23 10 0 0 1 23 36 36 9 0 0 0 0 23 36 36 10 0 0 0 1 23 36 36 9 0 0 0 0 1 23 36 2 0 0 0 0 5 5 14 1 0 21 70 9 11 2 6 200 36 Game: 42.4% Game: 31.6% 31.6% 31.6% 31.6% 31.6% 31.6% 31.6% 31.6% 31.6% 31.6% <</td></th<>	ATE 66, W&M 47 BER 15, 2007 fta of de tot pf p6 4 2 6 0 9 2 3 5 2 6 2 3 4 4 12 2 2 2 5 7 3 2 5 2 8 0 1 1 2 0 1 0 1 1 0 0 0 0 3 3 0 2 0 0 1 1 0 0 0 0 3 3 0 2 0 0 0 0 0 0 0 0 0 0 0 0 0 0 0 0 0 0 0 0 0 0 0 0 0 0 0 0 0 0	$ \begin{array}{cccccccccccccccccccccccccccccccccccc$	tot-1 Houston Baptist fg fg	T9, HOUS g 3-pt fg fg fg fg fg ft 10 1 4 5 5 4 0 8 2 7 0 0 3 0 0 0 4 0 1 1 2 0 0 0 0 0 0 0 0 0 0 0 0 0 1 2 0 0 1 2 0 0 1 2 0 0 1 2 5 6 19 14 44 42.9% 5 14 42.9% 5 14 42.9% 5 5 14 42.9% 5 14 42.9% 5 14 42.9% 5 14 42.9% 5 14 42.9% 14 14 14 14 14 14 14 14 14 14 14 14 14 14	STON BAPTIST BER 25, 2007 trading of de tot pf fta of de tot pf 6 1 3 4 3 0 0 0 0 1 0 1 1 2 1 4 1 4 5 1 4 1 5 6 3 0 0 2 2 0 2 1 2 3 2 0 2 2 0 2 2 2 2 4 6 2 1	tp a to blk s min 14 2 3 0 0 32 9 1 0 0 1 22 8 1 0 1 3 36 9 0 0 0 26 1 23 10 0 0 1 23 36 36 9 0 0 0 0 23 36 36 10 0 0 0 1 23 36 36 9 0 0 0 0 1 23 36 2 0 0 0 0 5 5 14 1 0 21 70 9 11 2 6 200 36 Game: 42.4% Game: 31.6% 31.6% 31.6% 31.6% 31.6% 31.6% 31.6% 31.6% 31.6% 31.6% <		
JAN. 30 ,	02 Schneider, g 11 Mann, g 13 Kisielius, g 15 Stein, f 23 Darnell, f 00 Hess 03 Sexton 12 Barnett 20 Carrabine 22 Sumner 25 Stratton 45 Kitts TEAM	tot-fg 3 fg fga fg 1 5 1 2 9 1 5 15 2 3 9 0 3 8 0 0 4 0 0 0 0 1 4 0 1 1 1 0 0 0 1 1 1 0 0 0	Pt fga ft 3 6 5 1 5 0 1 1 2 2 1 0 0 0 1 0 1 0 0 0 1 0 10 10 10 10 10 10 10 10 10 10 10 10 10 10	ATE 66, W&M 47 BER 15, 2007 rebounds fta of de tot pf pf 6 4 2 6 0 9 2 2 5 2 6 1 9 2 2 3 5 2 6 1 1 2 2 2 2 4 4 12 2 8 1 1 2 3 2 5 2 8 1 1 1 0	$ \begin{array}{cccccccccccccccccccccccccccccccccccc$	tot-1 Houston Baptist fg 03 Morris, g 4 10 Atang, g 3 23 Puzyk, g 3 32 Havard, f 3 33 Amend, f 4 04 Judge 0 12 Sauls 1 13 Hinnenkamp 1 44 Willis 6 Team Totals 25 TOTAL FG% 1st Half: 3-Pt. FG% 1st Half: F Throw % 1st Half: W&M fg	T9, HOUS g 3-pt fga fg fga ft 10 1 4 5 5 3 4 0 7 0 0 3 8 0 2 3 0 0 0 0 4 0 1 1 2 0 0 1 2 59 6 19 14 14-32 43.8%	STON BAPTIST rebounds rebounds fta of de tot pf 6 1 3 4 3 0 0 0 1 1 2 0 1 1 2 1 4 1 5 6 3 0 0 0 2 2 0 2 2 2 4 6 2 2 1 <	tp a to blk s min 14 2 3 0 0 32 9 1 0 0 1 36 9 0 0 0 0 26 10 0 0 0 26 1 36 9 0 0 0 0 26 1 23 0 0 0 0 0 9 3 4 4 0 1 26 2 0 0 0 21 70 9 11 2 6 200 20 21 6 Game: 42.4% Game: 31.6% 5 5 6 3 6 Game: 77.8% 5 5 5 5 5		
AT JAMES MADISON JAN. 30,	02 Schneider, g 11 Mann, g 13 Kisielius, g 15 Stein, f 23 Darnell, f 00 Hess 03 Sexton 12 Barnett 20 Carrabine 22 Sumner 25 Stratton 45 Kitts TCTAL FG% 3-Pt. FG% F Throw % N.C. State 01 Hickson, c 04 Fells, g 11 Grant, f 12 Degand, g 33 Costner, f 02 Harris 10 Gonzalez 15 Ferguson 23 Smith 31 Horner 34 McCauley TEAM	tot-fg 3 fg fga fg 1 5 1 2 9 1 5 15 2 3 9 0 0 4 0 0 0 0 0 0 4 0 0 0 0 0 1 1 1 1 0 0 0 0 1 1 1 1 0 0 0 0 1 1 1 1 0 0 0 0 1 1 1 1 0 0 0 0 1st Half: 3-10 30 1 1 1 2 12 1 1 1 1 0 1 0 1 5 0 3 12 1 0<	Pressure Figan ft -ptgan ft 5 1 5 0 1 2 2 1 0 0 0 0 0 1 0 0 1 0 0 1 0 0 1 0 0 1 0 0 1 0 0 1 0 0 1 3 0 9 4 1 3 0 0 1 1 3 0 0 0 1 1 0 0 0 0	CATE 66, W&M 47 BER 15, 2007 rebounds fta of de to pf tp fta of de tot pf tp 6 4 2 6 0 9 2 3 5 2 8 0 1 3 4 4 12 2 2 2 4 5 7 10 1 1 2 5 0 0 1 1 2 5 0 0 1 1 2 5 0 0 0 0 0 0 0 0 0 0 0 0 0 0 0 0 0 0 0 0 0 0 0 0 1 1 1 1 1 1 1 1 1 <t< td=""><td>$\begin{array}{cccccccccccccccccccccccccccccccccccc$</td><td>tot-1 Houston Baptist fg 03 Morris, g 4 10 Atang, g 3 23 Puzyk, g 3 32 Havard, f 3 33 Amend, f 4 04 Judge 0 12 Sauls 1 13 Hinnenkamp 1 44 Willis 6 Team 25 TOTAL FG% 1st Half: 4 3-Pt. FG% 1st Half: 4 F Throw % 1st Half: 4 02 Schneider, g 6 11 Mann, g 3 33 Kisielius, g 5 15 Stein, f 2 23 Darnell, f 5 00 Hess 0 02 Sumner 2 25 Stratton 3 Totals 27 TOTAL FG% 1st Half: 7</td><td>T9, HOUS g $3-pt$ fg fg</td><td>STON BAPTIST rebounds rebounds rebounds rebounds rebounds rebounds rebounds rebounds rebounds 1 2 <th 2"2"2"2"2"2"2"2"2"2"2"2"2"2"2"2"2"2<="" colspan="2" td=""><td>tp a to blk s min 14 2 3 0 0 32 9 1 0 0 1 23 9 1 0 1 36 9 0 0 0 1 23 0 0 0 0 1 23 0 0 0 0 0 9 3 4 4 0 1 26 2 0 0 0 0 21 70 9 11 2 6 200 6 Game: 31.6% S min 19 3 0 2 28 6 2 1 1 1 22 3 11 19 5 3 0 0 3 3 3 19 5 3 0 0 3 3 3</td></th></td></t<>	$ \begin{array}{cccccccccccccccccccccccccccccccccccc$	tot-1 Houston Baptist fg 03 Morris, g 4 10 Atang, g 3 23 Puzyk, g 3 32 Havard, f 3 33 Amend, f 4 04 Judge 0 12 Sauls 1 13 Hinnenkamp 1 44 Willis 6 Team 25 TOTAL FG% 1st Half: 4 3-Pt. FG% 1st Half: 4 F Throw % 1st Half: 4 02 Schneider, g 6 11 Mann, g 3 33 Kisielius, g 5 15 Stein, f 2 23 Darnell, f 5 00 Hess 0 02 Sumner 2 25 Stratton 3 Totals 27 TOTAL FG% 1st Half: 7	T9, HOUS g $3-pt$ fg	STON BAPTIST rebounds rebounds rebounds rebounds rebounds rebounds rebounds rebounds rebounds 1 2 <th 2"2"2"2"2"2"2"2"2"2"2"2"2"2"2"2"2"2<="" colspan="2" td=""><td>tp a to blk s min 14 2 3 0 0 32 9 1 0 0 1 23 9 1 0 1 36 9 0 0 0 1 23 0 0 0 0 1 23 0 0 0 0 0 9 3 4 4 0 1 26 2 0 0 0 0 21 70 9 11 2 6 200 6 Game: 31.6% S min 19 3 0 2 28 6 2 1 1 1 22 3 11 19 5 3 0 0 3 3 3 19 5 3 0 0 3 3 3</td></th>	<td>tp a to blk s min 14 2 3 0 0 32 9 1 0 0 1 23 9 1 0 1 36 9 0 0 0 1 23 0 0 0 0 1 23 0 0 0 0 0 9 3 4 4 0 1 26 2 0 0 0 0 21 70 9 11 2 6 200 6 Game: 31.6% S min 19 3 0 2 28 6 2 1 1 1 22 3 11 19 5 3 0 0 3 3 3 19 5 3 0 0 3 3 3</td>		tp a to blk s min 14 2 3 0 0 32 9 1 0 0 1 23 9 1 0 1 36 9 0 0 0 1 23 0 0 0 0 1 23 0 0 0 0 0 9 3 4 4 0 1 26 2 0 0 0 0 21 70 9 11 2 6 200 6 Game: 31.6% S min 19 3 0 2 28 6 2 1 1 1 22 3 11 19 5 3 0 0 3 3 3 19 5 3 0 0 3 3 3
AT JAMES MADISON JAN. 30,	02 Schneider, g 11 Mann, g 13 Kisielius, g 15 Stein, f 23 Darnell, f 00 Hess 03 Sexton 12 Barnett 20 Carrabine 22 Sumner 25 Stratton 45 Kitts TEAM Totals TOTAL FG% 3-Pt. FG% F Throw % N.C. State 01 Hickson, c 04 Fells, g 11 Grant, f 12 Degand, g 11 Grant, f 12 Degand, g 11 Grant, f 12 Degand, g 13 Costner, f 02 Harris 10 Gostalez 15 Ferguson 23 Smith 31 Horner 34 McCauley TEAM Totals TOTAL FG% 3-Pt. FG%	tot-fg 3 fg fga fg 1 5 15 2 3 9 0 0 3 8 0 0 0 0 4 0 0 0 0 1 1 1 1 1 1 1 0 0 0 0 0 0 1 0 0 0 0 0 1 0 1 <td< td=""><td>Pressure Free figa ft ft</td><td>Fat of de to pf fta of de to pf 2 3 5 2 f f 0 1 1 2 5 0 1 1 2 5 0 0 0 0 0 0 0 0 0 0 0 0 0 0 0 0 0 0 0 1 2 3 5 3 10 0 1 1 1 1 1 1 1 1 <</td><td>a to blk s min 1 2 0 2 34 2 1 0 0 32 2 1 0 0 29 1 2 0 1 22 2 0 1 0 32 2 0 1 0 32 0 1 0 0 32 0 1 0 0 12 0 1 0 0 1 0 1 0 1 15 1 0 1 0 1 15 0 0 0 0 5 1 1 0 0 0 0 5 1 1 6 at blk s min 1 2 1 0 30 2 1 0 2 3</td><td>tot-1 Houston Baptist fg 03 Morris, g 4 10 Atang, g 3 23 Puzyk, g 3 32 Havard, f 3 33 Amend, f 4 04 Judge 0 12 Sauls 1 13 Hinnenkamp 1 44 Willis 6 Team Totals 25 TOTAL FG% 1st Half: 4 93 3.Pt. FG% 1st Half: 4 02 Schneider, g 6 11 Mann, g 3 13 Kisielius, g 5 14 Mann, g 3 15 Stein, f 2</td><td>T9, HOUS g $3-pt$ ga fg fga ft 10 1 4 5 5 3 4 0 7 0 0 3 8 0 2 3 9 0 0 0 4 0 1 1 2 0 0 0 4 0 1 1 2 0 0 1 2 59 6 19 14 14/32 43.8% </td><td>STON BAPTIST BER 25, 2007 rebounds rebounds fta of de tot pf 6 1 3 4 3 0 0 0 1 2 1 4 1 4 5 1 4 1 5 6 30 0 0 2 2 0 2 2 1 1 5 6 30 0 2 2 2 4 6 2 2 2 4 6 2 1</td><td>tp a to blk s min 14 2 3 0 0 32 9 1 0 1 22 8 1 0 1 22 8 1 0 1 22 8 0 1 3 36 9 0 0 0 22 3 0 0 0 0 22 3 36 9 0 0 0 0 9 3 36 0 0 0 0 0 9 33 4 4 0 1 26 14 1 4 1 0 21 3 36 37</td></td<>	Pressure Free figa ft ft	Fat of de to pf fta of de to pf 2 3 5 2 f f 0 1 1 2 5 0 1 1 2 5 0 0 0 0 0 0 0 0 0 0 0 0 0 0 0 0 0 0 0 1 2 3 5 3 10 0 1 1 1 1 1 1 1 1 <	a to blk s min 1 2 0 2 34 2 1 0 0 32 2 1 0 0 29 1 2 0 1 22 2 0 1 0 32 2 0 1 0 32 0 1 0 0 32 0 1 0 0 12 0 1 0 0 1 0 1 0 1 15 1 0 1 0 1 15 0 0 0 0 5 1 1 0 0 0 0 5 1 1 6 at blk s min 1 2 1 0 30 2 1 0 2 3	tot-1 Houston Baptist fg 03 Morris, g 4 10 Atang, g 3 23 Puzyk, g 3 32 Havard, f 3 33 Amend, f 4 04 Judge 0 12 Sauls 1 13 Hinnenkamp 1 44 Willis 6 Team Totals 25 TOTAL FG% 1st Half: 4 93 3.Pt. FG% 1st Half: 4 02 Schneider, g 6 11 Mann, g 3 13 Kisielius, g 5 14 Mann, g 3 15 Stein, f 2	T9, HOUS g $3-pt$ ga fg fga ft 10 1 4 5 5 3 4 0 7 0 0 3 8 0 2 3 9 0 0 0 4 0 1 1 2 0 0 0 4 0 1 1 2 0 0 1 2 59 6 19 14 14/32 43.8%	STON BAPTIST BER 25, 2007 rebounds rebounds fta of de tot pf 6 1 3 4 3 0 0 0 1 2 1 4 1 4 5 1 4 1 5 6 30 0 0 2 2 0 2 2 1 1 5 6 30 0 2 2 2 4 6 2 2 2 4 6 2 1	tp a to blk s min 14 2 3 0 0 32 9 1 0 1 22 8 1 0 1 22 8 1 0 1 22 8 0 1 3 36 9 0 0 0 22 3 0 0 0 0 22 3 36 9 0 0 0 0 9 3 36 0 0 0 0 0 9 33 4 4 0 1 26 14 1 4 1 0 21 3 36 37		
AT JAMES MADISON JAN. 30,	02 Schneider, g 11 Mann, g 13 Kisielius, g 15 Stein, f 23 Darnell, f 00 Hess 03 Sexton 12 Barnett 20 Carrabine 22 Sumner 25 Stratton 45 Kitts TOTAL FG% 3-Pt. FG% F Throw % N.C. State 01 Hickson, c 04 Fells, g 11 Grant, f 12 Degand, g 33 Costner, f 02 Harris 10 Gonzalez 15 Ferguson 23 Smith 31 Horner 34 McCauley TEAM Totals TOTAL FG%	tot-fg 3 fg fga fg 1 5 1 5 15 2 3 9 0 0 3 8 0 0 4 0 0 0 1 1 1 1 1 1 1 1 1 1 1 1 1 1 1 0 0 0 0 0 1 1 1 1 1 0 0 0 0 0 1 1 1 1 1 0 0 0 0 0 1 1 0 0 0 1 1 1 0 0 1 1 0 0 0 1 1 0 0 0 1 1 0 0 <td< td=""><td>Product Figa ft -pt figa ft 3 6 5 1 5 1 1 2 2 1 0 0 0 0 1 0 0 0 0 0 1 0</td><td>rebounds rebounds fta of de to pf 2 3 5 2 6 2 1 3 4 4 12 2 2 2 4 5 7 2 3 2 5 0 1 1 2 5 0 0 1 1 0 0 0 0 0 0 0 0 0 0 1 1 1 2 3 19 47 2 1 14 19 33 19 47 2 2</td><td>a to blk s min 1 2 0 2 34 2 1 0 0 29 1 2 0 1 20 2 0 1 0 0 29 1 2 0 1 0 32 2 0 1 0 32 0 1 0 0 122 0 1 0 0 12 0 1 0 0 1 12 0 1 0 1 15 1 0 1 9 0 0 0 0 0 5 1 9 0 0 0 5 0 0 0 0 0 5 2 0 30 0 1 1 2 0 33 32 1 0 1</td><td>tot-1 Houston Baptist fg 03 Morris, g 4 10 Atang, g 3 23 Puzyk, g 3 32 Havard, f 3 33 Amend, f 4 04 Judge 0 12 Sauls 1 13 Hinnenkamp 1 14 Willis 6 Team 25 TOTAL FG% 1st Half: 4 5 Totals 25 TOTAL FG% 1st Half: 4 9 3 1st Half: 5 02 Schneider, g 6 11 Mann, g 3 13 Kisielius, g 5 15 Stein, f 2 23 Darnell, f 5 00 Hass 0 22 Summer 2 23 Darnell, f 5 00 Hass 0 22 S</td><td>T9, HOUS g $3-pt$ ga fg fga ft 10 1 4 5 5 3 4 0 7 0 0 3 8 0 2 3 9 0 0 0 4 0 1 1 2 0 0 0 4 0 1 1 2 0 0 1 2 59 6 19 14 14/32 43.8% </td><td>STON BAPTIST BER 25, 2007 rebounds rebounds fta of de tot pf 6 1 3 4 3 0 0 0 1 2 1 4 1 4 5 1 4 1 5 6 30 0 0 2 2 0 2 2 1 1 5 6 30 0 2 2 2 4 6 2 2 2 4 6 2 1</td><td>tp a to blk s min 14 2 3 0 0 32 9 1 0 0 1 23 9 1 0 1 36 9 0 0 0 1 23 0 0 0 0 1 23 0 0 0 0 0 9 3 4 4 0 1 26 2 0 0 0 0 21 70 9 11 2 6 200 6 Game: 31.6% S min 19 3 0 2 28 6 2 1 1 1 22 3 11 19 5 3 0 0 3 3 3 19 5 3 0 0 3 3 3</td></td<>	Product Figa ft -pt figa ft 3 6 5 1 5 1 1 2 2 1 0 0 0 0 1 0 0 0 0 0 1 0	rebounds rebounds fta of de to pf 2 3 5 2 6 2 1 3 4 4 12 2 2 2 4 5 7 2 3 2 5 0 1 1 2 5 0 0 1 1 0 0 0 0 0 0 0 0 0 0 1 1 1 2 3 19 47 2 1 14 19 33 19 47 2 2	a to blk s min 1 2 0 2 34 2 1 0 0 29 1 2 0 1 20 2 0 1 0 0 29 1 2 0 1 0 32 2 0 1 0 32 0 1 0 0 122 0 1 0 0 12 0 1 0 0 1 12 0 1 0 1 15 1 0 1 9 0 0 0 0 0 5 1 9 0 0 0 5 0 0 0 0 0 5 2 0 30 0 1 1 2 0 33 32 1 0 1	tot-1 Houston Baptist fg 03 Morris, g 4 10 Atang, g 3 23 Puzyk, g 3 32 Havard, f 3 33 Amend, f 4 04 Judge 0 12 Sauls 1 13 Hinnenkamp 1 14 Willis 6 Team 25 TOTAL FG% 1st Half: 4 5 Totals 25 TOTAL FG% 1st Half: 4 9 3 1st Half: 5 02 Schneider, g 6 11 Mann, g 3 13 Kisielius, g 5 15 Stein, f 2 23 Darnell, f 5 00 Hass 0 22 Summer 2 23 Darnell, f 5 00 Hass 0 22 S	T9, HOUS g $3-pt$ ga fg fga ft 10 1 4 5 5 3 4 0 7 0 0 3 8 0 2 3 9 0 0 0 4 0 1 1 2 0 0 0 4 0 1 1 2 0 0 1 2 59 6 19 14 14/32 43.8%	STON BAPTIST BER 25, 2007 rebounds rebounds fta of de tot pf 6 1 3 4 3 0 0 0 1 2 1 4 1 4 5 1 4 1 5 6 30 0 0 2 2 0 2 2 1 1 5 6 30 0 2 2 2 4 6 2 2 2 4 6 2 1	tp a to blk s min 14 2 3 0 0 32 9 1 0 0 1 23 9 1 0 1 36 9 0 0 0 1 23 0 0 0 0 1 23 0 0 0 0 0 9 3 4 4 0 1 26 2 0 0 0 0 21 70 9 11 2 6 200 6 Game: 31.6% S min 19 3 0 2 28 6 2 1 1 1 22 3 11 19 5 3 0 0 3 3 3 19 5 3 0 0 3 3 3		

GAME 7 W&M 68, NORTH FLORIDA 45

DECEMBER 7, 2007

GAME 5 RICHMOND 58, W&M 55 NOVEMBER 28, 2007

NOVERIBER 20, 2007

tot-fg g-pt rebounds W&M fg fga fg fga fg fga fg fga fga fda fd td td <th>0 16 1 26 0 29 2 36 0 30 0 7 0 16 0 10 0 8 1 22 4 200 2%</th> <th>W&M fg fga fg fga fg fga fga</th>	0 16 1 26 0 29 2 36 0 30 0 7 0 16 0 10 0 8 1 22 4 200 2%	W&M fg fga fg fga fg fga fga
Richmond fg gg fg <	s min 0 15 1 14 1 25 4 35 0 21 0 8 1 19 1 33 0 6 1 24 9 200 2% 3%	3-Pt. FG% 1st Half: 4-11 36.4% 2nd Half: 2-8 25.0% Game: 31.6% F Throw % 1st Half: 6-9 66.7% 2nd Half: 2-8 25.0% Game: 31.6% Morth Florida fg fga fg fga fg fga fga fga fga fga fga
Officials: Ray Perone, Sean Hull, Ron Tyburski Technical fouls: William and Mary-None. Richmond-TEAM. Attendance: 2850 Score by Periods 1st 2nd Total William and Mary 26 29 55		Officials: JB Caldwell, Lee Cassell, Patrick Evans Technical fouls: William & Mary-None. North Florida-None. Attendance: 943 Score by Periods 1st 2nd Total Score by Periods 1st 2nd Total William & Mary 36 32 68 North Florida 23 22 45 45
Richmond 31 27 58 GAME 6 VCU 71, W&M 57 DECEMBER 5, 2007		GAME 8
tot-fg 3-pt rebounds W&M fg fga fg fga ft fta of de tot pf tp a to blk 04 Smith, f 0 3 0 0 1 2 1 1 2 0 1 0 0 13 Kiselius, f 5 9 3 4 0 4 4 0 13 1 2 0 23 Darnell, f 2 5 0 2 0 2 3 3 3 1 0 0 2 3 5 3 4 3 1 0 0 3 1 0 0 3 1 0 0 3 1 0 0 3 1 0 0 3 1 0 0 3 1 0 0 3 1 0 0 3 1	0 10 2 31 0 25 1 36	VMI 83, W&M 72 DECEMBER 20, 2007 tot-fg 3-pt rebounds rebounds VMI fg fga fga fg fga fga fg fga
11 Mann, g 1 5 0 4 0 0 0 1 1 0 2 2 4 0 12 Barnett 0 1 0 0 0 1 1 0 2 2 4 0 12 Barnett 0 1 0 0 0 1 1 0 0 1 2 0 15 Stein 4 5 1 1 0 0 1 2 3 4 9 3 2 0 20 Carrabine 0 1 0	0%	32 Josey 1 0 1 2 1 2 3 0 0 0 18 Team 5 2 7 <t< td=""></t<>
12 Barnett 0 1 0 0 0 1 1 0 0 1 2 0 15 Stein 4 5 1 1 0 0 1 2 3 4 9 3 2 0 20 Carrabine 0 1 0 1 2 3 4 9 3 2 0 20 Carrabine 0 1 0 1 0	0 7 0 24 0 5 1 25 0 7 4 200 7% 9%	132 Josey 1 1 0 1 2 1 2 1 2 1 2 1 1 2 1 1 2 1 1 2 1 1 1 2 1 1 1 2 1 1 1 2 1 1 1 2 1 1 1 1 2 1 1 1 1 2 1 </td
12 Barnett 0 1 0 0 1 1 0 0 1 2 0 15 Stein 4 5 1 1 0 0 1 2 3 4 9 3 2 0 20 Carrabine 0 1 0 1 0	0 7 0 24 0 5 1 25 0 7 4 200 7% 9% 5 min 0 16 0 30 4 32 1 34 1 17 1 6 2 20 0 19 1 17 1 9 11 200	1 1 0 0 1 2 1 2 1 2 1 2 1 2 1 1 2 1 1 1 2 1 1 1 2 1 1 1 2 1 1 1 2 1 1 1 2 1 1 1 2 1 1 1 2 1 2 3 0 0 0 1 1 1 2 1 2 1 1 1 2 1 2 1 1 1 1 2 1 <th1< th=""> <</th1<>

	GAME 9 W&M 87, MONTREAT 52 DECEMBER 22, 2007	GAME 10 HAMPTON, 70, W&M 63 DECEMBER 29, 2007
Montreat 23 Njoku, f 40 Barnett, f 12 Collazo, g 24 Rushing, g 50 Nicholson, g 14 Harper 22 Whitside 32 Moore 52 Whitehead Team Totals TOTAL FG% 3-Pt. FG% F Throw % W&M 15 Stein, f 25 Stratton, f 15 Stein, f 26 Stratton, f 17 Barnett, g 20 Carrabine, g 20 Hess 21 Lazarescu 22 Sumnert, g 20 Hess 21 Lazarescu 23 Schneider 23 Sexton 10 Skara 11 Mann 13 Kisielius 23 Darnell 45 Kitts Team Totals TOTAL FG% 3-Pt. FG% 3	$ \begin{array}{cccccccccccccccccccccccccccccccccccc$	reboundsFairfieldrebounds41Evanovich, f3624000444821002344Nero, f5801226062121002334Nero, f58012263930200032Johnson, c1900126393302000015Allen, g15142333512000114Makins262421453812011210O'Sullivan, J.00 </th
Technical fouls: M	1st Half: 5-5 100% 2nd Half: 13-19 68.4% Game: 75.0% afin, Tim Ebersole, Alan Spainhour ontreat-None. William and Mary-None.	F Throw % 1st Half: 9-14 64.3% 2nd Half: 6-8 75.0% Game: 68.2% Officials: Mike Kitts, Brian Dorsey, Mike McCloskey Technical fouls: Fairfield-None. William and Mary-None.
Attendance: 1030 Score by Periods Montreat William and Mary	1st 2nd Total 24 28 52 41 46 87	Attendance: 1153 Score by Periods 1st 2nd Fairfield 25 25 William and Mary 31 40
	GAME 10 HAMPTON, 70, W&M 63 DECEMBER 29, 2007	GAME 12 DELAWARE 58, W&M 51 JANUARY 2, 2008
	tot-fg 3-pt rebounds fg fga fg fga ft fta of de tot pf tp a to blk s min	tot-fg 3-pt rebounds Delaware fg fga fg fga ft fta of de tot pf tp a to blk s min
W&M 02 Schneider, g 11 Mann, g 15 Stein, f 22 Sumner, g 23 Darnell, f 00 Hess 00 Hess 00 Hess 00 Sexton 12 Barnett 13 Kisielius 20 Carrabine 45 Kitts Team Totals TOTAL FG% 3-Pt. FG%	3 10 1 5 7 7 2 5 7 4 14 4 6 0 2 36 3 0 7 0 5 0 0 0 0 2 0 0 2 36 0 4 22 3 3 0 0 2 2 4 5 8 0 1 1 19 6 14 1 3 1 2 5 0 5 1 14 0 2 0 1 26 3 30 0 2 1 2 3 1 4 5 9 1 7 2 3 1 0 30 2 3 1 0 0 0 0 0 0 0 10 0 0 0 0 1 0 0 0 10 1 0 0 0 10 10 0 0 0 1 10 0 0 0 1 10 1	01 Egerson, g 4 10 1 5 6 6 1 8 9 1 15 3 4 0 2 37 11 Dawson, g 7 14 1 3 0 0 3 3 6 0 15 1 2 1 0 35 14 Johnson, g 1 6 0 2 7 8 2 3 5 4 9 4 2 0 1 35 14 Johnson, g 1 6 0 2 7 8 2 3 5 4 9 4 2 0 1 35 15 Courtney, f 2 8 0 1 3 4 1 6 7 3 7 0 1 0 32 6 1 1 1 2 1 0 0 1 1 1 2 0 0 1 1 1 0 2 0 1 1
02 Schneider, 9 11 Mann, 9 15 Stein, f 22 Sumner, 9 23 Darnell, f 00 Hess 03 Sexton 12 Barnett 13 Kisielius 20 Carrabine 45 Kitts Team Totals TOTAL FG%	3 10 1 5 7 7 2 5 7 4 14 4 6 0 2 36 3 0 7 5 7 7 2 5 7 4 14 4 6 0 2 36 3 0 0 2 2 2 4 5 8 0 1 1 19 6 14 1 3 1 2 5 9 1 7 2 3 1 0 2 3 1 0 2 3 1 4 0 1 1 0 1 2 3 1 4 0 0 0 1 2 3 1 4 0 4 0 0 0 0 0 1 1 0 0 0 1 1 1 0 0 0 1 1 0 0 1 1 0 0 0 1 1 0 0	01 Egerson, g 4 10 1 5 6 6 1 8 9 1 15 3 4 0 2 37 11 Dawson, g 7 14 1 3 0 0 3 3 6 0 15 3 4 0 2 37 11 Dawson, g 7 14 1 3 0 0 3 3 6 0 1 2 35 1 2 1 0 35 14 Johnson, g 1 6 0 2 7 8 2 3 5 4 9 4 2 0 1 35 15 Courtney, f 2 8 0 1 3 4 1 6 7 3 7 0 1 0 3 26 34 Ledsome, f 2 3 0 0 1 1 1 0 0 2 0 1 1 1 0 <

I

36

2007-08 W&M MEN'S BASKETBALL GAMES NOTES

GAME 13 W&M 70, OLD DOMINION 61 JANUARY 5, 2008	GAME 15 W&M 60, GEOGIA STATE 58 JANUARY 12, 2008
tot-fg g-pt rebuild rebuild <threbuild< th=""> <threbuild< th=""> <threbui< td=""><td>tot-fg 3-pt reburds W&M fg fga fg fg fga ft fta of det tot pf ta to blk s min 15 Stein, f 2 4 0 0 2 2 1 2 3 3 6 2 3 0 2 2 1 2 3 3 6 2 3 0 0 23 23 Darnell, f 1 3 0 1 1 2 1 1 3 1 1 0 0 2 1 1 3 1 0 0 3 1 0 0 3 1 0 0 3 1 0 0 1 1 2 1 3 2 0 3 3 1 0 0 3 3 1 0 0 3 3 1</td></threbui<></threbuild<></threbuild<>	tot-fg 3-pt reburds W&M fg fga fg fg fga ft fta of det tot pf ta to blk s min 15 Stein, f 2 4 0 0 2 2 1 2 3 3 6 2 3 0 2 2 1 2 3 3 6 2 3 0 0 23 23 Darnell, f 1 3 0 1 1 2 1 1 3 1 1 0 0 2 1 1 3 1 0 0 3 1 0 0 3 1 0 0 3 1 0 0 1 1 2 1 3 2 0 3 3 1 0 0 3 3 1 0 0 3 3 1
3-Pt. FG% 1st Half: 3-9 33.3% 2nd Half: 5-6 83.3% Game: 53.3% F Throw % 1st Half: 5-5 100% 2nd Half: 17-25 68.0% Game: 73.3%	3-Pt. FG% 1st Half: 3-11 27.3% 2nd Half: 3-6 50.0% Game: 35.3% F Throw % 1st Half: 5-6 83.3% 2nd Half: 5-6 83.3% Game: 83.3%
tot-fg 3-pt rebounds Old Dominon fg fga fg fga fd fda of de tot pf tp a to blk s min 34 Adams, f 3 7 2 4 3 4 2 2 4 2 11 1 1 1 2 2 12 Lee, c 2 9 1 1 6 8 3 2 5 5 11 1 1 1 3 35 03 James, g 5 12 2 8 0 1 1 2 2 2 2 0 3 35 04 Johnson, g 2 7 0 3 1 2 1 3 4 3 5 3 4 1 1 3 3 6 2 5 1 2 0 0 </td <td>rebounds Georgia State fg fg<</td>	rebounds Georgia State fg fg<
Officials: Bob Testa, Mike Cowart, Kevin Sparrock Technical fouls: William and Mary-None. Old Dominion-None. Attendance: 6972	Officials: Freddie Williams, James Williams, Kevin Scott Technical fouls: William & Mary-None. Georgia State-None. Attendance: 972
Score by Periods1st2ndTotalWilliam and Mary284270Old Dominion243761	Score by Periods 1st 2nd Total William & Mary 26 34 60 Georgia State 35 23 58
GAME 14 W&M 69, JAMES MADISON 66 JANUARY 9, 2008	GAME 16 W&M 55, NORTHEASTERN 53 JANUARY 16, 2008
By and by an analysis of the second system of the	W&M 55, NORTHEASTERN 53 JANUARY 16, 2008 tot-fg 3-pt rebunds Northeastern fg fg <t< td=""></t<>
Washes bases base	W&M 55, NORTHEASTERN 53 JANUARY 16, 2008 tot-fg 3-pt rebunds Northeastern fg fg a fg fg a
Variable of the term of the term of term o	W&M 55, NORTHEASTERN 53 JANUARY 16, 2008 Northeastern fg fg a fg fga ft fta of de tot pf tp a to blk s min 03 Allen, g 3 7 0 1 2 2 1 7 8 1 8 3 3 0 0 36 23 Janning, g 4 8 2 4 1 2 0 1 1 2 1 3 3 0 0 3 3 3 2 1 1 3 1 0 3 3 3 2 1 3 1 0 3 3 3 2 1 3 3 0 0 1 0 <t< td=""></t<>
W&M 69, JAMES MADISON 66 JANUARY 9, 2008 tot-fg 3-pt rebounds james Madison fg	

37



GAME 17 W&M 61, TOWSON 51 JANUARY 19, 2008

38

ANUART 19, 2008

GAME 19 OLD DOMINION 72, W&M 59 JANUARY 26, 2008

100		
	Towson tot-fg ga fg	$ \begin{array}{c ccccccccccccccccccccccccccccccccccc$
7:00 PM	tot-fg 3-pt reburds W&M fg	F Throw % 1st Half: 7-7 100% 2nd Half: 10-10 100% Game: 100% tot-fg 3-pt rebounds W&M fg fga fg fga ft fta of de tot blk min 13 Kisielius, f 9 16 5 10 3 4 0 1 1 2 26 3 1 0 1 34
VA.	11 Mann, g 3 8 2 6 2 2 1 3 2 10 2 0 0 1 30 22 Sumner, g 3 6 1 2 3 4 0 3 3 2 10 2 0 0 1 30 22 Sumner, g 3 6 1 2 3 4 0 3 3 2 10 1 1 0 0 24 0 Hess 0 0 0 0 0 1 1 0 0 1 0 0 0 5 33 Sexton 1 2 1 2 0 0 0 1 3 0 0 0 1 2 3 Darnell 0 4 0 1 2 2 1 5 6 2 2 1 2 1 1 2 0 0 0 1 1 2 1 1 <td>15 Stein, f 1 4 0 1 0 0 3 3 6 5 2 4 4 2 0 25 22 Sumner, g 6 11 1 2 0 0 2 2 2 1 1 1 2 31 02 Schneider, g 3 8 2 6 2 2 0 2 2 1 1 0 0 37 11 Mann, g 1 9 1 7 0 0 1 1 2 2 3 3 1 0 0 37 11 Mann, g 1 2 0 0 1 1 2 2 3 3 1 0 0 37 14 0 1 0 0 0 3 3 1 2 0 1 1 1 2 1 1 1 1 2 1 1 1 1 1 1</td>	15 Stein, f 1 4 0 1 0 0 3 3 6 5 2 4 4 2 0 25 22 Sumner, g 6 11 1 2 0 0 2 2 2 1 1 1 2 31 02 Schneider, g 3 8 2 6 2 2 0 2 2 1 1 0 0 37 11 Mann, g 1 9 1 7 0 0 1 1 2 2 3 3 1 0 0 37 11 Mann, g 1 2 0 0 1 1 2 2 3 3 1 0 0 37 14 0 1 0 0 0 3 3 1 2 0 1 1 1 2 1 1 1 1 2 1 1 1 1 1 1
ONBURG,	TOTAL FG% 1st Half: 10-23 43.5% 2nd Half: 9-27 33.3% Game: 38.0% 3-Pt. FG% 1st Half: 5-11 45.5% 2nd Half: 3-11 27.3% Game: 36.4% F Throw % 1st Half: 5-6 83.3% 2nd Half: 10-15 66.7% Game: 71.4%	Totals 22 53 10 29 5 6 7 17 24 15 59 18 11 4 4 200 TOTAL FG% 1st Half: 14-26 53.8% 2nd Half: 8-27 29.6% Game: 41.5%
RISO	Officials: Dwayne Gladden, Alan Spainhour, Mike Cowart Technical fouls: Towson-None. William and Mary-None. Attendance: 2781	3-Pt. FG% 1st Half: 7-15 46.7% 2nd Half: 3-14 21.4% Game: 34.5% F Throw % 1st Half: 2-2 100% 2nd Half: 3-4 75.0% Game: 83.3% Officials: Raymond Styons, Bob Testa, Jose A. Carrion
HARF	Score by Periods 1st 2nd Total Towson 27 24 51	Technical fouls: Old Dominion-None. William and Mary-None. Attendance: 5284
	William and Mary 30 31 61	Score by Periods1st2ndTotalOld Dominion363672William and Mary372259
30, 2008	GAME 18 W&M 73, DREXEL 72 (OT) JANUARY 23, 2008	
MADISON JAN.	W&W. fg f	
JAMES	TOTAL FG% 1st Half: 12-21 57.1% 2nd Half: 12-24 50.0% Game: 52.9% 3-Pt. FG% 1st Half: 8-14 57.1% 2nd Half: 4-10 40.0% Game: 53.8% F Throw % 1st Half: 12-250.0% 2nd Half: 4-4 100% Game: 83.3%	
A J	tot-fg 3-pt rebounds Drexel fg fga fg fga fg fga ft fta of de tot pf tp a to blk s min 25 Oveneke, f 4 5 0 0 3 6 2 2 4 1 11 0 1 0 2 39	
-	15 Elegar, c. 8 12 0 0 8 10 6 9 15 2 24 3 4 2 4 43 00 Hawthorne, g 3 11 1 8 2 2 1 1 2 2 9 4 1 0 6 41 03 Rodgers, g 4 14 1 5 7 8 1 1 2 2 9 4 1 0 3 43 12 Hampton, g 3 4 1 1 0 0 0 2 2 1 7 4 6 0 3 43 12 Hampton, g 3 4 1 1 0 0 0 0 0 0 0 0 11 1	
	00 Hawthorne, g 3 11 1 8 2 2 1 1 2 2 9 4 1 0 6 41 03 Rodgers, g 4 1 5 7 8 1 1 2 3 16 3 2 0 3 43 12 Hampton, g 3 4 1 1 0 0 2 2 1 7 4 6 0 0 3 43 11 Colds 2 3 1 2 0 2 0 1 7 4 6 0 0 34 11 Colds 2 3 1 2 0 2 0 0 0 0 0 0 0 0 0 1 0 0 11 1 0 0 11 1 1 1 1 1 1 1 1 1 0 0 0 1 1 1 1 1 1<	
1	00 Hawthorne, g 3 11 1 8 2 2 1 1 2 2 9 4 1 0 6 41 03 Rodgers, g 4 14 1 5 7 8 1 1 2 3 16 3 2 0 3 43 12 Hampton, g 3 4 1 0 0 2 2 1 7 4 6 0 3 43 11 Colds 2 3 1 2 0 2 0 0 0 0 0 3 43 11 0 0 3 43 11 1 0 0 3 43 11 1 0 0 2 0 0 0 0 0 0 11 1 0 0 11 1 0 0 1 1 1 1 0 0 0 0 0 0 0 0 0 0 0 0 </td <td></td>	

2007-08 William and Mary Basketball William and Mary Season Schedule/Results & Leaders (as of Jan 26, 2008) All games

RECORD: ALL GAMES CONFERENCE NON-CONFERENC	· · · · · · · · · ((10-9) (6 (6-3) (3	IOME -3) -2) -1)	(4 (3	AWAY 4-6) 3-1) L-5)	NEUTRAL (0-0) (0-0) (0-0)	
DATE TIME	OPPONENT		SCORE	ATTEND	HIGH POINTS		HIGH REBOUNDS
11/10/07 12:00 pm	at Georgetown		53-68	L 11364	(16)Kisielius,	Laimis	(7)Mann, Nathan (7)Schneider, David
11/15/07 7:00 p.m.	at NC State		47-66	L 12549	(12)Kisielius,	Laimis	(6)Schneider, David
11/20/07 7:05 pm	at Wagner		81-88		(18)Sumner, Da		(4)Sumner, Danny
	-				(18)Schneider,	David	(4)Stein, Peter
11/25/07 2 PM	HOUSTON BAPTIST	W	79-70	930	<pre>(19)Kisielius, (19)Schneider,</pre>		(9)Darnell, Chris
11/28/07 7:00 pm	at Richmond		55-58	L 2850	(13)Mann, Nath	an	(7)Stratton, Chris
12/5/07 7:30 p.m.	* at VCU		57-71	L 5240	(15)Schneider,	David	(6)Sumner, Danny
12/7/07 7 p.m.	at North Florid	la W	68-45	943	(12)Sumner, Da (12)Mann, Nath		(7)Stein, Peter
12/20/07 8:40 PM	VMI		72-83	L 2261	(16)Schneider,	David	(6)Mann, Nathan
12/22/07 2 PM	MONTREAT	W	87-52	1030	(16)Darnell, C (16)Sumner, Da		(7)Kitts, Marcus
12/29/07 7:00 pm	at Hampton		63-70	L 723	(14)Sumner, Da (14)Schneider,		(9)Darnell, Chris
12/31/07 2 PM	FAIRFIELD	W	71-50	1153	(13)Sumner, Da	nny	(5)Mann, Nathan (5)Stein, Peter
1/2/08 7 PM	* DELAWARE		51-58	L 1003	(23)Stein, Pet	er	(8)Stein, Peter
1/5/08 8:08 pm	* at Old Dominion	n W	70-61	6972	(24)Schneider,	David	(8)Mann, Nathan
1/9/08 7 PM	* JAMES MADISON	W	69-66	1686	(18)Mann, Nath	an	(6)Stein, Peter
	* at Georgia State	e W	60-58	972	(11)Mann, Nath	an	(7)Schneider, David
1/16/08 7 PM	* NORTHEASTERN	W	55-53	3142	(12)Darnell, C	hris	(4)Mann, Nathan
1/19/08 2:08 PM	* TOWSON	W	61-51	2781	(17)Kisielius,	Laimis	(9)Kisielius, Laimis
1/23/08 7:30	* at Drexel	WOT	Г 73-72	1027	(20)Kisielius,	Laimis	(9)Stein, Peter
1/26/08 7:06 PM	* OLD DOMINION		5 9 -72	L 5284	(26)Kisielius,	Laimis	(6)Stein, Peter
* = Conference game							
ATTENDANCE S	SUMMARY	GAMES	TO T	TALS	AVG/GAME		
HOME				9270	2141		
AWAY			-	3515	4352		
			43				
NEUTRAL				0	0		
TOTAL	•••••	19	62	2785	3304		

2007-08 William and Mary Basketball William and Mary Combined Team Statistics (as of Jan 26, 2008) All games

RECORD: ALL GAMES CONFERENCE NON-CONFERENCE.		OVERALL (10-9) (6-3) (4-6)	HOME (6-3) (3-2) (3-1)	AWAY (4-6) (3-1) (1-5)	NEUTRAL (0-0) (0-0) (0-0)
## Player GP-GS	···• · · · · ·	-TOTAL 3-PT G-FGA Pct 3FG-FGA	S Pct FT-FTA	REBOUNDS Pct Off Def Tot Avg	PF FO A TO Blk Stl Pts Avg
13 Kisielius, Laimis 18-15 02 Schneider, David 19-18 22 Sumner, Danny 19-9 11 Mann, Nathan 19-18 15 Stein, Peter 19-18 23 Darnell, Chris 19-13 04 Smith, Alex 4-1 25 Stratton, Chris 14-1 00 Hess, Steven 17-0 45 Kitts, Marcus 6-0 03 Sexton, John 16-0 20 Carrabine, Kyle 14-1 01 Lazarescu, Vali 3-0 12 Barnett, Marcus 9-1 10 Skara, Nils-Paul 3-0	411 21.6 70 568 29.9 59 446 23.5 61 477 25.1 45 48 12.0 7 144 10.3 13 169 9.9 17 54 9.0 6 152 9.5 8 135 9.6 8 8 2.7 1 37 4.1 3	7-190 .405 26-72 5-156 .353 37-103 0-135 .519 15-38 0-150 .393 43-109 1-111 .550 5-15 5-107 .421 6-29 7-22 .318 1-4 3-23 .565 1-2 7-30 .567 0-2 3-13 .462 0-0 3-24 .333 7-18 3-33 .242 6-23 1-1 1.000 0-0 3-7 .429 0-1 -1 .000 0-0	.361 41-64 .359 66-78 .395 26-39 .394 12-19 .333 25-36 .207 18-23 .250 3-7 .500 16-19 .000 7-14 .000 2-4 .389 5-10 .261 0-2 .000 1-2 .000 1-2	.641 18 49 67 3.7 .846 21 69 90 4.7 .667 22 33 55 2.9 .632 10 50 60 3.2 .694 36 52 88 4.6 .783 29 54 83 4.4 .429 7 4 11 2.8 .842 10 10 20 1.4 .500 11 35 46 2.7 .500 8 7 15 2.5 .500 3 12 15 0.9 .000 2 13 15 1.1 .500 0 1 1 0.3 .250 1 6 7 0.8 .500 0 1 1 0.3 .250 1 6 7 0.8 .500 0 1 1 0.3	$\begin{array}{cccccccccccccccccccccccccccccccccccc$
Total 19 Opponents 19)-1003 .429 147-416 1-1023 .412 126-413	.353 224-323	.693 203 430 633 33.3 .687 230 416 646 34.0	307 8 254 282 39 112 1231 64.8 324 6 223 268 63 164 1212 63.8
TEAM STATISTICS	W&M	OPP	DATE	OPPONENT	W/L SCORE ATTEND
SCORING. Points per game. Scoring margin. FIELD GOALS-ATT. Field goal pct. 3 POINT FG-ATT. 3-point FG pct. 3-pt FG made per game. FREE THROWS-ATT. Free throw pct. Rebounds per game. Rebounds per game. Assists per game. TURNOVERS. TURNOVERS. TURNOVERS. TURNOVERS. TURNOVERS. TURNOVERS. TURNOVERS. Blocks per game. Blocks. Blocks per game. Blocks. Blocks per game. MINNING STREAK. Home win streak. ATTENDANCE. Home games-Avg/Game. Neutral site-Avg/Game. William and Mary. Opponents.	1231 64.8 +1.0 430-1003 .429 147-416 .353 7.7 224-323 .693 633 33.3 -0.7 254 13.4 282 14.8 -0.7 0.9 112 5.9 39 2.1 0 0 19270 9-2141 - .5 5.2 662 666	8.6 63 3.3 - 43515 10-4352 0-0 nd OT Total	11/10/07 11/15/07 11/25/07 11/28/07 *12/5/07 12/20/07 12/22/07 12/29/07 12/31/07 *1/2/08 *1/5/08 *1/5/08 *1/12/08 *1/19/08 *1/19/08 *1/19/08 *1/26/08 *1/26/08 * = Conference	at Georgetown at NC State at Wagner HOUSTON BAPTIST at Richmond at VCU at North Florida VMI MONTREAT at Hampton FAIRFIELD DELAWARE at Old Dominion JAMES MADISON at Georgia State NORTHEASTERN TOWSON at Drexel OLD DOMINION game	L 53-68 11364 L 47-66 12549 L 81-88 875 W 79-70 930 L 55-58 2850 L 57-71 5240 W 68-45 943 L 72-83 2261 W 87-52 1030 L 63-70 723 W 71-50 1153 L 51-58 1003 W 70-61 6972 W 69-66 1686 W 60-58 972 W 55-53 3142 W 61-51 2781 W 0T 73-72 1027 L 59-72 5284

2007-08 William and Mary Basketball William and Mary Team Game-by-Game Comparison (as of Jan 26, 2008) All games

Opponent 1st 2nd Score	Mar Total FG FC	FG Pct 3-Pointers	3FG Pct	Free Throws FT	FT Pct Rebounds	Assist	TOver Block		Foul
////	/	/	/	/	/-	/	•	•	/-
23/33	(15) 20-56/24-48 .357/.500	7/.500 9-33/ 9-26	.273/.346	4-7 /11-17 .571		13/12	-		14/]
	(19) 16-55/24-54 .291/.444	1/.444 5-19/ 5-24	.263/.208	10-15/13-18 .667	33/42	7/13	0		19/1
-	(7) 26-57/32-57 .456/.561	6/.561 14-30/ 6-17	.467/.353	15-21/18-28 .714	25/38	19/20	Ο,		20/:
43/32	+9 27-56/25-59 .482/.424		.345/.316		35/31	18/9	-		13/:
29/27	(3) 20-51/21-51 .392/.412		.421/.483	7-11/ 2-2 .636	38/26	14/16			13/:
34/35	(14) 22-54/28-55 .407/.509		.350/.294	6-12/10-13 .500	34/31	15/16			11/:
32/22	+23 26-61/12-43 .426/.279		6-19/ 3-21 .316/.143 10	10-21/18-26 .476	42/31	18/6	Ο,		18/;
	(11) 25-51/28-63 .490/.444			14-19/16-28 .737	35/34	15/15	Ű		23/]
46/28	+35 33-62/16-56 .532/.286		.273/.286		48/24	16/6	Ű		13/1
38/44	(7) 24-65/26-58 .369/.448		.150/.313	12-22/13-25 .545	45/41	7/14	Ű		17/1
40/25	+21 22-48/16-57 .458/.281		.480/.231	15-22/12-18 .682	36/39	17/10			17/2
DELAWARE	(7) 17-54/18-48 .315/.375	5/.375 4-19/ 4-16	.211/.250	13-17/18-25 .765	765/.720 34/38	(4) 8/9 1	13/14 2/2	2 7/7	20/:
42/37	+9 20-44/21-58 .455/.362		.533/.231	22-30/13-17 .733	31/34	13/8	01		18/;
	+3 22-40/25-57 .550/.439		.294/.167		25/34	8/6	01		17/27
Georgia State	+2 22-46/20-53 .478/.377	1	.353/.429	-	29/31	12/11	U		10/:
NORTHEASTERN	+2 20-49/21-43 .408/.488	8/.488 7-22/ 4-9	.318/.444	-	25/32	10/13	~		15/1
TOWSON 61-51	+10 19-50/16-49 .380/.327		.364/.393		34/34	12/13			15/1
Drexe1	+1 27-51/24-55 .529/.436	_	.538/.250	5-6 /20-28 .833	30/28	13/15	0,		19/1
OLD DOMINION	(13) 22-53/24-59 .415/.407	5/.407 10-29/ 7-21 .345/.333		5-6 /17-17 .833	33/.000 24/43	18/9	-		15/1

Note: Game totals are displayed in the format TEAM/OPPONENT for each category

2007-08 William and Mary Basketball William and Mary Season Schedule/Results & Leaders (as of Jan 26, 2008) Conference games

CONFE	GAMES	ICE	OVERALL (6-3) (6-3) (0-0)	- HC (3- (3- (0-	-2)		(3 (3	WAY NEUT -1) (0-0 -1) (0-0 -0) (0-0)
DATE	TIME	OPPONENT			SCORE		ATTEND	HIGH POINTS	HIGH REBOUNDS
12/5/07	7:30 p.m.	* at VCU			57-71	L	5240	(15)Schneider, David	(6)Sumner, Danny
1/2/08	7 PM	* DELAWARE			51-58	L	1003	(23)Stein, Peter	(8)Stein, Peter
1/5/08	8:08 pm	* at Old Domin	ion	W	70-61		6972	(24)Schneider, David	(8)Mann, Nathan
1/9/08	7 PM	* JAMES MADISO	N	W	69-66		1686	(18)Mann, Nathan	(6)Stein, Peter
1/12/08	2:00 PM	* at Georgia S	tate	W	60-58		972	(11)Mann, Nathan	(7)Schneider, David
1/16/08	7 PM	* NORTHEASTERN		W	55-53		3142	(12)Darnell, Chris	(4)Mann, Nathan
1/19/08	2:08 PM	* TOWSON		W	61-51		2781	(17)Kisielius, Laimis	(9)Kisielius, Laimis
1/23/08	7:30	* at Drexel		WOT	73-72		1027	(20)Kisielius, Laimis	(9)Stein, Peter
1/26/08	7:06 PM	* OLD DOMINION			5 9 -72	L	5284	(26)Kisielius, Laimis	(6)Stein, Peter
ATTE HOM AWA NEU	E Y TRAL	SUMMARY		GAMES 5 4 0 9	1		96 11 0	AVG/GAME 2779 3553 0 3123	

2007-08 William and Mary Basketball William and Mary Combined Team Statistics (as of Jan 26, 2008) Conference games

RECORD: ALL GAMES CONFERENCE NON-CONFERENCE.		OVERA (6-3) (6-3) (0-0)	LL	HOME (3-2) (3-2) (0-0)		Aw (3- (3- (0-	·1)				NEUTI (0-0) (0-0) (0-0))	
## Player GP-GS		TOTAL FG-FGA Pc ⁻	3-P1 t 3FG-FGA	IS Pct FT-FTA	Pct	REBOU Off Def			PF	F0	A TO	Blk Stl	Pts Avg
13 Kisielius, Laimis 8-7	241 30.1	28-01 10	4 16-36	.444 21-32	.656	9 22	21	3.9	17		15 15	0 10	113 14.1
02 Schneider, David 9-9	320 35.6			.319 30-37	.811	5 34		4.3		0	26 14	0 10	93 10.3
22 Sumner, Danny 9-7	238 26.4			.389 13-20	.650	9 20		3.2		ŏ	5 11	6 8	90 10.0
11 Mann, Nathan 9-9	283 31.4			.404 8-11	.727	4 20		2.7		Õ	22 23	0 8	87 9.7
15 Stein, Peter 9-8	233 25.9			.375 16-20	.800	14 33		5.2		2	18 28	52	87 9.7
23 Darnell, Chris 9-4	208 23.1		2-13	.154 8-11	.727	9 23	32	3.6	19	0	14 18	13	32 3.6
00 Hess, Steven 8-0	109 13.6	11-15 .73	3 0-0	.000 3-5	.600	3 24	27	3.4	11	0	3 11	37	25 3.1
03 Sexton, John 8-0	87 10.9	5-15 .33	8 4-10	.400 0-0	.000	23	5	0.6	4	0	22	1 1	14 1.8
25 Stratton, Chris 8-0	62 7.8	4-8.50) 1-2	.500 4-7	.571		3			0	24	1 1	13 1.6
04 Smith, Alex 1-1	10 10.0	0-3 .00		.000 1-2	. 500	1 1		2.0		0	1 0	0 0	1 1.0
45 Kitts, Marcus 1-0	3 3.0	0-1 .00		.000 0-0	.000	0 0		0.0		0	0 0	0 0	0 0.0
20 Carrabine, Kyle 4-0	24 6.0	0-3 .00		.000 0-0	.000	0 0		0.0		0	1 0	0 1	0 0.0
12 Barnett, Marcus 1-0	7 7.0	0-1 .00	0-0	.000 0-0	.000	0 1		1.0		0	1 2	0 0	0 0.0
Team						13 13	26	2.9	0		1		
Total	1825 1	91-441 .43	3 69-187	.369 104-145	.717	70 196	266	29 6	140	2	 110 129	17 53	555 61.7
Opponents		97-477 .41											
TEAM STATISTICS	W&M	0	р	DATE	0	PPONENT					W/L	SCORE	ATTEND
SCORING	555		52	*12/5/07	at V	 ^u					 L	 57-71	5240
Points per game	61.7			*1/2/08		ELAWARE					L	51-58	1003
Scoring margin	-0.8		-	*1/5/08		ld Dominio	n				w	70-61	6972
FIELD GOALS-ATT	191-441			*1/9/08		AMES MADIS					Ŵ	69-66	1686
Field goal pct	.433			*1/12/08		eorgia Stat					Ŵ	60-58	972
3 POINT FG-ATT	69-187			*1/16/08		ORTHEASTER					W	55-53	3142
3-point FG pct	. 369	.3	08	*1/19/08	T	DWSON					W	61-51	2781
3-pt FG made per game	7.7		.9	*1/23/08	at D	rexel					W OT	73-72	1027
FREE THROWS-ATT	104-145			*1/26/08		LD DOMINION	N				L	59-72	5284
Free throw pct	.717			* = Conference	e game								
REBOUNDS	266												
Rebounds per game	29.6												
Rebounding margin	-4.3		-										
ASSISTS Assists per game	110 12.2												
TURNOVERS	12.2												
Turnovers per game	14.3												
Turnover margin	-1.0		-										
Assist/turnover ratio	0.9		.9										
STEALS	53		72										
Steals per game	5.9		.0										
BLOCKS	17		28										
Blocks per game	1.9		.1										
WINNING STREAK	0		-										
Home win streak	12800		-										
ATTENDANCE	13896												
Home games-Avg/Game Neutral site-Avg/Game	5-2779 -		-0										
SCORE BY PERIODS:	1st	2nd 0T	Total										
William and Mary Opponents		298 8 - 276 7 -	555 562										

2007-08 William and Mary Basketball William and Mary Team Game-by-Game Comparison (as of Jan 26, 2008) Conference games

Opponent	lst 2nd	Score	Mar	1st 2nd Score Mar Total FG FG Pct 3-Pointers 3FG Pct Free Throws	FG Pct	3-Pointers	3FG Pct	Free Throws		Rebounds		Assist TOver		Block	Steal	Fouls
	//-	/	ł	/// /	/	//	/	/		/-	ļ	/		/	/	/
VCU 23/36 34/35 57-71	. 23/36 34/3	5 57-71	(14	(14) 22-54/28-55 .407/.509	.407/.509	7-20/ 5-17	.350/.294	7-20/ 5-17 .350/.294 6-12/10-13 .500/.769		34/31 +3	ჯ	15/16	14/8	2/7	4/11	11/13
DELAWARE	. 23/24 28/3	4 51-58	3	(7) 17-54/18-48 .315/.375	.315/.375	4-19/ 4-16	.211/.250	4-19/ 4-16 .211/.250 13-17/18-25 .765/.720		34/38	4	8/9		2/2	7/7	20/15
01d Dominion 28/24 42/37 70-61	. 28/24 42/3	7 70-61	+9	20-44/21-58	.455/.362	8-15/ 6-26	.533/.231	22-30/13-17		31/34	3	13/8		0/4	8/10	18/23
JAMES MADISON	. 27/30 42/36	69-66	÷	+3 22-40/25-57 .550/.439 5-17/ 3-18 .294/.167 20-30/13-19 .667/.684	.550/.439	5-17/ 3-18	.294/.167	20-30/13-19		25/34	9	8/8		1/1	4/9	17/27
Georgia State 26/35 34/23	. 26/35 34/2	60-58	+2	22-46/20-53	.478/.377	6-17/ 9-21	.353/.429	10-12/ 9-14		29/31	2	12/11		3/3	6/6	10/15
NORTHEASTERN	. 22/34 33/19 55-53	.9 55-53	+2	20-49/21-43	.408/.488	7-22/ 4-9	.318/.444	8-11/ 7-11		25/32	3	10/13		3/5	6/2	15/10
TOWSON 30/27 31/24 61-51	. 30/27 31/2	4 61-51	+10	19-50/16-49	.380/.327	8-22/11-28	.364/.393	15-21/ 8-17		34/34	ı	12/13		1/4	5/5	15/17
Drexe1	. 33/33 32/3	2 73-72	÷	27-51/24-55	.529/.436	14-26/ 4-16	.538/.250	5-6 /20-28 .833/.714		30/28	+2	13/15		1/2	9/15	19/11
0LD DOMINION	. 37/36 22/3	6 59-72	(13) 22-53/24-59	.415/.407	10-29/ 7-21	.345/.333	5-6 /17-17	33/.000	24/43	(19)	18/9	11/11	4/0	4/7	15/13

Note: Game totals are displayed in the format TEAM/OPPONENT for each category

2007-08 William and Mary Basketball William and Mary Team Game-by-Game (as of Jan 26, 2008) All games

TEAM STATISTICS

				TOTAI	L	3-PTF	RS				REBO	UNDS								
Opponent	Date	Score	W/L	FG-FGA	Pct	3FG-FGA	Pct	FT-FTA	Pct	0ff	Def	Tot	Avg	PF	A	т0	B1k	St1	Pts-	Avg
at Georgetown	11/10/07	53-68	L	20-56	.357	9-33	.273	4-7	.571	9	21	30 3	30.0	14	13	11	1	5	53	53.0
at NC State	11/15/07	47-66	L	16-55	.291	5-19	.263	10-15	.667	14	19	33 3	31.5	19	7	10	2	4	47	50.0
at Wagner	11/20/07	81-88	L	26-57	.456	14-30	.467	15-21	.714	10	15	25 2	29.3	20	19	15	2	6	81	60.3
HOUSTON BAPTIST	11/25/07	79-70	W	27-56	.482	10-29	.345	15-16	.938	9	26	35 3	30.8	13	18	14	1	6	79	65.0
at Richmond	11/28/07	55-58	L	20-51	.392	8-19	.421	7-11	.636	13	25	38 3	32.2	13	14	14	2	4	55	63.0
at VCU	12/5/07	57-71	L	22-54	.407	7-20	.350	6-12	.500	10	24	34 3	32.5	11	15	14	2	4	57	62.0
at North Florida	12/7/07	68-45	W	26-61	.426	6-19	.316	10-21	.476	18	24	42 3	33.9	18	18	9	0	8	68	62.9
VMI	12/20/07	72-83	L	25-51	.490	8-24	.333	14-19	.737	7	28	35 3	34.0	23	15	32	6	4	72	64.0
MONTREAT	12/22/07	87-52	W	33-62	.532	3-11	.273	18-24	.750	17	31	48 3	35.6	13	16	16	3	9	87	66.6
at Hampton	12/29/07	63-70	L	24-65	.369	3-20	.150	12-22	.545	24	21	45 3	36.5	17	7	20	2	9	63	66.2
FAIRFIELD	12/31/07	71-50	W	22-48	.458	12-25	.480	15-22	.682	12	24	36 3	36.5	17	17	12	3	4	71	66.6
DELAWARE	1/2/08	51-58	L	17-54	.315	4-19	.211	13-17	.765	10	24	34 3	36.2	20	8	13	2	7	51	65.3
at Old Dominion	1/5/08	70-61	W	20-44	.455	8-15	.533	22-30	.733	8	23	31 3	35.8	18	13	14	0	8	70	65.7
JAMES MADISON	1/9/08	69-66	W	22-40	.550	5-17	.294	20-30	.667	8	17	25 3	35.1	17	9	19	1	4	69	65.9
at Georgia State	1/12/08	60-58	W	22-46	.478	6-17	.353	10-12	.833	7	22	29 3	34.7	10	12	13	3	6	60	65.5
NORTHEASTERN	1/16/08	55-53	W	20-49	.408	7-22	.318	8-11	.727	6	19	25 3	34.1	15	10	11	3	6	55	64.9
TOWSON	1/19/08	61-51	W	19-50	.380	8-22	.364	15-21	.714	7	27	34 3	34.1	15	12	8	1	5	61	64.6
at Drexel	1/23/08	73-72	Wot	27-51	.529	14-26	.538	5-6	.833	7	23	30 3	33.8	19	13	26	1	9	73	65.1
OLD DOMINION	1/26/08	59-72	L	22-53	.415	10-29	.345	5-6	.833	7	17	24 3	33.3	15	18	11	4	4	59	64.8
William and Mary		1231		430-1003	.429	147-416	.353	224-323	.693	203	430	633 3	33.3	307	254	282	39	112	1231	64.8
Opponents		1212		421-1023	.412	126-413	.305	244-355	.687	230	416	646 3	34.0	324	223	268	63	164	1212	63.8

Games played: 19 Points/game: 64.8 FG Pct: 42.9 3FG Pct: 35.3 FT Pct: 69.3 Rebounds/game: 33.3 Assists/game: 13.4 Turnovers/game: 14.8 Assist/turnover ratio: 0.9 Steals/game: 5.9 Blocks/game: 2.1

2007-08 William and Mary Basketball William and Mary Game-by-Game Points-Rebounds-Assists (as of Jan 26, 2008) All games

				00	01	02	03	04	10	11	12	13
Opponent	Date	Score	WL I	HESS, STEV	LAZARESCU	SCHNEIDER	SEXTON, JO	SMITH, ALE	SKARA, NIL	MANN, NATH	BARNETT, M	KISIELIUS
at Georgetown	11/10/07	53-68	L	0- 0- 0	DNP	14- 7- 4	DNP	5-3-0	DNP	8-7-2	0-1-0	16- 2- 3
at NC State	11/15/07	47-66	L	0-2-0	DNP	9-6-1	0-1-0	DNP	DNP	6-5-2	0-0-0	12- 4- 0
at Wagner	11/20/07	81-88	L	0- 0- 0	DNP	18- 3- 3	2- 0- 0	2-2-0	DNP	14- 3- 3	0- 0- 0	10- 3- 7
HOUSTON BAPTIST	11/25/07	79-70	W	0- 0- 0	DNP	19- 2- 3	3- 0- 0	DNP	DNP	8-3-2	DNP	19- 4- 5
at Richmond	11/28/07	55-58	L	DNP	DNP	8-6-7	0-3-0	10- 4- 0	DNP	13- 2- 3	DNP	4-4-2
at VCU	12/5/07	57-71	L	DNP	DNP	15- 5- 4	DNP	1-2-1	DNP	2-1-2	0-1-1	13- 4- 1
at North Florida	12/7/07	68-45	W	2- 1- 0	3- 1- 0	7-5-4	1-2-1	DNP	0- 0- 1	12- 2- 1	0- 0- 1	11- 2- 2
VMI	12/20/07	72-83	L	4-3-1	DNP	16- 5- 4	DNP	DNP	DNP	8-6-1	0- 1- 0	7-3-3
MONTREAT	12/22/07	87-52	W	4- 5- 1	0- 0- 0	9-6-5	5-2-0	DNP	1- 0- 0	5-3-3	5-3-0	6- 4- 1
at Hampton	12/29/07	63-70	L	4-4-0	DNP	14- 7- 4	0-1-0	DNP	DNP	0- 0- 0	0- 1- 0	13- 6- 1
FAIRFIELD	12/31/07	71-50	W	2- 4- 1	0- 0- 0	6-4-5	3- 1- 0	DNP	0-1-0	12- 5- 2	2- 0- 0	10- 4- 3
DELAWARE	1/2/08	51-58	L	4-4-0	DNP	3-4-2	0-1-0	DNP	DNP	12- 1- 2	DNP	5-4-1
at Old Dominion	1/5/08	70-61	W	4-4-1	DNP	24- 2- 3	0-0-2	DNP	DNP	7-8-2	DNP	14- 4- 2
JAMES MADISON	1/9/08	69-66	W	6-3-0	DNP	16- 3- 2	0- 0- 0	DNP	DNP	18- 2- 2	DNP	DNP
at Georgia State	1/12/08	60-58	W	9-6-2	DNP	10- 7- 3	2- 1- 0	DNP	DNP	11- 1- 3	DNP	10- 5- 1
NORTHEASTERN	1/16/08	55-53	W	0-2-0	DNP	10- 3- 1	3- 1- 0	DNP	DNP	6-4-4	DNP	8-2-2
TOWSON	1/19/08	61-51	W	0-1-0	DNP	0-6-2	3- 0- 0	DNP	DNP	10- 3- 2	DNP	17- 9- 2
at Drexel	1/23/08	73-72	WO	0-4-0	DNP	5-7-3	3- 1- 0	DNP	DNP	18- 2- 2	DNP	20- 2- 3
OLD DOMINION	1/26/08	5 9 -72	L	2- 3- 0	DNP	10- 2- 6	3- 1- 0	DNP	DNP	3-2-3	DNP	26- 1- 3

				15	20	22	23	25	45
Opponent	Date	Score	WL	STEIN, PET	CARRABINE	SUMNER, DA	DARNELL,C	STRATTON,	KITTS,MAR
at Georgetown	11/10/07	53-68	L	3- 1- 2	3- 0- 1	2- 1- 0	2-6-1	DNP	DNP
at NC State	11/15/07	47-66	L	7-4-1	2-3-0	3- 0- 1	8-5-2	0-0-0	0- 0- 0
at Wagner	11/20/07	81-88	L	7- 4- 1	2-0-2	18- 4- 1	8-3-2	DNP	DNP
HOUSTON BAPTIST	11/25/07	7 9 -70	W	4-2-2	0-3-0	4-4-2	12- 9- 2	10- 4- 2	DNP
at Richmond	11/28/07	55-58	L	2- 5- 0	0- 1- 0	2- 0- 0	10- 3- 1	6- 7- 1	DNP
at VCU	12/5/07	57-71	L	9-3-3	0-0-0	13- 6- 0	4-5-3	0-1-0	DNP
at North Florida	12/7/07	68-45	W	8-7-3	0-0-0	12- 6- 0	2-4-2	4-3-2	6- 3- 1
VMI	12/20/07	72-83	L	10- 4- 1	9-3-0	7- 1- 0	5-3-4	6-3-1	DNP
MONTREAT	12/22/07	87-52	W	8-5-2	0-3-0	16- 1- 0	16- 6- 2	4- 0- 1	8-7-1
at Hampton	12/29/07	63-70	L	8-4-0	3- 1- 0	14- 5- 0	7-9-2	DNP	0-3-0
FAIRFIELD	12/31/07	71-50	W	8-5-2	3- 1- 0	13- 4- 3	12- 3- 1	DNP	0-2-0
DELAWARE	1/2/08	51-58	L	23- 8- 1	0-0-0	4-7-0	0-2-2	DNP	DNP
at Old Dominion	1/5/08	70-61	W	8-4-0	0- 0- 1	11- 2- 1	0-4-1	2-0-0	DNP
JAMES MADISON	1/9/08	69-66	W	6-6-0	0- 0- 0	17- 5- 2	6-4-3	0-0-0	0- 0- 0
at Georgia State	1/12/08	60-58	W	6-3-2	DNP	5-2-0	3- 2- 1	4-0-0	DNP
NORTHEASTERN	1/16/08	55-53	W	10- 3- 2	DNP	3- 1- 0	12- 3- 1	3-2-0	DNP
TOWSON	1/19/08	61-51	W	15- 5- 2	DNP	10- 3- 1	2-6-1	4-0-2	DNP
at Drexel	1/23/08	73-72	WO	8-9-4	DNP	14- 1- 0	5-3-1	0-0-0	DNP
OLD DOMINION	1/26/08	59-72	L	2-6-4	DNP	13- 2- 1	0-3-1	0- 0- 0	DNP

2007-08 William and Mary Basketball William and Mary Season Box - Average per 40 Minutes (as of Jan 26, 2008) All games

Total Opponents		## Plaver
40 40	40 40 40 40 40 40 40 40 40 40 40 40 40 4	Min
22.5 22.0	5.8 5.2 5.2 5.2 5.2 5.2 5.2 5.2 5.2 5.2 5.2	FGM
52.4 53.5	7.6 9.0 9.0 9.0 9.6 9.5 14.9 9.5 5.0 14.9 9.5 5.0 14.9 9.5 5.0 13.1	FGA
.429 .412		Pct
7.7 6.6	1.5 0.0 0.0 0.0 0.0 0.0 0.0 0.0 0.0 0.0 0	3FGM
21.8 21.6		3FGA
.353	-	Pct
11.7 12.8		FIN
16.9 18.6		FTA
.693 .687		Pct
10.6 12.0	2235.001.051.201 223.2001.051.2001 22.2001.0005.2001 2001.2001	OReb
22.5 21.8	2.243.243.50 3.224.343.50 3.224.34.25 3.255 3.2555 3.255 3.2555 3.2555 3.2555 3.2555 3.2555 3.2555 3.2	DReb
33.1 33.8		TReb
16.1 16.9		멹
13.3 11.7	2.2 2.2 2.2 2.2 2.2 2.2 2.2 2.2 2.2 2.2	А
14.7 14.0	10.2.4 3.7 2.4 2.5 2.5 2.4 2.5 2.5 2.5 2.5 2.5 2.5 2.5 2.5 2.5 2.5	T0
0.90	0.29 0.29 0.29 0.29 0.29 0.29 1.14 1.00 1.00 1.00 1.00 0.43 0.43	A/TO
2.0 3.3	0.0 0.0 0.0 0.0 0.0 0.0 0.0 0.0 0.0 0.0	Blk
5.9 8.6	3.2 0.4 0.2 1.2 0.2 0.2 0.2 0.2 0.2 0.2 0.2 0.2	St]
64.4 63.4	7.6 117.6 117.6	Pts

Note: All statistics are pro-rated based on an average per 40-minute game.

2007-08 William and Mary Basketball William and Mary Combined Team Statistics (as of Jan 26, 2008) Home games

RECORD: ALL GAMES CONFERENCE NON-CONFERENCE.	((VERALL 6-3) 3-2) 3-1)	HOME (6-3) (3-2) (3-1)	AWAY (0-0) (0-0) (0-0)	NEUTRAL (0-0) (0-0) (0-0)
## Player GP-GS		DTAL 3-P GA Pct 3FG-FGA	•	REBOUNDS Pct Off Def Tot Avg	PF FO A TO Blk Stl Pts Avg
13 Kisielius, Laimis 8-7 02 Schneider, David 9-8 22 Sumner, Danny 9-5	222 27.8 33-8 301 33.4 22-6 213 23.7 33-6	9 .319 15-50	.351 19-28 .300 30-37 .250 17-27	.679 9 22 31 3.9 .811 7 28 35 3.9 .630 7 21 28 3.1	
15 Stein, Peter	20022.234-526829.828-621924.324-5	3 .642 2-7 4 .438 19-46 1 .471 3-14	.286 16-20 .413 7-8 .214 14-17	.800 18 26 44 4.9 .875 5 24 29 3.2 .824 12 27 39 4.3	31 3 16 18 7 2 86 9.6 13 0 21 18 1 8 82 9.1 15 0 17 18 2 4 65 7.2
25 Stratton, Chris 7-1 45 Kitts, Marcus 3-0 03 Sexton, John 8-0 00 Hess, Steven 9-0	83 11.9 7-1 25 8.3 4-1 75 9.4 6-1 101 11.2 9-1	0 .400 0-0 7 .353 6-12	.500 12-15 .000 0-0 .500 2-2 .000 4-8	.800 3 6 9 1.3 .000 5 4 9 3.0 1.000 1 5 6 0.8 .500 4 21 25 2.8	7 0 6 7 0 2 27 3.9 2 0 1 5 2 0 8 2.7 4 0 1 1 1 20 2.5 11 0 3 11 3 4 22 2.4
12 Barnett, Marcus3-120 Carrabine, Kyle6-110 Skara, Nils-Paul2-02-02-1	18 6.0 3-5 61 10.2 4-1 7 3.5 0-1 7 3.5 0-0	6 .250 4-13 .000 0-0	.000 1-2 .308 0-0 .000 1-2 .000 0-0	$\begin{array}{cccccccccccccccccccccccccccccccccccc$	4 0 0 3 0 2 7 2.3 4 0 0 6 0 1 12 2.0 0 0 0 0 0 1 12 2.0 0 0 0 0 0 1 0.5 0 0 2 0 0 0 0.0
01 Lazarescu, Vali 2-0 Team				10 16 26 2.9	0 1
Total		63 .447 67-198 91 .385 60-200		.701 115 194 309 34.3	148 3 123 136 24 49 604 67.1 157 4 92 132 18 77 555 61.7
TEAM STATISTICS	W&M	0PP	DATE	OPPONENT	W/L SCORE ATTEND
SCORING Points per game Scoring margin FIELD GOALS-ATT	604 67.1 +5.4 207-463	555 61.7 - 189-491	11/25/07 12/20/07 12/22/07 12/31/07	HOUSTON BAPTIST VMI MONTREAT FAIRFIELD	W 79-70 930 L 72-83 2261 W 87-52 1030 W 71-50 1153
Field goal pct 3 POINT FG-ATT 3-point FG pct 3-pt FG made per game	.447 67-198 .338 7.4	.385 60-200 .300 6.7	*1/2/08 *1/9/08 *1/16/08 *1/19/08	DELAWARE JAMES MADISON NORTHEASTERN TOWSON	L 51-58 1003 W 69-66 1686 W 55-53 3142 W 61-51 2781
FREE THROWS-ATT Free throw pct REBOUNDS	123-166 .741 296	117-167 .701 309	*1/26/08 * = Conference	OLD DOMINION	L 59-72 5284
Rebounds per game Rebounding margin ASSISTS Assists per game	32.9 -1.4 123 13.7	34.3 - 92 10.2			
TURNOVERS Turnovers per game Turnover margin	136 15.1 -0.4	132 14.7 -			
Assist/turnover ratio STEALS Steals per game BLOCKS	0.9 49 5.4 24	0.7 77 8.6 18			
Blocks per game WINNING STREAK Home win streak	2.7 0 0	2.0 - -			
ATTENDANCE Home games-Avg/Game Neutral site-Avg/Game	19270 9-2141 -	0 0-0 0-0			
SCORE BY PERIODS:	1st 2nd	Total			
William and Mary Opponents		- 604			

2007-08 William and Mary Basketball William and Mary Combined Team Statistics (as of Jan 26, 2008) Away games

RECORD: ALL GAMES CONFERENCE NON-CONFERENCE.		OVERAL (4-6) (3-1) (1-5)	L	(0 (0	OME -0) -0) -0)		(AW (4- (3- (1-	1)				(0 (0	UTR -0) -0) -0))		
## Player GP-GS		TOTAL FG-FGA Pct 3	3-PTS 3FG-FGA		FT-FTA	Pct	 0ff				PF	F0	A	to i	B1k S	t1	Pts Avg
02 Schneider, David 10-10 13 Kisielius, Laimis 10-8 22 Sumner, Danny 10-4 11 Mann, Nathan 10-10 15 Stein, Peter 10-9	289 28.9 198 19.8 300 30.0	44-106 .415	22-53 13-35 11-22 24-63 3-8		36-41 22-36 9-12 5-11 9-16	.878 .611 .750 .455 .563	9	41 27 12 26 26	36 27	5.5 3.6 2.7 3.1 4.4	16 28 9 19 32	0 0 0 1 2	36 22 3 20 16	22 21 14 23 23	0 3	18 8 7 13 6	124 12.4 123 12.3 94 9.4 91 9.1 66 6.6
23 Darnell, Chris 10-8 04 Smith, Alex 4-1 01 Lazarescu, Vali 1-0 00 Hess, Steven 8-0 25 Stratton, Chris 7-0		21-56 .375 7-22 .318 1-1 1.000 8-15 .533 6-11 .545	3-15 1-4 0-0 0-1 0-0	.200 .250 .000 .000 .000	4-6 3-7 1-2 3-6 4-4	.667 .429 .500 .500 1.000	17 7 0 7 7	27 4 1 14 4	44 11 1 21	4.4 2.8 1.0 2.6 1.6	23 5 0 10	1 0 0 1 0	16 1 0 3 3	14 1 0 5 4	6 2 0 1 1	1 1 0 4 1	49 4.9 18 4.5 3 3.0 19 2.4 16 2.3
45 Kitts, Marcus	29 9.7 74 9.3 77 9.6 2 2.0 19 3.2	2-3 .667 4-17 .235 2-7 .286 0-0 .000 0-2 .000	0-0 2-10 1-6 0-0 0-1	.000 .200 .167 .000 .000	2-4 0-2 3-8 0-0 0-2	.500 .000 .375 .000 .000	3 1 2 0 0	3 4 7 0 3	6 5 9 0 3	2.0 0.6 1.1 0.0	2 3 8 0 2	0 0 0 0 0	1 4 3 1 2	2 2 6 1 4	0 0 1 0 0	0 2 1 0 1	6 2.0 10 1.3 8 1.0 0 0.0 0 0.0
Team			80-218		101-157		15	18	33	3.3	0			4			627 62.7
Opponents 10 TEAM STATISTICS			66-213		127-188	.676		222					131		45 SCO	87	657 65.7 ATTEND
						·											
SCORING Points per game Scoring margin FIELD GOALS-ATT Field goal pct	627 62.7 -3.0 223-540 .413	657 65.7 		11/10 11/19 11/20 11/28 *12/5/	5/07 0/07 8/07 /07	at NC at Wa at Ri at VC	chmon U	e d	_					L L L L	53-(47-(81-(55-) 57-(66 88 58 71	11364 12549 875 2850 5240
3 POINT FG-ATT 3-point FG pct 3-pt FG made per game FREE THROWS-ATT Free throw pct	80-218 .367 8.0 101-157 .643	66-213 .310 6.6 127-188 .676		12/7/ 12/29 *1/5/(*1/12/ *1/23/	9/07 08 /08	at Ha at Ol	rth F mpton d Dom orgia exel	inior	ı				W W W	L	68-4 63-1 70-0 60-1 73-1	70 61 58	943 723 6972 972 1027
REBOUNDS Rebounds per game Rebounding margin	337 33.7 +0.0	337 33.7	4	* = Cor	nference	e game											
ASSISTS Assists per game TURNOVERS Turnovers per game	131 13.1 146 14.6	131 13.1 136 13.6															
Turnover margin Assist/turnover ratio STEALS Steals per game	-1.0 0.9 63 6.3	- 1.0 87 8.7															
BLOCKS Blocks per game WINNING STREAK	15 1.5 3	45 4.5 -															
Home win streak ATTENDANCE Home games-Avg/Game Neutral site-Avg/Game	0 0 0-0 -	- 43515 10-4352 0-0															
SCORE BY PERIODS:	lst 2	2nd OT To	otal														
William and Mary Opponents		337 8 -	627 657														

2007-08 William and Mary Basketball William and Mary Combined Team Statistics (as of Jan 26, 2008) Games won

RECORD: ALL GAMES CONFERENCE NON-CONFERENCE.		(1 (6	ERAL 0-0) -0) -0)	L	(6 (3	IOME 5-0) 5-0) 5-0)		(4 (3	VAY -0) -0) -0)			(IEUTI (0-0) (0-0) (0-0))	
## Player GP-GS	MinAvg			3-P1 3FG-FGA	-	FT-FTA	Pct	REBO Off Def			PF	F0	A TO	Blk Stl	Pts Avg
13 Kisielius, Laimis 9-7 11 Mann, Nathan 10-9 02 Schneider, David 10-9 22 Sumner, Danny 10-7 15 Stein, Peter 10-7 15 Stein, Peter 10-7 25 Stratton, Chris 4-0 25 Stratton, Chris 9-1 00 Hess, Steven 10-0 12 Barnett, Marcus 3-1 03 Sexton, John	255 28.3 308 30.8 339 33.9 232 23.2 233 23.3 235 23.5 41 10.3 92 10.2 109 10.9 24 8.0 99 9.9 8 2.7 41 6.8 9 3.0	35-78 28-73 39-71	.413 .449 .384 .550 .456 .500 .667 .647 .600 .412 1.000 .125 .000	13-35 28-58 18-47 7-21 1-7 4-14 0-0 1-2 0-1 0-0 6-13 0-0 1-5 0-0	.483 .383 .333	26-35 9-13 32-38 20-31 14-17 14-17 2-2 10-13 5-10 1-4 3-7 1-2 0-2 1-2	.743 .692 .842 .645 .824 .824 1.000 .769 .500 .250 .429 .500 .000 .500	8 28 5 28 8 37 9 20 20 29 16 28 7 5 4 5 7 23 0 3 2 6 0 1 1 6 0 1	29 49 44 12 9 30 3 8 1 7 1	3.3 4.5 2.9 4.9 4.4 3.0 1.0 3.0 1.0 0.8 0.3 1.2 0.3	21 13 30 18 3 5 12 2 10 0 2 0	0 0 1 0 0 0 0 0 0 0 0	15 14 2 5 7 7 5 11 1 3 3 3 0 2 1 3 1 3 1 3 1 3 1 1	1 9 0 11 0 20 4 6 3 3 2 0 1 2 3 6 0 3 2 2 0 0 0 0 0 0 0 0	107 10.7 106 10.6 105 10.5 81 8.1 70 7.0 14 3.5 31 3.4 27 2.7 7 2.3 23 2.3 3 1.0 3 0.5
Team	2025 2025	238-507 196-530		79-203 60-212		138-193 126-182	.715		335						693 69.3 578 57.8
TEAM STATISTICS	Wð	M	0PP		DATE			PONENT					W/L		ATTEND
SCORING. Points per game Scoring margin FIELD GOALS-ATT	69 69 +11 238-50 .44 79-20 .38 71 33 33 +1 138-19 33 33 +1 13 13 14 14 14 +0 1 1 0 7 5 6-178	3 3 5 77 99 93 99 93 55 57 88 82 2 3 0 55 56 66 00 62 23 7 -	578 57.8 - 196-530 .370 60-212 .283 6.0 126-182 .692 318 31.8 - 99 9.9 145 14.5 14.5 - 0.7 76 7.6 27 2.7 - 9914 4-2478 0-0		11/2 12/7 12/2 12/3 *1/5/ *1/9/ *1/12 *1/16 *1/19 *1/23	2/07 1/07 08 08 2/08 5/08 5/08	HO at No F/ at Ol J/ at Ge NO TO at Dr	DUSTON BAI Orth Flor NITREAT IIRFIELD Id Dominid MES MADIS Sorgia Sta ORTHEASTEI DWSON rexel	PTIST ida on SON ate				 W W W W W W W W OT	79-70 68-45 87-52 71-50 70-61 69-66 60-58 55-53 61-51 73-72	1030 1153 6972 1686 972 3142 2781
William and Mary		375	 8 -												
Opponents		278	8 - 7 -	578											

2007-08 William and Mary Basketball William and Mary Combined Team Statistics (as of Jan 26, 2008) Games lost

RECORD: ALL GAMES CONFERENCE NON-CONFERENCE.	((/ERALL)-9))-3))-6)	HOME (0-3) (0-2) (0-1)	AWAY (0-6) (0-1) (0-5)	NEUTRAL (0-0) (0-0) (0-0)
## Player GP-GS		TAL 3-P1 A Pct 3FG-FGA	S Pct FT-FTA	REBOUNDS Pct Off Def Tot Avg	PF FO A TO Blk Stl Pts Avg
02 Schneider, David 9-9 13 Kisielius, Laimis 9-8 22 Sumner, Danny 9-2 15 Stein, Peter 9-8 11 Mann, Nathan 9-9 23 Darnell, Chris 9-8 04 Smith, Alex	317 35.2 27-83 256 28.4 39-98 179 19.9 31-64 213 23.7 28-51 260 28.9 24-72 242 26.9 19-50 48 12.0 7-22 52 10.4 3-8 94 11.8 7-25 60 8.6 6-13 53 8.8 1-7 13 2.2 0-2 13 6.5 0-1	.398 13-37 .484 8-17 .549 4-8 .333 15-51 .380 2-15 .318 1-4 .375 0-0 .280 5-18	.351 15-29 .471 6-8 .500 11-19 .294 3-6 .133 4-6 .250 3-7 .000 6-6 1 .278 0-0 .000 2-4 .200 2-3 .000 0-0	.850 13 32 45 5.0 .517 10 21 31 3.4 .517 10 21 31 3.4 .517 10 21 31 3.4 .570 13 13 26 2.9 .579 16 23 39 4.2 .500 5 22 27 3.0 .667 13 26 39 4.2 .429 7 4 11 2.6 .000 6 5 11 2.7 .000 1 7 8 1.0 .500 4 12 16 2.7 .667 1 6 7 1.2 .000 1 3 4 0.7 .000 1 3 4 0.7 .000 1 2 3 1.5	$\begin{array}{cccccccccccccccccccccccccccccccccccc$
Team9 Total9 Opponents9	1800 192-49 1800 225-49			13 18 31 3.4 	152 7 116 140 23 47 538 59.8
TEAM STATISTICS	W&M	0PP	DATE	OPPONENT	W/L SCORE ATTEND
SCORING. Points per game. Scoring margin. FIELD GOALS-ATT. Field goal pct. 3 POINT FG-ATT. 3-point FG pct. 3-pt FG made per game. FREE THROWS-ATT. Free throw pct. Rebounds per game. Rebounds per game. Assists per game. TURNOVERS. Turnovers per game. Turnover margin. Assist/turnover ratio. STEALS. Steals per game. Blocks. Blocks per game. WINNING STREAK. Home win streak. ATTENDANCE. Home games-Avg/Game. Neutral site-Avg/Game. William and Mary.	538 59.8 -10.7 192-496 .387 68-213 .319 7.6 86-130 .662 298 33.1 -3.3 116 12.9 140 15.6 -1.9 0.8 47 5.2 23 2.6 0 0 8548 3-2849 - 1st 2nd 252 286	634 70.4 - 225-493 .456 66-201 .328 7.3 118-173 .682 328 36.4 - 124 13.8 123 13.7 - 1.0 88 9.8 36 4.0 - 33601 6-5600 0-0 Total - 538	11/15/07 11/20/07 11/28/07 *12/5/07 12/20/07	at Georgetown at NC State at Wagner at Richmond at VCU VMI at Hampton DELAWARE OLD DOMINION game	L 53-68 11364 L 47-66 12549 L 81-88 875 L 55-58 2850 L 57-71 5240 L 72-83 2261 L 63-70 723 L 51-58 1003 L 59-72 5284

2007-08 William and Mary Basketball William and Mary Combined Team Statistics (as of Jan 26, 2008) Last Three Games

RECORD: ALL GAMES CONFERENCE NON-CONFERENCE	···· (2 ···· (2	(ERALL 2-1) 2-1) 0-0)	HOME (1-1) (1-1) (0-0)	AWAY (1-0) (1-0) (0-0)	NEUTRAL (0-0) (0-0) (0-0)
## Player GP-GS	TO MinAvg FG-FG	TAL A Pct 3FG		REBOUNDS Pct Off Def Tot Avg	PF FO A TO Blk Stl Pts Avg
13 Kisielius, Laimis 3-3 12 Sumner, Danny 3-3 11 Mann, Nathan 3-3 15 Stein, Peter 3-3 02 Schneider, David 3-3 03 Sexton, John 3-0 23 Darnell, Chris 3-0 25 Stratton, Chris 3-0 00 Hess, Steven 3-0 Team	103 34.3 21-42 79 26.3 14-25 93 31.0 10-27 90 30.0 11-22 110 36.7 5-19 35 11.7 3-5 71 23.7 2-10 16 5.3 1-2 28 9.3 1-2	.560 3 .370 9 .500 1 .263 3 .600 3 .200 1 .500 1	L-4 .250 2-5 3-13 .231 2-2 3 3-5 .600 0-0	.833 4 8 12 4.0 .750 1 5 6 2.0 .000 3 4 7 2.3 .400 7 13 20 6.7 .000 0 15 15 5.0 .000 1 1 2 0.7 .000 1 11 12 4.0 .500 0 0 0 0.0 .000 1 7 8 2.7 3 3 6 2.0	$\begin{array}{cccccccccccccccccccccccccccccccccccc$
Total3 Opponents3	625 68-15 625 64-16			.758 21 67 88 29.3 .726 39 66 105 35.0	491434561819364.3411374062719565.0
TEAM STATISTICS	W&M	OPP	DATE	OPPONENT	W/L SCORE ATTEND
SCORING Points per game Scoring margin FIELD GOALS-ATT Field goal pct 3 POINT FG-ATT	193 64.3 -0.7 68-154 .442 32-77	195 65.0 - 64-163 .393 22-65	*1/19/08 *1/23/08 *1/26/08 * = Conference	TOWSON at Drexel OLD DOMINION game	W 61-51 2781 W OT 73-72 1027 L 59-72 5284
3-point FG pct 3-pt FG made per game FREE THROWS-ATT	.416 10.7 25-33 .758	.338 7.3 45-62 .726			
Free throw pct REBOUNDS Rebounds per game Rebounding margin	88 29.3 -5.7	105 35.0			
ASSISTS Assists per game TURNOVERS Turnovers per game	43 14.3 45 15.0	37 12.3 40 13.3			
Turnover margin Assist/turnover ratio STEALS	-1.7 1.0 18	0.9			
Steals per game BLOCKS Blocks per game	6.0 6 2.0	9.0 6 2.0			
WINNING STREAK Home win streak ATTENDANCE Home games-Avg/Game Neutral site-Avg/Game	0 0 8065 2-4032 -	- 1027 1-1027 0-0			
SCORE BY PERIODS:	1st 2nd	OT Tota	al		
William and Mary Opponents		8 - 193 7 - 193	93		

2007-08 William and Mary Basketball William and Mary Combined Team Statistics (as of Jan 26, 2008) Last Six Games

RECORD: ALL GAMES CONFERENCE NON-CONFERENCE		(5 (5	ERAL -1) -1) -0)	L	(3 (3	HOME 8-1) 8-1) 0-0)		(AWA (2-0 (2-0 (0-0)			(0 (0	UTR -0) -0) -0)		
## Player GP-GS	MinAvg			3-P1 3FG-FGA	-	FT-FTA	Pct	R Off D		DS Dt Avg		F0	A	to e	31k Stl	Pts Avg
13 Kisielius, Laimis 5-4 11 Mann, Nathan 6-6 22 Sumner, Danny 6-6 20 Schneider, David 6-6 13 Stein, Peter 6-6 23 Darnell, Chris 6-2 00 Hess, Steven 6-0 23 Sexton, John 6-0 25 Stratton, Chris 6-0 25 Kratts, Marcus 1-0 20 Carrabine, Kyle 1-0 Team 1-0	155 31.0 193 32.2 160 26.7 216 36.0 153 25.5 146 24.3 80 13.3 68 11.3 47 7.8 3 3.0 4 4.0	21-51 24-43	.444 .412 .558 .366 .543 .346 .727 .417 .500 .000	11-28 17-40 5-12 9-29 1-4 2-9 0-0 4-9 1-2 0-0 0-0 0-0	.393 .425 .417 .310 .250 .222 .000 .444 .500 .000	14-16 7-9 9-15 12-15 8-11 8-11 1-2 0-0 4-7 0-0 4-7 0-0 0-0	.875 .778 .600 .800 .727 .727 .500 .000 .571 .000 .000	3 3 12 5	11 11 25 20 16 17 2 1 0 0	19 3.8 14 2.3 14 2.3 14 2.3 28 4.7 32 5.3 21 3.5 19 3.2 4 0.7 2 0.3 0 0.0 0 0.0 14 2.3	12 7 15 25 10 6 4 2 0 0	0 2 0 0 0 0 0	11 16 4 17 14 8 2 0 2 0 0	10 16 6 10 20 10 9 2 4 0 0 1	0 6 0 6 4 5 0 7 4 2 0 3 3 3 1 1 1 1 0 0 0 0	81 16.2 66 11.0 62 10.3 51 8.5 47 7.8 28 4.7 17 2.8 14 2.3 11 1.8 0 0.0 0 0.0
Total 6	1225 1225	132-289 130-316	.457 .411		.376 .336	63-86 74-106	.733 .698	42 1 78 1		57 27.8 02 33.7			74 69		13 34 15 44	377 62.8 372 62.0
TEAM STATISTICS	Wa	&M	OPP		DATE	:	OF	PONENT	ſ					I/L	SCORE	ATTEND
SCORING Points per game Scoring margin FIELD GOALS-ATT Field goal pct 3 POINT FG-ATT 3-point FG pct 3-pt FG made per game FREE THROWS-ATT Free throw pct REBOUNDS Rebounds per game Rebounds per game ASSISTS Assists per game	3: 62 +0 132-2: .4: 50-1: .3: .8 63-4 .7: .1: .27 -5 .27 .12	.8 .8 89 57 33 76 .3 86 33 67 .8 .8 .8 .74	372 62.0 - 130-316 .411 38-113 .336 6.3 74-106 .698 202 33.7 - 69 11.5		*1/9/ *1/12 *1/16 *1/19 *1/23 *1/26 * = Cc	2/08 5/08 9/08 5/08	at Ge NO TO at Dr Ol	MES MA eorgia IRTHEAS IWSON 'exel ID DOMI	State STERN				հ հ հ	 	69-66 60-58 55-53 61-51 73-72 59-72	1686 972 3142 2781 1027 5284
TURNOVERS. Turnovers per game Turnover margin Assist/turnover ratio. STEALS. Steals per game. BLOCKS. Blocks per game. WINNING STREAK. Home win streak. ATTENDANCE. Neutral site-Avg/Game SCORE BY PERIODS:	14 -0 0 5 2 128 4-32	888 .7 .8 .8 .8 .4 .7 .1 .2 .0 .0 .0 .0 .0 .0 .0 .0 .0 .0 .0 .0 .0	83 13.8 - 0.8 44 7.3 15 2.5 - - 1999 2-1000 0-0													
				otal												
William and Mary Opponents		194 170	8 - 7 -	377 372												

2007-08 William and Mary Basketball William and Mary Combined Team Statistics (as of Jan 26, 2008) Last Nine Games

RECORD: ALL GAMES CONFERENCE NON-CONFERENCE.		(7 (6	ERAL -2) -2) -0)	L	(4 (3	IOME -2) -2) -0)		(AWA (3-0) (3-0) (0-0))			NEUT (0-0) (0-0) (0-0))	
## Player GP-GS	MinAvg	•		3-PT 3FG-FGA		FT-FTA	Pct		REBOUND Def To		PF	F0	A TO	Blk Stl	Pts Avg
13 Kisielius, Laimis 8-7 11 Mann, Nathan 9-9 22 Sumner, Danny	238 29.8 284 31.6 232 25.8 228 25.3 320 35.6 207 23.0 125 13.9 2 2.0 96 10.7 55 7.9 25 6.3 2 2.0 3 3.0 8 4.0	33-66 32-53 21-62 13-40		15-34 25-56 7-17 2-7 14-46 4-15 0-1 0-0 5-12 1-2 1-2 1-2 0-0 0-0 0-0	.446 .412 .286	23-33 8-11 17-27 20-24 28-35 10-13 3-5 0-0 0-0 4-7 0-0 0-0 0-0 0-0 0-0 0-0	.697 .727 .630 .833 .800 .769 .600 .000 .000 .571 .000 .000 .000 .000	4 9 17 4 7	24 2 18 2 32 4 34 3 23 3 27 3 0 4 1 1 0	7 3.0	15 14 35 22 17 13 0 6 2 2 0 0 0	0 0 2 0 0 0 0 0 0 0 0 0 0 0 0 0 0 0 0	27 15	1 9 0 8 5 8 5 2 0 13 0 3 4 7 0 0 1 1 1 1 1 1 0 1 0 0 0 0 1 0	110 13.8 97 10.8 90 10.0 86 9.6 84 9.3 40 4.4 27 3.0 2 2.0 17 1.9 13 1.9 3 0.8 0 0.0 0 0.0 0 0.0
Team Total	1825 1825			74-192 54-181		113-155 117-166	.729	72 1	 196 26	2 2.4 8 29.8 8 34 8	146	2	1 112 127 96 124	18 53	569 63.2 541 60.1
TEAM STATISTICS		105 175 &M	OPP		DATE			PONENT		5 5110	151		W/L		ATTEND
SCORING. Points per game. Scoring margin. FIELD GOALS-ATT. Field goal pct 3 POINT FG-ATT. 3-point FG pct. 3-pt FG made per game. FREE THROWS-ATT. Free throw pct. Rebounds per game. Rebounds per game. Rebounds per game. TURNOVERS. Assists per game. TURNOVERS. Turnover margin. Assist/turnover ratio. STEALS. Steals per game. BLOCKS. Blocks per game. WINNING STREAK. Home win streak. ATTENDANCE. Home games-Avg/Game Neutral site-Avg/Game	56 63 +3 191-4 .4 74-19 .38 8 113-11 .77 20 29 -5 11 12 12 12 12 12 12 12 12 12 12 12 12	1 35 39 32 35 52 55 55 55 55 55 55 55 55 5	541 60.1 -185-479 .386 54-181 .298 6.0 117-166 .705 313 34.8 - 96 10.7 124 13.8 66 7.3 21 2.3 21 2.3 21 2.3 21 3-2990 0-0		12/3 *1/2/ *1/5/ *1/9/ *1/12 *1/16 *1/19 *1/23 *1/26	708 708 2/08 5/08 5/08 5/08 5/08	at 01 J/ at Ge NC at Dr Ol	AIRFIEL ELAWARE Id Domi AMES MA Eorgia ORTHEAS WSON rexel LD DOMI	inion ADISON State STERN				W U W W W W U U	71-50 51-58 70-61 69-66 60-58 55-53 61-51 73-72 59-72	1153 1003 6972 1686 972 3142 2781 1027 5284
SCORE BY PERIODS:	1st	2nd (от т	otal											
William and Mary Opponents		304 266	8 - 7 -	569 541											

William and Mary - TEAM GAME HIGHS

POINTS	87	vs Montreat (12/22/07)
	81	at Wagner (11/20/07)
	79 72	vs Houston Baptist (11/25/07)
	73	at Drexel (1/23/08)
	72	vs VMI (12/20/07)
FIELD GOALS MADE	33	vs Montreat (12/22/07)
	27	at Drexel (1/23/08)
FIELD GOAL ATTEMPTS	27 65	vs Houston Baptist (11/25/07)
FIELD GUAL ATTEMPTS	62	at Hampton (12/29/07) vs Montreat (12/22/07)
FIELD GOAL PERCENTAGE		vs James Madison (1/9/08)
FILLD GUAL FERCENTAGE) vs Montreat $(12/22/07)$
3 PT FIELD GOALS MADE	14	at Drexel (1/23/08)
S IT TILLE GOALS MADE	14	at Wagner $(11/20/07)$
3 PT FG ATTEMPTS	33	at Georgetown (11/10/07)
J TT TO ATTEM IST.	30	at Wagner (11/20/07)
3 PT FG PERCENTAGE) at Drexel $(1/23/08)$
) at Old Dominion (1/5/08)
FREE THROWS MADE	22	at Old Dominion $(1/5/08)$
	20	vs James Madison (1/9/08)
FREE THROW ATTEMPTS	30	vs James Madison (1/9/08)
	30	at Old Dominion (1/5/08)
FREE THROW PERCENTAGE	.938 (15-16)) vs Houston Baptist (11/25/07)
) at Georgia State (1/12/08)
	.833 (5-6)) vs Old Dominion (1/26/08)
	.833 (5-6)) at Drexel (1/23/08)
REBOUNDS	48	vs Montreat (12/22/07)
	45	at Hampton (12/29/07)
ASSISTS	19	at Wagner (11/20/07)
	18	vs Old Dominion (1/26/08)
	18	at North Florida (12/7/07)
	18	vs Houston Baptist (11/25/07)
STEALS	9	at Drexel (1/23/08)
	9	at Hampton (12/29/07)
	9	vs Montreat (12/22/07)
BLOCKED SHOTS	6	vs VMI (12/20/07)
	4	vs Old Dominion (1/26/08)
TURNOVERS	32	vs VMI (12/20/07)
	26	at Drexel (1/23/08)
FOULS	23	vs VMI (12/20/07)
	20 20	vs Delaware $(1/2/08)$
	20	at Wagner (11/20/07)

Opponent - GAME HIGHS

POINTS	88		at	Wagner (11/20/07)
	83			VMI (12/20/07)
	72		vs	Old Dominion (1/26/08)
	72			Drexel (1/23/08)
	71			VCU (12/5/07)
FIELD GOALS MADE	32			Wagner (11/20/07)
	28			VMI (12/20/07)
	28			VCU (12/5/07)
FIELD GOAL ATTEMPTS	63			VMI (12/20/07)
	59			Old Dominion (1/26/08)
	59			Houston Baptist (11/25/07)
FIELD GOAL PERCENTAGE	.561	(32-57)		Wagner (11/20/07)
	. 509	(28-55)	at	VCU (12/5/07)
3 PT FIELD GOALS MADE	14		at	Richmond (11/28/07)
	11		vs	Towson (1/19/08)
	11			VMI (12/20/07)
3 PT FG ATTEMPTS	35			VMI (12/20/07)
	29			Richmond (11/28/07)
3 PT FG PERCENTAGE				Richmond (11/28/07)
		(4-9)		Northeastern (1/16/08)
FREE THROWS MADE	20			Drexel (1/23/08)
	18			Delaware (1/2/08)
	18			North Florida (12/7/07)
	18			Wagner (11/20/07)
FREE THROW ATTEMPTS	28			Drexel (1/23/08)
	28			VMI (12/20/07)
	28	(17 17)		Wagner (11/20/07)
FREE THROW PERCENTAGE				Old Dominion (1/26/08)
REBOUNDS	43	(2-2)		Richmond (11/28/07) Old Dominion (1/26/08)
REBUUNDS	43			NC State (11/15/07)
ASSISTS	20			Wagner $(11/20/07)$
A3313131111111111111111111111111111111	16			VCU (12/5/07)
	16			Richmond (11/28/07)
STEALS	23			VMI (12/20/07)
512/25111111111111111111111111111111111	15			Drexel (1/23/08)
BLOCKED SHOTS				Richmond (11/28/07)
	7			VCU (12/5/07)
	7			NC State (11/15/07)
TURNOVERS	19			Hampton (12/29/07)
	19			Montreat (12/22/07)
	19			VMI (12/20/07)
FOULS	27			James Madison (1/9/08)
	23			Old Dominion (1/5/08)
	23		vs	Fairfield (12/31/07)

William and Mary - GAME LOWS

POINTS	47		at	NC State (11/15/07)
	51		vs	Delaware (1/2/08)
	53		at	Georgetown (11/10/07)
	55		at	Richmond (11/28/07)
	55		vs	Northeastern (1/16/08)
FIELD GOALS MADE	16		at	NC State (11/15/07)
	17			Delaware (1/2/08)
FIELD GOAL ATTEMPTS	40			James Madison (1/9/08)
	44			0ld Dominion (1/5/08)
FIELD GOAL PERCENTAGE				NC State (11/15/07)
				Delaware (1/2/08)
3 PT FIELD GOALS MADE	3			Montreat (12/22/07)
	3			Hampton (12/29/07)
3 PT FG ATTEMPTS	11			Montreat (12/22/07)
2 DT EC DEDCENTACE	15			Old Dominion (1/5/08)
3 PT FG PERCENTAGE				Hampton (12/29/07)
		• •		Delaware $(1/2/08)$
FREE THROWS MADE	4			Georgetown $(11/10/07)$
	5			Drexel $(1/23/08)$
FREE THROW ATTEMPTS	5			Old Dominion (1/26/08)
FREE THROW ATTEMPTS	6 6			Drexel $(1/23/08)$
FREE THROW PERCENTAGE		(10 21)		Old Dominion (1/26/08) North Florida (12/7/07)
FREE INKOW PERCENTAGE				VCU (12/5/07)
REBOUNDS	. 300	(0-12)		Old Dominion (1/26/08)
REBOUNDS	24			Wagner (11/20/07)
	25			James Madison (1/9/08)
	25			Northeastern $(1/16/08)$
ASSISTS	7			NC State (11/15/07)
///////////////////////////////////////	7			Hampton $(12/29/07)$
STEALS	4			NC State (11/15/07)
	4			Richmond (11/28/07)
	4			VCU (12/5/07)
	4			VMI (12/20/07)
	4			Fairfield (12/31/07)
	4			James Madison (1/9/08)
	4			Old Dominion (1/26/08)
BLOCKED SHOTS	0			North Florida (12/7/07)
	0		at	01d Dominion (1/5/08)
TURNOVERS	8			Towson (1/19/08)
	9			North Florida (12/7/07)
FOULS	10			Georgia State (1/12/08)
	11		at	VCU (12/5/07)

Opponent - GAME LOWS

POINTS	45	at North Florida (12/7/07)
	50	vs Fairfield (12/31/07)
	51	vs Towson (1/19/08)
	52	vs Montreat (12/22/07)
	53	vs Northeastern (1/16/08)
FIELD GOALS MADE	12	at North Florida (12/7/07)
	16	vs Montreat (12/22/07)
	16	vs Fairfield (12/31/07)
	16	vs Towson (1/19/08)
FIELD GOAL ATTEMPTS	43	at North Florida (12/7/07)
	43	vs Northeastern (1/16/08)
FIELD GOAL PERCENTAGE	.279 (12-43)	at North Florida (12/7/07)
	.281 (16-57)	vs Fairfield (12/31/07)
3 PT FIELD GOALS MADE	3	at North Florida (12/7/07)
	3	vs James Madison (1/9/08)
3 PT FG ATTEMPTS	9	vs Northeastern (1/16/08)
	16	at Hampton (12/29/07)
	16	vs Delaware (1/2/08)
	16	at Drexel (1/23/08)
3 PT FG PERCENTAGE		at North Florida (12/7/07)
	.167 (3-18)	vs James Madison (1/9/08)
FREE THROWS MADE	2	at Richmond (11/28/07)
	7	vs Northeastern (1/16/08)
FREE THROW ATTEMPTS	2	at Richmond (11/28/07)
	11	vs Northeastern (1/16/08)
FREE THROW PERCENTAGE		vs Towson (1/19/08)
		at Hampton (12/29/07)
REBOUNDS	24	vs Montreat (12/22/07)
	26	at Richmond (11/28/07)
ASSISTS	6	at North Florida (12/7/07)
	6	vs Montreat (12/22/07)
STEALS	2	vs Northeastern (1/16/08)
	4	at NC State (11/15/07)
BLOCKED SHOTS	0	vs Fairfield (12/31/07)
	0	vs Old Dominion (1/26/08)
TURNOVERS	8	at VCU (12/5/07)
	10	at NC State (11/15/07)
	10	at Georgia State (1/12/08)
FOULS	10	vs Northeastern (1/16/08)
	11	at Drexel (1/23/08)

William and Mary - INDIVIDUAL GAME HIGHS

POINTS	26	Kisielius, Laimis vs Old Dominion (1/26/08)
	24	Schneider, David at Old Dominion (1/5/08)
	23	Stein, Peter vs Delaware (1/2/08)
	20	Kisielius, Laimis at Drexel (1/23/08)
	19	Kisielius, Laimis vs Houston Baptist (11/25/07)
	19	Schneider, David vs Houston Baptist (11/25/07)
FIELD GOALS MADE	9	Kisielius, Laimis vs Old Dominion (1/26/08)
FIELD GUALS MADE		
	8	Stein, Peter vs Delaware (1/2/08)
FIELD GOAL ATT	16	Kisielius, Laimis vs Old Dominion (1/26/08)
	15	Kisielius, Laimis at NC State (11/15/07)
FG PCT (min 5 made)	.889 (8-9)	Stein, Peter vs Delaware (1/2/08)
	.778 (7-9)	Sumner, Danny vs James Madison (1/9/08)
3 PT FG MADE	6	Mann, Nathan at Drexel (1/23/08)
	5	Kisielius, Laimis vs Old Dominion (1/26/08)
3 PT FG ATTEMPTS	10	Kisielius, Laimis vs Old Dominion (1/26/08)
STITE ATTEMIST.	9	
		Mann, Nathan at Drexel (1/23/08)
	9	Schneider, David vs VMI (12/20/07)
	9	Kisielius, Laimis vs Houston Baptist (11/25/07)
	9	Mann, Nathan at Georgetown (11/10/07)
3-PT FG PCT (min 2 made)	1.000 (2-2)	Kisielius, Laimis vs Fairfield (12/31/07)
	.800 (4-5)	Sumner, Danny at Wagner (11/20/07)
FREE THROWS MADE	10	Schneider, David at Old Dominion (1/5/08)
	7	Schneider, David at Hampton (12/29/07)
FREE THROW ATT	12	Schneider, David at Old Dominion (1/5/08)
	9	Schneider, David vs James Madison (1/9/08)
FT PCT (min 3 made)	-	Schneider, David at Hampton (12/29/07)
		Schneider, David at NC State (11/15/07)
		Schneider, David vs Northeastern (1/16/08)
		Kisielius, Laimis at Georgia State (1/12/08)
		Darnell, Chris vs James Madison (1/9/08)
	1.000 (4-4)	Stein, Peter vs Fairfield (12/31/07)
	1.000 (4-4)	Schneider, David vs Montreat (12/22/07)
	1.000 (4-4)	Stratton, Chris vs VMI (12/20/07)
	1.000 (4-4)	Stratton, Chris vs Houston Baptist (11/25/07)
		Schneider, David vs Houston Baptist (11/25/07)
REBOUNDS	9	Stein, Peter at Drexel (1/23/08)
REDOURDSTITUTION	9	Kisielius, Laimis vs Towson (1/19/08)
	9	Darnell, Chris at Hampton (12/29/07)
		• • • • •
ACCICIC	9	Darnell, Chris vs Houston Baptist (11/25/07)
ASSISTS	7	Schneider, David at Richmond (11/28/07)
	7	Kisielius, Laimis at Wagner (11/20/07)
STEALS	4	Schneider, David at Old Dominion (1/5/08)
	4	Mann, Nathan at Hampton (12/29/07)
BLOCKED SHOTS	2	Stein, Peter vs Old Dominion (1/26/08)
	2	Darnell, Chris vs VMI (12/20/07)
	2	Darnell, Chris at Wagner (11/20/07)
TURNOVERS	7	Stein, Peter at Drexel (1/23/08)
	7	Mann, Nathan at Drexel (1/23/08)
	7	Mann, Nathan vs VMI (12/20/07)
FOULS	=	
FUULS	5	Stein, Peter vs Old Dominion (1/26/08)
	5	Stein, Peter vs James Madison (1/9/08)
	5	Stein, Peter at Hampton (12/29/07)
	5	Stein, Peter vs VMI (12/20/07)

5	Mann, Nathan at Wagner (11/20/07)
5	Darnell, Chris at Wagner (11/20/07)
5	Stein, Peter at NC State (11/15/07)
5	Hess, Steven at NC State (11/15/07)