

#### MBB CONTACT/ASSOCIATE SID: KRIS SEARS

#### 2007-08 W&M Men's BASKETBALL SCHEDULE

Ove	erall: 14-12	Home: 9-3	Away: 5-9	<b>CAA:</b> 10-6
NO	VEMBER			
6	ST. ANDR	EWS PRESBY	TERIAN (exh.)	W, 85-51
10	at No. 5/5	Georgetown ^	. ,	L, 53-68
15	at No. 21/2	2 N.C. State		L, 47-66
20	at Wagner			L, 81-88
25	HOUSTON	I BAPTIST		W, 79-70
28	at Richmor	nd		L, 55-58
DE	CEMBER			
5		Commonwealth	*	L, 57-71
7	at North Fl			W, 68-45
20	VIRGINIA	MILITARY INST	ITUTE	L, 72-83
22	MONTREA	T COLLEGE		W, 87-52
29	at Hampton	n		L, 63-70
31	FAIRFIEL	)		W, 71-50
JAN	IUARY			
2	DELAWAR	RE *		L, 51-58
5	at Old Don	ninion * CSN PL	US	W, 70-61
9	JAMES M	ADISON *		W, 69-66
12	at Georgia	State *		W, 60-58
16	NORTHEA			W, 55-53
19	TOWSON	* CSN-MA		W, 61-51
23	at Drexel *			W, 73-72 OT
26				L, 59-72
30	at James N	/ladison *		W, 70-67
FEE	BRUARY			
2		AINGTON *		W, 70-66
6	HOFSTRA			W, 74-62
9	at Northea			L, 42-51
13	at UNC Wi			L, 64-77
16	at Towson			L, 52-64
20	DREXEL *			W, 57-50
23		CHICAGO) ^		1 PM
27	at George	Mason * MASN		9 PM

#### MARCH

1	VIRGINIA COMMONWEALTH *	7 PM
7	CAA Tournament First Round (Richmond, Va.)	
8	CAA Tournament Quarterfinals (Richmond, Va.)	
9	CAA Tournament Semifinals (Richmond, Va.)	
10	CAA Tournament Final (Richmond, Va.)	
CSN- MASI	onial Athletic Association game MA - Comcast SportsNet Mid-Atlantic N - Mid-Atlantic Sports Network eilly ESPNU BracketBusters	

Home Games are in **BOLD CAPS** and played at Kaplan Arena

GAME #27   WILLIAMSBURG, VA.   KAPLAN ARENA				
William & Mary Tribe (14-12, 10-6 CAA)				
VS.				
Loyola (Chicago) Ramblers (10-16, 6-10 Horizon)				
SATURDAY   FEBRUARY 23, 2008   1:00 PM				

#### **W&M HOSTS HORIZON LEAGUE FOE LOYOLA**

The William and Mary men's basketball team will take a break from the conference slate to battle Horizon League foe Loyola (Chicago) in a Saturday matinee. Tip-off for the first-ever meeting between the two schools is slated for 1 p.m. at Kaplan Arena.

Both teams snapped three-game losing streaks in their last outings. The Tribe broke a three-game skid with a 57-50 victory over Drexel on Feb. 20. W&M used a stout defensive effort and a balanced scoring attack to tally its 10th CAA victory of the season. It marked only the second time in the school's 23-year history in the league that is has won double-digit games. Senior Nathan Mann led the W&M charge with 13 points, while senior Laimis Kisielius and sophomores David Schneider and Danny Sumner each added 12. Loyola notched a 68-61 win over Valparaiso on Feb. 20. Justin Cerasoli and Darrin Williams each scored 19 points in the Ramblers victory.

Fans can catch all the action between W&M and Loyola on the Tribe Radio Network with Jay Colley, Bill McDonald and Charlie Woollum on the call. The broadcast can also be heard over the Internet at TribeAthletics. com. Live stats will also be available at the home for W&M Athletics.

#### **STORY LINES**

- The meeting will be the first-ever between W&M and Loyola. It will also mark only the second time the Tribe has played a member of the Horizon League.

- Senior guard Nathan Mann is only 15 points shy of becoming the 30th player in W&M history to scored 1,000 career points.

#### **PROBABLE STARTING LINEUPS**

WIL	WILLIAM AND MARY TRIBE							
Pos.	No.	Name	Ht.	Wt.	CI./EI.	PPG	APG	RPG Other
G	2	David Schneider	6-3	175	So./So.	10.8	3.5	4.8 .853 FT%
G	11	Nathan Mann	6-2	190	Sr./Sr.	10.3	2.1	3.1 .420 3FG%
G	22	Danny Sumner	6-7	205	So./So.	9.8	0.9	3.2
F	13	Laimis Kisielius	6-8	225	Sr./Sr.	11.2	2.3	3.5
F	15	Peter Stein	6-9	235	Jr./Jr.	7.7	1.6	4.6 .519 FG%
Loyola-Chicago Ramblers								
Pos.	No.	Name	Ht.	Wt.	CI./EI.	PPG	APG	RPG Other
F	2	Tracy Robinson	6-7	190	Sr./Sr.	9.7	1.5	3.5
F	32	Andy Polka	6-7	240	So./So.	8.3	2.0	6.7
F	55	Darrin Williams	6-8	220	Sr./Jr.	4.3	0.2	2.6 .577 FG%
G	12	Aric Van Weelden	6-3	190	So./So.	1.5	0.6	1.3
G	25	J.R. Blount	6-1	180	Jr./Jr.	14.8	2.5	3.7 1.2 SPG



#### SCOUTING LOYOLA

Loyola University Chicago enters the game with the Tribe at 10-16 overall and sits in eighth in the Horizon League at 6-10. The Ramblers are only 2-10 this season on the road. Loyola snapped a three-game losing streak with a 68-61 victory over Valparaiso in its most recent contest on Feb. 20. Loyola has been playing some of its best basketball as of late. The three losses during the losing streak came by a combined 12 points with two of the contests on the road. Prior to that, the Ramblers had won three straight games, including a win over Horizon League third-place Cleveland State. The trip will be the Ramblers first-ever to the state of Virginia.

Loyola also tallied wins at Valparaiso and against Youngstown State during its three-game winning streak. Most recently, the Ramblers dropped a 60-55 decision to Illinois-Chicago, before falling at Wright State, 55-51, and Detroit, 56-53. In its victory over Valparaiso on Feb. 20, a trio of Ramblers scored in double digits led by 19 points from Darrin Williams and Justin Cerasoli. Loyola's leading scorer J.R. Blount added 16 to go along with four assists.

The Ramblers ranked among the Horizon League leaders in scoring defense, free throw shooing, rebounding margin and turnover margin. Loyola is one of the top teams in the nation when it comes to protecting the basketball. The Ramblers ranked 28th nationally only averaging 12.8 turnovers per game. On the flip side, Loyola ranks near the bottom the Horizon league in field goal percentage and 3-point field goal percentage. The Ramblers are only shooting 40.5 percent from the field and 26.6 percent from 3-point range on the year. Over the last five games, Loyola is only allowing opponents to score 57 points per game.

Blount tops the Ramblers and ranks fifth in the Horizon League in scoring at 14.8 points per game. Earlier this season, the junior guard scored his 1,000th career point and was a preseason second-team All-Horizon League choice. Leon Young and Jusitn Cerasoli are both averaging in double figures as well for the Ramblers. Despite missing nine games, Young is averaging 12.1 points and 5.7 rebounds per game. Cerasoli, who joined Loyola as a transfer from Mississippi at the semester break, averages 10.4 points per game and is the Ramblers' top 3-point threat at 33.9 percent. Tracy Robinson adds just under 10 points per game at 9.7 a contest for Loyola, while forward Andy Polka ranks sixth in the Horizon League averaging a team-best 6.7 rebounds per game.

#### **PICKING POCKETS**

Sophomore David Schneider has long been valued as one of the hardest working players in Colonial Athletic Association. Schneider not only ranks second on the Tribe squad in scoring and has one of the top assist-to-turnover ratios in league, but he is also becoming one of the Tribe's top defensive weapons in its various zone sets.

In the College's victory over Drexel, Schneider came up with a career-best six steals to help W&M to a season-best 13 swipes. The six steals were also the fourth-best single-game total in W&M history. He became the first Tribe player since Adam Hess in 2003-04 to register six steals in a game.

On the year, Schneider is averaging 1.9 steals per game, which ranks fourth in the CAA. The steals per game average is 10th W&M history and the third-best since 1986. His 49 steals on the year are the ninth most in school history and the second most since 1998. Randy Bracy has the highest total since 1986 with 57.

#### **BUILDING A WINNER**

Building a consistent winner at William and Mary was a charge of head coach Tony Shaver when he took over the reigns at the College five seasons ago. Those goals are starting to come to fruition as W&M won its 14th game of the season with its victory over Drexel on Feb. 20. It marked the second straight season that W&M has won 14 or more contests. The last time W&M tallied 14 or more wins in back-to-back seasons was during the 1983-84 and 1984-85 seasons.

The 14 wins this season marks the fourth time in the last 20 years that the College has collected at least 14 victories in a season. The 2007-08 version of Tribe hoops is the 27th in the 103-year history of W&M men's hoops that it has won 14 or more games.

#### **DOUBLE-DIGIT LEAGUE WINS**

The Tribe currently sits in fourth place in the league standings at 10-6. The 10 wins are the second-most for a W&M team since joining the CAA in 1982-83. Prior to the 1985-86 season, the league was known as the ECAC South. The Tribe won a programbest 13 league games in 1997-98.

#### **MEDIA INFORMATION**

WILLIAM AND MARY SPORTS INFORMATION Kris Sears, Assoc. Director (MBB Contact) Office: (757) 221-3368 Cell: (765) 860-1205 E-mail: kasear@wm.edu Fax: (757) 221-3412 Website: www.TribeAthletics.com

#### CAA TELEPHONIC PRESS CONFERENCES

Members of the media are invited to participate in the CAA weekly telephonic press conference series. The first call will occur on January 8 and run each Tuesday morning through March 4. CAA coaches will be available to answer questions beginning at 10:00 a.m. The phone number to take part in the call is 866-809-6768. Members of the media should contact Rob Washburn (804-754-1616 x19) at the CAA office with any questions. Comments from the call will also be available on the web at www.caasports. com on Tuesday afternoons.

10:00 am 10:10 am	Tom Pecora (Hofstra) Bill Coen (Northeastern)
10:10 am	Anthony Grant (VCU)
10:30 am	Blaine Taylor (Old Dominion)
10:40 am	Tony Shaver (W&M)
10:50 am	Benny Moss (UNCW)
11:00 am	Dean Keener (James Madison)
11:10 am	Jim Larranaga (George Mason)
11:20 am	Pat Kennedy (Towson)
11:30 am	Monte' Ross (Delaware)
11:40 am	Bruiser Flint (Drexel)
11:50 am	Rod Barnes (Georgia State)
Noon S	Selected CAA Women's Coaches

#### WILLIAM AND MARY RADIO NETWORK

Teaming up once again to call all the action of Tribe basketball over the airwaves will be Jay Colley, Charlie Woollum and Bill Mc-Donald.

The flagship stations for the radio network are WYTD, 92.3 FM, and WBACH, 107.9 FM. W&M games can be heard on all of the following stations:

WYTD (92.3 FM)	Williamsburg
WBACH (107.9 FM)	Williamsburg
WCLM (1450 AM)	Richmond
WBRG (1050 AM)	Lynchburg

Tribe basketball games can also be heard live via the Internet. Go to the W&M website: **www.TribeAthletics.com** and click on the "Live Audio" link for more information.

#### **ON THE INTERNET**

For complete coverage of all 23 of William and Mary's teams on the Internet, go to www.TribeAthletics.com. The official site of Tribe athletics features the most recent press releases, statistics and schedule information, as well as the latest basketball game notes and season updates.

#### VIA CELL PHONE

Fans can have final scores for all W&M sports sent as a text message to a cell phone. "eS-CORES" is a free service available from Stretch Internet, the Tribe's Internet broadcast partner. To sign up for this service, go to the W&M web site: **www.TribeAthletics. com** and click on the "eSCORES" link at the top of the page.

10



**OLA** 

**CHICAG** 

2

FEB

. 23

20

8

S

ILLIA

**IMSB** 

jurg,

S

1:00

3

### TALE OF THE TAPE

Series History Last Meeting		
Overall Stats	<b>W&amp;M</b>	Loyola
Points Per Game	63.8	61.7
Opp. Points Per Game	63.2	63.8
Scoring Differential	+0.4	-2.2
Field Goal Percentage	.421	.405
Opp. Field Goal Percentage	.415	.453
3-Point Percentage	.354	.266
Opp. 3-Point Percentage	.325	.374
Free Throw Percentage	.702	.733
Opp. Free Throw Percentage	e.691	.731
Rebounds Per Game	32.2	32.7
Off. Rebounds Per Game	10.1	12.1
Def. Rebounds Per Game	22.1	20.6
Opp. Rebounds Per Game	34.4	31.8
Opp. Off. Reb. Per Game	11.8	9.2
Opp. Def. Reb. Per Game	22.6	22.6
Rebound Differential	-2.2	+0.9
Assists Per Game	13.6	10.0
Opp. Assists Per Game	12.1	13.2
Turnovers per game	13.9	12.5
Opp. Turnovers per game	14.4	14.2
Blocks Per Game	2.1	2.9
Opp. Blocks Per Game	3.2	3.6
Steals Per Game	6.5	6.1
Opp. Steals Per Game	8.2	5.5
<b>CONFERENCE STATS</b>	<b>W&amp;M</b>	Loyola
Points Per Game	61.5	60.9
Opp. Points Per Game	62.4	63.2
Scoring Differential	-0.9	-2.4
Field Goal Percentage	.418	.404
Opp. Field Goal Percentage	.418	.451
3-Point Percentage	.363	.268
Opp. 3-Point Percentage	.342	.376
Free Throw Percentage	.722	.742
Opp. Free Throw Percentage	e.709	.741
Rebounds Per Game	29.4	32.5
Off. Rebounds Per Game	8.1	11.7
Def. Rebounds Per Game	21.3	20.8
Opp. Reb. Per Game	34.6	31.9
Opp. Off. Reb. Per Game	11.5	8.8
Opp. Def. Reb. Per Game	23.1	22.1
Rebound Differential	-5.2	+0.6
Assists Per Game	13.1	10.0
Opp. Assists Per Game	12.1	13.2
Turnovers per game	13.0	11.4
Opp. Turnovers per game	14.2	13.3
Block Shots Per Game	2.1	2.9
Opp. Block Shots Per Game	2.9	3.3
Steals Per Game	6.8	5.4
Opp. Steals Per Game	7.6	5.5

The 2007-08 version of Tribe basketball joined some elite company with its 10th league win against Drexel. In the program's 71-year affiliation with a conference, it marks only the eighth time a W&M team won 10 or more league games. It occurred six times as a member of the Southern Conference (1948-49 [10], 1949-50 [12], 1950-51 [13], 1951-52 [10], 1959-60 [10] and 1962-63 [10]) and only once as a member of the CAA (1997-98 [13]). W&M was a member of the Southern Conference from 1936-77, before joining the ECAC South from 1977-85. The Tribe was a charter member of the CAA and has been with the league since 1985.

#### HOME SWEET HOME

After a grueling three-game road trip, the Tribe returned home to snap a losing skid with a 57-50 win over Drexel on Feb. 20. Two of W&M's final three regular season games will be in the friendly confines of Kaplan Arena in Williamsburg. Up next, the College will host Loyola-Chicago on Feb. 23. After a road game at George Mason on Feb. 27, the Tribe will wrap up the regular-season slate with Senior Night on Saturday, March 1, against VCU.

W&M has enjoyed a home court advantage this season, racking up a 9-3 ledger at Kaplan Arena. In fact, the Tribe has won six of its last seven games at home. Over the last two seasons, W&M is 20-8 (.714) in Kaplan Arena. The 20 home victories are the most for the College over a two-year stretch since W&M won 21 combined in 1982-83 (11) and 1983-84 (10). The Tribe has a shot to win double-digit home games in back-to-back seasons for the first time in 23 years. The last time Tribe accomplished the feat it won 10 games at home during both the 1983-84 and 1984-85 campaigns.

#### LONGBALL RECORDS SET TO FALL

The Tribe has relied heavily on the 3-point shot during the 2007-08 campaign and in the process, has already bettered the school-record mark for 3-pointers made in a season. W&M topped the record of 200 set last season and currently has drilled 206 3-point field goals this season. More impressive than bettering the mark was the fact that the Tribe did it in five less games and 57 fewer attempts than a season ago.

The College is also on pace to shatter the high water mark for treys attempted in a season as well. Last season, W&M attempted 624 3-pointers, but at its currently pace of 22.4 3-pointers per game, W&M is set to attempt a record 650 from long range during the regular season. The Tribe's 582 attempts from 3-point range already rank as the second highest total in school history.

This season, W&M is knocking down just under eight 3-pointers a game, which tops the CAA and ranked 52nd nationally as of Feb. 17. W&M is hitting at a high rate from long range, shooting 35.4 percent. The percentage is the highest for the College since 1996. During that campaign, W&M shot 36.8 percent from 3-point range. The Tribe's per game average of 7.92 would also establish a new school record and is nearly one 3-pointer per game better than the previous mark of 6.93 set in 1998.

#### MANN IN THE RECORD BOOKS

Heading into his senior campaign, Nathan Mann had already established himself as one of the best 3-point shooters in W&M history. The Overland Park, Kan., native is enjoying perhaps his best season as a senior and in the process is not far from pushing himself atop many of the College's 3-point records.

Mann has connected on 66 long balls this season and is averaging 2.54 treys per game. The 66 3-point field goals rank as the third highest single-season total in school history, while the 2.54 treys per game is the second-best in the program's annals. Mann needs only nine treys to equal the single-season record of 75 threes by Greg Burzell in 1988. Mann's 42 percent shooting from 3-point range this season is the fourth-best in school history and ranks as the best for a Tribe senior in school history. The prevouis best for a W&M senior was 39.6 percent from Thomas Roberts in 1992-93.

For his career, Mann currently sits at 208 made 3-point field goals on 569 chances. Both those numbers are the second-most in school history and quickly closing in on the Tribe's all-time records. The school record for 3-pointers made and attempted is held by Matt Verkey (1993-96), who was 218-of-583 for his Tribe career. Mann trails Verkey by 10 made 3-pointers and 14 attempted. The senior tri-captain also ranks sixth in career 3-point field goal percentage at 36.6 percent and fifth in 3-pointers made per game at 1.84.



1:00

S

ĒB

LOYOLA (CHICAGO)

S.

## 2007-08 W&M MEN'S BASKETBALL GAMES NOT

#### **REACHING THE 1,000-POINT MARK**

Senior guard Nathan Mann is within 15 points of joining fellow classmate Laimis Kisielius in the 1,000-point club. Kisielius became the 29th member of the Tribe's 1,000-point club when he connected on a 3-pointer at the end of the half in the Tribe's 70-67 win over James Madison on Jan. 30.

Mann could become the 30th member of the exclusive club in the 103-year history of Tribe basketball. Mann has 985 career points and will only need to average five points per game over the rest of the regular season to reach the mark. At his current pace of 10.3 points per game, Mann would reach the mark at George Mason on Feb. 27.

Once Mann reaches the milestone, the duo would become only the third pair in history to score their 1,000th career points in the same season. Matt Courage and John Lowenhaupt both scored their 1,000th career points in 1977, while Matt Verkey and Carl Parker reached the mark in 1996. Kisielius and Mann would be the first to do it in the same season after spending their entire careers together. Two other duos, Bev Vaughan and Jeff Cohen (1958-61) as well as Kevin Richardson and Keith Cieplicki (1982-85), played their entire careers together, but scored their 1.000th career points in separate seasons.

Kisielius currently sits at 1,050 points in his career and ranks 26th in the program's annals. The Vilnius, Lithuania native is leading the Tribe in scoring at 11.2 points per game over his senior campaign.

#### FREE THROWS VALUABLE TO SUCCESS

Free throw shooting has proven to be another key ingredient in the Tribe's winning recipe this season. As the season has progressed the Tribe has gotten better from the charity stripe both in percentage and frequency of attempts. Getting to the foul line has been a valuable commodity for the Green and Gold as W&M is 11-1 this season when connecting on more free throws than its opponent.

WILLIAMSBURG. The Tribe is 8-2 this season when shooting 20 or more free throws in a game and 23-11 over the last three seasons when pulling the trick. It is just as important for the Tribe to 2008 connect on its free throw opportunities. W&M is 8-1 this season when making more than 15 free throws in a game. Over the last two seasons, the College has posted a 14-5 mark when connecting on 15 or more free throws.

23, The Tribe's record jumps to 11-2 over the last three seasons when hitting on 20-plus free throw attempts, including a perfect 4-0 this season. W&M connected on 22-of-30 and 20-of-30 in back-to-back wins at Old Dominion (Jan. 5) and against James Madison (Jan. 9) this season. The College connected on 20-of-28 from the charity stripe in the second battled against the Dukes. Most recently, the College shot 87 percent on 20-of-23 in its victory over Drexel.

W&M has increased its free throw percentage throughout the 2007-08 season. Over the last 14 games, the Tribe has connected on 73.3 percent (178-of-243). The Green and Gold is shooting nearly three percentage points better from the foul line in victory. W&M hits at a 71.5 percent (198-of-277) clip in wins compared to just 67.9 percent (106-of-156) when it loses. W&M is 9-6 this season when shooting 70 percent or better from the charity stripe.

#### SENIORS VITAL TO SUCCESS

Experience has always been valued an important factor in success of college teams. and that statement rings true in the Tribe basketball program as well. Senior captains Laimis Kisielius and Nathan Mann were part of head coach Tony Shaver's first recruiting class at the College along with Kyle Carrabine and fellow captain Chris Stratton. Kisielius and Mann have both been starters throughout their four years in Williamsburg, and the 2007-08 version of W&M basketball relies heavily on their senior leadership.

The success of the Tribe hangs in the production of both Kisielius and Mann in numerous ways, but none more evident than their offensive contributions. Mann has led the Tribe in scoring on a team-best eight occasions, while Kisielius in second in the category at seven times. The duo has led W&M in scoring during 10 of the team's 14 wins this season, including eight of its last nine victories. Comparing the pair's numbers between wins and losses, Mann and Kisielius shoot 43.4 percent from the floor and 46.4 percent from 3-point range, while averaging a combined 24.9 points per game in W&M victories. In Green and Gold setbacks, the duo's numbers drop to 33 percent from the field, 30 percent from 3point range and 17.5 points per game.

#### TRIBE TRENDS

	NDJ	
Ву Молтн	06-07	Shaver Era
In November In December In January In February In March	1-4 3-3 7-2 3-3 0-0	10-13
RECORD IN Decided by 5 pts or less Decided by 5-10 pts Decided by 11 or more pts At night (After 6 p.m.) During the day Decided in OT Televised	6-1 4-4 4-7 9-9 5-3 1-0 2-2	15-16 18-36 25-50 41-60 10-26 3-4 3-13
Scoring Less than 60 points 60-69 points 70-79 points 80-89 points 90-99 points 100 or more points	2-8 4-2 7-1 1-1 0-0 0-0	5-41 14-31 15-13 13-3 5-1 0-0
ALLOWING Less than 60 points 60-69 points 70-79 points 80-89 points 90-99 points 100 or more points	7-3 5-3 2-4 0-2 0-0 0-0	
RECORD WHEN Leading at the half Trailing at the half Tied at the half Lead with 5 min. left Trailing with 5 min. left Tied with 5 min. left Three in double digits Four in double digits Five in double digits	6-1 7-11 1-0 3-11 1-1 8-5 4-1 1-0	34-12 15-73 2-3 45-8 5-79 2-2 22-29 15-9 4-0
SHOOTING FROM THE FIELD 50 percent or better between 40 and 50% Less than 40% Opp. shooting 50% Opp. shoots 40-50% Opp. shoots less than 40% Better than opponent Worse than opponent Hits 8 or more 3-pt. FGs More 3-pt. FG than opp. Shoots 50% from 3-pt. FGs	4-0 7-4 3-8 0-4 6-7 8-1 11-2 3-10 8-6 11-3 3-0	
SHOOTING FROM THE FREE THRO Makes More Than Opp. Makes Less than Opp. Shoots 70% or better Opp. Shoots 70% or better	о <b>w Line</b> . 11-1 3-11 9-6 7-6	43-29 8-55 30-42 18-45
<b>REBOUNDING</b> Outrebounding opp. Outrebounded by opp. Wins Offensive glass Loses Offensive glass Wins Defensive glass Loses Defensive glass	5-5 8-7 3-7 11-4 10-2 4-9	32-35 16-48 19-51 31-36 45-27 7-52
<b>TURNOVERS</b> Fewer Turnovers than opp. More Turnovers than opp. 10 or fewer turnovers more than 10 turnovers	9-4 4-5 4-2 10-10	26-23 22-57 7-7 45-82



2

**LOYOLA (CHICAGO)** 

FEB.

.23

, 2008

WILLIAMSBURG,

5

1:00

PM

5

#### SCORING BREAKDOWN

CLASS	<b>Р</b> тs	Рст.
Freshmen	96	5.8
Sophomore	585	35.2
Junior	354	21.3
Senior	625	37.7
Starters Bench	<b>Р</b> тs 1240 420	<b>Р</b> ст. 74.7 25.3
Points in the Paint	<b>Ртs</b>	<b>APG</b>
W&M	590	22.7
Opponents	555	21.3
POINTS OFF TURNOVERS	<b>Ртs</b>	<b>APG</b>
W&M	369	14.2
Opponents	356	13.7
Bench Scoring	<b>Р</b> тs	<b>APG</b>
W&M	420	16.2
Opponents	335	12.9
FT% Last 5 minutes + OT	<b>FTM-A</b>	<b>Рст.</b>
W&M	101-141	.716
Opponents	96-141	.681
FG% Last 5 minutes + OT	<b>FGM-A</b>	<b>Рст.</b>
W&M	88-185	.476
Opponents	75-166	.452
<b>3FG% Last 5 minutes + OT</b>	<b>3FGM-A</b>	Рст.
W&M	29-84	.345
Opponents	18-63	.286

#### LEADING SCORERS

8 - Nathan Mann (13 at UR, 12 at UNF, 18 vs. JMU, 11 at GSU, 19 at JMU, 22 vs. HU, 12 at NU, 13 vs. DU)

7 - Laimis Kisielius (16 at Georgetown, 12 at NC State, 19 vs. HBU, 17 vs. TU, 20 at DU, 26 vs. ODU, 15 vs. UNCW), David Schneider (18 at Wagner, 19 vs. HBU, 15 at VCU, 16 vs. VMI, 14 at HU, 24 at ODU, 13 at TU)

6 - **Danny Sumner** (18 at Wagner, 12 at UNF, 16 vs. Montreat, 14 at HU, 13 vs. FFD, 14 at UNCW)

2 - Chris Darnell (16 vs. Montreat, 12 vs. NU) 1 - Peter Stein (23 vs. UD), John Sexton (15 vs. UNCW)

#### LEADING REBOUNDERS

9 - Peter Stein (4 at Wagner, 7 at UNF, 5 vs. FFD, 8 vs. UD, 6 vs. JMU, 9 at DU, 6 vs. ODU, 5 vs. UNCW, 11 at NU)

6 - Nathan Mann (7 at Georgetown, 6 vs. VMI, 5 vs. FFD, 8 at ODU, 4 vs. NU, 5 vs. HU), David Schneider (7 at Georgetown, 6 at NC State, 7 at GSU, 5 vs. UNCW, 7 at UNCW, 6 at TU)

3 - Danny Sumner (4 at Wagner, 6 at VCU, 6 at JMU)

2 - Chris Darnell (9 vs. HBU, 9 at HU), Laimis Kisielius (9 vs. TU, 7 vs. DU)

1 - Chris Stratton (7 at UR), Marcus Kitts (7 vs. Montreat)

#### LEADING ASSISTS

16 - **David Schneider** (4 at Georgetown, 7 at UR, 4 at VCU, 4 at UNF, 4 vs. VMI, 5 vs. Montreat, 4 at HU, 5 vs. FFD, 2 vs. UD, 3 at ODU, 3 at GSU, 2 vs. TU, 6 vs. ODU, 6 vs. UNCW, 3 at NU, 6 at UNCW)

6 - Nathan Mann (2 at NC State, 2 vs. UD, 3 at GSU, 4 vs. NU, 2 vs. TU, 2 vs. DU)

5 - Chris Darnell (2 at NC State, 4 vs. VMI, 2 vs. UD, 3 vs. JMU, 4 at JMU), Laimis Kisielius (7 at Wagner, 5 vs. HBU, 2 vs. TU, 7 vs. HU, 4 at TU) 3 - Peter Stein (2 vs. TU, 4 at DU, 4 at TU)

1 - Chris Stratton (2 vs. TU)

#### YOUTHFUL DEVELOPMENT

The 2007-08 version of Tribe basketball is the deepest and most experienced group that fifth-year head coach Tony Shaver has enjoyed during his tenure. While the Tribe freshman class came in as one of the most heralded under Shaver, the group found it challenging to get time on the court in the early part of their rookie seasons. Despite the slow start, freshmen John Sexton and Marcus Kitts continued to develop under the Tribe coaching staff, and toward the latter part of the 2007-08 campaign, the pair is making an impact.

Sexton leads the Tribe rookies in games played (23) and is averaging 10.7 minutes per contest. He is one of the Tribe's top threats from long range, shooting 42.9 percent from 3-point range. He is averaging 2.5 points per game this season and earlier in the month of February, he erupted for a career-best 15 points in a 70-66 victory over UNC Wilmington in Williamsburg. For his efforts, Sexton garnered CAA Rookie of the Week honors on Feb. 4.

Kitts has only appeared in 11 games for the Tribe, but the Holly Springs, N.C., native has stepped right into the rotation over the last few weeks. Over the last three games, Kitts is averaging six points and 2.7 rebounds off the bench for the College. Kitts turned in an eight-point, five-rebound performance, ranking second in both categories against Towson.

#### ON THE BOARDS

Junior forward Peter Stein became the first W&M player in two years to pull down double-digit rebounds with his career-high 11 at Northeastern on Feb. 9. Ironically enough, the last Tribe player to pull down 10-plus rebounds was Corey Cofield, who had 11 boards at Northeastern on Feb. 2, 2006. The 11 rebounds by Stein bettered his career-high of nine set earlier this season at Drexel. The Houston, Texas native currently ranks second on the Tribe in rebounding at 4.6 per game. He has topped the College on the glass in team-high nine games this season. He is averaging 4.9 rebounds per game in CAA play.

#### **PROTECTING THE LEATHER**

The Tribe has done a remarkable job of protecting the basketball recently, turning the ball over only 10.2 times per game over the last five contest. The Tribe totaled a minuscule 13 turnovers in games against UNCW on Feb. 2 and Hofstra on Feb. 6. W&M turned the ball over five times in the victory over UNCW, before limiting itself to just eight turnovers against Hofstra. It marked the first time since the 2002-03 season that the Tribe turned the ball over fewer than eight times in back-to-back games. In its second game against UNCW on Feb. 13, the College again only committed five turnovers.

The last time W&M had back-to-back games of fewer than eight turnovers was Feb. 8 and Feb. 12, 2003. The College turned the ball over eight times in a 79-69 victory at Hofstra, before registering only six miscues at Towson in a 59-52 win. The five-turnover performance against UNC Wilmington was the best for the College under head coach Tony Shaver and the lowest number since it had four at James Madison on Jan. 29, 2003.

Equally as important has been W&M's ability to force turnovers and turn them into points. The Tribe forced 16 UNCW turnovers on Feb. 2 and held a 24-6 advantage in points off turnovers. In its most recent win over Hofstra, the Green and Gold forced 18 Pride turnovers and turned it into a 19-6 advantage on points off turnovers. In fact, the Tribe is 9-2 this season when holding the advantage in the points off turnovers category.

W&M's ability to limit its turnovers has been a telling stat to the Tribe's success. In victories, the Tribe is only turning the ball over 13.4 times compared to 14.5 in losses. The Tribe has a positive turnovers margin of 2.1 in victories compared to a -1.2 turnover margin in losses.

#### FINDING THE OPEN MAN

The Tribe understands the importance of the extra pass, and the College's offensive scheme relies heavily on reading teammates, while making intelligent passes. W&M has ranked among the CAA leaders in assists for most of the season and currently is fifth averaging 13.6 helpers per game. In back-to-back victories over UNCW on Feb. 2 and Hofstra on Feb. 6, W&M dished out 20-plus assists in each game.

The back-to-back 20-plus assist effort marks the first time it has happened since head coach Tony Shaver's first season at the helm. During the 2003-04 campaign, W&M had three straight 20-plus assist performances against Hofstra (20) on Jan. 24, 2004, Old Dominion (22) on Jan. 26, 2004 and James Madison (20) on Jan. 28, 2004. Against



1:00

WILLIAMSBURG.

2008

23.

EB.

S.

b

### 2007-08 W&M MEN'S BASKETBALL GAMES NOTES

UNCW on Feb. 2, the Tribe dished out 20 assists, before handing out 21 dimes in the victory over Hofstra on Feb. 6. The 20-assist contests were the 12th and 13th times under Shaver that the Tribe accomplished the feat. The Tribe is 10-3 in those contests.

More impressive than the Tribe's back-to-back assist efforts is that the 41 total assists came on 50 made field attempts. In the win over UNCW, sophomore David Schneider handed out six assists to lead the Tribe. Senior Laimis Kisielius led the Tribe with a careerhigh seven assists against Hofstra, while Schneider dropped six dimes for the second straight game.

#### **BALANCED SCORING**

While the Tribe is enjoying success during the 2007-08 season, the College has done so without a marquee scorer further promoting the team dynamic behind the Green and Gold's impressive play. No W&M player ranks among the top 20 in the CAA in scoring, but three players currently average in double figures with another not far behind.

Senior Laimis Kisielius leads the Tribe in scoring at 11.2 points per game followed by sophomore David Schneider at 10.8 and senior Nathan Mann at 10.3 points per game. The trio of double digit scorers marks the first time since head coach Tony Shaver's first season that three Tribe players have averaged in double figures. During the 2003-04 season Adam Hess (20.3), Corey Cofield (13.2) and Zeb Cope (12.0) averaged in double digits.

Sophomore Danny Sumner is the Tribe's fourth leading scorer at 9.8 points per game just shy of the double-digit barrier. The last time four W&M players averaged in double digits was during the 1995-96 campaign. During that season, Carl Parker led the way at 15.2 followed Bobby Fitzgibbons (12.3), David Cully (11.5) and Matt Verkey (10.9).

#### **ANOTHER SEASON OF FIRSTS**

Last season, the Tribe enjoyed a historic and memorable season achieving numerous milestones that had not been seen in Williamsburg in some time. While the 2007-08 version of W&M hoops got off to a slow start, it has not derailed the number of benchmarks from coming to fruition as the Green and Gold have caught fire recently. Here is a look at some of the firsts in recent Tribe history:

- The Tribe won its first-ever game in the Ted Constant Center against Old Dominion on Jan. 5. The 70-61 triumph was the first for W&M in Norfolk since the 1997-98 season.

- With its overtime victory over Drexel, the Tribe not only picked up its first win over the LOYOLA (CHICAGO) Dragons in Philadelphia, but the program's first-ever win as a whole in the City of Brotherly Love. It was also the first W&M win in the state of Pennsylvania since the 1985-86 season.

- W&M had a six-game CAA winning streak from Jan. 5 through Jan. 23. It marked only the third such winning streak in Tribe history and the first since the 1997-98 campaign.

- The Tribe's victory at Drexel in overtime was the first W&M victory on the road in overtime since downing George Mason in Fairfax, Va., on Feb. 16, 1998.

- W&M had its first conference winning streak of six games since the 1997-98 season. It was the third longest streak in league play since the Tribe joined the CAA.

- The College has won four straight road games for the first time since the 1994-95 campaign. All four road wins came in CAA play, which marks only the second time since the Tribe joined the CAA that the feat has occurred.

- W&M tallied its first victory over Hofstra under head coach Tony Shaver with its 74-62 win on Feb. 6.

- For only the second time since joining the CAA and the eighth time in the College's 71year history of being affliated with a conference, the Tribe registered double-digit victories with is 10th CAA win over Drexel, 57-50, on Feb. 20.

#### **GENERAL INFO**

NAME The Location	College of William & Mary Williamsburg, Va.
FOUNDED 1693 (	2nd oldest college in U.S.)
UNDERGRADUATE E	
NICKNAME	Tribe
COLORS	Green, Gold and Silver
ARENA (CAPACITY)	Kaplan Arena
at Wil	liam and Mary Hall (8,600)
	NCAA Division I
CONFERENCE C	olonial Athletic Association
INTERIM PRESIDENT	W. Taylor Reveley
CHANCELLOR	Sandra Day O'Connor
Alma Mater	Stanford, 1950
DIRECTOR OF ATHL	ETICS Terry Driscoll
Alma Mater	Boston College, 1969
SR. Assoc. AD/S	WA Barbara Blosser
Alma Mater	Ohio State, 1975
TICKET OFFICE PHO	ONE (757) 221-3340

#### MEN'S HOOPS INFO

Head Coach Alma Mater	North C	Tony Shaver arolina, 1976		
RECORD AT W&M		ifth Season)		
CAREER RECORD	410-210 (2	2nd Season)		
ASSISTANT COACHES	5			
Dee Vick	(Hampden-S	ydney, 1994)		
Antwon Jacksor	(Pikeville C	ollege, 1993)		
Ben Wilkins (No	orth Carolina	State, 2001)		
DIRECTOR OF BASKETBALL OPERATIONS				
Jamie Smith (North Carolina, 2006)				
2006-07 Record		15-15		
CONFERENCE RECOR	D/FINISH	8-10/T7th		
CAA TOURNAMENT	Record	0-1 (.000)		
STARTERS RETURNIN	g/Losт	4/1		
LETTERWINNERS RET	URNING/LOST	11/2		
FIRST YEAR OF BASI	KETBALL	1905-06		
ALL-TIME RECORD	1062	2-1215 (.467)		

#### W&M INDIVIDUAL SUPERLATIVES

	07-08	CAREER
DOUBLE-DIGIT SCORING GAM	ES	
Laimis Kisielius	16	54
Nathan Mann	15	48
David Schneider	15	24
Danny Sumner	15	16
Peter Stein	6	13
Alex Smith	1	7
Chris Darnell	5	5
Kyle Carrabine	0	1
Chris Stratton	1	1
John Sexton	1	1
20-POINT GAMES		
Laimis Kisielius	2	6
Nathan Mann	1	5
David Schneider	1	1
Peter Stein	1	1
10-REBOUND GAMES		
Peter Stein	1	1
5-Assist Games		
David Schneider	7	12
Laimis Kisielius	3	7
Nathan Mann	0	5
DOUBLE-DOUBLES		

None



		SAGARIN
Теам	RPI.com #	RATINGS *
William & Mary	164	178
Georgetown	8	10
N.C. State	60	83
Wagner	115	168
Houston Baptist	-	-
Richmond	102	139
VCU	65	61
North Florida	339	340
VMI	257	262
Montreat	-	-
Hampton	144	176
Fairfield	184	188
Delaware	181	190
Old Dominion	137	121
James Madison	205	217
Georgia State	287	270
Northeastern	169	169
Towson	243	241
Drexel	218	218
UNC Wilmington	140	153
Hofstra	246	230
Loyola (Chicago)	248	194
George Mason	64	86

-		07-08
Теам	RATING *	Record '
William & Mary	199	14-12
Georgetown	10	21-4
N.C. State	91	15-11
Wagner	233	19-6
Houston Baptist	-	13-15
Richmond	133	14-10
VCU	82	20-6
North Florida	335	2-23
VMI	262	14-12
Montreat	-	11-17
Hampton	234	15-9
Fairfield	204	12-14
Delaware	211	11-15
Old Dominion	118	15-13
James Madison	244	11-15
Georgia State	258	7-19
Northeastern	154	12-14
Towson	256	10-16
Drexel	254	11-17
UNC Wilmington	168	18-10
Hofstra	214	10-16
Loyola (Chicago)	188	10-16
George Mason	85	19-8

\* as of Feb. 22 # at of Feb. 17

#### **ROAD WARRIORS**

After a difficult early season schedule that included six of its first seven games on the road, W&M is starting to find success away from the friendly confines of Kaplan Arena. The Tribe has won four road games in CAA play for the second straight season. Earlier this season, the College won four straight road contests, the second-longest single season road winning streak in school history. It marked the 11th time W&M won four straight road games, and the first since the 1994-95 season. The single-season school mark is five set during the 1941-42 season.

The four straight road conference win streak tied for the longest since the school joined the CAA. W&M also won four straight league road games in 1982-83 when the conference was known as the ECAC South. The Bruce Parkhill-led squad was a perfect 9-0 in league play and won all four its road games on the way to the school's only postseason appearance in the NIT.

It marked only the fourth time in the College's 71 years of being affiliated with a conference that it has won four or more straight league games on the road. Over the last two seasons, the Tribe has been road warriors in league play, winning a combined eight games away from Williamsburg.

#### MANN ON A MISSION

Senior guard Nathan Mann has been one of the driving forces behind the Tribe's recent success. Over the last 16 games, Mann is the College's leading scorer at 11.9 points per game. In fact, he has lifted his season scoring average to a career-best 10.3 per game. The Overland Park, Kan., native has led the Tribe in scoring on seven occasions, including a game and season-high 22 points in the College's victory over Hofstra on Feb. 6.

More impressive than his scoring has been Mann's ability to shoot the ball from long range. Over the last 16 games, Mann is shooting 46.2 percent (48-of-104) from 3-point range, lifting his season average to 42 percent, which ranks fifth in the CAA. It is also the 44th-best 3-point shooting percentage in the country (as of Feb. 17), while his 2.54 treys per game is ranked 96th nationally (as of Feb. 17).

Mann drilled a career-high six against Drexel, before hitting five against both James Madison and Hofstra. In the Tribe's overtime victory at Drexel, Mann became just the sixth player in W&M history to hit at least six 3-pointers in a game. It marked the 15th such occasion in school history and was also a career-high for the Overland Park, Kan., native. The last time a Tribe player connected on six triples was Nick D'Antoni at JMU in 2004.

#### SEXTON GARNERS LEAGUE ROOKIE HONOR

Tribe freshman guard John Sexton was named CAA Rookie of the Week on Feb. 4. It marks the second straight week a W&M player has been honored by the league after senior Laimis Kisielius was the conference player of the week on Jan. 28. Sexton is the first Tribe rookie to garner the honor since sophomore David Schneider won the accolade on a pair of occasions last season.

Sexton enjoyed a breakout performance in helping the College to a 70-66 win over UNC Wilmington on Feb. 2. The Myrtle, Miss., native tallied 15 points and shared teamhigh scoring honors with Kisielius. Sexton was 4-of-6 from the field and 3-of-5 from 3-point range to go along with a 4-of-6 effort from the free throw line. He also had a rebound and an assist to in a career-high 18 minutes of play.

The 6-3 sharp shooter led all scorers with 10 points in the opening half, but none bigger than the final five. Over the closing 1:20 of the first half, Sexton drilled a 3-pointer and then scored on a driving lay-up with three seconds left to close the W&M deficit from seven to two, 32-30, heading into the locker room. He came up with another big five points in the second half, during the College's 16-2 run that turned a seven-point deficit into a sevenpoint lead with six minutes remaining. With the Tribe down six, Sexton scored five straight points on a 3-pointer and a pair of free throws to close the gap to 50-49.

For the week, Sexton averaged 10.5 points per game and shot 71.4 percent (5-of-7) from 3-point range. He was a perfect 2-of-2 from long range in the win at James Madison. His deep 3-pointer from the right side midway through the second half extended the W&M lead to six, 44-38, against the Dukes.

#### **BOMBS AWAY**

W&M has proven that opposing defenses need to be well aware of the Tribe's ability to shot the basketball from 3-point range. The Tribe connected on double-digit 3-pointers in five straight games prior to its loss to Northeastern, bringing its season total of double figure trey games to eight. Both the five consecutive games and the eight in a season are the most in W&M history.



23.

VS. LOYOLA (CHICAGO) | FEB.

VCU

8

### 2007-08 W&M MEN'S BASKETBALL GAMES NOTES

The Tribe started its most recent streak with 14 treys at Drexel (Jan. 23), before hitting 10 against both Old Dominion (Jan. 26) and at James Madison (Jan. 30). The Tribe hit 13 treys on a school-record 39 attempts against UNC Wilmington, and followed that with 11 triples against Hofstra on Feb. 6. The College drilled double-digit threes in back-to-back games earlier this season with 14 at Wagner on Nov. 20 and 10 against Houston Baptist on Nov. 25. W&M also drilled 12 3-pointers in the victory over Fairfield on Dec. 31. The Tribe has connected on 10 or more 3-point field goals in a game on 17 occasions under head coach Tony Shaver and is 11-6 in those contests.

Prior to the back-to-back double-digit 3-point efforts this season, W&M had only connected on 10 or more trevs in back-to-back games on four occasions in school history. The last time W&M did it before this season was against Liberty (14) on Nov. 23 and at Radford (11) on Nov. 24 during the 2003-04 season. W&M also accomplished the feat in 1998-99 (10 vs. UNCW [1/7/99] and 10 at American [1/13/99]), 1996-97 (10 vs. George Mason [2/15/97] and 12 at James Madison [2/19/97]) and 1995-96 (10 at ODU [2/21/96] and 10 vs. George Mason [2/26/96]) campaigns.

1:00 The previous record for double-digit 3-point efforts in a season was four. W&M pulled the trick during the 2003-04, 1995-96, 1993-94 and 1992-93 seasons. Ś

#### **BOMBS AWAY PART 2**

WILLIAMSBURG, The Tribe has been the most lethal 3-point shooting team in the CAA this season. W&M leads the league in 3-pointers made per game, knocking down 7.92 treys per contest. That average also ranks 52nd nationally as of Feb. 17. The 7.92 3-pointers per game would establish a program mark, bettering the mark to 6.93 set in 1998.

Each of the College's 14 3-point efforts this season against Wagner and Drexel tied for the third most in school history behind only the school-record marks of 16 hit against George Mason (1/24/96) and vs. UNC Greensboro (12/21/93). The College's 10 trevs in the second-half against Wagner were also the third most triples in a single half in school history. 2008

W&M has shot over 50 percent from 3-point range on three occasions this season. The College was a season-best 66.7 percent from downtown at James Madison, hitting on 10 of its 15 attempts. It was the highest percentage the Tribe has shot from 3-point range since hitting on 75 percent (6-of-8) from long range against Old Dominion on Feb. 17. 2001.

#### **STARTERS-BENCH COMPARISON**

	TOTAL	POINTS	REBOUNDS
OPPONENT	POINTS-REBOUNDS	STARTERS-BENCH	STARTERS-BENCH
at Georgetown	53-30	43-10	25-5
at N.C. State	47-33	42-5	24-6
at Wagner	81-25	57-24	16-6
Houston Baptist	79-35	52-17	20-11
at Richmond	55-38	37-18	20-15
at VCU	57-34	35-22	17-11
at North Florida	68-42	40-28	20-16
VMI	72-35	56-26	21-11
Montreat	87-48	33-54	12-33
at Hampton	63-45	43-20	25-16
Fairfield	71-36	48-23	21-13
Delaware	51-34	43-8	19-12
at Old Dominion	70-31	64-6	20-8
James Madison	69-25	63-6	20-3
at Georgia State	60-29	35-25	15-12
Northeastern	55-25	37-18	13-8
Towson	61-34	52-9	26-7
at Drexel	73-30	65-8	21-8
Old Dominion	59-24	54-5	13-7
at James Madison	70-28	56-14	17-8
UNC Wilmington	70-27	53-17	17-8
Hofstra	74-24	62-12	16-5
at Northeastern	42-32	36-6	20-9
at UNCW	64-29	46-18	22-5
at Towson	52-33	37-15	23-8
Drexel	57-32	51-6	22-8
Loyola (Chicago)			
at George Mason			

#### **CAA**

	CAA		Overall	
	W-L	Pct.	W-L Pct.	
VCU	13-3	.813	20-6 .769	
George Mason	11-5	.688	19-8 .704	
UNC Wilmington	11-5	.688	18-10 .643	
William and Mary	10-6	.625	14-12 .538	
Old Dominion	10-6	.625	15-13 .536	
Northeastern	8-8	.500	12-14 .462	
Delaware	8-8	.500	11-15 .423	
Hofstra	7-9	.400	10-16 .385	
Towson	6-10	.400	10-16 .385	
James Madison	4-12	.250	11-15 .423	
Drexel	4-12	.250	11-17 .393	
Georgia State	4-12	.250	7-19 .269	

#### Feb. 13

- UNCW 77. W&M 64
- Northeastern 62, Hofstra 53
- Delaware 51, Georgia State 48 VCU 75. James Madison 56
- George Mason 85, Towson 73

Feb. 14

Old Dominion 75, Drexel 71 (20T)

#### Feb. 16

- Hofstra 86, James Madison 85
- Drexel 62. Delaware 60
- · Georgia State 57, Northeastern 55
- Towson 64, W&M 52
- UNCW 75, George Mason 73
- Old Dominion 67, VCU 66

#### Feb. 20

- W&M 57, Drexel 50
- Old Dominion 72, James Madison 52
- · Hofstra 81, Towson 67
- VCU 66, Northeastern 62
- UNCW 77, Georgia State 72
- George Mason 70, Delaware 58

#### Feb. 23

reu. 23	
VCU at Akron	11 AM
Loyola-Chicago at W&M	1 PM
George Mason at Ohio	1 PM
Morehead State at James Madisor	n 2 PM
Hofstra at Iona	2 PM
Fairfield at Drexel	4 PM
Northeastern at Holy Cross	4 PM
High Point at Towson	4 PM
Vermont at UNCW	7 PM
Bucknell at Old Dominion	7 PM
Delaware at Toledo	7 PM
Georgia State at Jacksonville State	e 8 PM
Feb. 27 • Hofstra at Delaware • Towson at Georgia State • Northeastern at Old Dominion • UNCW at VCU • James Madison at Drexel • W&M at George Mason	7 PM 7:30 PM 7 PM 7 PM 7:30 PM 9 PM
March 1 • Drexel at Hofstra • Georgia State at James Madison • George Mason at Northeastern • Old Dominion at UNCW	2 PM 4 PM
<ul> <li>Delaware at Towson</li> <li>VCU at W&amp;M</li> </ul>	4 PM 7 PM
	7 1 101



**IS. LOYOLA (CHICAGO)** 

FB

. 23, 2008 | WILLIAMSBURG, VA.

1:00 PN

#### **NATIONAL POLLS**

ESPN/USA TODAY COAC	HES POL	∟ <b>(2/18</b> /	08)
1. Memphis (31)	25-0	775	<i>.</i> 1
2. Tennessee	23-2	724	4
<ol><li>North Carolina</li></ol>	24-2	685	5
4. Duke	22-2	668	2
5. Kansas	24-2	664	3
6. UCLA	22-3	647	6
7. Texas	21-4	562	11
8. Butler	24-2	539	10
9. Stanford	21-4	486	7
10. Wisconsin	21-4	452	14
11. Georgetown	20-4	447	8
12. Xavier	21-4	446	13
<ol> <li>Connecticut</li> </ol>	20-5	390	17
14. Indiana	21-4	369	12
15. Purdue	21-5	293	23
16. Vanderbilt	22-4	285	19
17. Michigan State	20-5	268	9
18. Drake	23-2	243	15
19. Washington State	20-5	235	20
20. Saint Mary's	22-3	204	21
21. Notre Dame	19-5	186	18
22. Texas A&M	20-5	142	16
23. Louisville	20-6	132	NR
24. Marquette	18-6	108	25
25. Kansas State	18-6	57	22

RECEIVING VOTES: Brigham Young 19, Pittsburgh 14, Mississippi State 11, Arkansas 7, Gonzaga 5, Clemson 4, Arizona 3, Arizona State 2, Davidson 1, Rhode Island 1, Western Kentucky 1.

#### 

(2/18/0	8)	
25-0	1,800	1
23-2	1,699	4
24-2	1,592	5
24-2	1,567	3
22-2	1,519	2
22-3	1,498	6
21-4	1,310	11
24-2	1,228	9
21-4	1,156	7
21-4	1,122	12
21-4	1,033	15
20-4	989	8
20-5	925	17
21-5	877	19
21-4	796	13
23-2	612	14
20-5	581	21
20-6	543	23
20-5	503	10
22-4	432	24
19-5	361	20
20-5	345	16
22-3	302	25
18-6	247	18
18-6	176	NR
	25-0 23-2 24-2 22-2 22-3 21-4 24-2 21-4 21-4 21-4 21-4 21-4 21-4	$\begin{array}{cccccccccccccccccccccccccccccccccccc$

RECEVING VOTES: Pittsburgh 59, Brigham Young 43, Clemson 39, Gonzaga 18, Arizona 8, Mississippi State 7, Rhode Island 6, Kent State 3, Stephen F. Austin 2, Western Kentucky 1, Cornell 1.

W&M Opponents in Bold

#### **KISIELIUS EARNS CAA PLAYER OF THE WEEK LAURELS**

Senior forward Laimis Kisielius earned Colonial Athletic Association Player of the Week for his efforts on Jan. 28. The Vilnius, Lithuania native averaged 23 points per game in the Tribe contests at Drexel on Jan. 23 and versus Old Dominion on Jan. 26. He became the first W&M player to earn conference player of the week honors since Corey Cofield won the accolade in November of 2004.

Along with his 23 points per game over the two-game stretch, Kisielius shot 55.2 percent (16-of-29) from the floor and 56.3 percent (9-of-16) from 3-point range. He also added three assists and 1.5 steals per game during the week. Kisielius has put up impressive numbers over his last three games, while leading the Tribe in scoring during all three contests. He is averaging 21 points per game over the stretch, while connecting on 50 percent from the field (21-of-42) and from 3-point range (11-of-22).

In the Tribe's overtime victory at Drexel, Kisielius finished with 20 points to go along with a 4-of-6 effort from 3-point range. He canned back-to-back trifectas to start the overtime period, staking the Tribe to an early five-point lead. Kisielius turned in a career scoring night on Saturday against Old Dominion. The 6-8, 225-pounder finished with 26 points on 9-of-16 shooting. He connected on a career-high five 3-pointers in the win.

#### **BY THE NARROWEST OF MARGINS**

The sign of a good team is finding a way to pull out a victory no matter the cost. The Tribe has displayed the ability to snatch victory from the jaws of defeat in 2008. The Green and Gold is starting to show its mantra as a team with a great will to win. W&M has won six of its last 13 games by four points of fewer. In four of those contests, the Tribe overcame double-digit deficits to tally victories.

W&M defeated James Madison by three on Jan. 9 after trailing by 11 points with 8:55 remaining. The College knocked off Georgia State by two points on Jan. 12, overcoming a 16-point deficit with 15:14 left. W&M downed Northeastern, 55-53, on Jan. 16 rallying from a 12-point halftime deficit. The College pulled out a one-point overtime win at Drexel on Jan. 23. The Tribe cameback from a halftime deficit to win at James Madison, 70-67, on Jan. 30. Most recently, W&M trailed UNCW by double digits in the first half, but rallied for a four-point victory

#### W&M VS. OPPONENTS

Below is a game-by-game breakdown of how W&M has fared against its opponents in the following categories: Free Throws, Bench Points, Points in the Paint, Second Chance Points and Fast Break Points. W&M stats shown first followed by opponents stats.

			• • • •			
Game	FT	BENCH	PAINT	OFF TO	2ND CHANCE	FB
at Georgetown	4-11	10-2	14-20	8-10	10-8	2-0
at N.C. State	10-13	5-6	16-36	7-7	12-20	0-8
at Wagner	15-18	24-8	20-46	22-19	9-13	13-16
Houston Baptist	15-14	17-19	22-16	15-11	8-13	0-0
at Richmond	7-2	18-22	20-10	16-9	13-6	0-0
at VCU	6-10	22-18	22-38	14-21	11-8	0-0
at North Florida	10-18	28-12	40-14	12-3	21-2	0-0
VMI	14-16	26-10	28-28	17-28	7-13	0-6
Montreat	18-12	54-8	48-4	20-15	21-2	0-0
at Hampton	12-13	20-15	40-32	20-26	15-20	4-4
Fairfield	15-12	23-11	18-16	14-18	16-20	0-0
Delaware	13-18	8-8	12-16	7-14	6-8	0-0
at Old Dominion	22-13	6-22	18-29	20-5	11-18	4-5
James Madison	20-13	6-34	20-24	12-21	13-13	0-0
at Georgia State	10-9	25-8	26-22	8-10	14-16	5-2
Northeastern	8-7	18-8	18-16	18-9	8-4	0-0
Towson	15-8	9-18	16-4	18-15	6-4	0-0
at Drexel	5-20	8-5	20-30	13-31	4-17	4-8
Old Dominion	5-17	5-23	20-18	10-17	8-18	0-0
at James Madison	20-15	14-6	18-22	15-16	7-10	0-4
UNC Wilmington	11-8	17-5	16-28	24-6	7-18	2-4
Hofstra	9-17	12-15	26-16	19-6	3-15	6-2
at Northeastern	9-12	6-14	16-16	16-12	8-4	4-2
at UNCW	8-11	18-13	30-22	4-9	8-14	0-4
at Towson	9-3	15-10	26-18	11-13	21-5	4-13
Drexel	20-13	6-15	20-14	8-5	13-4	4-2
Loyola (Chicago)						
at George Mason						
VCU						
TOTALS	310-323	420-335	590-555	369-356	280-293	52-80



The six victories by four or fewer points equals the Tribe total from its first four seasons under head coach Tony Shaver. W&M's ability to win close games in 2008 is just another in the long list of valuable steps the programs has taken under Shaver.

#### WINNING STREAKS

For the second straight season, the Tribe had an extended winning streak. In 2006-07, W&M won seven straight contests from Dec. 8 through Jan. 8. This season, the Green and Gold won six consecutive conference games from Jan. 5-Jan. 23.

It marks the eighth time in W&M history that the College has had winning streaks of six or more games in back-to-back seasons. It marks the first time the Tribe has achieved the milestone in nearly 25 years. The College also accomplished the feature during the following two-year stretches: 1920-21 and 1921-22; 1929-30 and 1930-31; 1930-31 and 1931-32; 1931-32 and 1932-33; 1941-42 and 1942-43; 1948-49 and 1949-50; 1982-83 and 1983-84.

The Tribe's most recent six-game winning streak was the 23rd such winning streak in the 103-year history of W&M basketball. It is only the 10th streak of six or more games since 1950.

#### LEAGUE WINNING STREAK

The Tribe won sixth straight Colonial Athletic Association games prior to its setback against Old Dominion on Jan. 26. Over the stretch, W&M has claimed a trio of victories at home and three more on the road. The streak began with a road win at Old Dominion, before returning home to defeat James Madison. W&M downed Georgia State on the road and then, disposed of Northeastern and Towson at home. The final victory of the streak came as the College tallied an overtime win at Drexel on Jan. 23.

The six-game CAA winning streak was the Tribe's first since the 1997-98 season, and in fact, it is only the third time since joining the CAA that W&M has won six or more league games straight. The1997-98 squad was the last time to do it, winning seven straight league games during the month of February. The 1982-83 squad, which played the ECAC South as the CAA was known before the 1985-86 season, won 10 straight league games. The team completed the nine-game conference season unbeaten and won its opening ECAC South Tournament game.

It is the seventh time overall in the 103-year history of Tribe basketball that it has had a league winning streak of six or more games. W&M had four other winning streaks of six or more games when it was a part of the Southern Conference from 1936-77. The Tribe had six straight conference wins in 1949-50, 1957-58 and 1965-66. The 1962-63 won nine straight contests as a member of the Southern conference.

#### **DEFENSIVE INTENSITY**

One of the main reasons behind the Tribe's sucess this season has been its play on the defensive end. The College ranks among the CAA leaders in numerous defensive categories this season, including scoring defense, field goal percentage defense and 3-point field goal percentage defense.

The Tribe is third in the league in scoring defense, limiting opponents to just 63.4 points per game. At its current rate, the scoring defense average would be the lowest since the 1998 team held opponents to just 61.8 points per game. W&M also ranks third in the CAA in field goal percentage defense and in 3-point field goal percentage defense. Opponents are only shooting 41.5 percent from the field and just 32.5 percent from 3-point range against the Tribe.

W&M's defensive numbers are also impressive on a national scale. As of Feb. 17, W&M ranked 72nd in scoring defense and 70th in field goal percentage defense. Its defensive 3-point percentage ranks 51st nationally according to Kenpom.com as of Feb. 20.

#### SCHNEIDER LEADING THE WAY

After earning CAA All-Rookie team honors a season ago, much was expected of sophomore guard David Schneider and the Phoenix, Ariz., native has done little to disappoint. He currently ranks second on the Tribe in points per game 10.8, while leading the squad in minutes played, assists, rebounds and steals. Schneider currently ranks among the CAA leaders in seven statistical categories.

Schneider has led the Tribe in scoring on seven occasions. He had a career best 24, including 22 in the second half against ODU. His other top scoring outputs of the season came with 18 at Wagner and a career-high 19 in the home-opening win over Houston

#### **CAA RANKINGS**

All Games (as of Feb. 20)	
TEAM (TOP 5)	
Scoring Defense 3. W&M	63.4
Scoring Margin 5. W&M	+0.4
Free Throw Percentage 5. W&M	.702
Field Goal Percentage Defense 3. W&M	.415
<b>3-Point Field Goal Pct.</b> 5. W&M	.354
<b>3-Point Field Goal Pct. Defense</b> 3. W&M	.325
Assists 5. W&M	13.58
<b>Turnover Margin</b> 5. W&M	+0.54
Assist-to-Turnover Ratio 4. W&M	0.98
<b>3-Point Field Goals Made</b> 1. W&M	7.92
INDIVIDUAL	
Assists 9. David Schneider	3.54
Free Throw Pct. 1. David Schneider	.853
Steals 4. David Schneider	1.88
<b>3-Point FG Pct.</b> 5. Nathan Mann 15. David Schneider	.420 .333
<b>3-Point FG Made</b> 4. Nathan Mann 12. David Schneider	2.54 1.73
Assist-to-Turnover Ratio 4. David Schneider	1.88
<b>Offensive Rebounds</b> T15. Peter Stein	1.92
Minutes Played 8. David Schneider	34.35



### **CAA RANKINGS**

CAA Games Only (as of Feb.	20)
TEAM (TOP 5) Scoring Defense 4. W&M	62.4
Free Throw Percentage 4. W&M	.722
Field Goal Percentage Defense 4. W&M	.418
3-Point Field Goal Percentage 5. W&M	.363
Assists 5. W&M	13.06
Steals T5. W&M	6.81
Turnover Margin 2. W&M	+1.19
Assist-to-Turnover Ratio 4. W&M	1.00
<b>3-Point Field Goals Made</b> 2. W&M	8.00
INDIVIDUAL Field Goal Percentage 8. Danny Sumner	.485
<b>Assists</b> 9. David Schneider	3.25
Free Throw Percentage 4. David Schneider	.838
<b>Steals</b> 4. David Schneider	1.94
<ul><li>3-Point Field Goal Percentage</li><li>4. Nathan Mann</li><li>14. Laimis Kisielius</li></ul>	.440 .375
<b>3-Point Field Goals Made</b> T3. Nathan Mann	2.75
Assist-to-Turnover Ratio 3. David Schneider	2.26
Minutes 8. David Schneider	34.81

Baptist. He has also led the Tribe in rebounding on six occasions, while topping the squad in assists 16 times.

The Phoenix, Ariz., native has knocked down four 3-pointers on four occasions this season. He ranks 12th in the CAA in 3-pointers made per game (1.73) and 15th in 3-point fied goal percentage (33.3 percent). The 6-2 guard has also been nearly flawless from the free throw line, leading the CAA at 85.3 percent from the charity stripe. As of Feb. 17, Schneider ranked 50th nationally in free throw percentage. He also ranks among the CAA leaders in assists (3.5 - 9th), assist-to-turnover ratio (1.88 - 4th), minutes (34.35 - 8th) and steals (1.88 - 4th). His assist-to-turnover ratio also ranks 73rd nationally as of Feb. 17.

#### **CARDIAC KIDS CONTINUE TO STRIKE**

In each of the Tribe's CAA victories over James Madison, at Georgia State, against Northeastern and UNC Wilmington, the College rallied from double-digit deficits on its way to victory. W&M displayed its never-say-die attitude at home, overcoming an 11-point deficit with 8:55 remaining in tallying a 69-66 win over James Madison on Jan. 9. The Tribe followed that up with a 16-point rally to notch a 60-58 victory at Georgia State. The Green and Gold completed the trilogy versus the Huskies as W&M trailed by 12 at halftime, only to notch a 55-53 triumph. Most recently, UNCW led the Tribe by 10 in the second half, before coming back for the 70-66 victory.

The comeback victories marked the fifth, sixth, seventh and eighth times under head coach Tony Shaver that the Tribe has overcome a double-digit deficit in recording a victory. Last season, W&M trailed Cornell by 13 with five minutes remaining before picking up an overtime victory. The Tribe also overcame double-digit deficits in wins over James Madison (2/11/06), Radford (11/10/04) and UNC Wilmington (12/4/03) during Shaver's tenure.

The three straight double-digit second-half comebacks for the College are the most consecutive double-digit rallies for the College in more than 25 years. Dating back to the 1980-81 season, the Tribe had never overcome back-to-back double-digit deficits to record wins, let alone three straight.

The 16-point comeback against Georgia State was the largest by a W&M team since the Tribe trailed by 18 (21-3) with 10:47 left in the opening half against James Madison in Kaplan Arena on Jan. 4, 1997. The Tribe rallied to record at 64-61 win over the Dukes. The last time a W&M team overcame a deficit of at least 16 points on the road in the second half to tally a victory came at UNC Greensboro during the 1992-93 season. The College trailed UNCG, 42-26, with 18:21 remaining, but came back for an 81-76 overtime victory on Dec. 1, 1992.

#### LEAD-DEFICIT COMPARISON

ARGEST DEFICIT 18 (2nd - 1:27) -19 (Final) 21 (2nd - 6:51) 8 (1st - 15:05) 7 (1st - 11:05) 18 (2nd -14:17) -2 (1st - 19:40) 16 (2nd - 5:58) 2 (1st - 16:50) 21 (2nd - 7:42) 3 (1st - 11:37) 1 (2nd - 13:32) Never 11 (2nd - 8:55) 6 (2nd - 15:14) 2 (2nd - 20:00) Never 4 (1st - 14:43) 14 (2nd - 0:39) -5 (1st - 1:58) 10 (1st - 11:26) Never 5 (2nd - 11:48) 8 (2nd - 12:14) 15 (2nd - 12:14) 5 (1st - 16:41)	Result L, 53-68 L, 47-66 L, 81-88 W, 79-70 L, 55-58 L, 57-71 W, 68-45 L, 72-83 W, 87-52 L, 63-70 W, 71-50 L, 51-58 W, 70-61 W, 69-66 W, 60-58 W, 60-58 W, 60-58 W, 60-58 W, 61-51 W, 73-72 (OT) L, 59-72 W, 70-67 W, 70-67 W, 70-67 U, 74-62 L, 42-51 L, 64-77 L, 52-64 W, 57-50

# **I CHICA** 5 2 FEB. . 23 20 8 WILLIAMSBURG, VA. 1:00 PN

 $\overline{\mathcal{S}}$ 

LOYOLA



S.

## 2007-08 W&M MEN'S BASKETBALL GAMES NOTES

#### **OUIET ASSASSIN**

Despite his laidback and quiet demeanor both on and off the court, sophomore Danny Sumner continues to impress as an impact scorer for the Tribe in 2007-08. The Fairfax, Va., native has scored in double figures in 12 of the Tribe's last 18 games. W&M is 12-6 over that stretch as well. After starting the season coming off the bench, Sumner has become a fixture in the W&M starting lineup, starting the last 14 games for the College. In fact, the Tribe is an impressive 11-5 with Sumner in the starting lineup.

In the last 20 games for the Tribe, Sumner has eclipsed the double-digit mark on 14 occasions. The Tribe is 10-5 this season when Sumner has scored in double figures. Sumner has shown the ability to contribute both as a starter and off the bench. In 16 starts this season, he is averaging 11 points per game, but has also led the W&M bench in scoring on six occasions, including a career-high 18 at Wagner.

Sumner has led the Tribe in scoring on five occasions this season. He is the College's 1:00 most efficient scorer, while knocking down 50.3 percent of his shots in only 23 minutes per game. With his numbers projected over 40 minutes, Sumner leads the Tribe regulars with a 17 points per game average. He is also adding 3.2 rebounds per game, while shooting 37.7 percent from 3-point range.

#### **MARKED IMPROVEMENT FROM THE CHARITY STRIPE**

A number of Tribe players have increased their productively from the free throw line this season and are shooting better percentages than they did in 2006-07 or over their careers. The largest improvement in free throw shooting from a season ago belongs to senior Chris Stratton, who is shooting 84.2 percent from the foul line this year.

WILLIAMSBURG, VA. Sophomores David Schneider and Danny Sumner have also seen their free throw number improve from their rookie seasons. Schneider currently leads the CAA in free throw shooting at 85.1 percent, while Sumner improved his free throw shooting by over 40 percent from last season and is knocking down 63 percent of his chances in 2007-08. Juniors Chris Darnell and Peter Stein have also bettered their free throw shooting numbers 2008 from last season and their careers. Here is a look at the Tribe's improvement at the free throw line this season:

	FREE THROV	V PERCENTAGE IMPRO	OVEMENT		
PLAYER	07-08 FT%	06-07 FT%	МР	CAREER FT% <sup>^</sup>	МР
Chris Stratton	.842 (16-of-19)	.333 (1-of-3)	+.509	.571	+.271
Danny Sumner	.643 (36-of-56)	.235 (4-of-17)	+.408	.235	+.408
Chris Darnell	.735 (25-of-34)	.444 (8-of-18)	+.291	.500	+.235
David Schneider	.853 (93-of-109)	.671 (49-of-73)	+.182	.671	+.182
Peter Stein	.667 (28-of-42)	.578 (26-of-45)	+.089	.584	+.083
h prior to the 2007-0	8 season				
	IT ONLY M	ATTERS AT T	HE EN	D	
In come-from	-behind wins over	Georgia State and	d Northe	astern, W&M h	nas sho
that it doesn't mat	ter who leads for mo	ost of the game, it	only ma	tters what the s	coreboa
says at the end. T	he College has only	led once in each	of its las	t two comebacl	k wins a
that came with the	final margin.				

#### **IT ONLY MATTERS AT THE END**

In come-from-behind wins over Georgia State and Northeastern, W&M has shown that it doesn't matter who leads for most of the game, it only matters what the scoreboard says at the end. The College has only led once in each of its last two comeback wins and that came with the final margin.

At Georgia State, W&M never held the lead until a Peter Stein lay-up gave the Tribe a 60-58 lead with 1:17 remaining. In the comeback against Northeastern, junior Chris Darnell's 3-point play with 1:26 remaining gave the Tribe a 55-53 advantage. Both buckets were the first and only time the Green and Gold held a lead in each contest.

#### **TRAILING AT THE HALF**

The Tribe has won half its games this season (7) when trailing at the half. W&M trailed Houston Baptist, Georgia State, Northeastern, UNC Wilmington, twice against James Madison and most recent Drexel at the half, before rallying to pick up victories.

The College overcame three straight halftime deficits in wins over James Madison, Georgia State and Northeastern. The last time W&M tallied back-back-to-back wins when rallying from a halftime deficits was 17 years ago. In November of 1990, the Tribe overcame three straight halftime deficits to tally victories. In the season opener on Nov. 24, 1990, the College trailed a Tony Shaver-coached Hampden-Sydney team at the half, 40-37, but ended up with an 89-83 victory. On Nov. 27, 1990, W&M trailed Davidson, 28-27, on the road, but notched a one-point, 59-58, victory. Two days later, Army led W&M, 34-33, at the break, but the College picked up a 73-71 win with a second-half surge.

More impressive than its rallying from a halftime hole has been the College's ability to

#### SEASON MILESTONES

3-Pointers Made 1. Greg Burzell		1988	75
2. Adam Hess		2003	68
3. Nathan Mann		2003 2008	66
o. Nathan mann		2000	00
17. Matt Verkey		1995	49
18. Jim Moran		2000	47
18. Terence Jennings		1998	47
20. David Schneider		2008	45
3-Pointers Attempted			
1. Adam Hess		2004	189
2. Adam Hess		2003	183
<ol><li>Randy Bracy</li></ol>		1998	172
<ol> <li>Greg Burzell</li> </ol>		1988	170
5. Nathan Man		2007	167
<ol><li>Matt Verkey</li></ol>		1994	164
7. David Cox		1994	158
8. Nathan Mann		2008	157
12. Matt Verkey		1995	146
13. David Schneider		2007	141
15. Mike Johnson		2002	139
16. David Schneider		2008	135
3-Point Percentage			
1. Greg Burzell	1988		(75-170)
2. Brendan Connor	1992		6 (34-78)
3. Bobby Fitzgibbons	1996		(57-131)
4. Nathan Mann	2008		(66-157)
5. Jim Moran	1999		(44-106)
6. Matt Verkey	1993	.413	(50-121)
3-Pointers Made Per Ga			
1. Greg Burzell	ame	1000	2 50
2. Nathan Mann		1988 <b>2008</b>	2.59 <b>2.54</b>
3. Randy Bracy		<b>2008</b> 1998	<b>2.54</b> 2.50
4. Adam Hess		2003	2.50
4. Audin ness		2003	2.43
Free Throw Percentage			
1. Scott Coval	1986	.917 (	111-121)
2. Dave Daugherty	1967		5 (77-88)
3. Tony Traver	1983		111-127)
4. John Lowenhaupt	1978		114-132)
5. Tom Farrington	1960		2 (75-87)
6. Keith Cieplicki	1983		131-153)
7. David Schneider	2008		(93-109)
			. ,
Steals			
1. Jim McDonough	1976		112
2. John Lowenhaupt	1976		58
3. Randy Bracy	1998		57
3. John Lowenhaupt	1978		57
5. Mike Strayhorn	1983		56
6. Bill Barnes	1981		55
7. Bill Barnes	1982		54
7. Bill Barnes	1980		54
9. David Schneider	2008		49
Assist-to-Turnover Rati		o = :	(100/07)
1. Scott Coval	1985		(168/67)
2. Scott Coval	1984		(100/43)
3. John Lowenhaupt	1978		(118/51)
4. Nick D'Antoni	2004		(159/76)
5. John Lowenhaupt	1977		(123/60)
6. Mike Strayhorn	1983 <b>2008</b>		1 (86/45)
7. David Schneider	ZUIUX	7 8	8 (92/49)
<ol> <li>Keith Cieplicki</li> </ol>			
	1983		9 (91/54)



#### **CAREER MILESTONES**

SCORING	4047 50	0050
1. Chet Giermak 2. Jeff Cohen	1947-50 1958-61	2052 2003
3. John Lowenhaupt		
23. Corey Cofield	2004-07	1080
24. Scott Whitley	1978-81	1061
25. Bob Sherwood 26. Laimis Kisielius	1968, 70 <b>2005-P</b>	1051 <b>1050</b>
20. 20	2000 /	1000
3-POINTERS MADE	1000.00	
1. Matt Verkey <b>2. Nathan Mann</b>	1993-96 <b>2005-P</b>	218 <b>208</b>
3. Randy Bracy	1996-99	171
10. Bobby Fitzgibbons	1996-97	119
11. Nick D'Antoni <b>12. Laimis Kisielius</b>	2002-05	104
13. Brendan Connor	<b>2005-P</b> 1990-93	<b>101</b> 88
14. David Schneider	2007-P	87
3-POINTERS ATTEMPT	ED	
1. Matt Verkey	1993-96	583
2. Nathan Mann	2005-P	569
9. Nick D'Antoni	2002-05	331
<ol> <li>Laimis Kisielius</li> <li>Bobby Fitzgibbons</li> </ol>	<b>2005-P</b> 1996-97	<b>312</b> 288
12. David Schneider	2007-P	276
	-	
3-POINT PERCENTAGE 1. Greg Burzell		50-358)
2. Bobby Fitzgibbons		19-288
3. Jim Moran		41-376
<ol> <li>Matt Verkey</li> <li>Mit Winter</li> </ol>		18-583) 75-205)
6. Nathan Mann		08-569
11. Randy Bracy	1996-99 .345 (1	71-495)
12. Laimis Kisielius 13. Adam Hess		01-312) 44-447)
		,
3-POINTERS MADE PE		0.00
1. Bobby Fitzgibbons 2. Matt Verkey	1996-97 1993-96	2.20 2.06
3. Adam Hess	2002-04	1.92
<ol> <li>Randy Bracy</li> </ol>	1996-99	1.86
5. Nathan Mann	2005-P	1.84
<ol> <li>Greg Burzell</li> <li>David Schneider</li> </ol>	1987-89 <b>2007-P</b>	1.83 <b>1.69</b>
8. Mike Johnson	2000-02	1.63
ASSISTS		
1. Scott Coval	1983-86	409
2. John Lowenhaupt	1975-78	369
3. Brendan Connor 13. Sherman Rivers	<u> </u>	<u>358</u> 272
14. Nathan Mann	2000-00 2005-P	240
17. Matt Verkey	1993-96	220
18. Laimis Kisielius	2005-P	219
GAME PLAYED		
1. Ed McMillan	1948-51	120
<ol> <li>Nathan Mann</li> <li>Sherman Rivers</li> </ol>	<b>2005-P</b> 2000-03	<b>113</b> 113
2. Keith Cieplicki	1982-85	113
2. Kevin Richardson	1982-85	113
6. Two players		112
8. Three players 11. Laimis Kisielius	2005-P	111 <b>110</b>
MINUTES PLAYED 1. Thomas Roberts	1990-93	3706
2. Jim Moran	1998-01	3570
3. Sherman Rivers	2000-03	3257
4. Matt Verkey	1993-96	3049
5. Randy Bracy <b>6. Nathan Mann</b>	1996-99 <b>2005-P</b>	2978 <b>2931</b>
7. Brendan Connor	1990-93	2904
8. Laimis Kisielius	2005-P	2895
ASSIST-TO-TURNOVER	R RATIO	
1. John Lowenhaupt	1976-78 1.93 (3	26/169)
2. Scott Coval	1983-86 1.87 (4	09/219) ( <b>161/97</b> )
3. David Schneider 4. Keith Cieplicki	<b>2007-P 1.66</b> ( 1982-85 1.43 (2	( <b>161/97</b> ) 84/199)
<ol><li>Cody Carbaugh</li></ol>	1999-02 1.28 (1	43/112
10. Nathan Mann		240/193
11. Derrick Peters	1990-93 1.22 (1	62/133)

overtake its opponent when trailing with five minutes remaining. Under Shaver, the Tribe has record five victories when trailing with five minutes remaining in a game and three of those wins have come with this season's version of the 'cardiac kids.'

#### DIFFERENCE BETWEEN WINNING AND LOSING

The difference between a Tribe victory and a W&M defeat this season can probably summed up in one simple phrase, shooting the basketball. In its 14 victories in 2007-08, W&M is shooting 46.1 percent from the field and 40 percent from 3-point range. Compared to percentages of 37.9 from the field and 30.7 from 3-point land in W&M losses, the solution is when the Tribe shoots the basketball at a high percentage it wins games. When the Tribe connects on 42 percent or better from the floor this season, the College is 10-2.

The Green and Gold has also done a better job of taking care of the basketball in victories this season. The Tribe is averaging two fewer turnovers a game in victories and has an assist-to-turnover ratio of 1.06 compared to 0.89 in losses. The Tribe's defense is also a staple in victories as the College allows just 58.8 points per game in wins, while limiting opponents to 37.9 percent shooting from the field and 30.3 percent from 3-point range. W&M is 8-1 when holding opponents below 40 percent from the field.

#### **STEIN COMING ON STRONG**

Junior forward Peter Stein has been one of the Tribe's most consistent and solid performers this season. The Houston, Texas native has been one of the driving forces behind the W&M defense throughout his career, and in his third season with the Green and Gold, he is putting his offensive skills on display. Stein had his coming out party against Delaware on Jan. 2, leading all scorers with a career-high 23 points. He showed the ability to not only score in the post, but knock down the 3-point shot as well as take the ball to the basket. Playing against Nebraska-transfer Jim Ledsome and preseason First-Team All-CAA choice Herb Courtney, Stein dominated on his way to 8-of-9 shooting from the floor and 6-of-7 from the free throw line, while adding eight rebounds.

While the Delaware game was the best of Stein's career, it is only part of what has been a growing trend of impressive play from the junior forward. He is averaging career highs with 7.7 points and 4.6 rebounds per game. His numbers have increased in league play where he is averaging 8.4 points and a team-high 4.9 rebounds per game.

#### **400-WIN MILESTONE**

W&M head coach Tony Shaver reached 400-win mark with the Tribe's convincing victory over Fairfield on Dec. 31. Shaver is in his 22nd season patrolling the sidelines in college basketball. Prior to his stint at W&M, he spent 17 seasons as the head man at Hampden-Sydney College in Virginia.

#### SENIOR STATESMEN

Senior captains Nathan Mann and Laimis Kisielius have long been fixtures in the W&M lineup and are slowly working their way into the ranks of Tribe longevity. Both players already rank among the top 10 in career minutes played for the Green and Gold and before their careers are up at the end of the 2007-08, they could rank among the top five in both career games and minutes played for the Tribe.

Mann has appeared in 113 games and played 2,931 minutes during his W&M career. His career minutes played ranks sixth in school history, while his game played are the second-most in Tribe annals. Kisielius has appeared in 110 games for the Tribe, logging 2,895 minutes in the Green and Gold. His minutes played rank eighth in the program's annals, while his games played are the 11th most.

With three remaining regular season games, if Mann and Kisielius play in every contest for the College, they would rank second and third in career games played for the Tribe at 116 and 113, respectively. The duo could also join an elite list of only four W&M players to finish their career with 3,000 minutes played. Both players competed in their 100th career games for the Tribe this season as Mann pulled the trick at Old Dominion on Jan. 5, while Kisielius saw action in his 100th career game against Northeastern on Jan. 16.



#### W&M PLAYERS IN THE PROS

Five former W&M players are currently playing professionally overseas, including three who graduated within the last three years. All five are playing in their country's top division of professional basketball.

### ZEB**COPE**

#### Entente Orleans 45 (France - LNB)

In his second season with Entente Orleans 45 of the French Pro A league ... After averaging 10 points and five rebounds per game last season, is averaging 11 points and 5.2 rebounds per game this year ... Shooting 46 percent from 2-point range and 43 percent from 3-point range ... Finished with 12 points and seven rebounds in a 86-79 setback to Le Havre on Feb. 16. Had back-to-back games of 20-plus points with 24 against Strasbourg on Jan. 5 and 23 versus Dijon on Jan. 11 ... Orleans is in 10th place in the French Pro A League at 8-10 overall ... Helped Boncourt from the top division in Switzerland advance to the finals of the LNA Championship in 2005-06, after the team claimed the Swiss regular season crown with an 18-4 record ... Ranked fifth in the LNA with 9.8 rebounds per game in 2005-06.

### <u>ADAM**HESS**</u>

#### Roanne (France - LNB)

Averaging 10.3 points and 5.5 rebounds per game, while shooting 45.3 percent from teh floor with Roanne of the French Pro A League ... Roanne is fourth in the league at 12-6 overall ... Finished with 14 points, four rebounds and a team-high 17 evaluation in Roanne's most recent loss to Hyeres-Toulon on Feb. 16 ... Scored 15 points on 7-of-8 shooting from the floor in a loss to Cholet during the Semaine des As Quarterfinals on Feb. 8 ... Scored a a season-high 19 points on a pair of occasions this season ... Played with the Phoenix Suns in the NBA Las Vegas Summer League for the second straight year ... Played in the German Bundesliga with Artland in 2006-07 and earned Second-Team All-Bundesliga honors while ranking fourth in the league in scoring ... In each of his first three professional season have earned all-star honors in Germany and the Czech Republic.

### JIM MORAN

#### Gran Canaria (Spain - ACB)

In his ninth season with Gran Canaria of the ACB (top division) in Spain ... Averaging 6.1 points, 2.2 rebounds and 1.2 assists per game in 21 contests ... Is shooting 43 percent from 3-point range ... Scored 14 points, including a 4-of-5 effort from the field and 2-of-3 shooitng from 3-point range, on Feb. 3 in an 86-74 win over Iurbentia Bilbao ... Gran Canaria is ninth in the 18-team ACB league at 10-11 ... Scored seven points in an 83-81 loss to Grupo Begar Leon on Jan. 27 ... Played in all 34 regular season games last year, averaging 7.6 points while shooting 35 percent from three-point range to go along with 2.7 rebounds per game.

### ADAM **PAYTON**

#### BC Boncourt (Switzerland - LNA)

In his first season of professional basketball overseas playing for BC Boncourt of the LNA league in Switzerland ... Averaging 14.3 points, 3.3 rebounds, 3.6 assists, and 2.2 steals per game ... Ranks second on the team in scoring, evaluation (15.0 per game) and minutes played (33.6) ... Leads Boncourt in assists and steals ... Ranks ninth in the LNA in steals per game ... Team is in sixth in the LNA with 16 points and eight wins ... Finished wih 11 points on 5-of-6 shooting to go along wiht four assists in an 81-70 seback to SAV Vacallo Basket on Feb. 16 ... Has scored 20-plus points on three occasions including a season high 23 points against Bristol on Dec. 13.

### SHERMAN RIVERS

#### Academica de Coimbra (Portugal - Proliga)

Competing in his first season with Academica de Coimbra of the Portuguese Proliga ... Academica is in eighth place in the league at 10-10 overall ... Tallied 12 points and five rebounds in Academica de Coimbra's 63-53 win over Esgueira /Oli on Feb. 17. ... Averaging 9.7 points, four rebounds and 1.6 assists per game with Academica ... Scored a season-high 16 points in a Jan. 5 win over Cv. Aliança/Sangalhos ... Spent previous two seasons with BK Sadska of the NBL (top division) in the Czech Republic ... Averaged 13.8 points and 2.8 rebounds per game in his first season with BK Sadska in 2005-06 and averaged 12.2 points, 4.0 rebounds and 2.1 assists for BK Sadska in 2006-07.

Updated as of Feb. 22.

#### MISCELLANEOUS STATS

W-L RECORDS OF STARTING LINEUPS 3-6 - Schneider, Mann, Kisielius, Darnell, Stein - (W - vs. HBU, at UNF, vs. FFD; L - at GU, at NCSU, at Wagner, at UR, vs. VMI, vs. UD)

8-4 - Schneider, Mann, Sumner, Kisielius, Stein - (W - at ODU, vs. NU, vs. TU, at DU, at JMU, vs. UNCW, vs. Hofstra, vs DU; L - vs. ODU, at NU, at UNCW, at TU)

2-1 - Schneider, Mann, Sumner, Darnell, Stein - (W - vs. JMU, at GSU; L - at HU)

1-0 - Barnett, Carrabine, Sumner, Stratton, Stein - (W - vs. Montreat)

0-1 - Schneider, Mann, Kisielius, Darnell, Smith - (L - at VCU)

#### TOTAL 3-POINT PLAYS

14 - D. Sumner (6), C. Darnell (3), D. Schneider (3), L. Kisielius (1), S. Hess (1)

#### TOTAL DUNKS

25 - D. Sumner (18), C. Darnell (4), S. Hess (1), L. Kisieilius (1), M. Kitts (1)

#### TOTAL CHARGES TAKEN

33 - P. Stein (13), D. Schneider (8), J. Sexton (4), N. Mann (3), M. Barnett (1), A. Smith (1), K. Carrabine (1), C. Darnell (1), M. Kitts (1)

#### **CAREER GAMES**

PLAYERS	GP	GS
Nathan Mann	113	78
Laimis Kisielius	110	95
Peter Stein	80	54
Chris Darnell	75	17
Kyle Carrabine	63	3
Alex Smith	61	8
Sean McCurdy <sup>^</sup>	61	6
David Schneider	52	49
Chris Stratton	50	2
Danny Sumner	47	17
Steven Hess	45	0
John Sexton	23	0
Marcus Kitts	11	0
Nils-Paul Skara	4	0
Vali Lazarescu	4	0

^ includes 61 games and 6 starts at Arkansas



**is. Loyola (Chicago)** 

FEB.

. 23

2008

 $\leq$ 

**ILLIAMSBURG** 

1:00

PM

### **TRIBE BY THE NUMBERS**

- 3 Senior captains for the Tribe in Laimis Kisielius, Nathan Mann and Chris Stratton
- 8 Number of CAA road wins out of the Tribe's 18 conference victories over the last two seasons
- **10.9** Points per game that Danny Sumner is averaging as a starter this season
- **39** school-record attempts from 3-point range the Tribe took against UNC-Wilmington
- **58.8** Points per game W&M is holding opponents to in victories this season
- 206 School-record number of 3pointers of the Tribe have hit during the 2007-08 season
- 208 Number of career 3-pointers by junior guard Nathan Mann, which ranks second in W&M history
- **.325** 3-point field goal percentage Tribe opponents are shooting in 2007-08, which is the 36th lowest in the nation
- 410 Career coaching victories for W&M head coach Tony Shaver
- .853 Free throw percentage of David Schneider, the second-best mark in the CAA
- 1,050 Number of point Laimis Kisielius has scored in his W&M career
- **2,931** Career minutes played by senior guard Nathan Mann, the eighth highest total in school history
- **3,954** Miles from Kolas, Norway (home of Nils-Paul Skara) to Williamsburg

4,675 Miles from Vilnius, Lithuania(home of Laimis Kisielius) to Williamsburg, Va.

#### TRIBE SIGNS PAIR TO NATIONAL LETTERS OF INTENT

The Tribe added a pair of players during the early signing period in the form of Quinn McDowell (Mason, Ohio/Archbishop Moeller) and Kendrix Brown (Norfolk, Va./Norview). Both players signed National Letters of Intent and will be eligible to compete for the Tribe during the 2008-09 season.

#### Kendrix Brown (Norfolk, Va./Norview)

Last season, Brown was a First-Team All-Eastern District selection, while averaging 15 points, seven assists, five rebounds and two steals per game at Norview. The 6-3 guard was the District Newcomer of the Year in 2004-05 and earned honorable mention all-district honors. As a sophomore, he was a second-team all-district choice.

"Kendrix Brown is a great addition to our recruiting class," Shaver said. "He is a very bright young man who excels in the classroom, and he will make an immediate impact in our basketball program. Kendrix is the ultimate combo guard. He shoots it well enough to play the shooting guard position, and he handles it well enough to play the point. He is exactly what we were searching for, and we can't wait to get him here."

Each of the last four years, Brown has played on the highly regarded Boo Williams AAU Travel Team. He played alongside a number of Division I basketball recruits on the squad, including national top-20 recruit and North Carolina signee Ed Davis. Brown has also taken part in the Rbk Proving Ground Regional Combine.

#### Quinn McDowell (Mason, Ohio/Archbishop Moeller)

McDowell is a second-generation athlete at the College. His father, Dave, graduated from W&M in 1985 after competing on the football field for current Tribe head coach Jimmye Laycock from 1982-84. Last season, McDowell led Moeller to the Division I Ohio High School Athletic Association (OHSAA) Boys State Championship in front of a crowd of over 14,000. He averaged a team-best 15.1 points per game, while chipping in 4.6 rebounds and 2.0 assists per contest. McDowell shot 52 percent from the floor, 36.6 percent from 3-point range and 79.7 percent from the free throw line.

"We are ecstatic to add Quinn McDowell to our program," Shaver said of the program's newest addition. "Quinn is the type of student-athlete that every college program in the country would enjoy. He is a winner, who possesses leadership qualities that we need to continue to attract. He has great passion to compete and hates to lose. The mental side of the game is what separates Quinn from others. Our players will enjoy playing with him because he has that rare trait that allows him to make those around him better. He is a versatile player that will play multiple positions for us ranging from the point guard position to the forward position. Quinn plays at Archbishop Moeller in Cincinnati for Coach Karl Kramer, who is one of the nation's finest coaches at any level."

In the state semifinal against Lake St. Edward High School, the 6-5, 195-pounder finished with 19 points on 6-of-11 shooting from the field to go along with a pair of assists and two steals, while being matched up with Michigan State signee and top-15 recruit Delvon Roe, who is 6-8, 220 pounds. For his performance in the Final Four, McDowell was a First-Team Final Four All-Tournament team choice. During his junior campaign, he led Moeller to a 25-2 record and garnered First-Team All-Greater Catholic League honors as well as Third-Team All-Southwest Ohio and Cincinnati Enquirer All-City accolades.

As a sophomore, McDowell averaged 10.5 points, 2.0 rebounds and 1.8 assists per game, while shooting 45 percent from 3-point range and 79.6 percent from the free throw line. He garnered Greater Catholic League Second Team honors in 2006, while also registering honorable mention All-Southwest district distinction. McDowell played AAU for Shining Star Sports. He helped to capture eight AAU State Championships and four top-10 AAU National finishes.



No.	1ERICAL Name	Pos.	CL./EL.	Ηт.	₩т.	Hometown/High School
00	Steven Hess	F	So./So.	6-10	235	Charlotte, N.C./Gaston Day School
1	Vali Lazarescu	G	Fr./Fr.	6-4	190	Brossard, Quebec/Champlain St. Lamber
2	David Schneider	G	So./So.	6-3	175	Phoenix, Ariz./Brophy Prep
3	John Sexton	G	Fr./Fr.	6-3	190	Myrtle, Miss./West Union
4	Alex Smith	F	Jr./Jr.	6-5	250	Greenville, S.C./Oak Hill Academy (Va.)
10	Nils-Paul Skåra	G	Fr./Fr.	6-1	195	Kolsås, Norway/The Norwegian College of Elite S
11	Nathan Mann	G	Sr./Sr.	6-2	190	Overland Park, Kan./St. Thomas Aquinas
13	Laimis Kisielius	F	Sr./Sr.	6-8	225	Vilnius, Lithuania/Miller School (Va.)
15	Peter Stein	F	Jr./Jr.	6-9	235	Houston, Texas/Westbury Christian
20	Kyle Carrabine	G	Sr./Sr.	6-7	210	Naperville, Ill./Neuqua Valley
22	Danny Sumner	F	So./So.	6-7	205	Fairfax, Va./Paul VI
23	Chris Darnell	F	Jr./Jr.	6-9	235	Stafford, Va./North Stafford
24	Sean McCurdy *	G	Jr./Jr.	6-1	186	Jersey City, N.J./St. Anthony/Arkansas
25	Chris Stratton	F	Sr./Sr.	6-6	225	Burke, Va./Lake Braddock
45	Marcus Kitts	F	Fr./Fr.	6-9	210	Holly Springs, N.C./Middle Creek
ALF No.	HABETICAL Name	Pos.	CL./EL.	Ηт.	₩т.	Hometown/High School
20	Kyle Carrabine	G	Sr./Sr.	6-7	210	Naperville, Ill./Neuqua Valley
23	Chris Darnell	F	]r./]r.	6-9	235	Stafford, Va./North Stafford
00	Steven Hess	F	So./So.	6-10	235	Charlotte, N.C./Gaston Day School
13	Laimis Kisielius	F	Sr./Sr.	6-8	225	Vilnius, Lithuania/Miller School (Va.)
45	Marcus Kitts	F	Fr./Fr.	6-9	210	Holly Springs, N.C./Middle Creek
1	Vali Lazarescu	G	Fr./Fr.	6-4	190	Brossard, Quebec/Champlain St. Lamber
11	Nathan Mann	Ğ	Sr./Sr.	6-2	190	Overland Park, Kan./St. Thomas Aquinas
24	Sean McCurdy *	G	Jr./Jr.	6-1	186	Jersey City, N.J./St. Anthony/Arkansas
2	David Schneider	G	So./So.	6-3	175	Phoenix, Ariz./Brophy Prep
3	John Sexton	G	Fr./Fr.	6-3	190	Myrtle, Miss./West Union
10	Nils-Paul Skåra	G	Fr./Fr.	6-1	195	Kolsås, Norway/The Norwegian College of Elite S
4	Alex Smith	F	Jr./Jr.	6-5	250	Greenville, S.C./Oak Hill Academy (Va.)
15	Peter Stein	F	Jr./Jr.	6-9	235	Houston, Texas/Westbury Christian
25	Chris Stratton	F	Sr./Sr.	6-6	225	Burke, Va./Lake Braddock
22	Danny Sumner	F	So./So.	6-7	205	Fairfax, Va./Paul VI
* ന്നാര	t sit out the 2007-08 s	ason du	o to NCAA'	Francfor	milos	
- 11103	t sit out the 2007-00 s	cason du		mansier	Tules	
	D COACH		Tony Sha			
	l at William and Ma	ary	52-89 (.30			
Record	l overall		410-210 (	.661)/2	2nd sea	Ison
		_				
	STANT COA					
Dee V	ick (Hampden-Sydr	1ey, 199	4) - Fifth Se	eason		
	n Jackson (Pikeville					

HEAD COACH	Tony Shaver

Record at William and Mary	52-89 (.369)/Fifth season
Record overall	410-210 (.661)/22nd season

#### ASSISTANT COACHES

#### **DIRECTOR OF BASKETBALL OPERATIONS**

Jamie Smith (North Carolina, 2006) - First Season

### **PRONUNCIATION GUIDE**

Kyle Carrabine	CARE – uh – byne
Laimis Kisielius	LIE - muss kiss - ILL - ee – us
Peter Stein	STYNE
Nils-Paul Skåra	Neals-Paul Scar-a
Vali Lazarescu	Laz-ar-es-cue

### **ROSTER BREAKDOWN**

**BY CLASS** FRESHMEN (4): Marcus Kitts, Vali Lazarescu, John Sexton, Nils-Paul Skåra SOPHOMORES (3): Steven Hess, David Schneider, Danny Sumner JUNIORS (4): Chris Darnell, Sean McCurdy, Alex Smith, Peter Stein SENIORS (4): Kyle Carrabine, Laimis Kisielius, Nathan Mann, Chris Stratton **BY HEIGHT** 6-10: Steven Hess 6-9: Chris Darnell, Marcus Kitts,

Peter Stein 6-8: Laimis Kisielius 6-7: Kyle Carrabine, Danny Sumner 6-6: Chris Stratton 6-5: Alex Smith 6-4: Vali Lazarescu 6-3: David Schneider, John Sexton 6-2: Nathan Mann 6-1: Sean McCurdy, Nils-Paul Skåra

#### **BY STATE**

ARIZONA (1): David Schneider ILLINOIS (1): Kyle Carrabine KANSAS (1): Nathan Mann **New JERSEY (1):** Sean McCurdy MISSISSIPPI (1): John Sexton NORTH CAROLINA (2): Steven Hess, Marcus Kitts SOUTH CAROLINA (1): Alex Smith TEXAS (1): Peter Stein VIRGINIA (3): Chris Darnell, Chris Statton, Danny Sumner

#### **BY COUNTRY**

CANADA (1): Vali Lazarescu LITHUANIA (1): Laimis Kisielius Norway (1): Nils-Paul Skåra

#### **BY POSITION**

GUARDS (7): Kyle Carrabine, Vali Lazarescu, Nathan Mann, Sean McCurdy, David Schneider, John Sexton, Nils-Paul Skåra Forwards (8): Steven Hess, Chris Darnell, Laimis Kisielius, Marcus Kitts, Alex Smith, Peter Stein, Chris Startton, Danny Sumner



VS. LOYOLA (CHICAGO) | FEB. 23, 2008 | WILLIAMSBURG, VA. | 1:00 PM

### THE LAST TIME...

#### TEAM

Played AP No. 1 team: at #1 Duke, L - 97-61, 12/30/91 Defeated team ranked 2-10 by AP: vs. #2 North Carolina, 78-75, 12/7/77

Defeated team ranked in the AP Top 25: vs. #2 North Carolina, 78-75, 12/7/77

Defeated A.P. top 25 on the road: at #8 West Virginia, 89-76, 3/3/61

#### W&M INDIVIDUALS

Had a triple-double: Never

Had a double-double: Corey Cofield (19 pts., 11 rebs.) at Northeastern,  $2\!/\!2/06$ 

Had 30-plus points and 10-plus rebounds: Jeff Cohen (49 pts., 31 rebs.) vs. Richmond, 2/25/61

Four players in double figures: Nathan Mann (13), Laimis

Kisielius (12), Danny Sumner (12) and David Schneider (12) vs. Drexel, 2/20/08

Five players in double figures: Laimis Kiselius (15), John Sexton (15), Nathan Mann (11), David Schneider (10) and Peter Stein (10) vs. UNC Wilmington, 2/2/08

Six players in double figures: Todd Cauthorn (17), Thomas Roberts (14), Brendan Connor, Matt Verkey (13 each), Sean Duff (12), and David Cully (11) vs. Shenandoah, 12/22/92

Scored 30-39 points: Adam Hess (36) at Drexel, 2/7/04 Scored 40-49 points: Jeff Cohen (49) vs. Richmond, 2/25/61 Two or more players score 20-29 points in the same game: Nick D'Antoni (25) and Nathan Mann (25) vs. George Mason, 2/12/05 Perfect at FT line (10 att.): Adam Hess (12-12) vs. VCU, 1/18/03 Perfect beyond 3-point line (5 att.): Never

Had 15-19 Rebounds: Adam Hess (15) at VCU, 2/25/02

Had 10 or more assists: Nick D'Antoni (11) at George Mason, 1/31/04

Had 6 or more steals: David Schneider (6) vs. Drexel, 2/20/08 Had 5 or more blocked shots: David Cully (10) vs. George Mason, 2/26/96

#### **OPPONENT INDIVIDUALS**

Had a triple-double: Michael Anderson (10 pts., 11 rebs., 10 assts.), Drexel, 11/30/85

Had a double-double: Junior Hairston (21 pts, 11 rebounds), at Towson, 2/16/08

Four players in double figures: Daniel Fountain (23), Chad Tomko (14), Todd Hendley (11) and Vladimir Kuljanin (10) at UNC Wilmington, 2/13/08

Five players in double figures: Durell Vinson (27 pts.), Mark Porter (22), Jamal Smith (11), Joey Mundweiler (10) and James Ulrich (1), Wagner, 11/20/07

Six players in double figures: Vic Hamilton (24), Jonathan Kerner (16), Deron Rippey (14), Tim Basham (11), Othello Meadows (11), and Tony Parham (11), East Carolina, 2/14/96

Scored 30-39 points: J.J. Hickson (31 pts.), N.C. State, 11/15/07 Scored 40-49 points: Anton Gill (40 pts.), East Carolina, 1/19/94 Two or more players score 20-29 points in the same game: Reggie Williams (27) and Austin Kenon (25), VMI, 12/20/07 Perfect at FT line (10 att.): Bill Mayew (14-14), UNCW, 1/29/97 Had 15-19 Rebounds: Vladimir Kuljanin (19 Rebs.), at UNCW, 2/13/08

Had 10 or more assists: T.J. Carter (10), at UNCW, 2/13/08 Had 6 or more steals: Tramayne Hawthorne (6), Drexel, 1/23/08 Had 5 or more blocked shots: Shawn James (8), Northeastern, 2/2/06

#### W&M FIELD GOAL SHOOTING

Shot 50 percent or better: .529 vs. Hofstra, 2/6/08 Shot 60 percent or better: .609 vs. Georgia State, 1/27/07 Shot 70 percent or better: .746 vs. Virginia Wesleyan, 2/1/84 Made 30-39 field goals: 33 vs. Montreat, 12/22/07 Made 40-49 field goals: 43 vs. George Mason, 2/27/95 Made 50 or more field goals: not since1986-87 Attempted 60-69 field goals: 62 at UNCW, 2/13/08 Attempted 70-79 field goals: 72 at Northeastern, 2/2/06 Attempted 80-89 field goals: 84 vs. George Mason, 2/12/05 Attempted 90 or more field goals: not since1986-87

#### **OPPONENT FIELD GOAL SHOOTING**

Shot 50 percent or better: .509, at UNCW, 2/13/08 Shot 60 percent or better: .614, Navy, 11/28/06 Shot 70 percent or better: .705, Navy, 3/8/85 Made 30-39 field goals: 32, Wagner, 11/20/07 Made 40-49 field goals: 40, George Mason, 2/27/95 Made 50 or more field goals: not since 1986-87 Attempted 60-69 field goals: 63, VMI, 12/20/07 Attempted 70-79 field goals: 71, Old Dominion, 2/9/06 Attempted 80-89 field goals: 80, Kansas State, 11/11/06 Attempted 90 or more field goals: 94, George Mason, 2/27/95

#### W&M THREE-POINT SHOOTING

Shot 50 percent or better: .667 (10-15) at James Madison, 1/30/08 Shot 60 percent or better: .667 (10-15) at James Madison, 1/30/08 Shot 70-79 percent: .750 vs. Old Dominion, 2/17/01 Made 10-14 3-point field goals: 11 vs. Hofstra, 2/6/08 Made 15 or more 3-pt. field goals: 16 vs. George Mason, 1/24/96 Attempted 20-29 3-point field goals: 23 at Towson, 2/16/08 Attempted 30-39 3-point field goals: 31 at UNC Wilmington, 2/13/08

#### **OPPONENT THREE-POINT SHOOTING**

Shot 50 percent or better: .579, Georgia State, 3/2/07 Shot 60 percent or better: .643 at Navy, 11/28/06 Shot 70-79 percent: .750 vs. Richmond, 11/30/88 Shot 80 percent or better: .800 vs. Wake Forest, 2/4/91 Made 10-14 3-point field goals: 11 at Towson, 2/16/08 Made 15 or more 3-point field goals: 17 at VCU, 2/19/03 Attempted 20-29 3-point field goals: 23 at Towson, 2/16/08 Attempted 30-39 3-point field goals: 35 vs. VMI, 12/20/07



VS. LOYOLA (CHICAGO) | FEB. 23, 2008 | WILLIAMSBURG, VA. | 1:00 PM

8

### 2007-08 W&M MEN'S BASKETBALL GAMES NOTES

### THE LAST TIME...

#### W&M FREE THROW SHOOTING

Shot 80 percent or better: .870 (20-23) vs. Drexel, 2/20/08 Shot 90 percent or better: .938 (15-16) vs. HBU, 11/25/07 Shot 100 percent: 1.000 (13-13) at Drexel, 2/7/04 Made 20-29 free throws: 20 vs. Drexel, 2/20/08 Made 30-39 free throws: 32 vs. Hartford, 11/19/04 Made 40 or more free throws: not since1964 Attempted 10 or fewer free throws: 5 at Towson, 2/16/08 Attempted 30-39 free throws: 30 vs. James Madison, 1/9/08 Attempted 40-49 free throws: 41 vs. Hartford, 11/19/04 Attempted 50-59 free throws: not since 1986-87 Attempted 60 or more free throws: not since1964

#### **OPPONENT FREE THROW SHOOTING**

Shot 80 percent or better: .944 (17-18) vs. Hofstra, 2/6/08 Shot 90 percent or better: .944 (17-18) vs. Hofstra, 2/6/08 Shot 100 percent: 1.000 (17-17) vs. Old Dominion, 1/26/08 Made 20-29 free throws: 20 at Drexel, 1/23/08 Made 30-39 free throws: 31 vs. VCU, 1/10/07 Made 40 or more free throws: not since1964 Attempted 10 or fewer free throws: 2 at Richmond, 11/28/07 Attempted 30-39 free throws: 37 vs. VCU, 1/10/07 Attempted 40-49 free throws: 42 at George Mason, 1/3/02 Attempted 50-59 free throws: not since 1986-87 Attempted 60 or more free throws: not since1964

#### **W&M SCORING**

Scored 80 or more points: 87 vs. Montreat, 12/22/07 Scored 90 or more points: 90 vs. Georgia State, 2/4/06 Scored 100 or more points: 101 vs. Elon, 12/22/98 Scored 110 or more points: 116 vs. George Mason, 2/27/94

#### **OPPONENT SCORING**

Scored 80 or more points: 83 vs. VMI, 12/20/07 Scored 90 or more points: 90 at VCU, 1/29/07 Scored 100 or more points: 104 vs. George Mason, 2/12/05 Scored 110 or more points: 127 at Virginia Tech, 1/29/73

#### W&M REBOUNDING

Had 40 or more rebounds: 45 at Hampton, 12/29/07 Had 50 or more rebounds: 51 vs. Maine, 11/18/06 Had 60 or more rebounds: 67 vs. Marymount, 11/29/95

#### **OPPONENT REBOUNDING**

Had 40 or more rebounds: 41 at UNCW, 2/13/08 Had 50 or more rebounds: 59 at Kansas State, 11/11/06 Had 60 or more rebounds: 60 at VMI, 2/10/65

#### W&M ASSISTS

Had 20 or more assists: 21 vs. Hofstra, 2/6/08 Had 30 or more assists: 33 vs. George Mason, 2/27/95

#### **OPPONENT ASSISTS**

Had 20 or more assists: 20 at Wagner, 11/20/07 Had 30 or more assists: not since 1964

#### W&M BLOCKED SHOTS

Had 10 or more blocked shots: 17 vs. George Mason, 2/26/96

**OPPONENT BLOCKED SHOTS** 

Had 10 or more blocked shots: 13 vs. Drexel, 1/5/06

#### **W&M STEALS**

Had 10 or more steals: 13 vs. Drexel, 2/20/08 Had 15 or more steals: 19 at Virginia Tech, 12/23/03

#### **OPPONENT STEALS**

Had 10 or more steals: 11 at Northeaster, 2/9/08 Had 15 or more steals: 15 at Drexel, 1/23/08

#### MISCELLANEOUS

Two W&M PLAYERS HAD A DOUBLE-DOUBLE IN THE SAME GAME: Adam Hess (23 pts., 10 rebs.) and Zeb Cope (11 pts., 11 rebs.) vs. Towson, 3/5/04

W&M PLAYER LED THE TEAM IN POINTS, REBOUNDS AND ASSISTS IN THE SAME GAME: Laimis Kisielius (22 points, 4 rebounds, 3 assists) at VCU, 1/29/07

**W&M PLAYED 2OT:** vs. George Mason, 2/12/05 (L, 104-99)

**W&M PLAYED 3OT:** vs. Virginia Tech, 1/21/81 (W 48-46)

W&M PLAYED 4OT: Never

**W&M SHOT 70 PERCENT FROM THE FLOOR IN A HALF:** .762 (2nd Half) at James Madison, 2/7/07

W&M SHOT 60 PERCENT FROM THE FLOOR IN A HALF: .647 (11-of-17) (2nd half) at James Madison, 1/30/08

W&M Shot less than **30** percent from the floor in a half: .296 (8-of-27) (1st Half) vs. Drexel, 2/20/08

**W&M** Held an Opponent Below 10 percent shooting in a half: .091 (2-of-22) (1st Half) James Madison, 1/24/01

W&M Held an Opponent Below 20 percent shooting for the game: .197 (15-of-76), VMI, 1/17/96

**W&M** OVERCAME A DEFICIT IN THE FINAL FIVE MINUTES TO WIN A GAME: Overcame 51-47 deficit to win 55-53 (Northeastern, H, 1/16/08)

**W&M** OVERCAME A HALFTIME DEFICIT IN TWO CONSECUTIVE GAMES: Overcame 26-24 deficit to win 70-67 (James Madison, A, 1/30/08) Overcame 32-30 deficit to win 70-66 (UNCW, H, 2/2/08)

**W&M** OVERCAME A HALFTIME DEFICIT IN THREE CONSECUTIVE GAMES: Overcame 30-27 deficit to win 69-66 (James Madison, H, 1/9/08) Overcame 35-26 deficit to win 60-58 (Georgia State, A, 1/12/08) Overcame 34-22 deficit to win 55-53 (Northeastern, H, 1/16/08)



In four seasons at W&M, head coach Tony Shaver has led a turnaround of Tribe basketball. During 2006-07 season, W&M enjoyed a breakout season, winning 15 Division I games for only the fifth time in school history. Shaver, though, believes 15 wins is only a rung on the ladder to becoming a perennial Colonial Athletic Association contender. Shaver has spent 21 seasons of coaching at the collegiate level and enters his 32nd season as a head coach.

"I do not want anyone to limit the vision of our program," Shaver said. "I am used to winning as a coach, and last season was a great step towards where I know this program can end up. As a staff, we expect big things not only from our players, but from our program as a whole."

Shaver earned CollegeInsider.com Colonial Athletic Association Coach of the Year honors after guiding the Tribe to a 15-15 record. It marked just the second time in the last 20 years W&M had won 15 games. Shaver also led his troops to eight wins during the tough CAA portion; only the third time in the 22-year history of the league the Tribe has accomplished that feat. Another telling stat of the progression of the program was the four CAA road victories, highlighted by a 67-63 win over 2006 Final Four participant George Mason. In Shaver's first four seasons, W&M had won only three road affairs.

The 2006-07 season brought about a change in styles for the 31st W&M head coach. After spending much of his career coaching an up-tempo offense, featuring a trapping defense, Shaver switched over to a more perimeter-oriented attack last season. The Tribe offensive scheme now spreads the floor and relies on spacing, effective perimeter shooting and players reading and reacting to teammates' cuts and motion. Defensively, W&M employs a plethora of defensive systems to throw off opposing offenses.

The new style led to the Tribe ranking among the top 50 in the country in 3-point field goal defense as well as holding its opponents to 64.2 points per game, the best mark since the 1997-98 season. The College also established school records for 3-point field goals made and 3-point field goals attempted. The success of the new approach was never more evident than in the Tribe's Feb. 14 victory over eventual National Invitational Tournament participant Drexel, 60-47, in Williamsburg. It was the lowest point production for Drexel in four seasons, and marked the highest ranked team, in terms of RPI, that W&M had defeated since 2001.

During the 2005-06 season, W&M started 4-1, marking the best start for the Tribe team since opening the 1992-93 campaign with a 6-1 record. The 4-1 start for the 2005-06 squad though was the first time in school history that the Tribe has opened a year with at least four wins in its first five games against current Division I opponents. Included in those four victories was a 70-60 win at Hampton, which went on to make the NCAA Tournament.

In November 2005, Shaver was inducted into the Episcopal High School Hall of Fame. He led EHS for 10 seasons from 1976-86. Shaver has been inducted into the Hall of Fame at both of his head coaching stops prior to taking over the reigns at W&M.

There have been individual successes as well for the Green and Gold under Shaver's reign. On four occasions, a W&M player has been named All-CAA under Shaver, while another four have been named to the CAA All-Rookie Team. 2004 graduate Adam Hess, currently playing professionally in France, became the first player in school history to lead the CAA in scoring. An outstanding student and athlete, Hess was named the CAA Male Scholar-Athlete of the Year (for all sports) and was a First-Team Academic All-American and all-conference selection as a senior. W&M players have also enjoyed success in the classroom under Shaver, as on seven occasions a Tribe player has been named to the CAA All-Academic team over the last four seasons, including a programhigh three in 2007.

Shaver was named the head coach of the Tribe on May 2, 2003. He came to W&M after coaching 17 seasons at Hampden-Sydney, compiling a record of 358-121 (.747). He turned the Tigers into a Division III national powerhouse, leading the men's basket-ball team to eight Old Dominion Athletic Conference titles, 12 20-win seasons and 11 NCAA Division III Tournament appearances. The winningest basketball coach in the program's history, he was named the ODAC and South Region Coach of the Year in 1995, 1999 and 2000, and was picked as the Virginia Sports Information Directors Division II-III Coach of the Year in 1997, 1999 and 2000.

In 2003, Shaver took the Tigers to the NCAA Division III Final Four, as his team finished with a record of 28-4. In 1999, Shaver led H-SC to the national championship game, where the Tigers lost by one point in double-overtime to Wisconsin-Platteville. The team finished 29-3, setting a school record for most wins in a season.

2

LOYOLA

**ICH** 

5

FEB

. 23

, 2008

WILLIAMSBURG, VA.

**1:00 PN** 

Prior to taking over at Hampden-Sydney for the 1986-87 campaign, Shaver spent 10 years as the head boys' basketball coach at Episcopal High School in Alexandria, Virginia. He was named the Virginia State Private School Coach of the Year in 1986, and was twice picked as the Alexandria Coach of the Year, while winning 73 percent of his games.

A 1976 graduate of North Carolina, Shaver was a guard on the Tar Heel men's basketball team from 1972-75 under head coach Dean Smith. Originally a walk-on, he earned a scholarship his rookie season, when he was awarded the prestigious Butch Bennett Award, presented to the freshman who exemplifies determination, sportsmanship and sacrifice for the team. Shaver was voted the honoree by his teammates.

A native of High Point, North Carolina, Shaver and his wife, Ann, are the parents of three sons: Christopher (26), Austin (23) and Jackson (16). Christopher is currently pitching with the Chicago Cubs organization after a former standout career with the Tribe's baseball team. Austin is working toward a graduate degree in sports leadership at VCU, while working as a graduate assistant with the Ram basketball program. Jackson is a junior at Jamestown High School, and plays both basketball and baseball for the Eagles.





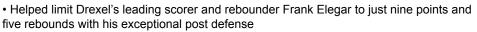
1:00

WILLIAMSBURG, VA.

VS. LOYOLA (CHICAGO) | FEB. 23, 2008

## 2007-08 W&M MEN'S BASKETBALL GAMES NOTES

### 5 So. - F/C - 6-10 - 235 - Charlotte. N.C./Gaston Day School



- Missed games at UNCW and Towson due to injury
- Led the W&M bench in scoring on three occasions
- · Pulled down at least three rebounds off the bench on 14 occasions this season
- Had a career day at Georgia State (1/12/08) with nine points on 4-of-6 shooting to go along with a career-best six rebounds
- Scored six points and pulled down three important rebounding in the Tribe's comeback victory over James Madison (1/9/08)
- Tallied four points against Delaware (1/2/08), hitting 2-of-3 from the field, including a nifty driving lay-up in the first half

• Logged 16 minutes against Fairfield (12/31/07) and finished with two points and pull down at four rebounds

Tallying five rebounds against Montreat (12/22/07)

· Scored four points and pulled down three rebounds off the bench against VMI (12/20/07)

• With the frontline in foul trouble, came off the bench and contributed a career-high tying four points to go along with a rebound and a block in 14 minutes at James Madison (2/7/07)

• Had a two-handed dunk in the second-half against James Madison (1/31/07)

• Played a then-career-high 15 minutes off the bench at Old Dominion (1/24/07) and finished with two points, three rebounds, a blocked shot and two steals

· Registered his first career assist and tallied a career-best four points vs. UMBC (12/22/06)

 After missing most of the week prior to the Kansas State game due to illness, came off the bench to score three points, pull down three rebounds and block a shot in 11 minutes of action

			HE	55' 20	07-08	GAN	1E-BY-	GΔN	IF STA	TIST	2)T					
Date	Орр	Min	FG-A	Pct	3FG-A	Pct	FT-A	Pct	0-D	Tot	PF	Α	то	в	s	Pts
N10	at Georgetown	2	0-0	.000	0-0	.000		.000	0-0	0	0	0	1	0	0	0
N15	at N.C. State	12	0-4	.000	0-1	.000		.000	1-1	2	5	ŏ	1	ŏ	ŏ	ŏ
N20	at Wagner	2	0-0	.000	0-0	.000		.000	0-0	ō	ŏ	ŏ	Ó	ŏ	ŏ	õ
N25	Houston Baptist	3	0-0	.000	0-0	.000	0-0	.000	0-0	ō	1	õ	1	õ	õ	õ
N28	at Richmond	Ŭ					DNP			Ũ	•	Ŭ		•	Ũ	•
D5	at VCU						DNP									
D7	at North Florida	2	1-1	1.000	0-0	.000	0-0	.000	0-1	1	1	0	0	0	0	2
D20	VMI	8	1-1	1.000	0-0	.000	2-2 1	.000	0-3	3	1	1	Ó	0	Ó	4
D22	Montreat	8	1-3	.333	0-0	.000	2-5	.400	3-2	5	0	1	1	0	1	4
D29	at Hampton	7	2-3	.667	0-0	.000		.000	3-1	4	0	0	0	0	0	4
D31	Fairfield	16	1-3	.333	0-1	.000		.000	1-3	4	2	1	1	1	0	2
J2	Delaware	15	2-3	.667	0-0	.000		.000	0-4	4	2	0	1	0	2	4
J5	at Old Dominion	14	1-1	1.000	0-0	.000		.667	1-3	4	3 2	1	1	0	2	4
J9	James Madison	21	3-3	1.000	0-0	.000		.000	0-3	3	2	0	3	0	1	6
J12	at Georgia State	20	4-6	.667	0-0	.000		.000	1-5	6	0	2	2	0	2	9
J16	Northeastern	11	0-0	.000	0-0	.000		.000	0-2	2	2	0	1	1	0	0
J19	Towson	5	0-0	.000	0-0	.000		.000	0-1	1	0	0	1	0	0	0
J23	at Drexel	9	0-0	.000	0-0	.000		.000	1-3	4	1	0	0	1	0	0
J26	Old Dominion	14	1-2	.500	0-0	.000		.000	0-3	3	1	0	2	1	0	2 4
J30	at James Madiso		2-3	.667	0-0	.000		.000	1-2	3	2 0	1	0	0	0	
F2	UNC Wilmington	11	0-1	.000	0-1	.000		.000	2-1	3	0	0	0	0	0	0
F6	Hofstra	12	2-3	.667	0-0	.000		.000	0-1	1	2 1	0	0	0	1	4
F9	at Northeastern	5	0-0	.000	0-0	.000		.000	1-0	1	1	0	3	0	0	0
F13	at UNCW						DNP									
F16	at Towson	~	~ 1	.000		000	DNP	000	0.0	~	~	~	1	~		•
F20	Drexel	9	0-1	.000	0-0	.000	0-0	.000	0-0	0	0	0	1	0	1	0
F23	Loyola (Chicago)															
F27 M1	at George Mason VCU															
• Garr	nes started															

#### **SINGLE-GAME HIGHS**

•		
Points Season Career	9 at Georgia State (1/12/0 9 at Georgia State (1/12/0	
FIELD GOALS Season Career	4 at Georgia State (1/12/0 4 at Georgia State (1/12/0	
FIELD GOAL A Season Career	ттемртs 6 at Georgia State (1/12/0 6 at Georgia State (1/12/0	
<b>3-POINT FIELD</b> Season Career	Goals Nor Nor	
3-POINT FIELD	Goal Attempts 1 vs. Fairfield (12/31/0	7)

3-POINT FIELD	GOAL ATTEMPTS
Season	1 vs. Fairfield (12/31/07)
	1 at N.C. State (11/15/07)
Career	1 vs. Fairfield (12/31/07)
	1 at N.C. State (11/15/07)

#### FREE THROWS

Season	2, three time, most recently
	at Old Dominion (1/5/08)
Career	2, five times, most recently
	at Old Dominion (1/5/08)

#### FREE THROW ATTEMPTS

Season	5 vs. Montreat (12/22/07)
Career	5 vs. Montreat (12/22/07)

#### REBOUNDS

Career STEALS Season

Career

Season 6 at Georgia State (1/12/08) Career 6 at Georgia State (1/12/08)

Assists Season

2 at Georgia State (1/12/08) 2 at Georgia State (1/12/08)

2, three times, most recently at Georgia State (1/12/08) 2. four times, most recently at Georgia State (1/12/08)

#### **BLOCKED SHOTS**

1. four times, most recently Season vs. Old Dominion (1/26/08) Career 1, 10 times, most recently vs. Old Dominion (1/26/08)

#### MINUTES

Season 21 vs. James Madison (1/9/08) 21 vs. James Madison (1/9/08) Career

HESS'	CAREER	STATISTICS
пеээ	CAREER	JIAIIJICJ

Season	G-GS	Min-Avg	FG-A	Pct	3FG-A	Pct	FT-A	Pct	OR-DR	Reb-Avg	PF-FO	Α	то	Blk	St	Pts-Avg
2006-07	23-0	141-6.1	9-17	.529	0-0	.000	7-16	.438	4-18	22-1.0	28-1	5	11	6	2	25-1.1
2007-08	22-0	218-9.9	21-38	.553	0-3	.000	7-14	.500	15-39	54-2.5	26-1	7	20	4	10	49-2.2
Career	45-0	359-8.0	30-55	.545	0-3	.000	14_30	.467	19-57	76-1.7	54-2	12	31	10	12	74-1.6

#### HESS' CAA STATISTICS

Season	G-GS	Min-Avg	FG-A	Pct	3FG-A	Pct	FT-A	Pct	OR-DR	Reb-Avg	PF-FO	Α	то	Blk	St	Pts-Avg
2006-07	13-0	74-5.7	4-5	.800	0-0	.000	0-1	.000	1-10	11-0.8	16-1	4	6	4	2	8-0.6
2007-08	13-0	158-12.2	15-23	.652	0-1	.000	3-5	.600	7-28	35-2.7	16-0	4	15	3	9	33-2.5
Career	26-0	232-8.9	19-28	.679	0-1	.000	3-6	.500	8-38	46-1.8	32-1	8	21	7	11	41-1.6

5

21

#### **SINGLE-GAME HIGHS**

				t <b>ř G</b>	- 6-4	<b>- 19</b>	0 - B	ross	ard, (	Que	bec/	Cha	amp	lai	n St	. Lai	mbe	ert
Career FIELD <b>G</b> OALS Season	3 at North Florida (12/7/07) 3 at North Florida (12/7/07) 1 at North Florida (12/7/07)	• Sa poin	ade his CA w the first a hts on a lay	action ( /-up in	of his the s	W&M econ	l care d half	er at N and f	lorth F inishe	lorid d wit	a (12/ th thre	7/07 e po	), sc pints	oring on t	g his the n	first ight		•
areer	1 at North Florida (12/7/07)		ayed three ayed for he															
FIELD GOAL AT	TEMPTS	the	College of	Cham														
	1 at North Florida (12/7/07)		sion I taler ated the No		07 pr	معمم	nt in C	`anad	a by F	loon	etare(	ana	, che	om				
	1 at North Florida (12/7/07)		Ined MVF								510150	Jana	iua.u	.0111				
<b>3-Point Field (</b> Season Career	Goals	the	Q-Ball All-	Star C	lassic	: dunk	< cont	est					•					•
	GOAL ATTEMPTS	Toro	veraged 20 onto and C	ttawa	-	-			-			-		-		-		
Season Career			the 2005- mplain tea					s Athle	etic A	SSOC	iation	(CC	AA)	Nat	tiona	ls, h	elpe	d his
FREE THROWS			<b>P</b>			-												
Season Career	1 at North Florida (12/7/07) 1 at North Florida (12/7/07)																	
REE THROW A																		
	2 at North Florida (12/7/07) 2 at North Florida (12/7/07)																	
REBOUNDS																		
Season	1 at North Florida (12/7/07) 1 at North Florida (12/7/07)																	
Assists	· · ·																	
Season Career																		
						60110	- 200	7 00 /			CAME	ста	ттет	TCC			-	
<b>S</b> teals Season		Date		Min			<b>5 200</b> 3FG-A		GAME- FT-A DNP	BY-C	GAME O-D		TIST PF	TICS	то	в	s	Pts
<b>S</b> teals Season		N10 N15 N20	at Georgetowr at N.C. State at Wagner	Min					<b>FT-A</b> DNP DNP DNP					rics		в	s	Pts
Steals Season Career Blocked Shots	5	N10 N15 N20 N25 N28	at Georgetown at N.C. State at Wagner Houston Bapti at Richmond	Min					FT-A DNP DNP DNP DNP DNP					rics		в	s	Pts
Steals Season Career Blocked Shots Season	S	N10 N15 N20 N25 N28 D5 D7	at Georgetown at N.C. State at Wagner Houston Bapti at Richmond at VCU at North Florid	Min st		Pct	3FG-A		FT-A DNP DNP DNP DNP DNP DNP DNP 1-2					0		<b>B</b> 0	<b>s</b> 0	Pts 3
STEALS Season Career BLOCKED SHOTS Season Career	S	N10 N15 N20 N25 N28 D5 D7 D20 D22	at Georgetown at N.C. State at Wagner Houston Bapti at Richmond at VCU at North Florid VMI Montreat	Min st	FG-A	Pct	3FG-A	Pct	FT-A DNP DNP DNP DNP DNP 1-2 DNP 0-0	Pct	O-D			Α	то			
STEALS Season Career BLOCKED SHOTS Season Career MINUTES		N10 N15 N20 N25 N28 D5 D7 D20 D22 D29 D31	at Georgetowr at N.C. State at Wagner Houston Bapti at Richmond at VCU at North Florid VMI Montreat at Hampton Fairfield	Min st	FG-A 1-1	Pct 1.000	<b>3FG-A</b> 0-0	Pct .000	FT-A DNP DNP DNP DNP DNP 1-2 DNP 0-0 DNP 0-0	Pct .500	<b>О-D</b> 0-1	Tot 1	<b>PF</b>	<b>А</b> 0	<b>то</b> 0	0	0	3
STEALS Season Career BLOCKED SHOTS Season Career MINUTES Season	s 4 vs. Montreat (12/22/07) 4 vs. Montreat (12/22/07)	N10 N15 N20 N25 D7 D7 D20 D22 D29 D31 J2 J5 J9	at Georgetown at N.C. State at Wagner Houston Bapti at Richmond at VCU at North Florid VMI Montreat at Hampton Fairfield Delaware at Old Dominid James Madisc	Min st a 1 4 3 on	<b>FG-A</b> 1-1 0-0	Pct 1.000 .000	3FG-A 0-0 0-0	Pct .000 .000	FT-A DNP DNP DNP DNP DNP 1-2 DNP 0-0 DNP	Pct .500 .000	<b>О-D</b> 0-1 0-0	<b>Tot</b> 1 0	<b>PF</b> 0 0	<b>A</b> 0 0	то 0 2	0 0	0 0	3 0
STEALS	4 vs. Montreat (12/22/07)	N10 N15 N20 N25 D5 D7 D20 D29 D31 J2 J5 J9 J12 J16 J19	at Georgetown at N.C. State at Wagner Houston Bapti at Richmond at VCU at North Florid VMI Montreat at Hampton Fairfield Delaware at Old Dominit James Madisc at Georgia Sta Northeastern Towson	Min st a 1 4 3 on	<b>FG-A</b> 1-1 0-0	Pct 1.000 .000	3FG-A 0-0 0-0	Pct .000 .000	FT-A DNP DNP DNP DNP DNP DNP 1-2 DNP 0-0 DNP DNP DNP DNP DNP DNP DNP	Pct .500 .000	<b>О-D</b> 0-1 0-0	<b>Tot</b> 1 0	<b>PF</b> 0 0	<b>A</b> 0 0	то 0 2	0 0	0 0	3 0
STEALS Season Career BLOCKED SHOTS Season Career MINUTES Season	4 vs. Montreat (12/22/07)	N10 N15 N20 N25 D7 D20 D22 D29 D31 J2 J12 J16 J19 J23 J26	at Georgetown at N.C. State at Wagner Houston Bapti at Richmond at VCU at North Florid VMI Montreat at Hampton Fairfield Delaware at Old Dominid James Madisc at Georgia Sta Northeastern Towson at Drexel Old Dominidon	Min st a 1 4 3 on n te	<b>FG-A</b> 1-1 0-0	Pct 1.000 .000	3FG-A 0-0 0-0	Pct .000 .000	FT-A DNP DNP DNP DNP DNP 1-2 DNP 0-0 DNP 0-0 DNP DNP DNP DNP DNP DNP DNP DNP DNP	Pct .500 .000	<b>О-D</b> 0-1 0-0	<b>Tot</b> 1 0	<b>PF</b> 0 0	<b>A</b> 0 0	то 0 2	0 0	0 0	3 0
STEALS Season Career BLOCKED SHOTS Season Career MINUTES Season	4 vs. Montreat (12/22/07)	N10 N15 N20 N25 D5 D7 D20 D20 D20 D20 D31 J2 J5 J9 J12 J16 J19 J23 J26 J30 C26 J30 C26 S26 S26 S20 S26 S20 S26 S25 S25 S25 S25 S25 S25 S25 S25 S25 S25	at Georgetown at N.C. State at Wagner Houston Bapti at Richmond at VCU at North Florid VMI Montreat at Hampton Fairfield Delaware at Old Dominin James Madisc at Georgia Sta Northeastern Towson at Drexel Old Dominion at James Mad UNC Wilmingt	Min st a 1 4 3 on n te	<b>FG-A</b> 1-1 0-0 0-0	Pct	0-0 0-0 0-0	Pct .000 .000	FT-A DNP DNP DNP DNP DNP DNP 1-2 DNP 0-0 DNP 0-0 DNP DNP DNP DNP DNP DNP DNP DNP DNP DNP	Pct .500 .000	О-D 0-1 0-0 0-0	1 0 0	<b>PF</b> 0 0	<ul> <li>0</li> <li>0</li> <li>0</li> </ul>	0 2 0	0 0 0	0 0	3 0 0
STEALS Season Career BLOCKED SHOTS Season Career MINUTES Season	4 vs. Montreat (12/22/07)	N10 N15 N20 N25 D5 D7 D20 D20 D20 D20 D31 J2 J10 J12 J16 J12 J23 J26 J30 F2 F6 F9	at Georgetown at N.C. State at Wagner Houston Bapti at Richmond at VCU at North Florid VMI Montreat at Hampton Fairfield Delaware at Old Dominio James Madisc Northeastern Towson at Drexel Old Dominion at James Mad UNC Wilmingt Hofstra at Northeaster	Min st a 1 4 3 on n te ison on 0+	<b>FG-A</b> 1-1 0-0	Pct 1.000 .000	0-0 0-0 0-0	Pct .000 .000	FT-A DNP DNP DNP DNP DNP DNP DNP DNP DNP DNP	Pct .500 .000	<b>О-D</b> 0-1 0-0	<b>Tot</b> 1 0	<b>PF</b> 0 0	<b>A</b> 0 0	то 0 2	0 0	0 0	3 0
STEALS Season Career BLOCKED SHOTS Season Career MINUTES Season	4 vs. Montreat (12/22/07)	N10 N15 N20 N25 D5 D7 D20 D22 D29 D31 J2 J5 J9 J12 J16 J12 J23 J26 F6 F9 F16	at Georgetown at N.C. State at Wagner Houston Bapti at Richmond at VCU at North Florid VMI Montreat at Hampton Fairfield Delaware at Old Dominion at Georgia Sta Northeastern Towson at James Madi UNC Wilmingt Hofstra at Northeaster at Northeaster	Min st a 1 4 3 on n te ison on 0+	<b>FG-A</b> 1-1 0-0 0-0	Pct	0-0 0-0 0-0	Pct .000 .000	FT-A DNPPDDNPDDNPDDNPDDNPDDNPDDNPDDNPDDNPDDN	Pct .500 .000	О-D 0-1 0-0 0-0	1 0 0	<b>PF</b> 0 0	<ul> <li>0</li> <li>0</li> <li>0</li> </ul>	0 2 0	0 0 0	0 0	3 0 0
STEALS Season Career BLOCKED SHOTS Season Career MINUTES Season	4 vs. Montreat (12/22/07)	N10 N15 N20 N25 D5 D7 D20 D22 D29 D31 J2 J10 J12 J12 J12 J10 J12 J23 J26 J30 F6 F13 F16 F13 F16 F23	at Georgetown at N.C. State at Wagner Houston Bapti at Richmond at VCU at North Florid VMI Montreat at Hampton Fairfield Delaware at Old Dominion at Drexel Old Dominion at James Madisc at Georgia Sté Northeaster Towson at Drexel Old Dominion at James Mad UNC Wilmingt Hofstra at Northeaster Hofstra at Northeaster Loycla (Chica;	Min a 1 a 1 4 3 on n te ison on 0+ n go)	<b>FG-A</b> 1-1 0-0 0-0	Pct	0-0 0-0 0-0	Pct .000 .000	FT-A DNP DNP DNP DNP DNP DNP DNP DNP DNP DNP	Pct .500 .000	О-D 0-1 0-0 0-0	1 0 0	<b>PF</b> 0 0	<ul> <li>0</li> <li>0</li> <li>0</li> </ul>	0 2 0	0 0 0	0 0	3 0 0
STEALS Season Career BLOCKED SHOTS Season Career MINUTES Season	4 vs. Montreat (12/22/07)	N10 N15 N20 N25 D5 D7 D20 D20 D20 D20 D31 J2 J10 J19 J23 J25 J9 J16 J19 J23 J26 J30 F2 F6 F13 F16 F23 F23 F27 M1	at Georgetown at N.C. State at Wagner Houston Bapti at Richmond at VCU at North Florid VMI Montreat at Hampton Fairfield Delaware at Old Dominioi James Madisc at Georgia Sta Northeastern Towson at James Madi UNC Wiimingt Hofstra at Northeaster at Northeaster	Min a 1 a 1 4 3 on n te ison on 0+ n go)	<b>FG-A</b> 1-1 0-0 0-0	Pct	0-0 0-0 0-0	Pct .000 .000	FT-A DNPPDDNPDDNPDDNPDDNPDDNPDDNPDDNPDDNPDDN	Pct .500 .000	О-D 0-1 0-0 0-0	1 0 0	<b>PF</b> 0 0	<ul> <li>0</li> <li>0</li> <li>0</li> </ul>	0 2 0	0 0 0	0 0	3 0 0
STEALS Season Career BLOCKED SHOTS Season Career MINUTES Season Career	4 vs. Montreat (12/22/07) 4 vs. Montreat (12/22/07)	N10 N15 N20 N25 D5 D7 D20 D20 D20 D20 D20 D31 J2 J16 J19 J23 J26 J30 F2 F2 F6 F9 F13 F16 F20 F23 F23 F24 F3 F10 F23 F24 F3 F3 F3 F3 F3 F3 F3 F3 F3 F3 F3 F3 F3	at Georgetown at N.C. State at Wagner Houston Bapti at Richmond at VCU at North Florid VMI Montreat at Hampton Fairfield Delaware at Old Dominin James Madisc at Georgia Sta Northeastern Towson at James Madisc Northeastern at Northeastern at Northeastern at Northeastern at Northeastern at Northeastern at Northeastern at UNCW at Towson Drexel Loyola (Chica; at George Mai	Min a 1 a 1 4 3 on n te ison on 0+ n go)	<b>FG-A</b> 1-1 0-0 0-0	Pct	0-0 0-0 0-0	Pct .000 .000	FT-A DNPPDDNPDDNPDDNPDDNPDDNPDDNPDDNPDDNPDDN	Pct .500 .000	О-D 0-1 0-0 0-0	1 0 0	<b>PF</b> 0 0	<ul> <li>0</li> <li>0</li> <li>0</li> </ul>	0 2 0	0 0 0	0 0	3 0 0
STEALS Season Career BLOCKED SHOTS Season Career MINUTES Season Career	4 vs. Montreat (12/22/07) 4 vs. Montreat (12/22/07) VS CAREER STATISTIC	N10 N15 N20 N25 N26 D5 D7 D20 D20 D20 D20 D20 D20 D31 J2 J16 J30 J25 J5 J9 J16 J10 J23 J26 J30 F2 F2 F2 F2 F2 F3 F16 F23 F23 F23 F23 F23 F23 F23 F23 F23 F23	at Georgetown at N.C. State at Wagner Houston Bapti at Richmond at VCU at North Florid VMI Montreat at Hampton Fairfield Delaware at Old Dominio James Madisc at Georgia Sta Northeastern Towson at James Mad UNC Wilmingt Hofstra at Northeastern t UNCW at Towson Drexel Loyola (Chicara at George Mai VCU es started	Min Min st a 1 4 3 on n te ison 0+ n 30) ()+ () () () () () () () () () ()	<b>FG-A</b> 1-1 0-0 0-0	Pct 1.000 .000 .000	3FG-A 0-0 0-0 0-0	Pct .000 .000	FT-A DNP DNP DNP DNP DNP DNP DNP DNP DNP DNP	Pct .500 .000 .000	О-D 0-1 0-0 0-0	1 0 0	<b>PF</b> 0 0 0 0	<b>A</b> 0 0 0	0 2 0	0 0	0 0 0	3 0 0

2001 00		0 2.0		1.000	00	.000		.000	01	1 0.0	00	•	-	•	•	0 0.0
Career	4-0	8-2.0	1-1	1.000	0-0	.000	1-2	.500	0-1	1-0.3	0-0	0	2	0	0	3-0.8
LAZAR	ESCU'S	CAA STA	TISTICS													
Season	G-GS	Min-Avg	FG-A	Pct	3FG-A	Pct	FT-A	Pct	OR-DR	Reb-Avg	PF-FO	Α	то	Blk	St	Pts-Avg
2007-08	1-0	0-0.0	0-0	.000	0-0	.000	0-0	.000	0-0	0-0.0	0-0	0	0	0	0	0-0.0
Career	1-0	0-0.0	0-0	.000	0-0	.000	0-0	.000	0-0	0-0.0	0-0	0	0	0	0	0-0.0

# So. - G - 6-3 - 175 - Phoenix. Ariz./Brophy Prep



• Finished with a career-high six steals against Drexel (2/20/08) to go along with 12 points and five rebounds

 The six steals were the fourth-best single game total in school history and the best in four seasons

• Led W&M with 13 points and six rebounds at Towson (2/16/08), including a 3-of-5 effort from 3-point range

- Currently ranks fourth in the CAA and 73rd nationally in assist-to-turnover ratio at 1.88 · Connected on a trio of 3-point field goals and finished with 10 points while dishing out six
- assists compared to zero turnovers against UNCW (2/2/08)
- Hit for 16 points in the Tribe's comeback victory over James Madison (1/9/08)

 Scored a career-high 24 points, including 22 in the second half at Old Dominion (1/5/08), and also added a career-high tying four steals

- · Broke out of a shooting slump, knocking down 4-of-6 from 3-point range against the Monarchs
- Led W&M in points (15) and assists (4) in the CAA opener at VCU (12/5/07)

· Equaled his career high with seven assists compared to only one turnover at Richmond (11/28/07)

- Has led W&M in scoring with 18 at Wagner (11/20/07) and 19 agianst Houston Baptist (11/25/07)
- CAA All-Rookie Selection in 2006-07

1:00

WILLIAMSBURG.

VS. LOYOLA (CHICAGO) | FEB. 23, 2008

• Named CAA Rookie of the Week on two occasions (Nov. 13 and Jan. 8)

 Connected on a career-high tying four 3-point field goals, scoring 13 points and pulling down a team-high eight rebounds vs. Northeastern (1/6/07)

- Led the Tribe in points (18), rebounds (9), assists (7), steals (4) and minutes played (38) at Kansas State (11/11/06)
- Father, Jeff Schneider, played basketball at Virginia Tech and was drafted by the Houston Rockets in the fifth round of the 1982 NBA Draft

		SCHNE		'S 200'	7-08	GAME-BY-	GAME	STA	TIST	TCS				
Date	Opp Mir		Pct	3FG-A	Pct	FT-A Pct	0-D	Tot	PF	A	то	в	s	Pts
N10	<ul> <li>at Georgetown 38</li> </ul>	3 5-12	.417	4-8	.500	0-0 .000	3-4	7	0	4	4	0	2	14
N15	<ul> <li>at N.C. State 34</li> </ul>	4 1-5	.200	1-3	.333	6-6 1.000	4-2	6	0	1	2	0	2	9
N20	at Wagner 32	2 5-9	.556	4-6	.667	4-6 .667	0-3	3	4	3	3	0	0	18
N25	Houston Baptist 28		.545	4-7	.571	3-3 1.000	1-1	2	2 2	3	0	0	2	19
N28	at Richmond 36	3 2-9	.222	2-7	.286	2-2 1.000	1-5	6		7	1	0	2	8
D5	• at VCU 36	6 4-12	.333	2-6	.333	5-6 .833	1-4	5	1	4	1	0	1	15
D7	at North Florida 36	3 2-10	.200	1-3	.333	2-2 1.000	2-3	5	1	4	2	0	2	7
D20	• VMI 34	4-11	.364	3-9	.333	5-7 .714	1-4	5	3	4	5	0	1	16
222	Montreat 26		.400	1-3	.333	4-4 1.000	2-4	6	1	5	1	0	3	9
029	at Hampton 36		.300	1-5	.200	7-7 1.000	2-5	7	4	4	6 2	0	2	14
D31	Fairfield 36	5 1-7	.143	1-5	.200	3-4 .750	0-4	4	3	5	2	0	2	6
J2	Delaware 34	4 0-7	.000	0-6	.000	3-4 .750	1-3	4	4	2	2	0	0	3
J5	<ul> <li>at Old Dominion 34</li> </ul>		.714	4-6	.667	10-12 .833	0-2	2	0	3	1	0	4	24
J9	<ul> <li>James Madison 37</li> </ul>	7 4-9	.444	2-6	.333	6-9 .667	1-2	3	4	2	4	0	0	16
112	<ul> <li>at Georgia State 34</li> </ul>	4-7	.571	2-4	.500	0-0 .000	1-6	7	0	3	1	0	0	10
J16	Northeastern 35		.333	2-6	.333	4-4 1.000	1-2	3	2	1	3	0	2	10
J19	Towson 34		.000	0-2	.000	0-0 .000	0-6	6	4	2	0	0	2	0
J23	at Drexel 39	9 2-6	.333	1-5	.200	0-0 .000	0-7	7	4	3	1	0	3	5
126	Old Dominion 37		.375	2-6	.333	2-2 1.000	0-2	2	1	6	1	0	0	10
130	<ul> <li>at James Madison 38</li> </ul>		.429	0-1	.000	7-8 .875	0-4	4	2	2	1	0	1	13
-2	<ul> <li>UNC Wilmington 34</li> </ul>	4 3-11	.273	3-9	.333	1-2 .500	2-3	5	4	6	0	0	1	10
-6	Hofstra 34		.400	0-3	.000	3-4 .750	0-4	4	3	6	1	0	3	7
-9	<ul> <li>at Northeastern 34</li> </ul>		.250	1-6	.167	2-2 1.000	2-1	3	3	3	3	0	3	7
F13	• at UNCW 33	3 1-10	.100	0-6	.000	5-5 1.000	2-5	7	1	6	0	0	2	7
F16	at Towson 34		.571	3-5	.600	2-2 1.000	2-4	6	2	2	1	0	3	13
F20	Drexel 30	) 2-4	.500	1-2	.500	7-8 .875	2-3	5	0	1	3	0	6	12
-23	Loyola (Chicago)													
F27	at George Mason													
M1	VCU													
Gam	nes started													

#### **SINGLE-GAME HIGHS**

#### POINTS Season

Career

24 at Old Dominion (1/5/08) 24 at Old Dominion (1/5/08)

#### FIELD GOALS Season 6 vs. Houston Baptist (11/25/07) Career 6 vs. Houston Baptist (11/25/07)

FIELD GOA	L ATTEMPTS
Season	12 at VCU (12/5/07)
	12 at Georgetown (11/10/07)
Career	14 at Kansas State (11/11/06)

#### **3-POINT FIELD GOALS**

Season	4, four times, most recent:
	at Old Dominion (1/5/08)
Career	4, six times, most recent:
	at Old Dominion (1/5/08)

#### **3-POINT FIELD GOAL ATTEMPTS**

9 vs. UNC Wilmington (2/2/08) Season 9 vs. VMI (12/20/07) 9, three times, most recently Career vs. UNC Wilmington (2/2/08)

#### **FREE THROWS**

Assists Season

Career

10 at Old Dominion (1/5/08) Season Career 10 at Old Dominion (1/5/08)

#### FREE THROW ATTEMPTS

12 at Old Dominion (1/5/08) Season 12 at Old Dominion (1/5/08) Career

REBOUNDS	
Season	7, three time, most recently
	at UNCW (2/13/08
Career	9 at Kansas State (11/11/06)

7 at Richmond (11/28/07)

7 at Richmond (11/28/07) 7 at Kansas State (11/11/06)

**S**TEALS Season Career

6 vs. Drexel (2/20/08) 6 vs. Drexel (2/20/08)

**BLOCKED SHOTS** Season Career

MINUTES Season

Career

39 at Drexel (1/23/08) 39 at Drexel (1/23/08)

None

None

SCHNE	DER'S	CAREER S		CS												
Season	G-GS	Min-Avg	FG-A	Pct	3FG-A	Pct	FT-A	Pct	OR-DR	Reb-Avg	PF-FO	Α	то	Blk	St	Pts-Avg
2006-07	26-24	786-30.2	60-186	.323	42-141	.298	49-73	.671	22-69	91-3.5	64-0	69	48	0	24	211-8.1
2007-08	26-25	893-34.3	72-208	.346	45-135	.333	93-109	.853	31-93	124-4.8	55-0	92	49	0	49	282-10.8
Career	52-49	1679-32.3	132-394	.335	87-276	.315	142-182	.780	53-162	215-4.1	119-0	161	97	0	73	493-9.5

#### SCHNEIDER'S CAA STATISTICS

Season	G-GS	Min-Avg	FG-A	Pct	3FG-A	Pct	FT-A	Pct	OR-DR	Reb-Avg	PF-FO	Α	то	Blk	St	Pts-Avg
2006-07	17-15	521-30.6	41-126	.325	27-96	.281	30-45	.667	17-46	63-3.7	41-0	42	27	0	12	139-8.2
2007-08	16-16	557-34.8	41-119	.345	23-79	.291	57-68	.838	15-58	73-4.6	35-0	52	23	0	31	162-10.1
Career	33-31	1078-32.7	82-245	.335	50-175	.286	87-113	.770	32-104	136-4.1	76-0	94	50	0	43	301-9.1

#### **SINGLE-GAME HIGHS**

#### POINTS

Season 15 vs. UNC Wilmington (2/2/08) 15 vs. UNC Wilmington (2/2/08) Career

#### FIELD GOALS

Season 4 vs. UNC Wilmington (2/2/08) 4 vs. UNC Wilmington (2/2/08) Career

#### FIELD GOAL ATTEMPTS

6 vs. UNC Wilmington (2/2/08) Season Career 6 vs. UNC Wilmington (2/2/08)

#### 3-POINT FIELD GOALS

3 vs. UNC Wilmington (2/2/08) Season 3 vs. UNC Wilmington (2/2/08) Career

#### **3-POINT FIELD GOAL ATTEMPTS**

Season 5 vs. UNC Wilmington (2/2/08) 5 vs. UNC Wilmington (2/2/08) Career

#### **FREE THROWS**

4 vs. UNC Wilmington (2/2/08) Season Career 4 vs. UNC Wilmington (2/2/08)

#### FREE THROW ATTEMPTS

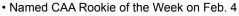
Season 6 vs. UNC Wilmington (2/2/08) 6 vs. UNC Wilmington (2/2/08) Career

#### REBOUNDS

Season	3 vs. Drexel (2/20/08) 3 at Richmond (11/28/07)
Career	3 vs. Drexel (2/20/08) 3 at Richmond (11/28/07)
Assists	
Season	2 at Towson (2/16/08)
Career	2 at Old Dominion (1/5/08) 2 at Towson (2/16/08)
Curcor	2 at Old Dominion (1/5/08)
STEALS	
Season	1, three times, most recent vs. Hofstra (2/6/08)
Career	1, three times, most recent vs. Hofstra (2/6/08)
BLOCKED S	нотя
Season	1, three times, most recent vs. Hofstra (2/6/08)
Career	1, three times, most recent vs. Hofstra (2/6/08)
Season	18 vs. UNC Wilmington (2/2/08)
Career	18 vs. UNC Wilmington (2/2/08)







- · Led the Tribe in scoring with 15 points on 3-of-5 from 3-point range in the victory over UNCW (2/2/08)
- Topped all scorers with 10 points in the opening half against UNCW, including scoring each of the last five points of the half to cut a seven-point deficit to two
- Scored six points on a pair of 3-pointers in the win at James Madison (1/30/08)
- Dished out a career-high two assists in the victory at Old Dominion (1/5/08)
- · Scored five points while also blocking his first career shot and tallying his first career steal against Montreat (12/22/07)
- Dished out his first career assist at North Florida (12/7/07)
- Pulled down a career-high three rebounds at Richmond (11/28/07)

 Knocked down his first career 3-pointer to give W&M a 36-33 lead in the first half against Houston Baptist (11/25/07)

 Scored his first collegiate points knocking down a pair of free throws, while playing a 11 minutes off the bench at Wagner (11/20/07)

 Came off the bench for the first action of his W&M career against N.C. State (11/15/07) and pulled down a rebound

**VS. LOYOLA (CHICAGO)** 

| FEB. 23, 2008 | WILLIAMSBURG, VA. | 1:00 PN

- · Earned second-team all-state honors in Mississippi as a senior · Finished his high school career with 2,969 career points
- As a senior at West Union, averaged a triple-double with 32.7 points, 12 rebounds and
- 11.1 assists per game to go along with four steals per contest
- Had nine games of over 40 points in two seasons at West Union, including a career-high 50 points against South Pontotoc on Dec. 15, 2006
- Garnered District 2-A Player of the Year honors as a senior
- · Set the North Mississippi All-Star Game scoring record with 38 points

	Opp I at Georgetown	Min	FG-A	Pct	3FG-A	Pct	FT-A DNP	Pct	O-D	Tot	PF	A	то	в	S	Pts
	at N.C. State	4	0-0	.000	0-0	.000		.000	0-1	1	0	0	1	0	0	
	at Wagner	11	0-0	.000	0-0	.000		.000	0-0	ò	ŏ	ŏ	ó	ŏ	ŏ	
	Houston Baptist	6	1-2	.500	1-2	.500		.000	0-0	ŏ	ŏ	ŏ	1	ŏ	ŏ	
	at Richmond	7	0-0	.000	0-0	.000		.000	0-3	3	1	ŏ	2	ŏ	ŏ	
D5 a	at VCU						DNP									
D7 a	at North Florida	10	0-1	.000	0-1	.000		.200	1-1	2	3	1	0	0	0	
D20	VMI						DNP									
	Montreat	8	1-1	1.000	1-1	1.000	2-2 1.		0-2	2	1	0	0	1	1	
	at Hampton	10	0-1	.000	0-1	.000		.000	0-1	1	1	0	1	0	0	
	Fairfield	9	1-3	.333	1-2	.500		.000	0-1	1	2	0	0	0	0	
	Delaware	10	0-3	.000	0-1	.000		.000	0-1	1	0	0	0	0	0	
	at Old Dominion	9	0-0	.000	0-0	.000		.000	0-0	0	0	2	0	0	0	
	James Madison	10	0-2	.000	0-1	.000		.000	0-0	0	0	0	0	0	0	
	at Georgia State	15	1-3	.333	0-2	.000		.000	1-0	1	1	0	0	1	1	
	Northeastern	8	1-2	.500		1.000		.000	0-1	1	0	0	0	0	0	
	Towson	13	1-2	.500	1-2	.500		.000	0-0	0	1	0	0	0	0	
	at Drexel	11	1-1	1.000		1.000		.000	0-1	1	2	0	2	0	0	
	Old Dominion	11	1-2	.500	1-2	.500		.000	1-0	1	0	0	0	0	0	
	at James Madisor		2-2	1.000		1.000		.000	0-1 0-1	1	2	0 1	1	0	0	
	UNC Wilmington	18	4-6	.667	3-5	.600		.667	• •	1	1 2	0	0 0	0	0	1
	Hofstra at Northeastern	16 16	2-4 0-3	.500	2-3 0-2	.667		.000	0-1 0-2	2	2	0		1	1	
	at Northeastern at UNCW	10	0-3 1-1	.000 1.000	0-2 1-1	.000 1.000		.000	0-2	2	1	0	0 0	0 0	0 0	
	at Towson	8	0-2	.000	0-2	.000		.000	0-0	1	1	2	1	0	0	
	Drexel	15	0-2	.000	0-2	.000		.000	0-1	3	1	2	1	0	0	
	Loyola Chicago	15	0-4	.000	0-2	.000	0-0 .	.000	0-3	3	1	0	1	0	0	
	at George Mason															
	VCU															
	es started															

SEXTO	N'S CAI	REER STAT	<b>FISTICS</b>													
Season	G-GS	Min-Avg	FG-A	Pct	3FG-A	Pct	FT-A	Pct	OR-DR	Reb-Avg	PF-FO	Α	то	Blk	St	Pts-Avg
2007-08	23-0	245-10.7	17-46	.370	15-35	.429	9-17	.529	3-21	24-1.0	21-0	7	10	3	3	58-2.5
Career	23-0	245-10.7	17-46	.370	15-35	.429	9-17	.529	3-21	24-1.0	21-0	7	10	3	3	58-2.5
SEXTO	N'S CA	A STATIST	ICS													
Season	G-GS	Min-Avg	FG-A	Pct	3FG-A	Pct	FT-A	Pct	OR-DR	Reb-Avg	PF-FO	Α	то	Blk	St	Pts-Avg
2007-08	15-0	180-12.0	14-37	.378	12-27	.444	4-7	.571	2-12	14-0.9	13-0	6	5	2	2	44-2.9
Career	15-0	180-12.0	14-37	.378	12-27	.444	4-7	.571	2-12	14-0.9	13-0	6	5	2	2	44-2.9



WILLIAMSBURG, VA.

## 2007-08 W&M MEN'S BASKETBALL GAMES NOTES

## Image: A region of the second state of the



### Had surgery and will missed the remainder of the 2007-08 season

- Had surgery and will missed the remainder of the 2007-08 season
   Led the Tribe bench in scoring and rebounding with five points and three boards against
- No. 5 Georgetown (11/10/07)
- Tribe's leading scorer in the exhibition win over St. Andrews, earning the start and scoring
- 15 points on 6-of-7 shooting and pulling down a team-high six rebounds
- Was a pefrect 2-of-2 from 3-point range against the Knights
- Scored seven or more points off the Tribe bench in 11 games last season
- Led the Tribe bench in scoring on 12 occasions and was the leading scorer off the bench averaging 5.5 points per game
- Despite only starting four games, has led the Tribe in rebounding on a team-high eight different occasions
- Scored nine points and pulled down a team-high six rebounds at Drexel (2/21/07)
- Pulled down five rebounds and notched a career-high three blocked shots against Drexel (2/14/07)
- Hit his second 3-pointer of the season at Hofstra on his way to eight points and a teamhigh six rebounds
- Turned a career effort at Delaware (1/13/07) with 16 points on 5-of-9 from the field and 6-of-6 from the free throw line, including a team-high nine rebounds
- Scored 12 points and pulled down a team high five rebounds in 23 minutes vs. VCU (1/10/07)
- Connected on first career 3-pointer at Georgia State (1/8/07)
- Came off the bench and scored 11 points on 4-of-5 shooting from the field to go along with four rebounds in the Tribe's win at George Mason (1/3/07)
- Played for national power Oak Hill Academy in 2004-05, which ended the season ranked No. 1 in the nation in the USA Today Super 25 Boys' Basketball Rankings and finished the season with a record of 34-2

			SMIT	Ή′S	2007-0	)8 GA	ME-B	Y-GA	ME S	TATIS	TIC	S				
		Min	FG-A	Pct		Pct	FT-A	Pct	O-D	Tot	PF	Α	то	в	s	Pts
N10	at Georgetown	17	2-6	.333	1-4	.250	0-0	.000	1-2	3	3	0	1	1	0	5
N15	at N.C. State	F	1 0	222	0-0	.000	DNP 0-0	.000	1-1	2	0	0	0	0	1	2
N20 N25	at Wagner Houston Baptist	5	1-3	.333	0-0	.000	DNP	.000	1-1	2	0	0	0	0		2
N28	at Richmond	16	4-10	.400	0-0	.000	2-5	.400	4-0	4	3	0	0	1	0	10
D5	at VCU	10	0-3	.000	0-0	.000	1-2	.500	1-1	2	ō	1	ō	Ó	ō	1
D7	at North Florida						DNP									
D20	VMI						DNP									
D22	Montreat						DNP									
D29 D31	at Hampton Fairfield						DNP DNP									
J2	Delaware						DNP									
J5	at Old Dominion						DNP									
J9	James Madison						DNP									
J12	at Georgia State						DNP									
J16	Northeastern						DNP									
J19 J23	Towson at Drexel						DNP DNP									
J23 J26	Old Dominion						DNP									
J30	at James Madiso	n					DNP									
F2	UNC Wilmington						DNP									
F6	Hofstra						DNP									
F9	at Northeastern						DNP									
-13	at UNCW						DNP									
-16	at Towson						DNP									
-20	Drexel						DNP									
-23	Loyola (Chicago)															

#### SMITH'S CAREER STATISTICS

Season	G-GS	Min-Avg	FG-A	Pct	3FG-A	Pct	FT-A	Pct	OR-DR	Reb-Avg	PF-FO	Α	то	Blk	St	Pts-Avg
2005-06	27-3	252-9.3	23-51	.451	0-1	.000	23-35	.657	16-40	56-2.1	25-1	4	21	6	5	69-2.6
2006-07	30-4	442-14.7	61-116	.526	2-9	.222	41-59	.695	48-59	107-3.6	65-1	12	36	8	7	165-5.5
2007-08	4-1	48-12.0	7-22	.318	1-4	.250	3-7	.429	7-4	11-2.8	5-0	1	1	2	1	18-4.5
Career	61-8	742-12.2	91-189	.481	3-14	.214	67-101	.663	71-103	174-2.9	95-2	17	58	16	13	252-4.1

#### SMITH'S CAA STATISTICS Season G-GS Min-Avg FG

G-GS	Min-Avg	FG-A	Pct	3FG-A	Pct	FT-A	Pct	OR-DR	Reb-Avg	PF-FO	Α	то	Blk	St	Pts-Avg
17-1	160-9.4	14-29	.483	0-1	.000	13-20	.650	10-27	37-2.2	17-1	2	11	2	3	41-2.4
18-2	260-14.4	33-63	.524	2-7	.286	29-37	.784	35-34	69-3.8	35-0	9	22	3	3	97-5.4
1-1	10-10.0	0-3	.000	0-0	.000	1-2	.500	1-1	2-2.0	0-0	1	0	0	0	1-1.0
36-4	430-11.9	47-95	.495	2-8	.250	43-59	.729	46-62	108-3.0	52-1	12	33	5	6	139-3.9
	18-2 1-1	17-1160-9.418-2260-14.41-110-10.0	17-1         160-9.4         14-29           18-2         260-14.4         33-63           1-1         10-10.0         0-3	17-1         160-9.4         14-29         .483           18-2         260-14.4         33-63         .524           1-1         10-10.0         0-3         .000	17-1         160-9.4         14-29         .483         0-1           18-2         260-14.4         33-63         .524         2-7           1-1         10-10.0         0-3         .000         0-0	17-1         160-9.4         14-29         .483         0-1         .000           18-2         260-14.4         33-63         .524         2-7         .286           1-1         10-10.0         0-3         .000         0-0         .000	17-1         160-9.4         14-29         .483         0-1         .000         13-20           18-2         260-14.4         33-63         .524         2-7         .286         29-37           1-1         10-10.0         0-3         .000         0-0         .000         1-2	17-1         160-9.4         14-29         .483         0-1         .000         13-20         .650           18-2         260-14.4         33-63         .524         2-7         .286         29-37         .784           1-1         10-10.0         0-3         .000         0-0         .000         1-2         .500	17-1         160-9.4         14-29         .483         0-1         .000         13-20         .650         10-27           18-2         260-14.4         33-63         .524         2-7         .286         29-37         .784         35-34           1-1         10-10.0         0-3         .000         0-0         .000         1-2         .500         1-1	17-1         160-9.4         14-29         .483         0-1         .000         13-20         .650         10-27         37-2.2           18-2         260-14.4         33-63         .524         2-7         .286         29-37         .784         35-34         69-3.8           1-1         10-10.0         0-3         .000         0-0         .000         1-2         .500         1-1         2-2.0	17-1160-9.414-29.4830-1.00013-20.65010-2737-2.217-118-2260-14.433-63.5242-7.28629-37.78435-3469-3.835-01-110-10.00-3.0000-0.0001-2.5001-12-2.00-0	17-1         160-9.4         14-29         .483         0-1         .000         13-20         .650         10-27         37-2.2         17-1         2           18-2         260-14.4         33-63         .524         2-7         .286         29-37         .784         35-34         69-3.8         35-0         9           1-1         10-10.0         0-3         .000         0-0         .000         1-2         .500         1-1         2-2.0         0-0         1	17-1         160-9.4         14-29         .483         0-1         .000         13-20         .650         10-27         37-2.2         17-1         2         11           18-2         260-14.4         33-63         .524         2-7         .286         29-37         .784         35-34         69-3.8         35-0         9         22           1-1         10-10.0         0-3         .000         0-0         .000         1-2         .500         1-1         2-2.0         0-0         1         0	17-1160-9.414-29.4830.1.00013-20.65010-2737-2.217-1211218-2260-14.433-63.5242-7.28629-37.78435-3469-3.835-092231-110-10.00-3.0000-0.0001-2.5001-12-2.00-010	17-1160-9.414-29.4830-1.00013-20.65010-2737-2.217-12112318-2260-14.433-63.5242-7.28629-37.78435-3469-3.835-0922331-110-10.00-3.0000-0.0001-2.5001-12-2.00-0100

#### **SINGLE-GAME HIGHS**

	SINGLE-GAME HIGHS
t	POINTSSeason10 at Richmond (11/28/07)Career16 at Delaware (1/13/07)
9	FIELD GOALSSeason4 at Richmond (11/28/07)Career5 at Delaware (1/13/07)
n	FIELD GOAL ATTEMPTSSeason10 at Richmond (11/28/07)Career10 at Richmond (11/28/07)
et el	3-POINT FIELD GOALS           Season         1 at Georgetown (11/10/07)           Career         1, three times, most recently: at Georgetown (11/10/07)
- d	3-POINT FIELD GOAL ATTEMPTSSeason4 at Georgetown (11/10/07)Career4 at Georgetown (11/10/07)
J	FREE THROWSSeason2 at Richmond (11/28/07)Career6 at Delaware (1/13/07)
g d e	FREE THROW ATTEMPTS         Season       5 at Richmond (11/28/07)         Career       6, four times, most recently vs. Georgia State (3/2/07)         REBOUNDS         Season       4 at Richmond (11/28/07)         Career       9 at Delaware (1/13/07)
	Assists Season 1 at VCU (12/5/07) Career 2 vs. Old Dominion (2/24/07)
	STEALS           Season         1 at Wagner (11/20/07)           Career         2 at Navy (11/28/06)           2 at Towson (12/3/05)
	BLOCKED SHOTS Season 1 at Richmond (11/28/07) 1 at Georgetown (11/10/07) Career 3, two times, most recently vs. Drexel (2/14/07)
	MINUTESSeason17 at Georgetown (11/10/07)Career24 at Delaware (1/13/07)

#### **SINGLE-GAME HIGHS**

	LE-GAME HIGHS	TILSEPAULSKAKA	-
OINTS		🗌 🖳 🖳 Fr G - 6-1 - 195 - Kolas, Norway/Norwegian College of Elite Spa	ort
Season Career	1 vs. Montreat (12/22/07) 1 vs. Montreat (12/22/07)	Made his CAA debut coming on in the Tribe's victory over Hofstra (2/6/08)	
FIELD GOALS		<ul> <li>Pulled down his first career rebound against Fairfield (12/31/07)</li> <li>Scored his first collegiate point on a free throw in five minutes of action against Mont</li> </ul>	rea
Career		<ul><li>(12/22/07)</li><li>Saw the first action of his W&amp;M career and finished with an assist at North Flo</li></ul>	orid
FIELD GOAL A	TTEMPTS	(12/7/07)	
Season	1 vs. Montreat (12/22/07)	<ul> <li>Played in the Tribe's exhibition win over St. Andrews, scoring two points in two minu</li> </ul>	ute
Career	1 vs. Montreat (12/22/07)	<ul> <li>A three-year co-captain at the Norwegian College of Elite Sport</li> <li>Played for BÆrums Verk in the Norwegian Junior National Team League</li> </ul>	
B-POINT FIELD	GOALS	Won back-to-back Norwegian National Junior Men's Championship with BÆrums \	/or
Season		in 2005 and 2006	vCi
Career		Selected as the league's MVP in 2006	
	GOAL ATTEMPTS	• Won the Norwegian 2nd division men's league and the U20 championship with C	Clu
Season		3B	
Career		<ul> <li>Averaged 16 points per game in the Norwegian Elite League (BLNO)</li> </ul>	
REE THROWS		A member of the Norwegian Senior National Team and has played on numerous years	out
Season	1 vs. Montreat (12/22/07)	national teams	
Career	1 vs. Montreat (12/22/07)		
REE THROW	Attempts		
Season	2 vs. Montreat (12/22/07)		
Career	2 vs. Montreat (12/22/07)		
REBOUNDS			
Rebounds Season Career	1 vs. Fairfield (12/31/07) 1 vs. Fairfield (12/31/07)		
Season Career Assists	1 vs. Fairfield (12/31/07)		
Season Career			
Season Career Assists Season Career Steals	1 vs. Fairfield (12/31/07) 1 at North Florida (12/7/07)	SKARA'S 2007-08 GAME-BY-GAME STATISTICS	Dte
Season Career Assists Season Career Steals Season	1 vs. Fairfield (12/31/07) 1 at North Florida (12/7/07)	Date Opp         Min         FG-A         Pct         SFG-A         Pct         O-D         Tot         PF         A         TO         B         S           N10         at Georgetown         DNP         DNP <td< td=""><td>Pts</td></td<>	Pts
Season Career Assists Season Career Steals	1 vs. Fairfield (12/31/07) 1 at North Florida (12/7/07)	Date         Opp         Min         FG-A         Pct         3FG-A         Pct         FT-A         Pct         O-D         Tot         PF         A         TO         B         S           N10         at Georgetown         DNP         DNP         N15         at N.C. State         DNP	Pts
Season Career Assists Season Career Steals Season	1 vs. Fairfield (12/31/07) 1 at North Florida (12/7/07) 1 at North Florida (12/7/07)	Date     Opp     Min     FG-A     Pct     3FG-A     Pct     FT-A     Pct     O-D     Tot     PF     A     TO     B     S       N10     at Georgetown     DNP     D	Pts
Season Career Assists Season Career Season Career BLOCKED SHO Season	1 vs. Fairfield (12/31/07) 1 at North Florida (12/7/07) 1 at North Florida (12/7/07)	Date     Opp     Min     FG-A     Pct     3FG-A     Pct     O-D     Tot     PF     A     TO     B     S       N10     at Georgetown     DNP     DN	
Geason Career Assists Geason Career Greats Career BLOCKED SHO	1 vs. Fairfield (12/31/07) 1 at North Florida (12/7/07) 1 at North Florida (12/7/07)	Date         Opp         Min         FG-A         Pct         3FG-A         Pct         O-D         Tot         PF         A         TO         B         S           N10         at Georgetown         DNP	C
Geason Career Assists Geason Career BLOCKED SHO Career	1 vs. Fairfield (12/31/07) 1 at North Florida (12/7/07) 1 at North Florida (12/7/07)	Date N10         Opp at Georgetown         Min Strate         FG-A Strate         Pct Strate         3FG-A DNP         Pct DNP         Pct DNP         O-D         Tot Strate         PF A         A         TO B         B         S           N10         at Georgetown         at N.C. State         DNP         DNP	(
Season Career Assists Season Career Season Career Slocked Shor Season Career	1 vs. Fairfield (12/31/07) 1 at North Florida (12/7/07) 1 at North Florida (12/7/07)	Date         Opp         Min         FG-A         Pct         3FG-A         Pct         FT-A         Pct         O-D         Tot         PF         A         TO         B         S           N10         at Georgetown         DNP         DNP         DNP         DNP         N3         at N.C. State         DNP         N20         at Wagner         DNP         N25         Houston Baptist         DNP         DNP         N25         A Richmond         DNP	(
Season Career Assists Season Career Steason Career BLOCKED SHOT Season Career MINUTES Season	1 vs. Fairfield (12/31/07) 1 at North Florida (12/7/07) 1 at North Florida (12/7/07) Ts 5 vs. Montreat (12/22/07)	Date         Opp         Min         FG-A         Pct         3FG-A         Pct         O-D         Tot         PF         A         TO         B         S           N10         at Georgetown         DNP	(
eason areer ssists eason areer tEALS eason areer blocked Sho areer linutes eason	1 vs. Fairfield (12/31/07) 1 at North Florida (12/7/07) 1 at North Florida (12/7/07)	Date         Opp         Min         FG-A         Pct         3FG-A         Pct         O-D         Tot         PF         A         TO         B         S           N10         at Georgetown         DNP	(
eason career ussists ceason career career blocked Shor career linutes ceason	1 vs. Fairfield (12/31/07) 1 at North Florida (12/7/07) 1 at North Florida (12/7/07) Ts 5 vs. Montreat (12/22/07)	Date         Opp         Min         FG-A         Pct         3FG-A         Pct         O-D         Tot         PF         A         TO         B         S           N10         at Georgetown         DNP	(
Season Career Assists Season Career Steason Career BLOCKED SHOT Season Career MINUTES Season	1 vs. Fairfield (12/31/07) 1 at North Florida (12/7/07) 1 at North Florida (12/7/07) Ts 5 vs. Montreat (12/22/07)	Date         Opp         Min         FG-A         Pct         3FG-A         Pct         O-D         Tot         PF         A         TO         B         S           N10         at Georgetown         DNP	(
eason career ussists ceason career career blocked Shor career linutes ceason	1 vs. Fairfield (12/31/07) 1 at North Florida (12/7/07) 1 at North Florida (12/7/07) Ts 5 vs. Montreat (12/22/07)	Date         Opp         Min         FG-A         Pct         3FG-A         Pct         O-D         Tot         PF         A         TO         B         S           N10         at Georgetown         DNP         DNP         DNP         DNP         DNP         N3         at N.C. State         DNP	(
Season Career Assists Season Career Steason Career BLOCKED SHOT Season Career MINUTES Season	1 vs. Fairfield (12/31/07) 1 at North Florida (12/7/07) 1 at North Florida (12/7/07) Ts 5 vs. Montreat (12/22/07)	Date         Opp         Min         FG-A         Pct         3FG-A         Pct         O-D         Tot         PF         A         TO         B         S           N10         at Georgetown         DNP	c 1 c
Season Career Assists Season Career Steals Career Blocked Shor Career Alinutes Season	1 vs. Fairfield (12/31/07) 1 at North Florida (12/7/07) 1 at North Florida (12/7/07) Ts 5 vs. Montreat (12/22/07)	Date         Opp         Min         FG-A         Pct         3FG-A         Pct         O-D         Tot         PF         A         TO         B         S           N10         at Georgetown         DNP	c 1 c
Season Career Assists Season Career Steals Career	1 vs. Fairfield (12/31/07) 1 at North Florida (12/7/07) 1 at North Florida (12/7/07) Ts 5 vs. Montreat (12/22/07)	Date         Opp         Min         FG-A         Pct         3FG-A         Pct         O-D         Tot         PF         A         TO         B         S           N10         at Georgetown         DNP         DNP         DNP         DNP         DNP         N3         Tot         PF         A         TO         B         S           N20         at Wagner         DNP         DNP         DNP         S         <	Pts 0 1 0 0
Season Career Assists Season Career Steals Career Blocked Shor Career Alinutes Season	1 vs. Fairfield (12/31/07) 1 at North Florida (12/7/07) 1 at North Florida (12/7/07) Ts 5 vs. Montreat (12/22/07)	Date         Opp         Min         FG-A         Pct         3FG-A         Pct         O-D         Tot         PF         A         TO         B         S           N10         at Georgetown         DNP         DNP         DNP         DNP         DNP         DNP         N15         at N.C. State         DNP         DNP         DNP         N20         at Wagner         DNP         DNP         N20         at Wagner         DNP         DNP         N20         at Wagner         DNP         DNP         N20         at Richmond         DNP	c 1 c
Season Career Assists Season Career Steason Career BLOCKED SHOT Season Career MINUTES Season	1 vs. Fairfield (12/31/07) 1 at North Florida (12/7/07) 1 at North Florida (12/7/07) Ts 5 vs. Montreat (12/22/07)	Date         Opp         Min         FG-A         Pct         3FG-A         Pct         O-D         Tot         PF         A         TO         B         S           N10         at Georgetown         DNP	c 1 c

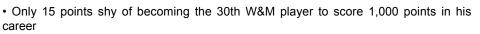
VS. LOYOLA (CHICAGO) | FEB. 23, 2008 | WILLIAMSBURG, VA. | 1:00 PM

25

Season	G-GS	Min-Avg	FG-A	Pct	3FG-A	Pct	FT-A	Pct	OR-DR	Reb-Avg	PF-FO	Α	то	Blk	St	Pts-Avg
2007-08	4-0	9-2.3	0-1	.000	0-0	.000	1-2	.500	0-1	1-0.3	0-0	1	1	0	0	1-0.3
Career	4-0	9-2.3	0-1	.000	0-0	.000	1-2	.500	0-1	1-0.3	0-0	1	1	0	0	1-0.3
SKVDV,	5 6 4 4	STATISTI	~													
				Pot	2EC A	Bot	<b>ET A</b>	Dot		Bob Ava	DE EO	•	то	DIL	<b>6</b> 4	Dto Ava
SKARA' Season	S CAA G-GS	STATISTI Min-Avg	CS FG-A	Pct	3FG-A	Pct	FT-A	Pct	OR-DR	Reb-Avg	PF-FO	Α	то	Blk	St	Pts-Avg
				Pct .000	<b>3FG-A</b> 0-0	Pct .000	<b>FT-A</b> 0-0	Pct .000	<b>OR-DR</b> 0-0	<b>Reb-Avg</b> 0-0.0	<b>PF-FO</b> 0-0	<b>A</b>	<b>TO</b>	Blk 0	<b>St</b> 0	Pts-Avg 0-0.0



### Sr. - G - 6-2 - 190 - Overland Park. Kan./St. Thomas Aquinas



• Leads W&M in scoring over the last 16 games at 11.9 points per game

 Connected on three or more 3-pointers on 12 occasions this season and has led the Tribe in scoring a team-best eight times

- · His 66 3-pointers this season rank as the third-most in school history
- Scored a season-high 22 points on 5-of-7 shooting from 3-point range in the win over Hofstra (2/6/08), while also leading W&M in rebounds with five
- Torched JMU (1/30/08) again with a game-high 19 points on 5-of-6 from 3-point range
- Knocked down a career-best six 3-pointers at Drexel (1/23/08), which tied for the seventh best total in school history
- · Became only the sixth W&M player to connect on six or more treys in a game
- . Led W&M to a comeback victory with 11 points, including eight in the second half at Georgia State (1/12/08)
- More important than his points was the defensive effort he put on GSU's leading scorer Leonard Mendez in the final 15 minutes, limiting him to just two points when W&M switch from zone to a man-to-man defense
- · Led W&M with a season and game-high 18 points, hitting on 3-of-4 from 3-point range
- and a career-best 5-of-6 from the free throw line in a comeback win over JMU (1/9/08) • Produced back-to-back double-digit scoring games for the first time in 2007-08 with 12
- points against Fairfield (12/31/07) and Delaware (1/2/08)
- Equaled his career high with 25 points on 9-of-14 shooting at UNCW (2/10/07), including 18 second-half points
- Led W&M in scoring with a season-high 21 points on 8-of-11 shooting, including 5-of-6 from 3-point range against James Madison (1/31/07)
- · Has knocked down four or more 3-pointers on 16 occasions during his career
- Scored career-high 25 points, shooting 10-of-19 from the floor and 5-of-11 from the 3-point line in 41 minutes in double-overtime game against George Mason (2/12/05)

MANN'S 2007-08 GAME-BY-GAME STATISTICS															
Date	Opp Min	FG-A	Pct	3FG-A	Pct	FT-A	Pct	O-D	Tot	PF	Α	то	в	s	Pts
N10	at Georgetown 29	3-11	.273	2-9	.222	0-0	.000	2-5	7	1	2	0	0	1	8
N15	• at N.C. State 32	2-9	.222	1-5	.200	1-2	.500	2-3	5	2	2	1	0	0	6
N20	at Wagner 30	5-10	.500	3-7	429	1-2	.500	0-3	3	5	3	4	0	2	14
N25	Houston Baptist 31	3-6	.500	2-4	.500	0-0	.000	1-2	3	1	2	1	0	2	8
N28	at Richmond 30	4-7	.571	4-6	.667	1-2	.500	0-2	2	1	3	2	0	0	13
D5	at VCU 30	1-5	.2000	0-4	.000	0-0	.000	0-1	1	0	2	4	0	0	2
D7	at North Florida 29	4-12	.333	3-7	.429	1-2	.500	0-2	2	2	1	1	0	2	12
D20	• VMI 32	3-4	.750	2-3	.667	0-0	.000	0-6	6	1	1	7	1	1	8
D22	Montreat 19	2-5	.400	1-3	.333	0-0	.000	1-2	3	2	3	1	0	1	5
D29	at Hampton 22	0-7	.000	0-5	.000	0-0	.000	0-0	0	2	0	2	0	4	0
D31	Fairfield 31	4-8	.500	4-8	.500	0-0	.000	0-5	5	1	2	0	0	0	12
J2	Delaware 30	5-10	.500	2-5	.400	0-0	.000	0-1	1	0	2	2	0	1	12
J5	<ul> <li>at Old Dominion 30</li> </ul>	2-5	.400	2-3	.667	1-2	.500	1-7	8	2	2	1	0	1	7
J9	James Madison 34	5-7	.714	3-4	.750	5-6	.833	0-2	2	2	2	4	0	1	18
J12	<ul> <li>at Georgia State 30</li> </ul>	4-10	.400	3-8	.375	0-1	.000	0-1	1	2	3	2	0	2	11
J16	Northeastern 36	2-7	.286	2-6	.333	0-0	.000	0-4	4	2	4	2	0	0	6
J19	Towson 30	3-8	.375	2-6	.333	2-2 1	1.000	2-1	3	2	2	0	0	1	10
J23	at Drexel 38	6-10	.600	6-9	.667	0-0	.000	0-2	2	2	2	7	0	1	18
J26	Old Dominion 25	1-9	.111	1-7	.143	0-0	.000	1-1	2	2	3	1	0	1	3
J30	<ul> <li>at James Madison 30</li> </ul>	5-8	.625	5-6	.833	4-6	.667	1-2	3	4	3	1	0	1	19
F2	<ul> <li>UNC Wilmington 31</li> </ul>	4-12	.333	3-7	.429	0-0	.000	0-1	1	0	2	2	0	0	11
F6	Hofstra 28	8-13	.615	5-7	.714	1-2	.500	0-5	5	0	3	0	1	2	22
F9	• at Northeastern 30	3-12	.250	2-6	.333	4-5	.800	0-1	1	4	2	1	0	0	12
F13	• at UNCW 33	3-10	.300	3-10	.300	2-2 1	1.000	0-2	2	5	1	2	0	1	11
F16	at Towson 36	2-11	.182	2-7	.286	0-0	.000	0-4	4	1	1	1	0	0	6
F20	Drexel 35	4-9	.444	3-5	.600	2-2 1	1.000	1-4	5	1	2	2	0	2	13
F23	Loyola (Chicago)														
F27	at George Mason														
M1	VCU														

#### **SINGLE-GAME HIGHS**

#### POINTS Season 22 vs. Hofstra (2/6/08) 25 at UNC Wilmington (2/10/07) Career

25 vs. George Mason (2/12/05)

#### FIELD GOALS

8 vs. Hofstra (2/6/08) Season Career 10 vs. George Mason (2/12/05)

#### FIELD GOAL ATTEMPTS

13 vs. Hofstra (2/6/08) Season Career 19 vs. George Mason (2/12/05)

#### **3-POINT FIELD GOALS**

6 at Drexel (1/23/08) Season 6 at Drexel (1/23/08) Career

#### **3-POINT FIELD GOAL ATTEMPTS**

10 at UNCW (2/13/08) Season 11 vs. UNC Wilmington (2/3/07) Career 11 vs. George Mason (2/12/05)

#### **FREE THROWS**

5 vs. James Madison (1/9/08) Season 5 vs. James Madison (1/9/08) Career

#### FREE THROW ATTEMPTS

Season	6 at James Madison (1/30/08) 6 vs. James Madison (1/9/08)	
Career	6, three times, most recently at James Madison (1/30/08)	
<b>Rевоимоs</b> Season Career	8 at Old Dominion (1/5/08) 9 vs. North Florida (12/8/06)	

4 vs.Northeastern (1/16/08) 6 vs. Towson (1/26/05)

4 at Hampton (12/29/07) 5 vs. Maine (11/18/05) 5 vs. Longwood (12/1/04)

#### **BLOCKED SHOTS**

Season 1 vs. Hofstra (2/6/08) 1 vs. VMI (12/20/07) Career 1, seven times, most recently vs. Hofstra (2/6/08)

#### MINUTES

Assists Season

Career STEALS Season

Career

38 at Drexel (1/23/08) Season Career 41 vs. George Mason (2/12/05)

MANN'	S CARE	ER STATI	STICS													
Season	G-GS	Min-Avg	FG-A	Pct	3FG-A	Pct	FT-A	Pct	OR-DR	Reb-Avg	PF-FO	Α	то	Blk	St	Pts-Avg
2004-05	29-18	696-24.0	82-226	.363	37-121	.306	25-36	.694	10-58	68-2.3	37-0	76	67	3	25	226-7.8
2005-06	28-7	611-21.8	72-196	.367	51-124	.411	23-30	.767	7-56	63-2.3	46-0	46	31	0	21	218-7.8
2006-07	30-27	833-27.8	97-251	.386	54-167	.323	26-33	.788	12-89	101-3.4	49-2	63	45	2	20	274-9.1
2007-08	26-25	791-30.4	88-225	.391	66-157	.420	25-36	.694	12-69	81-3.1	47-2	55	50	2	27	267-10.3
Career	113-77	2931-25.9	339-898	.378	208-569	.366	99-135	.733	41-272	313-2.8	179-4	240	193	7	93	985-8.7

#### MANN'S CAA STATISTICS

---

G-GS	Min-Avg	FG-A	Pct	3FG-A	Pct	FT-A	Pct	OR-DR	Reb-Avg	PF-FO	Α	то	Blk	St	Pts-Avg
18-11	460-25.6	54-150	.360	21-77	.273	16-22	.727	7-36	43-2.4	25-0	47	33	2	13	145-8.1
18-3	365-20.3	45-124	.363	34-81	.420	16-22	.727	4-29	33-1.8	26-0	26	18	0	8	140-7.8
18-16	511-28.4	63-155	.406	40-110	.364	15-19	.789	5-49	54-3.0	27-1	37	28	1	13	181-10.1
16-16	506-31.6	58-146	.397	44-100	.440	21-28	.750	6-39	45-2.8	29-1	36	32	1	14	181-11.3
70-46	1842-26.3	220-575	.383	139-368	.378	68-91	.747	22-153	175-2.5	107-2	146	111	4	48	647-9.2
	18-11 18-3 18-16 16-16	18-11         460-25.6           18-3         365-20.3           18-16         511-28.4           16-16         506-31.6	18-11         460-25.6         54-150           18-3         365-20.3         45-124           18-16         511-28.4         63-155           16-16         506-31.6         58-146	18-11         460-25.6         54-150         .360           18-3         365-20.3         45-124         .363           18-16         511-28.4         63-155         .406           16-16         506-31.6         58-146         .397	18-11         460-25.6         54-150         .360         21-77           18-3         365-20.3         45-124         .363         34-81           18-16         511-28.4         63-155         .406         40-110           16-16         506-31.6         58-146         .397         44-100	18-11         460-25.6         54-150         .360         21-77         .273           18-3         365-20.3         45-124         .363         34-81         .420           18-16         511-28.4         63-155         .406         40-110         .364           16-16         506-31.6         58-146         .397         44-100         .440	18-11         460-25.6         54-150         .360         21-77         .273         16-22           18-3         365-20.3         45-124         .363         34-81         .420         16-22           18-16         511-28.4         63-155         .406         40-110         .364         15-19           16-16         506-31.6         58-146         .397         44-100         .440         21-28	18-11         460-25.6         54-150         .360         21-77         .273         16-22         .727           18-3         365-20.3         45-124         .363         34-81         .420         16-22         .727           18-16         511-28.4         63-155         .406         40-110         .364         15-19         .789           16-16         506-31.6         58-146         .397         44-100         .440         21-28         .750	18-11         460-25.6         54-150         .360         21-77         .273         16-22         .727         7-36           18-3         365-20.3         45-124         .363         34-81         .420         16-22         .727         4-29           18-16         511-28.4         63-155         .406         40-110         .364         15-19         .789         5-49           16-16         506-31.6         58-146         .397         44-100         .440         21-28         .750         6-39	18-11         460-25.6         54-150         .360         21-77         .273         16-22         .727         7-36         43-2.4           18-3         365-20.3         45-124         .363         34-81         .420         16-22         .727         4-29         33-1.8           18-16         511-28.4         63-155         .406         40-110         .364         15-19         .789         5-49         54-3.0           16-16         506-31.6         58-146         .397         44-100         .440         21-28         .750         6-39         45-2.8	18-11         460-25.6         54-150         .360         21-77         .273         16-22         .727         7-36         43-2.4         25-0           18-3         365-20.3         45-124         .363         34-81         .420         16-22         .727         4-29         33-1.8         26-0           18-16         511-28.4         63-155         .406         40-110         .364         15-19         .789         5-49         54-3.0         27-1           16-16         506-31.6         58-146         .397         44-100         .440         21-28         .750         6-39         45-2.8         29-1	18-11         460-25.6         54-150         .360         21-77         .273         16-22         .727         7-36         43-2.4         25-0         47           18-3         365-20.3         45-124         .363         34-81         .420         16-22         .727         4-29         33-1.8         26-0         26           18-16         511-28.4         63-155         .406         40-110         .364         15-19         .789         5-49         54-3.0         27-1         37           16-16         506-31.6         58-146         .397         44-100         .440         21-28         .750         6-39         45-2.8         29-1         36	18-11         460-25.6         54-150         .360         21-77         .273         16-22         .727         7-36         43-2.4         25-0         47         33           18-3         365-20.3         45-124         .363         34-81         .420         16-22         .727         4-29         33-1.8         26-0         26         18           18-16         511-28.4         63-155         .406         40-110         .364         15-19         .789         5-49         54-3.0         27-1         37         28           16-16         506-31.6         58-146         .397         44-100         .440         21-28         .750         6-39         45-2.8         29-1         36         32	18-11         460-25.6         54-150         .360         21-77         .273         16-22         .727         7-36         43-2.4         25-0         47         33         2           18-3         365-20.3         45-124         .363         34-81         .420         16-22         .727         4-29         33-1.8         26-0         26         18         0           18-16         511-28.4         63-155         .406         40-110         .364         15-19         .789         5-49         54-3.0         27-1         37         28         1           16-16         506-31.6         58-146         .397         44-100         .440         21-28         .750         6-39         45-2.8         29-1         36         32         1	18-11         460-25.6         54-150         .360         21-77         .273         16-22         .727         7-36         43-2.4         25-0         47         33         2         13           18-3         365-20.3         45-124         .363         34-81         .420         16-22         .727         4-29         33-1.8         26-0         26         18         0         8           18-16         511-28.4         63-155         .406         40-110         .364         15-19         .789         5-49         54-3.0         27-1         37         28         1         13           16-16         506-31.6         58-146         .397         44-100         .440         21-28         .750         6-39         45-2.8         29-1         36         32         1         14



1:00

#### SINGLE-GAME HI

POINTS 26 vs. Old Dominior Season 26 vs. Old Dominior Career FIELD GOALS 9 vs. Old Dominior Season 9 vs. Old Dominior Career FIELD GOAL ATTEMPTS 16 vs. Old Dominior Season Career 16 vs. Old Dominion 3-POINT FIELD GOALS 5 vs. Old Dominion Season Career 5 vs. Old Dominion **3-POINT FIELD GOAL ATTEMPTS** Season 10 vs. UNC Wilmingto 10 vs. Old Dominior Career 10 vs. UNC Wilmingto 10 vs. Old Dominion **FREE THROWS** Season 7 vs. Drexe Career 9 vs. Jacksonville State FREE THROW ATTEMPTS Season 9 vs. Drexe 12 vs. Hampton Career 12 vs. Jacksonville State REBOUNDS Season 9 vs. Towsor Career 9 vs. Towsor 9 at UMBC Assists 7 vs. Hofst Season 7 at Wagner 7 vs. Hofst Career 7 at Wagner **S**TEALS Season 5 vs. Hofst 5 vs. Hofst Career BLOCKED SHOTS 1 vs. Fairfield Season 1 vs. VMI Career 2, five times, mo vs. Georgia Sta MINUTES 39 at Drexe Season

39 at Drexe

Career

	Sr G/F - 6-8 - 225 - Vilnius, Lithuania/The Miller School (Va	a.)
n (1/26/08) n (1/26/08)	• Turned in an impressive stat line with 13 points, seven assists and five steals in the w	
	<ul><li>over Hofstra (2/6/08)</li><li>The assists and steals totals were career highs against the Pride</li></ul>	
n (1/26/08) n (1/26/08)	<ul> <li>Led the Tribe with 15 points in the victory over UNCW (2/2/08)</li> <li>Scored his 1,000th career point on a 3-pointer from the right corner with 17 secon</li> </ul>	nds
(1/26/08) (1/26/08)	<ul> <li>remaining in the first half against James Madison (1/30/08)</li> <li>Named CAA Player of the Week after averaging 23 points on 55.2 percent (16-of-29) from the field and 56.3 percent (9-of-16) from 3-point range against Drexel and ODU</li> </ul>	rom
(1/26/08)	Scored a career-high 26 points against ODU, while knocking down a career-best fi 3-point field goals	
(1/26/08)	Scored the College's first six points of overtime with a pair of 3-pointers against Dress     on his way to a team-best 20 points	exel
n (2/2/08) (1/26/08)	<ul> <li>Averaging 21 points per game over the last three contests</li> <li>Led W&amp;M with 17 points and a career-high tying nine rebound against Tows (1/19/08)</li> </ul>	son
n (2/2/08) (1/26/08)	<ul> <li>Ranks ninth among active CAA players in career points with 1,050</li> <li>Led W&amp;M with 19 points including a 6-of-7 effort from the free throw line to go along w</li> </ul>	with
(2/20/08) (12/1/06)	<ul> <li>five assists against Houston Baptist (11/25/07)</li> <li>Dished out a career-high seven assists at Wagner (11/20/07)</li> <li>Scored 16 points, all in the first half, to lead the Tribe in scoring against the No. 5 Hoy (11/10/07)</li> </ul>	yas
	(11/10/07)	
(12/28/06)	<ul> <li>CAA All-Academic Second Team honoree last season</li> <li>Led the Tribe to a 60-47 win over Drexel with team-highs in 17 points and eig rebounds</li> </ul>	ight
l (2/20/08) (12/28/06) e (12/1/06) n (1/19/08) n (1/19/08) (12/17/05)	<ul> <li>CAA All-Academic Second Team honoree last season</li> <li>Led the Tribe to a 60-47 win over Drexel with team-highs in 17 points and eight</li> </ul>	-
(12/28/06) e (12/1/06) n (1/19/08) n (1/19/08) (12/17/05)	<ul> <li>CAA All-Academic Second Team honoree last season</li> <li>Led the Tribe to a 60-47 win over Drexel with team-highs in 17 points and eig rebounds</li> <li>Scored a season-high 22 points on 8-of-17 from the field at VCU (1/29/07)</li> <li>Posted back-to-back 20-point games vs. Cornell (12/2/06) and Jacksonville State (12/1/0 to earn W&amp;M Tip-Off Classic All-Tournament team honors</li> <li>CAA All-Rookie selection in 2004-05</li> </ul>	/06)
(12/28/06) (12/1/06) (12/1/06) (1/19/08) (12/17/05) (12/17/05) (12/17/05) (11/20/07) (11/20/07) (a (2/6/08)	<ul> <li>CAA All-Academic Second Team honoree last season</li> <li>Led the Tribe to a 60-47 win over Drexel with team-highs in 17 points and eigrebounds</li> <li>Scored a season-high 22 points on 8-of-17 from the field at VCU (1/29/07)</li> <li>Posted back-to-back 20-point games vs. Cornell (12/2/06) and Jacksonville State (12/1/0 to earn W&amp;M Tip-Off Classic All-Tournament team honors</li> <li>CAA All-Rookie selection in 2004-05</li> </ul> <b>KISIELIUS' 2007-08 GAME-BY-GAME STATISTICS</b> Date Opp Min FG-A Pct 3FG-A Pct FT-A Pct O-D Tot PF A TO B S PL 10 0 1 1 N10 + at Georgetown 34 6-14 429 1-7 143 3-4 750 1-1 2 3 3 2 0 1 1 N10 + at Georgetown 34 6-14 429 1-7 143 3-4 750 1-1 2 3 4 4 0 1 0 0 1 1 N20 + at Wagner 29 2.7 286 1-4 250 5-6 833 1-2 3 4 7 2 0 0 1 N25 +Houston Baptist 34 5-13 .385 3-9 .333 6-7 .587 0-4 4 2 5 3 0 0 1 N25 +Houston Baptist 34 5-13 .385 3-9 .333 6-7 .587 0-4 4 2 5 4 0 0	/06) Pts 16 12 10 19 4
12/28/06) (12/1/06) (12/1/06) (1/19/08) (1/19/08) 12/17/05) a (2/6/08) (11/20/07) a (2/6/08) (11/20/07) a (2/6/08)	<ul> <li>CAA All-Academic Second Team honoree last season</li> <li>Led the Tribe to a 60-47 win over Drexel with team-highs in 17 points and eigrebounds</li> <li>Scored a season-high 22 points on 8-of-17 from the field at VCU (1/29/07)</li> <li>Posted back-to-back 20-point games vs. Cornell (12/2/06) and Jacksonville State (12/1/0 to earn W&amp;M Tip-Off Classic All-Tournament team honors</li> <li>CAA All-Rookie selection in 2004-05</li> </ul> <b>KISIELIUS' 2007-08 GAME-BY-GAME STATISTICS Date Opp</b> Min FG-A Pct 3FG-A Pct FT-A Pct O-D Tot PF A TO B S PL 10 0 1 1 N20 + at Georgetown 34 6-14 429 1-7 143 34 750 1-1 2 3 3 2 0 1 1 N20 + at Wagner 29 2-7 286 1-4 250 5-6 833 1-2 3 4 7 2 0 0 1 N22 + Houston Baptist 34 5-13 .385 3-9 .333 6-7 .587 0-4 4 2 2 5 3 0 0 1 N25 + Houston Baptist 34 5-13 .385 3-9 .333 6-7 .587 0-4 4 2 2 4 0 0 1 D5 + at VCU 31 5-9 .556 34 .750 0-4 .000 0-4 4 4 0 1 2 0 2 1 D7 - at North Florida 27 4-9 444 1-3 .333 2-3 .667 0-2 2 4 2 1 0 2 1 D7 - at North Florida 27 4-9 .449 0-2 .000 1-2 .500 0-3 3 4 4 3 3 1 0 D2 + All North Florida 27 4-9 0-1 .000 0-2 .000 1-2 .500 0-3 3 4 4 3 3 1 0 D2 Montreat 18 3-7 .429 0-1 .000 0-0 .000 0-4 4 2 1 1 3 0 1 D20 + VMI 23 3-7 .429 0-1 .000 0-0 .000 0-4 4 2 1 1 3 0 1 D20 + VMI 23 3-7 .429 0-2 .000 1-3 .333 4-2 6 1 1 1 0 0 1	<b>Pts</b> 16 12 10 19 4 13 11 7 6 13
12/28/06) (12/1/06) (12/1/06) (1/19/08) (1/19/08) 12/17/05) a (2/6/08) (11/20/07) a (2/6/08) (11/20/07) a (2/6/08) a (2/6/08)	<ul> <li>CAA All-Academic Second Team honoree last season</li> <li>Led the Tribe to a 60-47 win over Drexel with team-highs in 17 points and eigrebounds</li> <li>Scored a season-high 22 points on 8-of-17 from the field at VCU (1/29/07)</li> <li>Posted back-to-back 20-point games vs. Cornell (12/2/06) and Jacksonville State (12/1/0 to earn W&amp;M Tip-Off Classic All-Tournament team honors</li> <li>CAA All-Rookie selection in 2004-05</li> </ul> <b>KISIELIUS' 2007-08 GAME-BY-GAME STATISTICS Date Opp</b> Min FG-A Pct 3FG-A Pct FT-A Pct O-D Tot PF A TO B S Print A to 1 to 0 to 1 to at Georgetown 34 6-14 429 1-7 .143 3-4 .750 1-1 2 3 3 2 0 1 to 1 to 34 Wagner 29 2-7 .226 1-4 .250 5-6 .833 1-2 3 4 7 2 0 0 to 0 to 1 N25 +Houston Baptist 34 5-13 .385 3-9 .333 6-7 .587 0-4 4 2 2 5 3 0 0 to 1 N25 +Houston Baptist 34 5-13 .385 3-9 .333 2-7 .587 0-4 4 2 2 5 3 0 0 to 1 N25 +Houston Baptist 34 5-13 .385 3-9 .333 2-7 .587 0-4 4 2 2 5 .3 0 0 to 1 N25 +Houston Baptist 34 5-13 .385 3-9 .333 2-7 .587 0-4 4 2 2 1 0 2 to 1 D7 + at North Florida 27 4-9 .444 1 1-3 .333 2-3 .667 0-2 2 4 2 1 0 2 2 to 1 D7 + at North Florida 27 4-9 .444 1-3 .333 2-3 .667 0-2 2 4 2 1 0 2 2 to 1 D7 + at North Florida 27 4-9 .444 1-3 .333 2-3 .367 0-3 3 4 4 3 3 1 0 D22 Montreat 18 3-7 .429 0-1 .000 0-0.000 0-4 4 4 2 1 3 0 to 1 D20 +VMI 23 3-7 .429 0-1 .000 0-0.000 0-4 4 4 2 1 3 0 to 1 D22 Montreat 18 3-7 .429 0-1 .000 0-2 .500 0-3 3 4 4 3 3 1 0 D22 Montreat 18 3-7 .429 0-1 .000 0-0.000 0-4 4 4 2 1 3 0 to 1 D22 Montreat 28 3-4 .750 2-2 .000 1-3 .333 4-2 6 1 1 1 1 0 0 to 1 D31 + Fairfield 28 3-4 .750 2-2 .000 1-3 .333 4-2 6 1 1 1 1 0 0 to 1 D31 + Fairfield 28 3-4 .750 2-2 .000 2-5 .400 2-2 4 2 3 2 to 1 1 to 1 D2 .500 2-4 .500 3-1 4 4 4 1 1 0 2 2 0 0 to 1 D31 + Fairfield 28 3-4 .750 2-2 .000 2-5 .400 2-2 4 2 2 0 0 to 1 D7 + at Old Dominion 27 .412 .333 1-2 .500 2-4 .500 3-1 4 4 4 2 2 0 0 to 1 D31 + Fairfield 28 3-4 .750 2-2 .000 2-5 .400 2-2 4 2 2 0 0 to 1 D7 + D20 Will 23 -500 2-4 .200 2-5 .400 2-2 4 2 2 0 0 to 1 D31 + 5at Old Dominion	<b>Pts</b> 16 12 10 19 4 13 11 7 6
12/28/06) (12/1/06) (12/1/06) (1/19/08) (1/19/08) 12/17/05) a (2/6/08) (11/20/07) a (2/6/08) (11/20/07) a (2/6/08) a (2/6/08) a (2/6/08) a (2/6/08) a (2/6/08)	<ul> <li>CAA All-Academic Second Team honoree last season</li> <li>Led the Tribe to a 60-47 win over Drexel with team-highs in 17 points and eigrebounds</li> <li>Scored a season-high 22 points on 8-of-17 from the field at VCU (1/29/07)</li> <li>Posted back-to-back 20-point games vs. Cornell (12/2/06) and Jacksonville State (12/1/0 to earn W&amp;M Tip-Off Classic All-Tournament team honors</li> <li>CAA All-Rookie selection in 2004-05</li> </ul> <b>KISIELIUS' 2007-08 GAME-BY-GAME STATISTICS Date Opp Min FG-A Pct 3FG-A Pct FT-A Pct O-D Tot PF A TO B S PP</b> N10 + at Georgetown 34 6-14 429 1-7 .143 3-4 .750 1-1 2 3 3 2 0 1 1 N15 + at NC, State 29 5-15 .333 2-5 .400 0-2 .000 1-3 4 4 0 1 1 2 N16 + at Wagner 29 2-7 .286 1-4 .250 5-6 .833 1-2 3 4 7 2 0 0 1 N26 + Houston Baptist 34 5-13 .385 3-9 .333 6-7 .587 0-4 4 4 2 2 5 3 0 0 1 N26 + at Richmond 16 2-7 .286 0-1 .000 0-0 .000 0-4 4 4 2 4 4 0 0 D5 + at VCU 31 5-9 .556 3-4 .750 0-4 .000 0-4 4 4 2 1 3 0 1 D7 + at North Florida 27 4-9 .444 1-3 .333 2-3 .667 0-2 2 4 2 2 1 2 0 2 1 D7 + at North Florida 27 4-9 .444 1-3 .333 2-3 .667 0-2 2 4 2 2 1 2 0 2 1 D7 + at North Florida 27 4-9 .444 1-3 .333 2-3 .667 0-2 2 4 2 2 3 2 1 1 1 1 D20 +VMI 23 3-7 .429 0-2 .000 1-2 .500 0-3 3 4 4 3 3 1 0 D22 Montreat 18 3-7 .429 0-1 .000 0-0 .000 0-4 4 2 1 3 0 1 D21 + Fairfield 28 3-4 .750 2-2 1.000 2-5 .400 2-2 4 2 3 2 1 1 1 1 D7 + at North Florida 27 4-9 .444 1-3 .333 2-3 .667 0-2 2 4 2 3 2 1 1 1 1 D31 + Fairfield 28 3-4 .750 2-2 1.000 2-5 .400 2-2 4 2 3 2 1 1 1 1 D4 Hampton 32 6-13 .462 0-2 .000 1-2 .500 0-3 3 4 4 3 3 1 0 D22 Montreat 18 3-7 .429 0-1 .000 4-4 4.00 2-2 4 2 3 2 1 1 1 1 D31 + Fairfield 28 3-4 .750 2-2 1.000 2-5 .400 2-2 4 2 3 2 1 1 1 1 D31 + Fairfield 28 3-4 .750 2-2 1.000 2-5 .400 2-2 4 2 3 2 1 1 1 1 D4 Hampton 32 6-13 .365 2-0 .000 1-1 3 .333 4-2 6 1 1 1 0 0 1 1 D31 + Fairfield 28 3-7 .429 0-1 .000 4-4 1.000 0-5 5	<b>Pts</b> 16 12 10 19 4 13 11 7 6 13 10 5 14 10 8 17
(12/28/06) (12/1/06) (1/19/08) (1/19/08)	<ul> <li>CAA All-Academic Second Team honoree last season</li> <li>Led the Tribe to a 60-47 win over Drexel with team-highs in 17 points and eigrebounds</li> <li>Scored a season-high 22 points on 8-of-17 from the field at VCU (1/29/07)</li> <li>Posted back-to-back 20-point games vs. Cornell (12/2/06) and Jacksonville State (12/1/0 to earn W&amp;M Tip-Off Classic All-Tournament team honors</li> <li>CAA All-Rookie selection in 2004-05</li> </ul> <b>KISTELIUS' 2007-08 GAME-BY-GAME STATISTICS Date Opp Min FGA</b> Pct 3FGA Pct FTA Pct O-D Tot PF A TO B S PH N10 • at Georgetown 34 6-14. 429 1-7. 143 34. 750 1-1 2 3 3 2 0 1 1 N10 • at Georgetown 34 6-14. 429 1-7. 143 3-4. 750 1-1 2 3 4 4 0 1 0 0 1 N10 • at Georgetown 34 6-14. 429 1-7. 143 3-7. 750 1-4 4 2 5 3 0 0 1 N25 • Houston Baptist 34 5-13 .335 3-9. 333 6-7. 587 0-4 4 2 5 3 0 0 1 N25 • Houston Baptist 34 5-13 .385 3-9. 000 0-0.000 0-4 4 4 2 1 0 2 1 D7 • at North Florida 27 4-9. 444 1-3 3.33 2-3. 667 0-2 2 4 2 1 0 0 2 1 D7 • at North Florida 27 4-9. 01.000 0-0.000 0-4 4 2 1 3 3 1 0 D20 • VMI 23 3.7. 429 0-2.000 1-2.500 0-3 3 4 4 3 3 1 0 D22 worther at 18 3-7. 429 0-1.000 0-0.000 0-4 4 2 1 3 0 1 D20 • VMI 23 3.7. 429 0-2.000 1-2.500 0-3 3 4 4 3 1 0 D24 at Hampton 32 6-13. 462 0-2.000 1-3.333 4-2 6 1 1 1 0 0 1 D31 • Fairfield 28 3-7. 429 0-1.000 0-0.000 0-4 4 2 1 3 0 1 D25 • at UCU 31 5-9. 556 3-31 -6.580 2-1 4 4 1 1 0 2 14 James Madison ND 12 at Georgia State 25 3-7 429 0-1.000 0-0.000 0-4 4 2 1 3 0 1 D31 • Fairfield 28 3-7. 429 0-1.000 0-0.000 1-1 2 3 2 1 0 1 13 • at Odd Dominion 37 4-12 .333 1-2.500 2-5.400 2-2 4 2 3 2 1 1 1 14 at Georgia State 25 3-7.429 0-1.000 0-0.000 1-1 2 3 2 1 0 1 1 13 • at Odd Dominion 37 4-12 .333 5-2.300 5-8.625 1-3 4 4 2 2 0 0 1 14 at Georgia State 25 3-7.429 0-1.000 0-0.000 1-1 2 3 2 1 0 1 1 13 • at Odd Dominion 37 4-14 2.60 5-5.000 4-4.500	<b>Pts</b> 16 12 10 19 4 13 11 7 6 13 10 5 14 10 8

VS. LOYOLA (CHICAGO) | FEB. 23, 2008 | WILLIAMSBURG, VA. | 1:00 PM

21

KISIELI	US' CA	REER STA	TISTICS													
Season	G-GS	Min-Avg	FG-A	Pct	3FG-A	Pct	FT-A	Pct	OR-DR	Reb-Avg	PF-FO	Α	то	Blk	St	Pts-Avg
2004-05	28-20	710-25.4	78-203	.384	19-63	.302	69-90	.767	22-65	87-3.1	55-3	53	60	4	14	244-8.7
2005-06	28-25	634-22.6	68-198	.343	12-60	.200	51-68	.750	30-67	97-3.5	53-2	41	64	1	14	199-7.1
2006-07	29-28	846-29.2	112-241	.465	36-89	.404	68-93	.731	36-75	111-3.8	66-1	67	69	13	18	328-11.3
2007-08	25-22	705-28.2	95-249	.382	34-100	.340	55-83	.663	21-67	88-3.5	60-0	58	54	4	24	279-11.2
Career	110-95	2895-26.3	353-891	.396	101-312	.324	243-334	.728	109-274	383-3.5	234-6	219	247	22	70	1050-9.5
KISIELI		A STATIS														
KISIELI Season	US' CA G-GS	A STATIS Min-Avg	FICS FG-A	Pct	3FG-A	Pct	FT-A	Pct	OR-DR	Reb-Avg	PF-FO	Α	то	Bik	St	Pts-Avg
				Pct .393	<b>3FG-A</b> 13-36	Pct .361	<b>FT-A</b> 54-69	Pct .783	<b>OR-DR</b> 17-46	<b>Reb-Avg</b> 63-3.5	<b>PF-FO</b> 35-1	<b>A</b> 36	<b>TO</b> 39	Blk 4	<u>St</u>	<b>Pts-Avg</b> 181-10.1
Season	G-GS	Min-Avg	FG-A													
Season 2004-05	<b>G-GS</b> 18-14	Min-Avg 504-28.0	<b>FG-A</b> 57-145	.393	13-36	.361	54-69	.783	17-46	63-3.5	35-1	36	39		4	181-10.1
Season 2004-05 2005-06	<b>G-GS</b> 18-14 18-15	Min-Avg 504-28.0 390-21.7	<b>FG-A</b> 57-145 40-125	.393 .320	13-36 6-36	.361	54-69 31-40	.783 .775	17-46 18-27	63-3.5 45-2.5	35-1 37-2	36 25	39 38	4	4	181-10.1 117-6.5



WILLIAMSBURG, VA. | 1:00

VS. LOYOLA (CHICAGO) | FEB. 23, 2008

## 2007-08 W&M MEN'S BASKETBALL GAMES NOTES

## PETERSTEIN Jr. - F - 6-9 - 235 - Houton, Texas/Westbury Christian



### • Helped limit Drexel's leading scorer and rebounder Frank Elegar to just nine points and five rebounds with his exceptional post defense

• Hit on a pair of 3-pointers and finished with 12 points in just 17 minutes at UNCW (2/13/08)

• Became the first W&M player to have double-digit rebounds in over two seasons with a career-high 11 at Northeastern (2/9/08)

• Scored 10 points and came up with one of the biggest plays of the game, pulling down an offensive rebound and socring on the putback to give W&M a 65-63 lead over UNCW with 1:30 left

• Had a career-high five steals against the Seahawks

• Pulled down a career-best nine rebounds at Drexel (1/23/08), while also leading W&M with a career-high tying four assists.

• Turned in another dominating performance in the post with 15 points and five rebounds, while helping limit Towson's leading scorer Junior Hariston to just eight points

- Scored in double digits for the third time this season with 10 against Northeastern (1/16/08)

• Had a career night against Delaware (1/2/08) with a game-high 23 points on 8-of-9 shooting to go along with a career-high tying eight rebounds

Connected on 2-of-3 from 3-point range at Wagner (11/20/07)

• Turned in an impressive all-around effort with four points, seven rebounds and two blocks, but provided solid post defense against Drexel (2/14/07)

• Had a career-high at James Madison (2/7/07) with 17 points on 7-of-10 shooting

• Scored 12 points while connecting on two 3-point field goals against Georgia State (1/27/07)

• Tallied nine points, including his first career 3-point field goal vs. Northeastern (1/6/07)

• Led the Tribe with eight rebounds in the College's victory over Richmond (12/31/06)

• Had 16 points on a perfect 4-of-4 from the field and 8-of-11 from the free throw line in an 86-68 victory over James Madison (1/28/06)

	STEIN'S 2007-08 GAME-BY-GAME STATISTICS														
Date	Opp Min	FG-A	Pct	3FG-A	Pct	FT-A Pct	0-D	Tot	PF	A	то	в	s	Pts	
N10	<ul> <li>at Georgetown 25</li> </ul>	1-4	.250	0-0	.000	1-3 .333	0-1	1	4	2	2	0	Ō	3	
N15	at N.C. State 22	3-9	.333	0-1	.000	1-2 .500	2-2	4	5	1	2	Ó	1	7	
N20	at Wagner 23	2-5	.400	2-3	.667	1-3 .333	3-1	4	Ó	1	3	Ó	2	7	
N25	Houston Baptist 22	2-5	.400	0-2	.000	0-0 .000	0-2	2	1	2	1	1	1	4	
N28	at Richmond 26	1-4	.250	0-0	.000	0-0 .000	1-4	5	2	0	1	0	1	2	
D5	at VCU 24	4-5	.800	1-1	1.000	0-0 .000	1-2	3	4	3	2	Ó	0	9	
D7	• at North Florida 22	4-10	.400	0-1	.000	0-0 .000	4-3	7	1	3	0	Ó	Ó	8	
D20	• VMI 19	5-8	.625	0-0	.000	0-0 .000	3-1	4	5	1	2	1	õ	10	
D22	Montreat     16	4-5	.800	0-0	.000	0-0 .000	3-2	5	1	2	1	0	Ó	8	
D29	at Hampton 19	3-3	1.000	0-0	.000	2-4 .500	2-2	4	5	0	0	1	1	8	
D31	Fairfield 19	2-3	.667	0-0	.000	4-4 1.000	4-1	5	3	2	1	Ó	Ó	8 8	
J2	Delaware 30	8-9	.889	1-2	.500	6-7 .857	1-7	8	3	1	3	1	Ó	23	
J5	• at Old Dominion 26	3-6	.500	0-1	.000	2-2 1.000	0-4	4	4	0	3	0	Ó	8	
J9	James Madison 19	2-3	.667	0-0	.000	2-2 1.000	3-3	6	5	ō	2	õ	õ	6	
J12	<ul> <li>at Georgia State 23</li> </ul>	2-4	.500	0-0	.000	2-2 1.000	1-2	3	3	2	3	Ó	Ó	6	
J16	Northeastern 21	4-6	.667	0-0	.000	2-2 1.000	1-2	3	4	2	2	1	1	10	
J19	Towson 29	6-10	.600	1-2	.500	2-5 .400	0-5	5	4	2	2	1	0	15	
J23	at Drexel 36	4-8	.500	0-1	.000	0-0 .000	4-5	9	4	4	7	0	1	8	
J26	Old Dominion 25	1-4	.250	0-1	.000	0-0 .000	3-3	6	5	4	4	2	0	2 3	
J30	<ul> <li>at James Madison 28</li> </ul>	0-1	.000	0-0	.000	3-4 .750	2-0	2	4	1	1	0	3	3	
F2	UNC Wilmington 28	5-7	.714	0-2	.000	0-0 .000	3-2	5	3	2	2	1	5	10	
F6	Hofstra 22	3-6	.500	2-5	.400	0-0 .000	1-1	2	5	2	1	0	Ó	8	
F9	<ul> <li>at Northeastern 30</li> </ul>	3-5	.600	0-0	.000	0-0 .000	3-8	11	2	0	5	Ó	2	6	
F13	at UNCW 17	5-9	.556	2-3	.667	0-2 .000	1-3	5	4	Ó	1	Ó	0	12	
F16	at Towson 26	3-11	.264	0-1	.000	0-0 .000	2-2	4	3	4	3	0	Ó	6	
F20	Drexel 22	1-6	.167	0-2	.000	0-0 .000	2-1	3	3	1	Ĩ	2	3	2	
F23	Loyola (Chicago)														
F27	at George Mason														
M1	VCU														
• Gam	nes started														

#### **STEIN'S CAREER STATISTICS**

Season	G-GS	Min-Avg	FG-A	Pct	3FG-A	Pct	FT-A	Pct	OR-DR	Reb-Avg	PF-FO	Α	то	Blk	St	Pts-Avg
2005-06	25-3	371-14.8	41-71	.577	0-6	.000	19-32	.594	19-30	49-2.0	44-1	18	33	4	9	101-4.0
2006-07	30-26	634-21.1	68-119	.571	9-26	.346	26-45	.578	29-68	97-3.2	83-2	35	49	15	11	171-5.7
2007-08	26-25	619-23.8	81-156	.519	9-28	.321	28-42	.667	50-70	120-4.6	88-6	42	55	11	21	199-7.7
Career	81-54	1624-20.0	190-346	.549	18-60	.300	73-119	.613	98-168	266-3.3	215-9	95	137	30	41	471-5.8

#### STEIN'S CAA STATISTICS Season G-GS Min-Avg FG-A Pct

5	Season	G-GS	Min-Avg	FG-A	Pct	3FG-A	Pct	FT-A	Pct	OR-DR	Reb-Avg	PF-FO	Α	то	Blk	St	Pts-Avg
ě.	2005-06	17-1	270-15.9	28-51	.549	0-5	.000	18-30	.600	16-19	35-2.1	31-1	13	24	4	6	74-4.4
2	2006-07	18-17	404-22.4	47-86	.547	8-21	.381	12-19	.632	14-42	56-3.1	53-2	23	27	10	8	114-6.3
ĩ	2007-08	16-15	406-25.4	54-100	.540	7-21	.333	19-26	.731	28-51	79-4.9	61-3	28	42	8	15	134-8.4
ģ	Career	51-33	1080-21.2	129-237	.544	15-47	.319	49-75	.653	58-112	170-3.3	145-6	64	93	22	29	322-6.3

#### **SINGLE-GAME HIGHS**

Points Season Career

23 vs. Delaware (1/2/08) 23 vs. Delaware (1/2/08)

FIELD GOALSSeason8 vs. Delaware (1/2/08)Career8 vs. Delaware (1/2/08)

#### FIELD GOAL ATTEMPTS

Season 10 vs. Towson (1/19/08) 10 at North Florida (12/7/07) Career 10, three times, most recently vs. Towson (1/19/08)

#### 3-POINT FIELD GOALS

Season 2, three times, most recently at UNCW (2/13/08) Career 2, four times, most recently at UNCW (2/13/08)

#### **3-POINT FIELD GOAL ATTEMPTS**

 Season
 5 vs. Hofstra (2/6/08)

 Career
 5 vs. Hofstra (2/6/08)

#### FREE THROWS

Season 6 vs. Delaware (1/2/08) Career 8 vs. James Madison (1/28/06)

#### FREE THROW ATTEMPTS

Season 7 vs. Delaware (1/2/08) Career 11 vs. James Madison (1/28/06)

#### REBOUNDS

Season11 at Northeastern (2/9/08)Career11 at Northeastern (2/9/08)

#### Assists

**S**TEALS

MINUTES

Season Career

Season 4, three times, most recently at Towson (2/16/08) Career 4, six times, most recently at Towson (2/16/08)

### 5 vs. LINC Wilmin

Season5 vs. UNC Wilmington (2/2/08)Career5 vs. UNC Wilmington (2/2/08)

#### BLOCKED SHOTS

Season 2 vs. Drexel (2/20/08) 2 vs. Old Dominion (1/26/08) Career 2, six times, most recently vs. Drexel (2/20/08)

### 36 at Drexel (1/23/08)

36 at Drexel (1/23/08)

**28** 

SINGLE-GAME HIGHS
Points         9 vs. VMI (12/20/07)           Career         10 vs. Towson (12/5/06)
Field Goals           Season         3 vs. VMI (12/20/07)           Career         3, three times, most recently vs. VMI (12/20/07)
Field Goal Attempts           Season         8 vs. VMI (12/20/07)           Career         8 vs. VMI (12/20/07)
3-POINT FIELD GOALS         Season       3 vs. VMI (12/20/07)         Career       3, three times, most recently vs. VMI (12/20/07)
Season         8 vs. VMI (12/20/07)           Career         8 vs. VMI (12/20/07)
FREE THROWS Season Career 3 vs. Old Dominion (2/24/07)
FREE THROW ATTEMPTSSeason2 at North Florida (12/7/07)Career4 vs. Old Dominion (2/24/07)
REBOUNDS Season 3, five times, most recently at UNCW (2/13/08) Career 5 at UNCW (2/10/07)
Assists Season 2 at Wagner (11/20/07) Career 2, four times, most recently at Wagner (11/20/07)
STEALS Season 1, three times, most recently vs. Delaware (1/2/08) Career 1, 12 times, most recently us Delaware (1/2/08)
vs. Delaware (1/2/08) BLOCKED SHOTS Season Career 1 vs. Northeastern (1/6/07)
MINUTES           Season         20 vs. VMI (12/20/07)           Career         22 vs. Old Dominion (2/24/07)

Career

44-1

385-8.8

31-84

.369

15-53

.283





• Scored on a putback and added a pair of rebounds in the win over Drexle (2/20/08) · Had a season-high three rebounds and scored on an offensive putback at UNCW (2/13/08)

• Knocked down a 3-pointer from the to top of the key at Northeastern (2/9/08), playing 15 minutes agianst the Huskies

- Started his first game of the season against Montreat (12/22/07)
- Broke out of a shooting slump with nine points on a trio of 3-point field goals against VMI (12/20/07)
- · Was perfect on the night scoring 12 points in 22 minutes in the Tribe's exhibition win over St. Andrews

· Connected on 4-of-4 from the field, 2-of-2 from 3-point range and 2-of-2 from the charity strip, while adding four rebounds

CAA All-Academic Second Team honoree in 2006-07

• A key reserve for the Tribe averaging 13.2 minutes and 3.5 points per game off the bench, shooting 32.8 percent from 3-point range

**VS. LOYOLA (CHICAGO)** 

Ē

. 23, 2008 | WILLIAMSBURG, VA. | 1:00 PN

89-2.0

• Pulled down a career-high five rebounds at UNCW (2/10/07)

• Played 19 minutes at Georgia State (1/8/07) and scored five straight points to answer a Panther run, including an NBA 3-pointer as the shot clock expired

 Gave W&M its first lead at George Mason (1/3/07) with a 3-pointer from the right wing midway through the first half

· Connected on a pair of 3-pointers during a two-minute span late in the first half to give the Tribe a halftime lead against Hampton (12/28/06)

 In his second career start vs. Towson (12/5/06), scored a career-high 10 points, while connecting on 3-of-6 from 3-point range

 Started his first career game against Jacksonville State (12/1/06) and finished with two points, two rebounds and an assist

• Notched then-career highs in minutes (18), points (9) and 3-point field goals made (3) against Navy (11/28/06)

		-							~							
					'S 200									_	~	-
Date	Орр	Min	FG-A 1-4	Pct	3FG-A	Pct	FT-A 0-0	Pct .000	0-D 0-0	Tot	PF	A	то	B	S	Pts
N10	at Georgetown	14 15	1-4	.250 .250	1-4 0-1	.250	0-0		0-0	0	1	1	0	0	0	3
N15 N20	at N.C. State	15	1-4	.250	0-1	.000 .000	0-0	.000	0-3	3	0 2	0 2	1	0 0	1 0	2 2
N20 N25	at Wagner	14	0-2	.000	0-1	.000	0-0	.000	0-0	3	1	0	1	0	0	2
N25	Houston Baptist at Richmond	10	0-2	.000	0-2	.000	0-0	.000	0-3	3	0	0	0	0	0	0
D5	at VCU	5	0-1	.000	0-1	.000	0-0	.000	0-1	0	0	0	0	0	0	0
D3 D7	at North Florida	1	0-1	.000	0-0	.000	0-0	.000	0-0	0	0	0	0	Ő	0	0
D20	VMI	20	3-8	.000	3-8	.000	0-2	.000	0-0	3	1	0		0	Ő	0
D20	Montreat	12	0-1	.000	0-1	.000	0-0	.000	1-2	3	ó	0	3 2	ő	ő	9 0
D22	at Hampton	8	1-3	.333	1-2	.500	0-0	.000	1-0	1	ő	Ő	Ó	ŏ	1	3
D23	Fairfield	6	1-3	.250	1-2	.500	0-0	.000	0-1	1	Ő	Ő	Ő	ŏ	Ó	3
J2	Delaware	8	0-1	.230	0-0	.000	0-0	.000	0-0	0	1	õ	ő	ŏ	1	Ő
J5	at Old Dominion	7	0-1	.000	0-0	.000	0-0	.000	0-0	ő	ò	1	ŏ	ŏ	ò	ŏ
J9	James Madison	4	0-0	.000	0-0	.000	0-0	.000	0-0	ŏ	1	ò	ŏ	õ	ŏ	ŏ
J12	at Georgia State		00	.000	00	.000	DNP	.000	00	Ŭ	•	Ŭ	Ŭ	Ū	Ū	Ŭ
J16	Northeastern						DNP									
J19	Towson						DNP									
J23	at Drexel						DNP									
J26	Old Dominion						DNP									
J30	at James Madiso	n					DNP									
F2	UNC Wilmington	2	0-0	.000	0-0	.000	0-0	.000	0-1	1	0	1	0	0	0	0
F6	Hofstra	1	0-0	.000	0-0	.000	0-0	.000	0-0	0	0	0	0	0	0	0
F9	at Northeastern	15	1-1	1.000	1-1	1.000	0-0	.000	0-1	1	1	0	Ó	Ó	0	3
F13	at UNCW	7	1-2	.500	0-0	.000	0-0	.000	2-1	3	1	0	Ó	Ó	0	2
F16	at Towson	5	0-1	.000	0-1	.000	0-0	.000	0-0	0	1	1	0	0	0	0
F20	Drexel	2	1-1	1.000	0-0	.000	0-0	.000	1-1	2	1	0	0	0	0	2
F23	Loyola (Chicago	)														
F27	at George Maso	n														
M1	VCU															
<ul> <li>Gan</li> </ul>	nes started															

11-38

49-1.1

21-0

14

.522

				_												
CARRA	BINE'S	CAREER S	STATISTI	CS												
Season	G-GS	Min-Avg	FG-A	Pct	3FG-A	Pct	FT-A	Pct	OR-DR	Reb-Avg	PF-FO	Α	то	Blk	St	Pts-Avg
2004-05	15-0	75-5.0	6-16	.375	2-10	.200	1-2	.500	2-4	6-0.4	5-0	3	1	0	3	15-1.0
2005-06	8-0	30-3.8	3-11	.273	1-6	.167	2-3	.667	0-4	4-0.5	0-0	0	2	0	0	9-1.1
2006-07	30-2	396-13.2	36-94	.383	22-67	.328	12-23	.522	9-42	51-1.7	14-0	13	11	1	6	106-3.5
2007-08	20-1	160-8.0	11-38	.289	7-25	.280	0-2	.000	5-17	22-1.1	12-0	6	8	0	3	29-1.5
Career	73-3	661-9.1	56-159	.352	32-108	.296	15-30	.500	16-67	83-1.1	31-0	22	22	1	12	159-2.2
	BINE'S															
				<b>D</b> -4		D-4	<b>FT A</b>	<b>D</b> -4		Dala Arra		•	<b>T</b> 0	<b>D</b> 11.	04	D4- 4
Season	G-GS	Min-Avg	FG-A	Pct	3FG-A	Pct	FT-A	Pct	OR-DR	Reb-Avg	PF-FO	Α	то	Blk	St	Pts-Avg
2004-05	9-0	52-5.8	4-9	.444	1-5	.200	1-2	.500	2-4	6-0.7	4-0	0	1	0	1	10-1.1
2005-06	7-0	23-3.3	3-8	.375	1-5	.200	2-3	.667	0-1	1-0.1	0-0	0	0	0	0	9-1.3
2006-07	18-1	261-14.5	21-59	.356	12-40	.300	9-18	.500	6-29	35-1.9	10-0	11	7	1	5	63-3.5
2007-08	10-0	49-4.9	3-8	.375	1-3	.333	0-0	.000	3-4	7-0.7	7-0	3	0	0	1	7-0.7

12-23

### DARRY**SUMNER** So. - G/F - 6-7 - 205 - Fairfax, Va./Paul VI



- Led W&M in scoring with 14 points to go along with six rebounds and a career-high tying three assists at UNCW (2/13/08)
- Tallied 12 points, including a pair of impressive dunks against Hofstra (2/6/08)
- Scored 12 points, including eight in the second half, of the Tribe's win at James Madison (1/30/08)
- Came up with a clutch free throw after missing the first of two in the closing seconds at JMU to extend the Tribe lead to three points
- Has led the Tribe in scoring on five occasions this year and has 15 double-digit scoring performances
- Averaging 11 points per game as a starter this season
- Chipped in 14 points at Drexel (1/23/08) and 13 points vs. ODU (1/26/08)
- Poured in 17 points on 7-of-9 shooting against James Madison (1/9/08)
- Scored team-highs with 13 points against Fairfield and 14 at Hampton
- Continued his impressive start to the season with a team-best 16 points on 6-of-9 shooting in his first start of the year against Montreat (12/22/07)
- Tallied 13 points and pulled down a team-high six rebounds off the bench at VCU (12/5/07)
- Had a career game against Wagner (11/20/07) with 18 points on 6-of-8 shooting from the
- floor to go along with four rebounds in 21 minutes of play
- Connected on 4-of-5 from 3-point range against Wagner
- Played 21 minutes and scored 13 points while pulling down four rebounds, including three offensive boards, in the Tribe's exhibition victory over St. Andrews
- Led the W&M bench in scoring with seven points on 3-of-4 shooting from the field to go along with a career-high two steals at VCU (1/29/07)
- Scored his first collegiate points against Wagner (11/20/06) with 12 on 5-of-10 from the field
- Named to the Washington Post First-Team All-Metro squad as a senior
- Named the Virginia Independent Schools State Player of the Year in 2006

	SUMNER'S 2007-08 GAME-BY-GAME STATISTICS															
Date	Орр І	Min	FG-A	Pct	3FG-A	Pct	FT-A	Pct	0-D	Tot	PF	A	то	в	s	Pts
N10	at Georgetown	11	1-1	1.000	0-0	.000	0-0	.000	1-0	1	0	0	0	0	1	2
N15	at N.C. State	9	1-1	1.000	1-1	1.000	0-0	.000	0-0	0	1	1	0	1	0	3
N20	at Wagner	21	6-8	.750	4-5	.800		1.000	2-2	4	0	1	1	0	1	18
N25	Houston Baptist	14	2-5	.400	0-2	.000	0-0	.000	1-3	4	0	2	3	0	0	4
N28	at Richmond	8	1-3	.333	0-1	.000	0-0	.000	0-0	0	0	0	1	0	0	2
D5	at VCU	25	6-12	.500	1-2	.500	0-0	.000	2-4	6	2	0	0	1	1	13
D7	at North Florida	22	5-9	.556	1-4	.250		1.000	2-4	6	0	0	3	0	1	12
D20	VMI	24	3-7	.429	0-2	.000	1-2	.500	0-1	1	2	0	4	1	0	7
D22	<ul> <li>Montreat</li> </ul>	19	6-9	.667	0-1	.000	4-5	.800	0-1	1	3	0	0	1	0	16
D29	<ul> <li>at Hampton</li> </ul>	26	6-14	.429	1-3	.333	1-2	.500	5-0	5	1	0	2	0	1	14
D31	Fairfield	19	4-8	.500	1-1	1.000	4-7	.571	2-2	4	2	3	1	0	1	13
J2	Delaware	24	1-7	.143	0-1	.000	2-2		3-4	7	2	0	2	1	1	4
J5	<ul> <li>at Old Dominion</li> </ul>		4-8	.500	1-3	.333	2-3	.667	1-1	2	3	1	3	0	1	11
J9	<ul> <li>James Madison</li> </ul>	35	7-9	.778	0-2	.000	3-7	.429	1-4	5	1	2	0	1	2	17
J12	<ul> <li>at Georgia State</li> </ul>		2-5	.400	1-1	1.000	0-0	.000	1-1	2	1	0	1	1	0	5
J16	<ul> <li>Northeastern</li> </ul>	23	1-4	.250	1-3	.333	0-0	.000	0-1	1	0	0	0	1	0	3
J19	<ul> <li>Towson</li> </ul>	24	3-6	.500	1-2	.500	3-4	.750	0-3	3	2	1	1	0	0	10
J23	<ul> <li>at Drexel</li> </ul>	24	5-8	.625	1-2	.500	3-4	.750	1-0	1	1	0	3	0	1	14
J26	<ul> <li>Old Dominion</li> </ul>	31	6-11	.545	1-2	.500	0-0	.000	0-2	2	2	1	1	1	2	13
J30	<ul> <li>at James Madison</li> </ul>		5-10	.500	1-2	.500	1-2	.500	1-5	6	1	2	4	0	0	12
F2	<ul> <li>UNC Wilmingtor</li> </ul>	ı 23	2-4	.500	1-3	.333	2-4	.500	0-2	2	2	2	1	1	1	7
F6	Hofstra	26	5-10	.500	1-2	.500	1-3	.333	2-2	4	2	2	1	0	1	12
F9	<ul> <li>at Northeastern</li> </ul>	23	3-7	.429	1-3	.333		1.000	1-3	4	2	0	1	0	0	9
F13	<ul> <li>at UNCW</li> </ul>	29	6-13	.462	1-4	.250	1-1	1.000	2-4	6	2	3	2	0	1	14
F16	<ul> <li>at Towson</li> </ul>	28	3-7	.429	0-1	.000	1-3	.333	1-4	5	3	1	2	1	0	7
F20	<ul> <li>Drexel</li> </ul>	32	5-11	.455	0-0	.000	2-2	1.000	1-1	2	1	1	0	2	1	12
F23	Loyola (Chicago)															
F27	at George Mason															
M1	VCU															
<ul> <li>Gan</li> </ul>	nes started															

#### SINGLE-GAME HIGHS

Ροιντς	
Season	18 at Wagner (11/20/07)
Career	18 at Wagner (11/20/07)
FIELD GOA	
Season	7 vs. James Madison (1/9/08)
Career	7 vs. James Madison (1/9/08)
	L ATTEMPTS
Season	14 at Hampton (12/29/07)
Career	14 at Hampton (12/29/07)
	ELD GOALS
Season	4 at Wagner (11/20/07)
Career	4 at Wagner (11/20/07)
2 D	ELD GOAL ATTEMPTS
Season	
Career	5 at Wagner (11/20/07) 5 at Wagner (11/20/07)
Caleel	5 vs. Wagner (11/20/06)
	5 vs. Wagner (11/20/00)
FREE THRO	NMC
Season	4 vs. Fairfield (12/31/07)
Season	4 vs. Montreat (12/2/07)
Career	4 vs. Fairfield (12/31/07)
Carcer	4 vs. Montreat (12/22/07)
	4 VS. Montreat (12/22/01)
FREE THRO	OW ATTEMPTS
Season	7 vs. James Madison (1/9/08)
	7 vs. Fairfield (12/31/07)
Career	7 vs. James Madison (1/9/08)
	7 vs. Fairfield (12/31/07)
	· · · ·
REBOUNDS	
Season	7 vs. Delaware (1/2/08)
Career	7 vs. Delaware (1/2/08)
Assists	
Season	3 vs. Fairfield (12/31/07)
	3 at UNCW (2/13/08)
Career	3, three times, most recently
_	at UNCW (2/13/08)
STEALS	
Season	2 vs. Old Dominion (1/26/08)
•	2 vs. James Madison (1/9/08)
Career	2, three time, most recently
	vs. Old Dominion (1/26/08)
Pierrer 6	2uozo
BLOCKED Season	
Career	2 vs. Drexel (2/20/08) 2 vs. Drexel (2/20/08)
Caleer	2 VS. DIEXEI (2/20/08)
Season	35 vs. James Madison (1/9/08)
Career	35 vs. James Madison (1/9/08)
Caleer	

SUMNER'S CAREER STATISTICS

425-26.6

492-17.6

64-132

73-151

.485

.483

12-33

13-38

.364

.342

SOLUTE	N S CA															
Season	G-GS	Min-Avg	FG-A	Pct	3FG-A	Pct	FT-A	Pct	OR-DR	Reb-Avg	PF-FO	Α	то	Blk	St	Pts-Avg
2006-07	21-1	154-7.3	20-54	.370	3-17	.176	4-17	.235	12-7	19-0.9	4-0	6	14	3	6	47-2.2
2007-08	26-16	598-23.0	99-197	.503	20-53	.377	36-56	.643	30-54	84-3.2	36-0	23	37	13	17	254-9.8
Career	47-17	752-16.0	119-251	.474	23-70	.329	40-73	.548	42-61	103-2.2	40-0	29	51	16	23	301-6.4
SUMNE	R'S CA	A STATIS	TICS													
Season	G-GS	Min-Avg	FG-A	Pct	3FG-A	Pct	FT-A	Pct	OR-DR	Reb-Avg	PF-FO	Α	то	Blk	St	Pts-Avg
2006-07	12-0	67-5.6	9-19	474	1-5	200	4-10	400	4-5	9-0.8	3-0	4	9	1	3	23-19

23-37

27-47

17-41

21-46

.622

.574

27-0

30-0

16 22

20 31 11

58-3.6

67-2.4

163-10.2

186-6.6

12

15

10

i	2	-	8	2	1
į	7	n	2		1
ł	Į	5	U	J	ŝ
	2	-		ь,	2

2007-08

Career

16-14

28-14

1:00

WILLIAMSBURG, VA.

VS. LOYOLA (CHICAGO) | FEB. 23, 2008

 $(\mathcal{G})$ 

I R S**D**A

R

H

#### **SINGLE-GAME HIGHS**

POINTS	Jr F - 6-9 - 235 - Stafford, Va./North Stafford
Season         16 vs. Montreat (12/22/07)           Career         16 vs. Montreat (12/22/07)	Scored seven points off the bench at UNCW (2/13/08) and at Towson (2/16/08)
· · · · · ·	• Equaled career-highs with four assists and two blocked shots, while connecting on 4-of-5
FIELD GOALS Season 7 vs. Montreat (12/22/07)	from the free throw line at JMU (1/30/08)
Career 7 vs. Montreat (12/22/07)	<ul> <li>Scored what proved to be the game-winning conventional 3-point play with 1:26 left against Northeastern as part of his 10-point second half</li> </ul>
FIELD GOAL ATTEMPTS	Led the Tribe with 12 points against NU on 5-of-8 from the field
Season 11 vs. Montreat (12/22/07)	• Came up with four big free throws and an important offensive rebound in the final two
11 at Wagner (11/20/07) Career 11 vs. Montreat (12/22/07)	minutes of the comeback victory over James Madison (1/9/08)
11 at Wagner (11/20/07)	• Provided an important spark for the Tribe in the victory over Fairfield (12/31/07), scoring
	12 points and converting a pair of conventional 3-point plays, while also knocking down
<b>3-POINT FIELD GOALS</b> Season 2 vs. Fairfield (12/31/07)	two 3-point field goals
2 vs. Fairleid (12/31/07) 2 at Richmond (11/28/07)	<ul> <li>Equalled his career-high with nine rebound at Hampton (12/29/07)</li> </ul>
Career 2, three times, most recently	Came off the bench and scored a career-high 16 points to lead W&M past Montreat
vs. Fairfield (12/31/07)	(12/22/07)
3-POINT FIELD GOAL ATTEMPTS	• Tallied his second straight game with double-digit points, scoring 10 points on 4-of-5
Season 4 vs. Fairfield (12/31/07)	shooting to go along with a career-high two 3-pointers at Richmond (11/28/07)
Career 4 vs. Fairfield (12/31/07)	Narrowly missed a double-double with 12 points and nine rebounds against Houston     Portist (11/25/07)
	Baptist (11/25/07) • His point and rebounding totals were career highs, while he shot 5-of-8 from the floor
FREE THROWS Season 4 at James Madison (1/30/08)	Blocked a career-high two shots at Wagner (11/20/07)
4 vs. James Madison (1/9/08)	Pulled down five rebounds while dishing out two assists at N.C. State (11/15/07)
Career 4 at James Madison (1/30/08)	• Pulled down six rebounds in a start against No. 5 Georgetown (11/10/07)
4 vs. James Madison (1/9/08)	• Equalled his then-career high with eight points against Georgia State (1/27/07), including
FREE THROW ATTEMPTS	a thunderous baseline dunk
Season 5 at James Madison (1/30/08)	• In his first career game against Maine (11/18/05), knocked down a pair of 3-point field
Career 5 at James Madison (1/30/08)	goals on his way to six points, four rebounds and two assists in 15 minutes
REBOUNDS	Tallied a season-high eight points on 3-of-5 from the field to go along with a career-best
Season 9 at Hampton (12/29/07)	seven rebounds against Delaware (2/15/06)
9 vs. Houston Baptist (11/25/07) Career 9 at Hampton (12/29/07)	
9 vs. Houston Baptist (11/25/07)	DARNELL'S 2007-08 GAME-BY-GAME STATISTICS Date Opp Min FG-A Pct 3FG-A Pct FT-A Pct O-D Tot PF A TO B S Pts
	N10 • at Georgetown 29 1-3 .333 0-0 .000 0-0 .000 1-5 6 2 1 1 0 0 2
Assists Season 4 at James Madison (1/30/08)	N15       •at N.C. State       32       3-8       .375       0-2       000       2-2       1.000       3-2       5       2       0       1       0       8         N20       •at Wagner       33       4-11       .364       0-3       .000       0-0       0.000       2-1       3       5       2       2       0       1       0       8         N20       •at Wagner       33       4-11       .364       0-3       .000       0-0       0.000       2-1       3       5       2       2       0       8         N25       Houston Baptist       33       5-8       .625       0-1       .000       2-2       1.000       4-5       9       3       2       1       0       1       1       0       12         N28       •at Richmond       29       4-5       .800       2-3       .667       0-0       .000       0-3       3       0       1       1       0       10         D5       •at North Florida       15       333       0       0       0       0       2-2       4       4       2       0       0       2         D7 <t< th=""></t<>
4 vs. VMI (12/20/07)	N28         • at Richmond         29         4-5         .800         2-3         .667         0-0         .000         0-3         3         0         1         1         0         10           D5         • at VCU         25         2-5         .400         0-2         .000         0-3         3         0         1         1         1         0         10
Career 4 at James Madison (1/30/08)	D5       • at VCU       25       2-5       .400       0-2       .000       0-0       .000       2-3       5       3       3       1       0       4         D7       • at North Florida       15       1-3       .333       0-0       .000       0-0       .000       2-2       4       4       2       0       0       0       2         D20       • VMI       23       2-3       .667       0-0       .000       1-2       .500       1-2       3       1       4       5       2       2       5         D22       Montreat       21       7-11       .636       0-1       .000       2-2       1.000       3-3       6       0       2       0       0       16         D29       • at Hampton       30       3-10       .300       0-2       .000       1-2       .500       4-5       9       1       2       3       1       0       7
4 vs. VMI (12/20/07)	D7       • at North Florida       15       1.33       303       0.0       0.000       0.0       0.000       2.2       4       4       2       0       0       2         D20       • VMI       23       2.3       .667       0.000       1.2       .500       1.2       3       1       4       5       2       2       5         D22       • VMI       23       2.3       .667       0.000       1.2       .500       1.2       3       1       4       5       2       2       5         D22       Montreat       21       7.11       .636       0.1       .000       1.2       .500       1.2       3       6       0       2       0       0       16         D29       • at Hampton       30       3-10       .300       0.2       .000       1.2       .500       4.5       9       1       2       3       1       0       12         J2       Delaware       21       0.4       .000       0.2       .000       0.00       0.2       2       4       2       2       0       0       0       12       .51       .50       .51       .51
STEALS	D29       • at Hampton       30       3-10       .300       0-2       .000       1-2       .500       4-5       9       1       2       3       1       0       7         D31       • Fairfield       24       4-7       .571       2-4       .500       2-2       1.000       0-3       3       1       1       1       0       12         J2       • Delaware       21       0-4       .000       0-2       .000       0-3       3       1       1       1       0       12         J2       • Delaware       21       0-4       .000       0-2       .000       0-3       3       1       1       1       0       12         J5       at Old Dominion       16       0-3       .000       0-0       .000       2-2       4       2       1       3       0       0         J9       • James Madison       29       1-5       .200       0-3       .000       4-4       1.000       2-2       4       1       3       4       0       0       6
Season 2 vs. VMI (12/20/07)	J2         • Delaware         21         0.4         .000         0.2         0.00         0.2         2         4         2         0
Career 2 vs. VMI (12/20/07)	D31         • Fairfield         24         4-7         571         2-4         500         2-2         1000         0-3         3         1         1         1         0         0         12           J2         • Delaware         21         0-4         .000         0-2         .000         0-0         .000         0-2         2         4         2         2         0         0         12           J5         at Old Dominion         16         0-3         .000         0-0         .000         0-0         .000         2-2         4         2         1         3         0         0         0         .00         .000         .000         2-2         4         2         1         3         0         0         0         .00         .000         .000         2-2         4         2         1         3         0         0         0         .00         .000         2-2         4         1         3         4         0         6         3         .11         1         1         1         0         0         3           J9         James Madison         29         1-5         .200         0.33
BLOCKED SHOTS	J16 Northeastern 24 5-8 .625 1-1 1.000 1-3 .333 1-2 3 1 1 2 0 1 12
Season 2 at James Madison (1/30/08)	J23 at Drexel 27 2-5 .400 1-2 .500 0-0 .000 0-3 3 3 1 0 0 1 5
2 vs. VMI (12/20/07)	J26         Old Dominion         20         0-1         .000         0-1         .000         0-3         3         2         1         1         0         0           J30         at James Madison 27         0-2         .000         0-1         .000         4-5         .800         1-3         4         4         4         2         1         4           F2         UNC Willmington         21         0-4         .000         0-2         .000         0-2         .3         .500         0-3         3         3         0         0         2
Career 2, four times, most recently at James Madison (1/30/08)	F2         UNC Wilmington         21         0-4         .000         0-2         .000         2-3         .500         0-3         3         3         0         0         2           F6         Hofstra         24         1-1         1.000         0-0         .000         0-3         3         0         1         2         1         0         2
	J26         Old Dominion         20         0-1         .000         0-1         .000         0-3         3         2         1         1         0         0         0           J30         at James Madison 27         0-2         .000         0-1         .000         4-5         .800         1-3         4         4         4         2         1         4           F2         UNC Wilmington 21         0-4         .000         0-2         .000         2-3         .500         0-3         3         3         0         0         0         2           F6         Hofstra         24         1-1         1.000         0-0         .000         0-2         .000         0-3         3         0         1         2         1         0         2           F6         Hofstra         24         1-1         1.000         0-0         .000         0-3         3         0         1         2         1         0         2           F9         at Northeastern         15         0-2         .000         0-1         1-2         .500         0-3         3         0         1         0         0         1
Minutes	F16 at Towson 22 3-5 .600 1-2 .500 0-0 .000 2-0 2 3 1 2 0 1 7
Season 33 vs. Houston Baptist (11/25/07)	F23 Loyola (Chicago)
33 at Wagner (11/20/07) Career 33 vs. Houston Baptist (11/25/07)	F27 at George Mason M1 VCU
33 at Wagner (11/20/07)	Games started

DARNELL'S CAREER STATISTICS																
Season	G-GS	Min-Avg	FG-A	Pct	3FG-A	Pct	FT-A	Pct	OR-DR	Reb-Avg	PF-FO	Α	то	Blk	St	Pts-Avg
2005-06	21-1	237-11.3	23-60	.383	4-18	.222	5-8	.625	14-32	46-2.2	5-0	13	13	3	3	55-2.6
2006-07	28-2	292-10.4	20-52	.385	4-14	.286	8-18	.444	12-37	49-1.8	31-0	18	20	5	4	52-1.9
2007-08	26-13	622-23.9	52-129	.403	8-39	.205	25-34	.735	32-68	100-3.8	48-1	43	41	11	7	137-5.3
Career	75-16	1151-15.3	95-241	.394	16-71	.225	38-60	.633	58-137	195-2.6	84-1	74	74	19	14	244-3.3
DARNE	DARNELL'S CAA STATISTICS															

DARNE		<b>A 3   A     3</b>	IIC3													
Season	G-GS	Min-Avg	FG-A	Pct	3FG-A	Pct	FT-A	Pct	OR-DR	Reb-Avg	PF-FO	Α	то	Blk	St	Pts-Avg
2005-06	15-1	174-11.6	16-47	.340	2-13	.154	5-8	.625	12-23	35-2.3	3-0	9	10	3	3	39-2.6
2006-07	16-0	167-10.4	11-30	.367	2-10	.200	7-13	.538	7-21	28-1.8	19-0	8	6	2	2	31-1.9
2007-08	16-4	353-22.1	18-60	.300	4-23	.174	15-22	.682	12-37	49-3.1	29-0	24	27	4	5	55-3.4
Career	47-5	694-14.8	45-137	.328	8-46	.174	27-43	.628	31-81	112-2.4	51-0	41	43	9	10	125-2.7

31

#### McCIIR ĺ ₹ Ъ Jr. - G - 6-1 - 186 - Jersey City. N.J./St. Anthonys



POINTS Season

Career

FIELD GOALS Season

Season

Career

Season Career

Season

Career

Career

Season

**FREE THROWS** Season

FREE THROW ATTEMPTS

FIELD GOAL ATTEMPTS

**3-POINT FIELD GOALS** 

**3-POINT FIELD GOAL ATTEMPTS** 

 Must sitout the 2007-08 season due to NCAA transfer rules and will be eligible to play for the Tribe during the 2008-09 season after spending his first two seasons at Arkansas · Helped the Razorbacks advance to the NCAA Tournament and produce a pair of 20-win seasons

· Finished with a career-high 10 points on 2-of-4 shooting from 3-point range to go along with three rebounds and three assists, while playing 25 minutes in a start against Mississippi State (2/14/07)

· Dished out four or more assists on five occasions, including five in victories over UMKC (12/2/06) and Oakland (12/14/06)

 In his collegiate debut against Portland State (11/18/05), scored seven points to go along with six assists and four rebounds

• Hit a halfcourt, bank shot at the halftime buzzer to give Arkansas a 39-36 lead against

- Texas Tech and the play was voted second on ESPN's "Plays of the Day" for Dec. 21
- · Missed his senior season due to a broken bone in his right foot

 As a junior, led St. Anthony to a 30-0 record and a national ranking of No. 2 in the country by USAToday

 Averaged 15 points, eight assists and four steals per game under the direction of legendary high school coach Bob Hurley

· Garnered second-team all-state honors and first-team all-junior accolades that season

• Prior to his injury, was rated the No. 128 player nationally by recruiting website Rivals. com

 Father, Bob McCurdy, played at Richmond and earned All-America honors, while leading the nation in scoring with 33 points per game in 1975

· Mother, Cindy, is a part of the well-known Shepherd family from Indiana, which includes her father (William) and brothers (Billy and Dave) are all in the Indiana High School Basketball Hall of Fame, and both Billy (1968) and Dave (1970) were named Indiana Mr.

DNP

DNP DNP

McCURDY'S 2007-08 GAME-BY-GAME STATISTICS       Season       -         Date       Opp       Min       FG-A       Pct       3FG-A       Pct       0.0       Tot       PF       A       TO       B       Season       -       Career       4, three times, most recent       vs. Louisiana Tech (12/30/06)         N10       at Georgetown       DNP       DNP       A       Season       -         N25       Houston Baptist       DNP       Assistrs       Season       -         N28       at Richmond       DNP       Season       -         D5       at VCU       DNP       Season       -         D5       at VCU       DNP       Season       -         D20       VMI       DNP       Season       -         D20       VMI       DNP       Season       -         D20       VMI       DNP       Season       -         D21       Wontreat       DNP       Season       -         D22       Montreat       DNP       Season       -         D31       Fairfield       DNP       Season       -         D31       Fairfield       DNP       Season       -
MCCURTY'S 2007-08 GAME-BY-GAME STATISTICS         Date       Opp       Min       FG-A       Pct       FT-A       Pct       O-D       Tot       PF       A       TO       B       Pts       Career       4, three times, most recent         N10       at Georgetown       DNP       DNP       DNP       V3.       Louisiana Tech (12/30/06)       Vs. Louisiana Tech (12/30/06)         N20       at Wagner       DNP       DNP       Season       -         N25       Houston Baptist       DNP       Season       -         D5       at VCU       DNP       Season       -         D7       at North Florida       DNP       Career       6 vs. Portland St. (11/18/05)         D22       Montreat       DNP       Streats       Streats         D31       Fairfield       DNP       Season       -         J2       Delaware       DNP       Season       -
Date     Opp     Min     FG-A     Pct     SFG-A     Pct     O-D     Tot     PF     A     TO     B     S     Pts       N10     at Georgetown     DNP     DNP     DNP     Vs. Louisiana Tech (12/30/06)       N20     at Wagner     DNP     DNP     Assists       N28     at Richmond     DNP     Season     -       D5     at VCU     DNP     Season     -       D7     at North Florida     DNP     Career     6 vs. Portland St. (11/18/05)       D20     VMI     DNP     Status     -       D21     Fairfield     DNP     Status     -       J2     Delaware     DNP     Season     -       J2     Delaware     DNP     Season     -       J2     Delaware     DNP     Season     -
N25     Houston Baptist     DNP       N28     at Richmond     DNP       D5     at VCU     DNP       D7     at North Florida     DNP       D20     VMI     DNP       D22     Montreat     DNP       D23     at Hampton     DNP       D31     Fairfield     DNP       J2     Delaware     DNP       J2     Delaware     DNP
N28     at Richmond     DNP     Season     -       D5     at VCU     DNP     Career     6 vs. Portland St. (11/18/05)       D7     at North Florida     DNP     Career     6 vs. Portland St. (11/18/05)       D20     VMI     DNP     DNP       D20     VMI     DNP     DNP       D21     at Hampton     DNP     Steals       D31     Fairfield     DNP     Season       J2     Delaware     DNP     Season
D7     at North Florida     DNP     Career     6 vs. Portland St. (11/18/05)       D20     VMI     DNP       D22     Montreat     DNP       D29     at Hampton     DNP       D31     Fairfield     DNP       J2     Delaware     DNP       J2     Delaware     DNP       J2     Delaware     DNP
D31 Fairfield DNP Steals J2 Delaware DNP Season -
J2 Delaware DNP Season -
Is at Old Deminion DND
James Madisoli DNP
J12     at Georgia State     DNP     3 vs. Western Illinois (1/1/06)       J16     Northeastern     DNP
J19 Towson DNP
J23 at Drexel DNP BLOCKED SHOTS
J26 Old Dominion DNP Season -
F2 UNC Wilmington DNP Career 1 at Florida (1/9/07)

MINUTES Season 25 at Mississippi St. (2/14/07) Career

**SINGLE-GAME HIGHS** 

10, vs. Texas-Pan American (12/30/05)

Career 4, vs. Texas-Pan Am. (12/30/05)

10 at Mississippi St. (2/14/07)

8 vs. Texas-Pan Am. (12/30/05)

2. four times, most recent

at Mississippi St. (2/14/07)

4 at Mississippi St. (2/14/07)

4 vs. Western Illinois (1/1/06)

3, five times, most recent

vs. Tennessee (2/24/07)

#### McCURDY'S CAREER STATISTICS

Season	G-GS	Min-Avg	FG-A	Pct	3FG-A	Pct	FT-A	Pct	OR-DR	Reb-Avg	PF-FO	Α	то	Blk	St	Pts-Avg
2005-06^	30-0	232-7.7	18-56	.321	11-32	.344	7-10	.700	3-21	24-0.8	22-0	40	18	0	6	54-1.8
2006-07^	31-6	288-9.3	12-41	.293	8-23	.348	22-29	.759	2-29	31-1.0	40-1	40	32	1	12	54-1.7
2007-08					Rest	nirt (Trar	nsfer)									
Career	61-6	520-8.5	30-97	.309	19-55	.345	29-39	.744	5-50	55-0.9	62-1	80	50	1	18	108-1.8

^ at Arkansas

J26 J30 F2 F6 F9 F13 F16 F20

F23 F27 M1

Hofstra at Northeastern at UNCW

Loyola (Chicago) at George Mason VCU

at Towson Drexel

· Games started

1:00

WILLIAMSBURG, VA.

VS. LOYOLA (CHICAGO) | FEB. 23, 2008

#### SINGLE-GAME HIGHS

#### POINTS

Season 10 vs. Houston Baptist (11/25/07) Career 10 vs. Houston Baptist (11/25/07)

#### FIELD GOALS

Season 3 vs. Houston Baptist (11/25/07) Career 3 vs. Houston Baptist (11/25/07)

#### FIELD GOAL ATTEMPTS

Season	5 at Richmond (11/28/07)
Career	5 at Richmond (11/28/07)

#### 3-POINT FIELD GOALS

Season	None
Career	None

#### 3-POINT FIELD GOAL ATTEMPTS

Season	None
Career	1 vs. James Madison (1/9/08)
	1 at George Mason (1/29/05)

#### FREE THROWS

Season	4 vs. VMI (12/20/07)
	4 vs. Houston Baptist (11/25/07)
Career	4 vs. VMI (12/20/07)
	4 vs. Houston Baptist (11/25/07)

#### FREE THROW ATTEMPTS

Season	4 vs. VMI (12/20/07)
	4 vs. Houston Baptist (11/25/07)
Career	4 vs. VMI (12/20/07)
	4 vs. Houston Baptist (11/25/07)

#### REBOUNDS

Season	7 at Richmond (11/28/07
Career	7 at Richmond (11/28/07

#### Assists

Career

Season Career	2 at North Florida (12/7/07) 2 vs. Houston Baptist (11/25/07) 2 at North Florida (12/7/07) 2 vs. Houston Baptist (11/25/07)
STEALS Season Career	<ol> <li>three times, most recently vs.Northeastern (1/16/08)</li> <li>seven times, most recently vs.Northeastern (1/16/08)</li> </ol>
BLOCKED Season Career	Sнотs 1 at Georgia State (1/12/08) 1, three times, most recently at Georgia State (1/12/08)
<b>М</b> імитеs Season	22 at Richmond (11/28/07)

22 at Richmond (11/28/07)





• Knocked down his first career 3-pointer to push the W&M lead back to five after Towson cut the deficit to its closest at 38-36

Came off the bench and had a huge contribution in the final nine minutes at Georgia State (1/12/08) as he scored four points and came up with a huge block on the defensive end
Started his first game in three seasons and finished with four points against Montreat (12/22/07)

- Made an impact off the bench for the second straight game finishing with six points and a game and career high seven rebounds at Richmond (11/28/07)
- Provided a valuable spark off the W&M bench, scoring a career-high 10 points, while pulling down a career best four rebounds against Houston Baptist (11/25/07)
- Saw four minutes of action in W&M's exhibition contest against St. Andrews and pulled down a rebound

• Equalled a career-high playing 18 minutes off the bench at James Madison and pulled down a season-high three rebounds

• Came off the bench and provided a spark in 11 minutes of action against UNC Wilmington (2/3/07)

• Equalled his career high against the Seahawks for four points on 2-of-2 shooting to go along with a blocked shot

- Capped the Tribe's 81-65 win over Georgia State (1/27/07) with a two-handed dunk
- Saw first action of the 2006-07 season against Wagner (11/20/06) and scored two points
- · Walk on forward from Burke, Va.
- Appeared in nine games, averaging 0.3 points and 0.7 rebounds per game in 2005-06
- Notched a season-high two points in six minutes of action at Towson (12/3/05)

• Pulled down a season-high three rebounds in the season-opening victory over Maine (11/18/05)

- Scored a career-high four points against Longwood (12/1/04)
- Pulled down four rebounds, including three offensive, at UNC Greensboro (12/20/04)

		S	TRAT		5 2007	7-08	GAME	-BY-6	AME	STAT	TST	ics				
		Min	FG-A	Pct	3FG-A	Pct	FT-A	Pct	O-D	Tot	PF	Ā	то	в	s	Pts
N10	at Georgetown	-		000		000	DNP	000		0	•	~	0	~	•	•
N15 N20	at N.C. State at Wagner	5	0-0	.000	0-0	.000	0-0 DNP	.000	0-0	0	0	0	0	0	0	0
N25	Houston Baptist	18	3-4	.750	0-0	.000		1.000	1-3	4	2	2	2	0	1	10
N28	at Richmond	22	2-5	.400	0-0	.000		1.000	5-2	7	1	1	2	0	1	6
D5	at VCU	7	0-1	.000	0-0	.000	0-0	.000	0-1	1	1	0	0	0	0	0
D7	at North Florida	9	2-3	.667	0-0	.000	0-0	.000	2-1	3	0	2	0	0	0	4
	VMI	15	1-2	.500	0-0	.000			1-2	3	2	1	2	0	0	6
D22 D29	Montreat	13	1-1	1.000	0-0	.000	2-2 DNP	1.000	0-0	0	1	1	1	0	0	4
D29 D31	at Hampton Fairfield						DNP									
J2	Delaware						DNP									
J5	at Old Dominion	8	1-1	1.000	0-0	.000	0-0	.000	0-0	0	0	0	0	0	0	2
J9	James Madison	8	0-1	.000	0-1	.000	0-1	.000	0-0	ŏ	1	ŏ		ŏ	ŏ	ō
J12	at Georgia State	8	1-1	.000	0-0	.000	2-2	1.000	0-0	ŏ	ò	ŏ	2 2	ĭ	ŏ	4
J16	Northeastern	15	1-2	.500	0-0	.000	1-2	.500	1-1	2	1	0	0	0	1	3
J19	Towson	11	1-2	.500		1.000	1-2	.500	0-0	0	0	2	0	0	0	4
J23	at Drexel	2	0-0	.000	0-0	.000	0-0	.000	0-0	0	0	0	0	0	0	0
J26	Old Dominion	3	0-0	.000	0-0	.000	0-0	.000	0-0	0	0	0	0	0	0	0
J30	at James Madisor		0-0	.000	0-0	.000	0-0	.000	0-0	0	1	0	0	0	0	0
	UNC Wilmington Hofstra	1	0-0	.000	0-0	.000	0-0	.000	0-0 0-0	0	0	1	0	0	0	0
F6 F9	at Northeastern	0+ 17	0-0 0-0	.000. 000.	0-0 0-0	.000. .000	0-0 0-0	.000	0-0	0 1	0 3	0	0 1	0	0 0	0
F9 F13	at UNCW	17	0-0	.000	0-0	.000	DNP	.000	0-1	1	3	U	1	0	0	0
F16	at Towson						DNP									
F20	Drexel						DNP									
	Loyola (Chicago)						DIN									
F27	at George Mason															
M1	VCU															
• Gam	les started															

STRAT	'TON'S	CAREER	STATIS	STICS												
Season	G-GS	Min-Avg	FG-A	Pct	3FG-A	Pct	FT-A	Pct	OR-DR	Reb-Avg	PF-FO	Α	то	Blk	St	Pts-Avg
2004-05	14-1	82-5.9	5-9	.556	0-1	.000	2-2	1.000	7-7	14-1.0	6-0	2	5	0	1	12-0.9
2005-06	9-0	24-2.7	1-3	.333	0-0	.000	1-2	.500	2-4	6-0.7	1-0	1	1	1	2	3-0.3
2006-07	9-0	48-5.3	4-5	.800	0-0	.000	1-3	.333	1-3	4-0.4	7-0	1	3	1	1	9-1.0
2007-08	18-1	166-9.2	13-23	.565	1-2	.500	16-19	.842	10-11	21-1.2	13-0	10	12	1	3	43-2.4
Career	50-2	320-6.4	23-40	.575	1-3	.333	20-26	.769	20-25	45-0.9	27-0	14	21	3	7	67-1.3
STRAT	'TON'S		ΑΤΙSΤΙΟ	S												
C	C CC	Min Arres		Det	250 4	Det		Det		Dah Ave		•	TO	DIL	C4	Dia Ave

Season	G-GS	Min-Avg	FG-A	Pct	3FG-A	Pct	FT-A	Pct	OR-DR	Reb-Avg	PF-FO	Α	то	Blk	St	Pts-Avg
2004-05	7-1	51-7.3	2-3	.667	0-1	.000	0-0	.000	2-3	5-0.7	6-0	0	2	0	1	4-0.6
2005-06	8-0	18-2.3	1-2	.500	0-0	.000	1-2	.500	0-3	3-0.4	1-0	1	1	1	2	3-0.4
2006-07	6-0	41-6.8	3-4	.750	0-0	.000	1-3	.333	0-3	3-0.5	7-0	1	2	1	1	7-1.2
2007-08	12-0	84-7.0	4-8	.500	1-2	.500	4-7	.571	1-3	4-0.3	7-0	3	5	1	1	13-1.1
Career	33-1	194-5.9	10-17	.588	1-3	.333	6-12	.500	3-12	15-0.5	21-0	5	10	3	5	27-0.8



## Fr. - F - 6-9 - 210 - Holly Springs, N.C./Middle Creek



#### 11. - 1 - 0-3 - 2 10 - 11011y opi 1193, N.C./ Midulo Olock

Averaging six points and 2.7 rebounds off the bench over the last three games
Helped limit Drexel's leading scorer and rebounder Frank Elegar to just nine points and five rebounds with his exceptional post defense

• Finished with four points against the Dragons and his lay-up gave W&M the lead for good in the second half

• Ranked second on the Tribe squad in points (8) and rebounds (5) in the loss at Towson (2/16/08)

• Played a career-best 21 minutes and turned in a solid all-around performance with six points on 3-of-4 shooting to go along with two rebounds, two blocks and two assists at UNCW (2/13/08)

• Came off the bench and scored on a post-move lay-off on his first touch at Northeastern (2/9/08), also pulled down an offensive rebound against the Huskies

Made his W&M CAA debut against James Madison (1/9/08)

• Pulled down a team-high seven rebounds and tallied eight points in 17 minutes off the bench against Montreat (12/22/07)

• Scored his first collegiate points at North Florida (12/7/07) finishing with six while also pulling down three rebounds in 16 minutes of action

• Was a perfect 2-of-2 from the field and the free throw line against the Ospreys

• Saw the first action of his W&M career, coming off the bench to play five minutes at N.C. State (11/15/07)

• During his senior campaign, led Middle Creek to its first Tri-Eight Conference championship and the school's first-ever 4-A state playoff appearance and victory

• A three-time all-conference player

• Selected as a North Carolina All-Star for the 10th Annual Carolinas All-State Classic and led his team in rebounding with 10

• A McDonald's All-American nominee

• As a senior, scored 17 points and pulled down 11 rebounds to help Middle Creek to a 59-46 victory over Apex in the Tri-Eight Conference tournament

																	Season	7 vs. Montreat (12/22/07
			KIT	TS' 2	007-08	8 GAI	ME-BY	-GAN	1E ST	ATIS	TICS	5					Career	7 vs. Montreat (12/22/07
	е Орр	Min	FG-A	Pct	3FG-A	Pct	FT-A	Pct	O-D	Tot	PF	Α	то	в	s	Pts		
N10 N15 N20 N25 N28 D5	at N.C. Štate at Wagner Houston Baptist	5	0-0	.000	0-0	.000	DNP 0-0 DNP DNP DNP DNP	.000	0-0	0	0	0	0	0	0	0	Assists Season Career	2 at UNCW (2/13/08 2 at UNCW (2/13/08
D7	at North Florida	16	2-2	1.000	0-0	.000	2-2	1.000	2-1	3	1	1	0	0	0	6	STEALS	
D20 D22 D29 D31 J2		17 8 5	4-9 0-1 0-0	.444 .000 .000	0-0 0-0 0-0	.000 .000 .000	DNP 0-0 0-0 0-0 DNP	.000 .000 .000	3-4 1-2 2-0	7 3 2	1 1 1	1 0 0	1 2 4	1 0 1	0 0 0	8 0 0	Season Career	
J5 J9 J12 J16 J19	at Old Dominion James Madison at Georgia State Northeastern Towson	3	0-1	.000	0-0	.000	DNP 0-0 DNP DNP DNP	.000	0-0	0	0	0	0	0	0	0	BLOCKED SHOTS Season Career	2 at UNCW (2/13/08 2 at UNCW (2/13/08
J23 J26 J30 F2 F6 F9 F13 F16 F20 F23 F27 M1 • Ga	at Drexel Old Dominion at James Madis UNC Wilmingtor Hofstra at Northeastern at UNCW at Towson Drexel Loyola (Chicago at George Maso VCU mes started	n 3 4 21 14 9	0-0 1-2 3-4 4-6 1-1	.000 .500 .750 .667 1.000	0-0 0-0 0-0 0-0 0-0	.000 .000 .000 .000 .000	DNP DNP DNP 0-0 0-0 0-0 2-2	.000 .000 .000 .000 1.000	0-0 1-0 1-1 3-2 0-1	0 1 2 5 1	0 1 2 0 1	0 0 2 1	0 0 1 0	0 0 2 0 0	0 0 0 0	0 2 6 8 4	Minutes Season Career	21 at UNCW (2/13/08 21 at UNCW (2/13/08

#### SINGLE-GAME HIGHS

POINTS		
Season	9 vs. Montreat (12/22/07)	
Career	9 vs. Montreat (12/22/07)	
FIELD GOALS		
Season	4 at Towson (2/16/08)	
_	4 vs. Montreat (12/22/07)	
Career	4 at Towson (2/16/08) 4 vs. Montreat (12/22/07)	
	4 vs. Montreat (12/22/07)	
FIELD GOAL A	TTEMPTS	
Season	9 vs. Montreat (12/22/07)	
Career	9 vs. Montreat (12/22/07)	
3-POINT FIELD	GOALS	
Season		
Career		
	GOAL ATTEMPTS	
Season	GOAL ATTEMPTS	
Career		
F T		
Free Throws Season	2 vs. Drexel (2/20/08)	
0000011	2 at North Florida (12/7/07)	
Career	2 vs. Drexel (2/20/08)	
	2 at North Florida (12/7/07)	
FREE THROW		
Season	2 vs. Drexel (2/20/08)	
	2 at North Florida (12/7/07)	
Career	2 vs. Drexel (2/20/08) 2 at North Florida (12/7/07)	
	2 at NOIth FIORDA ( $12/7/07$ )	
REBOUNDS	7 vs. Montreat (12/22/0 2 at UNCW (2/13/0	
Season	7 vs. Montreat (12/22/07)	
Career	7 vs. Montreat (12/22/0 2 at UNCW (2/13/0	
Assists	7 vs. Montreat (12/22/07 2 at UNCW (2/13/08	
Season	7 vs. Montreat (12/22/0 2 at UNCW (2/13/0	
Career	2 at UNCW (2/13/08)	
STEALS		
Season		
Career		
BLOCKED SHO	те	
Season	2 at UNCW (2/13/08)	
Career	2 at UNCW (2/13/08)	
Maureo		
MINUTES Season	21 at UNCW (2/13/08)	
Career	21 at UNCW (2/13/08)	

KITTC)	CADEED	STATISTICS
KI115'	CAREER	SIAIISIICS

Season	G-GS	Min-Avg	FG-A	Pct	3FG-A	Pct	FT-A	Pct	OR-DR	Reb-Avg	PF-FO	Α	то	Blk	St	Pts-Avg
2007-08	11-0	105-9.5	15-26	.577	0-0	.000	4-6	.667	13-11	24-2.2	8-0	6	8	4	0	34-3.1
Career	11-0	105-9.5	15-26	.577	0-0	.000	4-6	.667	13-11	24-2.2	8-0	6	8	4	0	34-3.1

KITTS'	CAA ST	TATISTICS														
Season	G-GS	Min-Avg	FG-A	Pct	3FG-A	Pct	FT-A	Pct	OR-DR	Reb-Avg	PF-FO	Α	то	Blk	St	Pts-Avg
2007-08	6-0	54-9.0	9-14	.643	0-0	.000	2-2	1.000	5-4	9-1.5	4-0	4	1	2	0	20-3.3
Career	6-0	54-9.0	9-14	.643	0-0	.000	2-2	1.000	5-4	9-1.5	4-0	4	1	2	0	20-3.3

#### GAME I #5/5 GEORGETOWN 68, W&M 53 NOVEMBER 10, 2007

#### GAME 3 WAGNER 88, W&M 81 NOVEMBER 20, 2007

VS. LOYOLA (CHICAGO) | FEB. 23, 2008 | WILLIAMSBURG, VA. | 1:00 PM

35

tet for 2 mt websynde	ésé fa 2 sé sabaunda
tot-fg         g         fg         fg <th<< td=""><td>tot-fg         3-pt         rebounds           W&amp;M         fg         fga         fg         fga         fg         fga         ft         fta         of         de         tot         pf         tp         a         to         blk         s         min           15         Stein, f         2         5         2         3         1         3         3         1         4         0         7         1         3         0         2         1         3         3         1         4         0         7         1         3         0         2         1         3         5         8         2         2         2         0         33           11         Mann, g         5         10         3         7         1         2         0         3         3         1         10         7         2         0         0         2         3         3         14         10         7         2         0         0         2         2         3         10         0         0         0         0         0         0         0         0         0         0         0         0</td></th<<>	tot-fg         3-pt         rebounds           W&M         fg         fga         fg         fga         fg         fga         ft         fta         of         de         tot         pf         tp         a         to         blk         s         min           15         Stein, f         2         5         2         3         1         3         3         1         4         0         7         1         3         0         2         1         3         3         1         4         0         7         1         3         0         2         1         3         5         8         2         2         2         0         33           11         Mann, g         5         10         3         7         1         2         0         3         3         1         10         7         2         0         0         2         3         3         14         10         7         2         0         0         2         2         3         10         0         0         0         0         0         0         0         0         0         0         0         0
tot-fg 3-pt rebounds	F Throw % 1st Half: 5-6 83.3% 2nd Half: 10-15 66.7% Game: 71.4% tot-fg 3-pt rebounds
Georgetown         fg	Wagner         fg         fg <th< td=""></th<>
TOTAL FG%         1st Half: 11-26 42.3%         2nd Half: 13-22 59.1%         Game: 50.0%           3-Pt. FG%         1st Half: 6-17 35.3%         2nd Half: 3-9 33.3%         Game: 34.6%           F Throw %         1st Half: 7-10 70.0%         2nd Half: 4-7 57.1%         Game: 64.7%	TOTAL FG%         1st Half: 12-28 42.9%         2nd Half: 20-29 69.0%         Game: 56.1%           3-Pt. FG%         1st Half: 2-10 20.0%         2nd Half: 4-7 57.1%         Game: 35.3%           F Throw %         1st Half: 5-6 83.3%         2nd Half: 13-22 59.1%         Game: 64.3%
Officials: Brian O'Connell, William Bush, Ed Corbett Technical fouls: William & Mary-Team. Georgetown-Team Attendance: 11364	Officials: John Sweeney, Joseph Battiato, Andrew Maira Technical fouls: William & Mary-None. Wagner-Vinson, Durell. Attendance: 875
Score by Periods1st2ndTotalWilliam & Mary302353Georgetown353368	Score by Periods1st2ndTotalWilliam & Mary295281Wagner315788
GAME 2 #21/22 N.C. STATE 66, W&M 47	GAME 4
NOVEMBER 15, 2007	W&M 79, HOUSTON BAPTIST 70 NOVEMBER 25, 2007
VECHER IS, 2007           tot-fg         3-pt         reburds           02         Schneider, g         1         5         1         3         6         6         4         2         6         0         9         1         2         0         2         34           02         Schneider, g         1         5         1         3         6         6         4         2         6         0         9         1         2         0         2         34           11         Mann, g         2         9         1         5         1         2         2         3         5         2         6         0         9         1         2         0         2         34           13         Kisielius, g         5         15         2         2         2         2         2         4         5         7         1         2         0         1         2         2         0         1         0         0         1         0         0         1         0         0         1         0         0         0         0         1         0         0         1 <t< td=""><td></td></t<>	
VBUFURE I, 5, 2007           W&M         fg         fga         fg         fga         fg         fga         fga </td <td>NOVEMBER 25, 2007           tot-fg         3-pt         rebounds           Houston Baptist         fg         fga         fg         fga         fg         fga         fg         fga         fg         fga         fg         fga         fga</td>	NOVEMBER 25, 2007           tot-fg         3-pt         rebounds           Houston Baptist         fg         fga         fg         fga         fg         fga         fg         fga         fg         fga         fg         fga
NOUCLEHEBER IS, 2007           tot-fg         3-pt         rebounds           02         Schneider, g         1         5         1         3         6         6         4         2         6         0         9         1         2         0         2         34           11         Mann, g         1         5         1         3         6         6         4         2         6         0         9         1         2         3         5         2         6         2         1         0         0         32           13         Kisielius, g         5         15         2         5         0         2         1         3         4         4         12         0         1         0         0         1         0         0         1         0         0         1         0         0         1         0         0         0         1         1         0         0         0         0         0         1         1         0         0         0         0         0         0         0         0         0         0         0         0 <t< td=""><td>NOVERHER 2.5, 2007tot-fg3-ptreboundsfg<th< td=""></th<></td></t<>	NOVERHER 2.5, 2007tot-fg3-ptreboundsfg <th< td=""></th<>
NOUVEMBER IS, 2007           tot-fg         3-pt         rebounds           W&M         fg         fg <th< td=""><td>NOVEMBER 2.5, 2007         tot-fg       3-pt       rebounds         fg       fg</td></th<>	NOVEMBER 2.5, 2007         tot-fg       3-pt       rebounds         fg



## 2007-08 W&M MEN'S BASKETBALL GAMES NOTES

	GAME 5 DND 58, W&M 55 MBER 28, 2007	GAME 7 W&M 68, NORTH FLORIDA 45 DECEMBER 7, 2007
tot-fg         3-pt           W&M         fg         fg         aga         fg         fg         fg         fg         fg         fg         taga         fg	rebounds           ft         fa         of         de         to         p         a         to         blk         s         min           0         0         4         4         4         2         4         0         0         1         26           0         0         1         4         5         2         2         0         1         0         1         26           0         0         1         5         2         2         0         1         1         0         29           2         1         5         6         2         8         7         1         0         2         36           1         2         0         2         2         1         13         3         2         0         0         30           0         0         3         3         1         0         0         0         1         16         0         16         0         16         0         16         0         16         0         1         1         22         2         2         2         2         7         1         0	rebounds           W&M         fg         fga         fg         fga         fg         fga         fg         fga         fg         fga         fa         fa <tha< th=""></tha<>
3-Pt. FG% 1st Half: 3-9 33.3% F Throw % 1st Half: 5-7 71.4% tot-fg 3-pt	2nd Half: 5-10 50.0% Game: 42.1% 2nd Half: 2-4 50.0% Game: 63.6% rebounds	Totals         26         61         6         19         10         21         18         24         2         18         68         18         9         0         8         200           TOTAL FG%         1st Half:         13-31 41.9%         2nd Half:         13-30 43.3%         Game:         42.6%           3-Pt. FG%         1st Half:         4-11 36.4%         2nd Half:         2-8 25.0%         Game:         31.6%           F Throw %         1st Half:         6-9 66.7%         2nd Half:         4-12 33.3%         Game:         47.6%
Richmond         fg         fga         fga         fg         fga         fg         fga         fg         fga	$ \begin{array}{cccccccccccccccccccccccccccccccccccc$	North Florida         fg         fg <thg< th="">         fg         fg</thg<>
3-Pt. FG% 1st Half: 7-15 46.7% F Throw % 1st Half: 2-2 100% Officials: Ray Perone, Sean Hull, Ron Tyb	2nd Half: 7-14 50.0%         Game: 48.3%           2nd Half: 0-0 0.0%         Game: 100%	TOTAL FG%         1st Half: 7-23 30.4%         2nd Half: 5-20 25.0%         Game: 27.9%           3-Pt. FG%         1st Half: 1-8 12.5%         2nd Half: 2-13 15.4%         Game: 14.3%           F Throw %         1st Half: 8-14 57.1%         2nd Half: 10-12 83.3%         Game: 69.2%
Technical fouls: William and Mary-None. F Attendance: 2850		Officials: JB Caldwell, Lee Cassell, Patrick Evans Technical fouls: William & Mary-None. North Florida-None. Attendance: 943
William and Mary 26	2nd Total 29 55 27 58	Score by Periods1st2ndTotalWilliam & Mary363268North Florida232245
	GAME 6 J 71, W&M 57 EMBER 5, 2007	GAME 8 VMI 83, W&M 72 DECEMBER 20, 2007
tot-fg         3-pt           W&M         fg         <	reburds           ft         fa         of         de         tot         pf         tp         a         to         blk         s         min           1         2         1         1         2         0         1         1         0         0         10           0         4         4         0         13         1         2         0         2         31           0         0         2         3         5         3         4         3         3         1         0         25           5         6         1         4         5         1         15         4         1         0         13         36           0         0         1         1         0         2         2         4         0         33           0         0         1         1         0         2         2         4         0         13	VMI         fg
20         Carrabine         0         1         0         1           22         Sumner         6         12         1         2           25         Stratton         0         1         0         0           Team         Team         Team         0         1         0	$ \begin{array}{cccccccccccccccccccccccccccccccccccc$	23       Holmes, T.       3       9       0       4       1       2       2       4       6       2       7       4       6       1       8       31         32       Josey       1       1       0       1       2       1       2       3       2       3       0       0       0       18         Team       5       2       7       7       6       1       8       31       31       31       31       31       31       32       3       0       0       0       18       16       2       7       7       7       7       7       10       10       10       10       1       2       1       2       3       2       3       0       0       0       18       18       16       28       13       21       34       19       83       15       19       2       23       200
20         Carrabine         0         1         0         1           22         Sumner         6         12         1         2           25         Stratton         0         1         0         0           Team         Totals         22         54         7         20           TOTAL FG%         1st Half: 10-25 40.0%         3-Pt. FG%         1st Half: 2-9 22.2%	$ \begin{array}{cccccccccccccccccccccccccccccccccccc$	23       Holmes, T.       3       9       0       4       1       2       2       4       6       2       7       4       6       1       8       31         32       Josey       1       1       0       0       1       2       1       2       3       2       3       0       0       0       18         Team       5       2       7       7       6       1       8       31         Totals       28       63       11       35       16       28       13       21       34       19       83       15       19       2       23       200         TOTAL FG%       1st Half: 15-31       148.4%       2nd Half: 13-32       40.6%       Game: 44.4%       Game: 31.4%         3-Pt. FG%       1st Half: 7-19       36.8%       2nd Half: 13-32       90.6%       Game: 31.4%       Game: 57.1%
20         Carrabine         0         1         0         1           22         Sumner         6         12         1         2           25         Stratton         0         1         0         0           Team         Totals         22         54         7         20           TOTAL FG%         1st Half: 10-25 40.0%         3-Pt. FG%         1st Half: 2-9 22.2%         F           F Throw %         1st Half: 1-4 25.0%         tot-fg         3-pt	$ \begin{array}{cccccccccccccccccccccccccccccccccccc$	23       Holmes, T.       3       9       0       4       1       2       2       4       6       2       7       4       6       1       8       31         32       Josey       1       1       0       0       1       2       1       2       3       2       3       0       0       0       18         Team       5       2       7       7       6       1       8       31         Totals       28       63       11       35       16       28       13       21       34       19       83       15       19       2       23       200         TOTAL FG%       1st Half: 15-31 48.4%       2nd Half: 13-32 40.6%       Game: 44.4%       Game: 31.4%         3-Pt. FG%       1st Half: 7-19 36.8%       2nd Half: 4-16 25.0%       Game: 31.4%
20       Carrabine       0       1       0       1         22       Summer       6       12       1       2         25       Stratton       0       1       0       0         Team       Totals       22       54       7       20         TOTAL FG%       1st Half:       10-25 40.0%       3-Pt.       FG%       1st Half:       2-9 22.2%         F Throw %       1st Half:       10-29 22.2%       54       7       20         VCU       fg       fga       fg       fga         01       Sanderson, f       2       4       0       0         15       Anderson, f       4       7       0       1         01       Sanderson, f       4       7       0       1         13       Maynor, g       7       12       1       4         50       Nixon, g       1       5       0       2         6       Rodzell       0       1       0       1         12       Rodriguez       2       4       0       1         12       Rodriguez       2       4       0       1       1 <t< td=""><td>0       0       1       2       3       4       9       3       2       0       0       24         0       0       0       0       0       0       0       0       0       0       0       5         0       0       1       1       1       0       0       0       0       0       7         3       3       6       1       1       0       0       0       0       7         6       12       13       0       1       1       2       4       200         2nd Half:       12-29       41.4%       Game: 40.7%       Game: 50.0%       Game: 50.0%         2nd Half:       5-8       62.5%       Game: 50.0%       Game: 30.0%       16         1       0       6       0       8       2       1       1       0       30         4       2       5       7       4       7       2       4       0       16         1       0       6       0       8       2       1       1       0       30         0       1       2       3       1       1       0&lt;</td><td>23       Holmes, T.       3       9       0       4       1       2       2       4       6       2       7       4       6       1       8       31         32       Josey       1       1       0       0       1       2       1       2       3       2       3       0       0       0       0       18         Team       5       2       7       7       8       63       11       35       16       28       13       21       34       19       83       15       19       2       23       200         TOTAL FG%       1st Half: 15-31       48.4%       2nd Half: 13-32       40.6%       Game: 31.4%       Game: 57.1%       Game: 57.1%       Game: 57.1%         W&amp;M       fg       fga       fg       fga       ft       fta       of       de       to       pf       tp       a       to       19       2       23       200         15       Stein, f       5       8       0       0       0       3       1       4       5       10       1       2       2       2       2       2       2       2       2<!--</td--></td></t<>	0       0       1       2       3       4       9       3       2       0       0       24         0       0       0       0       0       0       0       0       0       0       0       5         0       0       1       1       1       0       0       0       0       0       7         3       3       6       1       1       0       0       0       0       7         6       12       13       0       1       1       2       4       200         2nd Half:       12-29       41.4%       Game: 40.7%       Game: 50.0%       Game: 50.0%         2nd Half:       5-8       62.5%       Game: 50.0%       Game: 30.0%       16         1       0       6       0       8       2       1       1       0       30         4       2       5       7       4       7       2       4       0       16         1       0       6       0       8       2       1       1       0       30         0       1       2       3       1       1       0<	23       Holmes, T.       3       9       0       4       1       2       2       4       6       2       7       4       6       1       8       31         32       Josey       1       1       0       0       1       2       1       2       3       2       3       0       0       0       0       18         Team       5       2       7       7       8       63       11       35       16       28       13       21       34       19       83       15       19       2       23       200         TOTAL FG%       1st Half: 15-31       48.4%       2nd Half: 13-32       40.6%       Game: 31.4%       Game: 57.1%       Game: 57.1%       Game: 57.1%         W&M       fg       fga       fg       fga       ft       fta       of       de       to       pf       tp       a       to       19       2       23       200         15       Stein, f       5       8       0       0       0       3       1       4       5       10       1       2       2       2       2       2       2       2       2 </td
20         Carrabine         0         1         0         1           22         Summer         6         12         1         2           25         Straton         0         1         0         0           Team         Totals         22         54         7         20           TOTAL FG%         1st Half:         10-25 40.0%         3-Pt.FG%         1st Half:         29         22.2%           F Throw%         1st Half:         10-25 40.0%         1st Half:         29         22.2%           F Throw%         1st Half:         10-25 40.0%         1st Half:         29         22.2%           F Throw%         1st Half:         10-25 40.0%         1st Half:         10-25 40.0%           VCU         fg fga         fg fg fga         fg fg ga         15         6           01         Sanderson, f         2         4         0         1           05         Anderson, f         4         0         1         1           05         Anderson, f         7         12         1         4           24         Shuler, g         7         13         2         4           00         Nixon,	$ \begin{array}{c ccccccccccccccccccccccccccccccccccc$	23       Holmes, T.       3       9       0       4       1       2       2       4       6       2       7       4       6       1       8       31         32       Josey       1       1       0       0       1       2       1       2       3       2       3       0       0       0       0       18         Team       5       2       7       7       6       15       19       2       23       200         TOTAL FG%       1st Half: 15-31 48.4%       2nd Half: 13-32 40.6%       Game: 44.4%       Game: 57.1%       Game: 57.1%         Totals       28       63       11       35       16       28       13       21       34       19       83       15       19       2       23       200         TOTAL FG%       1st Half: 15-31 48.4%       2nd Half: 13-32 40.6%       Game: 31.4%       Game: 57.1%       Game: 57.1%       Game: 57.1%         W&M       fg       fg fga       ft       fta       of       de tot       pf       tp       a       blk       s       min         15       Stein, f       2       3       0       0       3
20         Carrabine         0         1         0         1           22         Summer         6         12         1         2           25         Stratton         0         1         0         0           Team         Totals         22         54         7         20           TOTAL FG%         1st Half: 10-25 40.0%         3-Pt         FG%         1st Half: 2-9 22.2%           F Throw %         1st Half: 10-25 40.0%         3-Pt         Fg         fga         fg fg ga           01         Sanders, f         2         4         0         0           15         Anderson, f         2         7         0         1           Maynor, g         7         12         4         4           Shuler, g         7         13         2         4           50         Nixon, g         1         5         0         2           50         Rozzell         0         1         1         1           11         Pishchalnikov         2         4         1         1           25         Rozzell         0         1         1         1         1 <t< td=""><td><math display="block"> \begin{array}{c ccccccccccccccccccccccccccccccccccc</math></td><td>23       Holmes, T.       3       9       0       4       1       2       2       4       6       2       7       4       6       1       8       31         32       Josey       1       1       0       0       1       2       1       2       3       2       3       0       0       0       0       18         Team       5       7       7       6       1       8       31       21       34       19       83       15       19       2       23       200         TOTAL FG%       1st Half: 15-31       48.4%       2nd Half: 13-32       20.6%       Game: 31.4%       Game: 31.4%         3-Pt. FG%       1st Half: 7-19       36.8%       2nd Half: 13-32       50.0%       Game: 31.4%       Game: 31.4%         You Half: 13-32       30       0       0       3       1       4       5       10       1       2       1       0       9       7       1       10       12       1       0       19         3       16       fg       fg</td></t<>	$ \begin{array}{c ccccccccccccccccccccccccccccccccccc$	23       Holmes, T.       3       9       0       4       1       2       2       4       6       2       7       4       6       1       8       31         32       Josey       1       1       0       0       1       2       1       2       3       2       3       0       0       0       0       18         Team       5       7       7       6       1       8       31       21       34       19       83       15       19       2       23       200         TOTAL FG%       1st Half: 15-31       48.4%       2nd Half: 13-32       20.6%       Game: 31.4%       Game: 31.4%         3-Pt. FG%       1st Half: 7-19       36.8%       2nd Half: 13-32       50.0%       Game: 31.4%       Game: 31.4%         You Half: 13-32       30       0       0       3       1       4       5       10       1       2       1       0       9       7       1       10       12       1       0       19         3       16       fg

### GAME 9 W&M 87, MONTREAT 52 DECEMBER 22, 2007

GAME 10
HAMPTON, 70, W&M 63
DECEMBER 29, 2007

37

24       Rushing, g       0       4       0       0       0       2       1       3       1       0       0       2       0       0       1       1       3       3       12       2       1       1       3       36         11       Harper       0       4       0       4       0       1       1       2       3       3       12       2       1       1       0       1       1       3       0       0       1       1       3       0       4       28         2       Whitehead       0       0       0       0       1       1       2       2       0       0       2       0       0       2       9       3       200       5         Totals       16       56       8       28       12       14       10       14       24       18       52       6       19       2       13       200         Totals       16       56       8       28       12       14       10       14       24       18       52       6       19       2       13       200       20	16       Allen, G       1       5       1       4       2       3       3       3       5       1       2       0       0       2       0       0       2       0
GAME 10 HAMPTON, 70, W&M 63 DECEMBER 29, 2007	GAME 12 DELAWARE 58, W&M 51 JANUARY 2, 2008
tot-fg 3-pt rebounds W&M fg fga fg fga ft fta of de tot pf tp a to blk s min	tot-fg 3-pt rebounds Delaware fg fga fg fga ft fta of de tot pf tp a to blk s min 01 Egerson,g 4 10 1 5 6 6 1 8 9 1 15 3 4 0 2 37
02       Schneider, g       3       10       1       5       7       7       2       5       7       4       14       4       6       0       2       36         11       Mann, g       0       7       0       5       0       0       0       0       2       0       2       0       4       422         15       Stein, f       3       3       0       0       2       4       5       8       0       0       1       19         22       Sumner, g       6       14       1       3       1       2       5       0       5       1       14       0       2       0       1       2       36         03       Darnell, f       3       10       0       2       1       2       4       5       9       1       7       2       3       1       0       30       00       0       7       0       30       00       1       0       0       0       7       0       32       30       0       0       0       1       0       1       0       0       1       0       1       00	11       Dawson, g       7       14       1       3       0       0       3       3       6       0       15       1       2       1       0       35         14       Johnson, g       1       6       0       2       7       8       2       3       5       4       9       4       2       0       1       35         15       Courthey, f       2       8       0       1       3       4       1       6       7       3       7       0       1       0       3       26         34       Ledsome, f       2       3       0       0       4       2       4       6       3       4       0       0       1       0       26         21       Boney       1       1       1       2       3       0       0       1       1       0       0       2       0       1       1       0       2       0       1       1       0       2       0       1       1       0       2       0       1       1       0       0       2       0       1       1       1       0       0
02       Schneider, g       3       10       1       5       7       7       2       5       7       4       14       4       6       0       2       36         11       Mann, g       0       7       0       5       0       0       0       0       2       0       2       0       4       22       36         15       Stein, f       3       3       0       0       2       4       5       8       0       0       1       1       19         22       Sumner, g       6       14       1       3       1       2       5       0       5       1       14       0       2       0       1       28       0       0       0       1       23       1       0       0       0       0       1       0       0       0       0       1       0       0       0       0       1       0       0       0       1       0       0       0       1       0       1       0       0       0       1       0       1       0       1       0       0       0       1       0       1	11       Dawson, g       7       14       1       3       0       0       3       3       6       0       15       1       2       1       0       35         14       Johnson, g       1       6       0       2       7       8       2       3       5       4       9       4       2       0       1       35         15       Courtney, f       2       8       0       1       3       4       1       6       7       3       7       0       1       0       32         24       Ledsome, f       2       3       0       0       4       2       4       6       3       4       0       0       1       0       26         21       Boney       1       1       1       2       3       0       0       0       1       5       1       2       0       0       1       1       0       2       0       1       1       1       0       0       1       1       1       0       0       2       1       1       1       0       0       1       1       1       0       0
02       Schneider, g       3       10       1       5       7       7       2       5       7       4       14       4       6       0       2       36         11       Mann, g       0       7       0       5       0       0       0       0       2       0       2       0       2       0       4       22       36         15       Stein, f       3       3       0       0       2       4       5       8       0       0       1       1       19         22       Summer, g       6       14       1       3       1       2       5       5       1       14       0       2       0       1       2         00       Hess       2       3       1       0       0       0       1       1       0       0       0       0       1       1       1       0       0       0       0       1       1       0       0       0       1       1       1       0       0       1       1       1       0       0       3       1       1       0       0       1       1 <td>11       Dawson, g       7       14       1       3       0       0       3       3       6       0       15       1       2       1       0       35         14       Johnson, g       1       6       0       2       7       8       2       3       5       4       9       4       2       0       1       35         14       Johnson, g       1       6       0       2       7       8       2       3       5       4       9       4       2       0       1       35         15       Courthey, f       2       3       0       0       4       2       4       6       3       4       0       0       1       0       2       0       1       1       0       2       0       1       1       0       2       0       0       0       1       1       1       0       2       0       0       0       1       1       0       0       0       1       1       0       2       0       1       1       0       1       1       0       2       0       1       1       0</td>	11       Dawson, g       7       14       1       3       0       0       3       3       6       0       15       1       2       1       0       35         14       Johnson, g       1       6       0       2       7       8       2       3       5       4       9       4       2       0       1       35         14       Johnson, g       1       6       0       2       7       8       2       3       5       4       9       4       2       0       1       35         15       Courthey, f       2       3       0       0       4       2       4       6       3       4       0       0       1       0       2       0       1       1       0       2       0       1       1       0       2       0       0       0       1       1       1       0       2       0       0       0       1       1       0       0       0       1       1       0       2       0       1       1       0       1       1       0       2       0       1       1       0



0000

38

# 2007-08 W&M MEN'S BASKETBALL GAMES NOTES

### GAME 13 W&M 70, OLD DOMINION 61 JANUARY 5, 2008

### GAME 15 W&M 60, GEOGIA STATE 58 JANUARY 12, 2008

	UARY 5, 2008	JANUARY 12, 2008
TOTAL FG%         1st Half: 10-25 40.0%           3-Pt. FG%         1st Half: 3-9 33.3%	$\begin{array}{cccccccccccccccccccccccccccccccccccc$	tot-fg         3-pt         rebounds           fg         fga         fg         fga         ft         fta         of         detot         pf         tp         a         to         blk         s         min           15         Stein, f         2         4         0         0         2         2         1         2         3         3         6         2         3         0         0         22           23         Darnell, f         1         3         0         1         1         1         1         3         1         1         0         0         22         0         1         3         1         1         0         0         2         1         3         3         6         2         3         0         0         2         2         1         3         1         1         0         0         2         1         1         1         1         1         1         1         0         0         2         1         1         0         2         2         0         2         2         0         2         2         0         2         0         1
F Throw %         1st Half: 5-5 100%           Old Dominion         tot-fg         g-g         fg         fg <td>Came: 73.3%         Game: 73.3%         rebounds         ft       fa       of       de       tot       pf       tp       a       to       blk       s       min         3       4       2       2       4       2       11       1       1       1       22         6       8       3       2       5       5       11       0       3       1       0       30         0       0       1       1       2       2       12       2       2       0       3       35         1       2       1       3       4       3       5       3       4       1       13       35         0       0       0       2       2       4       0       0       0       0       24         3       6       2       8       4       17       1       1       6       0       0       0       1       6         0       0       1       1       2       0       0       0       0       0       0       5       2       1       1       2<td><math display="block">\begin{array}{c c c c c c c c c c c c c c c c c c c </math></td></td>	Came: 73.3%         Game: 73.3%         rebounds         ft       fa       of       de       tot       pf       tp       a       to       blk       s       min         3       4       2       2       4       2       11       1       1       1       22         6       8       3       2       5       5       11       0       3       1       0       30         0       0       1       1       2       2       12       2       2       0       3       35         1       2       1       3       4       3       5       3       4       1       13       35         0       0       0       2       2       4       0       0       0       0       24         3       6       2       8       4       17       1       1       6       0       0       0       1       6         0       0       1       1       2       0       0       0       0       0       0       5       2       1       1       2 <td><math display="block">\begin{array}{c c c c c c c c c c c c c c c c c c c </math></td>	$\begin{array}{c c c c c c c c c c c c c c c c c c c $
William and Mary 28 4		Officials: Freddie Williams, James Williams, Kevin Scott         Technical fouls: William & Mary-None. Georgia State-None.         Attendance: 972         Score by Periods       1st       2nd       Total         William & Mary       26       34       60         Georgia State       35       23       58
W&M 69, J/	GAME 14 AMES MADISON 66 UARY 9, 2008	GAME 16 W&M 55, NORTHEASTERN 53 JANUARY 16, 2008
W&M         69, J/ JAME           James Madison         fg         fg<	AMES MADISON 66 UARY 9, 2008 rebounds	GAME 16 W&M 55, NORTHEASTERN 53
W&M 69, J/ James Madison         tot-fg         3-pt           1         Swanston, f         0         4         0         2           34         Carter, f         5         11         0         1         2           34         Carter, f         5         11         0         1         0         2           34         Carter, f         5         11         0         1         0         0           04         Ratner, g         6         8         2         4         5         1         0         1           10         Jalloh         4         8         1         4         1         4           10         Jalloh         4         8         1         4         1         4           10         Jalloh         4         8         1         4         1         1         0         0           22         Kendall         0         0         0         0         0         0           3         James         5         70         3         18         18         14         12         3.3%           3-Pt. FG%	AMES MADISON 66 UARY 9, 2008           rebounds           rebounds           ft         fta         of         de         to         p         a         to         blk         s         min           0	GAME 16           W&M 55, NORTHEASTERN 53           JANUARY 16, 2008           rebounds           Northeastern         fg fga fg fga ft fta of de tot pf tp a to blk s min           03         Allen, g         3         7         0         1         2         2         1         7         8         1         8         3         3         0         0         36           23         Janning, g         4         8         2         4         1         2         0         1         1         5         4         0         3         3         1         0         39           24         Alaco, g         4         8         0         0         2         0         5         5         0         10         1         3         1         0         39           02         Alvarez, f         1         2         0
W&M 69, J/           James Madison         fg	Tebounds         rebounds         rebounds         ft       fta       of       de       to       pi       p       a       to       blk       s       min         0       0       0       0       0       0       0       0       0       0       0       0       0       0       0       12         0       0       2       0       2       5       10       3       3       0       2       27         2       2       1       0       1       2       2       0       0       0       0       0       0       1       15       0       2       233       3       0       0       1       18       14       5       13       1       2       0 </td <td><math display="block">\begin{array}{c c c c c c c c c c c c c c c c c c c </math></td>	$\begin{array}{c c c c c c c c c c c c c c c c c c c $

GAME 17

W&M 61, TOWSON 51

JANUÁRY 19, 2008

GAME 19 OLD DOMINION 72, W&M 59 JANUARY 26, 2008

39

24         Hairston, f         3         7         1           32         Pease, f         2         9         2           1         Williams, g         1         6         0           04         Coleman, g         2         5         2           23         Thornton, g         3         9         2           03         Crossin         4         6         4           05         Carr         0         0         0           25         Nwankwo         1         1         0           50         Durant         1         6         9         11           TOTAL FG%         1st Half: 9-25         3c.00         3.Pt. FG%         1st Half: 5-12         41.7'           TOTAL FG%         1st Half: 5-12         41.7'         1         5         1         5           3-Pt. FG%         1st Half: 5-12         41.7'         1         5         1         3           W&M         tist Half: 5         1         3         2         3         1         3           13         Xisselius, f         5         1         3         2         3         1         2 <td< th=""><th>fga         ft         fta         of         de         tot         pf           2         1         4         3         6         9         2           8         0         1         4         5         3           1         2         4         1         2         3         2           3         0         0         1         4         5         3           1         2         4         1         2         3         2           3         0         0         1         1         2         3         2           8         1         3         0         5         5         1           0         0         1         0         1         1         1         1           0         1         2         0         1         1         2         2         2         4         <td< th=""><th></th><th><math display="block"> \begin{array}{c ccccccccccccccccccccccccccccccccccc</math></th></td<></th></td<>	fga         ft         fta         of         de         tot         pf           2         1         4         3         6         9         2           8         0         1         4         5         3           1         2         4         1         2         3         2           3         0         0         1         4         5         3           1         2         4         1         2         3         2           3         0         0         1         1         2         3         2           8         1         3         0         5         5         1           0         0         1         0         1         1         1         1           0         1         2         0         1         1         2         2         2         4 <td< th=""><th></th><th><math display="block"> \begin{array}{c ccccccccccccccccccccccccccccccccccc</math></th></td<>		$ \begin{array}{c ccccccccccccccccccccccccccccccccccc$
02         Schneider, g         0         5         0           11         Mann, g         3         8         2           22         Summer, g         3         6         1           00         Hess         0         0         0           03         Sexton         1         2         1           23         Darnell         0         4         0           25         Stratton         1         2         1           Team         Totals         19         50         8           TOTAL FG%         1st Half: 10-23 43.3         3.9t. 5-11 45.5'         F Throw%         1st Half: 5-11 45.5'           Throw%         1st Half: 5-14 45.5'         F Throw%         1st Half: 5-6 83.3'%           Officials: Dwayne Gladden, Alan Spair         Technical fouls: Towson-Norie         William           Attendance: 2781         Score by Periods         1st	.5%         2nd Half: 9-27 33.3%           .%         2nd Half: 3-11 27.3%           .%         2nd Half: 10-15 66.7%           inhour, Mike Cowart n and Mary-None.         2nd           2nd         Total	0 2 0 0 2 34 10 2 0 0 1 30 10 1 1 0 0 24 0 0 1 0 0 5 3 0 0 0 1 24 4 2 0 0 1 24 4 2 0 0 1 24 61 12 8 1 5 200 Game: 38.0% Game: 71.4%	tot-fg         3-pt         rebounds           W&M         fg         fg <thg< th="">         fg         fg</thg<>
Towson 27 William and Mary 30	24 51 31 61 GAME 18 173, DREXEL 72 (OT)		Old Dominion         36         36         72           William and Mary         37         22         59           GAME 20
	NUARY 23, 2008		JANUARY 30, 2008
tot-fg         3-r           W&M         fg         fga         fg           13         Kisielius, f         7         13         4           15         Stein, f         7         13         4           15         Stein, f         4         8         0           22         Sumner, g         5         8         1           02         Schneider, g         2         6         1           11         Mann, g         6         10         6           00         Hess         0         0         0           13         Darnell         2         5         1           25         Stratton         0         0         0           Team         Totals         27         51         14           TOTAL FG%         1st Half: 12-21 57.         1st Half: 8-14 57.14	fga         ft         rebounds           fga         ft         of         de         tot         pf           6         2         2         1         1         2         2           1         0         0         4         5         9         4           2         3         4         1         0         1         1           5         0         0         7         7         4           9         0         0         2         2         0         0         1         1           5         0         0         7         7         4         9         0         0         2         2         0         0         1         1         2         0         0         1         1         2         0         0         1         1         2         0         0         0         0         1         1         2         0         0         0         0         1         1         2         0         0         0         0         0         1         1         1         1         0         0         0         0         0		25       Stratton       0       0       0       0       0       0       1       0       0       0       0       4         Team       3       3       3       3       3       3       10       15       20       28       6       22       28       23       70       13       19       2       8       200         TOTAL FG%       1st Half: 9-24       37.5%       2nd Half: 11-17       64.7%       Game: 48.8%       -
JA           tot-fg         3-r           fg         fga         fg           13         Kisielius, f         7         13         4           15         Stein, f         7         13         4           15         Stein, f         7         8         0           12         Summer, g         5         8         1           02         Summer, g         6         10         6           00         Hess         0         0         0           13         Darnell         2         5         1           25         Stratton         0         0         0         0           Team         Totals         27         51         14           TOTAL FG%         1st Half: 12-21 57.         3-Pt. FG%         1st Half: 12-25 0.0%           Totravel         1st Half: 12-25 0.0%         1st Half: 12-25 0.0%         1st Half: 12-25 0.0%           Drexel         tot-fg         3-1         5         0           25         Oveneke, f         4         5         0           25         Oveneke, f         4         5         0           25         Oveneke, f	NUARY 23, 2008           rebounds           fga         ft         fta         of         de         tot         pf           1         0         0         4         2         2         1         1         2         2           1         0         0         1         3         4         1         1         1           9         0         0         0         1         3         4         1           1         0         0         1         3         4         1         1           2         0         0         0         3         3         3         0         0         0         0         1           2         0         0         0         3         3         3         0         1         1         0         0         0         0	$\begin{array}{cccccccccccccccccccccccccccccccccccc$	$\begin{array}{c ccccccccccccccccccccccccccccccccccc$
V&M         tot-fg         fg         <	NUARY 23, 2008           rebounds           fga         ft         fa         of         de         tot pf           6         2         2         1         1         2         2           1         0         0         4         5         9         4           2         3         4         1         0         1         1           5         0         0         7         7         4           9         0         0         2         2         2         0         1         1           9         0         0         2         2         2         0         0         1         1         2         2         0         0         1         1         2         0	$\begin{array}{cccccccccccccccccccccccccccccccccccc$	25       Stratton Team       0       0       0       0       0       0       0       1       0



### GAME 21 W&M 70, UNC WILMINGTON 66 FEBRUARY 2, 2008

		W&M 70, UNC	ME 21 WILMINGTON 66 ARY 2, 2008	GAME 23 NORTHEASTERN 51, W&M 42 FEBRUARY 9, 2008
D PM	UNCW 04 Fountain, f 41 Hendley, f 32 Kuljanin, c 02 Carter, g 03 Jeralds 12 Sheets 21 Lacy Team Totals TOTAL FG% 3-Pt. FG% F Throw %	tot-fg         3-pt           fg         fga         fg         fga           f         2         2         9         0           4         8         0         0         2           4         10         0         0         2           5         12         4         9         2           0         0         0         0         0         0           1         12         1         5         2         0         0           1         1         0         0         0         0         0         0           1         1         0         0         0         0         0         0           25         57         8         25         8         15         15         13         15         14         15	0       0       5       5       0       6       3       2       1       0       33         2       3       1       4       4       10       0       2       1       0       27         4       7       7       14       4       18       3       2       0       0       36         3       2       6       8       3       11       4       5       1       2       35         2       0       5       5       1       16       1       2       0       0       33         0       0       1       1       1       0       0       0       7         0       0       0       0       3       0       0       0       11         0       2       1       3       3       2       0       2       10       11         2       2       4       16       66       612       16       3       2       200         2nd Half:       13-29.448%       Game: 43.9%       Game: 32.0%       Game: 72.7%       Game: 72.7%	$ \begin{array}{c c c c c c c c c c c c c c c c c c c $
WILLIAMSBURG, VA.   1:00	W&M 13 Kisielius, f 15 Stein, f 02 Schneider, g 11 Mann, g 22 Sumner, g 00 Hess 03 Sexton 20 Carrabine 23 Darnell 25 Stratton Team Totals	fg         fga         fga <td><math display="block"> \begin{array}{cccccccccccccccccccccccccccccccccccc</math></td> <td>tot-fg         3-pt         rebounds           Northeastern         fg         fga         fg         fga         fg         fga         fg         fga         fga</td>	$ \begin{array}{cccccccccccccccccccccccccccccccccccc$	tot-fg         3-pt         rebounds           Northeastern         fg         fga         fg         fga         fg         fga         fg         fga         fga
IAM	TOTAL FG% 3-Pt. FG% F Throw %	1st Half: 11-34 32.4% 1st Half: 6-23 26.1% 1st Half: 2-3 66.7%	2nd Half: 12-24 50.0%         Game: 39.7%           2nd Half: 7-16 43.8%         Game: 33.3%           2nd Half: 9-15 60.0%         Game: 61.1%	Totals         17         41         5         16         12         18         7         21         28         15         51         9         14         2         11         200           TOTAL FG%         1st Half: 9-23         39.1%         2nd Half: 8-18         44.4%         Game: 41.5%
MIL	Technical fouls: UI	nnur, Charles Robinson, Kev NCW-None. William and Ma		TOTAL FG%         1st Half: 9-23 39.1%         2nd Half: 8-18 44.4%         Game: 41.5%           3-Pt. FG%         1st Half: 4-10 40.0%         2nd Half: 1-6 16.7%         Game: 31.3%           F Throw %         1st Half: 3-4 75.0%         2nd Half: 9-14 64.3%         Game: 66.7%
—	Attendance: 3422 Score by Periods	1st 2nd	Total	Officials: Mike Cowart, Alan Spainhour, Raymond Styons Technical fouls: William and Mary-None. Northeastern-None. Attendance: 1054
3, 2008	UNCW William and Mary	32 34 30 40	66 70	Score by Periods1st2ndTotalWilliam and Mary152742Northeastern252651
<b>FEB.</b> 23,		W&M 74,	ME 22 HOFSTRA 62 ARY 6, 2008	GAME 24 UNC WILMINGTON 77, W&M 64 FEBRUARY 13, 2008
(CHICAGO)	Hofstra 21 Townes, f 50 Johnson, f 13 Agudio, g 20 Johnson, g 22 Jenkins, g 01 Lester	tot-fg         3-pt           fg         fga         fg         fga         ft           3         8         0         0         1           1         4         0         0         0           5         14         4         9         8           1         3         1         2         0	$\begin{array}{cccccccccccccccccccccccccccccccccccc$	tot-fg         3-pt         rebounds           W&M         fg
	03 Sestokas 11 Cherilus 12 Johnson 32 Washington 45 Davis-Sabb Team Totals	4       10       0       0       5         3       11       2       5       1         0       4       0       4       2         0       1       0       0       0         0       0       0       0       0         1       1       0       0       0         1       1       0       0       0         1       1       0       0       0         1       5       7       20       17	2       1       3       4       2       2       1       0       0       0       18         0       0       0       0       0       0       0       0       0       1         0       0       0       0       0       0       0       0       0       1         0       0       0       0       0       0       0       0       2         0       2       1       3       2       2       0       1       3       0       15         0       1       0       1       0       2       0       1       0       4       1         1       4       5       -       -       -       -       -       -       -       -       -         1       8       25       43       12       62       8       18       4       6       200	03       Sexton       1       1       1       1       0       0       0       0       1       3       1       0       0       0       1         20       Carrabine       1       2       0       0       0       2       1       3       1       2       0       0       0       7         23       Darnell       3       6       1       3       0       0       0       0       7       1       0       0       21         45       Kitts       3       4       0       0       0       1       1       2       6       2       0       2       1         45       Kitts       3       4       0       0       0       1       1       2<
VS. LOVOLA (CH	03 Sestokas 11 Cherilus 12 Johnson 32 Washington 45 Davis-Sabb Team	4 10 0 0 5 3 11 2 5 1 0 4 0 4 2 0 1 0 0 0 1 1 1 0 0 0 0 0 1 1 1 0 0 0 0 0 1 1 1 0 0 0 0 1 1	2       1       3       4       2       2       1       0       0       0       1         0       0       0       0       0       0       0       0       0       1         0       0       0       0       0       0       0       0       0       0       2         0       2       1       3       2       2       0       1       3       0       15         0       1       0       2       0       1       0       0       4         1       4       5	03       Sexton       1       1       1       1       0       0       0       0       1       3       1       0       0       0       1         20       Carrabine       1       2       0       0       0       2       1       3       1       2       0       0       0       7         23       Darnell       3       6       1       3       0       0       0       0       7       1       0       0       0       7         23       Darnell       3       6       1       3       0       0       0       0       0       7       1       0       0       0       1       1       2       2       0       2       0       2       2       1       1       1       1       1       0       0       0       1       1       2       2       6       2       0       2       2       1
VS. LOYOLA	03 Sestokas 11 Cherilus 12 Johnson 32 Washington 45 Davis-Sabb Team Totals TOTAL FG% 3-Pt. FG% F Throw % W&M 13 Kisielius, f 15 Stein, f 02 Schneider, g 11 Mann, g 22 Sumner, g 00 Hess 01 Lazarescu 03 Sexton 10 Skara 20 Carrabine 23 Darnell 25 Stratton 45 Kitts	4 10 0 0 5 3 11 2 5 1 0 4 0 4 2 0 1 0 0 0 1 1 1 0 0 0 0 0 0 1 1 1 0 0 0 0 0 0 0 0 0 0 0 0 0 0 0 0 0	$ \begin{array}{cccccccccccccccccccccccccccccccccccc$	03       Sexton       1       1       1       1       1       0       0       0       0       1       3       1       0       0       0       1       3       1       0       0       0       1 </td
VS. LOYOLA	03 Sestokas 11 Cherilus 12 Johnson 32 Washington 32 Washington 45 Davis-Sabb Team Totals TOTAL FG% 3-Pt. FG% F Throw % W&M 13 Kisielius, f 15 Stein, f 15 Stein, f 15 Stein, f 15 Stein, f 12 Schneider, g 10 Hess 01 Lazarescu 03 Sexton 10 Skara 20 Carrabine 23 Damell 25 Stratton 45 Kitts Team Totals TOTAL FG%	$\begin{array}{cccccccccccccccccccccccccccccccccccc$	$\begin{array}{cccccccccccccccccccccccccccccccccccc$	$\begin{array}{c ccccccccccccccccccccccccccccccccccc$
VS. LOYOLA	03 Sestokas 11 Cherilus 12 Johnson 32 Washington 45 Davis-Sabb Team Totals TOTAL FG% 3-Pt. FG% F Throw % W&M 13 Kisielius, f 15 Stein, f. g 11 Mann, g 22 Sunneider, g 00 Hess 01 Lazarescu 03 Sexton 10 Skara 20 Carrabine 23 Damell 25 Stratton 45 Kitts Team Totals TOTAL FG% 3-Pt. FG% F Throw %	$ \begin{array}{cccccccccccccccccccccccccccccccccccc$	$\begin{array}{cccccccccccccccccccccccccccccccccccc$	03       Sexton       1       1       1       1       1       0       0       0       0       1       3       1       0       0       0       1       3       1       0       0       0       1       3       1       0       0       0       0       1       3       1       0 </td
VS. LOYOLA	03 Sestokas 11 Cherilus 12 Johnson 32 Washington 45 Davis-Sabb Team Totals TOTAL FG% 3-Pt. FG% F Throw % W&M 13 Kisielius, f 15 Stein, f 02 Schneider, g 11 Mann, g 22 Sumner, g 00 Hess 01 Lazarescu 03 Sexton 10 Skara 20 Carrabine 23 Darnell 25 Stratton 45 Kitts Team Totals TOTAL FG% 3-Pt. FG% F Throw % Officials: Tim Nest	$\begin{array}{cccccccccccccccccccccccccccccccccccc$	2       1       3       4       2       2       1       0       0       0       1         0       0       0       0       0       0       0       0       0       0       0       1         0       0       0       0       0       0       0       0       0       0       2         0       2       1       3       2       2       0       1       3       0       15         0       1       0       1       0       2       0       1       3       0       14         1       4       5       5       0       1       0       0       0       0       0       0       4         1       4       5       5       0       2       0       1       8       4       6       200         2nd Half: 8-26       6%       Game: 33.3%       Game: 33.3%       Game: 35.0%       Game: 35.0%       Game: 35.0%       Game: 35.3%       min       6       2       6       6       1       2       1       0       2       3       3       3       12       2       3       3 <t< td=""><td>03       Sexton       1       1       1       1       0       0       0       0       1       3       1       0       0       0       1         20       Carrabine       1       2       0       0       0       0       1       3       1       0       1       1       2       2       6       2       0       2       0       2       0       2       0       2       0       2       0       2       0       2       0       2       0       2       0       2       0       2       0       2       0       2       0       2       0       0       0       0       0       0       0       0       0       0       0       0       0       0       0</td></t<>	03       Sexton       1       1       1       1       0       0       0       0       1       3       1       0       0       0       1         20       Carrabine       1       2       0       0       0       0       1       3       1       0       1       1       2       2       6       2       0       2       0       2       0       2       0       2       0       2       0       2       0       2       0       2       0       2       0       2       0       2       0       2       0       2       0       2       0       0       0       0       0       0       0       0       0       0       0       0       0       0       0

VS. LOYOLA (CHICAGO) | FEB. 23, 2008 | WILLIAMSBURG, VA. | 1:00 PM

41

### GAME 25 **TOWSON 64, W&M 52** FEBRUARY 16, 2008

	tot-fg	3-pt				oun	ds							
W&M 15 Stein, f 22 Sumner, f 02 Schneider, g 11 Mann, g 13 Kisielius, g 03 Sexton 20 Carrabine 23 Darnell 45 Kitts Team Totals	fg         fg:           3         11           3         7           9         4         7           2         11         2           0         2         11           2         9         0         2           0         1         3         5           4         6         6         6	0 1 0 1 3 5 2 7 1 4 0 2 0 1 1 2 0 0	ft 0 1 2 0 0 0 0 0 0 0 0 0 0 0 0 0 0 0 0 0	fta 0 2 0 0 0 0 0 0 0 5	of 2 1 2 0 1 0 2 3 1 12	de 2 4 4 3 1 0 2 1 21	<b>tot</b> 4 5 6 4 4 1 0 2 5 2 <b>33</b>	<b>pf</b> 3 2 1 2 1 1 3 0 <b>16</b>	<b>tp</b> 6 7 13 6 5 0 7 8 <b>52</b>	<b>a</b> 4 1 2 1 4 2 1 1 1 1 <b>17</b>	<b>to</b> 3 2 1 1 3 1 0 2 1 1 <b>14</b>	blk 0 1 0 0 1 0 0 0 0 0 2	<b>s</b> 0 3 0 0 0 1 0 <b>4</b>	min 26 28 34 36 27 8 5 22 14 <b>200</b>
TOTAL FG% 3-Pt. FG% F Throw %	1st Half: 11- 1st Half: 5-1 1st Half: 0-0	0 50.0%		2nd	Half:	2-1	31 32 3 15. 60.0	4%		G	ame	: 35.6 : 30.4 : 60.0	%	
Towson 24 Hairston, f 35 Durant, f 10 Williams, g 23 Thornton, g 03 Crossin 04 Coleman 05 Carr 34 Raboin Team Totals	tot-fg         fg         fg <th< th=""><th>3 5 3 6 0 0 0 1</th><th>ft 2 2 0 2 0 0 0 0 3 <b>9</b></th><th><b>fta</b> 3 2 0 5 0 0 0 0 4 <b>14</b></th><th>reb of 3 2 0 0 0 1 0 1 2 9</th><th>oun 8 2 4 5 4 0 0 2 2 27</th><th>ds tot 11 4 4 5 4 1 0 3 4 36</th><th><b>pf</b> 2 3 3 0 2 1 2 <b>15</b></th><th><b>tp</b> 21 11 6 2 14 3 0 7 <b>64</b></th><th><b>a</b> 2 1 2 9 2 0 1 1 1 1 <b>19</b></th><th><b>to</b> 1 3 5 2 1 0 1 0 1 <b>14</b></th><th><b>blk</b> 0 1 0 0 0 0 0 0 0 2</th><th><b>s</b> 1 0 0 0 0 1 1 <b>4</b></th><th>min 35 34 31 35 32 9 5 7 12 <b>200</b></th></th<>	3 5 3 6 0 0 0 1	ft 2 2 0 2 0 0 0 0 3 <b>9</b>	<b>fta</b> 3 2 0 5 0 0 0 0 4 <b>14</b>	reb of 3 2 0 0 0 1 0 1 2 9	oun 8 2 4 5 4 0 0 2 2 27	ds tot 11 4 4 5 4 1 0 3 4 36	<b>pf</b> 2 3 3 0 2 1 2 <b>15</b>	<b>tp</b> 21 11 6 2 14 3 0 7 <b>64</b>	<b>a</b> 2 1 2 9 2 0 1 1 1 1 <b>19</b>	<b>to</b> 1 3 5 2 1 0 1 0 1 <b>14</b>	<b>blk</b> 0 1 0 0 0 0 0 0 0 2	<b>s</b> 1 0 0 0 0 1 1 <b>4</b>	min 35 34 31 35 32 9 5 7 12 <b>200</b>
TOTAL FG% 3-Pt. FG% F Throw %	1st Half: 10- 1st Half: 7-1 1st Half: 1-2	3 53.8%		2nd	Half:	4-1	27 44 0 40. 2 66.	0%		G	ame	: 43.1 : 47.8 : 64.3	8%	
Officials: Raymon Technical fouls: W Attendance: 2348	/illiam & Mary													
Score by Periods William & Mary Towson	1s 27 28	2	2nd 25 36		To 52 64									

### GAME 26 W&M 57, DREXEL 50 **FEBRUARY 20, 2008**

		•		-		<b>_</b> •,	20								
Drexel 15 Elegar, f 25 Oveneke, f 00 Hawthorne 03 Rodgers, g 12 Hampton, g 11 Colds 13 Formbor 23 Harris 33 Neisler Team Totals	fg 4 2 5 1 0 0 0 2 2 16	fga f 4 12 5 4 3 0 7 2 41	<b>3-pt</b> <b>fg fga</b> 0 0 4 7 1 3 0 0 2 0 0 0 2 0 0 0 3 0 0 5 <b>15</b>	<b>ft</b> 1 2 0 3 0 2 0 0 5 <b>13</b>	<b>fta</b> 4 2 0 4 0 3 0 6 <b>19</b>	of 0 1 0 1 0 0 0 1 0 1 <b>4</b>	5 6 2 1 2 1 0 2 1 3 <b>23</b>	tot 5 7 2 2 2 2 1 0 3 1 4 27	<b>pf</b> 0 4 0 5 3 1 0 2 4 <b>19</b>	<b>tp</b> 9 6 14 6 0 2 0 4 9 <b>50</b>		to 1 2 3 1 5 1 0 2 1 16	<b>blk</b> 3 0 0 1 0 0 1 5	<b>s</b> 0 2 2 1 0 1 0 2 1 <b>9</b>	min 36 33 37 13 26 8 4 30 13 200
TOTAL FG% 3-Pt. FG% F Throw %	1st Half	: 8-19 4 : 4-9 44 : 5-7 71	4.4%		2nd	Half: Half: Half:	1-6	16.	7%		G	ame	: 39.0 : 33.3 : 68.4	8%	
W&M 13 Kisielius, f 15 Stein, f 02 Schneider, 11 Mann, g 22 Sumner, g 00 Hess 03 Sexton 20 Carrabine 23 Darnell 45 Kitts Team Totals	<b>fg</b> 2 1	fga f 7 6 4 9 11 1 4 1 2 1	<b>3-pt</b> <b>ig fga</b> 1 3 0 2 1 2 3 5 0 0 0 0 0 2 0 0 0 1 0 0 <b>5 15</b>	ft 7 2 2 0 0 0 2 2 0 2 20	fta 9 0 2 2 0 0 0 0 2 2 3		ound 6 1 3 4 1 0 3 1 2 1 2 22		<b>pf</b> 4 0 1 1 0 1 1 0 1 <b>13</b>	<b>tp</b> 12 12 13 12 0 2 0 4 <b>57</b>	<b>a</b> 1 1 2 1 0 0 0 0 1 7	<b>to</b> 5 1 3 2 0 1 1 0 0 0 1 <b>13</b>	<b>blk</b> 0 2 0 0 2 0 0 0 0 0 0 0 0 0 4	<b>s</b> 0 3 6 2 1 1 0 0 0 0 1 <b>3</b>	min 31 22 30 35 32 9 15 2 15 9 <b>200</b>
TOTAL FG% 3-Pt. FG% F Throw %	1st Half	: 8-27 2 : 1-8 12 : 5-6 83	2.5%		2nd	Half: Half: Half:	4-7	57.	1%		G	ame	34.8 33.3 87.0	8%	
Officials: Reggie Technical fouls: I Attendance: 244	Prexel-Nor														
Score by Periods Drexel William & Mary	i	1st 25 22	2	2nd 25 35		To 50 57									

Total	
50 57	

### 2007-08 William and Mary Basketball William and Mary Season Schedule/Results & Leaders (as of Feb 20, 2008) All games

RECORD: OVER ALL GAMES	12) (9- 6) (6-	OME -3) -2) -1)		(5 (4	-9) (0 -4) (0	UTRAL -0) -0) -0)
DATE TIME OPPONENT		SCORE	A	TTEND	HIGH POINTS	HIGH REBOUNDS
11/10/07 12:00 pm at Georgetown		53-68	L	11364	(16)Kisielius, Lai	nis (7)Mann, Nathan (7)Schneider, David
11/15/07 7:00 p.m. at NC State		47-66	L	12549	(12)Kisielius, Lai	
11/20/07 7:05 pm at Wagner		81-88			(18)Sumner, Danny	(4)Sumner, Danny
					(18)Schneider, Dav	
11/25/07 2 PM HOUSTON BAPTIST	W	79-70		930	(19)Kisielius, Lain (19)Schneider, Dav	
11/28/07 7:00 pm at Richmond		55-58	L	2850	(13)Mann, Nathan	(7)Stratton, Chris
12/5/07 7:30 p.m. * at VCU		57-71	L	5240	(15)Schneider, Dav	id (6)Sumner, Danny
12/7/07 7 p.m. at North Florida	W	68-45		943	(12)Sumner, Danny (12)Mann, Nathan	(7)Stein, Peter
12/20/07 8:40 PM VMI		72-83	L	2261	(16)Schneider, Dav	id (6)Mann, Nathan
12/22/07 2 PM MONTREAT	W	87-52		1030	(16)Darnell, Chris	(7)Kitts, Marcus
					(16)Sumner, Danny	
12/29/07 7:00 pm at Hampton		63-70	L	723	(14)Sumner, Danny	(9)Darnell, Chris
	.,	-1 -0			(14)Schneider, Dav	
12/31/07 2 PM FAIRFIELD	W	71-50		1153	(13)Sumner, Danny	(5)Mann, Nathan
1/2/08 7 PM * DELAWARE		51-58		1002	(23)Stein, Peter	(5)Stein, Peter (8)Stein, Peter
1/2/08 7 FM * DELAWARE 1/5/08 8:08 pm * at Old Dominion	W	70-61	L		(24)Schneider, Dav	
1/9/08 7 PM * JAMES MADISON	W	69-66			(18)Mann, Nathan	(6)Stein, Peter
1/12/08 2:00 PM * at Georgia State	Ŵ	60-58			(11)Mann, Nathan	(7)Schneider, David
1/16/08 7 PM * NORTHEASTERN	Ŵ	55-53			(12)Darnell, Chris	
1/19/08 2:08 PM * TOWSON	W	61-51			(17)Kisielius, Lai	
1/23/08 7:30 * at Drexel	WOT	73-72			(20)Kisielius, Lai	
1/26/08 7:06 PM * OLD DOMINION		59-72	L	5284	(26)Kisielius, Lai	nis (6)Stein, Peter
1/30/08 7 P.M. * at James Madison	W	70-67		3268	(19)Mann, Nathan	(6)Sumner, Danny
2/2/08 7 PM * UNCW	W	70-66		3422	(15)Kisielius, Lai	nis (5)Schneider, David
					(15)Sexton, John	(5)Stein, Peter
2/6/08 7 PM * HOFSTRA	W	74-62			(22)Mann, Nathan	(5)Mann, Nathan
2/9/08 1 p.m. * at Northeastern		42-51			(12)Mann, Nathan	(11)Stein, Peter
02/13/08 7 p.m. * at UNC Wilmington		64-77			(14)Sumner, Danny	(7)Schneider, David
2/16/08 4:07 p.m. * at Towson		52-64	L		(13)Schneider, Dav	
2/20/08 7 PM * DREXEL	W	57-50		2440	(13)Mann, Nathan	(7)Kisielius, Laimis
* = Conference game						
ATTENDANCE SUMMARY	GAMES	тот	гдι	s /	AVG/GAME	
HOME			752		2294	
AWAY		55	536		3955	
NEUTRAL				0	0	
ΤΟΤΑL	. 26	82	289	4	3188	

### 2007-08 William and Mary Basketball William and Mary Combined Team Statistics (as of Feb 20, 2008) All games

RECORD: ALL GAMES CONFERENCE NON-CONFERENCE.		OVERAI (14-12 (10-6) (4-6)	2)	HOME (9-3) (6-2) (3-1)			AWAY (5-9) (4-4) (1-5)					NEUTRAL (0-0) (0-0) (0-0)						
## Player GP-GS	MinAvg	TOTAL  FG-FGA Pct	3-PT 3FG-FGA		FT-FTA	Pct	 0ff		UNDS- Tot		PF	F0	A	T0	B1k	St1	Pts	Avg
13 Kisielius, Laimis 25-22 02 Schneider, David 26-25			34-100 45-135	.340 .333	55-83 93-109	.663 .853	21 31	67 93	88 124	3.5 4.8	60 55	0 0	58 92	54 49	4 0	24 49		11.2 10.8
11 Mann, Nathan 26-25		88-225 .391		.420	25-36	.694	12	69	81	3.1	47	2	55	50	2	27		10.3
22 Sumner, Danny 26-16		99-197 .503		.377	36-56	.643	30	54	84	3.2	36	ō	23		13	17	254	
15 Stein, Peter 26-25		81-156 .519		.321	28-42	.667	50	70	120	4.6	88	6	42	55	11	21	199	
23 Darnell, Chris 26-13		52-129 .403	8-39	.205	25-34	.735	32	68	100	3.8	48	1	43	41	11	7	137	5.3
04 Smith, Alex 4-1	48 12.0	7-22 .318	1-4	.250	3-7	.429	7	4	11	2.8	5	0	1	1	2	1	18	4.5
45 Kitts, Marcus 11-0	105 9.5	15-26 .577	0-0	.000	4-6	.667	13	11	24	2.2	8	0	6	8	4	0	34	3.1
03 Sexton, John 23-0	245 10.7	17-46 .370	15-35	.429	9-17	. 529	3	21	24	1.0	21	0	7	10	3	3	58	
25 Stratton, Chris 18-1	166 9.2			. 500	16-19	.842	10	11		1.2	13	0	10	12	1	3	43	
00 Hess, Steven 22-0	218 9.9	21-38 .553		.000	7-14	. 500	15	39	54		26	1	7	20	4	10		2.2
20 Carrabine, Kyle 20-1	160 8.0			.280	0-2	.000	5	17		1.1	12	0	6	8	0	3		1.5
12 Barnett, Marcus 9-1	37 4.1	3-7 .429		.000	1-4	.250	1	6	7		6	0	2	7	0	3	7	
01 Lazarescu, Vali 4-0	8 2.0	1-1 1.000		.000	1-2	. 500	0	1		0.3	0 0	0	0 1	2 1	0	0	3 1	0.8
10 Skara, Nils-Paul 4-0	10 2.5	0-1 .000	0-0	.000	1-2	. 500	0 33	1 43	_	2.9	0	0	1	6	U	U	T	0.3
Team								ر <del>ب</del> 		2.9								
Total	5225 5225	575-1366 .421 570-1374 .415			304-433 329-476													63.8 63.4
TEAM STATISTICS	W8	М ОР	P -	DATE			PONE							I/L		ORE	ATT	
SCORING	166	60 164	9	11/1	0/07	at Ge	eorget	town						L	53	-68	11	364
Points per game	63.	8 63.	4		5/07		C Stat							L	47	-66	12	549
Scoring margin	+0.	4	-	11/2	20/07	at Wa	agner							L	81	-88		875
FIELD GOALS-ATT	575-136				25/07		DUSTON		TIST				h			-70		930
Field goal pct	. 42				28/07		ichmor	nd						L		-58		850
3 POINT FG-ATT	206-58			*12/5	• .	at V								ĻL		-71		240
3-point FG pct	.35			12/7			orth F	lorı	da				h			-45		943
3-pt FG made per game	7.				20/07			т						ĻL		-83		261
FREE THROWS-ATT	304-43 .70				2/07 9/07		ONTRE/						h	Ĺ		-52 -70		030 723
REBOUNDS	.70				1/07		amptor AIRFIE						h			-50		153
Rebounds per game	32.			*1/2/			ELAWAF							Ĺ		-58		003
Rebounding margin	-2.		-	*1/5/			ld Dor		n				h	-		-61		972
ASSISTS	35		5	*1/9/			AMES N						h	1	69	-66		686
Assists per game	13.	6 12.	1	*1/12	2/08	at Ge	eorgia	a Sta	te				h	I	60	-58		972
TURNOVERS	36	51 37	5	*1/16	5/08	N	)rthe/	STER	N				h	I	55	-53	3	142
Turnovers per game	13.	9 14.	4	*1/19	)/08	T	owson						W			-51		781
Turnover margin	+0.		-	*1/23		at Di							h		73			027
Assist/turnover ratio	1.			*1/26			LD DON							L		-72		284
STEALS	16			*1/30			ames M	ladis	on				h			-67		268
Steals per game	6.			*2/2/			VCW						W			-66		422
BLOCKS		5 8 1 2		*2/6/			)FSTR/		n				h	L		-62		389 054
Blocks per game WINNING STREAK	2.	-	-	*2/9/ *02/1			orthea NC Wil							L		-51 -77		054 182
Home win streak			-	*2/16			owson	ming	CON					L		-64		348
ATTENDANCE	2752			*2/20			REXEL						h			-50		446
Home games-Avg/Game	12-229				onference												-	
Neutral site-Avg/Game		- 0-				5												
SCORE BY PERIODS:		2nd OT  908 8 -	Total															

William and Mary..... 744 908 8 - 1660 Opponents..... 794 848 7 - 1649

# 2007-08 William and Mary Basketball William and Mary Team Game-by-Game Comparison (as of Feb 20, 2008) All games

DREXEL	Towson	UNC Wilmington.	Northeastern.	HOFSTRA	UNCW	James Madison.	OLD DOMINION.	Drexel	TOWSON	NORTHEASTERN.	Georgia State.	JAMES MADISON	01d Dominion	DELAWARE.	FAIRFIELD	Hampton	MONTREAT.	VMI	North Florida.	VCU	Richmond	HOUSTON BAPTIST	Wagner	NC State.	Georgetown.		Opponent
		ington	tern			dison	NION			TERN	State	DISON	nion		D				orida			BAPTIST			wn		
22	27	28	15	36	30	24	37		30	22	26	27	28	23		25	41		36	23	26	36	29	26	30		_
22/25 35/25	27/28 25/36	28/37 36/40	15/25 27/26	36/30 38/32	30/32 40/34	24/26 46/41	37/36 22/36	33/33 32/32	30/27 31/24	22/34 33/19	26/35 34/23	27/30 42/36	28/24 42/37	23/24 28/34	31/25 40/25	25/26 38/44	41/24 46/28	33/40 39/43	36/23 32/22	23/36 34/35	26/31 29/27	36/38 43/32	29/31 52/57	26/39 21/27	30/35 23/33	-//	lst 2nd
	52-64	-	42-51		1 70-66	•		? 73-72							71-50				68-45		55-58		81-88	47-66	53-68	/	Score
+7	(12)	(13)	(9)	+12	4	<b>ჯ</b>	(13)	t	+10	+2	+2	£	+9	3	+21	3	+35	(11)	+23	(14)	3	+9	3	(19)	(15)	!	Mar
16-46/	21-59/	24-62/28-55	14-46/	27-51/19-57	23-58/	20-41/	22-53/24-59	27-51/24-55	19-50/16-49	20-49/	22-46/20-53	22-40/	20-44/21-58	17-54/	22-48/16-57	24-65/26-58	33-62/	25-51/28-63	26-61/	22-54/28-55	20-51/	27-56/25-59	26-57/32-57	16-55/24-54	20-56/24-48	/	Total FG
16-41 .	22-51 .	28-55 .	17-41 .		25-57 .	22-49 .	24-59.		16-49 .	21-43 .		25-57 .		18-48 .		26-58 .	16-56 .		12-43 .	28-55 .	21-51 .		32-57 .	24-54 .			R
16-46/16-41 .348/.390	21-59/22-51 .356/.431	.387/.509	14-46/17-41 .304/.415	.529/.333	23-58/25-57 .397/.439	20-41/22-49 .488/.449	.415/.407	.529/.436	.380/.327	20-49/21-43 .408/.488	.478/.377	22-40/25-57 .550/.439	.455/.362	17-54/18-48 .315/.375	.458/.281	.369/.448	33-62/16-56 .532/.286	.490/.444	26-61/12-43 .426/.279	.407/.509	20-51/21-51 .392/.412	.482/.424	.456/.561	.291/.444	.357/.500	/	FG Pct
5-15,	7-23,	8-31,	5-20,	11-23,	13-39/	10-15/ 8-18	10-29/	14-26,	8-22,	7-22,	6-17,	5-17,	8-15,	4-19/	12-25,	3-20,	3-11,	8-24,	6-19/	7-20,	8-19/	10-29/	14-30/ 6-17	5-19,	9-33/	/	3-Pointers
5-15/ 5-15	7-23/11-23	8-31/10-24	5-20/ 5-16	11-23/ 7-20	13-39/ 8-25		10-29/ 7-21	4-16	8-22/11-28	4-9	9-21	3-18	6-26	4-19/ 4-16		3-20/ 5-16	3-11/ 8-28	8-24/11-35		7-20/ 5-17	8-19/14-29	10-29/ 6-19		5-19/ 5-24	9-26		Iters
.333/.333	.304/.478	.258/.417	.250/.313	.478/.350	.333/.320	.667/.444	.345/.333	.538/.250	.364/.393	.318/.444	6-17/ 9-21 .353/.429	.294/.167	.533/.231	.211/.250	.480/.231	.150/.313	.273/.286	.333/.314	.316/.143	.350/.294	.421/.483	.345/.316	.467/.353	.263/.208	.273/.346	/	3FG Pct
20-23/13-19	3-5 /	8-10/	9-11/	9-15/	11-18/	20-28/	5-6 /	5-6 /	15-21/ 8-17				22-30/13-17	13-17/	15-22/	12-22/	18-24/	14-19/	10-21/	6-12/	7-11/	15-16/	15-21/	10-15/	4-7 /	/	Free Throws
13-19	3-5 / 9-14	8-10/11-17	9-11/12-18	9-15/17-18	11-18/ 8-11	20-28/15-24	5-6 /17-17	5-6 /20-28	8-17	8-11/ 7-11	10-12/ 9-14	13-19	13-17	13-17/18-25	15-22/12-18	12-22/13-25	18-24/12-14	14-19/16-28	10-21/18-26	6-12/10-13	7-11/ 2-2	15-16/14-18	15-21/18-28	10-15/13-18	4-7 /11-17		hrows
.870/.684	.600/.643	.800/.647	.818/.667	.600/.944	.611/.727	.714/.625	.833/.000	.833/.714	.714/.471	.727/.636	.833/.643	.667/.684	.733/.765	.765/.720	.682/.667	.545/.520	.750/.857	.737/.571	.476/.692	.500/.769	.636/.000	.938/.778	.714/.643	.667/.722	.571/.647	/	FT Pct
	33/36																										
	ං																										Rebounds
7/11	17/19	15/19	6/9	21/8	20/12	13/14	18/9	13/15	12/13	10/13	12/11	8/6	13/8	8/9	17/10	7/14	16/6	15/15	18/6	15/16	14/16	18/9	19/20	7/13	13/12	/	Assist
13/16	14/14	5/8	15/14	8/18	5/16	19/21	11/11	26/16	8/13	11/18	13/10	19/15	14/15	13/14	12/12	20/19	16/19	32/19	9/16	14/8	14/12	14/11	15/16	10/10	11/14	/	: T0ver
4/5	2/2	2/3	0/2	3/4	3/3	2/0	4/0	1/2	1/4	3/5	3/3	1/1	0/4	2/2	3/0	2/3	3/2	6/2	0/4	2/7	2/8	1/2	2/3	2/7	1/4	/	Block
13/9	4/4	5/4	5/11	13/6	8/2	8/13	4/7	9/15	5/5	6/2	6/6	4/9	8/10	7/7	4/5	9/13	9/13	4/23	8/5	4/11	4/9	6/6	6/7	4/4	5/7	/	Steal
13/19	16/15	16/12	18/15	17/12	15/16	23/25	15/13	19/11	15/17	15/10	10/15	17/27	18/23	20/15	17/23	17/19	13/18	23/19	18/21	11/13	13/16	13/15	20/18	19/17	14/14	/	Fouls

Note: Game totals are displayed in the format TEAM/OPPONENT for each category

### 2007-08 William and Mary Basketball William and Mary Season Schedule/Results & Leaders (as of Feb 20, 2008) Conference games

RECORD:       OVERAL         ALL GAMES	(6-	2)	(4 (4	WAY NEUTRA -4) (0-0) -4) (0-0) -0) (0-0)	L
DATE TIME OPPONENT		SCORE	ATTEND	HIGH POINTS	HIGH REBOUNDS
12/5/07 7:30 p.m. * at VCU		57-71 L	5240	(15)Schneider, David	(6)Sumner, Danny
1/2/08 7 PM * DELAWARE		51-58 L	1003	(23)Stein, Peter	(8)Stein, Peter
1/5/08 8:08 pm * at Old Dominion	W	70-61	6972	(24)Schneider, David	(8)Mann, Nathan
1/9/08 7 PM * JAMES MADISON	W	69-66	1686	(18)Mann, Nathan	(6)Stein, Peter
1/12/08 2:00 PM * at Georgia State	W	60-58	972	(11)Mann, Nathan	(7)Schneider, David
1/16/08 7 PM * NORTHEASTERN	W	55-53	3142	(12)Darnell, Chris	(4)Mann, Nathan
1/19/08 2:08 PM * TOWSON	W	61-51	2781	(17)Kisielius, Laimis	(9)Kisielius, Laimis
1/23/08 7:30 * at Drexel	WOT	73-72	1027	(20)Kisielius, Laimis	(9)Stein, Peter
1/26/08 7:06 PM * OLD DOMINION		59-72 L	5284	(26)Kisielius, Laimis	(6)Stein, Peter
1/30/08 7 P.M. * at James Madison	W	70-67	3268	(19)Mann, Nathan	(6)Sumner, Danny
2/2/08 7 PM * UNCW	W	70-66	3422	(15)Kisielius, Laimis	(5)Schneider, David
				(15)Sexton, John	(5)Stein, Peter
2/6/08 7 PM * HOFSTRA	W	74-62	2389	(22)Mann, Nathan	(5)Mann, Nathan
2/9/08 1 p.m. * at Northeastern		42-51 L	1054	(12)Mann, Nathan	(11)Stein, Peter
02/13/08 7 p.m. * at UNC Wilmington		64-77 L	5182	(14)Sumner, Danny	(7)Schneider, David
2/16/08 4:07 p.m. * at Towson		52-64 L	2348	(13)Schneider, David	(6)Schneider, David
2/20/08 7 PM * DREXEL	W	57-50	2446	(13)Mann, Nathan	(7)Kisielius, Laimis
* = Conference game					
ATTENDANCE SUMMARY	GAMES	тоти	ALS /	AVG/GAME	
HOME	8		153	2769	
	8		063	3258	
AWAY	-	200			
NEUTRAL	0		0	0	
TOTAL	16	482	216	3014	

### 2007-08 William and Mary Basketball William and Mary Combined Team Statistics (as of Feb 20, 2008) Conference games

RECORD: ALL GAMES CONFERENCE NON-CONFERENCE		(10	ERAL )-6) )-6) -0)		(6 (6	IOME 5-2) 5-2) )-0)		(4 (4	WAY -4) -4) -0)				NEUT (0-0 (0-0 (0-0	)	
## Player GP-GS	MinAvg			3-PT 3FG-FGA	-	FT-FTA	Pct	REE Off Def			PF	F0	A TO	Blk Stl	Pts Avg
13 Kisielius, Laimis 15-14         11 Mann, Nathan 16-16         22 Sunner, Danny 16-16         22 Schneider, David 16-16         15 Stein, Peter 16-15         23 Darnell, Chris 16-4         45 Kitts, Marcus 6-0         03 Sexton, John 15-0         00 Hess, Steven 13-0         25 Stratton, Chris 12-0         04 Smith, Alex 1-1         20 Carrabine, Kyle 10-0         10 Skara, Nils-Paul 1-0         12 Barnett, Marcus 1-0         01 Lazarescu, Vali 1-0	435       29.0         506       31.6         425       26.6         557       34.8         406       25.4         353       22.1         54       9.0         180       12.0         158       12.2         84       7.0         10       10.0         49       4.9         1       1.0         7       7.0         0       0.0	.6       58-146       .397       44-100         .6       64-132       .485       12-33         .8       41-119       .345       23-79         .4       54-100       .540       7-21         .1       18-60       .300       4-23         .0       9-14       .643       0-0         .0       14-37       .378       12-27         .2       15-23       .652       0-1         .0       4-8       .500       1-2         .0       0-3       .000       0-0         .9       3-8       .375       1-3         .0       0-0       .000       0-0         .0       0-1       .000       0-0         .0       0-0       .000       0-0         .0       0-0       .000       0-0         .0       0-0       .000       0-0         .0       0-0       .000       0-0         .0       .0       .000       0-0         .0       .0       .000       0-0         .0       .0       .000       0-0         .0       .0       .000       0-0				35-51 21-28 23-37 57-68 19-26 15-22 2-2 4-7 3-5 4-7 1-2 0-0 0-0 0-0 0-0	.686 .750 .622 .838 .731 .682 1.000 .571 .500 .000 .000 .000 .000	12 40 6 39 17 41 15 58 28 51 12 37 5 4 2 12 7 28 1 3 1 1 3 4 0 0 0 1 0 0 21 22	45 58 73 79 49 9 14 35 4 2 7 0 1 0	3.6 4.9 3.1 1.5 0.9 2.7 0.3 2.0 0.7 0.0 1.0	35 61 29 4 13 16 7 0 7	0 1 0 0 3 0 0 0 0 0 0 0 0 0 0 0 0 0 0	31       32         36       32         16       22         52       23         28       42         24       27         4       1         6       5         4       15         3       0         0       0         1       2         0       0         1       2         0       0         2       2	2 19 1 14 10 12 0 31 8 15 4 5 2 0 2 2 3 9 1 1 0 0 0 1 0 0 0 0 0 0 0 0	171       11.4         181       11.3         163       10.2         162       10.1         134       8.4         55       3.4         20       3.3         44       2.9         33       2.5         13       1.1         1       1.0         7       0.7         0       0.0         0       0.0
		336-804 346-828						130 341 184 370						33 109 47 121	984 61.5 999 62.4
TEAM STATISTICS	W&	м	OPP	•	DATE		0F	PONENT					W/L	SCORE	ATTEND
SCORING. Points per game. Scoring margin. FIELD GOALS-ATT. Field goal pct 3 POINT FG-ATT. 3-point FG pct 3-pt FG made per game. FREE THROWS-ATT. Free throw pct. Rebounds per game. Rebounds per game. Rebounding margin. ASSISTS. Assists per game. TURNOVERS. Turnovers per game. TURNOVERS. Turnover margin. Assist/turnover ratio. STEALS. Steals per game. BLOCKS. Blocks per game. WINNING STREAK. Home win streak. ATTENDANCE. Home games-Avg/Game. Neutral site-Avg/Game.		5 9 4 3 3 3 5 5 2 2 1 4 4 2 9 9 1 4 4 2 9 9 1 1 8 8 0 9 9 8 8 3 1 1 1 3 3 3 9 9 -	999 62.4 		*12/5 *1/2/ *1/2/ *1/16 *1/19 *1/16 *1/19 *1/23 *1/26 *1/30 *2/2/ *2/9/ *2/9/ *02/1 *2/16 *2/20 * = Co	08 (08 (08 (/08 (/08 (/08 (/08 (08 (08 (08 (08 (08 (08 (08) (08) (08	at 01 JA at Ge TC at Dr OL at Ja UN HC at No at UN at Co DR	LAWARE d Domini MES MADI Corgia St NTHEASTE WSON vexel D DOMINI Mes Madi ICW IFSTRA ortheaste IC Wilmin	SON ate RN ON son				L W W W W W U U U U W	57-71 51-58 70-61 69-66 60-58 55-53 61-51 7 73-72 70-67 70-66 74-62 42-51 64-77 52-64 57-50	5240 1003 6972 1686 972 3142 2781 1027 5284 3268 3422 2389 1054 5182 2348 2446
			-												
William and Mary Opponents		545 510	8 - 7 -	984 999											

# 2007-08 William and Mary Basketball William and Mary Team Game-by-Game Comparison (as of Feb 20, 2008) Conference games

Towson DREXEL	UNC Wilmingt	Northeastern	HOFSTRA	UNCW	James Madison	OLD DOMINION.	Drexel	TOWSON	NORTHEASTERN.	Georgia State.	JAMES MADISON.	01d Dominion	DELAWARE	VCU		0pponent
11	UNC Wilmington	Northeastern	HOFSTRA		n					e	2					
. 27/28 25/36 . 22/25 35/25	28/37 36/40	15/25 27/26	36/30 38/32	30/32 40/34	24/26 46/41	37/36 22/36	33/33 32/32	30/27 31/24	22/34 33/19	26/35 34/23	27/30 42/36	28/24 42/37	23/24 28/34	23/36 34/35	//	lst 2nd
52-64 57-50	64-77	42-51	74-62	70-66	70-67	59-72	73-72	61-51	55-53	60-58	69-66	70-61	51-58	57-71	/	2nd Score
(12) +7	(13)	છ	+12	+4	₽	(13)	÷	+10	+2	+2	₽	+9	3	(14)	ł	Mar
<pre>(12) 21-59/22-51 .356/.431 +7 16-46/16-41 .348/.390</pre>	(13) 24-62/28-55 .387/.509	(9) 14-46/17-41 .304/.415	27-51/19-57 .529/.333	23-58/25-5;	20-41/22-49	(13) 22-53/24-59 .415/.407	27-51/24-55 .529/.436	19-50/16-49	20-49/21-43 .408/.488	22-46/20-53 .478/.377	22-40/25-57 .550/.439	20-44/21-58	17-54/18-48 .315/.375	(14) 22-54/28-55 .407/.509	//	Total FG
1 .356/.431 1 .348/.390	5 .387/.509	1 .304/.415	7 .529/.333	23-58/25-57 .397/.439	20-41/22-49 .488/.449	9.415/.407		19-50/16-49 .380/.327	3 .408/.488	3 .478/.377	7 .550/.439	20-44/21-58 .455/.362	3 .315/.375	5 .407/.509	/	FG Pct
7-23/11-23 .304/.478 5-15/ 5-15 .333/.333	8-31/10-24 .258/.417	5-20/ 5-16	11-23/ 7-20 .478/.350	13-39/ 8-25 .333/.320	10-15/ 8-18 .667/.444	10-29/ 7-21 .345/.333	14-26/ 4-16 .538/.250	8-22/11-28 .364/.393	7-22/ 4-9	6-17/ 9-21	5-17/ 3-18	8-15/ 6-26	4-19/ 4-16	7-20/ 5-17 .350/.294	//	FG Pct 3-Pointers
.304/.478 .333/.333	.258/.417	.250/.313	.478/.350	.333/.320	.667/.444	.345/.333	.538/.250	.364/.393	7-22/ 4-9 .318/.444	6-17/ 9-21 .353/.429	.294/.167	.533/.231	.211/.250		/	3FG Pct
7-23/11-23 .304/.478 3-5 / 9-14 5-15/ 5-15 .333/.333 20-23/13-19	8-10/11-17	9-11/12-18	9-15/17-18	11-18/ 8-11	20-28/15-24	5-6 /17-17	5-6 /20-28	15-21/ 8-17	8-11/ 7-11	10-12/ 9-14	5-17/ 3-18 .294/.167 20-30/13-19	8-15/ 6-26 .533/.231 22-30/13-17	4-19/ 4-16 .211/.250 13-17/18-25	6-12/10-13	/	Free Throws
.600/.643 .870/.684	.800/.647	.818/.667	.600/.944	.611/.727	.714/.625	.833/.000	.833/.714	.714/.471	.727/.636	.833/.643	.667/.684	.733/.765	.765/.720	.500/.769	/	FT Pct
33/36 (3) 32/27 +5	29/41	32/28	24/43	27/44	28/30	24/43	30/28	34/34	25/32	29/31	25/34	31/34	34/38	34/31	/	Rebo
<del>5</del> 3	(12)	+4	(19)	(17)	2	(19)	+2		3	2	છ	ය	4	₽.	ł	unds
17/19 7/11	15/19	6/9	21/8	20/12	13/14	18/9	13/15	12/13	10/13	12/11	9/8	13/8	8/9	15/16	/	Assist
14/14 13/16	5/8	15/14	8/18	5/16	19/21	11/11	26/16	8/13	11/18	13/10	19/15	14/15	13/14	14/8	/	<b>T</b> 0ver
2/2 4/5	2/3	0/2	3/4	3/3	2/0	4/0	1/2	1/4	3/5	3/3	1/1	0/4	2/2	2/7	/	Block
4/4 13/9	5/4	5/11	13/6	8/2	8/13	4/7	9/15	5/5	6/2	6/6	4/9	8/10	7/7	4/11	/	Steal
16/15 13/19	16/12	18/15	17/12	15/16	23/25	15/13	19/11	15/17	15/10	10/15	17/27	18/23	20/15	11/13	/	Fouls

Note: Game totals are displayed in the format TEAM/OPPONENT for each category

### 2007-08 William and Mary Basketball William and Mary Team Game-by-Game (as of Feb 20, 2008) All games

TEAM STATISTICS

				TOTAI		3-PTF	RS				REBO	UNDS-								
<b>Opponent</b>	Date	Score	W/L	FG-FGA	Pct	3FG-FGA	Pct	FT-FTA	Pct	0ff	Def	Tot	Avg	PF	A	т0	B1k	St1	Pts-	Avg
	11/10/07		·	20 56					.571	•	21		30.0	 1 <i>4</i>						53.0
at Georgetown at NC State	11/10/07		L	20-56	.357	9-33	.273	4-7	. 667						13	11	1	5	53	
	11/15/07	47-66	L	16-55	.291	5-19 14-30	.263	10-15		14			31.5	19	7	10	2	4	47	50.0
at Wagner	11/20/07	81-88	L	26-57	.456		.467	15-21	.714	10	15		29.3	20	19	15	2	6	81	60.3
HOUSTON BAPTIST	11/25/07	79-70	W	27-56	.482	10-29	.345	15-16	.938	9	26		30.8	13	18	14	1	6	79	65.0
at Richmond	11/28/07	55-58	L	20-51	. 392	8-19	.421	7-11	.636	13	25		32.2		14	14	2	4	55	63.0
at VCU	12/5/07	57-71	L	22-54	.407	7-20	.350	6-12	. 500	10	24		32.5	11	15	14	2	4	57	62.0
at North Florida	12/7/07	68-45	W	26-61	.426	6-19	.316	10-21	.476	18	24		33.9	18	18	9	0	8	68	62.9
VMI	12/20/07	72-83	L	25-51	.490	8-24	.333	14-19	.737	7			34.0	23	15	32	6	4	72	64.0
MONTREAT	12/22/07	87-52	W	33-62	. 532	3-11	.273	18-24	.750	17			35.6	13	16	16	3	9	87	66.6
at Hampton	12/29/07	63-70	L	24-65	.369	3-20	.150	12-22	.545	24	21		36.5	17	7	20	2	9	63	66.2
FAIRFIELD	12/31/07	71-50	W	22-48	.458	12-25	.480	15-22	.682	12	24		36.5	17	17	12	3	4		66.6
DELAWARE	1/2/08	51-58	L	17-54	.315	4-19	.211	13-17	.765	10	24		36.2	20	8	13	2	7	51	65.3
at Old Dominion	1/5/08	70-61	W	20-44	.455	8-15	.533	22-30	.733	8	23	31	35.8	18	13	14	0	8	70	65.7
JAMES MADISON	1/9/08	69-66	W	22-40	.550	5-17	.294	20-30	.667	8	17	25	35.1	17	9	19	1	4	69	65.9
at Georgia State	1/12/08	60-58	W	22-46	.478	6-17	.353	10-12	.833	7	22	29	34.7	10	12	13	3	6	60	65.5
NORTHEASTERN	1/16/08	55-53	W	20-49	.408	7-22	.318	8-11	.727	6	19	25	34.1	15	10	11	3	6	55	64.9
TOWSON	1/19/08	61-51	W	19-50	.380	8-22	.364	15-21	.714	7	27	34	34.1	15	12	8	1	5	61	64.6
at Drexel	1/23/08	73-72	Wot	27-51	. 529	14-26	.538	5-6	.833	7	23	30	33.8	19	13	26	1	9	73	65.1
OLD DOMINION	1/26/08	59-72	L	22-53	.415	10-29	.345	5-6	.833	7	17	24	33.3	15	18	11	4	4	59	64.8
at James Madison	1/30/08	70-67	W	20-41	.488	10-15	.667	20-28	.714	6	22	28	33.0	23	13	19	2	8	70	65.1
UNCW	2/2/08	70-66	W	23-58	. 397	13-39	.333	11-18	.611	9	18	27	32.8	15	20	5	3	8	70	65.3
HOFSTRA	2/6/08	74-62	W	27-51	. 529	11-23	.478	9-15	.600	3	21	24	32.4	17	21	8	3	13	74	65.7
at Northeastern	2/9/08	42-51	L	14-46	.304	5-20	.250	9-11	.818	11	21	32	32.3	18	6	15	0	5	42	64.7
at UNC Wilmington	02/13/08	64-77	L	24-62	.387	8-31	.258	8-10	.800	9	20	29	32.2	16	15	5	2	5	64	64.6
at Towson	2/16/08	52-64	L	21-59	.356	7-23	.304	3-5	.600	12	21	33	32.2	16	17	14	2	4	52	64.1
DREXEL	2/20/08	57-50	W	16-46	.348	5-15	.333	20-23	.870	10	22	32	32.2	13	7	13	4	13	57	63.8
William and Mary		1660		575-1366	.421	206-582	.354	304-433	.702	263	575	838	32.2	425	353	361	55	 168	1660	63.8
Opponents		1649		570-1374	.415	180-554	.325	329-476	.691	306	589	895	34.4	438	315	375	82	213	1649	63.4

Games played: 26 Points/game: 63.8 FG Pct: 42.1 3FG Pct: 35.4 FT Pct: 70.2 Rebounds/game: 32.2 Assists/game: 13.6 Turnovers/game: 13.9 Assist/turnover ratio: 1.0 Steals/game: 6.5 Blocks/game: 2.1

### 2007-08 William and Mary Basketball William and Mary Game-by-Game Points-Rebounds-Assists (as of Feb 20, 2008) All games

Opponent	Date	Score	WL	00 HESS,STEV	01 LAZARESCU	02 SCHNEIDER	03 SEXTON, JO	04 SMITH,ALE	10 SKARA,NI	11 _ MANN,NATH	12 BARNETT,M	13 KISIELIUS
at Georgetown	11/10/07	53-68	L	0-0-0	DNP	14- 7- 4	DNP	5-3-0	DNP	8-7-2	0-1-0	16- 2- 3
at NC State	11/15/07		L	0-2-0	DNP	9- 6- 1	0- 1- 0	DNP	DNP	6-5-2	0- 0- 0	12- 4- 0
at Wagner	11/20/07	81-88	L	0-0-0	DNP	18-3-3	2-0-0	2-2-0	DNP	14-3-3	0-0-0	10- 3- 7
HOUSTON BAPTIST	11/25/07	79-70	W.	0-0-0	DNP	19-2-3	3-0-0	DNP	DNP	8-3-2	DNP	19-4-5
at Richmond	11/28/07	55-58	Ļ	DNP	DNP	8-6-7	0-3-0	10-4-0	DNP	13-2-3	DNP	4-4-2
at VCU	12/5/07	57-71	L	DNP	DNP			1-2-1	DNP	2-1-2		13-4-1
at North Florida VMI	12/7/07 12/20/07	68-45 72-83	WL	2- 1- 0 4- 3- 1	3- 1- 0 DNP	7-5-4 16-5-4	1- 2- 1 DNP	DNP DNP	DNP	1 12- 2- 1 8- 6- 1	0- 0- 1 0- 1- 0	11- 2- 2 7- 3- 3
MONTREAT	12/22/07	87-52	w	4-5-1	0- 0- 0	9-6-5	5-2-0	DNP	1-0-0		5-3-0	6-4-1
at Hampton	12/29/07	63-70	Ľ	4-4-0	DNP	14-7-4	0-1-0	DNP	DNP	0-0-0	0-1-0	13-6-1
FAIRFIELD	12/31/07	71-50	W	2-4-1	0-0-0	6-4-5	3-1-0	DNP	0-1-(		2-0-0	10- 4- 3
DELAWARE	1/2/08	51-58	Ľ	4-4-0	DNP	3-4-2	0-1-0	DNP	DNP	12- 1- 2	DNP	5-4-1
at Old Dominion	1/5/08	70-61	W	4-4-1	DNP	24-2-3	0-0-2	DNP	DNP	7-8-2	DNP	14- 4- 2
JAMES MADISON	1/9/08	69-66	W	6-3-0	DNP	16- 3- 2	0-0-0	DNP	DNP	18- 2- 2	DNP	DNP
at Georgia State	1/12/08	60-58	W	9-6-2	DNP	10- 7- 3	2- 1- 0	DNP	DNP	11- 1- 3	DNP	10- 5- 1
NORTHEASTERN	1/16/08	55-53	W	0-2-0	DNP	10- 3- 1	3- 1- 0	DNP	DNP	6-4-4	DNP	8-2-2
TOWSON	1/19/08	61-51	W	0- 1- 0	DNP	0-6-2	3- 0- 0	DNP	DNP	10- 3- 2	DNP	17- 9- 2
at Drexel	1/23/08	73-72	WO	0-4-0	DNP	5-7-3	3- 1- 0	DNP	DNP	18- 2- 2	DNP	20- 2- 3
OLD DOMINION	1/26/08	59-72	L	2-3-0	DNP	10- 2- 6	3-1-0	DNP	DNP	3-2-3	DNP	26- 1- 3
at James Madison	1/30/08	70-67	W	4-3-1	DNP	13- 4- 2	6-1-0	DNP	DNP	19-3-3	DNP	9-2-0
UNCW	2/2/08	70-66	W	0-3-0	DNP	10- 5- 6	15-1-1	DNP	DNP	11- 1- 2	DNP	15- 4- 2
HOFSTRA	2/6/08	74-62	Ψ.	4-1-0	0-0-0	7-4-6	6-1-0	DNP	0-0-0		DNP	13-1-7
at Northeastern	2/9/08	42-51	Ļ	0-1-0	DNP	7-3-3	0-2-0	DNP	DNP	12-1-2	DNP	2-1-1
at UNC Wilmington		64-77	L	DNP	DNP	7-7-6	3-0-1	DNP	DNP	11-2-1	DNP	2-2-1
at Towson DREXEL	2/16/08 2/20/08	52-64 57-50	L W	DNP 0- 0- 0	DNP DNP	13- 6- 2 12- 5- 1	0- 1- 2 0- 3- 0	DNP DNP	DNP DNP	6- 4- 1 13- 5- 2	DNP DNP	5- 4- 4 12- 7- 1
Opponent	Date	Score	WL	15 STEIN.PET	20 CARRABINE	22 Sumner . Da	23 DARNELL.C	25 STRATTON.	45 KITTS.MA	8		
Opponent	Date	Score	WL 					25 STRATTON,		₹ -		
at Georgetown		Score  53-68	WL  L	STEIN, PET  3- 1- 2		SUMNER,DA 2- 1- 0	DARNELL,C  2- 6- 1	STRATTON, DNP		ξ -		
	 11/10/07 11/15/07	 53-68 47-66	 L L	STEIN, PET  3- 1- 2 7- 4- 1	CARRABINE 3- 0- 1 2- 3- 0	SUMNER,DA 2- 1- 0 3- 0- 1	DARNELL,C  2- 6- 1 8- 5- 2	STRATTON, DNP 0- 0- 0	KITTS,MAN DNP 0- 0- (			
at Georgetown at NC State at Wagner	 11/10/07 11/15/07 11/20/07	53-68 47-66 81-88	 L L L	STEIN,PET  3- 1- 2 7- 4- 1 7- 4- 1	CARRABINE 3- 0- 1 2- 3- 0 2- 0- 2	SUMNER,DA 2- 1- 0 3- 0- 1 18- 4- 1	DARNELL,C 2- 6- 1 8- 5- 2 8- 3- 2	STRATTON, DNP 0- 0- 0 DNP	KITTS,MAI DNP 0- 0- ( DNP			
at Georgetown at NC State at Wagner HOUSTON BAPTIST	 11/10/07 11/15/07 11/20/07 11/25/07	53-68 47-66 81-88 79-70	L L L W	STEIN, PET 	CARRABINE 3- 0- 1 2- 3- 0 2- 0- 2 0- 3- 0	SUMNER,DA  2- 1- 0 3- 0- 1 18- 4- 1 4- 4- 2	DARNELL,C  2- 6- 1 8- 5- 2 8- 3- 2 12- 9- 2	STRATTON, 	KITTS,MAN DNP 0- 0- 0 DNP DNP DNP			
at Georgetown at NC State at Wagner HOUSTON BAPTIST at Richmond	11/10/07 11/15/07 11/20/07 11/25/07 11/28/07	53-68 47-66 81-88 79-70 55-58	L L L W L	STEIN, PET  3- 1- 2 7- 4- 1 7- 4- 1 4- 2- 2 2- 5- 0	CARRABINE 	SUMNER,DA  2- 1- 0 3- 0- 1 18- 4- 1 4- 4- 2 2- 0- 0	DARNELL,C  2- 6- 1 8- 5- 2 8- 3- 2 12- 9- 2 10- 3- 1	STRATTON, 	KITTS,MAN DNP 0- 0- 0 DNP DNP DNP DNP			
at Georgetown at NC State at Wagner HOUSTON BAPTIST at Richmond at VCU	11/10/07 11/15/07 11/20/07 11/25/07 11/28/07 12/5/07	53-68 47-66 81-88 79-70 55-58 57-71	L L W L L	STEIN, PET  3- 1- 2 7- 4- 1 7- 4- 1 4- 2- 2 2- 5- 0 9- 3- 3	CARRABINE 	SUMNER,DA  2- 1- 0 3- 0- 1 18- 4- 1 4- 4- 2 2- 0- 0 13- 6- 0	DARNELL,C  2- 6- 1 8- 5- 2 8- 3- 2 12- 9- 2 10- 3- 1 4- 5- 3	STRATTON, 	KITTS, MAI DNP 0- 0- ( DNP DNP DNP DNP DNP	)		
at Georgetown at NC State at Wagner HOUSTON BAPTIST at Richmond at VCU at North Florida	11/10/07 11/15/07 11/20/07 11/25/07 11/28/07 12/5/07 12/7/07	53-68 47-66 81-88 79-70 55-58 57-71 68-45	 L L W L W	STEIN, PET 	CARRABINE 	SUMNER,DA 	DARNELL,C  2- 6- 1 8- 5- 2 8- 3- 2 12- 9- 2 10- 3- 1 4- 5- 3 2- 4- 2	STRATTON, 	KITTS, MAI DNP 0- 0- ( DNP DNP DNP DNP DNP 6- 3-	)		
at Georgetown at NC State at Wagner HOUSTON BAPTIST at Richmond at VCU at North Florida VMI	11/10/07 11/15/07 11/20/07 11/25/07 11/28/07 12/5/07 12/7/07 12/20/07	53-68 47-66 81-88 79-70 55-58 57-71 68-45 72-83	 L L W L W L	STEIN, PET 	CARRABINE 	SUMNER,DA 	DARNELL,C 	STRATTON, 	KITTS, MAI DNP 0- 0- ( DNP DNP DNP DNP 0NP 6- 3- 1 DNP	- ) L		
at Georgetown at NC State at Wagner HOUSTON BAPTIST at Richmond at VCU at North Florida VMI MONTREAT	11/10/07 11/15/07 11/20/07 11/25/07 11/28/07 12/5/07 12/7/07 12/20/07 12/22/07	53-68 47-66 81-88 79-70 55-58 57-71 68-45 72-83 87-52	 L L W L W L W W	STEIN, PET 	CARRABINE 	SUMNER,DA 2- 1- 0 3- 0- 1 18- 4- 1 4- 4- 2 2- 0- 0 13- 6- 0 12- 6- 0 7- 1- 0 16- 1- 0	DARNELL,C 2- 6- 1 8- 5- 2 8- 3- 2 12- 9- 2 10- 3- 1 4- 5- 3 2- 4- 2 5- 3- 4 16- 6- 2	STRATTON, DNP 0- 0- 0 DNP 10- 4- 2 6- 7- 1 0- 1- 0 4- 3- 2 6- 3- 1 4- 0- 1	KITTS, MAI DNP 0- 0- 0 DNP DNP DNP DNP 6- 3- 1 DNP 8- 7- 1	- ) L		
at Georgetown at NC State at Wagner HOUSTON BAPTIST at Richmond at VCU at North Florida VMI MONTREAT at Hampton	11/10/07 11/15/07 11/20/07 11/25/07 11/28/07 12/5/07 12/7/07 12/20/07 12/22/07 12/22/07	53-68 47-66 81-88 79-70 55-58 57-71 68-45 72-83 87-52 63-70	 L L W L W L W L W L W L	STEIN, PET 	CARRABINE 3- 0- 1 2- 3- 0 2- 0- 2 0- 3- 0 0- 1- 0 0- 0- 0 0- 0- 0 9- 3- 0 0- 3- 0 3- 1- 0	SUMNER,DA 2- 1- 0 3- 0- 1 18- 4- 1 4- 4- 2 2- 0- 0 13- 6- 0 12- 6- 0 7- 1- 0 16- 1- 0 14- 5- 0	DARNELL,C 2- 6- 1 8- 5- 2 8- 3- 2 12- 9- 2 10- 3- 1 4- 5- 3 2- 4- 2 5- 3- 4 16- 6- 2 7- 9- 2	STRATTON, DNP 0- 0- 0 DNP 10- 4- 2 6- 7- 1 0- 1- 0 4- 3- 2 6- 3- 1 4- 0- 1 DNP	KITTS, MAI DNP 0- 0- 0 DNP DNP DNP 0NP 6- 3- 2 DNP 8- 7- 2 0- 3- 0	- ) L )		
at Georgetown at NC State at Wagner HOUSTON BAPTIST at Richmond at VCU at North Florida VMI MONTREAT at Hampton FAIRFIELD	11/10/07 11/15/07 11/20/07 11/25/07 11/28/07 12/5/07 12/7/07 12/20/07 12/22/07 12/22/07 12/29/07 12/31/07	53-68 47-66 81-88 79-70 55-58 57-71 68-45 72-83 87-52 63-70 71-50	 LLLWLLWLWLWLW	STEIN, PET 	CARRABINE 3- 0- 1 2- 3- 0 2- 0- 2 0- 3- 0 0- 1- 0 0- 0- 0 0- 0- 0 9- 3- 0 0- 3- 0 3- 1- 0 3- 1- 0	SUMNER,DA 2- 1- 0 3- 0- 1 18- 4- 1 4- 4- 2 2- 0- 0 13- 6- 0 12- 6- 0 12- 6- 0 12- 6- 0 14- 5- 0 13- 4- 3	DARNELL,C 2- 6- 1 8- 5- 2 8- 3- 2 12- 9- 2 10- 3- 1 4- 5- 3 2- 4- 2 5- 3- 4 16- 6- 2 7- 9- 2 12- 3- 1	STRATTON, 	KITTS, MAI DNP 0- 0- 0 DNP DNP DNP 0- 3- 0 DNP 8- 7- 0 0- 3- 0 0- 2- 0	- ) L )		
at Georgetown at NC State at Wagner HOUSTON BAPTIST at Richmond at VCU at North Florida VMI MONTREAT at Hampton FAIRFIELD DELAWARE	11/10/07 11/15/07 11/25/07 11/25/07 12/5/07 12/5/07 12/20/07 12/22/07 12/22/07 12/29/07 12/31/07 1/2/08	53-68 47-66 81-88 79-70 55-58 57-71 68-45 72-83 87-52 63-70 71-50 51-58	 L L W L W L W L W L W L	STEIN, PET 	CARRABINE 3- 0- 1 2- 3- 0 2- 0- 2 0- 3- 0 0- 1- 0 0- 0- 0 0- 0- 0 9- 3- 0 0- 3- 0 3- 1- 0 3- 1- 0 0- 0- 0	SUMNER,DA 	DARNELL,C 2- 6- 1 8- 5- 2 8- 3- 2 12- 9- 2 10- 3- 1 4- 5- 3 2- 4- 2 5- 3- 4 16- 6- 2 7- 9- 2	STRATTON, DNP 0- 0- 0 DNP 10- 4- 2 6- 7- 1 0- 1- 0 4- 3- 2 6- 3- 1 4- 0- 1 DNP	KITTS, MAI DNP 0- 0- 0 DNP DNP DNP 6- 3- 1 DNP 8- 7- 1 0- 3- 0 0- 2- 0 DNP	- ) L )		
at Georgetown at NC State at Wagner HOUSTON BAPTIST at Richmond at VCU at North Florida VMI MONTREAT at Hampton FAIRFIELD	11/10/07 11/15/07 11/25/07 11/25/07 12/5/07 12/5/07 12/20/07 12/22/07 12/29/07 12/29/07 12/31/07 1/2/08 1/5/08	53-68 47-66 81-88 79-70 55-58 57-71 68-45 72-83 87-52 63-70 71-50	 L L L W L L W L W L W L W L	STEIN, PET 	CARRABINE 3- 0- 1 2- 3- 0 2- 0- 2 0- 3- 0 0- 1- 0 0- 0- 0 0- 0- 0 9- 3- 0 0- 3- 0 3- 1- 0 3- 1- 0	SUMNER,DA 	DARNELL,C 2- 6- 1 8- 5- 2 8- 3- 2 12- 9- 2 10- 3- 1 4- 5- 3 2- 4- 2 5- 3- 4 16- 6- 2 7- 9- 2 12- 3- 1 0- 2- 2	STRATTON, 	KITTS, MAI DNP 0- 0- 0 DNP DNP DNP 0- 3- 0 DNP 8- 7- 0 0- 3- 0 0- 2- 0	-       		
at Georgetown at NC State at Wagner HOUSTON BAPTIST at Richmond at VCU at North Florida VMI MONTREAT at Hampton FAIRFIELD DELAWARE at Old Dominion	11/10/07 11/15/07 11/25/07 11/25/07 12/5/07 12/5/07 12/20/07 12/22/07 12/22/07 12/29/07 12/31/07 1/2/08	53-68 47-66 81-88 79-70 55-58 57-71 68-45 72-83 87-52 63-70 71-50 51-58 70-61	L L L W L L W L W L W L W	STEIN, PET 	CARRABINE 	SUMNER,DA 	DARNELL,C 2- 6- 1 8- 5- 2 8- 3- 2 12- 9- 2 10- 3- 1 4- 5- 3 2- 4- 2 5- 3- 4 16- 6- 2 7- 9- 2 12- 3- 1 0- 2- 2 0- 4- 1	STRATTON, 	KITTS, MAI DNP 0- 0- 0 DNP DNP DNP 0- 3- 1 0- 3- 0 0- 2- 0 DNP DNP	-       		
at Georgetown at NC State at Wagner HOUSTON BAPTIST at Richmond at VCU at North Florida VMI MONTREAT at Hampton FAIRFIELD DELAWARE at Old Dominion JAMES MADISON	11/10/07 11/15/07 11/25/07 11/25/07 12/5/07 12/5/07 12/20/07 12/22/07 12/22/07 12/31/07 1/2/08 1/5/08 1/9/08	53-68 47-66 81-88 79-70 55-58 57-71 68-45 72-83 87-52 63-70 71-50 51-58 70-61 69-66	L L L W L U W L W L W W W	STEIN, PET 	CARRABINE 	SUMNER,DA 	DARNELL,C 	STRATTON, 	KITTS, MAI 	-       		
at Georgetown at NC State at Wagner HOUSTON BAPTIST at Richmond at VCU at North Florida VMI MONTREAT at Hampton FAIRFIELD DELAWARE at Old Dominion JAMES MADISON at Georgia State NORTHEASTERN TOWSON	11/10/07 11/15/07 11/20/07 11/25/07 11/28/07 12/5/07 12/20/07 12/22/07 12/22/07 12/29/07 12/29/07 12/31/07 1/2/08 1/5/08 1/9/08 1/12/08 1/16/08 1/19/08	53-68 47-66 81-88 79-70 55-58 57-71 68-45 72-83 87-52 63-70 71-50 51-58 70-61 69-66 60-58 55-53 61-51		STEIN, PET 	CARRABINE 	SUMNER, DA 2- 1- 0 3- 0- 1 18- 4- 1 4- 4- 2 2- 0- 0 13- 6- 0 13- 6- 0 12- 6- 0 7- 1- 0 16- 1- 0 14- 5- 0 13- 4- 3 4- 7- 0 11- 2- 1 17- 5- 2 5- 2- 0 3- 1- 0 10- 3- 1	DARNELL,C 	STRATTON, DNP 0- 0- 0 DNP 10- 4- 2 6- 7- 1 0- 1- 0 4- 3- 2 6- 3- 1 4- 0- 1 DNP DNP DNP DNP 2- 0- 0 0- 0- 0 0- 0- 0 2- 0- 0 4- 0- 0 3- 2- 0 4- 0- 2	KITTS, MAI DNP 0- 0- 0 DNP DNP DNP 6- 3- 2 DNP 8- 7- 2 0- 3- 0 0- 2- 0 DNP DNP 0- 0- 0 DNP DNP DNP 0- 0- 0 DNP DNP DNP DNP 0- 0- 0 DNP DNP 0- 0- 0 DNP DNP 0- 0- 0 DNP DNP 0- 0- 0 DNP DNP 0- 0- 0 DNP DNP 0- 0- 0 DNP DNP 0- 0- 0 DNP DNP DNP 0- 0- 0 DNP DNP DNP 0- 0- 0 DNP DNP 0- 0- 0 DNP DNP 0- 0- 0 DNP 0- 0- 0 0- 0 0- 0- 0 DNP 0- 0- 0 0- 0 0- 0- 0 DNP 0- 0- 0 0- 0- 0 DNP DNP 0- 0- 0 DNP DNP 0- 0- 0 DNP DNP 0- 0- 0 DNP DNP DNP DNP 0- 0- 0 DNP DNP DNP DNP DNP DNP DNP DNP	-       		
at Georgetown at NC State at Wagner HOUSTON BAPTIST at Richmond at VCU at North Florida VMI MONTREAT at Hampton FAIRFIELD DELAWARE at Old Dominion JAMES MADISON at Georgia State NORTHEASTERN TOWSON at Drexel	11/10/07 11/15/07 11/25/07 11/25/07 12/5/07 12/20/07 12/22/07 12/22/07 12/29/07 12/29/07 12/31/07 1/2/08 1/5/08 1/9/08 1/12/08 1/16/08 1/19/08 1/12/08	53-68 47-66 81-88 79-70 55-57 68-45 72-83 87-52 63-70 71-50 51-58 70-61 69-66 60-58 55-53 61-51 73-72	LLLWLLWLWLWWWWWW	STEIN, PET 	CARRABINE 	SUMNER, DA 2- 1- 0 3- 0- 1 18- 4- 1 4- 4- 2 2- 0- 0 13- 6- 0 13- 6- 0 12- 6- 0 7- 1- 0 16- 1- 0 14- 5- 0 13- 4- 3 4- 7- 0 11- 2- 1 17- 5- 2 5- 2- 0 3- 1- 0 10- 3- 1 14- 1- 0	DARNELL,C 2- 6- 1 8- 5- 2 8- 3- 2 12- 9- 2 10- 3- 1 4- 5- 3 2- 4- 2 5- 3- 4 16- 6- 2 7- 9- 2 12- 3- 1 0- 2- 2 0- 4- 1 6- 4- 3 3- 2- 1 12- 3- 1 2- 6- 1 5- 3- 1	STRATTON, 	KITTS, MAI DNP 0- 0- 0 DNP DNP 0- 3- 0 DNP 8- 7- 0 0- 3- 0 0- 2- 0 DNP 0- 0- 0 DNP DNP 0- 0- 0 DNP DNP DNP DNP 0- 0- 0 DNP DNP DNP 0- 0- 0 DNP DNP 0- 0- 0 DNP 0- 0- 0 DNP DNP 0- 0- 0 DNP DNP DNP 0- 0- 0 DNP DNP DNP DNP DNP DNP DNP DNP	-       		
at Georgetown at NC State at Wagner HOUSTON BAPTIST at Richmond at VCU at North Florida VMI MONTREAT at Hampton FAIRFIELD DELAWARE at Old Dominion JAMES MADISON at Georgia State NORTHEASTERN TOWSON at Drexel OLD DOMINION	11/10/07 11/15/07 11/25/07 11/25/07 12/5/07 12/20/07 12/22/07 12/29/07 12/29/07 12/31/07 1/2/08 1/5/08 1/9/08 1/12/08 1/16/08 1/19/08 1/19/08 1/23/08 1/26/08	53-68 47-66 81-88 79-70 55-58 57-71 68-45 72-83 87-52 63-70 71-50 51-58 70-61 69-66 855-53 61-51 73-72 59-72	- L L L W L L W L W L W W W W W U	STEIN, PET 	CARRABINE 	SUMNER, DA 2- 1- 0 3- 0- 1 18- 4- 1 4- 4- 2 2- 0- 0 13- 6- 0 12- 6- 0 12- 6- 0 12- 6- 0 14- 5- 0 13- 4- 3 4- 7- 0 11- 2- 1 17- 5- 2 5- 2- 0 0- 1- 0 11- 2- 1 17- 5- 2 5- 2- 0 0- 1- 0 11- 0 12- 6- 0 13- 4- 3 4- 7- 0 11- 2- 1 17- 5- 2 5- 2- 0 0- 1- 0 12- 6- 0 12- 6- 0 13- 4- 3 4- 7- 0 11- 2- 1 17- 5- 2 5- 2- 0 0- 1- 0 12- 6- 0 12- 6- 0 12- 6- 0 13- 4- 3 4- 7- 0 11- 2- 1 17- 5- 2 5- 2- 0 0- 1- 0 10- 1- 0 11- 2- 1 17- 5- 2 5- 2- 0 0- 1- 0 10- 1- 0 11- 2- 1 17- 5- 2 5- 2- 0 10- 1- 0 11- 0 11- 0 11- 2- 1 17- 5- 2 5- 2- 0 0- 12- 6- 0 12- 6- 0 12- 6- 0 12- 6- 0 13- 4- 3 4- 7- 0 11- 1- 0 11- 2- 1 17- 5- 2 5- 2- 0 10- 1- 0 10- 1- 0 11- 0 11- 0 11- 0 11- 0 11- 2- 1 11- 0 11- 0 11- 0 11- 0 11- 0 11- 0 11- 0 11- 2- 1 11- 0 11- 0 13- 2- 1	DARNELL,C 2- 6- 1 8- 5- 2 8- 3- 2 12- 9- 2 10- 3- 1 4- 5- 3 2- 4- 2 5- 3- 4 16- 6- 2 7- 9- 2 12- 3- 1 0- 2- 2 0- 4- 1 6- 4- 3 3- 2- 1 12- 3- 1 12- 3- 1 12- 3- 1 0- 3- 1	STRATTON, DNP 0- 0- 0 DNP 10- 4- 2 6- 7- 1 0- 1- 0 4- 3- 2 6- 3- 1 4- 0- 1 DNP DNP DNP DNP DNP 2- 0- 0 0- 0- 0 0- 0- 0 4- 0- 0 2- 0- 0 0- 0 0	KITTS, MAI DNP 0- 0- 0 DNP DNP 0- 0- 0 DNP 6- 3- 0 0- 2- 0 DNP 0- 0- 0 DNP 0- 0- 0 DNP DNP 0- 0- 0 DNP DNP DNP 0- 0- 0 DNP 0- 0- 0 0- 0- 0 DNP 0- 0- 0 DNP 0- 0- 0 DNP 0- 0- 0 DNP 0- 0- 0 DNP DNP 0- 0- 0 DNP DNP 0- 0- 0 DNP DNP DNP DNP DNP DNP DNP 0- 0- 0 DNP DNP DNP DNP DNP DNP DNP DNP	-       		
at Georgetown at NC State at Wagner HOUSTON BAPTIST at Richmond at VCU at North Florida VMI MONTREAT at Hampton FAIRFIELD DELAWARE at Old Dominion JAMES MADISON at Georgia State NORTHEASTERN TOWSON at Drexel OLD DOMINION at James Madison	11/10/07 11/15/07 11/20/07 11/25/07 12/5/07 12/5/07 12/20/07 12/22/07 12/22/07 12/29/07 12/31/07 1/2/08 1/5/08 1/9/08 1/12/08 1/16/08 1/19/08 1/23/08 1/26/08 1/30/08	53-68 47-66 81-88 79-70 55-58 57-71 68-45 72-83 87-52 63-70 71-50 51-58 70-61 69-66 60-58 55-53 61-51 73-72 59-72 70-67	- LLLWLLWLWLWWWWWLW	STEIN, PET 	CARRABINE 	SUMNER, DA 	DARNELL,C 2- 6- 1 8- 5- 2 8- 3- 2 12- 9- 2 10- 3- 1 4- 5- 3 2- 4- 5 5- 3- 4 16- 6- 2 7- 9- 2 12- 3- 1 0- 2- 2 0- 4- 1 6- 4- 3 3- 2- 1 12- 3- 1 2- 6- 1 12- 3- 1 12- 3- 1 12- 3- 1 0- 3- 1 4- 4- 4	STRATTON, 	KITTS, MAI DNP 0- 0- 0 DNP DNP DNP 6- 3- 1 DNP 8- 7- 2 0- 3- 0 0- 2- 0 DNP DNP 0- 0- 0 DNP DNP DNP DNP DNP DNP DNP DNP	-       		
at Georgetown at NC State at Wagner HOUSTON BAPTIST at Richmond at VCU at North Florida VMI MONTREAT at Hampton FAIRFIELD DELAWARE at Old Dominion JAMES MADISON at Georgia State NORTHEASTERN TOWSON at Drexel OLD DOMINION at James Madison UNCW	11/10/07 11/15/07 11/20/07 11/25/07 12/5/07 12/5/07 12/20/07 12/22/07 12/22/07 12/29/07 12/21/07 1/2/08 1/5/08 1/9/08 1/12/08 1/16/08 1/19/08 1/12/08 1/19/08 1/23/08 1/26/08 1/30/08 2/2/08	53-68 47-66 81-88 79-70 55-58 57-71 68-45 72-83 87-52 63-70 71-50 51-58 70-61 69-66 60-58 55-53 61-51 73-72 70-67 70-66	- L L L W L W L W L W W W W W L W W	STEIN, PET 	CARRABINE 	SUMNER, DA 	DARNELL,C 	STRATTON, 	KITTS, MAI  DNP 0- 0- 0 DNP DNP 0- 3- 0 0- 3- 0 0- 3- 0 0- 2- 0 DNP 0- 0- 0 DNP DNP 0- 0- 0 DNP DNP DNP 0- 0- 0 DNP 0- 0- 0 0- 0- 0 DNP 0- 0- 0 0- 0- 0 DNP 0- 0- 0 0- 0- 0 DNP 0- 0- 0 0- 0- 0 DNP DNP DNP DNP DNP DNP DNP DNP	- ) L )		
at Georgetown at NC State at Wagner HOUSTON BAPTIST at Richmond at VCU at North Florida VMI MONTREAT at Hampton FAIRFIELD DELAWARE at Old Dominion JAMES MADISON at Georgia State NORTHEASTERN TOWSON at Drexel OLD DOMINION at James Madison UNCW HOFSTRA	11/10/07 11/15/07 11/20/07 11/25/07 12/25/07 12/20/07 12/20/07 12/22/07 12/29/07 12/29/07 12/31/07 12/208 1/5/08 1/5/08 1/12/08 1/12/08 1/16/08 1/19/08 1/12/08 1/126/08 1/30/08 2/2/08 2/6/08	53-68 47-66 81-88 79-70 55-58 57-71 68-45 72-83 87-52 63-70 71-50 51-58 70-61 69-66 60-58 55-53 61-51 73-72 59-72 70-67 70-66 74-62	LLLWLWLWLWWWWWUWW	STEIN, PET 	CARRABINE 	SUMNER, DA 	DARNELL,C 	STRATTON, 	KITTS, MAI 	- ) L ) )		
at Georgetown at NC State at Wagner HOUSTON BAPTIST at Richmond at VCU at North Florida VMI MONTREAT at Hampton FAIRFIELD DELAWARE at Old Dominion JAMES MADISON at Georgia State NORTHEASTERN TOWSON at Drexel OLD DOMINION at James Madison UNCW HOFSTRA at Northeastern	11/10/07 11/15/07 11/25/07 11/25/07 12/5/07 12/7/07 12/20/07 12/22/07 12/29/07 12/29/07 12/31/07 1/2/08 1/9/08 1/12/08 1/12/08 1/19/08 1/12/08 1/19/08 1/12/08 1/19/08 1/26/08 2/2/08 2/6/08 2/9/08	53-68 47-66 81-88 79-70 55-58 57-71 68-45 72-83 87-52 63-70 71-50 51-58 70-61 69-66 60-58 55-53 61-51 73-72 59-72 70-66 74-62 42-51	- L L L W L W L W L W W W W W U W W W L	STEIN, PET 	CARRABINE 	SUMNER, DA 	DARNELL,C 	STRATTON, 	KITTS, MAI DNP 0- 0- 0 DNP DNP DNP 6- 3- 2 DNP 8- 7- 2 0- 3- 0 0- 2- 0 DNP DNP 0- 0- 0 DNP DNP DNP DNP DNP DNP DNP DNP	- ) L ) )		
at Georgetown at NC State at Wagner HOUSTON BAPTIST at Richmond at VCU at North Florida VMI MONTREAT at Hampton FAIRFIELD DELAWARE at Old Dominion JAMES MADISON at Georgia State NORTHEASTERN TOWSON at Drexel OLD DOMINION at James Madison UNCW HOFSTRA at Northeastern at UNC Wilmington	11/10/07 11/15/07 11/25/07 11/25/07 12/5/07 12/7/07 12/20/07 12/22/07 12/29/07 12/29/07 12/31/07 1/2/08 1/5/08 1/9/08 1/12/08 1/12/08 1/12/08 1/12/08 1/12/08 1/12/08 1/12/08 1/12/08 1/26/08 2/2/08 2/6/08 2/9/08 02/13/08	53-68 47-66 81-88 79-70 55-58 57-71 68-45 72-83 87-52 63-70 71-50 51-58 70-66 60-58 55-53 61-51 73-72 59-72 70-66 74-62 42-51 64-77	- L L L W L W L W L W L W W W W W U L W L W	STEIN, PET 	CARRABINE 	SUMNER, DA 	DARNELL,C 	STRATTON, 	KITTS, MAI DNP 0- 0- 0 DNP DNP DNP 6- 3- 2 DNP 8- 7- 2 0- 3- 0 0- 2- 0 DNP 0- 0- 0 DNP DNP DNP DNP DNP DNP DNP DNP	- ) L ) ) )		
at Georgetown at NC State at Wagner HOUSTON BAPTIST at Richmond at VCU at North Florida VMI MONTREAT at Hampton FAIRFIELD DELAWARE at Old Dominion JAMES MADISON at Georgia State NORTHEASTERN TOWSON at Drexel OLD DOMINION at James Madison UNCW HOFSTRA at Northeastern	11/10/07 11/15/07 11/25/07 11/25/07 12/5/07 12/7/07 12/20/07 12/22/07 12/29/07 12/29/07 12/31/07 1/2/08 1/9/08 1/12/08 1/12/08 1/19/08 1/12/08 1/19/08 1/12/08 1/19/08 1/26/08 2/2/08 2/6/08 2/9/08	53-68 47-66 81-88 79-70 55-58 57-71 68-45 72-83 87-52 63-70 71-50 51-58 70-61 69-66 60-58 55-53 61-51 73-72 59-72 70-66 74-62 42-51		STEIN, PET 	CARRABINE 	SUMNER, DA 	DARNELL,C 	STRATTON, 	KITTS, MAI DNP 0- 0- 0 DNP DNP DNP 6- 3- 2 DNP 8- 7- 2 0- 3- 0 0- 2- 0 DNP DNP 0- 0- 0 DNP DNP DNP DNP DNP DNP DNP DNP	- ) L ) ) ) )		

# 2007-08 William and Mary Basketball William and Mary Season Box - Average per 40 Minutes (as of Feb 20, 2008) All games

Total	Barnett, Marcus Carrabine, Kyle Darnell, Chris Hess, Steven Kisielius, Laimis Kitts, Marcus Lazarescu, Vali Schneider, David Schneider, David Skara, Nils-Paul Skara, Nils-Paul Stein, Peter Stein, Peter Sumner, Danny	## Plaver Min
		-
22.0 21.8		FCM
52.3 52.6	1 1 1 1 1 1 1 1 1 1 1 1 1 1 1 1 1 1 1 1	FCA
.421 .415	.429 .289 .382 .382 .391 .391 .318 .318 .318 .503	Prt
7.9	1.3 0.0 0.0 0.0 0.0 0.0 0.0 0.0 0.0 0.0 0	3FCM
22.3 21.2	3.5 3.5 3.5 3.5 3.5 3.5 3.5 5.7 5.7 5.7 5.7 5.7 5.7 5.7 5.7 5.7 5	3FCA
.354	. 2000 . 2000	Prt
11.6 12.6	1.3 1.3 1.3 1.3 1.3 1.3 1.3 1.3 1.3 1.3	FTM
16.6 18.2	10.0 4.9 4.6 5.8 4.6	FTA
.702		Prt
10.1	1.1 1.1 2.1 1.2 2.8 5.0 0.0 5.8 5.8 5.8 5.8 5.8 5.8 5.8 5.8 5.8 5.8	OReh
22.0 22.5	2.7.2 3.4.2 3.4.2 3.4.2 3.4.2 5.0 5.2 5.2 5.2 5.2 5.2 5.2 5.2 5.2 5.2 5.2	DReh
32.1 34.3	5.1820 5.102 5.100	TReh
16.3 16.8	2 3 4 0 3 2 2 0 3 3 4 3 3 6 2 4 0 3 2 2 0 3 3 4 3 3 6 2 4 1 7 2 6 4 5 4 6 6 7 7 7 7 7 7 7 7 7 7 7 7 7 7 7 7 7	
13.5	2.4 2.4 2.4 2.4 2.4 2.4 2.4 2.4 2.4 2.4	Δ
13.8 14.4	$\begin{array}{c} 10\\ 2\\ 2\\ 2\\ 2\\ 3\\ 3\\ 3\\ 3\\ 3\\ 3\\ 3\\ 3\\ 3\\ 3\\ 3\\ 3\\ 3\\$	5
0.98	0.29 0.75 1.05 0.75 0.75 0.75 0.75 0.70 1.10 1.10 1.20 0.70 0.76	A/TO
3.1	0.22	Rlk
6.4 8.2	10.2210011003 1.1000210001000 1.100000000000000000000	<b>?</b> +]
63.5 63.1	7.6 12.6 12.6 12.6	Pts

Note: All statistics are pro-rated based on an average per 40-minute game.

### 2007-08 William and Mary Basketball William and Mary Combined Team Statistics (as of Feb 20, 2008) Home games

RECORD: ALL GAMES CONFERENCE NON-CONFERENCE.	(9 (6	ERALL -3) -2) -1)	HOME (9-3) (6-2) (3-1)	AWAY (0-0) (0-0) (0-0)	NEUTRAL (0-0) (0-0) (0-0)
## Player GP-GS	TO MinAvg FG-FG	TAL   3-P A Pct 3FG-FGA		REBOUNDS  Pct Off Def Tot Avg	PF FO A TO Blk Stl Pts Avg
13 Kisielius, Laimis 11-10         11 Mann, Nathan 12-11         02 Schneider, David 12-11         22 Sumner, Danny 12-8         15 Stein, Peter 12-12         23 Darnell, Chris 12-5         03 Sexton, John 11-0         25 Stratton, Chris 9-1         45 Kitts, Marcus 5-0         12 Barnett, Marcus 3-1         00 Hess, Steven 12-0         20 Carrabine, Kyle 9-1         10 Skara, Nils-Paul 3-0         01 Lazarescu, Vali 3-0         Team	362 30.2 44-98 399 33.2 29-89 294 24.5 45-91	3         .389         18-53           .449         30-65         .326         19-64           .495         6-21         .597         4-16           .431         3-17         .387         11-22           .583         1-2         .455         0-0           .600         0-0         .550         0-2           .294         4-13         .000         0-0           .000         0-0         .000         0-0	.340 32-45 .462 10-12 .297 41-51 .286 22-36 .250 16-20 .176 16-21 .500 6-8 .500 12-15 .000 2-2 .000 1-2 .000 4-8 .308 0-0 .000 1-2 .000 0-0	$\begin{array}{cccccccccccccccccccccccccccccccccccc$	$\begin{array}{cccccccccccccccccccccccccccccccccccc$
Total 12 Opponents 12	2400 273-61 2400 249-64			.734 105 274 379 31.6 .721 153 270 423 35.2	
TEAM STATISTICS	W&M	OPP	DATE	OPPONENT	W/L SCORE ATTEND
SCORING. Points per game. Scoring margin. FIELD GOALS-ATT. Field goal pct. 3 POINT FG-ATT. 3-point FG pct. 3-pt FG made per game. FREE THROWS-ATT. Free throw pct. Rebounds per game. Rebounding margin. ASSISTS. Assists per game. TURNOVERS. TURNOVERS. TURNOVERS. TURNOVERS. TURNOVERS. TURNOVERS. TURNOVERS. Blocks per game. BloCKS. Blocks per game. Blocks per game. WINNING STREAK. Home win streak. ATTENDANCE. Home games-Avg/Game. Neutral site-Avg/Game. William and Mary. Opponents.	805 67.1 +6.0 273-618 .442 96-275 .349 8.0 163-222 .734 379 31.6 -3.7 171 14.3 162 13.5 +1.7 1.1 83 6.9 34 2.8 3 27527 12-2294 - 1st 2nd  	733 61.1 - 249-646 .385 80-260 .308 6.7 155-215 .721 423 35.2 - 123 10.3 182 15.2 - 0.7 94 7.8 30 2.5 - 0 0-0 0-0 0-0 Total  805	11/25/07 12/20/07 12/22/07 12/31/07 *1/2/08 *1/9/08 *1/16/08 *1/19/08 *1/26/08 *2/2/08 *2/20/08 *2/20/08 * = Conference	HOUSTON BAPTIST VMI MONTREAT FAIRFIELD DELAWARE JAMES MADISON NORTHEASTERN TOWSON OLD DOMINION UNCW HOFSTRA DREXEL	W 79-70 930 L 72-83 2261 W 87-52 1030 W 71-50 1153 L 51-58 1003 W 69-66 1686 W 55-53 3142 W 61-51 2781 L 59-72 5284 W 70-66 3422 W 74-62 2389 W 57-50 2446

### 2007-08 William and Mary Basketball William and Mary Combined Team Statistics (as of Feb 20, 2008) Away games

RECORD: ALL GAMES CONFERENCE NON-CONFERENCE.	(5	/ERALL 9) 4) 5)	HOME (0-0) (0-0) (0-0)	AWAY (5-9) (4-4) (1-5)	NEUTRAL (0-0) (0-0) (0-0)
## Player GP-GS	TO MinAvg FG-FG	TAL   3-P A Pct 3FG-FGA	•	REBOUNDS  Pct Off Def Tot Avg	PF FO A TO Blk Stl Pts Avg
02       Schneider, David       14-14         13       Kisielius, Laimis       14-14         14       Mann, Nathan       14-14         22       Sumner, Danny       14-14         22       Sumer, Danny       14-14         23       Darnell, Chris       14-8         15       Stein, Peter       14-13         23       Darnell, Chris       14-8         04       Smith, Alex       4-1         45       Kitts, Marcus	494         35.3         43-11           388         27.7         51-13           429         30.6         44-12           304         21.7         54-10           347         24.8         38-84           343         24.5         27-71           48         12.0         7-22           68         11.3         10-15           1         1.0         1-1           85         5         10-18           82         9.1         6-11           121         10.1         5-15           94         8.5         6-21           19         3.2         0-2           2         2.0         0-0	6 .375 16-47 7 .346 36-92	.366 52-58 .340 23-38 .391 15-24 .438 14-20 .417 12-22 .227 9-13 .250 3-7 .000 2-4 .000 1-2 .000 3-6 .000 4-4 .308 3-9 .250 0-2 .000 0-2	$\begin{array}{cccccccccccccccccccccccccccccccccccc$	$\begin{array}{cccccccccccccccccccccccccccccccccccc$
Total 14 Opponents 14	2825 302-74 2825 321-72			.668 158 301 459 32.8 .667 153 319 472 33.7	
TEAM STATISTICS	W&M	OPP	DATE	OPPONENT	W/L SCORE ATTEND
SCORING Points per game Scoring margin FIELD GOALS-ATT Field goal pct 3-point FG-ATT 3-point FG pct 3-pt FG made per game FREE THROWS-ATT Free throw pct Rebounds per game Rebounds per game Assists per game Assists per game TURNOVERS Turnover margin Assist/turnover ratio STEALS Steals per game BLOCKS BLOCKS BLOCKS BLOCKS BLOCKS Home win streak Home win streak ATTENDANCE Neutral site-Avg/Game William and Mary Opponents		916 65.4 - 321-728 .441 100-294 .340 7.1 174-261 .667 472 33.7 - 192 13.7 193 13.8 - 1.0 119 8.5 52 3.7 - 55367 14-3955 0-0 OT Total - 8 - 855 7 - 916	11/10/07 11/15/07 11/28/07 *12/5/07 12/7/07 12/29/07 *1/5/08 *1/12/08 *1/23/08 *1/30/08 *2/9/08 *2/9/08 *2/13/08 *2/16/08 * = Conference	at Georgetown at NC State at Wagner at Richmond at VCU at North Florida at Hampton at Old Dominion at Georgia State at Drexel at James Madison at Northeastern at UNC Wilmington at Towson game	L 53-68 11364 L 47-66 12549 L 81-88 875 L 55-58 2850 L 57-71 5240 W 68-45 943 L 63-70 723 W 70-61 6972 W 60-58 972 W 0T 73-72 1027 W 70-67 3268 L 42-51 1054 L 64-77 5182 L 52-64 2348

### 2007-08 William and Mary Basketball William and Mary Combined Team Statistics (as of Feb 20, 2008) Games won

RECORD: ALL GAMES CONFERENCE NON-CONFERENCE.	(	/ERALL 14-0) 10-0) 4-0)	HOME (9-0) (6-0) (3-0)	AWAY (5-0) (4-0) (1-0)	NEUTRAL (0-0) (0-0) (0-0)
## Player GP-GS	T MinAvg FG-F	)TAL   3-PT GA Pct 3FG-FGA	S  Pct FT-FTA	REBOUNDS  Pct Off Def Tot Avg	PF FO A TO Blk Stl Pts Avg
13 Kisielius, Laimis 13-11         11 Mann, Nathan 14-13         02 Schneider, David 14-13         22 Sumner, Danny 14-11         15 Stein, Peter 14-14         23 Darnell, Chris 14-5         03 Sexton, John 14-0         25 Stratton, Chris 12-1         00 Hess, Steven 14-0         12 Barnett, Marcus 3-1         01 Lazarescu, Vali 4-0         20 Carrabine, Kyle 9-1         10 Skara, Nils-Paul 4-0         Team	432 30.9 56-1 475 33.9 38-1	10         .467         44-83           10         .380         22-62           10         .528         10-28           10         .525         3-16           10         .409         4-18           13         .455         13-25           13         .538         0-0           15         .667         1-2	.530         16-23           .355         50-60           .357         26-42           .188         17-21           .222         20-26           .520         7-14           .000         4-4         1           .500         10-13           .000         5-10           .000         1-4           .000         1-2           .200         0-2	.741       9       41       50       3.8         .696       7       40       47       3.4         .833       12       51       63       4.5         .619       13       30       43       3.1         .810       28       33       61       4.4         .769       17       39       56       4.0         .500       2       12       14       1.0         .000       7       6       13       2.2         .769       4       5       9       0.8         .500       10       27       37       2.6         .500       10       27       37       2.6         .500       0       1       1       0.3         .000       2       8       10       1.1         .500       0       1       1       0.3         .000       2       8       10       1.1         .500       0       1       1       0.3         .6       22       38       2.7	230332411617212.3300462003114810.6
Total 14	2825 324-7 2825 278-7				223         2         199         187         28         107         964         68.9           252         6         144         216         39         106         823         58.8
TEAM STATISTICS	W&M	OPP	DATE	OPPONENT	W/L SCORE ATTEND
SCORING. Points per game. Scoring margin. FIELD GOALS-ATT. Field goal pct. 3 POINT FG-ATT. 3-point FG pct. 3-pt FG made per game. FREE THROWS-ATT. Free throw pct. Rebounds per game. Rebounds per game. ASSISTS. Assists per game. TURNOVERS. TURNOVERS. TURNOVERS. TURNOVERS. TURNOVERS. TURNOVERS. TURNOVERS. BLOCKS. Blocks per game. BLOCKS. Blocks per game. WINNING STREAK. Home win streak. ATTENDANCE. Home games-Avg/Game. Neutral site-Avg/Game. William and Mary. Opponents.	107 7.6 28 2.0 14 9 18979 9-2109 - 1st 2nd	823 58.8 - 278-734 .379 88-290 .303 6.3 179-254 .705 462 33.0 - 144 10.3 216 15.4 - 0.7 106 7.6 39 2.8 - 13182 5-2636 0-0 OT Total - 8 - 964	12/22/07 12/31/07 *1/5/08 *1/9/08 *1/12/08 *1/16/08 *1/19/08 *1/23/08	HOUSTON BAPTIST at North Florida MONTREAT FAIRFIELD at Old Dominion JAMES MADISON at Georgia State NORTHEASTERN TOWSON at Drexel at James Madison UNCW HOFSTRA DREXEL game	W 79-70 930 W 68-45 943 W 87-52 1030 W 71-50 1153 W 70-61 6972 W 69-66 1686 W 60-58 972 W 55-53 3142 W 61-51 2781 W 0T 73-72 1027 W 70-67 3268 W 70-66 3422 W 74-62 2389 W 57-50 2446

### 2007-08 William and Mary Basketball William and Mary Combined Team Statistics (as of Feb 20, 2008) Games lost

02       Schneider, David       12-12       418       34.8       34-108       .315       2         13       Kisielius, Laimis       12-11       300       27.5       43-120       .358       1         22       Sumner, Danny       12-5       259       21.6       43-91       .473       1         11       Mann, Nathan       12-11       286       23.8       39-76       .513         23       Darnell, Chris       12-8       300       25.0       25-63       .397         04       Smith, Alex       4-1       48       12.0       7-22       .318         45       Kitts, Marcus       5-0       52       10.4       8-13       .615         20       Carrabine, Kyle       11-0       114       10.4       9-29       .310         25       Stratton, Chris       6-0       69       11.5       3-8       .375         20       Barnett, Marcus       6-0       13       2.2       0-2       .000         Team	3FG-FGA         Pct         FT-FTA         P           23-73         .315         43-49         .8           14-46         .304         15-29         .5           10-25         .400         10-14         .7           22-74         .297         9-13         .6           6-12         .500         11-21         .5           4-21         .190         5-8         .6           1-4         .250         3-7         .4           0-0         .000         0-2         .0           6-20         .300         0-0         .0           0-0         .000         6-6         1.0	878         19         42         61         5.1         7           517         12         26         38         3.2         7           714         17         24         41         3.4         1           692         5         29         34         2.8         2           524         22         37         59         4.9         4	28         0         27         20         2         7         115         9.6           17         0         7         16         6         8         106         8.8           24         2         22         26         1         11         95         7.9           42         4         17         28         5         7         95         7.9           23         1         20         21         8         3         59         4.9           5         0         1         1         2         1         18         4.5
13 Kisielius, Laimis 12-11       330 27.5       43-120       .358       1         22 Sumner, Danny       12-5       259       21.6       43-91       .473       1         11 Mann, Nathan       12-12       359       29.9       32-105       .305       2         15 Stein, Peter       12-11       286       23.8       39-76       .513         23 Darnell, Chris       12-8       300       25.0       25-63       .397         04 Smith, Alex       4-1       48       12.0       7-22       .318         45 Kitts, Marcus       5-0       52       10.4       8-13       .615         20 Carrabine, Kyle       11-0       114       10.4       9-29       .310         25 Stratton, Chris       6-0       69       11.5       3-8       .375         00 Hess, Steven       8-0       65       8.1       6-13       .462         03 Sexton, John       9-0       87       9.7       2-13       .154         12 Barnett, Marcus       6-0       13       2.2       0-2       .000         Team	$\begin{array}{cccccccccccccccccccccccccccccccccccc$	517       12       26       38       3.2       2         714       17       24       41       3.4       1         692       5       29       34       2.8       2         524       22       37       59       4.9       4         625       15       29       44       3.7       2         429       7       4       11       2.8       000       6       5       11       2.2         000       6       5       11       2.2       000       3       9       12       1.1	28         0         27         20         2         7         115         9.6           17         0         7         16         6         8         106         8.8           24         2         22         26         1         11         95         7.9           42         4         17         28         5         7         95         7.9           23         1         20         21         8         3         59         4.9           5         0         1         1         2         1         18         4.5
Total	2-10 .200 2-3 .6	500 5 12 17 2.1 1 667 1 9 10 1.1 000 1 3 4 0.7	$\begin{array}{cccccccccccccccccccccccccccccccccccc$
TEAM STATISTICS         W&M         OPP           SCORING			0 3 02 8 154 174 27 61 696 58.0
SCORING.       696       826         Points per game.       58.0       68.8         Scoring margin.       -10.8       -         FIELD GOALS-ATT.       251-663       292-640         Field goal pct.       .379       .456         3 POINT FG-ATT.       88-287       92-264         3-point FG pct.       .307       .348         3-pt FG made per game.       7.3       7.7         FREE THROWS-ATT.       106-156       150-222         Free throw pct.       .679       .676         REBOUNDS.       392       433         Rebounds per game.       32.7       36.1         Rebounding margin.       -3.4       -         ASSISTS.       154       171         Assists per game.       12.8       14.3         TURNOVERS.       174       159         Turnovers per game.       14.5       13.3         Turnover margin.       -1.2       -         Assist/turnover ratio.       0.9       1.1         STEALS.       61       107         Steals per game.       5.1       8.9         BLOCKS.       27       43		676 131 302 433 36.1 18 OPPONENT	86 2 171 159 43 107 826 68.8 W/L SCORE ATTEND
Blocks per game       2.3       3.6         WINNING STREAK       0       -         Home win streak       0       -         ATTENDANCE       8548       42185         Home games-Avg/Game       3-2849       9-4687         Neutral site-Avg/Game       -       0-0         SCORE BY PERIODS:       1st 2nd Total	6 11/10/07 at 8 11/15/07 at - 11/20/07 at 0 11/28/07 at 6 *12/5/07 at 4 12/20/07 8 12/29/07 at 7 *1/2/08 2 *1/26/08 6 *2/9/08 at 3 *02/13/08 at 1 *2/16/08 at - * = Conference ga 1 7 9 3	t Georgetown t NC State t Wagner t Richmond t VCU VMI t Hampton DELAWARE OLD DOMINION t Northeastern t UNC Wilmington t Towson ame	L 53-68 11364 L 47-66 12549 L 81-88 875 L 55-58 2850 L 57-71 5240 L 72-83 2261 L 63-70 723 L 51-58 1003 L 59-72 5284 L 42-51 1054 L 64-77 5182 L 52-64 2348

### 2007-08 William and Mary Basketball William and Mary Combined Team Statistics (as of Feb 20, 2008) Last Three Games

RECORD: ALL GAMES CONFERENCE NON-CONFERENCE		(1- (1-	ERAL -2) -2) -0)	L	(1 (1	IOME 0) 0) )-0)		(	AW/ 0-2 0-2 0-0	2) 2)				NEL (0- (0- (0-	-0) -0)	)	-	
## Player GP-GS	MinAvg	TOT/ FG-FGA		3-P 3FG-FGA		FT-FTA	Pct	R Off D				PF	F0	A	T0 I	B1k	St1	Pts Avg
22 Sumner, Danny         3-3           02 Schneider, David         3-3           11 Mann, Nathan         3-3           15 Stein, Peter         3-3           15 Stein, Peter         3-3           15 Kisielius, Laimis         3-3           15 Kitts, Marcus         3-0           23 Darnell, Chris         3-0           20 Carrabine, Kyle         3-0           03 Sexton, John         3-0           00 Hess, Steven         1-0           Team	89 29.7 97 32.3 104 34.7 65 21.7 87 29.0 44 14.7 58 19.3 14 4.7 33 11.0 9 9.0	14-31 7-21 9-30 9-26 5-23 8-11 6-13 2-4 1-7 0-1	.452 .333 .300 .346 .217 .727 .462 .500 .143 .000	1-5 4-13 8-22 2-6 2-11 0-0 2-6 0-1 1-5 0-0	.200 .308 .364 .333 .182 .000 .333 .000 .200 .000	4-6 14-15 4-4 0-2 7-9 2-2 0-0 0-0 0-0 0-0 0-0	.667 .933 1.000 .000 .778 1.000 .000 .000 .000	1 5	12 10 7	18 11 12 13 8 4 5	4.3 6.0 3.7 4.0 4.3 2.7 1.3 1.7 1.3 0.0 2.0	6 3 7 11 6 3 3 3 3 0 0	0 0 1 0 0 0 0 0 0 0	5 9 4 5 6 4 2 1 3 0	4 5 5 8 1 2 0 2 1 0	3 0 2 1 2 0 0 0 0	2 11 3 1 0 1 0 1 0 1	33 11.0 32 10.7 30 10.0 20 6.7 19 6.3 18 6.0 14 4.7 4 1.3 3 1.0 0 0.0
Total	600 600	61-167 66-147				31-38 33-50	.816 .660		63 80 1		31.3 34.7				32 38			173 57.7 191 63.7
TEAM STATISTICS	W&		OPP		DATE			PONENT						W/			ORE	ATTEND
SCORING Points per game Scoring margin FIELD GOALS-ATT Field goal pct 3 POINT FG-ATT 3-point FG pct 3-pt FG made per game FREE THROWS-ATT	57. -6. 61-16 .36 20-6 .29				*02/1 *2/16 *2/20 * = Co	/08	at To DR	C Wilm wson EXEL	ingto	on					L	52	-77 -64 -50	5182 2348 2446
Free throw pct REBOUNDS Rebounds per game Rebounding margin ASSISTS Assists per game	.81 9 31. -3. 3 13.	6 4 3 3 9 0	33-50 .660 104 34.7 - 49 16.3															
TURNOVERS Turnovers per game Assist/turnover ratio STEALS Steals per game BLOCKS	10. +2. 1. 2 7.	.0 16.3 32 38 .7 12.7 .0 - .2 1.3 22 17																
Blocks per game WINNING STREAK Home win streak ATTENDANCE Home games-Avg/Game Neutral site-Avg/Game		1 1 6	3.3 - 7530 2-3765 0-0															
SCORE BY PERIODS:	1st	2nd	Total															
William and Mary Opponents		96 - 101 -	173 191															

### 2007-08 William and Mary Basketball William and Mary Combined Team Statistics (as of Feb 20, 2008) Last Six Games

RECORD: ALL GAMES CONFERENCE NON-CONFERENCE ## Player GP-GS MinAv		OVE (3- (3- (0-	-3)	L	(3 (3	IOME -0) -0) -0)		(	AW (0- (0- (0-	3)				(0	UTF -0) -0) -0)	)	-	
## Player GP-GS	MinAvg	•		3-PT 3FG-FGA		FT-FTA	Pct	 0ff				PF	F0	A	т0	B1k	St1	Pts Avg
11 Mann, Nathan	193 32.2 161 26.8 199 33.2 169 28.2 145 24.2 83 13.8 51 10.2 118 19.7 25 4.2 37 9.3	24-52 14-45 15-51 20-44 7-20 9-13 7-20 3-5	.358 .462 .311 .294 .455 .350 .692 .350 .600 .400	18-42 4-13 8-31 6-25 4-13 6-15 0-0 2-9 1-2 0-1	.429 .308 .258 .240 .308 .400 .000 .222 .500 .000	9-11 9-15 20-23 13-17 0-2 4-6 2-2 3-6 0-0 0-0	.818 .600 .870 .765 .000 .667 1.000 .500 .000 .000	1 7 10 3 12 0 5 2 3 3	17 16 20 16 18 8 4 11 4 2	9 13 7	5.0 1.3 1.8 2.2	11 12 13 10 21 7 4 6 5 3	0 0 1 0 0 0	11 9 24 16 9 4 4 6 2 0	8 7 8 10 13 2 1 5 0 4	1 4 0 2 3 1 2 1 0 0	5 4 18 7 10 1 0 1 0 2	75 12.5 61 10.2 56 9.3 49 8.2 44 7.3 24 4.0 20 4.0 19 3.2 7 1.2 4 1.0
00 Hess, Steven 4-0 25 Stratton, Chris 3-0 01 Lazarescu, Vali 1-0 10 Skara, Nils-Paul 1-0 Team	18 6.0 0 0.0 1 1.0	2-5 0-0 0-0 0-0	.000 .000 .000	0-0 0-0 0-0	.000 .000 .000 .000	0-0 0-0 0-0	.000 .000 .000 .000	0 0 0 8	1 0 0 6	1 0 0	0.3	3 0 0 0		1 0 0	1 0 0 1	0 0 0	0 0 0	0 0.0 0 0.0 0 0.0
Total	1200 1200	125-322 127-302		49-151 46-123		60-82 70-97	.732 .722				29.5 36.5			86 78	60 86	14 19		359 59.8 370 61.7
TEAM STATISTICS	Wð	2M	OPP		DATE			PONEN							/L		ORE	ATTEND
SCORING. Points per game. Scoring margin. FIELD GOALS-ATT. Field goal pct. 3 POINT FG-ATT. 3-point FG pct. 3-pt FG made per game. FREE THROWS-ATT. Free throw pct. Rebounds per game. Rebounds per game. Rebounding margin. ASSISTS. Assists per game. TURNOVERS. Turnovers per game. TURNOVERS. Turnover margin. Assist/turnover ratio. STEALS. Steals per game. BLOCKS. Blocks per game. WINNING STREAK. Home win streak. ATTENDANCE. Home games-Avg/Game	14. (6 10) +4. 1. 8.	8         8         82         1         32         32         32         32         33         4         8         0         3         4         8         0         14         3         1         3         57	370 61.7 - 27-302 .421 46-123 .374 7.7 70-97 .722 219 36.5 - 78 13.0 86 14.3 - 0.9 36 6.0 19 3.2 - - 8584 3-2861 0-0		*2/2/ *2/6/ *2/9/ *02/1 *2/16 *2/20 * = Co	08 08 3/08 5/08	HC at No at UN at To DR	ICW IFSTRA Inthea: IC Will Iwwson IEXEL	sterr					W	L L L	74 42 64 52	-66 -62 -51 -77 -64 -50	3422 2389 1054 5182 2348 2446
SCORE BY PERIODS:	lst	2nd	Total															
William and Mary Opponents		201 - 193 -	359 370															

### 2007-08 William and Mary Basketball William and Mary Combined Team Statistics (as of Feb 20, 2008) Last Nine Games

RECORD: ALL GAMES CONFERENCE NON-CONFERENCE.		(5 (5	ERAL -4) -4) -0)	L	(3 (3	HOME 3-1) 3-1) )-0)			AWA (2-3 (2-3 (0-0	) )				(0 (0	UTF -0) -0) -0)	)	-		
## Player GP-GS	MinAvg	•	•	3-PT 3FG-FGA	•	FT-FTA	Pct		REBOUN Def T			PF	F0	A	T0 I	B1k	St1	Pts	Avg
11 Norm Nother 0.0	206 21 0					12 17								10					
11 Mann, Nathan 9-9	286 31.8			30-64		13-17	.765				2.8				17			115	
13 Kisielius, Laimis. 9-9	267 29.7			17-44		19-25 13-21	.760	4			2.7		-	22 12	23 15	2 5	12	104	
22 Sumner, Danny 9-9 02 Schneider, David 9-9	242 26.9 313 34.8		.494 .333	7-19 11-43	. 300		.619 .879	9 10			5.0 4.8		0 0	35	15	о 0	22	100 84	9.3
15 Stein, Peter 9-9	234 26.0		. 439	4-15	.267	3-6	. 500				5.2		2	18	25	5	14		6.3
45 Kitts, Marcus 5-0	51 10.2	9-13	.692	0-0	.000	2-2	1.000	5	4		1.8		ō	4	1	2	0		4.0
03 Sexton, John 9-0	115 12.8		.440	10-20	.500	4-7	.571				1.2			4	5	1	ĩ		4.0
23 Darnell, Chris 9-0	192 21.3		.321	3-13	.231	7-11	.636	3			2.6		Õ	12	10	3	3		3.1
00 Hess, Steven 7-0	72 10.3		. 500	0-1	.000	0-0	.000				2.1		Õ	1	6	2	2		1.4
20 Carrabine, Kyle 6-0	25 4.2		.600	1-2	. 500	0-0	.000	3			1.2		0	2	0	0	0		1.2
10 Skara, Nils-Paul 1-0	1 1.0	0-0	.000	0-0	.000	0-0	.000	0	0	0	0.0	0	0	0	0	0	0	0	0.0
01 Lazarescu, Vali 1-0	0 0.0	0-0	.000	0-0	.000	0-0	.000	0	0	0	0.0	0	0	0	0	0	0	0	0.0
25 Stratton, Chris 6-0	27 4.5	0-0	.000	0-0	.000	0-0	.000	0	1	1	0.2	4	0	1	1	0	0	0	0.0
Team											2.4				2				
Total	1825 1825	194-467 197-465	.415	83-221	.376	90-122	.738	74	185 2	59	28.8	152	3	130	116	21	69	561	62.3
TEAM STATISTICS	W	&M	OPP		DATE			PPONEN	Т						I/L		ORE	ATTE	
SCORING	50		581		*1/23		at Di								/ ОТ		-72	10	
Points per game	62		64.6		*1/26	•		D DOM	INION						L		-72	52	
Scoring margin	-2	.2	-		*1/30	)/08	at Ja	ames M	ladison					V	1	70	-67	32	68
FIELD GOALS-ATT	194-4	67	197-465		*2/2/	08	U	NCW						V	1	70	-66	34	22
Field goal pct	.4	15	.424		*2/6/	′08	HO	OFSTRA						V		74	-62	23	89
3 POINT FG-ATT	83-2		65-178		*2/9/			orthea							L		-51	10	
3-point FG pct	.3		.365		*02/1				mingto	n					L		-77	51	
3-pt FG made per game		.2	7.2		*2/16	•	at To								ĻL		-64	23	
FREE THROWS-ATT	90-12		122-166		*2/20	· _		REXEL						V		57	-50	24	46
Free throw pct	.7		.735		* = 00	onference	e game												
REBOUNDS	2: 28		320 35.6																
Rebounds per game Rebounding margin	-6		- 22.0																
ASSISTS	-0		116																
Assists per game	14		12.9																
TURNOVERS	1		134																
Turnovers per game	12		14.9																
Turnover margin	+2		-																
Assist/turnover ratio	1	.1	0.9																
STEALS	(	69	71																
Steals per game		.7	7.9																
BLOCKS		21	21																
Blocks per game	2	.3	2.3																
WINNING STREAK		1	-																
Home win streak	175	3	-																
ATTENDANCE	1354		12879																
Home games-Avg/Game Neutral site-Avg/Game	4-33	-	5-2576 0-0																
SCORE BY PERIODS:	1st	2nd (		otal															
William and Mary Opponents			8 - 7 -	561 581															

William and Mary - TEAM GAME HIGHS

POINTS	87		vs	Montreat (12/22/07)
	81			Wagner (11/20/07)
	79			Houston Baptist (11/25/07)
	74			Hofstra (2/6/08)
	73			Drexel (1/23/08)
FIELD GOALS MADE	33			Montreat (12/22/07)
	27		vs	Hofstra (2/6/08)
	27			Drexel (1/23/08)
	27		vs	Houston Baptist (11/25/07)
FIELD GOAL ATTEMPTS	65		at	Hampton (12/29/07)
	62		at	UNC Wilmington (02/13/08)
	62		vs	Montreat (12/22/07)
FIELD GOAL PERCENTAGE	.550	(22-40)	vs	James Madison (1/9/08)
	.532	(33-62)	vs	Montreat (12/22/07)
3 PT FIELD GOALS MADE	14			Drexel (1/23/08)
	14			Wagner (11/20/07)
3 PT FG ATTEMPTS	39			UNCW (2/2/08)
	33			Georgetown (11/10/07)
3 PT FG PERCENTAGE				James Madison (1/30/08)
		(14-26)		Drexel (1/23/08)
FREE THROWS MADE	22			01d Dominion (1/5/08)
	20			Drexel (2/20/08)
	20			James Madison (1/30/08)
	20			James Madison (1/9/08)
FREE THROW ATTEMPTS	30			James Madison (1/9/08)
	30			01d Dominion (1/5/08)
FREE THROW PERCENTAGE				Houston Baptist (11/25/07)
		(20-23)		Drexel (2/20/08)
REBOUNDS	48			Montreat (12/22/07)
	45			Hampton (12/29/07)
ASSISTS	21			Hofstra (2/6/08)
CTEN C	20			UNCW (2/2/08)
STEALS	13			Drexel (2/20/08)
	13			Hofstra (2/6/08)
BLOCKED SHOTS	6			VMI (12/20/07)
	4 4			Drexel (2/20/08) Old Dominion (1/26/08)
TURNOVERS	4 32			VMI (12/20/07)
	26			Drexel (1/23/08)
FOULS	20		ai 2+	James Madison (1/30/08)
	23			VMI (12/20/07)
	23		v 3	$V \cap I = \left( I \left( I \left( 2 \right) \right) \right)$

**Opponent - GAME HIGHS** POINTS..... 88 at Wagner (11/20/07)83 vs VMI (12/20/07) at UNC Wilmington (02/13/08)77 72 vs Old Dominion (1/26/08)72 at Drexel (1/23/08) 32 at Wagner (11/20/07)FIELD GOALS MADE..... 28 at UNC Wilmington (02/13/08)vs VMI (12/20/07) 28 at VCU (12/5/07) 28 vs VMI (12/20/07) FIELD GOAL ATTEMPTS..... 63 59 vs Old Dominion (1/26/08)59 vs Houston Baptist (11/25/07) FIELD GOAL PERCENTAGE..... .561 (32-57) at Wagner (11/20/07).509 (28-55) at UNC Wilmington (02/13/08) .509 (28-55) at VCU (12/5/07) 3 PT FIELD GOALS MADE..... 14 at Richmond (11/28/07) at Towson (2/16/08)11 11 vs Towson (1/19/08) 11 vs VMI (12/20/07) vs VMI (12/20/07) 3 PT FG ATTEMPTS..... 35 29 at Richmond (11/28/07) 3 PT FG PERCENTAGE.... .483 (14-29) at Richmond (11/28/07) .478 (11-23) at Towson (2/16/08)FREE THROWS MADE..... 20 at Drexel (1/23/08) 18 vs Delaware (1/2/08)18 at North Florida (12/7/07) 18 at Wagner (11/20/07) at Drexel (1/23/08) FREE THROW ATTEMPTS..... 28 28 vs VMI (12/20/07) at Wagner (11/20/07)28 1.000 (17-17) vs Old Dominion (1/26/08) FREE THROW PERCENTAGE..... 1.000 ( 2-2 ) at Richmond (11/28/07) REBOUNDS 44 vs UNCW (2/2/08) vs Hofstra (2/6/08) 43 vs Old Dominion (1/26/08)43 ASSISTS 20 at Wagner (11/20/07) 19 at Towson (2/16/08) 19 at UNC Wilmington (02/13/08)23 vs VMI (12/20/07) STEALS 15 at Drexel (1/23/08) BLOCKED SHOTS..... 8 at Richmond (11/28/07) 7 at VCU (12/5/07) 7 at NC State (11/15/07) TURNOVERS 21 at James Madison (1/30/08) 19 at Hampton (12/29/07)19 vs Montreat (12/22/07) 19 vs VMI (12/20/07) 27 vs James Madison (1/9/08) FOULS 25 at James Madison (1/30/08)

### William and Mary - GAME LOWS

POINTS	42		<b>~</b> +	Northoastorn $(2/0/08)$
PUINIS	42			Northeastern $(2/9/08)$
	47 51			NC State $(11/15/07)$
	51			Delaware $(1/2/08)$
				Towson $(2/16/08)$
	53			Georgetown $(11/10/07)$
FIELD GOALS MADE	14			Northeastern (2/9/08)
	16			NC State (11/15/07)
	16			Drexel (2/20/08)
FIELD GOAL ATTEMPTS	40 41			James Madison (1/9/08) James Madison (1/30/08)
FIELD GOAL PERCENTAGE		$(16_{5})$		NC State (11/15/07)
				Northeastern (2/9/08)
3 PT FIELD GOALS MADE	3	(14 40)		Montreat $(12/22/07)$
	3			Hampton $(12/29/07)$
3 PT FG ATTEMPTS	11			Montreat (12/22/07)
	15			Old Dominion (1/5/08)
	15			James Madison (1/30/08)
	15		vs	Drexel (2/20/08)
3 PT FG PERCENTAGE	.150	( 3-20)	at	Hampton (12/29/07)
	.211	( 4-19)	vs	Delaware $(1/2/08)$
FREE THROWS MADE	3		at	Towson (2/16/08)
	4		at	Georgetown (11/10/07)
FREE THROW ATTEMPTS	5			Towson (2/16/08)
	6			Drexel (1/23/08)
	6			0ld Dominion (1/26/08)
FREE THROW PERCENTAGE				North Florida (12/7/07)
		( 6-12)		VCU (12/5/07)
REBOUNDS	24			01d Dominion (1/26/08)
	24			Hofstra (2/6/08)
ASSISTS	6			Northeastern (2/9/08)
	7			NC State (11/15/07)
	7			Hampton (12/29/07)
	7			Drexel (2/20/08)
STEALS	4			NC State (11/15/07)
	4			Richmond (11/28/07)
	4			VCU (12/5/07)
	4			VMI (12/20/07)
	4			Fairfield (12/31/07)
	4			James Madison (1/9/08)
	4			Old Dominion (1/26/08)
BLOCKED SHOTS	4			Towson $(2/16/08)$
BLUCKED SHUTS	0			North Florida (12/7/07)
	0			Old Dominion (1/5/08)
TURNOVERS	0 5			Northeastern (2/9/08) UNCW (2/2/08)
	5			UNC Wilmington (02/13/08)
FOULS	10			Georgia State (1/12/08)
100L3	10			VCU (12/5/07)
	11		uı	

**Opponent - GAME LOWS** 

POINTS	45	at North Florida (12/7/07)
	50	vs Fairfield (12/31/07)
	50	vs Drexel (2/20/08)
	51	vs Towson (1/19/08)
	51	at Northeastern (2/9/08)
FIELD GOALS MADE	12	at North Florida (12/7/07)
	16	vs Montreat (12/22/07)
	16	vs Fairfield (12/31/07)
	16	vs Towson (1/19/08)
	16	vs Drexel (2/20/08)
FIELD GOAL ATTEMPTS	41	at Northeastern (2/9/08)
	41	vs Drexel (2/20/08)
FIELD GOAL PERCENTAGE		) at North Florida (12/7/07)
	.281 (16-57	) vs Fairfield (12/31/07)
3 PT FIELD GOALS MADE	3	at North Florida (12/7/07)
	3	vs James Madison (1/9/08)
3 PT FG ATTEMPTS	Δ	vs Northeastern (1/16/08)
	15	vs Drexel (2/20/08)
3 PT FG PERCENTAGE		) at North Florida (12/7/07)
		) vs James Madison (1/9/08)
FREE THROWS MADE	2	at Richmond (11/28/07)
	7	vs Northeastern (1/16/08)
FREE THROW ATTEMPTS	2	at Richmond (11/28/07)
	11	vs Northeastern (1/16/08)
	11	vs UNCW (2/2/08)
FREE THROW PERCENTAGE		) vs Towson (1/19/08)
		) at Hampton (12/29/07)
REBOUNDS	24	vs Montreat (12/22/07)
	26	at Richmond (11/28/07)
ASSISTS	6	at North Florida (12/7/07)
	6	vs Montreat (12/22/07)
STEALS	2	vs Northeastern (1/16/08)
	2	vs UNCW (2/2/08)
BLOCKED SHOTS	0	vs Fairfield (12/31/07)
	0	vs Old Dominion (1/26/08)
	0	at James Madison $(1/30/08)$
TURNOVERS	8	at VCU (12/5/07)
FOULS	8	at UNC Wilmington (02/13/08)
FUUL3	10 11	vs Northeastern (1/16/08) at Drexel (1/23/08)
	11	at Drexel (1/23/00)

William and Mary - INDIVIDUAL GAME HIGHS

P0INTS	26	Kisielius, Laimis vs Old Dominion (1/26/08)
	24	Schneider, David at Old Dominion (1/5/08)
	23	Stein, Peter vs Delaware (1/2/08)
	22	Mann, Nathan vs Hofstra (2/6/08)
	20	Kisielius, Laimis at Drexel (1/23/08)
FIELD GOALS MADE	9	Kisielius, Laimis vs Old Dominion (1/26/08)
	8	Mann, Nathan vs Hofstra (2/6/08)
	8	Stein, Peter vs Delaware (1/2/08)
FIELD GOAL ATT	16	Kisielius, Laimis vs Old Dominion (1/26/08)
	15	Kisielius, Laimis at NC State (11/15/07)
FG PCT (min 5 made)	.889 (8-9)	Stein, Peter vs Delaware (1/2/08)
	, , , , , , , , , , , , , , , , , , ,	Sumner, Danny vs James Madison (1/9/08)
3 PT FG MADE	6	Mann, Nathan at Drexel (1/23/08)
	5	Mann, Nathan vs Hofstra (2/6/08)
	5	Mann, Nathan at James Madison (1/30/08)
	5	Kisielius, Laimis vs Old Dominion (1/26/08)
3 PT FG ATTEMPTS	10	Mann, Nathan at UNC Wilmington (02/13/08)
	10	Kisielius, Laimis vs UNCW (2/2/08)
	10	Kisielius, Laimis vs Old Dominion (1/26/08)
3-PT FG PCT (min 2 made)	-	Sexton, John at James Madison (1/30/08)
		Kisielius, Laimis vs Fairfield (12/31/07)
FREE THROWS MADE	10	Schneider, David at Old Dominion (1/5/08)
	7	Kisielius, Laimis vs Drexel (2/20/08)
	7	Schneider, David vs Drexel (2/20/08)
	7	Schneider, David at James Madison (1/30/08)
	7	Schneider, David at Hampton (12/29/07)
FREE THROW ATT	12	Schneider, David at Old Dominion (1/5/08)
	9	Kisielius, Laimis vs Drexel (2/20/08)
	9	Schneider, David vs James Madison (1/9/08)
FT PCT (min 3 made)	-	Schneider, David at Hampton (12/29/07)
		Schneider, David at NC State (11/15/07)
		Schneider, David at UNC Wilmington (02/13/08)
		Schneider, David vs Northeastern (1/16/08)
		Kisielius, Laimis at Georgia State (1/12/08)
		Darnell, Chris vs James Madison (1/9/08)
		Stein, Peter vs Fairfield (12/31/07)
		Schneider, David vs Montreat (12/22/07)
		Stratton, Chris vs VMI $(12/20/07)$
		Stratton, Chris vs Houston Baptist (11/25/07)
		Schneider, David vs Houston Baptist (11/25/07)
REBOUNDS	11	Stein, Peter at Northeastern (2/9/08)
	9	Stein, Peter at Drexel (1/23/08)
	9	Kisielius, Laimis vs Towson (1/19/08)
	9	Darnell, Chris at Hampton (12/29/07)
	9	Darnell, Chris vs Houston Baptist (11/25/07)
ASSISTS	7	Kisielius, Laimis vs Hofstra (2/6/08)
	7	Schneider, David at Richmond (11/28/07)
	7	Kisielius, Laimis at Wagner (11/20/07)
STEALS	6	Schneider, David vs Drexel (2/20/08)
	5	Kisielius, Laimis vs Hofstra (2/6/08)
	5	Stein, Peter vs UNCW $(2/2/08)$
BLOCKED SHOTS	2	Sumner, Danny vs Drexel (2/20/08)
	2	Stein, Peter vs Drexel (2/20/08)
	£	Julii, Telet VS DIEACT (2/20/00)

	-	
	2	Kitts, Marcus at UNC Wilmington (02/13/08)
	2	Darnell, Chris at James Madison (1/30/08)
	2	Stein, Peter vs Old Dominion (1/26/08)
	2	Darnell, Chris vs VMI (12/20/07)
	2	Darnell, Chris at Wagner (11/20/07)
TURNOVERS	7	Kisielius, Laimis at James Madison (1/30/08)
	7	Mann, Nathan at Drexel (1/23/08)
	7	Stein, Peter at Drexel (1/23/08)
	7	Mann, Nathan vs VMI (12/20/07)
FOULS	5	Mann, Nathan at UNC Wilmington (02/13/08)
	5	Stein, Peter vs Hofstra (2/6/08)
	5	Stein, Peter vs Old Dominion (1/26/08)
	5	Stein, Peter vs James Madison (1/9/08)
	5	Stein, Peter at Hampton (12/29/07)
	5	Stein, Peter vs VMI (12/20/07)
	5	Darnell, Chris at Wagner (11/20/07)
	5	Mann, Nathan at Wagner (11/20/07)
	5	Hess, Steven at NC State (11/15/07)
	5	Stein, Peter at NC State (11/15/07)