

#### MBB CONTACT/ASSOCIATE SID: KRIS SEARS

PHONE: 757-221-3368

FAX: 757-221-3412

#### 2007-08 W&M Men's BASKETBALL SCHEDULE

Overall: 0-1 Home: 0-0 Away: 0-1 Conference: 0-0

#### NOVEMBER

SI. ANDREWS PRESDITERIAN (exil.)	VV, 05-51
at No. 5/5 Georgetown ^	L, 53-68
at No. 21/22 N.C. State	7 PM
at Wagner	7 PM
HOUSTON BAPTIST	2 PM
at Richmond	7 PM
EMBER	
at Virginia Commonwealth *	7:30 PM
at North Florida	7 PM
VIRGINIA MILITARY INSTITUTE	8 PM
MONTREAT COLLEGE	2 PM
at Hampton	7 PM
FAIRFIELD	2 PM
UARY	
DELAWARE *	7 PM
at Old Dominion * CSN-MA	8 PM
JAMES MADISON *	7 PM
at Georgia State *	2 PM
NORTHEASTERN *	7 PM
TOWSON * CSN-MA	2 PM
at Drexel *	7:30 PM
OLD DOMINION *	7 PM
at James Madison *	7 PM
RUARY	
UNC WILMINGTON *	7 PM
HOFSTRA *	7 PM
at Northeastern *	1 PM
at UNC Wilmington *	7 PM
at Towson * CSN-MA	4 PM
DREXEL *	7 PM
O'REILLY ESPNU BRACKETBUSTER	
at George Mason * MASN	9 PM
	at No. 21/22 N.C. State at Wagner HOUSTON BAPTIST at Richmond EMBER at Virginia Commonwealth * at North Florida VIRGINIA MILITARY INSTITUTE MONTREAT COLLEGE at Hampton FAIRFIELD UARY DELAWARE * at Old Dominion * CSN-MA JAMES MADISON * at Georgia State * NORTHEASTERN * TOWSON * CSN-MA at Drexel * OLD DOMINION * at James Madison * RUARY UNC WILMINGTON * HOFSTRA * at Northeastern * at UNC Wilmington * at Towson * CSN-MA DREXEL * O'REILLY ESPNU BRACKETBUSTER

#### MARCH

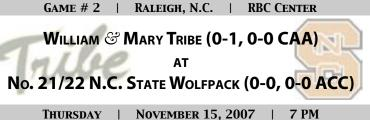
1	VIRGINIA COMMONWEALTH *	7 PM
7	CAA Tournament First Round (Richmond, Va.)	
8	CAA Tournament Quarterfinals (Richmond, Va.)	
9	CAA Tournament Semifinals (Richmond, Va.)	
10	CAA Tournament Final (Richmond, Va.)	

\* Colonial Athletic Association game

CSN-MA - Comcast SportsNet Mid-Atlantic

MASN - Mid-Atlantic Sports Network

Home Games are in BOLD CAPS and played at Kaplan Arena



#### TRIBE TRAVELS TO NO. 21/22 N.C. STATE

The William and Mary men's basketball team will continue its difficult start to the 2007-08 season when the Tribe travels to its second straight top-25 opponent in No. 21/22 N.C. State on Thursday, Nov. 15. Tip-off is set for 7 p.m. at the RBC Center in Raleigh, N.C.

W&M opened the season with a 68-53 loss at No. 5 Georgetown despite playing the Hoyas tight. The College led during a good portion of the first half and trailed by only two with fewer than 10 minutes remaining in the contest. The game on Thursday will mark the regular-season opener for N.C. State, who moved up to No. 22 in the ESPN/USA Today Coaches Poll this week and stayed at No. 21 in the Associated Press Top 25. The Wolfpack tallied a pair of easy exhibition wins over Barton College and UNC Pembroke prior to facing the Tribe.

The Tribe-Wolfpack match up will be shown live over the Internet via ACCSelect.com. Fans can purchase the ACC Select monthly all-event pass for \$9.99 or the annual pass for \$69.99. A single game is also available for \$4.99. The live webstreaming can be ordered by visiting www. accselect.com/nscu/basketball/.

ACCSelect.com is a partnership among Turner Broadcasting, Raycom Sports and Lincoln Financial in cooperation with the Atlantic Coast Conference and its member schools to broadcast events online that are not televised.

Live stats will also be available for the game by following the link on the schedule page at TribeAthletics.com or by visiting GoPack.com. The game can be heard over the Tribe Radio Network with Jay Colley and Charlie Woollum on the call. The broadcast can be followed live over the Internet at TribeAthletics.com.

#### **PROBABLE STARTING LINEUPS**

#### WILLIAM AND MARY TRIBE Pos. No. CI./EI. PPG APG RPG Other Name Ht Wt David Schneider G So./So. 14.0 7.0.500 3FG% 2 6-3 175 40 G 11 Nathan Mann 6-2 190 Sr./Sr. 8.0 2.0 7.0 3.0 .750 FT% G Laimis Kisielius Sr./Sr. 13 6-8 225 16.0 2.0 F Chris Darnell 235 23 6-9 Jr/Jr 20 10 60 F Peter Stein 20 20 15 6-9 235 Jr./Jr. 10 N.C. STATE WOLFPACK CI./EI. PPG APG RPG Other Pos. No. Name Ht. Wt. J.J. Hickson С 6-9 242 Fr./Fr. 1 F 11 Gavin Grant 6-8 208 Sr./Sr. 14.7 3.8 5.3 .742 FT% F 7.3.3793FG% Brandon Costner 238 Jr./So. 16.8 1.8 33 6-9 G 4 Courtney Fells 6-5 205 Jr./Jr. 10.9 1.3 3.8 1.1 SPG G Farnold Degand 12 6-4 178 Jr./So.



#### **SCOUTING N.C. STATE**

The Wolfpack will open the 2007-08 season against the Tribe on Thursday, Nov. 15. N.C. State went 20-16 last season and earned a berth in the National Invitational Tournament in its first season under the direction of head coach Sidney Lowe. Most of the Wolfpack's damage came at home last season where they went 14-6.

Four starters return from last season for NCSU. Brandon Costner was a Freshman All-American and All-ACC selection in 2007. Prior to this season, he was one of 50 players named to the Wooden Award Pre-Season Watch List. He led the Pack in scoring last season at 16.8 points and 7.3 rebounds per game. Gavin Grant, Ben McCauley and Courtney Fells also return as starters for N.C. State. All three averaged double-digits last season as Grant hit for 14.7 points per game, following by McCauley's 14.4 and Fells' 10.9.

NCSU added impact players to the lineup in the form of McDonald's All-American J.J. Hickson and Iowa State transfer Farnold Degand. The Wolfpack also received the news that freshman guard Javi Gonzalez, who was the Florida 6A State Player of the Year, would return to action in the opener after missing most of the preseasn with an injury.

N.C. State wrapped up the exhibition portion its schedule following a 94-57 win over Barton College and a 76-41 victory over UNC Pembroke. The Wolfpack shot over 50 percent from the field in both victories. Against Barton, the Pack shot 58.6 percent from the floor, while connecting on 56.6 percent vs. UNC Pembroke.

The Wolfpack placed five players in double figures in its exhibition opener against Barton College. Costner led the way with 22 points, while fellow starters Fells and Grant had 16 and 14 points, respectively. Hickson and Tracy Smith both had 11 points. Grant also led NCSU with seven rebounds, while Degan led the way with six assists.

N.C. State used a balanced attack in its second exhibition victory over UNC Pembroke. Seven different Wolfpack players scored at least eight points in the victory led by the 11 points of Hickson. Costner and Grant each had 10 points apiece in the win.

#### **IN THE SERIES**

N.C. State leads the all-time series with the Tribe at 22-5. The Wolfpack has won the last 10 games against W&M, including the last meeting, 80-64, on Jan. 11, 1995.

Overall Series: N.C. State leads, 22-5 (.815) In Williamsburg: 2-6 In Raleigh: 3-15 Neutral Sites: 0-1

1931-32 1936-37	A A		L L	19-23 21-49
1936-37 1938-39	H A	W	L	20-58 32-28
1939-40	Â	vv	L	29-36
1941-42	1-A		Ľ	53-54
1944-45	A		L	37-58
1944-45	А	W		43-38
2/4/47	А		L	33-45
1947-48	1-N		L	52-73
2/5/49	[17] H		L	52-66
1/12/50	[9] A		L	58-72
2/7/50	[8] A	W		54-50
1/12/51	[7] A	14/	L	54-61
2/3/51 1/12/52	[8] H A	W	L	88-78 46-82
2/5/52	Ĥ	W	L	70-61
1/13/53	[8] H	vv	L	58-62
2/7/53	[15] A		Ľ	71-101
2/2/54	A		Ē	70-80
2/13/54	[19] A		L	48-65
12/1/54	Ή		L L	97-111
2/9/55	[7] H		L	99-126
1/21/56	[3] A		L	71-90
12/13/67	A		L	73-88
12/1/69	H		L	84-93
1/11/95	A	_	L	64-80
1-Southern	Conferen	ce Tourna	amen	nt

Southern Conference Tournament

## MEDIA INFORMATION

WILLIAM AND MARY SPORTS INFORMATION Kris Sears, Assoc. Director (MBB Contact) Office: (757) 221-3368 Cell: (765) 860-1205 E-mail: kasear@wm.edu Fax: (757) 221-3412 Website: www.TribeAthletics.com

#### CAA TELEPHONIC PRESS CONFERENCES

Members of the media are invited to participate in the CAA weekly telephonic press conference series. The first call will occur on January 8 and run each Tuesday morning through March 4. CAA coaches will be available to answer questions beginning at 10:00 a.m. The phone number to take part in the call is 866-809-6768. Members of the media should contact Rob Washburn (804-754-1616 x19) at the CAA office with any questions. Comments from the call will also be available on the web at www.caasports. com on Tuesday afternoons.

10:00 am	( )
10:10 am	( , ,
10:20 am	Anthony Grant (VCU)
10:30 am	Blaine Taylor (Old Dominion)
10:40 am	Tony Shaver (W&M)
10:50 am	Benny Moss (UNCW)
11:00 am	Dean Keener (James Madison)
11:10 am	
11:20 am	Pat Kennedy (Towson)
11:30 am	Monte' Ross (Delaware)
11:40 am	Bruiser Flint (Drexel)
11:50 am	Rod Barnes (Georgia State)
Noon	Selected CAA Women's Coaches

#### WILLIAM AND MARY RADIO NETWORK

Teaming up once again to call all the action of Tribe basketball over the airwaves will be Jay Colley, Charlie Woollum and Bill Mc-Donald.

The flagship stations for the radio network are WYTD, 92.3 FM, and WBACH, 107.9 FM. W&M games can be heard on all of the following stations:

WYTD (92.3 FM)	Williamsburg
WBACH (107.9 FM)	Williamsburg
WCLM (1450 AM)	Richmond
WBRG (1050 AM)	Lynchburg

Tribe basketball games can also be heard live via the Internet. Go to the W&M website: www.TribeAthletics.com and click on the "Live Audio" link for more information.

#### **ON THE INTERNET**

For complete coverage of all 23 of William and Mary's teams on the Internet, go to www.TribeAthletics.com. The official site of Tribe athletics features the most recent press releases, statistics and schedule information, as well as the latest basketball game notes and season updates.

#### VIA CELL PHONE

Fans can have final scores for all W&M sports sent as a text message to a cell phone. "eS-CORES" is a free service available from Stretch Internet, the Tribe's Internet broadcast partner. To sign up for this service, go to the W&M web site: www.TribeAthletics. com and click on the "eSCORES" link at the top of the page.



SERIES HISTORY ...... N.C. State leads, 22-5 LAST MEETING...... NCSU won, 80-64 (1/11/95)

Overall Stats	<b>W&amp;M</b>	NCSU
Points Per Game	53.0	71.7
Opp. Points Per Game	68.0	71.5
Scoring Differential	-15.0	+0.2
Field Goal Percentage	.357	.491
Opp. Field Goal Percentage	.500	.441
3-Point Percentage	.273	.357
Opp. 3-Point Percentage	.346	.366
Free Throw Percentage	.571	.728
Opp. Free Throw Percentag	e.647	.683
Rebounds Per Game	30.0	32.1
Off. Rebounds Per Game	9.0	8.2
Def. Rebounds Per Game	21.0	23.9
Opp. Rebounds Per Game	35.0	33.6
Opp. Off. Reb. Per Game	7.0	12.3
Opp. Def. Reb. Per Game	28.0	21.3
Rebound Differential	-5.0	-1.5
Assists Per Game	13.0	14.5
Opp. Assists Per Game	12.0	13.5
Turnovers per game	11.0	14.9
Opp. Turnovers per game	14.0	12.2
Blocks Per Game	1.0	3.4
Opp. Blocks Per Game	4.0	2.8
Steals Per Game	5.0	5.3
Opp. Steals Per Game	7.0	7.6
CONFERENCE STATS	<b>W&amp;M</b>	NCSU
Points Per Game	63.3	67.5
Opp. Points Per Game	65.6	74.4
Scoring Differential	-2.3	-6.9
Points Per Game	63.3	67.5
Opp. Points Per Game	65.6	74.4
Points Per Game Opp. Points Per Game Scoring Differential Field Goal Percentage Opp. Field Goal Percentage 3-Point Percentage	63.3 65.6 -2.3 .431 .446 .324 .348 .725	67.5 74.4 -6.9 .468 .462 .370
Points Per Game	63.3	67.5
Opp. Points Per Game	65.6	74.4
Scoring Differential	-2.3	-6.9
Field Goal Percentage	.431	.468
Opp. Field Goal Percentage	.446	.462
3-Point Percentage	.324	.370
Opp. 3-Point Percentage	.348	.375
Free Throw Percentage	.725	.739
Points Per Game	63.3	67.5
Opp. Points Per Game	65.6	74.4
Scoring Differential	-2.3	-6.9
Field Goal Percentage	.431	.468
Opp. Field Goal Percentage	.446	.462
3-Point Percentage	.324	.370
Opp. 3-Point Percentage	.348	.375
Opp. Free Throw Percentage	.725	.739
Opp. Free Throw Percentage	e.707	.669
Rebounds Per Game	30.8	29.5
Off. Rebounds Per Game	9.1	7.8
Def. Rebounds Per Game	21.7	21.7
Opp. Reb. Per Game	31.6	35.9
Opp. Off. Reb. Per Game	9.5	14.1
Opp. Off. Reb. Per Game	22.1	21.8
Points Per Game Opp. Points Per Game Scoring Differential Field Goal Percentage Opp. Field Goal Percentage 3-Point Percentage Opp. 3-Point Percentage Opp. 3-Point Percentage Opp. Free Throw Percentag Rebounds Per Game Off. Rebounds Per Game Opf. Reb. Per Game Opp. Off. Reb. Per Game Opp. Off. Reb. Per Game Rebound Differential Assists Per Game	63.3 65.6 -2.3 .431 .446 .324 .324 .324 .725 e.707 30.8 9.1 21.7 31.6 9.5 22.1 -0.8 13.0	67.5 74.4 -6.9 .468 .462 .370 .375 .739 .669 29.5 7.8 21.7 35.9 14.1 21.8 -6.4 13.6
Points Per Game Opp. Points Per Game Scoring Differential Field Goal Percentage Opp. Field Goal Percentage 3-Point Percentage Opp. 3-Point Percentage Opp. 3-Point Percentage Opp. Free Throw Percentage Opp. Free Throw Percentag Rebounds Per Game Off. Rebounds Per Game Opp. Reb. Per Game Opp. Off. Reb. Per Game Opp. Off. Reb. Per Game Rebound Differential Assists Per Game Opp. Assists Per Game	63.3 65.6 -2.3 .431 .446 .324 .348 .725 e.707 30.8 9.1 21.7 31.6 9.5 22.1 -0.8 13.0 13.4 12.7 11.8 1.5	67.5 74.4 -6.9 .468 .462 .370 .375 .739 .669 29.5 7.8 21.7 35.9 14.1 21.8 -6.4 13.6 14.2 15.1

N.C. State's overall stats and both conference stats are from the 2006-07 season

#### GEORGETOWN RECAP

The Tribe showed it has the ability to compete with the top teams in the country despite falling to No. 5 Georgetown, 68-53. The final margin was not indicative of how tight the contest really was, as the College led for a good portion of the first half and trailed by only two with fewer than 10 minutes remaining.

Senior Laimis Kisielius led the way for the Tribe with 16 points, all in the first half. Sophomore guard David Schneider turned in another impressive all-around game with 14 points to go along with team-highs in rebounds (7), assists (4) and steals (2). He also connected on 4-of-8 from 3-point range. Senior guard Nathan Mann equaled Schneider for team-high rebounding honors with seven, while adding eight points.

The Tribe jumped on top early, scoring the opening five points of the contest. Kisielius knocked down a jumper in the lane, before Mann pulled down an offensive rebound and found Schneider for an open 3-point field goal. The Hoyas answered with a quick seven-point spurt of their own, including the final four tallies on free throws.

With the game tied at 10, the Hoyas connected on back-to-back treys from DaJuan Summers and Jon Wallace to take its largest advantage of the opening half at 16-10. W&M would answer a short time later with an 11-2 run to garner a four-point cushion, 24-20, with 9:55 remaining.

Z

Ģ

STAT|

mi

Z

<u>IOV</u>

5

N

Õ

2

RALEI

GH,

Z

Ģ

PN

Georgetown responded once again with five straight points to capture the lead, 25-24, following a conventional 3-point play from Roy Hibbert. A Chris Darnell lay-up gave W&M a 28-27 cushion with five minutes remaining in the opening half. The Hoyas grabbed the momentum heading into the locker room as they scored eight of the final 10 points of the opening half. A Wallace 3-pointer with 26 seconds remaining capped the first-half scoring as GU went to the locker room with a 35-30 advantage.

Less than a minute into the second half, the Hoyas pushed the ball to Hibbert in the post and the Preseason All-American gave Georgetown its largest lead to that point at seven. W&M would not go quietly though as the College responded with five straight points all from Mann to cut the deficit to 37-35.

After the GU lead reach six following a Hibbert bucket, the College again pulled to within a single possession, following an athletic play from Danny Sumner. The sophomore wing's tip-in cut the GU lead to 45-42 with 12:31 remaining. The College had four possessions trailing by three points, but could not score the game-tying hoop.

Mann and Schneider both had 3-point attempts over the stretch, but the chances came up short. Schneider would drill his fourth 3-pointer with 9:48 remaining to cut the GU lead to 47-45, but the Hoyas answered with their All-America center. Hibbert scored on back-to-back possessions to push the lead back to six. The College could get no closer than five the rest of the way as Georgetown went on a 17-4 run over a five-minute stretch to put the game out of reach.

#### **TOUGH START**

W&M will find the opening portion of its 2007-08 schedule a little difficult. Not only does the Tribe open with back-to-back top-25 teams, but six of its first seven games will come on the road.

After opening the regular season at No. 5/5 Georgetown, the Tribe travels to its second straight top-25 foe in No. 21/22 N.C. State on Nov. 15. W&M will then face Wagner in Staten Island on Nov. 20, before it opens the home portion of its slate on Sunday, Nov. 25, against Houston Baptist. The Tribe will then travel to Richmond on Nov. 28, VCU on Dec. 5 and North Florida on Dec. 7, before a two-week break for final exams at the College.

The six road games in the opening seven contests start is the toughest stretch since the 2001-02 season. During that campaign, the College played nine of its first 10 games away from Williamsburg. Of those nine games, seven were road games and another two were played at neutral sites as part of tournaments.

#### **TOUGH START PART TWO**

With the Tribe's back-to-back games to open the year against No. 5/5 Georgetown and No. 21/22 N.C. State, it will mark the sixth time in school history that the Tribe will play back-to-back games against nationally ranked opponents. It will be the first time in over 20 years as the College last played back-to-back top-25 teams during the 1983-84 season. During that campaign, the College traveled to No. 5 Maryland on Jan. 7 and No. 12 Wake Forest on Jan. 11. W&M also played back-to-back ranked foes during the 1971-72, 1956-57, 1954-55 and 1953-54 seasons.



#### **PROTECTING THE LEATHER**

In the Tribe's season-opening loss at No. 5 Georgetown, the College took care of the basketball, while doing a good job of finding the open man. Despite playing an athletic BIG EAST team in the Hoyas, the College only turned the ball 11 times in the game and just four times in the second half. The turnover total was three less than the Tribe averaged last season. Compared to its 11 turnovers, the College dished out 13 assists on 20 field goals.

#### **BOMBS AWAY**

Last season, the College set school records for 3-point field goals made and attempted. Those records might not stand long if the Tribe's opening game is any indication. W&M finished with nine 3-point field goals made on 33 attempts from deep against the No. 5ranked Hoyas. Last season, W&M connected on eight or more field goals on 12 occasions and nine or more five times. The 33 3-point field goals attempted were the most for a Tribe team since hoisting up 34 against Radford on Nov. 24, 2003.

#### **CHASING 400**

W&M head coach Tony Shaver is in his 22nd season patrolling the sidelines in college basketball. Prior to his stint at W&M, Shaver spent 17 seasons as the head man at Hampden-Sydney College in Virginia. Shaver currently has 396 career wins between W&M and Hampden-Sydney, needing only four wins to join the 400-win club.

#### **I,000 WITHIN REACH**

Both Tribe seniors Laimis Kisielius and Nathan Mann are within reach of the 1,000point club. The duo could become the 29th and 30th members of the exclusive club in the 103-year history of Tribe basketball. Kisielius currently has 787 career points, needing only 213, while Mann has 726 career points and needs 274. Those numbers equate to Kisielius needing to average 7.6 points per game over the rest of the regular season to reach 1,000 points and Mann needing a 9.8 points per contest scoring average.

If the Tribe duo reaches the milestone this season, they would become only the third pair in history to score their 1,000th career points in the same season. Matt Courage and John Lowenhaupt both scored their 1,000th career points in 1997, while Matt Verkey and Carl Parker reached the mark in 1996. Kisielius and Mann would be the first to do it in the same season after spending their entire careers together at the College. Two other duos, Bev Vaughan and Jeff Cohen (1958-61) as well as Kevin Richardson and Keith Cieplicki (1982-85), played their entire careers together, but scored their 1,000th career points in seperate seasons.

#### **MANN ON THE MARK**

Senior guard Nathan Mann moved up the Tribe's all-time career 3-pointers made list with a pair against Georgetown. The pair of trifectas pushed Mann's career total to 144, moving him into a tie for fourth on the career list with former All-CAA player Adam Hess, who is currently playing professionally over in France. Mann needs six more 3-point field goals to tie Greg Burzell for third on the all-time list.

Mann also ranks among the top-10 in W&M history in career 3-pointers attempted, made per game and percentage. He currently sits fourth on the career 3-point field goals attempted list. He has connected on 144-of-432 from deep for a percentage of 33.3 over his career. That number ranks 10th on the Tribe career 3-point field goal percentage list. On average, Mann has knocked down 1.64 treys per game, which ranks seventh in the program's annals.

## **BIG TIME OPPONENT, BIG TIME PLAYER**

After earning CAA All-Rookie Team honors last season, sophomore David Schneider needs little reason to get up for a game, but a quick look at the stats would show that that a major conference opponent brings out the best in him. In the season opener at Kansas State last season, Schneider flirted with a triple-double on his way to team-high honors in points (18), rebounds (9), assists (7) and steals (4) in 38 minutes of action. The Phoenix, Ariz., native put up similar numbers in his 2007-08 season debut against No. 5 Georgetown. In 38 minutes of action, Schneider scored 14 points, while finishing with team-best honors in rebounds (7), assists (4), steals (2) and 3-point field goals made (4).

#### **TRIBE TRENDS**

	NDJ	•
<b>В</b> ү <b>М</b> онтн	06-07	Shaver Era
In November In December In January In February In March	0-1 0-0 0-0 0-0 0-0	9-10 11-11 10-31 8-22 1-4
RECORD IN Decided by 5 pts or less Decided by 5-10 pts Decided by 11 or more pts At night (After 6 p.m.) During the day Decided in OT Televised	0-0 0-0 0-1 0-0 0-1 0-0 0-0	9-15 14-32 21-44 32-51 5-24 2-4 1-11
Scoring Less than 60 points 60-69 points 70-79 points 80-89 points 90-99 points 100 or more points	0-1 0-0 0-0 0-0 0-0 0-0	3-34 10-29 8-12 12-2 5-1 0-0
ALLOWING Less than 60 points 60-69 points 70-79 points 80-89 points 90-99 points 100 or more points	0-0 0-1 0-0 0-0 0-0 0-0	15-6 14-19 8-28 1-16 0-7 0-2
RECORD WHEN Leading at the half Trailing at the half Tied at the half Lead with 5 min. left Trailing with 5 min. left Tied with 5 min. left Three in double digits Four in double digits Five in double digits	0-0 0-1 0-0 0-1 0-0 0-0 0-0 0-0	28-11 8-63 1-3 35-8 2-69 1-1 14-24 11-8 3-0
SHOOTING FROM THE FIELD 50 percent or better between 40 and 50% Less than 40% Opp. shooting 50% Opp. shoots 40-50% Opp. shoots less than 40% Better than opponent Worse than opponent Hits 8 or more 3-pt. FGs More 3-pt. FG than opp. Shoots 50% from 3-pt. FGs	0-0 0-1 0-1 0-0 0-0 0-1 0-1 0-1 0-0	15-0 19-39 4-39 1-37 20-30 17-11 34-9 3-65 14-14 17-18 6-4
SHOOTING FROM THE FREE THRO Makes More Than Opp. Makes Less than Opp. Shoots 70% or better Opp. Shoots 70% or better	ож <b>L</b> іме. 0-0 0-1 0-0 0-0	 32-28 5-45 21-36 11-39
<b>REBOUNDING</b> Outrebounding opp. Outrebounded by opp. Wins Offensive glass Loses Offensive glass Wins Defensive glass Loses Defensive glass	0-0 0-1 0-0 0-0 0-0 0-1	27-30 8-42 16-45 20-32 35-25 3-44
<b>TURNOVERS</b> Fewer Turnovers than opp. More Turnovers than opp. 10 or fewer turnovers more than 10 turnovers	0-1 0-0 0-0 0-1	17-20 18-52 3-5 35-73



**N.C. STATE** 

**NOV. 15** 

2007

RALEI

**IGH**,

Z

0

PM

5

## SCORING BREAKDOWN

CLASS	<b>Р</b> тs	Рст.
Freshmen	0	0.0
Sophomore	16	30.2
Junior	10	18.9
Senior	27	50.9
Starters Bench	<b>Ртз</b> 43 10	<b>Р</b> ст. 71.1 18.9
Points in the Paint	<b>Р</b> тs	<b>APG</b>
W&M	14	14.0
Opponents	20	20.0
Points off Turnovers	<b>Рт</b> з	<b>APG</b>
W&M	8	8.0
Opponents	10	10.0
<b>Венсн Scoring</b>	<b>Рт</b>	<b>APG</b>
W&M	10	10.0
Opponents	2	2.0
FT% Last 5 minutes + OT	<b>FTM-A</b>	<b>Рст.</b>
W&M	0-0	.000
Opponents	3-5	.600
FG% Last 5 minutes + OT	<b>FGM-A</b>	<b>Рст.</b>
W&M	3-8	.375
Opponents	5-8	.625
<b>3FG% Last 5 minutes + OT</b>	<b>3FGM-A</b>	<b>Р</b> ст.
W&M	1-5	.200
Opponents	2-3	.667

LEADING SCORERS

1 - Laimis Kisielius (16 at Georgetown)

#### LEADING REBOUNDERS

1 - Nathan Mann (7 at Georgetown), David Schneider (7 at Georgetown)

LEADING ASSISTS

1 - David Schneider (4 at Georgetown)

#### **NO ANSWERS**

The Tribe led 2007 Final Four participant and No. 5-ranked Georgetown for long stretches in the opening half and by as many as five. W&M's success in the opening half can be directly attributed to the play of senior Laimis Kisielius. The Hoyas had no answers for the Vilnius, Lithuania native as he tallied all 16 of his points in the opening 20 minutes of the game. He connected on 6-of-8 from the field, displaying a plethora of offensive moves. He also connected on 3-of-4 from the charity stripe in the opening 20 minutes.

## **GUARDS CRASHING THE BOARDS**

W&M stayed close on the boards with a much taller Georgetown team, due in large part to the successful rebounding of the Tribe's guards. Sophomore guard David Schneider and senior Nathan Mann both led the Tribe with seven rebounds apiece.

The success of W&M guards on the boards is nothing new to the program. Last season, the Tribe's backcourt was a significant reason for the Tribe's success in the rebounding department. The College outrebounded 16 opponents in 2006-07. On 25 occasions and in 20 of the Tribe's 30 games last season, a guard led the Tribe in rebounding. In fact, all three of the College's starting guards averaged over 3.4 rebounds per contest. In total, the Tribe received over 15 rebounds a game from the guard position.

#### **RETURNING EXPERIENCE**

W&M head coach Tony Shaver has boasted about the experience and depth the Tribe returns from a season ago. The College returns four starters and 11 letterwinners from last year's milestone campaign.

Senior co-captains Laimis Kieslius and Nathan Mann are three-year returning starters, while nine different players on the W&M roster have earned starting nods at some point in their College career. It total, the Tribe's returning roster has 493 career games played and 192 career starts. Six returning players have played in nearly 50 games for the College over their careers, while seven return after averaging 10-plus minutes per game last season.

#### PLAYING FINAL FOUR COMPETITION

For the second straight season and the 19th time overall, the W&M men's basketball team faced a NCAA Final Four opponent from the previous season in No. 5/5 Georgetown. The Hoyas advanced to their fifth Final Four last season, before falling in the semi-finals to Ohio State.

Last season, the Tribe defeated 2006 Final Four participant George Mason, 67-63, on Jan.3, marking the fifth time in school history that the College defeated a Final Four participant from the previous season. The Tribe also accomplished the feat with wins over N.C. State during the 1950-51 season, West Virginia during the 1959-60 season, North Carolina during the 1977-78 season and Virginia during the 1984-85 campaign.

The victory for the 2006-07 version of the Tribe was the first to pull the trick on the road. The previous four wins all came in contests considered home games, while W&M downed the Patriots in Fairfax, Va. The win over George Mason was also the first over a Final Four participant since the NCAA Tournament field expanded to 64. The 1984 NCAA Tournament was the final event with a 48-team field. The Tribe's victories over N.C. State in 1951 and West Virginia in 1960 were both played in Norfolk, Va., but both were considered home games.

The College played Duke on four occasions (1986-87, 1988-89, 1989-90, 1991-92 and 1999-2000) and North Carolina on three occasions (1957-58, 1977-78 and 1981-82) following Final Four trips for the schools. W&M also played West Virginia on three occasions during the 1959-60 season after the Mountaineers went to the 1959 Final Four. The Tribe has battled Jacksonville in 1970-71, Providence in 1973-74 and Maryland in 2001-02 following Final Four trips for those programs.

#### SMITH GOES INTERNATIONAL WITH PANAMA

Junior forward Alex Smith spent the summer competing with the Panamanian Senior National Team. He played with the squad at the FIBA Americas Championship in Las Vegas, Nev., Aug. 22-Sept. 2 as well as at the Pan-American Games, June 29-July 1.

At the FIBA Americas Championship, Smith averaged 2.5 points and 1.3 rebounds per game, coming off the Panamanian bench. In a loss to Puerto Rico, Smith notched his best statistical game with five points and three rebounds in 20 minutes of action. He also added three points, two rebounds and a steal in Panama's lone victory of the champion-ship against Mexico on Aug. 24.



At the Pan-American Games, Smith played in four games, including one start, and averaged 4.3 points and 1.2 rebounds per game, while shooting 75 percent from the floor. He turned in his best game of the tournament against the U.S. in the fifth-place game, scoring seven points and pulling down two rebounds. Georgetown's Roy Hibbertt was a member of that U.S. Team at the Pan-American Games. Smith also competed in a third tournament with Panama over the summer in Chile. He averaged 7.3 points and 3.0 rebounds in 26.3 minutes of action over the three-game Chile Top 4 Tournament.

#### **TRIBE ON TV**

W&M will once again have a number of games televised as part of the Colonial Athletic Association's (CAA) television package for the 2007-08 season. W&M will have four games broadcast as part of the league's most comprehensive TV package in the 23-year history of the conference.

The Tribe will have a trio of games broadcast on Comcast SportsNet Mid-Atlantic and a game televised on the Mid-Atlantic Sports Network. Three of the Tribe's four TV games will be on the road and one will come in the friendly confines of Kaplan Arena in Williamsburg. The Tribe's contest at Old Dominion on Jan. 5, slated for an 8 p.m. tipoff, will be televised on CSN-MA. The network will also broadcast both W&M games against Towson on Jan. 19 and Feb. 16. The Jan. 19 contest is slated for a 4 p.m. tip in Williamsburg, while the Feb. 16 match up in Towson, Md., will start at 2 p.m. The Tribe's final regular season road contest at George Mason on Feb. 27 will also be a part of the television package. MASN will show the game, which is set to begin at 9 p.m.

The 80-game CAA men's basketball composite broadcast slate features 38 appearances on the various ESPN platforms, including four regular-season games and the CAA Championship on ESPN/ESPN2, 14 games on ESPNU and six syndicated games on ESPN Regional Television. The largest-ever Comcast syndicated package features more than 30 games syndicated on the Comcast family of Networks (Comcast SportsNets, SportsNet New York, CSS, CN8), allowing consistent exposure in many of the nation's largest media markets.

#### **O'REILLY ESPNU BRACKETBUSTERS**

For the second straight season, the Tribe will take part in O'Reilly ESPNU BracketBusters. All 12 CAA teams will compete in the sixth-annual event. After serving as a road team in 2007, the Tribe will host a game during the 2008 two-day event, Feb. 22-23. BracketBusters will feature 14 nationally televised contests on ESPN2, ESPNU, ESPN Classic and ESPN360.com.

A pool of 100 teams from 16 different conferences will participate in the 2008 BracketBusters. The field includes teams with 74 appearances in the last five NCAA Tournaments, including a team in the Final Four and seven Sweet Sixteen squads. This year's coverage will feature the addition of a game on ESPN Classic. For the third straight year, ESPNU, the 24-hour college sports network, will televise five BracketBusters games while ESPN360.com, ESPN's customized broadband service, will offer two. ESPN2 will televise six contests. ESPN360.com will also simulcast ESPN2's six telecasts. The Bracket-Busters matchups will be announced Feb. 4, while game time and network assignments will be announced Feb. 11.

The 100-team field will feature 12 teams from the CAA and the Mid-American Conference; 11 from the Ohio Valley Conference; 10 from the Missouri Valley, Horizon League and Metro Atlantic Athletic; nine from the Western Athletic Conference and Big West; four from the America East and Southern; two from the Patriot, Big Sky and Big South; one from the West Coast, Summit League and Atlantic Sun.

#### **EXPERIENCE BEYOND HIS YEARS**

Sophomore David Schneider faced a gauntlet of experienced point guards during his rookie season with the Tribe in 2006-07. The Phoenix, Ariz., native demonstrated maturity beyond his years during his first season in the Green and Gold, helping the College to its best season in nearly a decade. Schneider had the fewest turnovers of any primary point guard in the CAA. He only turned the ball over 48 times while averaging over 30 minutes per game. Schneider averaged only one turnover per 16:22 minutes played.

Schneider ranked 11th in the CAA in assists to turnover ratio. That number ranked second among the league's rookies. On 12 occasions, Schneider has turned the ball over one or few times, while dishing out five or more assists on five occasions. He led the Tribe in assists per game at 2.7.

#### **GENERAL INFO**

	The College of Wi	
LOCATION FOUNDED 16	93 (2nd oldest col	msburg, Va.
		• •
		5,500
		Tribe
Colors	Green, Go	ld and Silver
ARENA (CAPAC	іт <b>ү)</b> К	aplan Arena
at	William and Mary	
AFFILIATION	NČ	AA Division I
CONFERENCE	Colonial Athletic	Association
PRESIDENT	Ge	ne R. Nichol
Alma Mater		State, 1973
CHANCELLOR	Sandra Da	ay O'Connor
Alma Mater	Sta	anford, 1950
DIRECTOR OF A		Ferry Driscoll
Alma Mater	Boston C	ollege, 1969
SR. Assoc. Al	D/SWA Barl	bara Blosser
Alma Mater	Ohio	State, 1975
TICKET OFFICE	Рноме (75	7) 221-3340

## **MEN'S HOOPS INFO**

HEAD COACH	Tony Shaver
Alma Mater	North Carolina, 1976
RECORD AT W&M	38-78 (Fifrth Season)
CAREER RECORD	396-199 (22nd Season)
ASSISTANT COACHES	
Dee Vick (	Hampden-Sydney, 1994)
Antwon Jackson	(Pikeville College, 1993)
Ben Wilkins (No	orth Carolina State, 2001)
DIRECTOR OF BASKE	TBALL OPERATIONS
Jamie Smi	th (North Carolina, 2006)
2006-07 Record	15-15
CONFERENCE RECOR	<b>D/FINISH</b> 8-10/T7th
CAA TOURNAMENT	<b>R</b> ECORD 0-1 (.000)
STARTERS RETURNIN	g <b>/L</b> osт 4/1
LETTERWINNERS RET	URNING/LOST 11/2
FIRST YEAR OF BASH	етваll 1905-06
ALL-TIME RECORD	1047-1205 (.465)

## W&M INDIVIDUAL SUPERLATIVES

	07-08	CAREER	
DOUBLE-DIGIT SCORING GAN	IES		
Laimis Kisielius	1	39	
Nathan Mann	0	33	
David Schneider	1	10	
Peter Stein	0	7	
Alex Smith	0	6	
Kyle Carrabine	0	1	
Danny Sumner	Ō	1	
Marcus Barnett	Ō	Ó	
Chris Darnell	Ō	Ō	
Steven Hess	Ō	0	
Chris Stratton	Õ	0	
	U U	Ū	
20-POINT GAMES			
Laimis Kisielius	0	4	
Nathan Mann	Õ	4	
	U U	•	
10-REBOUND GAMES			
None			
5-Assist Games			
David Schneider	0	5	
Nathan Mann	Õ	5	
Laimis Kisielius	0	4	
	5	-7	
DOUBLE-DOUBLES			
None			

b



Z

Ð

STATE

Z

<u>N</u>

명

N

2007

RALE

GH,

Z

Ģ

PM

## W&M OPPONENT RATINGS

	COLLEGE	SAGARIN
Теам	RPI.com	RATINGS
William & Mary	247	187
Georgetown	161	15
N.C. State	247	38
Wagner	8	199
Houston Baptist	-	-
Richmond	147	269
VCU	161	84
North Florida	151	335
VMI	238	327
Montreat	-	-
Hampton	19	141
Fairfield	161	245
Delaware	247	256
Old Dominion	132	85
James Madison	47	190
Georgia State	64	274
Northeastern	247	135
Towson	3	149
Drexel	19	69
UNC Wilmington	161	119
Hofstra	64	124
George Mason	34	75
<b>5</b>	-	-
	POMERY	07-08
Теам	RATING	Record
William & Mary	219	0-1
Georgetown	77	1-0
N.C. State	296	0-0
Wagner	114	1-0
Houston Baptist	-	1-4
Richmond	283	2-2
VCU	54	1-0
North Florida	275	0-2
VMI	243	0-2
Montreat	-	1-2

Hampton 58 Fairfield 218 Delaware 192 Old Dominion 74 James Madison 57 205 Georgia State Northeastern 193 Towson 1 Drexel 25 **UNC** Wilmington 124 Hofstra 244 George Mason 121

1-1

0-2

0-1

1\_0

1-0

0-1

0-1

1-0

2-0

1-0

0-1

2-0

\* as of Nov. 14

#### Player

2	
<ol> <li>David Schneider, W&amp;M</li> </ol>	48 (26)
2. Drew Williamson, ODU	54 (33)
3. Adrian Martinez, NU	54 (31)
4. Ron Larris, GSU	59 (31)
5. Carlos Rivera, Hofstra	67 (32)
6. Eric Maynor, VCU	73 (35)
7. C. C. Williams, Towson	77 (32)

#### **REACHING NEW HEIGHTS**

**Turnovers (Games)** 

The 2006-07 version of William and Mary basketball joined some elite company in the school's annals. With its 60-47 win over Drexel on Feb. 14, the Tribe became only the fifth team in W&M men's basketball history to win 15 games against Division I opponents. The 2006-07 squad joined the 1950-51, 1982-83, 1984-85 and 1997-98 teams in winning 15 Division I games. Only the 1997-98 team (20) and the 1982-83 team (16) have posted more than 15 wins over Division I opponents in a season.

The 15 wins also marked only the second time in the last 20 years that the College collected 15 victories in a season. The Tribe is one of only 21 teams in school history to win 15 games in a season (both Division I and other opponents).

The victory over Drexel was monumental in another way as well. The Dragons entered the game ranked No. 53 in the RPI according to CollegeRPI.com. It marked the highest rated opponent the Tribe had defeated since downing Richmond in 2001 when the Spiders were No. 43 in the RPI.

## MAKING SOME HISTORY

The 2006-07 season provided some memorable moments for the W&M men's basketball program. Here is a look at some of the winning accomplishments from last season:

- The College tallied its most victories in a season since the 1997-98 campaign when it won its 15th game of the year vs. Drexel on Feb. 14.

- W&M's 60-47 victory over Drexel on Feb. 14 marked the first time that the Tribe has defeated the Dragons since Drexel joined the CAA in 2001-02.

- On Feb. 10, W&M recorded its first win in Trask Coliseum since the 1993-94 season, defeating UNCW, 61-55.

- The Tribe was one of only 21 teams in school history to win 15 or more games (Division I or other) in a season and one of only five teams to win 15 or more Division I games.

- W&M jumped out to a 10-4 start to the season, the best start for the College since going 11-3 during the 1997-98 season.

- It marked the 12th occasion in W&M basketball history that the Tribe started the season 10-4 or better. The 2006-07 team was only the fifth team since 1950 to start the season 10-4 or better.

- The College won seven straight contests from Dec. 8-Jan. 8. It marked only the 17th winning streak of seven or more games in W&M history. The streak also was only the sixth of seven or more games since the 1950-51 campaign.

- The 2006-07 team became only the fourth team to win seven or more in a row as the 1982-83 and 1997-98 team both did it twice.

- On Jan. 3, the Tribe tallied its first win in Fairfax, Va., over George Mason, 67-63, since the 1997-98 season. The Tribe also snapped George Mason's 14-game home conference winning streak that span nearly two years.

- W&M jumped out to only its fourth 3-1 start in the school's 22 years in the CAA. Only the 1994-95 (4-1) and 1997-98 (4-1) teams jumped out to better records in CAA play.



8

# 2007-08 W&M MEN'S BASKETBALL GAMES NOTES

- The College finished with eight CAA victories making it one of only three teams in W&M's 22-years as part of the CAA to win eight or more games.

#### **50 PERCENT EQUALS VICTORIES**

The Tribe has been flawless under head coach Tony Shaver when it hits on 50 percent or better from the floor. The Tribe tallied five contests of 50-percent or better from the field in 2006-07. Here is a look at the Tribe's 50-percent or better shooting from the field under Shaver:

<b>Date</b> 2/7/07	<b>Team</b> James Madison	<b>Result</b> W, 71-56
1/27/07	Georgia State	W, 81-65
12/28/06	Hampton	W, 72-67
12/22/06	UMBC	W, 70-58
11/20/06	Wagner	W, 77-53
2/4/06	Georgia State	W, 90-73
1/28/06	James Madison	W, 86-68
12/21/05	UNC Greensboro	W, 83-73
11/26/05	Campbell	W, 93-79
1/26/05	Towson	W, 83-65
12/1/04	Longwood	W, 90-60
1/28/04	at James Madison	W, 99-86
1/26/04	Old Dominion	W, 86-77
12/30/03	Campbell	W, 82-67
11/23/03	Liberty	W, 91-64

t	Percentage (FGM-FGA)
56	.540 (27-50)
65	.609 (28-46)
67	.512 (21-41)
58	.500 (21-42)
53	.500 (32-64)
73	.633 (31-49)
68	.518 (29-56)
73	.536 (30-56)
79	.589 (33-56)
65	.521 (25-48)
60	.500 (30-60)
86	.600 (33-55)
77	.545 (30-55)
67	.500 (29-58)
64	.540 (34-63)

# **STARTERS-BENCH COMPARISON**

#### N.C. STATE | NOV. 15, 2007 | RALEIGH, N.C. | 7 PM TOTAL POINTS BENCH **O**PPONENT POINTS-REBOUNDS STARTERS-BENCH STARTERS-BENCH at Georgetown 53-30 43-10 25-5 at N.C. State at Wagner Houston Baptist at Richmond at VCU at North Florida VMI Montreat at Hampton Fairfield Delaware at Old Dominion James Madison at Georgia State Northeastern Towson at Drexel Old Dominion at James Madison **UNC** Wilmington Hofstra at Northeastern at UNCW at Towson Drexel at George Mason VCU 1 – Philly Classic; 2 - Las Vegas Invitational; 3 TOTALS - Puerto Rico Tip-Off; 4 - Chicago Invitational

CAA

	С	AA	Overall			
	W-L	Pct.	W-L	Pct.		
Drexel	0-0	.000	2-0	1.000		
George Mason	0-0	.000	2-0	1.000		
James Madison	0-0	.000	1-0	1.000		
UNC Wilmington	0-0	.000	1-0	1.000		
Old Dominion	0-0	.000	1-0	1.000		
Towson	0-0	.000	1-0	1.000		
VCU	0-0	.000	1-0	1.000		
William and Mary	0-0	.000	0-1	.000		
Delaware	0-0	.000	0-1	.000		
Hofstra	0-0	.000	0-1	.000		
Georgia State	0-0	.000	0-1	.000		
Northeastern	0-0	.000	0-1	.000		

Nov. 9

George Mason 60, Vermont 53 Drexel 67, Penn 59 JMU 100, Siena 88 Towson 83, Loyola (Md.) 69 VCU 70, Md.-Eastern Shore 51

Nov. 10

Georgetown 68, W&M 53 Holy Cross 61 Hofstra 47 UNCW 98, Coll. of Charleston 91 (OT) UAB 86, Georgia State 63

Nov. 11

Illinois 63. Northeastern 55 ODU 64, S.C. State 54 Marist 79, Delaware 68 Drexel 86, Navy 70

Nov. 13 George Mason 56, Cleveland St. 47

Nov. 14 Drexel at Florida Gulf Coast Bucknell at Towson	7 PM 7 PM
Nov. 15 VCU vs. Houston <sup>3</sup> W&M at N.C. State Northeastern at Maryland	9 AM 7 PM 8 PM
<b>Nov. 16</b> Toledo at ODU VCU at Puerto Rico Tip-Off	7 PM
Nov. 17 Delaware at Rider Manhattan at Hofstra Dayton at George Mason JMU at Dartmouth Georgia State at Elon	3 PM 4 PM 7 PM 7 PM 7:30 PM
Nov. 18 ODU at Clemson UNCW at Illinois St. <sup>4</sup> VCU at Puerto Rico Tip-Off	2 PM 3:05 PM
<b>N</b> ov. <b>19</b> Northeastern at Boston Univ.	8 PM
Nov. 20 Georgia State at Florida State UNCW at Indiana <sup>4</sup> Iona at ODU <sup>2</sup> W&M at Wagner Towson at Samford Drexel at Virginia <sup>1</sup>	7 PM 7 PM 7 PM 7 PM 8 PM 8 PM



AT N.C. STATE | NOV. 15, 2007 | RALEIGH, N.C.

7 PN

g

#### NATIONAL POLLS

ESPN/USA TODAY COA	CHES PO	ou (11/12)	(07)
1. North Carolina	0-0	747 (14)	1
2. UCLA	1-0	744 (10)	2
3. Memphis	2-0	715 (6)	3
4. Kansas	2-0	680 (1)	4
5. Georgetown	1-0	636	5
7. Tennessee	1-0	606	7
8. Indiana	0-0	504	9
<ol><li>Washington State</li></ol>	1-0	502	10
10. Duke	1-0	428	11
11. Marquette	1-0	404	12
<ol><li>Michigan State</li></ol>	0-0	400	8
13. Oregon	2-0	398	13
14. Gonzaga	1-0	320	14
15. Texas A&M	1-0	289	14
16. Texas	0-0	269	16
17. Arizona	0-0	266	17
18. Arkansas	1-0	205	19
19. Pittsburgh	3-0	201	20
20. Stanford	3-0	191	21
21. Southern Illinois	0-0	155	23
22. N.C. State	0-0	127	24
23. Villanova	1-0	114	25
24. Kansas State	2-0	89	NR
25. Syracuse	0-0	69	NR

RECEIVING VOTES: Clemson 51, Davidson 41, Butler 40, Xavier 38, Wisconsin 36, Florida 26, Connecticut 26, Mississippi State 23, USC 17, Ohio State 15, Alabama 14, Brigham Young 14, Washington 14, Illinois 11, Virginia Commonwealth 6, Utah 6, Old Dominion 4, Saint Joseph's 4, Vanderbilt 3, Oklahoma 3, Notre Dame 3, George Mason 3, California 2, Virginia 2, San Diego State 1, Kentucky 1, Maryland 1, Mercer 1.

#### Associated Press Poll (11/12/07)

ASSOCIATED PRESS FULL	(11/12	101)	
<ol> <li>North Carolina</li> </ol>	0-0	1,737 (29	9) 1
2. UCLA	1-0	1,710 (24	l) 2
3. Memphis	2-0	1,686 (18	
4. Kansas	2-0	1,566	4
5. Georgetown	1-0	1,503 (1	) <b>5</b> 6
6. Louisville	0-0	1,394	6
<ol><li>Tennessee</li></ol>	1-0	1,386	7
8. Indiana	0-0	1,172	9
<ol><li>Washington State</li></ol>	1-0	1,142	10
10. Marquette	1-0	1,026	11
11 Oregon	2-0	1,003	12
12. Michigan State	0-0	976	8
13. Duke	1-0	917	13
14. Gonzaga	1-0	779	14
15. Texas Á&M	1-0	693	16
16. Texas	0-0	684	15
17. Arizona	0-0	581	17
18. Arkansas	1-0	558	19
19. Pittsburgh	3-0	413	22
20. Stanford	3-0	389	23
21. N.C. State	0-0	382	21
22. Kansas State	2-0	297	25
<ol><li>Southern Illinois</li></ol>	0-0	282	24
24. Villanova	1-0	190	NR
25. Butler	1-0	122	NR

**RECEVING VOTES:** Syracuse 118, Clemson 99, Xavier 95, Connecticut 56, Florida 56, Davidson 55, Ohio State 55, Mississippi State 51, **Virginia Commonwealth 25**, West Virginia 22, Wisconsin 21, Notre Dame 21, Virginia 18, Kentucky 16, Alabama 15, Vanderbilt 11, Brigham Young 10, Maryland 8, Missouri 8, Gardner-Webb 7, Nevada 6, Washington 6, Akron 5, Oklahoma 5, Providence 4, Mercer 4, USC 4, **George Mason 3**, Houston 2, San Diego State 2, Southern Miss 2, Illinois 1, Western Kentucky 1.

W&M Opponents in Bold Italics

#### **O**PPONENT at Georgetown at N.C. State at Wagner Houston Baptist at Richmond at VCU at North Florida VMI Montreat at Hampton Fairfield Delaware at Old Dominion James Madison at Georgia State Northeastern Towson at Drexel Old Dominion at James Madison **UNC** Wilmington Hofstra at Northeastern at UNCW at Towson Drexel at George Mason VCU

## **LEAD-DEFICIT COMPARISON**

LARGEST LEAD 5 (1st - 19:04) Largest Deficit 18 (2nd - 1:27) **Result** L, 53-68

# W&M VS. OPPONENTS

Below is a game-by-game breakdown of how W&M has fared against its opponents in the following categories: Free Throws, Bench Points, Points in the Paint, Second Chance Points and Fast Break Points. W&M stats shown first followed by opponents stats.

, , , , , ,	GAME at Georgetown at N.C. State at Wagner Houston Baptist at Richmond at VCU at North Florida VMI Montreat at Hampton Fairfield Delaware at Old Dominion James Madison at Georgia State Northeastern Towson at Drexel Old Dominion at James Madison UNC Wilmington Hofstra at Northeastern at UNCW at Towson Drexel at George Mason VCU Totals	FT 4-11	Велсн 10-2	PAINT 14-20	OFF TO 8-10	2nd Chance 10-8	<b>FB</b> 2-0



NUMERICAL

# 2007-08 W&M MEN'S BASKETBALL GAMES NOTES

<b>4E</b> en Hess Lazarescu d Schneider Sexton Smith Paul Skåra an Mann cus Barnett is Kisielius r Stein Carrabine ny Sumner s Darnell McCurdy * s Stratton	<b>Pos.</b> F G G G G G F G F F G F G	CL./EL. So./So. Fr./Fr. So./So. Fr./Fr. Jr./Jr. Fr./Fr. Sr./Sr. Sr./Sr. Jr./Jr. Sr./Sr. So./So.	HT. 6-10 6-4 6-3 6-3 6-5 6-1 6-2 6-2 6-8 6-9 6-7	<b>Wt.</b> 235 190 175 190 250 195 190 195 225 235	HOMETOWN/HIGH SCHOOL Charlotte, N.C./Gaston Day School Brossard, Quebec/Champlain St. Lambert Phoenix, Ariz./Brophy Prep Myrtle, Miss./West Union Greenville, S.C./Oak Hill Academy (Va.) Kolsås, Norway/The Norwegian College of Elite Sport Overland Park, Kan./St. Thomas Aquinas Hampton, Va./Phoebus Vilnius, Lithuania/Miller School (Va.) Houston, Texas/Westbury Christian
Lazarescu d Schneider Sexton Smith Paul Skåra an Mann cus Barnett is Kisielius r Stein Carrabine ny Sumner s Darnell McCurdy * s Stratton	G G F G G F F F F F	Fr./Fr. So./So. Fr./Fr. Jr./Jr. Fr./Fr. Sr./Sr. Sr./Sr. Jr./Jr. Sr./Sr. So./So.	6-4 6-3 6-5 6-1 6-2 6-2 6-8 6-9	190 175 190 250 195 190 195 225	Brossard, Quebec/Champlain St. Lambert Phoenix, Ariz./Brophy Prep Myrtle, Miss./West Union Greenville, S.C./Oak Hill Academy (Va.) Kolsås, Norway/The Norwegian College of Elite Sport Overland Park, Kan./St. Thomas Aquinas Hampton, Va./Phoebus Vilnius, Lithuania/Miller School (Va.)
d Schneider Sexton Smith Paul Skåra an Mann cus Barnett iis Kisielius r Stein Carrabine ny Sumner s Darnell McCurdy * s Stratton	G F G G F F F F F	So./So. Fr./Fr. Jr./Jr. Fr./Fr. Sr./Sr. Sr./Sr. Jr./Jr. Sr./Sr. So./So.	6-3 6-3 6-5 6-1 6-2 6-2 6-8 6-9	175 190 250 195 190 195 225	Phoenix, Ariz./Brophy Prep Myrtle, Miss./West Union Greenville, S.C./Oak Hill Academy (Va.) Kolsås, Norway/The Norwegian College of Elite Sport Overland Park, Kan./St. Thomas Aquinas Hampton, Va./Phoebus Vilnius, Lithuania/Miller School (Va.)
Sexton Smith Paul Skåra aan Mann cus Barnett iis Kisielius r Stein Carrabine ny Sumner s Darnell McCurdy * s Stratton	G F G G F F G F F F	Fr./Fr. Jr./Jr. Fr./Fr. Sr./Sr. Sr./Sr. Jr./Jr. Sr./Sr. So./So.	6-3 6-5 6-1 6-2 6-2 6-8 6-9	190 250 195 190 195 225	Myrtle, Miss./West Union Greenville, S.C./Oak Hill Academy (Va.) Kolsås, Norway/The Norwegian College of Elite Sport Overland Park, Kan./St. Thomas Aquinas Hampton, Va./Phoebus Vilnius, Lithuania/Miller School (Va.)
Smith Paul Skåra aan Mann cus Barnett iis Kisielius r Stein Carrabine ny Sumner s Darnell McCurdy * s Stratton	F G G F F G F F F	Jr./Jr. Fr./Fr. Sr./Sr. Sr./Sr. Jr./Jr. Sr./Sr. So./So.	6-5 6-1 6-2 6-2 6-8 6-9	250 195 190 195 225	Greenville, S.C./Oak Hill Academy (Va.) Kolsås, Norway/The Norwegian College of Elite Sport Overland Park, Kan./St. Thomas Aquinas Hampton, Va./Phoebus Vilnius, Lithuania/Miller School (Va.)
Paul Skåra han Mann cus Barnett his Kisielius r Stein Carrabine ny Sumner s Darnell McCurdy * s Stratton	G G F F G F F	Fr./Fr. Sr./Sr. Sr./Sr. Sr./Sr. Jr./Jr. Sr./Sr. So./So.	6-1 6-2 6-2 6-8 6-9	195 190 195 225	Kolsås, Norway/The Norwegian College of Elite Sport Overland Park, Kan./St. Thomas Aquinas Hampton, Va./Phoebus Vilnius, Lithuania/Miller School (Va.)
an Mann cus Barnett lis Kisielius r Stein Carrabine ny Sumner s Darnell McCurdy * s Stratton	G F F G F F	Sr./Sr. Sr./Sr. Sr./Sr. Jr./Jr. Sr./Sr. So./So.	6-2 6-2 6-8 6-9	190 195 225	Overland Park, Kan./St. Thomas Aquinas Hampton, Va./Phoebus Vilnius, Lithuania/Miller School (Va.)
cus Barnett nis Kisielius r Stein Carrabine ny Sumner s Darnell McCurdy * s Stratton	G F F G F F	Sr./Sr. Sr./Sr. Jr./Jr. Sr./Sr. So./So.	6-2 6-8 6-9	195 225	Hampton, Va./Phoebus Vilnius, Lithuania/Miller School (Va.)
iis Kisielius r Stein Carrabine ny Sumner s Darnell McCurdy * s Stratton	F F G F F	Sr./Sr. Jr./Jr. Sr./Sr. So./So.	6-8 6-9	225	Vilnius, Lithuania/Miller School (Va.)
r Stein Carrabine ny Sumner s Darnell McCurdy * s Stratton	F G F F	Jr./Jr. Sr./Sr. So./So.	6-9		
Carrabine ny Sumner s Darnell McCurdy * s Stratton	G F F	Sr./Sr. So./So.			
ny Sumner s Darnell McCurdy * s Stratton	F F	So./So.		210	Naperville, Ill./Neuqua Valley
s Darnell McCurdy * s Stratton	F	,	6-7	205	Fairfax, Va./Paul VI
McCurdy * s Stratton		Jr./Jr.	6-9	235	Stafford, Va./North Stafford
s Stratton	G	Jr./Jr.	6-1	186	Jersey City, N.J./St. Anthony/Arkansas
	F	Sr./Sr.	6-6	225	Burke, Va./Lake Braddock
cus Kitts	F	Fr./Fr.	6-9	210	Holly Springs, N.C./Middle Creek
ETICAL	Pos		Нт	W <sub>T</sub>	Hometown/High School
					Hampton, Va./Phoebus
					Naperville, Ill./Neuqua Valley
					Stafford, Va./North Stafford
en Hess	F	0 0			Charlotte, N.C./Gaston Day School
	F	,			Vilnius, Lithuania/Miller School (Va.)
					Holly Springs, N.C./Middle Creek
Lazarescu	G		6-4		Brossard, Quebec/Champlain St. Lambert
an Mann	G	Sr./Sr.	6-2	190	Overland Park, Kan./St. Thomas Aquinas
McCurdy *	G		6-1	186	Jersey City, N.J./St. Anthony/Arkansas
d Schneider	G	So./So.	6-3	175	Phoenix, Ariz./Brophy Prep
Sexton	G	Fr./Fr.	6-3	190	Myrtle, Miss./West Union
Paul Skåra	G	Fr./Fr.	6-1	195	Kolsås, Norway/The Norwegian College of Elite Sport
Smith	F	Jr./Jr.	6-5	250	Greenville, S.C./Oak Hill Academy (Va.)
a .	F	Jr./Jr.	6-9	235	Houston, Texas/Westbury Christian
r Stein					i louston, i chas/ westbury chilistian
r Stein s Stratton	F	Sr./Sr.	6-6	225	Burke, Va./Lake Braddock
	is Kisielius us Kitts Lazarescu an Mann McCurdy * d Schneider Sexton Paul Skåra	us Barnett G Carrabine G 5 Darnell F en Hess F is Kisielius F Lazarescu G an Mann G McCurdy * G d Schneider G Sexton G Paul Skåra G	us Barnett G Sr./Sr. Carrabine G Sr./Sr. 5 Darnell F Jr./Jr. en Hess F So./So. is Kisielius F Sr./Sr. us Kitts F Fr./Fr. Lazarescu G Fr./Fr. an Mann G Sr./Sr. McCurdy* G Jr./Jr. d Schneider G So./So. Sexton G Fr./Fr. Paul Skåra G Fr./Fr.	us BarnettGSr./Sr. $6-2$ CarrabineGSr./Sr. $6-7$ S DarnellFJr./Jr. $6-9$ en HessFSo./So. $6-10$ is KisieliusFSr./Sr. $6-8$ us KittsFFr./Fr. $6-9$ LazarescuGFr./Fr. $6-4$ an MannGSr./Sr. $6-2$ McCurdy *GJr./Jr. $6-1$ d SchneiderGSo./So. $6-3$ SextonGFr./Fr. $6-3$ Paul SkåraGFr./Fr. $6-1$	us Barnett       G       Sr./Sr. $6-2$ 195         Carrabine       G       Sr./Sr. $6-7$ 210         S Darnell       F       Jr./Jr. $6-9$ 235         sn Hess       F       So./So. $6-10$ 235         is Kisielius       F       Sr./Sr. $6-8$ 225         us Kitts       F       Fr./Fr. $6-9$ 210         Lazarescu       G       Fr./Fr. $6-4$ 190         an Mann       G       Sr./Sr. $6-2$ 190         McCurdy *       G       Jr./Jr. $6-1$ 186         d Schneider       G       So./So. $6-3$ 175         Sexton       G       Fr./Fr. $6-3$ 190         Paul Skåra       G       Fr./Fr. $6-1$ 195

Record at William and Mary Record overall

## **ASSISTANT COACHES**

Dee Vick (Hampden-Sydney, 1994) - Fifth Season Antwon Jackson (Pikeville College, 1993) - Third Season Ben Wilkins (North Carolina State, 2001) - Second Season

## **DIRECTOR OF BASKETBALL OPERATIONS**

Jamie Smith (North Carolina, 2006) - First Season

# **PRONUNCIATION GUIDE**

Kyle Carrabine	CARE – uh – byne
Laimis Kisielius	LIE - muss kiss - ILL - ee – us
Peter Stein	STYNE
Nils-Paul Skåra	Neals-Paul Su-car-a
Vali Lazarescu	Laz-ar-es-cue

396-199 (.665)/22nd season

## **ROSTER BREAKDOWN**

#### **BY CLASS**

FRESHMEN (4): Marcus Kitts, Vali Lazarescu, John Sexton, Nils-Paul Skåra

SOPHOMORES (3): Steven Hess, David Schneider, Danny Sumner JUNIORS (4): Chris Darnell, Sean McCurdy, Alex Smith, Peter Stein SENIORS (5): Marcus Barnett, Kyle Carrabine, Laimis Kisielius, Nathan Mann, Chris Stratton

#### **BY HEIGHT**

6-10: Steven Hess 6-9: Chris Darnell, Marcus Kitts, Peter Stein 6-8: Laimis Kisielius 6-7: Kyle Carrabine, Danny Sumner 6-6: Chris Stratton 6-5: Alex Smith 6-4: Vali Lazarescu 6-3: David Schneider, John Sexton 6-2: Marcus Barnett, Nathan Mann 6-1: Sean McCurdy, Nils-Paul Skåra

#### **BY STATE**

ARIZONA (1): David Schneider ILLINOIS (1): Kyle Carrabine KANSAS (1): Nathan Mann New JERSEY (1): Sean McCurdy MISSISSIPPI (1): John Sexton NORTH CAROLINA (2): Steven Hess, Marcus Kitts SOUTH CAROLINA (1): Alex Smith TEXAS (1): Peter Stein VIRGINIA (4): Marcus Barnett, Chris Darnell, Chris Statton, Danny Sumner

#### **BY COUNTRY**

CANADA (1): Vali Lazarescu LITHUANIA (1): Laimis Kisielius Norway (1): Nils-Paul Skåra

#### **BY POSITION**

GUARDS (8): Marcus Barnett, Kyle Carrabine, Vali Lazarescu, Nathan Mann, Sean McCurdy, David Schneider, John Sexton, Nils-Paul Skåra FORWARDS (8): Steven Hess, Chris Darnell, Laimis Kisielius, Marcus Kitts, Alex Smith, Peter Stein, Chris Startton, Danny Sumner

Ż

2



# THE LAST TIME...

#### TEAM

Played AP No. 1 team: at #1 Duke, L - 97-61, 12/30/91 Defeated team ranked 2-10 by AP: vs. #2 North Carolina, 78-75, 12/7/77

Defeated team ranked in the AP Top 25: vs. #2 North Carolina, 78-75, 12/7/77

Defeated A.P. top 25 on the road: at #8 West Virginia, 89-76, 3/3/61

#### **W&M INDIVIDUALS**

Had a triple-double: not since1986-87

Had a double-double: Corey Cofield (19 pts., 11 rebs.) at Northeastern, 2/2/06

Had 30-plus points and 10-plus rebounds: Jeff Cohen (49 pts., 31 rebs.) vs. Richmond, 2/25/61

Four players in double figures: Adam Payton (19), Laimis Kisielius (13), Nathan Mann (12) and Alex Smith (10) vs. Georgia State, 3/2/07

Five players in double figures: Brian Hutt (13), Corey Cofield (12), Calvin Baker (11), Laimis Kiselius (10) and Taylor Mokris (10) at James Madison 2/11/06

Six players in double figures: Todd Cauthorn (17), Thomas Roberts (14), Brendan Connor, Matt Verkey (13 each), Sean Duff (12), and David Cully (11) vs. Shenandoah, 12/22/92

Scored 30-39 points: Adam Hess (36) at Drexel, 2/7/04

Scored 40-49 points: Jeff Cohen (49) vs. Richmond, 2/25/61 Two or more players score 20-29 points in the same game: Nick D'Antoni (25) and Nathan Mann (25) vs. George Mason, 2/12/05 Perfect at FT line (10 att.): Adam Hess (12-12) vs. VCU, 1/18/03 Perfect beyond 3-point line (5 att.): Never

Had 15-19 Rebounds: Adam Hess (15) at VCU, 2/25/02 Had 10 or more assists: Nick D'Antoni (11) at George Mason, 1/31/04

Had 6 or more steals: Adam Hess (6) at George Mason, 1/31/04 Had 5 or more blocked shots: David Cully (10) vs. George Mason, 2/26/96

### **OPPONENT INDIVIDUALS**

Had a triple-double: Michael Anderson (10 pts., 11 rebs., 10 assts.), Drexel, 11/30/85

Had a double-double: Loren Stokes (30 pts, 15 reb.), Hofstra, 1/20/07

Four players in double figures: Roy Hibbert (23), Jesse Sapp (18), Jon Wallace (15) and DaJuan Summers (10) at Georgetown, 11/10/07

Five players in double figures: Jose Juan Barea (17 pts.), Shawn James, Adrian Martinez (13), Bennett Davis, Aaron Davis (11), Northeastern, 2/2/06

Six players in double figures: Vic Hamilton (24), Jonathan Kerner (16), Deron Rippey (14), Tim Basham (11), Othello Meadows (11), and Tony Parham (11), East Carolina, 2/14/96

Scored 30-39 points: Loren Stokes (30 pts.), Hofstra, 1/20/07 Scored 40-49 points: Anton Gill (40 pts.), East Carolina, 1/19/94 Two or more players score 20-29 points in the same game: Jamal Schuler (24) and B.A. Walker (20), VCU, 1/29/07 Perfect at FT line (10 att.): Bill Mayew (14-14), UNCW, 1/29/97 Had 15-19 Rebounds: Loren Stokes (15 Rebs.), Hofstra, 1/20/07 Had 10 or more assists: Brian Johnson (10), Delaware, 1/13/07 Had 6 or more steals: Keith Simmons (7), Holy Cross, 11/25/06 Had 5 or more blocked shots: Shawn James (8), Northeastern, 2/2/06

#### W&M FIELD GOAL SHOOTING

Shot 50 percent or better: .540 at James Madison, 2/7/07 Shot 60 percent or better: .609 vs. Georgia State, 1/27/07 Shot 70 percent or better: .746 vs. Virginia Wesleyan, 2/1/84 Made 30-39 field goals: 32 vs. Wagner, 11/20/06 Made 40-49 field goals: 43 vs. George Mason, 2/27/95 Made 50 or more field goals: not since1986-87 Attempted 60-69 field goals: 64 vs. Wagner, 11/20/06 Attempted 70-79 field goals: 72 at Northeastern, 2/2/06 Attempted 80-89 field goals: 84 vs. George Mason, 2/12/05 Attempted 90 or more field goals: not since1986-87

#### **OPPONENT FIELD GOAL SHOOTING**

Shot 50 percent or better: .500, at Georgetown, 11/10/07 Shot 60 percent or better: .614, Navy, 11/28/06 Shot 70 percent or better: .705, Navy, 3/8/85 Made 30-39 field goals: 34, VCU, 1/29/07 Made 40-49 field goals: 40, George Mason, 2/27/95 Made 50 or more field goals: not since 1986-87 Attempted 60-69 field goals: 60, Drexel, 2/14/07 Attempted 70-79 field goals: 71, Old Dominion, 2/9/06 Attempted 80-89 field goals: 80, Kansas State, 11/11/06 Attempted 90 or more field goals: 94, George Mason, 2/27/95

#### W&M THREE-POINT SHOOTING

Shot 50 percent or better: .500 vs. UNC-Greensboro, 12/21/05 Shot 60 percent or better: .750 vs. Old Dominion, 2/16/01 Shot 70-79 percent: .750 vs. Old Dominion, 2/17/01 Made 10-14 3-point field goals: 11 vs. Old Dominion, 2/24/07 Made 15 or more 3-pt. field goals: 16 vs. George Mason, 1/24/96 Attempted 20-29 3-point field goals: 28 vs. ODU, 2/24/07 Attempted 30-39 3-point field goals: 33 at Georgetown, 11/10/07

## **OPPONENT THREE-POINT SHOOTING**

Shot 50 percent or better: .579, Georgia State, 3/2/07 Shot 60 percent or better: .643 at Navy, 11/28/06 Shot 70-79 percent: .750 vs. Richmond, 11/30/88 Shot 80 percent or better: .800 vs. Wake Forest, 2/4/91 Made 10-14 3-point field goals: 11, Georgia State, 3/2/07 Made 15 or more 3-point field goals: 17 at VCU, 2/19/03 Attempted 20-29 3-point field goals: 26 at Georgetown, 11/10/07 Attempted 30-39 3-point field goals: 30 vs. Richmond, 12/31/06



# THE LAST TIME...

## **W&M FREE THROW SHOOTING**

Shot 80 percent or better: .857 (12-14) at VCU, 1/29/07 Shot 90 percent or better: .955 (21-22) vs. UMBC, 12/22/06 Shot 100 percent: 1.000 (13-13) at Drexel, 2/7/04 Made 20-29 free throws: 20 vs. Drexel, 2/14/07 Made 30-39 free throws: 32 vs. Hartford, 11/19/04 Made 40 or more free throws: not since1964 Attempted 10 or fewer free throws: 7 at Georgetown (11/10/07) Attempted 30-39 free throws: 34 vs. VCU, 1/10/07 Attempted 40-49 free throws: 41 vs. Hartford, 11/19/04 Attempted 50-59 free throws: not since 1986-87 Attempted 60 or more free throws: not since1964

## **OPPONENT FREE THROW SHOOTING**

Shot 80 percent or better: .800 (12-15) at Fairfield, 2/17/07 Shot 90 percent or better: .917 (11-12) vs. Northeastern, 1/6/07 Shot 100 percent: 1.000 at George Mason, 1/26/06 Made 20-29 free throws: 31 vs. VCU, 1/10/07 Made 30-39 free throws: 31 vs. VCU, 1/10/07 Made 40 or more free throws: not since1964 Attempted 10 or fewer free throws: 8 vs. North Florida, 12/8/06 Attempted 30-39 free throws: 37 vs. VCU, 1/10/07 Attempted 40-49 free throws: 42 at George Mason, 1/3/02 Attempted 50-59 free throws: not since 1986-87 Attempted 60 or more free throws: not since1964

#### W&M SCORING

Scored 80 or more points: 81 vs. Georgia State, 1/27/07 Scored 90 or more points: 90 vs. Georgia State, 2/4/06 Scored 100 or more points: 101 vs. Elon, 12/22/98 Scored 110 or more points: 116 vs. George Mason, 2/27/94

## **OPPONENT SCORING**

Scored 80 or more points: 88 vs. VCU, 1/10/07 Scored 90 or more points: 90 at VCU, 1/29/07 Scored 100 or more points: 104 vs. George Mason, 2/12/05 Scored 110 or more points: 127 at Virginia Tech, 1/29/73

#### **W&M REBOUNDING**

Had 40 or more rebounds: 40 vs. Richmond, 12/31/06 Had 50 or more rebounds: 51 vs. Maine, 11/18/06 Had 60 or more rebounds: 67 vs. Marymount, 11/29/95

#### **OPPONENT REBOUNDING**

Had 40 or more rebounds: 40 at Old Dominion, 1/24/07 Had 50 or more rebounds: 59 at Kansas State, 11/11/06 Had 60 or more rebounds: 60 at VMI, 2/10/65

#### W&M ASSISTS

Had 20 or more assists: 25 vs. Georgia State, 2/4/06 Had 30 or more assists: 33 vs. George Mason, 2/27/95

#### **OPPONENT ASSISTS**

Had 20 or more assists: 20 at Navy, 11/28/06 Had 30 or more assists: not since 1964

#### **W&M BLOCKED SHOTS**

Had 10 or more blocked shots: 17 vs. George Mason, 2/26/96

## **OPPONENT BLOCKED SHOTS**

Had 10 or more blocked shots: 13 vs. Drexel,1/5/06

#### **W&M STEALS**

Had 10 or more steals: 12 vs. North Florida, 12/8/06 Had 15 or more steals: 19 at Virginia Tech, 12/23/03

## **OPPONENT STEALS**

Had 10 or more steals: 12 at Drexel, 2/21/07 Had 15 or more steals: 19 at Towson, 12/3/05

## MISCELLANEOUS

Two W&M PLAYERS HAD A DOUBLE-DOUBLE IN THE SAME GAME: Adam Hess (23 pts., 10 rebs.) and Zeb Cope (11 pts., 11 rebs.) vs. Towson, 3/5/04

W&M PLAYER LED THE TEAM IN POINTS, REBOUNDS AND ASSISTS IN THE SAME GAME: Laimis Kisielius (22 points, 4 rebounds, 3 assists) at VCU, 1/29/07

W&M PLAYED 2OT: vs. George Mason, 2/12/05 (L, 104-99)

W&M PLAYED 3OT: vs. Virginia Tech, 1/21/81 (W 48-46)

W&M PLAYED 4OT: Never

**W&M Shot 70 PERCENT FROM THE FLOOR IN A HALF:** .762 (2nd Half) at James Madison, 2/7/07

W&M SHOT 60 PERCENT FROM THE FLOOR IN A HALF: .625 (15-of-24) (2nd half) vs. Georgia State, 1/27/07

**W&M S**HOT LESS THAN **30** PERCENT FROM THE FLOOR IN A HALF: .281 (9-of-32) (2nd Half) at Georgetown, 11/10/07

**W&M** Held an **O**PPONENT BELOW **10** PERCENT SHOOTING IN A HALF: .091 (2-of-22) (1st Half) James Madison, 1/24/01

**W&M** OVERCAME A DEFICIT IN THE FINAL FIVE MINUTES TO WIN A GAME: Overcame 59-46 deficit to win 73-68 in OT vs. Cornell, 12/2/06

**W&M** overcame a HALFTIME DEFICIT IN TWO CONSECUTIVE GAMES: Overcame 33-31 deficit to win 67-63 (George Mason, A, 1/3/07) Overcame 27-26 deficit to win 60-57 (Northeastern, H, 1/6/07)



In four seasons at W&M, head coach Tony Shaver has led a turnaround of Tribe basketball. During 2006-07 season, W&M enjoyed a breakout season, winning 15 Division I games for only the fifth time in school history. Shaver, though, believes 15 wins is only a rung on the ladder to becoming a perennial Colonial Athletic Association contender. Shaver has spent 21 seasons of coaching at the collegiate level and enters his 32nd season as a head coach.

"I do not want anyone to limit the vision of our program," Shaver said. "I am used to winning as a coach, and last season was a great step towards where I know this program can end up. As a staff, we expect big things not only from our players, but from our program as a whole."

Shaver earned CollegeInsider.com Colonial Athletic Association Coach of the Year honors after guiding the Tribe to a 15-15 record. It marked just the second time in the last 20 years W&M had won 15 games. Shaver also led his troops to eight wins during the tough CAA portion; only the third time in the 22-year history of the league the Tribe has accomplished that feat. Another telling stat of the progression of the program was the four CAA road victories, highlighted by a 67-63 win over 2006 Final Four participant George Mason. In Shaver's first four seasons, W&M had won only three road affairs.

The 2006-07 season brought about a change in styles for the 31st W&M head coach. After spending much of his career coaching an up-tempo offense, featuring a trapping defense, Shaver switched over to a more perimeter-oriented attack last season. The Tribe offensive scheme now spreads the floor and relies on spacing, effective perimeter shooting and players reading and reacting to teammates' cuts and motion. Defensively, W&M employs a plethora of defensive systems to throw off opposing offenses.

The new style led to the Tribe ranking among the top 50 in the country in 3-point field goal defense as well as holding its opponents to 64.2 points per game, the best mark since the 1997-98 season. The College also established school records for 3-point field goals made and 3-point field goals attempted. The success of the new approach was never more evident than in the Tribe's Feb. 14 victory over eventual National Invitational Tournament participant Drexel, 60-47, in Williamsburg. It was the lowest point production for Drexel in four seasons, and marked the highest ranked team, in terms of RPI, that W&M had defeated since 2001.

During the 2005-06 season, W&M started 4-1, marking the best start for the Tribe team since opening the 1992-93 campaign with a 6-1 record. The 4-1 start for the 2005-06 squad though was the first time in school history that the Tribe has opened a year with at least four wins in its first five games against current Division I opponents. Included in those four victories was a 70-60 win at Hampton, which went on to make the NCAA Tournament.

In November 2005, Shaver was inducted into the Episcopal High School Hall of Fame. He led EHS for 10 seasons from 1976-86. Shaver has been inducted into the Hall of Fame at both of his head coaching stops prior to taking over the reigns at W&M.

There have been individual successes as well for the Green and Gold under Shaver's reign. On four occasions, a W&M player has been named All-CAA under Shaver, while another four have been named to the CAA All-Rookie Team. 2004 graduate Adam Hess, currently playing professionally in France, became the first player in school history to lead the CAA in scoring. An outstanding student and athlete, Hess was named the CAA Male Scholar-Athlete of the Year (for all sports) and was a First-Team Academic All-American and all-conference selection as a senior. W&M players have also enjoyed success in the classroom under Shaver, as on seven occasions a Tribe player has been named to the CAA All-Academic team over the last four seasons, including a programhigh three in 2007.

Shaver was named the head coach of the Tribe on May 2, 2003. He came to W&M after coaching 17 seasons at Hampden-Sydney, compiling a record of 358-121 (.747). He turned the Tigers into a Division III national powerhouse, leading the men's basket-ball team to eight Old Dominion Athletic Conference titles, 12 20-win seasons and 11 NCAA Division III Tournament appearances. The winningest basketball coach in the program's history, he was named the ODAC and South Region Coach of the Year in 1995, 1999 and 2000, and was picked as the Virginia Sports Information Directors Division II-III Coach of the Year in 1997, 1999 and 2000.

In 2003, Shaver took the Tigers to the NCAA Division III Final Four, as his team finished with a record of 28-4. In 1999, Shaver led H-SC to the national championship game, where the Tigers lost by one point in double-overtime to Wisconsin-Platteville. The team finished 29-3, setting a school record for most wins in a season.

Prior to taking over at Hampden-Sydney for the 1986-87 campaign, Shaver spent 10 years as the head boys' basketball coach at Episcopal High School in Alexandria, Virginia. He was named the Virginia State Private School Coach of the Year in 1986, and was twice picked as the Alexandria Coach of the Year, while winning 73 percent of his games.

Z

9

STATE

NOV.

Ę

,2007

**RALEIGH, N.C.** 

18

A 1976 graduate of North Carolina, Shaver was a guard on the Tar Heel men's basketball team from 1972-75 under head coach Dean Smith. Originally a walk-on, he earned a scholarship his rookie season, when he was awarded the prestigious Butch Bennett Award, presented to the freshman who exemplifies determination, sportsmanship and sacrifice for the team. Shaver was voted the honoree by his teammates.

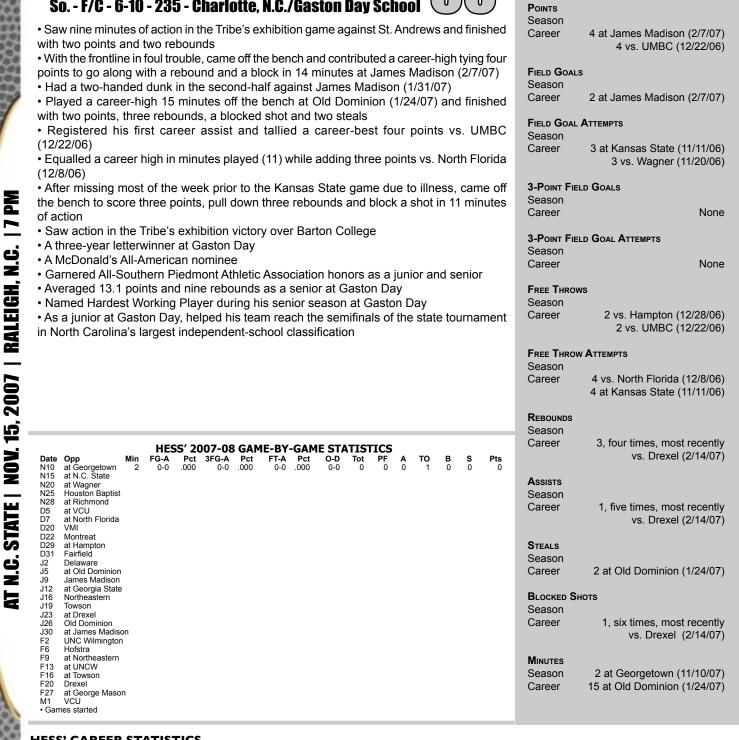
A native of High Point, North Carolina, Shaver and his wife, Ann, are the parents of three sons: Christopher (26), Austin (23) and Jackson (16). Christopher is currently pitching with the Chicago Cubs organization after a former standout career with the Tribe's baseball team. Austin is working toward a graduate degree in sports leadership at VCU, while working as a graduate assistant with the Ram basketball program. Jackson is a junior at Jamestown High School, and plays both basketball and baseball for the Eagles.





**SINGLE-GAME HIGHS** 

# STEVENHESS So. - F/C - 6-10 - 235 - Charlotte, N.C./Gaston Day School



HESS'	CAREER	STATIST	CS
Saacon	6 68	Min Ava	

Season	G-GS	Min-Avg	FG-A	Pct	3FG-A	Pct	FT-A	Pct	OR-DR	Reb-Avg	PF-FO	Α	то	Blk	St	Pts-Avg
2006-07	23-0	141-6.1	9-17	.539	0-0	.000	7-16	.438	4-18	22-1.0	28-1	5	11	6	2	25-1.1
2007-08	1-0	2-2.0	0-0	.000	0-0	.000	0-0	.000	0-0	0-0.0	0-0	0	0	0	0	0-0.0
Career	24-0	143-6.0	9-17	.529	0-0	.000	7-16	.438	4-18	22-0.9	28-1	5	11	6	2	25-1.0

## HESS' CAA STATISTICS

Season	G-GS	Min-Avg	FG-A	Pct	3FG-A	Pct	FT-A	Pct	OR-DR	Reb-Avg	PF-FO	Α	то	Blk	St	Pts-Avg
2006-07	13-0	74-5.7	4-5	.800	0-0	.000	0-1	.000	1-10	11-0.8	16-1	4	7	4	2	8-0.6
2007-08	0-0	0-0.0	0-0	.000	0-0	.000	0-0	.000	0-0	0-0.0	0-0	0	0	0	0	0-0.0
Career	13-0	74-5.7	4-5	.800	0-0	.000	0-1	.000	1-10	11-0.8	16-1	4	7	4	2	8-0.6

Fr. - G

#### **SINGLE-GAME HIGHS**

POINTS Season Career

FIELD GOALS Season Career FIELD GOAL ATTEMPTS Season Career 3-POINT FIELD GOALS Season	<ul> <li>Played for head coach John Dangelas, regarded as one of the top coaches in Canada, at the College of Champlain St. Lambert in Montreal, Quebec, which is known for producing Division I talent</li> <li>Rated the No. 5 2007 prospect in Canada by HoopstarsCanada.com</li> <li>Earned MVP honors at the Hagen Tournament</li> <li>An excellent leaper, has won numerous dunk contests throughout his career, including the Q-Ball All-Star Classic dunk contest</li> <li>Averaged 20 points per game at the Prep Canada Challenge against top teams from Toronto and Ottawa</li> <li>At the 2005-06 Canadian Colleges Athletic Association (CCAA) Nationals, helped his</li> </ul>
Career	Champlain team to a bronze medal
3-POINT FIELD GOAL ATTEMPTS Season Career	
Free Throws Season Career	
FREE THROW ATTEMPTS Season Career	
REBOUNDS Season Career	
Assists Season Career	
STEALS Season Career BLOCKED SHOTS Season Career MINUTES Season Career	LAZARESCU'S 2007-08 GAME-BY-GAME STATISTICS         Date       Opp       Min       FG-A       Pct       3FG-A       Pct       OTA       PF       A       TO       B       S       Pts         N10       at Georgetown       DNP       DDP       DDP       DDP       DP       DDP       D

LAZAR	ESCU'S	CAREER S	STATIST	ICS												
Season	G-GS	Min-Avg	FG-A	Pct	3FG-A	Pct	FT-A	Pct	OR-DR	Reb-Avg	PF-FO	Α	то	Blk	St	Pts-Avg
2007-08	0-0	0-0.0	0-0	.000	0-0	.000	0-0	.000	0-0	0-0.0	0-0	0	0	0	0	0-0.0
Career	0-0	0-0.0	0-0	.000	0-0	.000	0-0	.000	0-0	0-0.0	0-0	0	0	0	0	0-0.0
LAZAR	ESCU'S		τιςτις													
Season	G-GS	Min-Avg	FG-A	Pct	3FG-A	Pct	FT-A	Pct	OR-DR	Reb-Avg	PF-FO	Α	то	Blk	St	Pts-Avg
2007-08	0-0	0-0.0	0-0	.000	0-0	.000	0-0	.000	0-0	0-0.0	0-0	0	0	0	0	0-0.0
Caroor	0_0	0_0.0	0_0	000	0_0	000	0_0	000	0_0	0_0_0	0_0	Δ	Δ	Δ	Δ	0_0_0

AT N.C. STATE | NOV. 15, 2007 | RALEIGH, N.C. | 7 PM

15

ΗI

- 6-4 - 190 - Brossard, Quebec/Champlain St. Lambert

Played three minutes in the Tribe's exhibition opener vs. St. Andrews Presbyterian

# **IN SCHNFINFR**



JULLUSGANEIDEK 7/	SINGLE-GAME HIGHS
<b>So G - 6-3 - 175 - Phoenix, Ariz./Brophy Prep</b> Led W&M in minutes (38), rebounds (7), assists (4), 3-point field goals (4) and steals (2) in the Tribe's game against No. 5 Georgetown (11/10/07) Finished with 14 points against the Hoyas	POINTS           Season         14 at Georgetown (11/10/07)           Career         18 vs. Towson (12/5/06)           18 at Kansas State (11/11/06)
<ul> <li>In the Tribe's exhibition win over St. Andrews, scored 14 points and finished with team- highs in assists (8), 3-point field goals made (3) and steals (5)</li> <li>CAA All-Rookie Selection in 2006-07</li> <li>Broke out of a slump with 11 points, including back-to-back 3-pointers in the second half</li> </ul>	FIELD GOALSSeason5 at Georgetown (11/10/07)Career5, three times, most recent: at Georgetown (11/10/07)
to extend the Tribe's lead to double digits at James Madison (2/7/07) • Dished out five or more assists in a game on five occasions • Named CAA Rookie of the Week on two occasions (Nov. 13 and Jan. 8) • Connected on a career-high tying four 3-point field goals, scoring 13 points and pulling	FIELD GOAL ATTEMPTSSeason12 at Georgetown (11/10/07)Career14 at Kansas State (11/11/06)
down a team-high eight rebounds vs. Northeastern (1/6/07) • Tallied 10 points to go along with four assists in his first career CAA road game at George Mason (1/3/07) • After missing three games with an injury returned to the floor, coming off the bench to lead	3-POINT FIELD GOALS Season 4 at Georgetown (11/10/07) Career 4, three times, most recent: at Georgetown (11/10/07)
W&M with 18 points, including four 3-point field goals against Towson (12/5/06) • Led the Tribe in points (18), rebounds (9), assists (7), steals (4) and minutes played (38) at Kansas State (11/11/06) • Turned in an impressive performance in the Tribe's exhibition victory over Barton College	<b>3-POINT FIELD GOAL ATTEMPTS</b> Season 8 at Georgetown (11/10/07) Career 9 at Kansas State (11/11/06)
with 14 points on 5-of-7 shooting to go along with team-highs in assists (7), rebounds (8) and steals (8) • His eight steals would have established a Kaplan Arena and W&M school-record • Father, Jeff Schneider, played basketball at Virginia Tech and was drafted by the Houston	FREE THROWS         Season         Career       6 at Hofstra (1/20/07)
Rockets in the fifth round of the 1982 NBA Draft	FREE THROW ATTEMPTS         Season         Career       7 at Hofstra (1/20/07)         7 at Kansas State (11/11/06)
SCHNEIDER'S 2007-08 GAME-BY-GAME STATISTICS	REBOUNDSSeason7 at Georgetown (11/10/07)Career9 at Kansas State (11/11/06)
Date         Opp         Min         FG-A         Pct         3FG-A         Pct         FT-A         Pct         O-D         Tot         PF         A         TO         B         S         Pts           N10         • at Georgetown         38         5-12         .417         4-8         .500         0-0         .000         3-4         7         0         4         0         2         14           N15         at N.C. State	Assists Season 4 at Georgetown (11/10/07) Career 7 at Kansas State (11/11/06)
D5 at VCU D7 at North Florida D2 VMI D22 Montreat D29 at Hampton D31 Fairfield	STEALSSeason2 at Georgetown (11/10/07)Career4 at Kansas State (11/11/06)
J2       Delaware         J5       at Old Dominion         J9       James Madison         J12       at Georgia State         J16       Northeastern         J19       Towson	BLOCKED SHOTS Season Career None
J23     at Drexel       J26     Old Dominion       J3     at James Madison       F2     UNC Wilmington       F6     Hofstra       F9     at Northeastern       F13     at UNCW       F16     at Towson       F20     Drexel       F27     at George Mason       M     VCU	MINUTES Season 38 at Georgetown (11/10/07) Career 38 at Georgetown (11/10/07) 38 at Kansas State (11/11/06)
Games started	

#### SCHNEIDER'S CAREER STATISTICS

AT N.C. STATE | NOV. 15, 2007 | RALEIGH, N.C. | 7 PM

16

		•/ ••• •														
Season	G-GS	Min-Avg	FG-A	Pct	3FG-A	Pct	FT-A	Pct	OR-DR	Reb-Avg	PF-FO	Α	то	Blk	St	Pts-Avg
2006-07	26-24	786-30.2	60-186	.323	42-141	.298	49-73	.672	22-69	91-3.5	64-0	69	48	0	24	211-8.1
2007-08	1-1	38-38.0	5-12	.417	4-8	.500	0-0	.000	3-4	7-7.0	0-0	4	4	0	2	14-14.0
Career	27-25	824-30.5	65-198	.328	46-149	.309	49-73	.671	25-73	98-3.6	64-0	73	52	0	26	225-8.3

#### SCHNEIDER'S CAA STATISTICS

Season	G-GS	Min-Avg	FG-A	Pct	3FG-A	Pct	FT-A	Pct	OR-DR	Reb-Avg	PF-FO	Α	то	Blk	St	Pts-Avg
2006-07	17-15	521-30.6	41-126	.325	27-96	.281	29-43	.674	17-46	63-3.7	41-0	42	27	0	12	139-8.2
2007-08	0-0	0-0.0	0-0	.000	0-0	.000	0-0	.000	0-0	0-0.0	0-0	0	0	0	0	0-0.0
Career	17-15	521-30.6	41-126	.325	27-96	.281	29-43	.674	17-46	63-3.7	41-0	42	27	0	12	139-8.2

Fr. - G - 6-3 - 180 - Myrtle. Miss./West Union

AT N.C. STATE | NOV. 15, 2007 | RALEIGH, N.C.

| 7 PM

17

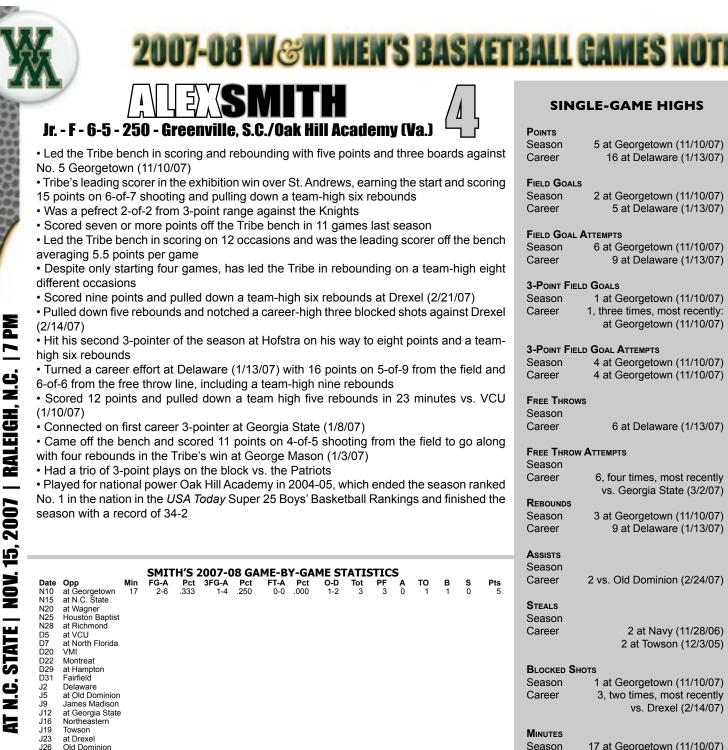
то в s Pts

#### **SINGLE-GAME HIGHS**

POINTS Season

· Saw five minutes of action in the Tribe's exhibition win and pulled down a rebound Career · Earned second-team all-state honors in Mississippi as a senior FIELD GOALS · Finished his high school career with 2,969 career points Season • As a senior at West Union, averaged a triple-double with 32.7 points, 12 rebounds and Career 11.1 assists per game to go along with four steals per contest · Played his freshman and sophomore seasons at Munford in Memphis, Tenn. FIELD GOAL ATTEMPTS Season Named District AAA Player of the Year as a sophomore Career · Garnered Covington Star Ledger and Mullington Star Player of the Year honors at Munford Had nine games of over 40 points in two seasons at West Union, including a career-high **3-POINT FIELD GOALS** 50 points against South Pontotoc on Dec. 15, 2006 Season Career · Named a pre-season Clarian Ledger Mississippi Dandy Dozen list · Garnered District 2-A Player of the Year honors as a senior **3-POINT FIELD GOAL ATTEMPTS** · Set the North Mississippi All-Star Game scoring record with 38 points Season Career **FREE THROWS** Season Career FREE THROW ATTEMPTS Season Career REBOUNDS Season Career Assists Season Career SEXTON'S 2007-08 GAME-BY-GAME STATISTICS **S**TEALS FG-A Pct 3FG-A Pct FT-A Pct O-D Tot PF DNP Min **Opp** at Georgetown Date Season N10 at N.C. State at Wagner Career N15 N20 Houston Baptist N25 BLOCKED SHOTS N28 D5 D7 at Richmond at VCU at North Florida Season Career D20 D22 D29 VMI Montreat MINUTES at Hampton D31 Fairfield Season J2 J5 Delaware at Old Dominion Career J9 J12 J16 James Madison at Georgia State Northeastern J19 Towson J23 J26 at Drexel Old Dominion at James Madison UNC Wilmington J30 F2 F6 Hofstra at Northeastern at UNCW F9 F13 F16 at Towson F20 Drexel at George Mason VCU F27 M1 Games started

SEXTO	N'S CAI	REER STAT	ISTICS													
Season	G-GS	Min-Avg	FG-A	Pct	3FG-A	Pct	FT-A	Pct	OR-DR	Reb-Avg	PF-FO	Α	то	Blk	St	Pts-Avg
2007-08	0-0	0-0.0	0-0	.000	0-0	.000	0-0	.000	0-0	0-0.0	0-0	0	0	0	0	0-0.0
Career	0-0	0-0.0	0-0	.000	0-0	.000	0-0	.000	0-0	0-0.0	0-0	0	0	0	0	0-0.0
SEXTO	N'S CA	A STATIST	ICS													
Season	G-GS	Min-Avg	FG-A	Pct	3FG-A	Pct	FT-A	Pct	OR-DR	Reb-Avg	PF-FO	Α	то	Blk	St	Pts-Avg
2007-08	0-0	0-0.0	0-0	.000	0-0	.000	0-0	.000	0-0	0-0.0	0-0	0	0	0	0	0-0.0
Career	0-0	0-0.0	0-0	.000	0-0	.000	0-0	.000	0-0	0-0.0	0-0	0	0	0	0	0-0.0



 J12
 at Georgia State

 J16
 Northeastern

 J19
 Towson

 J23
 at Drexel

 J26
 Old Dominion

 J30
 at James Madison

 F2
 UNC Wilmington

 F6
 Hofstra

 F16
 at Towson

 F20
 Drexel

F27 at George Mason M1 VCU

## Games started

#### **SMITH'S CAREER STATISTICS** 3FG-A Season G-GS Min-Avg FG-A Pct Pct FT-A Pct OR-DR Reb-Avg PF-FO Α то Blk St Pts-Avg 2005-06 27-3 252-9.3 23-51 .451 0-1 .000 23-35 .657 16-40 56-2.1 25-1 21 69-2.6 4 6 5 61-116 12 30-4 2-948-59 36 2006-07 442-14 7 .526 .222 41-59 .695 107-3.6 65-1 8 165-5.5 1-4 2007-08 1-0 17-17.0 2-6 333 .250 0-0 .000 1-2 3-3.0 3-0 0 0 5-5.0 58-7 711-12.3 58 239-4.1 Career 86-173 .497 3-14 .214 64-94 .681 65-101 166-2.9 93-2 16 15 12

Career

24 at Delaware (1/13/07)

#### SMITH'S CAA STATISTICS

Season	G-GS	Min-Avg	FG-A	Pct	3FG-A	Pct	FT-A	Pct	OR-DR	Reb-Avg	PF-FO	Α	то	Blk	St	Pts-Avg
2005-06	17-1	160-9.4	14-29	.483	0-1	.000	13-20	.650	10-27	37-2.2	17-1	2	11	2	3	41-2.4
2006-07	18-2	260-14.4	33-63	.524	2-7	.286	29-37	.784	35-34	69-3.8	35-0	9	22	3	3	97-5.4
2007-08	0-0	0-0.0	0-0	.000	0-0	.000	0-0	.000	0-0	0-0.0	0-0	0	0	0	0	0-0.0
Career	35-3	420-12.0	47-92	.511	2-8	.250	42-57	.737	45-61	106-3.0	52-1	11	33	5	6	138-3.9

#### SINGLE-GAME HIGHS

Points Season Career

FIELD GOALS Season Career FIELD GOAL ATTEMPTS Season Career

**3-POINT FIELD GOALS** Season Career

**3-POINT FIELD GOAL ATTEMPTS** Season Career

FREE THROWS Season Career

FREE THROW ATTEMPTS Season Career

**R**евоимов Season Career

Assists Season Career	
STEALS	SKARA'S 2007-08 GAME-BY-GAME STATISTICS
Season	Date Opp Min FG-A Pct 3FG-A Pct FT-A Pct O-D Tot PF A TO B S Pts
Career	N10 at Georgetown DNP N15 at N.C. State
Guicei	N20 at Wagner
BLOCKED SHOTS	N25 Houston Baptist
	N28 at Richmond D5 at VCU
Season	D7 at Voto
Career	D20 VMI
	D22 Montreat
Minutes	D29 at Hampton D31 Fairfield
Season	J2 Delaware
Career	J5 at Old Dominion
	J9 James Madison
	J12 at Georgia State J16 Northeastern
	J19 Towson
	J23 at Drexel
	J26 Old Dominion
	J30 at James Madison F2 UNC Wilmington
	F2 UNC Wilmington F6 Hofstra
	F9 at Northeastern
	F13 at UNCW
	F16 at Towson F20 Drexel
	F20 Drexei F27 at George Mason
	M1 VCU
	Games started

<b>SKARA</b>	'S CARI	EER STATI	STICS													
Season	G-GS	Min-Avg	FG-A	Pct	3FG-A	Pct	FT-A	Pct	OR-DR	Reb-Avg	PF-FO	Α	то	Blk	St	Pts-Avg
2007-08	0-0	0-0.0	0-0	.000	0-0	.000	0-0	.000	0-0	0-0.0	0-0	0	0	0	0	0-0.0
Career	0-0	0-0.0	0-0	.000	0-0	.000	0-0	.000	0-0	0-0.0	0-0	0	0	0	0	0-0.0
SKARA <sup>3</sup>	'S CAA	STATISTI	CS													
Season	G-GS	Min-Avg	FG-A	Pct	3FG-A	Pct	FT-A	Pct	OR-DR	Reb-Avg	PF-FO	Α	то	Blk	St	Pts-Avg
2007-08	0-0	0-0.0	0-0	.000	0-0	.000	0-0	.000	0-0	0-0.0	0-0	0	0	0	0	0-0.0
Career	0-0	0-0.0	0-0	.000	0-0	.000	0-0	.000	0-0	0-0.0	0-0	0	0	0	0	0-0.0

AT N.C. STATE | NOV. 15, 2007 | RALEIGH, N.C. | 7 PM

19

- Fr. G 6-1 195 Kolas, Norway/Norwegian College of Elite Sport
- · Played in the Tribe's exhibition win over St. Andrews, scoring two points in two minutes
- A three-year co-captain at the Norwegian College of Elite Sport
- Played for BÆrums Verk in the Norwegian Junior National Team League
- Won back-to-back Norwegian National Junior Men's Championship with BÆrums Verk in 2005 and 2006
- Selected as the league's MVP in 2006
- $\bullet$  Won the Norwegian 2nd division men's league and the U20 championship with Club 3B
- Averaged 16 points per game in the Norwegian Elite League (BLNO)

• A member of the Norwegian Senior National Team and has played on numerous youth national teams



# Sr. - G - 6-2 - 190 - Overland Park. Kan./St. Thomas Aquinas



#### Led the Tribe in rebounding with seven to go along with eight points on a pair of 3-pointers against No. 5 Georgetown (11/10/07)

- His two trevs moved him into fourth on the W&M career 3-pint field goals made list
- Started the Tribe's exhibition against St. Andrews and canned a three while dishing out two assists
- Over the final 13 games of last season, shot 40.7 percent (35-of-86) from 3-point range
- Averaging 13.3 points over the Tribe's last nine games of 2007
- Knocked down a pair of vital 3-pointers in the Tribe's furious comeback against Georgia State (3/2/07) in the CAA Tournament
- Scored 12 points, including three 3-point field goals against Drexel (2/14/07)
- Equaled his career high with 25 points on 9-of-14 shooting at UNCW (2/10/07), including 18 second-half points
- Knocked down the eventual game-winning jumper with 2:08 at UNCW
- Led W&M in scoring with a season-high 21 points on 8-of-11 shooting, including 5-of-6 from 3-point range against James Madison (1/31/07)
- The five 3-point field goals tied a career-high, marking the fifth time in his career he has connected on five treys in a game
- · Has knocked down four or more 3-pointers on 12 occasions
- · Shooting 51.9 percent (14-of-27) from 3-point range over the last six games
- · Scored 11 of his team-high 14 points in the first half of the Tribe's win at George Mason
- (1/3/07), hitting on four 3-pointers for the second time this season
- Led W&M with 13 points and a career-high nine rebounds in the victory over North Florida (12/8/06)
- Notched his second career 20-plus point game with a season-high 21 at Georgia State (1/14/06), including five 3-point field goals
- Scored career-high 25 points, shooting 10-of-19 from the floor and 5-of-11 from the 3-point
- line in 41 minutes in double-overtime game against George Mason (2/12/05)

												-				
Date	Opp	Min	MAN FG-A		2007-0 3FG-A		ME-B FT-A		ME SI 0-D	Tot	PF	<b>A</b>	то	в	s	Pts
N10	<ul> <li>at Georgetown</li> </ul>		3-11	.273		.222	0-0	.000	2-5	7	1	2	0	0	1	8
N15	at N.C. State															
	at Wagner Houston Baptist															
	at Richmond															
D5	at VCU															
D7	at North Florida															
	VMI															
	Montreat															
D29 D31	at Hampton Fairfield															
J2	Delaware															
J5	at Old Dominion															
J9	James Madison															
	at Georgia State															
	Northeastern															
J19 J23	Towson at Drexel															
	Old Dominion															
	at James Madiso	n														
F2	<b>UNC</b> Wilmington															
F6	Hofstra															
F9	at Northeastern															
	at UNCW															
F16	at Towson Drexel															

#### MANN'S CAREER STATISTICS

INAININ	J CANL	EN SIATI	31103													
Season	G-GS	Min-Avg	FG-A	Pct	3FG-A	Pct	FT-A	Pct	OR-DR	Reb-Avg	PF-FO	Α	то	Blk	St	Pts-Avg
2004-05	29-18	696-24.0	82-226	.363	37-121	.306	25-36	.694	10-58	68-2.3	37-0	76	67	3	25	226-7.8
2005-06	28-7	611-21.8	72-196	.367	51-124	.411	23-30	.767	7-56	63-2.3	46-0	46	31	0	21	218-7.8
2006-07	30-27	833-27.8	97-251	.386	54-167	.323	26-33	.788	12-89	101-3.4	49-2	63	45	2	20	274-9.1
2007-08	1-1	29-29.0	3-11	.273	2-9	.222	0-0	.000	2-5	7-7.0	1-0	2	0	0	1	8-8.0
Career	88-63	2169-24.6	254-684	.371	144-421	.342	74-99	.747	31-208	239-2.7	132-2	185	143	5	67	726-8.3

#### MANN'S CAA STATISTICS FG-A Pts-Avg G-GS 3FG-A OR-DR Reb-Avg PF-FO то Blk Season Min-Ava Pct Pct FT-A Pct St 54-150 16-22 2004-0 18-11 460-25 360 21-7 145-8.1 7-36 43-2.4 33-1.8 2005-06 18-3 365-20.3 45-124 363 34-81 420 16-22 727 4-29 26-0 26 18 0 8 140-7.8 2006-07 18-16 511-28.3 63-155 406 40-110 364 15-19 789 5-49 54-3.0 27-1 37 28 181-10.1 2007-08 0-0 000 0-0 000 0-0 000 0-0 0 - 0 00-0 Ω 0-0.0 0-0 0-0 0 n n Ω 161-429 95-268 54-30 1315-24 4 47-63 16-114 466-8 6 Career 375 354 746 130-24 78-1 111 79 34

#### **SINGLE-GAME HIGHS**

#### POINTS

Season 8 at Georgetown (11/10/07) Career 25 at UNC Wilmington (2/10/07) 25 vs. George Mason (2/12/05)

#### FIELD GOALS

3 at Georgetown (11/10/07) Season Career 10 vs. George Mason (2/12/05)

#### FIELD GOAL ATTEMPTS

11 at Georgetown (11/10/07) Season 19 vs. George Mason (2/12/05) Career

#### 3-POINT FIELD GOALS

Season 2 at Georgetown (11/10/07) 5, five times, most recently Career vs. James Madison (1/31/07)

#### **3-POINT FIELD GOAL ATTEMPTS**

Season 9 at Georgetown (11/10/07) 11 vs. UNC Wilmington (2/3/07) Career 11 vs. George Mason (2/12/05)

#### **FREE THROWS**

Season Career 4, six times, most recently vs. North Florida (12/8/06)

#### FREE THROW ATTEMPTS Sea

ason	
eer	6 vs. Hampt

# on (12/30/04)

REBOUNDS 7 at Georgetown (11/10/07) Season Career 9 vs. North Florida (12/8/06)

2 at Georgetown (11/10/07) 6 vs. Towson (1/26/05)

1 at Georgetown (11/10/07) 5 vs. Maine (11/18/05)

5 vs. Longwood (12/1/04)

#### BLOCKED SHOTS

Season Career

#### 1, five times, most recently vs. Northeastern (1/6/07)

#### MINUTES

29 at Georgetown (11/10/07) Season Career 41 vs. George Mason (2/12/05)

7 PM

**| RALEIGH. N.C.** 

## **SINGLE-GAME HIGHS**

SINGLE-GAME HIGHS	
Points	Sr G - 6-2 - 195 - Hampton, Va./Phoebus
Season Career None	<ul> <li>Played against No. 5 Georgetown (11/10/07) and pulled down a rebound</li> <li>Saw eight minutes of action in the Tribe's exhibition win over St. Andrews</li> </ul>
FIELD GOALS         Season         Career       None         FIELD GOAL ATTEMPTS         Season         Career       1 at Georgetown (11/10/07)         1 at James Madison (2/7/07)         3-Point Field GOALS         Season         Career       None         3-Point Field GOAL ATTEMPTS         Season       Career         Career       None         3-Point Field GOAL ATTEMPTS         Season       1 at Georgetown (11/10/07)         Career       1 at Georgetown (11/10/07)         Free Throws       Season         Career       None         Free Throw ATTEMPTS         Season       None	<ul> <li>Saw eight minutes of action in the Tribe's exhibition win over St. Andrews</li> <li>Finished with two points, two rebounds, an assist, a blocked shot and a steal against the Knights</li> <li>Played in five games as a junior in 2006-07</li> <li>Saw the first action of his W&amp;M career against Wagner (11/20/06) and finished with a rebound and a blocked shot</li> <li>Joined the Tribe as a walk-on prior to the 2006-07 season</li> <li>A three-year letterwinner as a point and shooting guard at Phoebus</li> <li>A 2004 Basketball Zooms Scholar-Athlete Award winner</li> <li>Was the Phoebus team captain in 2003-04</li> <li>Lived and grew up in Italy</li> </ul>
Season Career 1 vs. Wagner (11/20/06)	
REBOUNDSSeason1 at Georgetown (11/10/07)Career1 at Georgetown (11/10/07)1 vs. Wagner (11/20/06)	
Assists Season CareerNoneSTEALS Season CareerNoneBLOCKED SHOTS Season Career1 vs. Wagner (11/20/06)MINUTES 	BARNETT'S 2007-08 GAME-BY-GAME STATISTICS         Date Opp       Min       FG-A       Pct       3FG-A       Pct       FT-A       Pct       O-D       Tot       PF       A       TO       B       S       Pts         N10       at Georgetown       1       0-1       .000       0-1       .000       0-1       1       0

AT N.C. STATE | NOV. 15, 2007 | RALEIGH, N.C. |7 PM

21

BARNE	тт'ѕ с/	AREER ST/	ATISTIC	5												
Season	G-GS	Min-Avg	FG-A	Pct	3FG-A	Pct	FT-A	Pct	OR-DR	Reb-Avg	PF-FO	Α	то	Blk	St	Pts-Avg
2006-07	5-0	5-1.0	0-1	.000	0-0	.000	0-1	.000	0-1	1-0.2	1-0	0	2	1	0	0-0.0
2007-08	1-0	1-1.0	0-1	.000	0-1	.000	0-0	.000	0-1	1-1.0	0-0	0	0	0	0	0-0.0
Career	6-0	6-1.0	0-2	.000	0-1	.000	0-1	.000	0-2	2-0.3	1-0	0	2	1	0	0-0.0

BAKNE	1 1 'S CA	<b>AA STATIS</b>														
Season	G-GS	Min-Avg	FG-A	Pct	3FG-A	Pct	FT-A	Pct	OR-DR	Reb-Avg	PF-FO	Α	то	Blk	St	Pts-Avg
2006-07	3-0	2-0.7	0-1	.000	0-0	.000	0-0	.000	0-0	0-0.0	0-0	0	2	0	0	0-0.0
2007-08	0-0	0-0.0	0-0	.000	0-0	.000	0-0	.000	0-0	0-0.0	0-0	0	0	0	0	0-0.0
Career	3-0	2-0.7	0-1	.000	0-0	.000	0-0	.000	0-0	0-0.0	0-0	0	2	0	0	0-0.0

# Sr. - G/F - 6-8 - 225 - Vilnius, Lithuania/The Miller School (Va.)



#### Scored 16 points, all in the first half, to lead the Tribe in scoring against the No. 5 Hoyas (11/10/07)

· Led W&M in scoring during the exhibition win over St. Andrews with 15 points to go along with five assists and two steals

· CAA All-Academic Second Team honoree last season

· His 40.4 percent (36-of-86) from 3-point range last season ranked eighth in W&M history

. Led W&M in scoring on 10 occasions, in rebounding on seven occasions and in assists on eight occasions in 2006-07

 Played a career-high 36 minutes in the CAA Tournament against Georgia State (3/2/07) and finished with 13 points to go along with five rebounds and career highs in steals (3) and blocked shots (2)

• Led the Tribe to a 60-47 win over Drexel with team-highs in 17 points and eight rebounds

Scored a season-high 22 points on 8-of-17 from the field at VCU (1/29/07)

· Equalled a career-high with five assists to go along with a team-high 17 points vs. Georgia State (1/27/07)

Tallied a team-high 17 points on 7-of-11 shooting against George Mason (1/16/07)

• Had an all-around game at George Mason (1/3/07), equalling a season-high with eight rebounds and tying a career-high with five assists

• In a win over UMBC (12/22/06), led W&M for the fourth time on the year with 19 points and tied a career-high with two blocked shots

 Posted back-to-back 20-point games vs. Cornell (12/2/06) and Jacksonville State (12/1/06) to earn W&M Tip-Off Classic All-Tournament team honors

· Played for Lithuania in the Global Games over the summer and helped his squad to a silver medal in the tournament

CAA All-Rookie selection in 2004-05

• Tallied a career-high 23 points, along with five assists, at UNCW (2/9/04)

#### **KISIELIUS' 2007-08 GAME-BY-GAME STATISTICS** • at Georgetown 34 FT-A Pct 3-4 .750 FG-A Pct 3FG-A Pct 6-14 .429 1-7 .143 **TO Pts** 16 Date О-D 1-1 **PF** 3 Tot 2 **A** 3 N10 N15 N20 N25 at N.C. State at Wagner Houston Baptist N28 at Richmond at VCU at North Florida D5 D7 D20 D22 D29 VMI Montreat at Hampton Fairfield D29 D31 J2 J5 J9 J12 J16 Delaware at Old Dominion James Madison at Georgia State Northeastern J19 J23 J26 Towson at Drexel Old Dominion at James Madison UNC Wilmington J30 F2 F6 Hofstra at Northeastern at UNCW F9 F13 F16 at Towson F20 Drexel F27 M1 at George Mason VCU · Games started

#### **KISIELIUS' CAREER STATISTICS**

Season	G-GS	Min-Avg	FG-A	Pct	3FG-A	Pct	FT-A	Pct	OR-DR	Reb-Avg	PF-FO	Α	то	Blk	St	Pts-Avg
2004-05	28-20	710-25.4	78-203	.384	19-63	.302	69-90	.767	22-65	87-3.1	55-3	53	60	4	14	244-8.7
2005-06	28-25	634-22.6	68-198	.343	12-60	.200	51-68	.750	30-67	97-3.5	53-2	41	64	1	14	199-7.1
2006-07	29-28	846-29.2	112-241	.465	36-89	.404	68-93	.731	36-73	111-3.8	66-1	67	69	13	18	328-11.3
2007-08	1-1	34-34.0	6-14	.429	1-7	.143	3-4	.750	1-1	2-2.0	3-0	3	2	0	1	16-16.0
Career	86-74	2224-25.9	258-642	.402	68-219	.311	191-255	.749	89-208	297-3.5	177-6	161	193	18	46	787-9.2

## **KISIELIUS' CAA STATISTICS**

Season	G-GS	Min-Avg	FG-A	Pct	3FG-A	Pct	FT-A	Pct	OR-DR	Reb-Avg	PF-FO	Α	то	Blk	St	Pts-Avg
2004-05	18-14	504-28.0	57-145	.393	13-36	.361	54-69	.783	17-46	63-3.5	35-1	36	39	4	4	181-10.1
2005-06	18-15	390-21.7	40-125	.320	6-36	.167	31-40	.775	18-27	45-2.5	37-2	25	38	1	9	117-6.5
2006-07	17-17	476-28.0	60-152	.395	20-56	.357	27-37	.730	19-46	65-3.8	45-1	44	35	4	5	167-9.8
2007-08	0-0	0-0.0	0-0	.000	0-0	.000	0-0	.000	0-0	0-0.0	0-0	0	0	0	0	0-0.0
Career	53-46	1372-25.9	157-422	.372	39-128	.305	112-146	.767	54-119	173-3.3	117-4	105	112	9	18	465-8.8

#### SINGLE-GAME HIGHS

#### POINTS

Season	16 at Georgetown (11/10/07)
Career	23 at UNC Wilmington (2/9/05)

FIELD GOALS	
Season	6 at Georgetown (11/10/07)
Career	8 at VCU (1/29/07)
	8 vs. Wagner (11/20/06)

#### FIELD GOAL ATTEMPTS

14 at Georgetown (11/10/07) Season 15 at UNC Wilmington (2/9/05) Career

#### 3-POINT FIELD GOALS

Season 1 at Georgetown (11/10/07) 3, six times, most recently Career vs. George Mason (1/16/07)

#### **3-POINT FIELD GOAL ATTEMPTS**

Season 7 at Georgetown (11/10/07) 8 at UNC Wilmington (2/9/05) Career

#### **FREE THROWS**

3 at Georgetown (11/10/07) Season Career 9 vs. Jacksonville State (12/1/06)

#### FREE THROW ATTEMPTS

Season 4 at Georgetown (11/10/07) Career 12 vs. Hampton (12/28/06) 12 vs. Jacksonville State (12/1/06)

#### REBOUNDS

Career

Se Ca

eason	2 at Georgetown (11/10/07)
areer	9 at UMBC (12/17/05)

#### Assists Season

3 at Georgetown (11/10/07) 5. four times, most recently vs. Georgia State (1/27/07)

STEALS 1 at Georgetown (11/10/07) Season 3 vs. Georgia State (3/2/07) Career 3 vs. Wagner (11/20/06)

#### BLOCKED SHOTS

Season Career

2, five times, most recently vs. Georgia State (3/2/07)

#### MINUTES Season

Career

34 at Georgetown (11/10/07) 36 vs. Georgia State (3/2/07)

I 7 PM

**RALEIGH, N.C.** 

NOV. 15, 2007

AT N.C. STATE |

#### SINGLE-GAME HIGHS

#### POINTS

Season 2 at Georgetown (11/10/07) Career 17 at James Madison (2/7/07)

Season 1 at Georgetown (11/10/07) Career 7 at James Madison (2/7/07)

#### FIELD GOAL ATTEMPTS

Season4 at Georgetown (11/10/07)Career10 at James Madison (2/7/07)

#### 3-POINT FIELD GOALS

Season Career 2 vs. Georgia State (1/27/07)

#### **3-POINT FIELD GOAL ATTEMPTS**

Season

Career 2, six times, most recently vs. Drexel (2/14/07)

#### FREE THROWS

Season 1 at Georgetown (11/10/07) Career 8 vs. James Madison (1/28/06)

#### FREE THROW ATTEMPTS

Season	3 at Georgetown (11/10/07)
Career	11 vs. James Madison (1/28/06)

#### REBOUNDS

Seas

Care

son	1 at Georgetown (11/10/07
eer	8 vs. Richmond (12/31/06

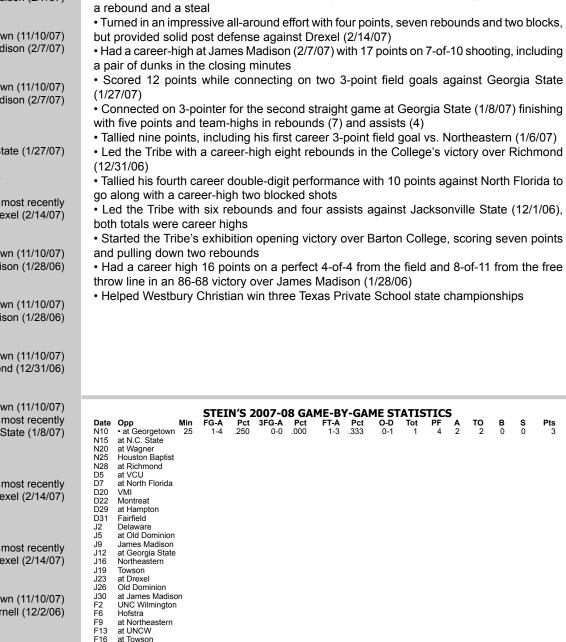
#### Assists

2 at Georgetown (11/10/07) 4, three times, most recently at Georgia State (1/8/07)
2, four times, most recently vs. Drexel (2/14/07)
OTS
2, four times, most recently vs. Drexel (2/14/07)
25 at Georgetown (11/10/07) 30 vs. Cornell (12/2/06)

5	1	ļ	2
			0



• Saw 16 minutes of action in the exhibition against St. Andrews, finishing with two points,



#### **STEIN'S CAREER STATISTICS**

Season	G-GS	Min-Avg	FG-A	Pct	3FG-A	Pct	FT-A	Pct	OR-DR	Reb-Avg	PF-FO	Α	то	Blk	St	Pts-Avg
2005-06	25-3	371-14.8	41-71	.577	0-6	.000	19-32	.594	19-30	49-2.0	44-1	18	33	4	9	101-4.0
2006-07	30-26	634-21.1	68-119	.571	9-26	.346	26-45	.578	29-68	97-3.2	83-2	35	49	15	11	171-5.7
2007-08	1-1	25-25.0	1-4	.250	0-0	.000	1-3	.333	1-1	2-2.0	4-0	2	2	0	0	3-3.0
Career	56-30	1030-18.4	110-194	.567	9-32	.281	46-80	.575	48-98	148-2.6	127-3	53	82	19	20	275-4.9
STEIN'S Season	S CAA S G-GS	STATISTIC Min-Ava	S FG-A	Pct	3FG-A	Pct	FT-A	Pct	OR-DR	Reb-Ava	PF-FO	Α	то	Bik	St	Pts-Ava

F20

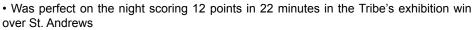
F27 at George M1 VCU • Games started

Drexel at George Mason

Season	G-GS	Min-Avg	FG-A	Pct	3FG-A	Pct	FT-A	Pct	OR-DR	Reb-Avg	PF-FO	Α	то	Blk	St	Pts-Avg
2005-06	17-1	270-15.9	28-51	.549	0-5	.000	18-30	.600	16-19	35-2.1	31-1	13	24	4	6	74-4.4
2006-07	18-17	394-21.9	47-86	.547	8-21	.381	12-19	.632	14-42	56-3.1	50-2	24	28	8	8	109-6.1
2007-08	0-0	0-0.0	0-0	.000	0-0	.000	0-0	.000	0-0	0-0.0	0-0	0	0	0	0	0-0.0
Career	35-18	664-19.0	75-137	.547	8-26	.308	30-49	.612	30-61	91-2.6	81-3	37	52	12	14	183-5.2

N.C. STATE | NOV. 15, 2007 | RALEIGH, N.C. | 7 PM

# Sr. - F - 6-7 - 210 - Naperville, Ill./Neuqua Valley



• Connected on 4-of-4 from the field, 2-of-2 from 3-point range and 2-of-2 from the charity strip, while adding four rebounds

CAA All-Academic Second Team honoree in 2006-07

• A key reserve for the Tribe averaging 13.2 minutes and 3.5 points per game off the bench, shooting 32.8 percent from 3-point range

• Had a pair of backdoor lay ups for four points to go along with three rebounds, two assists and a steal against Drexel (2/14/07)

• Pulled down a career-high five rebounds at UNCW (2/10/07)

• Played 19 minutes at Georgia State (1/8/07) and scored five straight points to answer a Panther run, including an NBA 3-pointer as the shot clock expired

• Gave W&M its first lead at George Mason (1/3/07) with a 3-pointer from the right wing midway through the first half

• Connected on a pair of 3-pointers during a two-minute span late in the first half to give the Tribe a halftime lead against Hampton (12/28/06)

• In his second career start vs. Towson (12/5/06), scored a career-high 10 points, while connecting on 3-of-6 from 3-point range

• Started his first career game against Jacksonville State (12/1/06) and finished with two points, two rebounds and an assist

• Notched then-career highs in minutes (18), points (9) and 3-point field goals made (3) against Navy (11/28/06)

• Knocked down his lone 3-point field goal on the season on his way to scoring a then career-high five points at Old Dominion (2/9/06)

					<b>'S 200</b>											
Date		Min	FG-A		3FG-A		FT-A		O-D	Tot	PF	Α	то	в	S	Pt
N10	at Georgetown	14	1-4	.250	1-4	.250	0-0	.000	0-0	0	1	1	0	0	0	
	at N.C. State															
N20	at Wagner															
N25	Houston Baptist															
N28	at Richmond															
D5	at VCU															
D7	at North Florida															
	VMI															
D22	Montreat															
D29	at Hampton															
D31	Fairfield															
J2	Delaware at Old Dominion															
J5 J9	James Madison															
J9 J12																
J12 J16	at Georgia State Northeastern															
J10 J19	Towson															
J23	at Drexel															
J23 J26	Old Dominion															
J30	at James Madiso	n														
F2	UNC Wilmington															
F6	Hofstra															
F9	at Northeastern															
F13	at UNCW															
F16	at Towson															
F20	Drexel															
F27	at George Masor	h														
M1	VCU	-														
	nes started															

### CARRABINE'S CAREER STATISTICS

Season	G-GS	Min-Avg	FG-A	Pct	3FG-A	Pct	FT-A	Pct	OR-DR	Reb-Avg	PF-FO	Α	то	Blk	St	Pts-Avg
2004-05	15-0	75-5.0	6-16	.375	2-10	.200	1-2	.500	2-4	6-0.4	5-0	3	1	0	3	15-1.0
2005-06	8-0	30-3.8	3-11	.273	1-6	.167	2-3	.667	0-4	4-0.5	0-0	0	2	0	0	9-1.1
2006-07	30-2	396-13.2	36-94	.383	22-67	.328	12-23	.522	9-42	51-1.7	14-0	13	11	1	6	106-3.5
2007-08	1-0	14-14.0	1-4	.250	1-4	.250	0-0	.000	0-0	0-0.0	1-0	1	0	0	0	3-3.0
Career	54-2	525-9.7	46-125	.368	26-87	.299	15-28	.536	11-50	61-1.1	19-0	17	14	1	9	133-2.5

#### **CARRABINE'S CAA STATISTICS** 3FG-A Reb-Avg Pct Pct FT-A Pct OR-DR PF-FO то Blk St Pts-Avg Season G-GS Min-Avg FG-A Δ 9-0 7-0 2004-05 52-5.8 .200 .200 6-0.7 1-0.1 4-9 444 1-5.500 2-4 0-1 4-0 0 10-1.1 0 2005-06 3-8 375 1-5 2-3 .667 0-0 Ō Ō 9-1.3 23-3.3 0 0 2006-07 18-1 261-14.5 21-59 356 12-40 300 9-18 500 6-29 35-1.9 11 63-3.5 9-0 0-0.0 0-0 000 0-0 2007-08 0-0 000 0-0 .000 0-0 0-0.0 0-0 0-0.0 Career 34-1 336-9.9 28-76 14-50 13-23 8-34 .368 280 .565 42-1.2 13-0 11 82-2.4

P
RALEIGH, N.C.
<b>V. 15, 2007</b>
NON
<b>STATE</b>
Z

## SINGLE-GAME HIGHS

<b>Роінтs</b> Season Career	3 at Georgetown (11/10/07) 10 vs. Towson (12/5/06)
FIELD GOALS Season Career	s 1 at Georgetown (11/10/07) 3 vs. Towson (12/5/06)
00.00	3 at Navy (11/28/06)
FIELD GOAL	
Season	4 at Georgetown (11/10/07)
Career	7 at Old Dominion (1/24/07) 7 at Navy (11/28/06)
3-POINT FIEL	
Season	1 at Georgetown (11/10/07)
Career	3 vs. Towson (12/5/06) 3 at Navy (11/28/06)
	D GOAL ATTEMPTS
Season	4 at Georgetown (11/10/07)
Career	7 at Navy (11/28/06)
	/S
Season Career	3 vs. Old Dominion (2/24/07)
Caleel	3 vs. Old Dominion (2/24/07)
FREE THROW	ATTEMPTS
Season Career	4 vs. Old Dominion (2/24/07)
Career	
REBOUNDS	
Season Career	5 at LINC M (2/10/07)
Career	5 at UNCW (2/10/07)
Assists	
Season Career	1 at Georgetown (11/10/07) 2, three times, most recently
Career	vs. Old Dominion (2/24/07)
-	· · · /
Steals Season	
Career	1, nine times, most recently
	vs. Old Dominion (2/24/07)
BLOCKED SH	IOTS
Season	
Career	1 vs. Northeastern (1/6/07)
MINUTES	
Season	14 at Georgetown (11/10/07)
Career	22 vs. Old Dominion (2/24/07)



assists at Drexel (2/21/07)

at Georgia State (1/8/07)

field

Barton College

#### **SINGLE-GAME HIGHS**

#### POINTS Season Career

(

Field <b>G</b> oals	
Season	1 at Georgetown (11/10/07)
Career	5 vs. Wagner (11/20/06)

2 at Georgetown (11/10/07)

12 vs. Wagner (11/20/06)

#### FIELD GOAL ATTEMPTS

1 at Georgetown (11/10/07) Season 10 vs. Wagner (11/20/06) Career

#### 3-POINT FIELD GOALS Season

2 vs. Wagner (11/20/06)

#### 3-POINT FIELD GOAL ATTEMPTS

5 vs. Wagner (11/20/06)

## **FREE THROWS**

Season Career

Career

Season

Career

2 at Delaware (1/13/07)

#### FREE THROW ATTEMPTS

Season Career 6 vs. Jacksonville State (12/1/06)

#### REBOUNDS

Sea Ca

ason	1 at Georgetown (11/10/07)
reer	4 at Holy Cross (11/25/06)

#### Assists Season

Career

STEALS	
Season	1 at Georgetown (11/10/07)
Career	2 at VCU (1/29/07)

3 at Drexel (2/21/07)

BLOCKED	SHOT
-	

Season	
Career	1, three times, most recently
	at Drexel (2/21/07)

11 at Georgetown

19 at Navy

IVIINUTES	
Season	

# Career

( )	JZ	Delaware
	J5	at Old Dominion
	J9	James Madison
	J12	at Georgia State
n (11/10/07)	J16	Northeastern
(11/28/06)	J19	Towson
(11/20/00)	J23	at Drexel

- .126 Old Dominion J30 at James Madison UNC Wilmington
- F2 F6 Hofstra

**Opp** at Georgetown

at Richmond at VCU at North Florida

VMI Montreat at Hampton Fairfield

at N.C. State at Wagner Houston Baptist

Date

N10 N15 N20 N25

N28 D5 D7

D20 D22 D29

D31

at Northeastern

Named to the Washington Post First-Team All-Metro squad as a senior
• A First-Team D.C. Examiner and WCAC All-Conference selection
• Named the Virginia Independent Schools State Player of the Year in 2006
Averaged 19.3 points, 8.6 rebounds, 2.0 assists and 2.0 blocks per game a

 Averaged game as a senior at Paul VI Catholic First W&M player from PVI since David Cully, who graduated from W&M in 1996 as the College's all-time blocked shots leader (248)

Played 21 minutes and scored 13 points while pulling down four rebounds, including three

• Tallied five points, including a 3-pointer, to go along with a career and team-high three

· Slammed a highlight reel two-handed dunk after driving the left baseline in the first half

• Scored his first collegiate points against Wagner (11/20/06) with 12 on 5-of-10 from the

· Played 12 minutes and finished with two points, three rebounds and a block against

• Came off the bench and scored four points with a blocked shot at Fairfield (2/17/07) · Led the W&M bench in scoring with seven points on 3-of-4 shooting from the field to go

#### SUMNER'S 2007-08 GAME-BY-GAME STATISTICS Min FT-A Pct 0-0 .000 FG-A Pct 3FG-A Pct 1-1 1.000 0-0 .000 О-D 1-0 Tot 1

SUMNE	R'S CA	REER STA	TISTICS													
Season	G-GS	Min-Avg	FG-A	Pct	3FG-A	Pct	FT-A	Pct	OR-DR	Reb-Avg	PF-FO	Α	то	Blk	St	Pts-Avg
2006-07	21-1	154-7.3	20-54	.370	3-17	.176	4-17	.235	12-7	19-0.9	4-0	6	14	3	6	47-2.2
2007-08	1-0	11-11.0	1-1	1.000	0-0	.000	0-0	.000	1-0	1-1.0	0-0	0	0	0	1	2-2.0
Career	22-1	165-7.5	21-55	.382	3-17	.176	4-17	.235	13-7	20-0.9	4-0	6	14	3	6	49-2.2
SUMNE	P'S CA	сотато а	FICS													

G-GS	Min-Avg	FG-A	Pct	3FG-A	Pct	FT-A	Pct	OR-DR	Reb-Avg	PF-FO	Α	то	Blk	St	Pts-Avg
12-0	67-5.6	9-19	.474	1-5	.200	4-10	.400	4-5	9-0.8	2-0	4	9	0	4	23-1.9
0-0	0-0.0	0-0	.000	0-0	.000	0-0	.000	0-0	0-0.0	0-0	0	0	0	0	0-0.0
12-0	67-5.6	9-19	.474	1-5	.200	4-10	.400	4-5	9-0.8	2-0	4	9	0	4	23-1.9
	<b>G-GS</b> 12-0 0-0	G-GSMin-Avg12-067-5.60-00-0.0	12-0         67-5.6         9-19           0-0         0-0.0         0-0	G-GS         Min-Avg         FG-A         Pct           12-0         67-5.6         9-19         .474           0-0         0-0.0         0-0         .000	G-GS         Min-Avg         FG-A         Pct         3FG-A           12-0         67-5.6         9-19         .474         1-5           0-0         0-0.0         0-0         .000         0-0	G-GS         Min-Avg         FG-A         Pct         3FG-A         Pct           12-0         67-5.6         9-19         .474         1-5         .200           0-0         0-0.0         0-0         .000         0-0         .000	G-GS         Min-Avg         FG-A         Pct         3FG-A         Pct         FT-A           12-0         67-5.6         9-19         .474         1-5         .200         4-10           0-0         0-0.0         0-0         .000         0-0         .000         0-0	G-GS         Min-Avg         FG-A         Pct         3FG-A         Pct         FT-A         Pct           12-0         67-5.6         9-19         .474         1-5         .200         4-10         .400           0-0         0-0.0         0-0         .000         0-0         .000         0-0         .000	G-GS         Min-Avg         FG-A         Pct         3FG-A         Pct         FT-A         Pct         OR-DR           12-0         67-5.6         9-19         .474         1-5         .200         4-10         .400         4-5           0-0         0-0.0         0-0         .000         0-0         .000         0-0         .000         0-0	G-GS         Min-Avg         FG-A         Pct         3FG-A         Pct         FT-A         Pct         OR-DR         Reb-Avg           12-0         67-5.6         9-19         .474         1-5         .200         4-10         .400         4-5         9-0.8           0-0         0-0.0         0-0         .000         0-0         .000         0-0         .000         0-0         .000         0-0         .000         0-0         .000         0-0         .000         0-0         .000         0-0         .000         0-0         .000         0-0         0-0         0-0.0	G-GS         Min-Avg         FG-A         Pct         3FG-A         Pct         FT-A         Pct         OR-DR         Reb-Avg         PF-FO           12-0         67-5.6         9-19         .474         1-5         .200         4-10         .400         4-5         9-0.8         2-0           0-0         0-0.0         0-0         .000         0-0         .000         0-0         .000         0-0         0-0         0-0	G-GS         Min-Avg         FG-A         Pct         3FG-A         Pct         FT-A         Pct         OR-DR         Reb-Avg         PF-FO         A           12-0         67-5.6         9-19         .474         1-5         .200         4-10         .400         4-5         9-0.8         2-0         4           0-0         0-0.0         0-0         .000         0-0         .000         0-0         000         0-0         0	G-GS         Min-Avg         FG-A         Pct         3FG-A         Pct         FT-A         Pct         OR-DR         Reb-Avg         PF-FO         A         TO           12-0         67-5.6         9-19         .474         1-5         .200         4-10         .400         4-5         9-0.8         2-0         4         9           0-0         0-0.0         0-0         .000         0-0         .000         0-0         .000         0-0         0-0         0         0         0	G-GS         Min-Avg         FG-A         Pct         3FG-A         Pct         FT-A         Pct         OR-DR         Reb-Avg         PF-O         A         TO         Blk           12-0         67-5.6         9-19         .474         1-5         .200         4-10         .400         4-5         9-0.8         2-0         4         9         0           0-0         0-0.0         0-0         .000         0-0         .000         0-0         0-0         0-0         0         0         0	G-GS         Min-Avg         FG-A         Pct         3FG-A         Pct         FT-A         Pct         OR-DR         Reb-Avg         PF-FO         A         TO         Blk         St           12-0         67-5.6         9-19         .474         1-5         .200         4-10         .400         4-5         9-0.8         2-0         4         9         0         4           0-0         0-0.0         0-0         .000         0-0         .000         0-0         0-0.0         0         0         0         0         0

Pts

то **B** 0 s

**A** 0

N.C.



offensive boards, in the Tribe's exhibition victory over St. Andrews

· Pulled down three rebounds, all offensive, against the Seahawks

along with a career-high two steals at VCU (1/29/07)

Made first career start against Cornell (12/2/06)



# Jr. - F - 6-9 - 235 - Stafford. Va./North Stafford



## • Pulled down six rebounds in a start against No. 5 Georgetown (11/10/07)

· Started the Tribe's exhibition win over St. Andrews and finished with five points and four rebounds in 19 minutes

 Equalled his career high with eight points against Georgia State (1/27/07), including a thunderous baseline dunk

· Played a career-high 26 minutes and pulled down four rebounds at Old Dominion (1/24/07)

· Had a career-high two blocked shots vs. Cornell (12/2/06)

• Started his first game of the season and second of his career at Navy (11/28/06)

 Turned in an all-around solid performance against Wagner (11/20/06) with seven points. five rebounds and a career-high three assists in 15 minutes off the bench

 Came off the bench in Tribe's exhibition win over Barton College, finishing with three points, three rebounds and two assists in 14 minutes of action

• Earned his first career start against Hofstra (2/20/06)

• In his first career game against Maine (11/18/05), knocked down a pair of 3-point field goals on his way to six points, four rebounds and two assists in 15 minutes

• Tallied a season-high eight points on 3-of-5 from the field to go along with a career-best seven rebounds against Delaware (2/15/06)

• Led the team in rebounding on three occasions, including back-to-back games with seven boards against Delaware (2/15/06) and four vs. Hofstra (2/20/06)

- Selected to the Virginia Group AAA All-State Second-Team by the Associated Press
- · Set North Stafford High School's career scoring record with 1,464 points

Data	0nn	Min	DARN FG-A	Pct	3FG-A		FT-A		0-D	Tot	PF	Ă	то	Б	s	Pts
Date N10	• at Georgetown		1-3	.333	0-0	.000	гі-А 0-0	.000	1-5	6	2	1	<b>TO</b> 1	<b>B</b> 0	0	2
N15	at N.C. State	23	1-5	.555	0-0	.000	0-0	.000	1-5	0	2			0	0	2
N20	at Wagner															
N25	Houston Baptist															
	at Richmond															
D5	at VCU															
D7	at North Florida															
	VMI															
D22	Montreat															
	at Hampton															
D31	Fairfield															
J2	Delaware															
J5	at Old Dominion															
J9 J12	James Madison															
J12 J16	at Georgia State Northeastern															
J19	Towson															
J23	at Drexel															
J26	Old Dominion															
J30	at James Madiso	n														
F2	<b>UNC</b> Wilmington															
F6	Hofstra															
F9	at Northeastern															
F13	at UNCW															
F16	at Towson															
F20	Drexel															
F27	at George Masor	1 I														
M1	VCU nes started															

#### DARNELL'S CAREER STATISTICS

Season	G-GS	Min-Avg	FG-A	Pct	3FG-A	Pct	FT-A	Pct	OR-DR	Reb-Avg	PF-FO	Α	то	Blk	St	Pts-Avg
2005-06	21-1	237-11.3	23-60	.383	4-18	.222	5-8	.625	14-32	46-2.2	5-0	13	13	3	3	55-2.6
2006-07	28-2	292-10.4	20-52	.385	4-14	.286	8-18	.444	12-37	49-1.8	31-0	18	20	5	4	52-1.9
2007-08	1-1	29-29.0	1-3	.333	0-0	.000	0-0	.000	1-5	6-6.0	2-0	1	1	0	0	2-2.0
Career	50-4	558-11.2	44-115	.383	8-32	.250	13-26	.500	27-74	101-2.0	36-0	31	33	8	7	109-2.2

#### DARNELL'S CAA STATISTICS

Season	G-GS	Min-Avg	FG-A	Pct	3FG-A	Pct	FT-A	Pct	OR-DR	Reb-Avg	PF-FO	Α	то	Blk	St	Pts-Avg
2005-06	15-1	174-11.6	16-47	.340	2-13	.154	5-8	.625	12-23	35-2.3	3-0	9	10	3	3	39-2.6
2006-07	16-0	167-10.4	11-30	.367	2-10	.200	7-14	.500	7-21	28-1.8	17-0	8	6	3	2	31-1.9
2007-08	0-0	0-0.0	0-0	.000	0-0	.000	0-0	.000	0-0	0-0.0	0-0	0	0	0	0	0-0.0
Career	31-1	344-11.1	27-77	.351	4-23	.174	12-22	.545	19-44	63-2.0	20-0	17	16	6	5	70-2.3

#### **SINGLE-GAME HIGHS**

#### POINTS Season 2 at Georgetown (11/10/07) Career 8 vs. Georgia State (1/27/07) 8 vs. Delaware (2/15/06) FIELD GOALS Season 1 at Georgetown (11/10/07) Career 3, five times, most recently vs. Georgia State (1/27/07) FIELD GOAL ATTEMPTS 3 at Georgetown (11/10/07) Season 6 vs. Georgia State (2/4/06) Career 6 at UNC Wilmington (1/7/06) 3-POINT FIELD GOALS Season Career 2 vs. Maine (11/18/05) **3-POINT FIELD GOAL ATTEMPTS** Season Career 3 at George Mason (1/3/07) 3 at Towson (12/3/05) FREE THROWS Season Career 2, three times, most recently at VCU (1/29/07) **FREE THROW ATTEMPTS** Season 2, nine times, most recently Career at VCU (1/29/07) REBOUNDS 6 at Georgetown (11/10/07) Season Career 7 vs. Delaware (2/15/06) Assists 1 at Georgetown (11/10/07) Season 3, four times, most recently Career vs. Cornell (12/2/06) STEALS Season Career

1, seven times, most recently at Drexel (2/21/07)

#### **BLOCKED SHOTS** Season Career

2 vs. Cornell (12/2/06)

MINUTES Season Career

29 at Georgetown (11/10/07) 29 at Georgetown (11/10/07)

#### **SINGLE-GAME HIGHS**

## POINTS

Season

10 at Mississippi St. (2/14/07) Career 10, vs. Texas-Pan American (12/30/05)

FIELD GOALS

Season Career 4, vs. Texas-Pan Am. (12/30/05)

#### FIELD GOAL ATTEMPTS

Season 8 vs. Texas-Pan Am. (12/30/05) Career

#### 3-POINT FIELD GOALS

Season 2, four times, most recent Career at Mississippi St. (2/14/07)

#### **3-POINT FIELD GOAL ATTEMPTS**

Season 4 at Mississippi St. (2/14/07) Career 4 vs. Western Illinois (1/1/06)

#### FREE THROWS

Season

Career

RFB Sea Care

Season Career 3, five times, most recent vs. Tennessee (2/24/07)

#### FREE THROW ATTEMPTS

4, fivetimes, most recent vs. Tennessee (2/24/07)

#### Must sitout the 2007-08 season due to NCAA transfer rules and will be eligible to play for the Tribe during the 2008-09 season after spending his first two seasons at Arkansas Helped the Razorbacks advance to the NCAA Tournament and produce a pair of 20-win seasons

Jr. - G - 6-1 - 186 - Jersey City. N.J./St. Anthonys

• Finished with a career-high 10 points on 2-of-4 shooting from 3-point range to go along with three rebounds and three assists, while playing 25 minutes in a start against Mississippi State (2/14/07)

· Dished out four or more assists on five occasions, including five in victories over UMKC (12/2/06) and Oakland (12/14/06)

• In his collegiate debut against Portland State (11/18/05), scored seven points to go along with six assists and four rebounds

• Hit a halfcourt, bank shot at the halftime buzzer to give Arkansas a 39-36 lead against Texas Tech and the play was voted second on ESPN's "Plays of the Day" for Dec. 21

· Missed his senior season due to a broken bone in his right foot

• As a junior, led St. Anthony to a 30-0 record and a national ranking of No. 2 in the country by USAToday

 Averaged 15 points, eight assists and four steals per game under the direction of legendary high school coach Bob Hurley

· Garnered second-team all-state honors and first-team all-junior accolades that season • Prior to his injury, was rated the No. 128 player nationally by recruiting website Rivals. com

 Father, Bob McCurdy, played at Richmond and earned All-America honors, while leading the nation in scoring with 33 points per game in 1975

 Mother, Cindy, is a part of the well-known Shepherd family from Indiana, which includes her father (William) and brothers (Billy and Dave) are all in the Indiana High School Basketball Hall of Fame, and both Billy (1968) and Dave (1970) were named Indiana Mr. Basketball

REBOUNDS	<b>i</b>																
Season	-				Macur	2007	<u> </u>				CTAT	TOT					
Career	4, three times, most recent vs. Louisiana Tech (12/30/06)	<b>Date</b> N10 N15 N20	<b>Opp</b> at Georgetown at N.C. State at Wagner	Min	McCUF FG-A	3FG-A	Pct	FT-A DNP	Pct	O-D		1511 PF	A	то	в	S	Pts
Assists Season	-	N25 N28 D5	Houston Baptist at Richmond at VCU														
Career	6 vs. Portland St. (11/18/05)	D7 D20 D22	at North Florida VMI Montreat														
STEALS		D29	at Hampton														
Season	-	D31 J2	Fairfield Delaware														
Career	3 vs. Southern Illinois (11/23/06)	J2 J5	at Old Dominion														
	3 vs. Western Illinois (1/1/06)	J9 J12 J16	James Madison at Georgia State Northeastern	•													
BLOCKED S	Sнотs	J19	Towson														
Season	- · · · ·	J23 J26	at Drexel Old Dominion														
Career	1 at Florida (1/9/07)	J30 F2 F6	at James Madis UNC Wilmingtor Hofstra														
MINUTES		F9 F13	at Northeastern at UNCW														
Season	-	F16	at Towson														
Career	25 at Mississippi St. (2/14/07)	F20 F27 M1	Drexel at George Maso VCU	n													
		• Gan	nes started														

McCUR	DY'S C	AREER ST	ATISTICS	5												
Season	G-GS	Min-Avg	FG-A	Pct	3FG-A	Pct	FT-A	Pct	OR-DR	Reb-Avg	PF-FO	Α	то	Blk	St	Pts-Avg
2005-06	30-0	232-7.7	18-56	.321	11-32	.344	7-10	.700	3-21	24-0.8	22-0	40	18	0	6	54-1.8
2006-07	31-6	288-9.3	12-41	.293	8-23	.348	22-29	.759	2-29	31-1.0	40-1	40	32	1	12	54-1.7
2007-08					Resh	nirt (Trar	isfer)									
Career	61-6	520-8.5	30-97	.309	19-55	.345	29-39	.744	5-50	55-0.9	62-1	80	50	1	18	108-1.8

NOV. **15, 2007 | RALEIGH, N.C.** 7 PN

N\_C

STATE

# Sr. - F - 6-6 - 225 - Burke, Va./Lake Braddock



SINGLE-GAME HIGHS

#### POINTS Season Saw four minutes of action in W&M's exhibition contest against St. Andrews and pulled 4 vs. UNC Wilmington (2/3/07) Career down a rebound 4 vs. Longwood (12/1/04) • Equalled a career-high playing 18 minutes off the bench at James Madison and pulled down a season-high three rebounds FIELD GOALS Season · Came off the bench and provided a spark in 11 minutes of action against UNC Wilmington Career 2 vs. UNC Wilmington (2/3/07) (2/3/07)· Equalled his career high against the Seahawks for four points on 2-of-2 shooting to go FIELD GOAL ATTEMPTS along with a blocked shot Season • Capped the Tribe's 81-65 win over Georgia State (1/27/07) with a two-handed dunk Career 3 at UNC Greensboro (12/20/04) Saw first action of the 2006-07 season against Wagner (11/20/06) and scored two points **3-POINT FIELD GOALS** · Walk on forward from Burke, Va. Season Career None • Appeared in nine games, averaging 0.3 points and 0.7 rebounds per game in 2005-06 Notched a season-high two points in six minutes of action at Towson (12/3/05) **3-POINT FIELD GOAL ATTEMPTS** · Pulled down a season-high three rebounds in the season-opening victory over Maine Season (11/18/05)Career 1 at George Mason (1/29/05) • Played in 14 games and earned first career start against Hofstra (1/31/05) as a freshman **FREE THROWS** Scored a career-high four points against Longwood (12/1/04) Season • Pulled down four rebounds, including three offensive, at UNC Greensboro (12/20/04) 2 vs. Longwood (12/1/04) Career FREE THROW ATTEMPTS Season Career 2 at UNC Wilmington (2/10/07) 2 vs. Hofstra (2/20/06) REBOUNDS Season Career 4 at UNC Greensboro (12/20/04) Assists STRATTON'S 2007-08 GAME-BY-GAME STATISTICS Season **Opp** at Georgetown at N.C. State FG-A Pct 3FG-A Pct FT-A Pct O-D Tot PF то в s Pts Min Date Α N10 Career 1, four times, most recently N15 N20 N25 at UNC Wilmington (2/10/07) at Wagner Houston Baptist N28 at Richmond **S**TEALS at VCU D5 D7 at North Florida Season D20 D22 D29 VMI Montreat Career 1, four times, most recently at James Madison (2/7/07) at Hampton Fairfield D29 D31 J2 J5 J9 J12 J16 Delaware BLOCKED SHOTS at Old Dominion James Madison at Georgia State Season 1 vs. UNC Wilmington (2/3/07) Career Northeastern J19 J23 J26 Towson at Drexel Old Dominion 1 vs. Hofstra (2/20/06) at James Madison UNC Wilmington J30 MINUTES F2 F6 Season Hofstra at Northeastern at UNCW F9 18 at James Madison (2/7/07) Career F13 F16 18 at Hofstra (1/31/05) at Towson Drexel F20 F27 M1 at George Mason VCU Games started

### STRATTON'S CAREER STATISTICS

<b>U</b> IIIAI I																
Season	G-GS	Min-Avg	FG-A	Pct	3FG-A	Pct	FT-A	Pct	OR-DR	Reb-Avg	PF-FO	Α	то	Blk	St	Pts-Avg
2004-05	14-1	82-5.9	5-9	.556	0-1	.000	2-2	1.000	7-7	14-1.0	6-0	2	5	0	1	12-0.9
2005-06	9-0	24-2.7	1-3	.333	0-0	.000	1-2	.500	2-4	6-0.7	1-0	1	1	1	2	3-0.3
2006-07	9-0	48-5.3	4-5	.800	0-0	.000	1-3	.333	1-3	4-0.4	5-0	1	3	1	1	9-1.0
2007-08	0-0	0-0.0	0-0	.000	0-0	.000	0-0	.000	0-0	0-0.0	0-0	0	0	0	0	0-0.0
Career	32-1	154-4.8	10-17	.588	0-1	.000	4-6	.667	10-14	24-0.8	14-0	4	9	2	4	24-0.8

#### STRATTON'S CAA STATISTICS

Season	G-GS	Min-Avg	FG-A	Pct	3FG-A	Pct	FT-A	Pct	OR-DR	Reb-Avg	PF-FO	Α	то	Blk	St	Pts-Avg
2004-05	7-1	51-7.3	2-3	.667	0-1	.000	0-0	.000	2-3	5-0.7	6-0	0	2	0	1	4-0.6
2005-06	8-0	18-2.3	1-2	.500	0-0	.000	1-2	.500	0-3	3-0.4	1-0	1	1	1	2	3-0.4
2006-07	6-0	41-6.8	3-4	.750	0-0	.000	1-3	.333	0-3	3-0.8	5-0	1	2	1	1	7-1.4
2007-08	0-0	0-0.0	0-0	.000	0-0	.000	0-0	.000	0-0	0-0.0	0-0	0	0	0	0	0-0.0
Career	21-1	110-5.2	6-9	.667	0-1	.000	2-5	.400	2-9	11-0.6	14-0	2	5	2	4	14-0.7

#### SINGLE-GAME HIGHS

**Р**оімтs Season Career

FIELD GOALS Season Career

FIELD GOAL ATTEMPTS Season Career

**3-POINT FIELD GOALS** Season Career

**3-POINT FIELD GOAL ATTEMPTS** Season Career

FREE THROWS Season Career

FREE THROW ATTEMPTS Season Career

REBOUNDS Season Career



KITTS' CAREER STATISTICS																
Season	G-GS	Min-Avg	FG-A	Pct	3FG-A	Pct	FT-A	Pct	OR-DR	Reb-Avg	PF-FO	Α	то	Blk	St	Pts-Avg
2007-08	0-0	0-0.0	0-0	.000	0-0	.000	0-0	.000	0-0	0-0.0	0-0	0	0	0	0	0-0.0
Career	0-0	0-0.0	0-0	.000	0-0	.000	0-0	.000	0-0	0-0.0	0-0	0	0	0	0	0-0.0
KITTS'	KITTS' CAA STATISTICS															
Season	G-GS	Min-Avg	FG-A	Pct	3FG-A	Pct	FT-A	Pct	OR-DR	Reb-Avg	PF-FO	Α	то	Blk	St	Pts-Avg
2007-08	0-0	0-0.0	0-0	.000	0-0	.000	0-0	.000	0-0	0-0.0	0-0	0	0	0	0	0-0.0
Career	0-0	0-0.0	0-0	.000	0-0	.000	0-0	.000	0-0	0-0.0	0-0	0	0	0	0	0-0.0



# Fr. - F - 6-9 - 210 - Holly Springs, N.C./Middle Creek

AT N.C. STATE | NOV. 15, 2007 |

**RALEIGH, N.C.** 

| 7 PM

<u>99</u>

Saw action in against St. Andrews and finished with three rebounds and an assist in five minutes

• During his senior campaign, led Middle Creek to its first Tri-Eight Conference championship and the school's first-ever 4-A state playoff appearance and victory

• A three-time all-conference player

 $\bullet$  Selected as a North Carolina All-Star for the 10th Annual Carolinas All-State Classic and led his team in rebounding with 10

A McDonald's All-American nominee

• As a senior, scored 17 points and pulled down 11 rebounds to help Middle Creek to a 59-46 victory over Apex in the Tri-Eight Conference tournament

- Scored a season-high 29 points against Panther Creek on Jan. 9
- Averaged 19 points and 12 rebounds as a junior.
- Earned MVP honors at the 2006 North Carolina State Games Tournament
- Played AAU basketball for the Carolina Celtics and Garner Road in Raleigh



#### GAME I #5/5 GEORGETOWN 68, W&M 53 NOVEMBER 10, 2007

									10,	, 20	07							
			tot		3-		<i>a</i> .			oun		4	_			_		
а.	W&N 02	Schneider, a	fga 5	<b>fg</b> 12	fga 4	π 8	fta 0	<b>of</b> 0	de 3	tot 4	pt 7	<b>tp</b> 0	а 14	to 4	blk 4	<b>s</b> 0	min 2	38
η.	11	Mann, g	3	11	2	9	0	0	2	5	7	1	8	2	0	0	1	29
έ.	13	Kisielius, g	6	14	1	7	3	4	1	1	2	3	16	3	2	Õ	1	34
1	15	Stein, f	1	4	0	0	1	3	0	1	1	4	3	2	2	0	0	25
1	23	Darnell, f	1	3	0	0	0	0	1	5	6	2	2	1	1	0	0	29
	00	Hess	0	0	0	0	0	0	0	0	0	0	0	0	1	0	0	2
1	04 12	Smith Barnett	2 0	6 1	1 0	4 1	0	0 0	1 0	2 1	3 1	3 0	5 0	0 0	1 0	1 0	0 0	17 1
	20	Carrabine	1	4	1	4	0	0	0	0	0	1	3	1	0	0	0	14
	22	Sumner	1	1	ò	0	0	0	1	ő	1	0	2	0	0	0	1	11
		Team	-		-	-	•	-	2	2	-	-	-	-	-	-		
		Totals	20	56	9	33	4	7	9	21	30	14	53	13	11	1	5	200
		AL FG%	1st Half:								2 28.					: 35.		
		FG% row %	1st Half: 1st Half:								1 19. 50.0					: 27.: : 57.		
	1 111	1010 /0			0.07	5		Znu				/0		0	ame	. 57.	1 70	
1	Gao	rgetown	tot fg	-fg fga	3-  fa	pt fga	ft	fta		oun de		pf	tp	а	to	blk	s	min
	02	Wallace, q	5	9	4	7	1	2	0	0	0	1	15	4	1	0	2	33
	03	Summers, f	3	6	2	5	2	2	0	6	6	4	10	0	2	0	0	23
	21	Sapp, g	6	12	3	7	3	5	1	5	6	2	18	6	4	0	1	33
	33	Ewing, f	0	2	0	1	0	0	1	2	3	0	0	0	1	1	3	28
	55 01	Hibbert, c Macklin	9 0	11 1	0	0 0	5 0	8 0	2 1	6 1	8 2	2 0	23 0	1 0	1 0	3 0	0 0	28 18
	04	Wright	0	1	0	1	0	0	0	ò	0	1	0	1	3	0	0	9
	05	Rivers	ŏ	2	ŏ	2	ŏ	ŏ	ŏ	3	3	3	ŏ	ò	1	ŏ	1	16
	15	Freeman	1	4	0	3	0	0	0	3	3	1	2	0	1	0	0	12
												~	0	0	0	0	0	0+
	22	Crawford	0	0	0	0	0	0	0	0	0	0	0	0	•	0	•	
	22	Team	-	-	Ũ			-	2	2	4		-				-	
		Team Totals	24	48	9	26	0 11	0 17				0 14	<b>68</b>		14	4	7	200
•	тот	Team Totals AL FG%	24 1st Half:	<b>48</b> 11-26	<b>9</b> 6 42.:	<b>26</b> 3%		17 2nd	2 7 Half:	2 28 13-2	4 35 22 59	<b>14</b> 9.1%	-	<b>12</b> Gi	14 ame	<b>4</b> : 50.	<b>7</b> 0%	
	TOT/ 3-Pt.	Team Totals AL FG% FG%	24 1st Half: 1st Half:	<b>48</b> 11-26 6-17	<b>9</b> 6 42.: 35.3	<b>26</b> 3% %		17 2nd 2nd	2 7 Half: Half:	2 28 13-2 3-9	4 35 22 59 33.3	<b>14</b> 9.1% %	-	<b>12</b> Gi	14 ame ame	<b>4</b> : 50. : 34.	7 0% 6%	
	TOT/ 3-Pt.	Team Totals AL FG%	24 1st Half:	<b>48</b> 11-26 6-17	<b>9</b> 6 42.: 35.3	<b>26</b> 3% %		17 2nd 2nd	2 7 Half: Half:	2 28 13-2 3-9	4 35 22 59	<b>14</b> 9.1% %	-	<b>12</b> Gi	14 ame ame	<b>4</b> : 50.	7 0% 6%	
	TOT/ 3-Pt. F Th	Team Totals AL FG% FG% row % ials: Brian O'O	24 1st Half: 1st Half: 1st Half: Connell, V	<b>48</b> 11-26 6-17 7-10 Villiam	<b>9</b> 3 42.3 35.3 70.0 n Bus	<b>26</b> 3% % %	11 d Cor	17 2nd 2nd 2nd	2 7 Half: Half: Half:	2 28 13-2 3-9 4-7	4 35 22 59 33.3	<b>14</b> 9.1% %	-	<b>12</b> Gi	14 ame ame	<b>4</b> : 50. : 34.	7 0% 6%	
	TOT/ 3-Pt. F Th Offic Tech	Team Totals AL FG% FG% row %	24 1st Half: 1st Half: 1st Half: Connell, V illiam & N	<b>48</b> 11-26 6-17 7-10 Villiam	<b>9</b> 3 42.3 35.3 70.0 n Bus	<b>26</b> 3% % %	11 d Cor	17 2nd 2nd 2nd	2 7 Half: Half: Half:	2 28 13-2 3-9 4-7	4 35 22 59 33.3	<b>14</b> 9.1% %	-	<b>12</b> Gi	14 ame ame	<b>4</b> : 50. : 34.	7 0% 6%	
•	TOT/ 3-Pt. F Th Offic Tech Atter	Team Totals AL FG% FG% row % ials: Brian O'O nical fouls: W ndance: 11364 e by Periods	24 1st Half: 1st Half: 1st Half: Connell, V illiam & N	48 11-26 6-17 7-10 Villiam lary-T 1st	<b>9</b> 3 42.3 35.3 70.0 n Bus	26 3% % sh, Eq Geo	11 d Cor orgeto	17 2nd 2nd 2nd	2 7 Half: Half: Half: Team	2 28 3-9 4-7	4 35 22 59 33.3	<b>14</b> 9.1% %	-	<b>12</b> Gi	14 ame ame	<b>4</b> : 50. : 34.	7 0% 6%	
	TOT/ 3-Pt. F Th Offic Tech Atter Scor Willia	Team Totals AL FG% FG% row % iials: Brian O'C nical fouls: W indance: 11364	24 1st Half: 1st Half: 1st Half: Connell, V illiam & N	<b>48</b> 11-26 6-17 7-10 Villiam lary-T	<b>9</b> 3 42.3 35.3 70.0 n Bus	26 3% % sh, Ec Geo	11 d Cor	17 2nd 2nd 2nd	2 7 Half: Half: Half: Team	2 28 3-9 4-7	4 35 22 59 33.3	<b>14</b> 9.1% %	-	<b>12</b> Gi	14 ame ame	<b>4</b> : 50. : 34.	7 0% 6%	

AT N.C. STATE | NOV. 15, 2007 | RA

30

# 2006-07 William and Mary Basketball William and Mary Season Schedule/Results & Leaders (as of Nov 10, 2007) All games

RECORD: ALL GAMES CONFERENCE NON-CONFERENCE	OVERALL (0-1) (0-0) (0-1)	HOME (0-0) (0-0) (0-0)	(0 (0	WAY -1) -0) -1)	NEUTRAL (0-0) (0-0) (0-0)	
DATE TIME OPPONENT		SCORE	ATTEND	HIGH POINTS		HIGH REBOUNDS
11/10/07 12:00 pm at Georgetown	n	53-68	L 11364	(16)Kisielius,	Laimis	(7)Mann, Nathan (7)Schneider, David
* - Conference game ATTENDANCE SUMMARY HOME AWAY NEUTRAL TOTAL		0 1 1 0	TALS / 0 1364 0 1364	AVG/GAME 0 11364 0 11364		

# 2006-07 William and Mary Basketball William and Mary Combined Team Statistics (as of Nov 10, 2007) All games

RECORD: ALL GAMES CONFERENCE NON-CONFERENCE		(0 (0	(ERAL )-1) )-0) )-1)	L	(0 (0	IOME )-0) )-0) )-0)		(	AW (0- (0-	1) 0)				(0 (0	UTR -0) -0) -0)	1		
## Player GP-GS	MinAvg			3-P 3FG-FGA		FT-FTA	Pct	R Off D				PF	F0	A	to i	31k S	it]	Pts Avg
00 Hess, Steven         1-0           02 Schneider, David         1-1           04 Smith, Alex         1-0           11 Mann, Nathan         1-1           12 Barnett, Marcus         1-0           13 Kisielius, Laimis         1-1           15 Stein, Peter         1-1           20 Carrabine, Kyle         1-0           22 Sumner, Danny         1-0           23 Darnell, Chris         1-1	2 2.0 38 38.0 17 17.0 29 29.0 1 1.0 34 34.0 25 25.0 14 14.0 11 11.0 29 29.0	0-0 5-12 2-6 3-11 0-1 6-14 1-4 1-4 1-4 1-1 1-3	.000 .417 .333 .273 .000 .429 .250 .250 1.000 .333	0-0 4-8 1-4 2-9 0-1 1-7 0-0 1-4 0-0 0-0	.000 .500 .250 .222 .000 .143 .000 .250 .000	0-0 0-0 0-0 0-0 3-4 1-3 0-0 0-0 0-0	.000 .000 .000 .000 .750 .333 .000 .000	0 3 1 2 0 1 0 0 1 1 1 0	0 4 2 5 1 1 1 0 0 5 2	3 7 1 2 1 0 1 6	7.0 3.0 7.0 1.0 2.0 1.0 0.0 1.0	0 0 3 1 0 3 4 1 0 2 0	0 0 0 0 0 0 0 0 0	0 4 0 2 0 3 2 1 0 1	1 4 1 0 2 2 0 0 1 0	0 0 1 0 0 0 0 0 0	0 2 0 1 0 1 0 1 0	0 0.0 14 14.0 5 5.0 8 8.0 0 0.0 16 16.0 3 3.0 3 3.0 2 2.0 2 2.0
Total 1	200	20-56	.357	9-33	.273	4-7	.571	9	21	30	30.0	14	0	13	11	1	5	53 53.0
Opponents 1	200	24-48	. 500	9-26	.346	11-17	.647	7	28	35	35.0	14	0	12	14	4	7	68 68.0
TEAM STATISTICS	W8	М	OPF		DATE			PONENT							/L	SC0		ATTEND
SCORING Points per game Scoring margin FIELD GOALS-ATT Field goal pct 3 POINT FG-ATT 3-point FG pct	53. -15. 20-5 .35 9-3 .27	0 6 7 3 3	68 68.0 - 24-48 .500 9-26 .346		11/1	0/07	at Ge	eorgeto	own						L	53-	68	11364
3-pt FG made per game FREE THROWS-ATT Free throw pct REBOUNDS Rebounds per game Rebounding margin	30. -5.	7 1 0 0 0	9.0 11-17 .647 35 35.0	, , )														
ASSISTS Assists per game TURNOVERS Turnovers per game Turnover margin Assist/turnover ratio	11. +3. 1.	0 1 0 0 2	12 12.0 14 14.0 - 0.9	) 														
STEALS Steals per game BLOCKS Blocks per game WINNING STREAK Home win streak	5. 1.	1	7 7.0 4 4.0 -	)														
ATTENDANCE Home games-Avg/Game Neutral site-Avg/Game		0	11364 1-11364 0-0	ł														
SCORE BY PERIODS:	1st	2nd	Total															
William and Mary Opponents		23 - 33 -	- 53 - 68															

# 2006-07 William and Mary Basketball William and Mary Team Game-by-Game Comparison (as of Nov 10, 2007) All games

Georgetown		Opponent
30/35	/	lst
23/33	/	2nd
53-68	/	Score
(15)	ł	Mar
20-56/24-48	/	lst 2nd Score Mar TotalFG
.357/.500	/	FG Pct
9-33/ 9-26	/	FG Pct 3-Pointers 3FG Pct Free Throws
.273/.346	/	3FG Pct
4-7 /11-17	/	Free Throws
1/.647	/	FT Pct
30/35 (5)	/	Rebounds
30/35 (5) 13/12 11/14 1/4 5/7 14/14	///	Assist TOver Block Steal Fouls
¥ 1/4	·/	• Block
5/7	/	Steal
14/14	/	Fouls

Note: Game totals are displayed in the format TEAM/OPPONENT for each category

# 2006-07 William and Mary Basketball William and Mary Team Game-by-Game (as of Nov 10, 2007) All games

## TEAM STATISTICS

				T0TA	L	3-PT	RS			REB0	DUNDS								
Opponent	Date	Score	W/L	FG-FGA	Pct	3FG-FGA	Pct	FT-FTA	Pct	Off Def	Tot	Avg	PF	A	т0	B1k S	St1	Pts-	Avg
at Georgetown	11/10/07	53-68	L	20-56	.357	9-33	.273	4-7	.571	9 21	30	30.0	14	13	11	1	5	53	53.0
William and Mary Opponents		53 68		20-56 24-48						9 21 7 28									53.0 68.0

Games played: 1	Rebounds/game: 30.0
Points/game: 53.0	Assists/game: 13.0
FG Pct: 35.7	Turnovers/game: 11.0
3FG Pct: 27.3	Assist/turnover ratio: 1.2
FT Pct: 57.1	Steals/game: 5.0
	Blocks/game: 1.0

# 2006-07 William and Mary Basketball William and Mary Game-by-Game Points-Rebounds-Assists (as of Nov 10, 2007) All games

			00	02	04	11	12	13	15	20	22
Opponent	Date	Score	WL HESS,STEV	SCHNEIDER	SMITH, ALE	MANN, NATH	BARNETT,M	KISIELIUS	STEIN, PET	CARRABINE	SUMNER, DA
at Georgetown	11/10/07	53-68	L 0-0-0	14- 7- 4	5-3-0	8-7-2	0- 1- 0	16- 2- 3	3- 1- 2	3- 0- 1	2- 1- 0
			23								
Opponent	Date	Score	WL DARNELL,C								

at Georgetown	11/10/07	53-68	L	2-6-1

William and Mary - TEAM GAME HIGHS

POINTS	53		at	Georgetown	(11/10/07)
FIELD GOALS MADE	20		at	Georgetown	(11/10/07)
FIELD GOAL ATTEMPTS	56		at	Georgetown	(11/10/07)
FIELD GOAL PERCENTAGE	.357	(20-56)	at	Georgetown	(11/10/07)
3 PT FIELD GOALS MADE	9		at	Georgetown	(11/10/07)
3 PT FG ATTEMPTS	33		at	Georgetown	(11/10/07)
3 PT FG PERCENTAGE	.273	(9-33)	at	Georgetown	(11/10/07)
FREE THROWS MADE	4		at	Georgetown	(11/10/07)
FREE THROW ATTEMPTS	7		at	Georgetown	(11/10/07)
FREE THROW PERCENTAGE	.571	(4-7)	at	Georgetown	(11/10/07)
REBOUNDS	30		at	Georgetown	(11/10/07)
ASSISTS	13		at	Georgetown	(11/10/07)
STEALS	5		at	Georgetown	(11/10/07)
BLOCKED SHOTS	1		at	Georgetown	(11/10/07)
TURNOVERS	11			Georgetown	
FOULS	14		at	Georgetown	(11/10/07)

# **Opponent - GAME HIGHS**

POINTS.FIELD GOALS MADE.FIELD GOAL ATTEMPTS.FIELD GOAL PERCENTAGE.3 PT FIELD GOALS MADE.3 PT FG ATTEMPTS.3 PT FG PERCENTAGE.FREE THROWS MADE.FREE THROW ATTEMPTS.FREE THROW PERCENTAGE.	9 26 .346 11 17	(24-48) ( 9-26) (11-17)	at at at at at at at	Georgetown Georgetown Georgetown Georgetown Georgetown Georgetown Georgetown Georgetown Georgetown	(11/10/07) (11/10/07) (11/10/07) (11/10/07) (11/10/07) (11/10/07) (11/10/07) (11/10/07) (11/10/07)
FREE THROW PERCENTAGEREBOUNDSASSISTSSTEALSBLOCKED SHOTSTURNOVERSFOULS	.647 35 12 7 4 14 14	(11-17)	at at at at	Georgetown Georgetown Georgetown Georgetown Georgetown Georgetown	(11/10/07) (11/10/07) (11/10/07) (11/10/07) (11/10/07)

# William and Mary - GAME LOWS

POINTS FIELD GOALS MADE FIELD GOAL ATTEMPTS FIELD GOAL PERCENTAGE 3 PT FIELD GOALS MADE 3 PT FG ATTEMPTS	9 33	(20-56)	at at at at	Georgetown Georgetown Georgetown Georgetown Georgetown	(11/10/07) (11/10/07) (11/10/07) (11/10/07) (11/10/07)
3 PT FG PERCENTAGE FREE THROWS MADE FREE THROW ATTEMPTS FREE THROW PERCENTAGE REBOUNDS ASSISTS STEALS BLOCKED SHOTS	4 7 .571 30 13 5 1	(9-33) (4-7)	at at at at at at at	Georgetown Georgetown Georgetown Georgetown Georgetown Georgetown Georgetown	(11/10/07) (11/10/07) (11/10/07) (11/10/07) (11/10/07) (11/10/07) (11/10/07) (11/10/07)
TURNOVERS	11 14			Georgetown Georgetown	

# **Opponent - GAME LOWS**

POINTS. FIELD GOALS MADE FIELD GOAL ATTEMPTS. FIELD GOAL PERCENTAGE 3 PT FIELD GOALS MADE 3 PT FG ATTEMPTS. 3 PT FG PERCENTAGE. FREE THROWS MADE. FREE THROW ATTEMPTS. FREE THROW PERCENTAGE. REBOUNDS. ASSISTS. STEALS. PLOCKED SHOTS	9 26 .346 11 17 .647 35 12 7	(24-48) ( 9-26) (11-17)	at at at at at at at at at at	Georgetown Georgetown Georgetown Georgetown Georgetown Georgetown Georgetown Georgetown Georgetown Georgetown Georgetown	(11/10/07) (11/10/07) (11/10/07) (11/10/07) (11/10/07) (11/10/07) (11/10/07) (11/10/07) (11/10/07) (11/10/07) (11/10/07) (11/10/07)
			at at at		(11/10/07) (11/10/07) (11/10/07)

## William and Mary - INDIVIDUAL GAME HIGHS

POINTS	16 14 8 5 3 3	Kisielius, Laimis at Georgetown (11/10/07) Schneider, David at Georgetown (11/10/07) Mann, Nathan at Georgetown (11/10/07) Smith, Alex at Georgetown (11/10/07) Stein, Peter at Georgetown (11/10/07) Carrabine, Kyle at Georgetown (11/10/07)
FIELD GOALS MADE	5 6 5	Kisielius, Laimis at Georgetown (11/10/07) Schneider, David at Georgetown (11/10/07)
FIELD GOAL ATT	14 12	Kisielius, Laimis at Georgetown (11/10/07) Schneider, David at Georgetown (11/10/07)
FG PCT (min 5 made)	.429 ( 6-14)	Kisielius, Laimis at Georgetown (11/10/07) Schneider, David at Georgetown (11/10/07)
3 PT FG MADE	4 2	Schneider, David at Georgetown (11/10/07) Mann, Nathan at Georgetown (11/10/07)
3 PT FG ATTEMPTS	2 9 8	Mann, Nathan at Georgetown (11/10/07) Schneider, David at Georgetown (11/10/07)
3-PT FG PCT (min 2 made)	.500 ( 4-8 )	Schneider, David at Georgetown (11/10/07) Schneider, David at Georgetown (11/10/07) Mann, Nathan at Georgetown (11/10/07)
FREE THROWS MADE	.222 (2-9) 3 1	Kisielius, Laimis at Georgetown (11/10/07)
FREE THROW ATT	1 4 3	Stein, Peter at Georgetown (11/10/07) Kisielius, Laimis at Georgetown (11/10/07)
FT PCT (min 3 made) REBOUNDS	_	Stein, Peter at Georgetown (11/10/07) Kisielius, Laimis at Georgetown (11/10/07) Schneider, David at Georgetown (11/10/07)
ASSISTS	7 7 4	Mann, Nathan at Georgetown (11/10/07) Schneider, David at Georgetown (11/10/07)
STEALS	3	Kisielius, Laimis at Georgetown (11/10/07)
STEALS	1	Schneider, David at Georgetown (11/10/07) Kisielius, Laimis at Georgetown (11/10/07)
	1 1	Mann, Nathan at Georgetown (11/10/07) Sumner, Danny at Georgetown (11/10/07)
BLOCKED SHOTS	1 4	Smith, Alex at Georgetown (11/10/07) Schneider, David at Georgetown (11/10/07)
	2 2	Kisielius, Laimis at Georgetown (11/10/07) Stein, Peter at Georgetown (11/10/07)
FOULS	4 3	Stein, Peter at Georgetown (11/10/07) Kisielius, Laimis at Georgetown (11/10/07)
	3	Smith, Alex at Georgetown (11/10/07)