

#### **MBB CONTACT/ASSOCIATE SID: KRIS SEARS**

#### 2007-08 W&M Men's BASKETBALL SCHEDULE

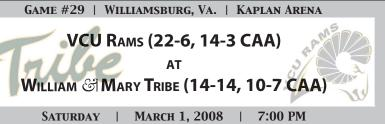
CAA. 40 -

Ove	1all. 14-14	nome. 9-4	Away. 5-10	CAA. 10-
NO	VEMBER			
6	ST. ANDRE	EWS PRESBY1	ERIAN (exh.)	W, 85-51
10	at No. 5/5 0	Georgetown ^	. ,	L, 53-68
15	at No. 21/2	2 N.C. State		L, 47-66
20	at Wagner			L, 81-88
25	HOUSTON			W, 79-70
28	at Richmon	d		L, 55-58
DEC	CEMBER			
5		Commonwealth	*	L, 57-71
7	at North Flo			W, 68-45
20	VIRGINIA	<b>MILITARY INST</b>	ITUTE	L, 72-83
22	MONTREA	T COLLEGE		W, 87-52
29	at Hamptor	1		L, 63-70
31	FAIRFIELD			W, 71-50
IAN	IUARY			
2	DELAWAR	E *		L, 51-58
5	at Old Dom	inion * CSN PL	US	W, 70-61
9	JAMES MA	ADISON *		W, 69-66
12	at Georgia	State *		W, 60-58
16	NORTHEA			W, 55-53
19	TOWSON '	CSN-MA		W, 61-51
23	at Drexel *			W, 73-72 OT
26	OLD DOMI			L, 59-72
30	at James N	ladison *		W, 70-67
FEB	RUARY			
2	UNC WILM	INGTON *		W, 70-66
6	HOFSTRA	*		W, 74-62
9	at Northeas			L, 42-51
13	at UNC Wil			L, 64-77
16	at Towson '	CSN-MA		L, 52-64
20	DREXEL *			W, 57-50
23	LOYOLA (	CHICAGO) ^		L, 66-71
27	at George I	Mason * MASN		L, 54-60

#### MARCH

1	VIRGINIA COMMONWEALTH *	7 PM					
7	CAA Tournament First Round (Richmond, Va.)						
8	CAA Tournament Quarterfinals (Richmond, Va.)						
9	CAA Tournament Semifinals (Richmond, Va.)						
10	CAA Tournament Final (Richmond, Va.)						
* Colo	nial Athletic Association game						
CSN-MA - Comcast SportsNet Mid-Atlantic							
MASN - Mid-Atlantic Sports Network							
^ O'Reilly ESPNU BracketBusters							

Home Games are in **BOLD CAPS** and played at Kaplan Arena



#### **W&M HOSTS VCU ON SENIOR NIGHT**

The William and Mary men's basketball team will wrap up the regular season with Senior Night against 2008 regular season CAA Champion VCU on Saturday, March 1. The Tribe will recognize its four-member senior class of Kyle Carrabine, Laimis Kisielius, Nathan Mann and Chris Stratton, who will be playing in their final games at Kaplan Arena. The quartet was the first recruiting class at W&M for head coach Tony Shaver. Tip-off for the contest is slated for 7 p.m.

W&M is coming off a tight 60-54 road setback at George Mason on Feb. 27. The College held the Patriots 11 points below their season scoring average and despite taking a one-point lead with six minutes remaining could not pull out the victory. Sophomore guard David Schneider led all scorers with 19 points, including a career-best five 3-pointers. VCU clinched the CAA regular season title with a 72-58 win over UNCW at home on Feb. 27. Eric Maynor paced four Rams in double figures with 16 points to go along with six assists.

Fans can catch the action on the Tribe Radio Network with Jay Colley, Bill McDonald and Charlie Woollum on the call. The broadcast can also be heard over the Tribe Radio Network with live stats also available at the home for W&M Athletics.

#### **STORY LINES**

- The Tribe remains in the hunt for a top-four finish in the CAA, but will need a victory in its final regular season game to accomplish the feat.

- W&M will look to snap an 11-game losing streak to the Rams dating back to the 2002-03 season.

#### **PROBABLE STARTING LINEUPS**

W	LLIAM	AND MARY TRIBE						
Pos	. No.	Name	Ht.	Wt.	CI./EI.	PPG	APG	RPG Other
G	2	David Schneider	6-3	175	So./So.	11.0	3.7	4.9 .855 FT%
G	11	Nathan Mann	6-2	190	Sr./Sr.	10.1	2.1	3.1 .392 3FG%
G	22	Danny Sumner	6-7	205	So./So.	10.1	0.9	3.4
F	13	Laimis Kisielius	6-8	225	Sr./Sr.	10.8	2.3	3.4
F	15	Peter Stein	6-9	235	Jr./Jr.	7.9	1.7	4.6 .532 FG%
VC	U RA	MS						
Pos	. No.	Name	Ht.	Wt.	CI./EI.	PPG	APG	RPG Other
F	2	Wil Fameni	6-7	250	5th/Sr.	5.1	0.6	4.0
F	15	Michael Anderson	6-7	205	Sr./Sr.	7.1	0.8	4.8
G	3	Eric Maynor	6-2	175	Jr./Jr.	18.0	5.2	4.2
G	12	Joey Rodriguez	5-10	165	Fr./Fr.	5.6	2.7	2.9 1.6 SPG
G	24	Jamal Shuler	6-3	180	Sr./Sr.	15.9	1.2	4.7 .415 3FG%



VS. VCU | MARCH 1, 2008 | WILLIAMSBURG, VA. | 7:00 PM

## 2007-08 W&M MEN'S BASKETBALL GAMES NOTES

#### **SCOUTING VCU**

VCU enters Saturday's contest with W&M having already clinched the regular season CAA title and the No. 1 seed in the league tournament for the second straight season. The Rams are 22-6 overall on the year and 14-3 in conference play. VCU has won three straight and seven of its last eight games entering the tilt with the Tribe.

The Rams are coming off a 72-58 win over UNC Wilmington on Feb. 27. Four Rams scored in double figures led by 16 from junior guard Eric Maynor. Senior guard Jamal Shuler scored 15 points on his senior night, while fellow classmate Michael Anderson added 12 and freshman Joey Rodriguez chipped in 10. The Rams limited UNCW to just 36.5 percent shooting from the floor and 25 percent from 3-point range in the victory.

VCU not only leads the CAA in nearly every defensive category, but is among the national leaders as well. The Rams top the league in defensive field goal percentage (38.2 percent), defensive 3-point field goal percentage (.272), scoring defense (59.1), blocked shots per game (5.4) and steals per game (8.4). VCU's field goal percentage defense ranks ninth nationally (as of Feb. 24), while its scoring defense is 10th. The Rams lead the country in 3-point field goal percentage defense according to Kenpom. com.

Maynor is the Rams leading scorer and the catalyst of their offensive. One of 16 finalists for the Bob Cousy Award, Maynor ranks second in the CAA in scoring at 18 points per game, while topping the league at 5.2 assists per contest. Shuler is the only other Ram players averaging in double figures at 15.9 points per game, which ranks eighth in the league. He is one of the top 3-point shooting threats in the conference at 41.5 percent from long range, which ranks third in the league. Freshman Larry Sanders leads the Rams in rebounding (4.8 per game) and blocked shots. His blocked shots average of 3.0 per game tops the CAA and ranks ninth nationally.

#### W&M PLAYERS CAREER VS. VCU

							CAN			••••						
Kyle Carra				_		_		_		_		_		_		_
Date	Starts	Min	FG-A	Pct	3FG-A	Pct	FT-A	Pct	0-D	Tot	PF	A	то	в	S	Pts
2/23/05		3	1-1	1.000	1-1	1.000	0-0	.000	0-0	0	1	0	0	0	1	3
2/25/06		0	0-0	.000	0-0	.000	0-0	.000	0-0	0	0	0	0	0	0	0
1/10/07		12	0-1	.000	0-1	.000	0-0	.000	0-0	0	0	0	0	0	0	0
1/29/07		5	0-0	.000	0-0	.000	0-0	.000	0-1	1	0	1	1	0	0	Ō
12/5/07		5	0-1	.000	0-1	.000	0-0	.000	0-0	ō	õ	ō	ō	õ	ŏ	õ
Totals	5/0	25-5.0	1-3	.333	1-3	.333	0-0	.000	0-1	1-0.2	ĭ	ĭ	ĭ	ŏ	ĭ	3-0.6
Iotais	0/0	20-0.0	1-0	.000	1-0	.000	0-0		0-1	1-0.0		÷.	•	•		0-0.0
Chris Dari	nell															
Date	Starts	Min	FG-A	Pct	3FG-A	Pct	FT-A	Pct	0-D	Tot	PF	A	то	в	s	Pts
1/19/06	Starts	14	1-1	1.000	0-0	.000	0-0	.000	0-5	5	0	0	0	õ	õ	2
2/25/06		5	0-1	.000	0-0	.000	0-0	.000	0-0	ő	ŏ	ŏ	õ	ŏ	õ	õ
		8	1-2	.500	0-0	.000	0-0	.000	0-0	0	ő	0	Ő	0	0	2
3/3/06																
1/10/07		9	0-1	.000	0-0	.000	0-0	.000	0-1	1	1	1	1	0	1	0
1/29/07		18	1-2	.500	0-1	.000	2-2	1.000	2-1	3	2	0	0	0	0	4
12/5/07	*	25	2-5	.400	0-2	.000	0-0	.000	2-3	5	3	3	3	1	0	4
Totals	6/1	79-13.2	5-12	.417	0-4	.000	2-2	1.000	4-10	14-2.3	6	4	4	1	1	12-2.0
Steven Hes		Min	FG-A	Pct	3FG-A	Pct	FT-A	<b>D</b> (	O-D	Tot	PF	Ā	то	в	s	Pts
Date	Starts							Pct				0		0		
1/10/07	1 (0	1	0-0	.000	0-0	.000	0-0	.000	0-0	0	0	0	0	0	0	0
Totals	1/0	1-1.0	0-0	.000	0-0	.000	0-0	.000	0-0	0-0.0	0	0	0	U	U	0-0.0
Laimis Kis	sielius															
Date	Starts	Min	FG-A	Pct	3FG-A	Pct	FT-A	Pct	O-D	Tot	PF	Ā	то	в	S	Pts
1/22/05	*	34	5-8	.625	0-2	.000	0-0	.000	1-4	5	5	4	4	1	õ	10
2/23/05	*	27	2-10	.200	1-3	.333	0-0	.000	0-1	ĩ	õ	2	î	ō	ŏ	5
1/19/06	*	27	1-8	.125	0-3	.000	1-2	.500	0-2	2	3	2	1	õ	1	3
2/25/06		27	1-6	.125	0-5	.000	0-0	.000	2-1	3	0	2	0	0	0	2
3/3/06	*	26	2-5	.400	0-5	.000	0-0	.000	1-3	4	0	1	5	0	0	4
	*											2		0		
1/10/07	*	27	1-10	.100	1-6	.167	4-4	1.000	0-2	2	4		1		0	7
1/29/07		31	8-17	.471	2-5	.400	4-4	1.000	1-3	4	2	3	4	0	0	22
12/5/07	*	31	5-9	.556	3-4	.750	0-4	.000	0-4	4	0	1	2	0	2	13
Totals	8/7	230-28.8	25-13	.342	7-29	.241	9-14	.643	5-20	25-3.2	14	17	18	1	3	66-8.3
Nathan Ma	ann															
Date	Starts	Min	FG-A	Pct	3FG-A	Pct	FT-A	Pct	O-D	Tot	PF	A	то	в	S	Pts
1/22/05		32	6-13	.462	2-7	.286	1-4	.250	1-2	3	1	5	1	1	0	15
2/23/05	*	25	3-6	.500	2-3	.667	0-0	.000	0-2	2	ō	3	ō	ō	2	8
1/19/06	*	21	2-3	.667	1-2	.500	0-0	.000	0-1	ī	ĩ	õ	ĩ	õ	0	5
2/25/06		24	6-10	.600	4-6	.667	0-0	.000	0-1	1	2	3	2	ŏ	1	16
3/3/06	*	32	1-8	.125	1-7	.143	0-0	.000	0-1	1	3	4	3	õ	3	3
1/10/07	*	33	4-7	.571	3-4	.750	3-3	1.000	1-4	5	4	2	2	0	1	14
	~	27						.000	0-1	1	2	2	4	0	0	6
1/29/07	*		2-2	1.000	2-2	1.000	0-0									
12/5/07		30	1-5	.200	0-4	.000	0-0	.000	0-1	1	0	2	4	0	0	2
Totals	8/5	224-28.0	25-54	.463	15-35	.429	4-7	.571	2-13	15-1.9	13	21	17	1	7	69-8.6
David Sch	neider															
Date	Starts	Min	FG-A	Pct	3FG-A	Pct	FT-A	Pct	0-D	Tot	PF	A	то	в	S	Pts
1/10/07	*	35	3-7	.429	2-6	.333	2-5	.400	2-2	4	4	3	3	0	0	10
1/29/07	*	27	2-7	.286	1-4	.250	0-0	.000	2-0	2	3	1	3	Ō	2	5
12/5/07	*	36	4-12	.333	2-6	.333	5-6	.833	1-4	5	ī	4	ī	Ō	1	15
Totals	3/3	98-32.7	9-26	.346	5-16	.313	7-11	.636	5-6	11-3.7	8	8	ī	ŏ	3	30-10.0
											-	-	-	-	-	

#### **MEDIA INFORMATION**

WILLIAM AND MARY SPORTS INFORMATION Kris Sears, Assoc. Director (MBB Contact) Office: (757) 221-3368 Cell: (765) 860-1205 E-mail: kasear@wm.edu Fax: (757) 221-3412 Website: www.TribeAthletics.com

#### CAA TELEPHONIC PRESS CONFERENCES

Members of the media are invited to participate in the CAA weekly telephonic press conference series. The first call will occur on January 8 and run each Tuesday morning through March 4. CAA coaches will be available to answer questions beginning at 10:00 a.m. The phone number to take part in the call is 866-809-6768. Members of the media should contact Rob Washburn (804-754-1616 x19) at the CAA office with any questions. Comments from the call will also be available on the web at www.caasports. com on Tuesday afternoons.

10:00 am 10:10 am	Tom Pecora (Hofstra) Bill Coen (Northeastern)
10:20 am	Anthony Grant (VCU)
10:30 am	Blaine Taylor (Old Dominion)
10:40 am	Tony Shaver (W&M)
10:50 am	Benny Moss (UNCW)
11:00 am	Dean Keener (James Madison)
11:10 am	Jim Larranaga (George Mason)
11:20 am	Pat Kennedy (Towson)
11:30 am	Monte' Ross (Delaware)
11:40 am	Bruiser Flint (Drexel)
11:50 am	Rod Barnes (Georgia State)
Noon	Selected CAA Women's Coaches

#### WILLIAM AND MARY RADIO NETWORK

Teaming up once again to call all the action of Tribe basketball over the airwaves will be Jay Colley, Charlie Woollum and Bill Mc-Donald.

The flagship stations for the radio network are WYTD, 92.3 FM, and WBACH, 107.9 FM. W&M games can be heard on all of the following stations:

WYTD (92.3 FM)	Williamsburg
WBACH (107.9 FM)	Williamsburg
WCLM (1450 AM)	Richmond
WBRG (1050 AM)	Lynchburg

Tribe basketball games can also be heard live via the Internet. Go to the W&M website: **www.TribeAthletics.com** and click on the "Live Audio" link for more information.

#### **ON THE INTERNET**

For complete coverage of all 23 of William and Mary's teams on the Internet, go to www.TribeAthletics.com. The official site of Tribe athletics features the most recent press releases, statistics and schedule information, as well as the latest basketball game notes and season updates.

#### VIA CELL PHONE

Fans can have final scores for all W&M sports sent as a text message to a cell phone. "eS-CORES" is a free service available from Stretch Internet, the Tribe's Internet broadcast partner. To sign up for this service, go to the W&M web site: **www.TribeAthletics. com** and click on the "eSCORES" link at the top of the page.

# W

2

MARCH

\_

,2008

WILLIAMSBURG,

7:00

-0

3

#### TALE OF THE TAPE

VCI Lleade 26-10

SERIES HISTORY

SERIES HISTORY VCU	U leads	26-10
LAST MEETING VCU won 7	1-57 (12	2/5/07)
Overall Stats	<b>W&amp;M</b>	<b>VCU</b>
Points Per Game	63.6	68.4
Opp. Points Per Game	63.6	59.1
Scoring Differential	+0.0	+9.3
Field Goal Percentage	.420	.439
Opp. Field Goal Percentage	.418	.382
3-Point Percentage	.348	.380
Opp. 3-Point Percentage	.333	.272
Free Throw Percentage	.701	.687
Opp. Free Throw Percentage	e.687	.706
Rebounds Per Game	32.1	36.2
Off. Rebounds Per Game	10.1	12.0
Def. Rebounds Per Game	22.1	24.2
Opp. Rebounds Per Game	34.3	34.0
Opp. Off. Reb. Per Game	11.5	12.1
Opp. Def. Reb. Per Game	22.8	22.1
Rebound Differential	-2.1	+2.3
Assists Per Game	13.6	12.9
Opp. Assists Per Game	12.1	10.6
Turnovers per game	13.8	13.4
Opp. Turnovers per game	14.4	15.4
Blocks Per Game	2.0	5.4
Opp. Blocks Per Game	3.0	3.5
Steals Per Game	6.4	8.4
Opp. Steals Per Game	8.0	6.3
CONFERENCE STATS	<b>W&amp;M</b>	<b>VCU</b>
Points Per Game	61.1	67.7
Opp. Points Per Game	62.3	58.1
Scoring Differential	-1.2	+9.6
Field Goal Percentage	.417	.441
Opp. Field Goal Percentage	.421	.398
3-Point Percentage	.357	.361
Opp. 3-Point Percentage	.342	.281
Free Throw Percentage	.720	.690
Opp. Free Throw Percentage	e.706	.972
Rebounds Per Game	29.4	35.8
Off. Rebounds Per Game	8.2	11.8
Def. Rebounds Per Game	21.2	24.0
Opp. Reb. Per Game	34.4	32.2
Opp. Off. Reb. Per Game	11.2	10.8
Opp. Def. Reb. Per Game	23.2	21.4
Rebound Differential	-5.0	+3.6
Assists Per Game	13.0	12.7
Opp. Assists Per Game	11.9	10.6
Turnovers per game	13.0	12.9
Opp. Turnovers per game	14.4	14.9
Block Shots Per Game	2.0	5.1
Opp. Block Shots Per Game	2.9	3.6
Steals Per Game	6.9	8.8
Opp. Steals Per Game	7.5	6.3

Peter Steir	ı															
Date	Starts	Min	FG-A	Pct	3FG-A	Pct	FT-A	Pct	O-D	Tot	PF	A	то	в	S	Pts
1/19/06		7	0-0	.000	0-0	.000	0-0	.000	0-0	0	2	1	2	0	0	0
2/25/06		17	1-3	.333	0-1	.000	1-2	.500	2-1	3	3	0	1	0	0	3
3/3/06		12	2-2	1.000	0-0	.000	0-0	.000	0-0	0	1	0	0	0	0	4
1/10/07	*	13	0-2	.000	0-1	.000	0-0	.000	0-1	1	5	0	1	0	1	0
1/29/07	*	24	1-3	.333	1-2	.500	3-4	.750	1-2	3	2	2	1	0	0	6
12/5/07		24	4-5	.800	1-1	1.000	0-0	.000	1-2	3	4	3	2	0	0	9
Totals	6/2	97-16.2	8-15	.533	2-5	.400	4-6	.667	4-6	10-1.5	17	6	7	0	1	22-3.7
Chris Stratton																
Date	Starts	Min	FG-A	Pct	3FG-A	Pct	FT-A	Pct	O-D	Tot	PF	Ā	то	В	S	Pts
2/23/05		3	0-0	.000	0-0	.000	0-0	.000	0-1	1	0	0	0	0	0	0
2/25/06		0	0-0	.000	0-0	.000	0-0	.000	0-1	1	0	0	0	0	0	0
12/5/07		7	0-1	.000	0-0	.000	0-0	.000	0-1	1	1	0	0	0	0	0
Totals	3/0	10-3.3	0-1	.000	0-0	.000	0-0	.000	0-3	3-1.0	1	0	0	0	0	0-0.0
Danny Sur	nner															
Date	Starts	Min	FG-A	Pct	3FG-A	Pct	FT-A	Pct	O-D	Tot	PF	A	то	в	S	Pts
1/10/07		3	1-2	.500	0-1	.000	0-0	.000	0-0	0	0	0	0	0	0	2
1/29/07		13	3-4	.750	0-1	.000	1-2	.500	1-1	2	1	0	0	0	2	7
12/5/07		25	6-12	.500	1-2	.500	0-0	.000	2-4	6	2	0	0	1	1	13
Totals	3/0	41-13.4	10-18	.556	1-4	.250	1-2	.500	3-5	8-3.7	3	0	0	1	3	22-7.3

#### **VCU SERIES HISTORY**

The Rams lead the all-time series with the Tribe at 26-10, including an 11-6 mark in Williamsburg. VCU has won the last 11 contests between the two schools, dating back to the 2002-03 season. Earlier this season, VCU tallied a 71-57 victory over the Tribe in Richmond during the teams' CAA opener on Dec. 5. David Schneider led the way for the Tribe with 15 points, while Laimis Kisielius and Danny Sumner each added 13 points. W&M cut the deficit to six points with seven minutes remaining in the most recent contest, before the Rams pulled away for the victory.

#### **SENIOR NIGHT**

The Tribe will honor its four-member senior class for its hard work and dedication to the W&M program. The group was the first class brought in by head coach Tony Shaver and has been instrumental in the College's success over last two seasons. The Tribe posted back-to-back seasons with 14 or more wins for the first time in 23 years, while also winning double-digit CAA games for only the second time in the program's history. Here is a capsule of each of the Tribe's seniors:

#### SENIOR GUARD KYLE CARRABINE

Over the last two seasons, Carrabine has been a key contributor off the Tribe bench, and over his career has appeared in 75 games with three starts. Known for his accuracy from long range and his length on the perimeter, Carrabine has appeared in 22 games this season, earning one start. Last season, he ranked as one of the top reserves in the CAA in scoring and 3-point shooting. Along with his success on the court, Carrabine also excelled in the classroom earning CAA All-Academic team honors a season ago.

#### SENIOR FORWARD LAIMIS KISIELIUS

Kisielius is one of the most versatile players ever to wear the Green and Gold. He currently ranks second on the team in scoring at 10.8 points per game, and earlier this season became the 29th member of the Tribe's 1,000-point club. Kisielius will depart the Tribe program in the top five in career games played (112), top 10 in career minutes (2,949), in the top 15 in career assists (224), 3-pointers made (102) and 3-point percentage (32.3 percent) along with ranking in the top 25 in scoring (1,063). Earlier this season, he garnered CAA Player of the Week honors after scoring a career-best 26 points against Old Dominion.

#### SENIOR GUARD NATHAN MANN

As one of the best long-ranger shooters ever to don a Tribe jersey, Mann will exit the program ranking among the school's best in 3-point shooting. He currently holds the W&M record for career threes attempted (588), while ranking second in 3-pointers made (211) and eighth in career 3-point percentage (35.9 percent). He is enjoying the best season of his W&M career in 2008 averaging 10.1 points per game. Mann ranks among the CAA leaders in 3-point shooting, while ranking 49th nationally in 3-point accuracy. He has played in the second-most game in school history (115), while playing the fifth most minutes (2997). In W&M's most recent game at George Mason, he became the 30th player in school history to score 1,000 career points.

#### SENIOR FORWARD CHRIS STRATTON

Stratton joined the Tribe program as a walk-on in 2004, and is one of the Tribe's tri-captains as a senior. During his W&M career, Stratton has appeared in 52 games, earning two starts. An intelligent player, who rarely makes mistakes on the court, he has had some



S.

## 2007-08 W&M MEN'S BASKETBALL GAMES NOTES

key moments on the court this season. Stratton hit his first and only career 3-pointer during a crucial stretch against Towson and scored a career-high 10 points off the bench in the College's win over Houston Baptist.

#### TRIBE TRENDS

	NDS	)
BY MONTH	06-07	Shaver Era
In November In December In January In February In March	1-4 3-3 7-2 3-5 0-0	ERA 10-13 14-14 17-33 11-27 1-4
RECORD IN Decided by 5 pts or less Decided by 5-10 pts Decided by 11 or more pts At night (After 6 p.m.) During the day Decided in OT Televised	6-2 4-5 4-7 9-10 5-4 1-0 2-3	15-17 18-37 25-50 41-61 10-27 3-4 3-14
SCORING Less than 60 points 60-69 points 70-79 points 80-89 points 90-99 points 100 or more points	2-9 4-3 7-1 1-1 0-0 0-0	5-42 14-32 15-13 13-3 5-1 0-0
ALLOWING Less than 60 points 60-69 points 70-79 points 80-89 points 90-99 points 100 or more points	7-4 5-3 2-5 0-2 0-0 0-0	
RECORD WHEN Leading at the half Trailing at the half Tied at the half Lead with 5 min. left Trailing with 5 min. left Tied with 5 min. left Three in double digits Four in double digits Five in double digits	6-1 7-13 1-0 10-0 3-13 1-1 8-6 4-1 1-0	34-12 15-75 2-3 45-8 5-81 2-2 22-30 15-9 4-0
SHOOTING FROM THE FIELD 50 percent or better between 40 and 50% Less than 40% Opp. shooting 50% Opp. shoots 40-50% Opp. shoots less than 40% Better than opponent Worse than opponent Hits 8 or more 3-pt. FGs More 3-pt. FG than opp. Shoots 50% from 3-pt. FGs	4-0 7-5 3-9 0-5 6-8 8-1 11-2 3-12 8-7 11-4 3-0	19-0 26-44 7-47 1-41 26-38 25-12 45-11 6-76 22-20 27-22 9-4
SHOOTING FROM THE FREE THRO Makes More Than Opp. Makes Less than Opp. Shoots 70% or better Opp. Shoots 70% or better	ож <b>L</b> іме. 11-1 3-13 9-6 7-6	43-29 8-57 30-42 18-45
REBOUNDING Outrebounding opp. Outrebounded by opp. Wins Offensive glass Loses Offensive glass Wins Defensive glass Loses Defensive glass	5-5 8-9 3-8 11-4 10-2 4-11	32-35 16-50 19-52 31-36 45-27 7-54
TURNOVERS Fewer Turnovers than opp. More Turnovers than opp. 10 or fewer turnovers more than 10 turnovers	9-5 4-5 4-2 10-12	26-24 22-57 7-7 45-84

#### SCHNEIDER LEADING THE WAY

After earning CAA All-Rookie team honors a season ago, much was expected of sophomore guard David Schneider, and the Phoenix, Ariz., native has done little to disappoint. Schneider is one of 11 players nationally (as of Feb. 27) that lead their respective teams in points (11.0), rebounds (4.9) and assists (3.7) per game. Of the 11 players on the list, Schneider is the youngest player and the only sophomore. The 6-3 guard also tops the Tribe in steals and minutes played as well, while ranking among the CAA leaders in seven statistical categories.

Schneider has led the Tribe in scoring on team-high eight occasions. Most recently, Schneider led the Tribe with 19 points, six rebounds and five assists at George Mason on Feb. 27. It marked the first time this season that a Tribe player led the team in points, rebounds and assists in a single game. He drilled a career-best five 3-pointers against the Patriots as well. Earlier this season, Schneider had a career-high 24, including 22 in the second half, at Old Dominion. He has also led the Tribe in rebounding on seven occasions, while topping the squad in assists 18 times.

The Phoenix, Ariz., native ranks among the national leaders in both free throw shooting and assist-to-turnover ration. He ranks second in the CAA in free throw shooting at 85.5 percent and 44th nationally. In the assist-to-turnover ratio category, Schneider is third in the CAA and 80th nationally at 1.98. He also ranks among the CAA leaders in assists (3.7 - 7th), minutes (34.22 - 9th), steals (1.81 - 4th), 3-pointers made per game (1.79 -13th) and rebounds (4.9 - 20th).

#### 2007-08 DIVISION I MEN'S BASKETBALL PLAYERS

<u>v</u>							
13th) and rebounds (4.9 - 20th). 2007-08 Div Leading Their Tea (throu							
					Assist	S	
(throu	igh game:	s ot rei	5. 27, 20	(8)			
Player, School	Ht.	Yr.	Pos.	PPG	RPG	APG	Record
— DeMario Anderson, Quinnipiac	6-4	Sr.	G	21.2	6.5	3.2	14-13
Jordan Brooks, Idaho Eric Coleman, Northern Iowa Sundiata Gaines, Georgia	6-3	Jr.	F	12.8	6.4	4.3	6-19
Eric Coleman, Northern Iowa	6-6	Sr.	С	11.8	8.4	1.9	16-13
Sundiata Gaines, Georgia	6-1	Sr.	G	15.1	6.5	4.1	12-14
Mike Green, Butler	6-1	Sr.	G	15.1	6.1	4.9	25-3
George Hill, IUPUI	6-2	Jr.	G	21.2	6.6	4.4	23-6
Brian Lillis, Albany	6-5	Sr.	G	16.1	6.2	3.6	14-14
Brian Lillis, Albany Donovan Morris, Long Beach State Tim Pollitz, Miami (Ohio) David Schneider, W&M	6-3	Jr.	G	20.8	5.4	2.4	6-20
Tim Pollitz, Miami (Ohio)	6-5	Jr.	G	16.2	7.3	3.2	13-13
David Schneider, W&M	6-3	So.	G	11.0	4.9	3.7	14-14
Reggie Williams, VMI	6-6	Sr.	F	27.6	9.8	3.9	14-13

#### **TRIBE TIEBREAKERS**

With Saturday being the final game of the regular season, the Tribe is still in the hunt for a top-four seed in the CAA Tournament. Heading into the weekend, W&M can finish no worse than fifth in the league standing and can garner at the lowest the No. 6 seed in the conference tournament. The Tribe has a chance to still garner the No. 4 seed in the tournament and in the process secure a first-round bye. Here is a look at the Tribe's possible scenarios:

W&M can garner the No. 4 seed with ...

1) a Tribe victory coupled with a Northeastern victory over George Mason

2) a Tribe victory coupled with an Old Dominion victory over UNC Wilmington

W&M can garner the No. 5 seed with ...

1) a Tribe victory

or

Δ

or 2) a Delaware loss to Towson

#### 1,000-POINT DUO

The senior duo of Nathan Mann and Laimis Kisielius became only the third set of teammates and the first that spent all four years of the Tribe careers together to reached the 1,000-point mark in the same season. After Kisielius joined the group on Jan. 30 with his 1,000th career point at James Madison, Mann accomplished the feat in the Tribe's



**VS. VCU** 

MARCH

Ξ.

,2008

WILLIAMSBURG,

S

7:00

PM

5

#### SCORING BREAKDOWN

÷	SCORING BREA		
	CLASS	<b>Рт</b>	<b>Рст.</b>
	Freshmen	107	6.0
	Sophomore	641	36.0
	Junior	379	21.3
	Senior	653	36.7
	Scoring	<b>Р</b> тs	<b>Р</b> ст.
	Starters	1344	75.5
	Bench	436	24.5
	Points in the Paint	<b>Ртs</b>	<b>APG</b>
	W&M	642	22.9
	Opponents	583	20.8
	Points off Turnovers	<b>Рт</b>	<b>APG</b>
	W&M	391	14.0
	Opponents	377	13.5
	BENCH SCORING	<b>Р</b> тs	<b>APG</b>
	W&M	436	15.6
	Opponents	371	13.3
	FT% Last 5 minutes + OT	<b>FTM-A</b>	<b>Рст.</b>
	W&M	108-151	.715
	Opponents	111-168	.661
	FG% Last 5 minutes + OT	<b>FGM-A</b>	<b>Рст.</b>
	W&M	96-212	.453
	Opponents	79-175	.451
	<b>3FG% LAST 5 MINUTES + OT</b>	<b>3FGM-A</b>	Рст.
	W&M	31-97	.320
	Opponents	19-64	.297

#### LEADING SCORERS

8 - Nathan Mann (13 at UR, 12 at UNF, 18 vs. JMU, 11 at GSU, 19 at JMU, 22 vs. HU, 12 at NU, 13 vs. DU), David Schneider (18 at Wagner, 19 vs. HBU, 15 at VCU, 16 vs. VMI, 14 at HU, 24 at ODU, 13 at TU, 19 at GMU)

7 - Laimis Kisielius (16 at Georgetown, 12 at NC State, 19 vs. HBU, 17 vs. TU, 20 at DU, 26 vs. ODU, 15 vs. UNCW), Danny Sumner (18 at Wagner, 12 at UNF, 16 vs. Montreat, 14 at HU, 13 vs. FFD, 14 at UNCW, 18 vs. LUC)

2 - Chris Darnell (16 vs. Montreat, 12 vs. NU) 1 - Peter Stein (23 vs. UD), John Sexton (15 vs. UNCW)

#### LEADING REBOUNDERS

9 - Peter Stein (4 at Wagner, 7 at UNF, 5 vs. FFD, 8 vs. UD, 6 vs. JMU, 9 at DU, 6 vs. ODU, 5 vs. UNCW 11 at NU)

7 - David Schneider (7 at Georgetown, 6 at NC State. 7 at GSU. 5 vs. UNCW. 7 at UNCW. 6 at TU. 6 at GMU)

6 - Nathan Mann (7 at Georgetown, 6 vs. VMI, 5 vs. FFD, 8 at ODU, 4 vs. NU, 5 vs. HU)

4 - Danny Sumner (4 at Wagner, 6 at VCU, 6 at JMU, 9 vs. LUC)

2 - Chris Darnell (9 vs. HBU, 9 at HU), Laimis Kisielius (9 vs. TU, 7 vs. DU)

1 - Chris Stratton (7 at UR), Marcus Kitts (7 vs. Montreat)

#### LEADING ASSISTS

18 - David Schneider (4 at Georgetown, 7 at UR, 4 at VCU, 4 at UNF, 4 vs. VMI, 5 vs. Montreat, 4 at HU, 5 vs. FFD, 2 vs. UD, 3 at ODU, 3 at GSU, 2 vs. TU, 6 vs. ODU, 6 vs. UNCW, 3 at NU, 6 at UNCW, 6 vs. LUC, 5 at GMU)

6 - Nathan Mann (2 at NC State, 2 vs. UD, 3 at GSU, 4 vs. NU, 2 vs. TU, 2 vs. DU)

5 - Chris Darnell (2 at NC State, 4 vs. VMI, 2 vs. UD, 3 vs. JMU, 4 at JMU), Laimis Kisielius (7 at Wagner, 5 vs. HBU, 2 vs. TU, 7 vs. HU, 4 at TU) 3 - Peter Stein (2 vs. TU, 4 at DU, 4 at TU)

1 - Chris Stratton (2 vs. TU)

most recent game at George Mason. They became the 29th and 30th members of the W&M 1,000-point club.

The duo became only the third pair in history to score their 1,000th career points in the same season. Matt Courage and John Lowenhaupt both scored their 1,000th career points in 1977, while Matt Verkey and Carl Parker reached the mark in 1996. Kisielius and Mann are the first to do it in the same season after spending their entire careers together. Two other duos, Bev Vaughan and Jeff Cohen (1958-61) as well as Kevin Richardson and Keith Cieplicki (1982-85), played their entire careers together, but scored their 1,000th career points in separate seasons.

Kisielius currently sits at 1,063 points in his career and ranks 24th in the program's annals. The Vilnius, Lithuania native is the College's second-leading scorer at 10.8 points per game over his senior campaign. Mann is right at 1,000 points on his career and is averaging a career-best 10.1 points per game this season.

#### SUMNER TAKING ON THE SCORING LOAD

Sophomore wing Danny Sumner has developed into an important offensive threat for the Tribe during the 2007-08 season. In the College's BracketBuster setback to Lovola-Chicago, Sumner had a career game and nearly turned in the Tribe's first double-double in more than two years. He finished with a career-high tying 18 points on 8-of-15 shooting from the floor to go along with a career-best nine rebounds.

Over the season, Sumner has seen his minutes increase significantly to the point where he has started the Tribe's last 16 games. While he is the Tribe's third leading scorer at 10.1 points per game, Sumner's number jump significantly the more he is on the court and the more shots he takes. When the Fairfax, Va., native plays 25 or more minutes in a game this season, he is averaging 12.8 points and 4.5 rebounds per game, while shooting 56 percent from the floor. He has only failed to score double digits once in those 12 contests in which he has tallied 25 or more minutes of action.

Sumner's number increase when he attempts more shots as well. On 15 occasions this season, Sumner has attempted eight or more shots from the floor. In those contests, he is averaging 13.9 points per game, while shooting 54.2 percent from the floor and 40.5 percent from 3-point range. The Tribe owns a 9-6 record in those games.

#### **PICKING POCKETS**

Sophomore David Schneider has long been valued as one of the hardest working players in Colonial Athletic Association. Schneider not only leads the Tribe in scoring and has one of the top assist-to-turnover ratios in league, but he is also becoming one of the Tribe's top defensive weapons in its various zone sets.

In the College's victory over Drexel, Schneider came up with a career-best six steals to help W&M to a season-best 13 swipes. The six steals were also the fourth-best singlegame total in W&M history. He became the first Tribe player since Adam Hess in 2003-04 to register six steals in a game.

On the year, Schneider is averaging 1.8 steals per game, which ranks fourth in the CAA. The steals per game average is 12th W&M history and the fourth-best since 1986. His 50 steals on the year are the ninth most in school history and the second most since 1998. Randy Bracy has the highest total since 1986 with 57.

#### **BUILDING A WINNER**

Building a consistent winner at William and Mary was a charge of head coach Tony Shaver when he took over the reigns at the College five seasons ago. Those goals are starting to come to fruition as W&M won its 14th game of the season with its victory over Drexel on Feb. 20. It marked the second straight season that W&M has won 14 or more contests. The last time W&M tallied 14 or more wins in back-to-back seasons was during the 1983-84 and 1984-85 seasons.

The 14 wins this season marks the fourth time in the last 20 years that the College has collected at least 14 victories in a season. The 2007-08 version of Tribe hoops is the 27th in the 103-year history of W&M men's hoops that it has won 14 or more games.

#### **DOUBLE-DIGIT LEAGUE WINS**

The Tribe currently sits in fifth place in the league standings at 10-7. The 10 wins are the second-most for a W&M team in its 23-year history in the CAA. The Tribe won a program-best 13 league games in 1997-98.

The 2007-08 version of Tribe basketball joined some elite company with its 10th league win against Drexel. In the program's 71-year affiliation with a conference, it marks only the eighth time a W&M team won 10 or more league games. It occurred six times as a member of the Southern Conference (1948-49 [10], 1949-50 [12], 1950-51 [13], 1951-



00:2

Ś

**MARCH 1.2008** 

VGU

S.

b

## 2007-08 W&M MEN'S BASKETBALL GAMES NOTES

52 [10], 1959-60 [10] and 1962-63 [10]) and only once as a member of the CAA (1997-98 [13]). W&M was a member of the Southern Conference from 1936-77, before joining the ECAC South from 1977-85. The Tribe was a charter member of the CAA and has been with the league since 1985.

#### HOME SWEET HOME

After a grueling three-game road trip, the Tribe returned home to snap a losing skid with a 57-50 win over Drexel on Feb. 20. The Tribe will wrap up the regular-season slate with Senior Night on Saturday, March 1, against VCU.

W&M has enjoyed a home court advantage this season, racking up a 9-4 ledger at Kaplan Arena. Over the last two seasons, W&M is 20-9 (.690) in Kaplan Arena. The 20 home victories are the most for the College over a two-year stretch since W&M won 21 combined in 1982-83 (11) and 1983-84 (10). The Tribe has a shot to win double-digit home games in back-to-back seasons for the first time in 23 years. The last time Tribe accomplished the feat it won 10 games at home during both the 1983-84 and 1984-85 campaigns.

#### **BALANCED SCORING**

While the Tribe is enjoying success during the 2007-08 season, the College has done so without a marquee scorer further promoting the team dynamic behind the Green and Gold's impressive play. No W&M player ranks among the top 20 in the CAA in scoring, but four players currently average in double figures. In fact, four different W&M players have led the Tribe in scoring on seven or more occasions. Senior guard Nathan Mann and **WILLIAMSBURG**, sophomore David Schneider have led the Tribe in scoring on eight occasions, while senior Laimis Kisielius and sophomore Danny Sumner have topped the College in scoring seven times.

Schneider leads the Tribe in scoring at 11 points per game followed by Kisielius at 10.8. Mann and Sumner round out the double-digit scorers at 10.1 points per game each. It marks the first time since the 1995-96 season that four Tribe players have averaged in double figures. During that season, Carl Parker led the way at 15.2 followed Bobby Fitzgibbons (12.3), David Cully (11.5) and Matt Verkey (10.9).

#### LONGBALL RECORDS FALLING

The Tribe has relied heavily on the 3-point shot during the 2007-08 campaign and in the process, has already bettered the school-record mark for 3-pointers made and attempted in a season. W&M topped the record of 200 treys made set last season and currently has drilled 221 3-point field goals this season. More impressive than bettering the mark was the fact that the Tribe did it in five less games and 57 fewer attempts than a season ago.

The College also shattered the high water mark for treys attempted in a season against George Mason on Feb. 27. Last season, W&M attempted 624 3-pointers, but the Tribe bettered the mark and has attempted 635 on the year so far.

This season, W&M is knocking down just under eight 3-pointers a game, which tops the CAA and ranked 60th nationally as of Feb. 24. W&M is hitting at a high rate from long range, shooting 34.8 percent. The percentage is the highest for the College since 2000. During that campaign, W&M shot 35 percent from 3-point range. The Tribe's per game average of 7.89 would also establish a new school record and is nearly one 3-pointer per game better than the previous mark of 6.93 set in 1998.

#### MANN IN THE RECORD BOOKS

Heading into his senior campaign, Nathan Mann had already established himself as one of the best 3-point shooters in W&M history. The Overland Park, Kan., native is enjoying perhaps his best season as a senior and in the process is not far from pushing himself atop many of the College's 3-point records.

Mann has connected on 69 long balls this season and is averaging 2.46 treys per game. The 3-pointers made ranks second in the program's annals, while the threes per game ranks fourth. Mann needs only six treys to equal the single-season record of 75 threes by Greg Burzell in 1988. Mann's 39.2 percent shooting from 3-point range this season is the ninth-best in school history. He has a chance to break the W&M senior record of 39.6 percent by Thomas Roberts in 1992-93.

For his career, Mann currently sits at 211 made 3-point field goals on 588 chances. He broke the Tribe's 3-pointers attempted record at George Mason and currenity sits second behind Matt Verkey's (1993-96) 218 on the career 3-pointers made list. Mann trails Verkey by seven made 3-pointers. The senior tri-captain also ranks eighth in career 3point field goal percentage at 35.9 percent and fifth in 3-pointers made per game at 1.83.

#### **GENERAL INFO**

NAME LOCATION	The College of Wil Willia	liam & Mary msburg, Va.
FOUNDED 16	93 (2nd oldest coll	0,
	TE ENROLLMENT	5,500
NICKNAME		Tribe
COLORS	Green, Gol	d and Silver
ARENA (CAPAC	ітү) К	aplan Arena
at	William and Mary	
AFFILIATION	NCA	A Division I
CONFERENCE	Colonial Athletic	Association
INTERIM PRESID	dent W. Tay	lor Reveley
CHANCELLOR	Sandra Da	y O'Connor
Alma Mater	Sta	inford, 1950
DIRECTOR OF A	ATHLETICS T	erry Driscoll
Alma Mater	Boston Co	ollege, 1969
SR. Assoc. A	D/SWA Barb	ara Blosser
Alma Mater	Ohio	State, 1975
TICKET OFFICE	Рноме (75	7) 221-3340

#### **MEN'S HOOPS INFO**

HEAD COACH	Tony Shav	
Alma Mater	North Carolina, 19	76
RECORD AT W&M	52-91 (Fifth Seaso	n)
CAREER RECORD	410-212 (22nd Seaso	n)
ASSISTANT COACHES		
Dee Vick (	Hampden-Sydney, 199	94)
Antwon Jackson	(Pikeville College, 199	(3)
Ben Wilkins (No	orth Carolina State, 200	)1)
DIRECTOR OF BASKE	TBALL OPERATIONS	
Jamie Sm	ith (North Carolina, 200	6)
2006-07 Record	15-	15
CONFERENCE RECOR	d/ <b>F</b> inish 8-10/Т7	′th
CAA TOURNAMENT	Record 0-1 (.00	0)
STARTERS RETURNIN	g/Losт 4	ŀ/1
LETTERWINNERS RET	URNING/LOST 11	/2
FIRST YEAR OF BASH	KETBALL 1905-	06
ALL-TIME RECORD	1062-1217 (.46	6)

#### W&M INDIVIDUAL **SUPERLATIVES**

	07-08	CAREER
DOUBLE-DIGIT SCORING GAMI	ES	
Laimis Kisielius	16	54
Nathan Mann	15	48
David Schneider	16	25
Danny Sumner	17	18
Peter Stein	7	14
Alex Smith	1	7
Chris Darnell	5	5
John Sexton	2	2
Kyle Carrabine	0	1
Chris Stratton	1	1
20-POINT GAMES		
Laimis Kisielius	2	6
Nathan Mann	1	5
David Schneider	1	1
Peter Stein	1	1
10-REBOUND GAMES		
Peter Stein	1	1
	-	-
5-ASSIST GAMES		
David Schneider	9	14
Laimis Kisielius	3	7
Nathan Mann	1	6
Double-Doubles		
NULLE		



5

. VCU

MARCH 1,

,2008

WILLIAMSBUR

Ð

7:00

PM

#### W&M OPPONENT RATINGS

	COLLEGE	SAGARIN
Теам	RPI.com #	RATINGS *
William & Mary	175	186
Georgetown	7	11
N.C. State	74	95
Wagner	113	171
Houston Baptist	-	-
Richmond	110	139
VCU	51	52
North Florida	339	340
VMI	274	264
Montreat	-	-
Hampton	149	188
Fairfield	168	182
Delaware	173	184
Old Dominion	114	120
James Madison	202	206
Georgia State	275	254
Northeastern	177	173
Towson	239	241
Drexel	234	219
UNC Wilmington	143	158
Hofstra	228	215
Loyola (Chicago)	222	189
George Mason	69	90
	POMERY	07-08
Теам	RATING *	RECORD *
		1120010

	FUNERT	07-00
Теам	RATING *	Record
William & Mary	204	14-14
Georgetown	11	23-4
N.C. State	105	15-13
Wagner	243	21-7
Houston Baptist	-	13-15
Richmond	142	15-11
VCU	73	22-6
North Florida	334	3-25
VMI	268	15-13
Montreat	-	12-17
Hampton	251	15-11
Fairfield	207	13-14
Delaware	200	13-15
Old Dominion	114	17-13
James Madison	216	12-16
Georgia State	249	9-19
Northeastern	164	12-16
Towson	262	12-16
Drexel	255	12-18
UNC Wilmington	172	18-12
Hofstra	205	11-17
Loyola (Chicago)	188	11-17
George Mason	90	20-9

\* as of Feb. 27 # at of Feb. 24

#### FREE THROWS VALUABLE TO SUCCESS

Free throw shooting has proven to be another key ingredient in the Tribe's winning recipe this season. As the season has progressed the Tribe has gotten better from the charity stripe both in percentage and frequency of attempts. Getting to the foul line has been a valuable commodity for the Green and Gold as W&M is 11-1 this season when connecting on more free throws than its opponent.

The Tribe is 8-2 this season when shooting 20 or more free throws in a game and 23-11 over the last three seasons when pulling the trick. It is just as important for the Tribe to connect on its free throw opportunities. W&M is 8-1 this season when making more than 15 free throws in a game. Over the last two seasons, the College has posted a 14-5 mark when connecting on 15 or more free throws.

The Tribe's record jumps to 11-2 over the last three seasons when hitting on 20-plus free throw attempts, including a perfect 4-0 this season. W&M connected on 22-of-30 and 20-of-30 in back-to-back wins at Old Dominion (Jan. 5) and against James Madison (Jan. 9) this season. The College connected on 20-of-28 from the charity stripe in the second battled against the Dukes. Most recently, the College shot 87 percent on 20-of-23 in its victory over Drexel.

W&M has increased its free throw percentage throughout the 2007-08 season. Over the last 16 games, the Tribe has connected on 72.8 percent (193-of-265). The Green and Gold is shooting over three percentage points better from the foul line in victory. W&M hits at a 71.5 percent (198-of-277) clip in wins compared to just 68 percent (121-of-178) when it loses. W&M is 9-6 this season when shooting 70 percent or better from the charity stripe.

#### SENIORS VITAL TO SUCCESS

Experience has always been valued an important factor in success of college teams, and that statement rings true in the Tribe basketball program as well. Senior captains Laimis Kisielius and Nathan Mann were part of head coach Tony Shaver's first recruiting class at the College along with Kyle Carrabine and fellow captain Chris Stratton. Kisielius and Mann have both been starters throughout their four years in Williamsburg, and the 2007-08 version of W&M basketball relies heavily on their senior leadership.

The success of the Tribe hangs in the production of both Kisielius and Mann in numerous ways, but none more evident than their offensive contributions. Mann has led the Tribe in scoring on a team-best eight occasions, while Kisielius in second in the category at seven times. The duo has led W&M in scoring during 10 of the team's 14 wins this season, including eight of its last nine victories. Comparing the pair's numbers between wins and losses, Mann and Kisielius shoot 43.4 percent from the floor and 46.4 percent from 3-point range, while averaging a combined 24.9 points per game in W&M victories. In Green and Gold setbacks, the duo's numbers drop to 32.2 percent from the field, 27.8 percent from 3-point range and 17 points per game.

#### YOUTHFUL DEVELOPMENT

The 2007-08 version of Tribe basketball is the deepest and most experienced group that fifth-year head coach Tony Shaver has enjoyed during his tenure. While the Tribe freshman class came in as one of the most heralded under Shaver, the group found it challenging to get time on the court in the early part of their rookie seasons. Despite the slow start, freshmen John Sexton and Marcus Kitts continued to develop under the Tribe coaching staff, and toward the latter part of the 2007-08 campaign, the pair is making an impact.

Sexton leads the Tribe rookies in games played (25) and is averaging 11 minutes per contest. He is one of the Tribe's top threats from long range, shooting 45 percent from 3-point range. He is averaging 2.8 points per game this season and earlier in the month of February, he erupted for a career-best 15 points in a 70-66 victory over UNC Wilmington in Williamsburg. For his efforts, Sexton garnered CAA Rookie of the Week honors on Feb. 4. In the Tribe's contest against Loyola-Chicago on Feb. 23, Sexton scored 11 points on 3-of-4 from 3-point range.

Kitts has only appeared in 12 games for the Tribe, but the Holly Springs, N.C., native has stepped right into the rotation over the last few weeks. He has appeared in six of the Tribe's last seven games. Kitts turned in an eight-point, five-rebound performance, ranking second in both categories against Towson. The 6-9 forward also tallied six points and two rebounds at UNCW, before tallying four points against Drexel.



Z

VS. VCU | MARCH 1, 2008

8

## 2007-08 W&M MEN'S BASKETBALL GAMES NOTES

#### **ON THE BOARDS**

Junior forward Peter Stein became the first W&M player in two years to pull down double-digit rebounds with his career-high 11 at Northeastern on Feb. 9. Ironically enough, the last Tribe player to pull down 10-plus rebounds was Corey Cofield, who had 11 boards at Northeastern on Feb. 2, 2006. The 11 rebounds by Stein bettered his career-high of nine set earlier this season at Drexel. The Houston, Texas native currently ranks second on the Tribe in rebounding at 4.6 per game. He has topped the College on the glass in team-high nine games this season. He is averaging 4.6 rebounds per game in CAA play.

#### **PROTECTING THE LEATHER**

Earlier this season, the Tribe totaled a minuscule 13 turnovers in games against UNCW on Feb. 2 and Hofstra on Feb. 6. W&M turned the ball over five times in the victory over UNCW, before limiting itself to just eight turnovers against Hofstra. It marked the first time since the 2002-03 season that the Tribe turned the ball over fewer than eight times in back-to-back games. In its second game against UNCW on Feb. 13, the College again only committed five turnovers.

The last time W&M had back-to-back games of fewer than eight turnovers was Feb. 7:00 8 and Feb. 12, 2003. The College turned the ball over eight times in a 79-69 victory at Hofstra, before registering only six miscues at Towson in a 59-52 win. The five-turnover performance against UNC Wilmington was the best for the College under head coach Tony Shaver and the lowest number since it had four at James Madison on Jan. 29, 2003.

Equally as important has been W&M's ability to force turnovers and turn them into points. The Tribe forced 16 UNCW turnovers on Feb. 2 and held a 24-6 advantage in **MSBURG**, points off turnovers. In its most recent win over Hofstra, the Green and Gold forced 18 Pride turnovers and turned it into a 19-6 advantage on points off turnovers. In fact, the Tribe is 9-2 this season when holding the advantage in the points off turnovers category.

W&M's ability to limit its turnovers has been a telling stat to the Tribe's success. In WILLIA victories, the Tribe is only turning the ball over 13.4 times compared to 14.2 in losses. The Tribe has a positive turnovers margin of 2.1 in victories compared to a -1.2 turnover margin in losses.

#### **FINDING THE OPEN MAN**

The Tribe understands the importance of the extra pass, and the College's offensive scheme relies heavily on reading teammates, while making intelligent passes. W&M has ranked among the CAA leaders in assists for most of the season and currently is fifth averaging 13.6 helpers per game. In back-to-back victories over UNCW on Feb. 2 and Hofstra

#### **STARTERS-BENCH COMPARISON**

		TOTAL	Ροιντς	REBOUNDS
-	OPPONENT	POINTS-REBOUNDS	STARTERS-BENCH	STARTERS-BENCH
)	at Georgetown	53-30	43-10	25-5
)	at N.C. State	47-33	42-5	24-6
	at Wagner	81-25	57-24	16-6
)	Houston Baptist	79-35	52-17	20-11
	at Richmond	55-38	37-18	20-15
	at VCU	57-34	35-22	17-11
	at North Florida	68-42	40-28	20-16
	VMI	72-35	56-26	21-11
	Montreat	87-48	33-54	12-33
	at Hampton	63-45	43-20	25-16
	Fairfield	71-36	48-23	21-13
	Delaware	51-34	43-8	19-12
	at Old Dominion	70-31	64-6	20-8
•	James Madison	69-25	63-6	20-3
l	at Georgia State	60-29	35-25	15-12
L	Northeastern	55-25	37-18	13-8
l	Towson	61-34	52-9	26-7
i.	at Drexel	73-30	65-8	21-8
!	Old Dominion	59-24	54-5	13-7
1	at James Madison	70-28	56-14	17-8
1	UNC Wilmington	70-27	53-17	17-8
Ł	Hofstra	74-24	62-12	16-5
ł	at Northeastern	42-32	36-6	20-9
L	at UNCW	64-29	46-18	22-5
	at Towson	52-33	37-15	23-8
	Drexel	57-32	51-6	22-8
	Loyola (Chicago)	66-34	52-14	26-5
	at George Mason VCU	54-28	52-2	16-8

#### CAA

	CAA		Overall	
	W-L	Pct.	W-L	Pct.
VCU	14-3	.824	22-6	.786
George Mason	12-5	.706	20-9	.690
UNC Wilmington	11-6	.647	18-12	.600
Old Dominion	11-6	.647	17-13	.567
William and Mary	10-7	.588	14-14	.500
Delaware	9-8	.529	13-15	.454
Northeastern	8-9	.471	12-16	.429
Hofstra	7-10	.412	11-17	.393
Towson	6-11	.353	11-17	.393
Drexel	5-12	.294	12-18	.400
Georgia State	5-12	.294	9-19	.321
James Madison	4-13	.235	12-16	.429

#### Feb. 13

- UNCW 77. W&M 64
- Northeastern 62, Hofstra 53
- Delaware 51, Georgia State 48
- VCU 75. James Madison 56
- George Mason 85, Towson 73

#### Feb. 14

Old Dominion 75, Drexel 71 (20T)

#### Feb. 16

- Hofstra 86, James Madison 85
- Drexel 62. Delaware 60
- · Georgia State 57, Northeastern 55
- Towson 64, W&M 52
- UNCW 75, George Mason 73
- Old Dominion 67, VCU 66

#### Feb. 20

- W&M 57, Drexel 50
- Old Dominion 72, James Madison 52
- Hofstra 81, Towson 67
- VCU 66, Northeastern 62
- UNCW 77, Georgia State 72
- George Mason 70, Delaware 58

#### Feb. 23

VCU 57. Akron 52 Loyola-Chicago 71, W&M 66 Ohio 69, George Mason 57 James Madison 89, Morehead State 57 Hofstra 81, Iona 63 Fairfield 60, Drexel 51 Holy Cross 61, Northeastern 47 Towson 73, High Point 72 Vermont 84, UNCW 73 Old Dominion 65, Bucknell 55 Delaware 77, Toledo 69 Georgia State 85, Jacksonville State 78 Feb. 27 • Delaware 74, Hofstra 69 · Georgia State 79, Towson 63

- Old Dominion 70, Northeastern 58
- VCU 72, UNCW 58
- · Drexel 70, James Madison 67
- George Mason 60, W&M 54

#### March 1

- 12 PM Drexel at Hofstra 2 PM · Georgia State at James Madison
- George Mason at Northeastern 2 PM
- Old Dominion at UNCW 4 PM 4 PM • Delaware at Towson
- VCU at W&M 7 PM



ESPN/USA Today Coad 1. Tennessee (31) 2. North Carolina 3. Memphis 4. UCLA 5. Texas 6. Duke 7. Kansas 8. Stanford 9. Wisconsin 10. Georgetown 11. Xavier 12. Indiana 13. Butler 14. Vanderbilt 15. Michigan State 16. Connecticut 17. Notre Dame 18. Louisville 19. Purdue	25-2 26-1 24-3 23-4 23-3 24-3 22-4 23-4 22-4 23-4 23	775 726 714 669 635 590 581 546 523 <b>501</b> 475 424 365 346 287 285 272 268	2 3 1 6 7 4 5 9 10 <b>11</b> 12 14 8 16 17 13 21 23
<ol> <li>Indiana</li> <li>Butler</li> <li>Vanderbilt</li> <li>Michigan State</li> <li>Connecticut</li> <li>Notre Dame</li> <li>Louisville</li> <li>Purdue</li> <li>Drake</li> <li>Marquette</li> </ol>	23-4	424	14
	25-3	365	8
	23-4	346	16
	22-5	287	17
	21-6	285	13
	21-5	272	21
<ul><li>22. Washington State</li><li>23. Saint Mary's</li><li>24. Kent State</li><li>25. Brigham Young</li></ul>	21-6	138	19
	23-4	89	20
	23-5	30	NR
	21-6	27	NR

RECEIVING VOTES: Mississippi State 21, Gonzaga 18, Texas A&M 15, Davidson 12, Clemson 9, Arizona 8, Miami (FL) 8, South Alabama 7, USC 6, Kentucky 4, Kansas State 2, UNLV 2, New Mexico 1, Florida 1.

#### Associates Decas Dout (2/25/09)

Associated Press Poll	(2/25/0	8)	
1. Tennessee (69)	25-2	, 1,797	2
2. Memphis	26-1	1,682	1
3. North Carolina (2)	26-2	1,668	3
4. UCLA (1)	24-3	1,593	6
5. Texas	23-4	1,478	7
6. Kansas	24-3	1,368	4
7. Duke	23-3	1,344	5
8. Stanford	22-4	1,264	9
9. Xavier	24-4	1,228	10
10. Wisconsin	23-4	1,175	11
11. Georgetown	22-4	1,101	12
12. Indiana	23-4	969	15
13. Louisville	22-6	828	18
14. Butler	25-3	752	8
15. Connecticut	21-6	688	13
16. Purdue	21-6	655	14
17. Notre Dame	21-5	630	21
18. Vanderbilt	23-4	627	20
19. Michigan State	22-5	625	19
20. Drake	24-3	621	16
21. Marquette	20-6	389	25
22. Washington State	21-6	364	17
23. Kent State	23-5	125	NR
24. Gonzaga	21-6	94	NR
25. Saint Mary's	23-4	77	23

RECEVING VOTES: Miami (FL) 62, Davidson 40, Clemson 26, Texas A&M 21, Brigham Young 20, South Alabama 14, Kansas State 14, Arizona 11, USC 11, Mississippi State 8, Pittsburgh 7, Stephen F. Austin 7, Virginia Commonwealth 4, Western Kentucky 3, Kentucky 3, Florida 3, Arizona State 1, Cornell 1, UAB 1, New Mexico 1.

W&M Opponents in Bold

on Feb. 6, W&M dished out 20-plus assists in each game.

The back-to-back 20-plus assist effort marks the first time it has happened since head coach Tony Shaver's first season at the helm. During the 2003-04 campaign, W&M had three straight 20-plus assist performances against Hofstra (20) on Jan. 24, 2004, Old Dominion (22) on Jan. 26, 2004 and James Madison (20) on Jan. 28, 2004. Against UNCW on Feb. 2, the Tribe dished out 20 assists, before handing out 21 dimes in the victory over Hofstra on Feb. 6. The 20-assist contests were the 12th and 13th times under Shaver that the Tribe accomplished the feat. The Tribe is 10-3 in those contests.

More impressive than the Tribe's back-to-back assist efforts is that the 41 total assists came on 50 made field attempts. In the win over UNCW, sophomore David Schneider handed out six assists to lead the Tribe. Senior Laimis Kisielius led the Tribe with a careerhigh seven assists against Hofstra, while Schneider dropped six dimes for the second straight game.

#### **ANOTHER SEASON OF FIRSTS**

Last season, the Tribe enjoyed a historic and memorable season achieving numerous milestones that had not been seen in Williamsburg in some time. While the 2007-08 version of W&M hoops got off to a slow start, it has not derailed the number of benchmarks from coming to fruition as the Green and Gold have caught fire recently. Here is a look at some of the firsts in recent Tribe history:

- The Tribe won its first-ever game in the Ted Constant Center against Old Dominion on Jan. 5. The 70-61 triumph was the first for W&M in Norfolk since the 1997-98 season.

- With its overtime victory over Drexel, the Tribe not only picked up its first win over the Dragons in Philadelphia, but the program's first-ever win as a whole in the City of Brotherly Love. It was also the first W&M win in the state of Pennsylvania since the 1985-86 season.

- W&M had a six-game CAA winning streak from Jan. 5 through Jan. 23. It marked only the third such winning streak in Tribe history and the first since the 1997-98 campaign.

#### W&M VS. OPPONENTS

Below is a game-by-game breakdown of how W&M has fared against its opponents in the following categories: Free Throws, Bench Points, Points in the Paint, Second Chance Points and Fast Break Points. W&M stats shown first followed by opponents stats.

<b>G</b> аме at Georgetown	<b>FT</b> 4-11	<b>Велсн</b> 10-2	<b>Р</b> аімт 14-20	<b>Огг ТО</b> 8-10	<b>2nd Chance</b> 10-8	<b>FB</b> 2-0
at N.C. State	10-13	5-6	16-36	7-7	12-20	0-8
at Wagner	15-18	24-8	20-46	22-19	9-13	13-16
Houston Baptist	15-14	17-19	22-16	15-11	8-13	0-0
at Richmond	7-2	18-22	20-10	16-9	13-6	0-0
at VCU	6-10	22-18	22-38	14-21	11-8	0-0
at North Florida	10-18	28-12	40-14	12-3	21-2	0-0
VMI	14-16	26-10	28-28	17-28	7-13	0-6
Montreat	18-12	54-8	48-4	20-15	21-2	0-0
at Hampton	12-13	20-15	40-32	20-26	15-20	4-4
Fairfield	15-12	23-11	18-16	14-18	16-20	0-0
Delaware	13-18	8-8	12-16	7-14	6-8	0-0
at Old Dominion	22-13	6-22	18-29	20-5	11-18	4-5
James Madison	20-13	6-34	20-24	12-21	13-13	0-0
at Georgia State	10-9	25-8	26-22	8-10	14-16	5-2
Northeastern	8-7	18-8	18-16	18-9	8-4	0-0
Towson	15-8	9-18	16-4	18-15	6-4	0-0
at Drexel	5-20	8-5	20-30	13-31	4-17	4-8
Old Dominion	5-17	5-23	20-18	10-17	8-18	0-0
at James Madison	20-15	14-6	18-22	15-16	7-10	0-4
UNC Wilmington	11-8	17-5	16-28	24-6	7-18	2-4
Hofstra	9-17	12-15	26-16	19-6	3-15	6-2
at Northeastern	9-12	6-14	16-16	16-12	8-4	4-2
at UNCW	8-11	18-13	30-22	4-9	8-14	0-4
at Towson	9-3	15-10	26-18	11-13	21-5	4-13
Drexel	20-13	6-15	20-14	8-5	13-4	4-2
Loyola (Chicago)	11-15	14-24	32-6	10-10	7-9	2-3
at George Mason VCU	4-16	2-12	20-22	12-11	11-10	0-2
TOTALS	325-354	436-371	642-583	391-377	298-312	54-85

VS. VCU

MARCH 1, 2008

WILLIAMSBURG, VA. | 7:00 PN



| WILLIAMSBURG, VA. | 7:00 PM

VCU | MARCH 1.2008

Ś

## 2007-08 W&M MEN'S BASKETBALL GAMES NOTES

- The Tribe's victory at Drexel in overtime was the first W&M victory on the road in overtime since downing George Mason in Fairfax, Va., on Feb. 16, 1998.

- W&M had its first conference winning streak of six games since the 1997-98 season. It was the third longest streak in league play since the Tribe joined the CAA.

- The College has won four straight road games for the first time since the 1994-95 campaign. All four road wins came in CAA play, which marks only the second time since the Tribe joined the CAA that the feat has occurred.

- W&M tallied its first victory over Hofstra under head coach Tony Shaver with its 74-62 win on Feb. 6.

- For only the second time since joining the CAA and the eighth time in the College's 71-year history of being affliated with a conference, the Tribe registered double-digit victories with is 10th CAA win over Drexel, 57-50, on Feb. 20.

#### **ROAD WARRIORS**

After a difficult early season schedule that included six of its first seven games on the road, W&M is starting to find success away from the friendly confines of Kaplan Arena. The Tribe has won four road games in CAA play for the second straight season. Earlier this season, the College won four straight road contests, the second-longest single season road winning streak in school history. It marked the 11th time W&M won four straight road games, and the first since the 1994-95 season. The single-season school mark is five set during the 1941-42 season.

The four straight road conference win streak tied for the longest since the school joined the CAA. W&M also won four straight league road games in 1982-83 when the conference was known as the ECAC South. The Bruce Parkhill-led squad was a perfect 9-0 in league play and won all four its road games on the way to the school's only post-season appearance in the NIT.

It marked only the fourth time in the College's 71 years of being affiliated with a conference that it has won four or more straight league games on the road. Over the last two seasons, the Tribe has been road warriors in league play, winning a combined eight games away from Williamsburg.

#### MANN ON A MISSION

Senior guard Nathan Mann has been one of the driving forces behind the Tribe's recent success. Over the last 18 games, Mann is the College's leading scorer at 11.4 points per game. In fact, he has lifted his season scoring average to a career-best 10.1 per game. The Overland Park, Kan., native has led the Tribe in scoring on eight occasions, including a game and season-high 22 points in the College's victory over Hofstra on Feb. 6.

More impressive than his scoring has been Mann's ability to shoot the ball from long range. Mann ranks eighth in the CAA in 3-point field goal percentage at 39.2 percent. It is also the 49th-best 3-point shooting percentage in the country (as of Feb. 24), while his 2.46 treys per game is ranked 99th nationally (as of Feb. 24).

Mann drilled a career-high six against Drexel, before hitting five against both James Madison and Hofstra. In the Tribe's overtime victory at Drexel, Mann became just the sixth player in W&M history to hit at least six 3-pointers in a game. It marked the 15th such occasion in school history and was also a career-high for the Overland Park, Kan., native. The last time a Tribe player connected on six triples was Nick D'Antoni at JMU in 2004.

#### SEXTON GARNERS LEAGUE ROOKIE HONOR

Tribe freshman guard John Sexton was named CAA Rookie of the Week on Feb. 4. It marks the second straight week a W&M player has been honored by the league after senior Laimis Kisielius was the conference player of the week on Jan. 28. Sexton is the first Tribe rookie to garner the honor since sophomore David Schneider won the accolade on a pair of occasions last season.

Sexton enjoyed a breakout performance in helping the College to a 70-66 win over UNC Wilmington on Feb. 2. The Myrtle, Miss., native tallied 15 points and shared teamhigh scoring honors with Kisielius. Sexton was 4-of-6 from the field and 3-of-5 from 3-point range to go along with a 4-of-6 effort from the free throw line. He also had a rebound and an assist to in a career-high 18 minutes of play.

The 6-3 sharp shooter led all scorers with 10 points in the opening half, but none

#### **CAA RANKINGS**

All Games (as of Feb. 27)	)
TEAM (TOP 5) Scoring Defense	
T3. W&M	63.6
Scoring Margin 5. W&M	+0.0
Free Throw Percentage 5. W&M	.701
Field Goal Percentage Defense 4. W&M	.418
3-Point Field Goal Pct. Defense 5. W&M	.333
Assists 5. W&M	13.61
Turnover Margin 5. W&M	+0.64
Assist-to-Turnover Ratio 4. W&M	0.99
<b>3-Point Field Goals Made</b> 1. W&M	7.89
INDIVIDUAL	
<b>Rebounding</b> 20. David Schneider	4.9
<b>Assists</b> 7. David Schneider	3.68
Free Throw Pct. 2. David Schneider	.855
Steals 4. David Schneider	1.79
<b>3-Point FG Pct.</b> 8. Nathan Mann	.392
<b>3-Point FG Made</b> 4. Nathan Mann 13. David Schneider	2.46 1.79
Assist-to-Turnover Ratio 3. David Schneider	1.98
Minutes Played T9. David Schneider	34.25



5

<-

NARCH

-

200

æ

WILLIAMSBURG, VA. | 7:00 PM

CAA RANKING	S
CAA Games Only (as of Feb	. 27)
TEAM (TOP 5) Scoring Defense 5. W&M	62.3
Free Throw Percentage 4. W&M	.720
Field Goal Percentage Defense 5. W&M	.421
Assists 5. W&M	13.00
Steals T4. W&M	6.88
<b>Turnover Margin</b> 2. W&M	+1.35
Assist-to-Turnover Ratio 4. W&M	1.00
<b>3-Point Field Goals Made</b> 2. W&M	8.00
INDIVIDUAL	
Assists 9. David Schneider	3.35
Free Throw Percentage 3. David Schneider	.838
<b>Steals</b> T4. David Schneider	1.88
<ul><li><b>3-Point Field Goal Percentage</b></li><li>6. Nathan Mann</li><li>14. Laimis Kisielius</li></ul>	.409 .368
<b>3-Point Field Goals Made</b> 4. Nathan Mann 14. David Schneider	2.65 1.65
Assist-to-Turnover Ratio 3. David Schneider	2.38
<b>Minutes</b> 9. David Schneider	34.82

bigger than the final five. Over the closing 1:20 of the first half, Sexton drilled a 3-pointer and then scored on a driving lay-up with three seconds left to close the W&M deficit from seven to two, 32-30, heading into the locker room. He came up with another big five points in the second half, during the College's 16-2 run that turned a seven-point deficit into a seven-point lead with six minutes remaining. With the Tribe down six, Sexton scored five straight points on a 3-pointer and a pair of free throws to close the gap to 50-49.

For the week, Sexton averaged 10.5 points per game and shot 71.4 percent (5-of-7) from 3-point range. He was a perfect 2-of-2 from long range in the win at James Madison. His deep 3-pointer from the right side midway through the second half extended the W&M lead to six, 44-38, against the Dukes.

#### **BOMBS AWAY**

W&M has proven that opposing defenses need to be well aware of the Tribe's ability to shot the basketball from 3-point range. The Tribe connected on double-digit 3-pointers in five straight games prior to its loss to Northeastern, bringing its season total of double figure trey games to eight. Both the five consecutive games and the eight in a season are the most in W&M history.

The Tribe started its most recent streak with 14 treys at Drexel (Jan. 23), before hitting 10 against both Old Dominion (Jan. 26) and at James Madison (Jan. 30). The Tribe hit 13 treys on a school-record 39 attempts against UNC Wilmington, and followed that with 11 triples against Hofstra on Feb. 6. The College drilled double-digit threes in back-to-back games earlier this season with 14 at Wagner on Nov. 20 and 10 against Houston Baptist on Nov. 25. W&M also drilled 12 3-pointers in the victory over Fairfield on Dec. 31. The Tribe has connected on 10 or more 3-point field goals in a game on 17 occasions under head coach Tony Shaver and is 11-6 in those contests.

Prior to the back-to-back double-digit 3-point efforts this season, W&M had only connected on 10 or more treys in back-to-back games on four occasions in school history. The last time W&M did it before this season was against Liberty (14) on Nov. 23 and at Radford (11) on Nov. 24 during the 2003-04 season. W&M also accomplished the feat in 1998-99 (10 vs. UNCW [1/7/99] and 10 at American [1/13/99]), 1996-97 (10 vs. George Mason [2/15/97] and 12 at James Madison [2/19/97]) and 1995-96 (10 at ODU [2/21/96] and 10 vs. George Mason [2/26/96]) campaigns.

The previous record for double-digit 3-point efforts in a season was four. W&M pulled the trick during the 2003-04, 1995-96, 1993-94 and 1992-93 seasons.

#### LEAD **MPARISON**

**OPPONENT** at Georgetown at N.C. State at Wagner Houston Baptist at Richmond at VCU at North Florida VMI Montreat at Hampton Fairfield Delaware at Old Dominion James Madison at Georgia State Northeastern Towson at Drexel Old Dominion at James Madison UNC Wilmington Hofstra at Northeastern at UNCW at Towson Drexel Loyola (Chicago) at George Mason VCU

DEFICIT	СС
-DEFICIT LARGEST LEAD 5 (1st - 19:04) 1 (1st - 9:04) 5 (1st - 12:51) 13 (2nd - 5:10) 8 (2nd - 10:27) 3 (1st - 12:54) 25 (2nd - 1:51) 7 (1st - 18:00) 36 (2nd - 3:15) 10 (1st - 15:32) 22 (2nd - 2:35) 8 (1st - 9:03) 12 (2nd - 15:31) 4 (2nd - 0:38) 2 (2nd - 1:26) 13 (1st - 10:52) 9 (1st - 10:04) 8 (1st - 3:45) 10 (2nd - 7:57) 7 (2nd - 6:01) 16 (1st - 9:10) 2 (1st - 18:42) 3 (1st - 6:06)	CC
7 (2nd - 7:35) Never	

4 (1st - 1:36)

LARGEST DEFICIT -18 (2nd - 1:27) -19 (Final) -21 (2nd - 6:51) -8 (1st - 15:05) -7 (1st - 11:05) L, 55-58 -18 (2nd-14:17) L, 57-71 -2 (1st - 19:40 W, 68-45 -16 (2nd - 5:58) L. 72-83 W, 87-52 -2 (1st - 16:50) -21 (2nd - 7:42) L, 63-70 -3 (1st - 11:37) -11 (2nd - 13:32) L, 51-58 W, 70-61 Never -11 (2nd - 8:55) W. 69-66 -16 (2nd - 15:14) -12 (2nd - 20:00) W 61-51 Never -4 (1st - 14:43) -14 (2nd - 0:39) W, 70-67 -5 (1st - 1:58) -10 (1st - 11:26) W 70-66 W 74-62 Never -15 (2nd - 11:48) L, 42-51 -18 (2nd - 12:14) L, 64-77 -15 (2nd - 1:10) L. 52-64 -5 (1st - 16:41) W, 57-50 -15 (2nd - 15:16) L, 66-71 -7 (1st - 15:41) L, 54-60

RESULT L. 53-68 L, 47-66 L, 81-88 W. 79-70 W, 71-50 W, 60-58 W, 55-53 W, 73-72 (OT) L, 59-72



VGU

S.

## 2007-08 W&M MEN'S BASKETBALL GAMES NOTES

#### **BOMBS AWAY PART 2**

The Tribe has been the most lethal 3-point shooting team in the CAA this season. W&M leads the league in 3-pointers made per game, knocking down 7.89 treys per contest. That average also ranks 60th nationally as of Feb. 24. The 7.89 3-pointers per game would establish a program mark, bettering the mark to 6.93 set in 1998.

Each of the College's 14 3-point efforts this season against Wagner and Drexel tied for the third most in school history behind only the school-record marks of 16 hit against George Mason (1/24/96) and vs. UNC Greensboro (12/21/93). W&M's 10 treys in the second-half against Wagner were also the third most triples in a single half in school history.

W&M has shot over 50 percent from 3-point range on three occasions this season. The College was a season-best 66.7 percent from downtown at James Madison, hitting on 10 of its 15 attempts. It was the highest percentage the Tribe has shot from 3-point range since hitting on 75 percent (6-of-8) from long range against Old Dominion on Feb. 17, 2001.

#### **KISIELIUS EARNS CAA PLAYER OF THE WEEK LAURELS**

E Senior forward Laimis Kisielius earned Colonial Athletic Association Player of the 7:00 Week for his efforts on Jan. 28. The Vilnius, Lithuania native averaged 23 points per game in the Tribe contests at Drexel on Jan. 23 and versus Old Dominion on Jan. 26. He became the first W&M player to earn conference player of the week honors since Corey Cofield won the accolade in November of 2004.

Along with his 23 points per game over the two-game stretch, Kisielius shot 55.2 percent (16-of-29) from the floor and 56.3 percent (9-of-16) from 3-point range. He also **MSBURG** added three assists and 1.5 steals per game during the week. Kisielius has put up impressive numbers over his last three games, while leading the Tribe in scoring during all three contests. He is averaging 21 points per game over the stretch, while connecting on 50 percent from the field (21-of-42) and from 3-point range (11-of-22).

In the Tribe's overtime victory at Drexel, Kisielius finished with 20 points to go along with a 4-of-6 effort from 3-point range. He canned back-to-back trifectas to start the overtime period, staking the Tribe to an early five-point lead. Kisielius turned in a career scoring night on Saturday against Old Dominion. The 6-8, 225-pounder finished with 26 points on 9-of-16 shooting. He connected on a career-high five 3-pointers in the win. **MARCH 1, 2008** 

#### **BY THE NARROWEST OF MARGINS**

The sign of a good team is finding a way to pull out a victory no matter the cost. The Tribe has displayed the ability to snatch victory from the jaws of defeat in 2008. The Green and Gold is starting to show its mantra as a team with a great will to win. W&M has won six contest this season by four points of fewer. In four of those contests, the Tribe overcame double-digit deficits to tally victories.

W&M defeated James Madison by three on Jan. 9 after trailing by 11 points with 8:55 remaining. The College knocked off Georgia State by two points on Jan. 12, overcoming a 16-point deficit with 15:14 left. W&M downed Northeastern, 55-53, on Jan. 16 rallying from a 12-point halftime deficit. The College pulled out a one-point overtime win at Drexel on Jan. 23. The Tribe cameback from a halftime deficit to win at James Madison, 70-67, on Jan. 30. Most recently, W&M trailed UNCW by double digits in the first half, but rallied for a four-point victory

The six victories by four or fewer points equals the Tribe total from its first four seasons under head coach Tony Shaver. W&M's ability to win close games in 2008 is just another in the long list of valuable steps the programs has taken under Shaver.

#### WINNING STREAKS

For the second straight season, the Tribe had an extended winning streak. In 2006-07, W&M won seven straight contests from Dec. 8 through Jan. 8. This season, the Green and Gold won six consecutive conference games from Jan. 5-Jan. 23.

It marks the eighth time in W&M history that the College has had winning streaks of six or more games in back-to-back seasons. It marks the first time the Tribe has achieved the milestone in nearly 25 years. The College also accomplished the feature during the following two-year stretches: 1920-21 and 1921-22; 1929-30 and 1930-31; 1930-31 and 1931-32; 1931-32 and 1932-33; 1941-42 and 1942-43; 1948-49 and 1949-50; 1982-83 and 1983-84.

The Tribe's most recent six-game winning streak was the 23rd such winning streak in the 103-year history of W&M basketball. It is only the 10th streak of six or more games since 1950.

#### SEASON MILESTONES

3-Pointers Made			
1. Greg Burzell		1988	75
2. Nathan Mann		2008	69
11. Nathan Mann		2007	54
12. Mike Johnson		2002	52
13. Jimmy Apple		1988	51
14. Nathan Mann		2006	51
15. David Schneider		2008	50
3-Pointers Attempted			100
1. Adam Hess		2004	189
2. Adam Hess <b>3. Nathan Mann</b>		2003 2008	183 <b>176</b>
4. Randy Bracy		1998	172
5. Greg Burzell		1988	170
6. Nathan Man		2007	167
7. Matt Verkey		1994	164
8. David Cox		1994	158
9. Bobby Fitzgibbons		1997	157
10. Calvin Baker		2006	156
11. Matt Verkey		1996	152
12. David Schneider		2008	151
3-Point Porcontage			
3-Point Percentage 1. Greg Burzell	1988	111	(75-170)
2. Brendan Connor	1988		(73-170) δ (34-78)
3. Bobby Fitzgibbons	1996		(57-131)
4. Jim Moran	1999		(44-106)
5. Matt Verkey	1993		(50-121)
6. Nathan Mann	2006		(51-124)
7. Laimis Kisielius	2007		(36-89)
8. Bobby Fitzgibbons	1994	.395	(62-157)
9. Nathan Mann	2008	.392	(69-176)
3-Pointers Made Per Ga	ame	1000	2.50
1. Greg Burzell	ame	1988	2.59
1. Greg Burzell 2. Randy Bracy	ame	1998	2.50
1. Greg Burzell 2. Randy Bracy <b>3. Nathan Mann</b>	ame	1998 <b>2008</b>	2.50 <b>2.46</b>
1. Greg Burzell 2. Randy Bracy <b>3. Nathan Mann</b> 4. Adam Hess	ame	1998	2.50
1. Greg Burzell 2. Randy Bracy <b>3. Nathan Mann</b>	ame	1998 <b>2008</b> 2003	2.50 <b>2.46</b> 2.43
<ol> <li>Greg Burzell</li> <li>Randy Bracy</li> <li>Nathan Mann</li> <li>Adam Hess</li> <li>Matt Verkey</li> </ol> Free Throw Percentage		1998 <b>2008</b> 2003 1994	2.50 <b>2.46</b> 2.43 2.33
<ol> <li>Greg Burzell</li> <li>Randy Bracy</li> <li>Nathan Mann</li> <li>Adam Hess</li> <li>Matt Verkey</li> </ol> Free Throw Percentage <ol> <li>Scott Coval</li> </ol>	1986	1998 <b>2008</b> 2003 1994 .917 (*	2.50 <b>2.46</b> 2.43 2.33
<ol> <li>Greg Burzell</li> <li>Randy Bracy</li> <li>Nathan Mann</li> <li>Adam Hess</li> <li>Matt Verkey</li> </ol> Free Throw Percentage <ol> <li>Scott Coval</li> <li>Dave Daugherty</li> </ol>	1986 1967	1998 <b>2008</b> 2003 1994 .917 (* .875	2.50 <b>2.46</b> 2.43 2.33 111-121) 6 (77-88)
1. Greg Burzell 2. Randy Bracy 3. Nathan Mann 4. Adam Hess 5. Matt Verkey Free Throw Percentage 1. Scott Coval 2. Dave Daugherty 3. Tony Traver	1986 1967 1983	1998 <b>2008</b> 2003 1994 .917 (* .875 .874 (*	2.50 2.46 2.43 2.33 (111-121) (77-88) 111-127)
<ol> <li>Greg Burzell</li> <li>Randy Bracy</li> <li>Nathan Mann</li> <li>Adam Hess</li> <li>Matt Verkey</li> </ol> Free Throw Percentage <ol> <li>Scott Coval</li> <li>Dave Daugherty</li> <li>Tony Traver</li> <li>John Lowenhaupt</li> </ol>	1986 1967 1983 1978	1998 <b>2008</b> 2003 1994 .917 (* .875 .874 (* .864 (1	2.50 2.46 2.43 2.33 (111-121) (77-88) (111-127) (14-132)
<ol> <li>Greg Burzell</li> <li>Randy Bracy</li> <li>Nathan Mann</li> <li>Adam Hess</li> <li>Matt Verkey</li> </ol> Free Throw Percentage <ol> <li>Scott Coval</li> <li>Dave Daugherty</li> <li>Tony Traver</li> <li>John Lowenhaupt</li> <li>Tom Farrington</li> </ol>	1986 1967 1983 1978 1960	1998 <b>2008</b> 2003 1994 .917 (* .875 .874 (* .864 (1 .862	2.50 2.46 2.43 2.33 (111-121) (77-88) (111-127) (14-132) (75-87)
<ol> <li>Greg Burzell</li> <li>Randy Bracy</li> <li>Nathan Mann</li> <li>Adam Hess</li> <li>Matt Verkey</li> </ol> Free Throw Percentage <ol> <li>Scott Coval</li> <li>Dave Daugherty</li> <li>Tony Traver</li> <li>John Lowenhaupt</li> <li>Tom Farrington</li> <li>Keith Cieplicki</li> </ol>	1986 1967 1983 1978 1960 1983	1998 <b>2008</b> 2003 1994 .917 (* .875 .874 (* .864 (1 .862 .856 (1	2.50 2.46 2.43 2.33 (111-121) (77-88) (111-127) (14-132) (75-87) 31-153)
<ol> <li>Greg Burzell</li> <li>Randy Bracy</li> <li>Nathan Mann</li> <li>Adam Hess</li> <li>Matt Verkey</li> </ol> Free Throw Percentage <ol> <li>Scott Coval</li> <li>Dave Daugherty</li> <li>Tony Traver</li> <li>John Lowenhaupt</li> <li>Tom Farrington</li> </ol>	1986 1967 1983 1978 1960	1998 <b>2008</b> 2003 1994 .917 (* .875 .874 (* .864 (1 .862 .856 (1	2.50 2.46 2.43 2.33 (111-121) (77-88) (111-127) (14-132) (75-87)
<ol> <li>Greg Burzell</li> <li>Randy Bracy</li> <li>Nathan Mann</li> <li>Adam Hess</li> <li>Matt Verkey</li> </ol> Free Throw Percentage <ol> <li>Scott Coval</li> <li>Dave Daugherty</li> <li>Tony Traver</li> <li>John Lowenhaupt</li> <li>Tom Farrington</li> <li>Keith Cieplicki</li> </ol>	1986 1967 1983 1978 1960 1983	1998 <b>2008</b> 2003 1994 .917 (* .875 .874 (* .864 (1 .862 .856 (1	2.50 2.46 2.43 2.33 (111-121) (77-88) (111-127) (14-132) (75-87) 31-153)
<ol> <li>Greg Burzell</li> <li>Randy Bracy</li> <li>Nathan Mann</li> <li>Adam Hess</li> <li>Matt Verkey</li> </ol> Free Throw Percentage <ol> <li>Scott Coval</li> <li>Dave Daugherty</li> <li>Tony Traver</li> <li>John Lowenhaupt</li> <li>Tom Farrington</li> <li>Keith Cieplicki</li> <li>David Schneider</li> </ol> Steals <ol> <li>Jim McDonough</li> </ol>	1986 1967 1983 1978 1960 1983 <b>2008</b> 1976	1998 <b>2008</b> 2003 1994 .917 (* .875 .874 (* .864 (1 .862 .856 (1	2.50 <b>2.46</b> 2.43 2.33 (11-121) (77-88) (11-127) (14-132) (75-87) 31-153) (00-117) 112
<ol> <li>Greg Burzell</li> <li>Randy Bracy</li> <li>Nathan Mann</li> <li>Adam Hess</li> <li>Matt Verkey</li> </ol> Free Throw Percentage <ol> <li>Scott Coval</li> <li>Dave Daugherty</li> <li>Tony Traver</li> <li>John Lowenhaupt</li> <li>Tom Farrington</li> <li>Keith Cieplicki</li> <li>David Schneider</li> </ol> Steals <ol> <li>Jim McDonough</li> <li>John Lowenhaupt</li> </ol>	1986 1967 1983 1978 1960 1983 <b>2008</b> 1976 1976	1998 <b>2008</b> 2003 1994 .917 (* .875 .874 (* .864 (1 .862 .856 (1	2.50 2.46 2.43 2.33 (11-121) (77-88) (11-127) 14-132) (75-87) 31-153) 700-117) 112 58
<ol> <li>Greg Burzell</li> <li>Randy Bracy</li> <li>Nathan Mann</li> <li>Adam Hess</li> <li>Matt Verkey</li> </ol> Free Throw Percentage <ol> <li>Scott Coval</li> <li>Dave Daugherty</li> <li>Tony Traver</li> <li>John Lowenhaupt</li> <li>Tom Farrington</li> <li>Keith Cieplicki</li> <li>David Schneider</li> </ol> Steals <ol> <li>Jim McDonough</li> <li>John Lowenhaupt</li> <li>Snoh Lowenhaupt</li> </ol>	1986 1967 1983 1978 1960 1983 <b>2008</b> 1976 1976 1998	1998 <b>2008</b> 2003 1994 .917 (* .875 .874 (* .864 (1 .862 .856 (1	2.50 <b>2.46</b> 2.43 2.33 (11-121) (77-88) (11-127) (14-132) (75-87) 31-153) (00-117) 112 58 57
<ol> <li>Greg Burzell</li> <li>Randy Bracy</li> <li>Nathan Mann</li> <li>Adam Hess</li> <li>Matt Verkey</li> </ol> Free Throw Percentage <ol> <li>Scott Coval</li> <li>Dave Daugherty</li> <li>Tony Traver</li> <li>John Lowenhaupt</li> <li>Tom Farrington</li> <li>Keith Cieplicki</li> <li>David Schneider</li> </ol> Steals <ol> <li>Jim McDonough</li> <li>John Lowenhaupt</li> <li>Scott Schneider</li> </ol>	1986 1967 1983 1978 1960 1983 <b>2008</b> 1976 1976 1978	1998 <b>2008</b> 2003 1994 .917 (* .875 .874 (* .864 (1 .862 .856 (1	2.50 <b>2.46</b> 2.43 2.33 (11-121) ((77-88) (11-127) (14-132) (75-87) 31-153) (00-117) 112 58 57 57
<ol> <li>Greg Burzell</li> <li>Randy Bracy</li> <li>Nathan Mann</li> <li>Adam Hess</li> <li>Matt Verkey</li> </ol> Free Throw Percentage <ol> <li>Scott Coval</li> <li>Dave Daugherty</li> <li>Tony Traver</li> <li>John Lowenhaupt</li> <li>Tom Farrington</li> <li>Keith Cieplicki</li> <li>David Schneider</li> </ol> Steals <ol> <li>Jim McDonough</li> <li>John Lowenhaupt</li> <li>Randy Bracy</li> <li>John Lowenhaupt</li> <li>Mike Strayhorn</li> </ol>	1986 1967 1983 1978 1960 1983 <b>2008</b> 1976 1976 1978 1978 1983	1998 <b>2008</b> 2003 1994 .917 (* .875 .874 (* .864 (1 .862 .856 (1	2.50 <b>2.46</b> 2.43 2.33 (11-121) (77-88) (11-127) (14-132) (75-87) 31-153) (00-117) 112 58 57 57 56
<ol> <li>Greg Burzell</li> <li>Randy Bracy</li> <li>Nathan Mann</li> <li>Adam Hess</li> <li>Matt Verkey</li> </ol> Free Throw Percentage <ol> <li>Scott Coval</li> <li>Dave Daugherty</li> <li>Tomy Traver</li> <li>John Lowenhaupt</li> <li>Tom Farrington</li> <li>Keith Cieplicki</li> <li>David Schneider</li> </ol> Steals <ol> <li>Jim McDonough</li> <li>John Lowenhaupt</li> <li>Randy Bracy</li> <li>John Lowenhaupt</li> <li>Mike Strayhorn</li> <li>Bill Barnes</li> </ol>	1986 1967 1983 1978 1960 1983 <b>2008</b> 1976 1976 1978 1978 1983 1981	1998 <b>2008</b> 2003 1994 .917 (* .875 .874 (* .864 (1 .862 .856 (1	2.50 <b>2.46</b> 2.43 2.33 (111-121) (77-88) (111-127) (14-132) (75-87) 31-153) (00-117) 112 58 57 56 55
<ol> <li>Greg Burzell</li> <li>Randy Bracy</li> <li>Nathan Mann</li> <li>Adam Hess</li> <li>Matt Verkey</li> </ol> Free Throw Percentage <ol> <li>Scott Coval</li> <li>Dave Daugherty</li> <li>Tony Traver</li> <li>John Lowenhaupt</li> <li>Tom Farrington</li> <li>Keith Cieplicki</li> <li>David Schneider</li> </ol> Steals <ol> <li>Jim McDonough</li> <li>John Lowenhaupt</li> <li>Randy Bracy</li> <li>John Lowenhaupt</li> <li>Smike Strayhorn</li> <li>Bill Barnes</li> </ol>	1986 1967 1983 1978 1960 1983 <b>2008</b> 1976 1976 1976 1978 1978 1983 1981 1982	1998 <b>2008</b> 2003 1994 .917 (* .875 .874 (* .864 (1 .862 .856 (1	2.50 <b>2.46</b> 2.43 2.33 (111-121) (77-88) (111-127) (14-132) (75-87) 31-153) (00-117) 112 58 57 56 55 54
<ol> <li>Greg Burzell</li> <li>Randy Bracy</li> <li>Nathan Mann</li> <li>Adam Hess</li> <li>Matt Verkey</li> </ol> Free Throw Percentage <ol> <li>Scott Coval</li> <li>Dave Daugherty</li> <li>Tomy Traver</li> <li>John Lowenhaupt</li> <li>Tom Farrington</li> <li>Keith Cieplicki</li> <li>David Schneider</li> </ol> Steals <ol> <li>Jim McDonough</li> <li>John Lowenhaupt</li> <li>Randy Bracy</li> <li>John Lowenhaupt</li> <li>Mike Strayhorn</li> <li>Bill Barnes</li> </ol>	1986 1967 1983 1978 1960 1983 <b>2008</b> 1976 1976 1978 1978 1983 1981	1998 <b>2008</b> 2003 1994 .917 (* .875 .874 (* .864 (1 .862 .856 (1	2.50 <b>2.46</b> 2.43 2.33 (111-121) (77-88) (111-127) (14-132) (75-87) 31-153) (00-117) 112 58 57 56 55
<ol> <li>Greg Burzell</li> <li>Randy Bracy</li> <li>Nathan Mann</li> <li>Adam Hess</li> <li>Matt Verkey</li> </ol> Free Throw Percentage <ol> <li>Scott Coval</li> <li>Dave Daugherty</li> <li>Tony Traver</li> <li>John Lowenhaupt</li> <li>Tom Farrington</li> <li>Keith Cieplicki</li> <li>David Schneider</li> </ol> Steals <ol> <li>Jim McDonough</li> <li>John Lowenhaupt</li> <li>Randy Bracy</li> <li>John Lowenhaupt</li> <li>Mike Strayhorn</li> <li>Bill Barnes</li> <li>Bill Barnes</li> </ol>	1986 1967 1983 1978 1960 1983 <b>2008</b> 1976 1976 1976 1978 1978 1983 1981 1982 1980	1998 <b>2008</b> 2003 1994 .917 (* .875 .874 (* .864 (1 .862 .856 (1	2.50 <b>2.46</b> 2.43 2.33 (11-121) (77-88) (11-127) (14-132) (75-87) 31-153) (00-117) 112 58 57 56 55 54 54
<ol> <li>Greg Burzell</li> <li>Randy Bracy</li> <li>Nathan Mann</li> <li>Adam Hess</li> <li>Matt Verkey</li> </ol> Free Throw Percentage <ol> <li>Scott Coval</li> <li>Dave Daugherty</li> <li>Tony Traver</li> <li>John Lowenhaupt</li> <li>Tom Farrington</li> <li>Keith Cieplicki</li> <li>David Schneider</li> </ol> Steals <ol> <li>Jim McDonough</li> <li>Bandy Bracy</li> <li>John Lowenhaupt</li> <li>Mike Strayhorn</li> <li>Bill Barnes</li> <li>Bill Barnes</li> <li>David Schneider</li> </ol>	1986 1967 1983 1978 1960 1983 <b>2008</b> 1976 1976 1976 1978 1978 1983 1983 1981 1982 1980 <b>2008</b>	1998 <b>2008</b> 2003 1994 .917 (* .875 .874 (* .864 (1 .862 .856 (1 <b>.855</b> (1	2.50 <b>2.46</b> 2.43 2.33 (11-121) ((77-88) (11-127) (14-132) (75-87) 31-153) (00-117) 112 58 57 56 55 54 54 <b>50</b>
<ol> <li>Greg Burzell</li> <li>Randy Bracy</li> <li>Nathan Mann</li> <li>Adam Hess</li> <li>Matt Verkey</li> </ol> Free Throw Percentage <ol> <li>Scott Coval</li> <li>Dave Daugherty</li> <li>Tony Traver</li> <li>John Lowenhaupt</li> <li>Tom Farrington</li> <li>Keith Cieplicki</li> <li>David Schneider</li> </ol> Steals <ol> <li>Jim McDonough</li> <li>John Lowenhaupt</li> <li>Mike Strayhorn</li> <li>Bill Barnes</li> <li>Bill Barnes</li> <li>David Schneider</li> </ol> Assist-to-Turnover Rati <ol> <li>Scott Coval</li> </ol>	1986 1967 1983 1978 1960 1983 <b>2008</b> 1976 1976 1976 1978 1978 1983 1981 1982 1980 <b>2008</b> <b>0</b> 1985	1998 <b>2008</b> 2003 1994 .917 (* .875 .874 (* .864 (1 .862 .856 (1 <b>.855 (</b> 1	2.50 <b>2.46</b> 2.43 2.33 (11-121) ((77-88) (11-127) (14-132) (75-87) 31-153) (00-117) 112 58 57 56 55 54 50 (168/67)
<ol> <li>Greg Burzell</li> <li>Randy Bracy</li> <li>Nathan Mann</li> <li>Adam Hess</li> <li>Matt Verkey</li> </ol> Free Throw Percentage <ol> <li>Scott Coval</li> <li>Dave Daugherty</li> <li>Tony Traver</li> <li>John Lowenhaupt</li> <li>Tom Farrington</li> <li>Keith Cieplicki</li> <li>David Schneider</li> </ol> Steals <ol> <li>Jim McDonough</li> <li>Gohn Lowenhaupt</li> <li>Mandy Bracy</li> <li>John Lowenhaupt</li> <li>Mike Strayhorn</li> <li>Bill Barnes</li> <li>Bill Barnes</li> <li>Bill Barnes</li> <li>Sott Coval</li> </ol> Assist-to-Turnover Ratif <ol> <li>Scott Coval</li> <li>Scott Coval</li> </ol>	1986 1967 1983 1978 1960 1983 <b>2008</b> 1976 1976 1976 1978 1983 1981 1982 1980 <b>2008</b> <b>6</b> 1985 1984	1998 2008 2003 1994 .917 (* .875 .874 (* .864 (1 .862 .856 (1 .855 (* .855 (*) .855 (*) .855 (*)	2.50 <b>2.46</b> 2.43 2.33 (11-121) (77-88) (11-127) (14-132) (75-87) 31-153) (00-117) 112 58 57 56 55 54 54 50 (168/67) (100/43)
<ol> <li>Greg Burzell</li> <li>Randy Bracy</li> <li>Nathan Mann</li> <li>Adam Hess</li> <li>Matt Verkey</li> </ol> Free Throw Percentage <ol> <li>Scott Coval</li> <li>Dave Daugherty</li> <li>Tony Traver</li> <li>John Lowenhaupt</li> <li>Tom Farrington</li> <li>Keith Cieplicki</li> <li>David Schneider</li> </ol> Steals <ol> <li>Jim McDonough</li> <li>John Lowenhaupt</li> <li>Randy Bracy</li> <li>John Lowenhaupt</li> <li>Mike Strayhorn</li> <li>Bill Barnes</li> <li>Bill Barnes</li> <li>Bill Barnes</li> <li>Scott Coval</li> <li>Scott Coval</li> <li>Scott Coval</li> <li>Scott Coval</li> <li>Scott Coval</li> <li>Scott Coval</li> <li>John Lowenhaupt</li> </ol>	1986 1967 1983 1978 1960 1983 <b>2008</b> 1976 1976 1976 1976 1978 1983 1981 1982 1980 <b>2008</b> <b>0</b> 1985 1984 1978	1998 2008 2003 1994 .917 (* .875 .874 (* .864 (1 .862 .856 (1 .855 (1 .855 (1) 2.31	2.50 <b>2.46</b> 2.43 2.33 (111-121) (77-88) (111-127) (14-132) (75-87) 31-153) (00-117) 112 58 57 56 55 54 54 50 (168/67) (100/43) (118/51)
<ol> <li>Greg Burzell</li> <li>Randy Bracy</li> <li>Nathan Mann</li> <li>Adam Hess</li> <li>Matt Verkey</li> </ol> Free Throw Percentage <ol> <li>Scott Coval</li> <li>Dave Daugherty</li> <li>Tony Traver</li> <li>John Lowenhaupt</li> <li>Tom Farrington</li> <li>Keith Cieplicki</li> <li>David Schneider</li> </ol> Steals <ol> <li>Jim McDonough</li> <li>John Lowenhaupt</li> <li>Mandy Bracy</li> <li>John Lowenhaupt</li> <li>Mike Strayhorn</li> <li>Bill Barnes</li> <li>Bill Barnes</li> <li>Bill Barnes</li> <li>Scott Coval</li> <li>Scott Coval</li> <li>Scott Coval</li> <li>Scott Coval</li> <li>Scott Coval</li> <li>Scott Coval</li> <li>John Lowenhaupt</li> </ol>	1986 1967 1983 1978 1960 1983 <b>2008</b> 1976 1976 1976 1976 1978 1983 1981 1982 1980 <b>2008</b> <b>0</b> 1985 1984 1978 2004	1998 2008 2003 1994 .917 (* .875 .874 (* .864 (* .864 (* .865 (* .855 (* .855 (* .855 (*) .855 (*) .85	2.50 <b>2.46</b> 2.43 2.33 (11-121) (77-88) (11-127) (14-132) (75-87) 31-153) (00-117) 112 58 57 56 55 54 54 50 (168/67) (100/43) (118/51) (159/76)
<ol> <li>Greg Burzell</li> <li>Randy Bracy</li> <li>Nathan Mann</li> <li>Adam Hess</li> <li>Matt Verkey</li> </ol> Free Throw Percentage <ol> <li>Scott Coval</li> <li>Dave Daugherty</li> <li>Tony Traver</li> <li>John Lowenhaupt</li> <li>Tom Farrington</li> <li>Keith Cieplicki</li> <li>David Schneider</li> </ol> Steals <ol> <li>Jim McDonough</li> <li>John Lowenhaupt</li> <li>Randy Bracy</li> <li>John Lowenhaupt</li> <li>Mike Strayhorn</li> <li>Bill Barnes</li> <li>Bill Barnes</li> <li>Bill Barnes</li> <li>Sott Coval</li> <li>Scott Coval</li> <li>Scott Coval</li> <li>John Lowenhaupt</li> </ol>	1986 1967 1983 1978 1960 1983 <b>2008</b> 1976 1976 1976 1976 1978 1981 1982 1980 <b>2008</b> <b>0</b> 1985 1984 1978 2004 1977	1998 2008 2003 1994 .917 (* .875 .874 (* .864 (1 .862 .856 (1 .855 (1 .855 (1 .855 (1) .855 (	2.50 <b>2.46</b> 2.43 2.33 (11-121) (77-88) (11-127) (14-132) (75-87) 31-153) (00-117) 112 58 57 56 55 54 54 50 (168/67) (100/43) (118/51) (159/76) (123/60)
<ol> <li>Greg Burzell</li> <li>Randy Bracy</li> <li>Nathan Mann</li> <li>Adam Hess</li> <li>Matt Verkey</li> </ol> Free Throw Percentage <ol> <li>Scott Coval</li> <li>Dave Daugherty</li> <li>Tony Traver</li> <li>John Lowenhaupt</li> <li>Tom Farrington</li> <li>Keith Cieplicki</li> <li>David Schneider</li> </ol> Steals <ol> <li>Jim McDonough</li> <li>John Lowenhaupt</li> <li>Randy Bracy</li> <li>John Lowenhaupt</li> <li>Mike Strayhorn</li> <li>Bill Barnes</li> <li>Bill Barnes</li> <li>Bill Barnes</li> <li>Scott Coval</li> <li>Scott Coval</li> <li>Scott Coval</li> <li>John Lowenhaupt</li> </ol>	1986 1967 1983 1978 1960 1983 <b>2008</b> 1976 1976 1976 1978 1978 1981 1982 1980 <b>2008</b> <b>0</b> 1985 1984 1978 2004 1977 <b>2008</b>	1998 2008 2003 1994 .917 (* .875 .874 (* .864 (1 .855 (1 .855 (1 .855 (1 .855 (1 .855 (1) .855 (1) .85	2.50 <b>2.46</b> 2.43 2.33 (11-121) (77-88) (11-127) (14-132) (75-87) 31-153) (00-117) 112 58 57 56 55 54 54 50 (168/67) (100/43) (118/51) (159/76) (123/60) (103/52)
<ol> <li>Greg Burzell</li> <li>Randy Bracy</li> <li>Nathan Mann</li> <li>Adam Hess</li> <li>Matt Verkey</li> </ol> Free Throw Percentage <ol> <li>Scott Coval</li> <li>Dave Daugherty</li> <li>Tony Traver</li> <li>John Lowenhaupt</li> <li>Tom Farrington</li> <li>Keith Cieplicki</li> <li>David Schneider</li> </ol> Steals <ol> <li>Jim McDonough</li> <li>John Lowenhaupt</li> <li>Randy Bracy</li> <li>John Lowenhaupt</li> <li>Mike Strayhorn</li> <li>Bill Barnes</li> <li>Bill Barnes</li> <li>David Schneider</li> </ol> Assist-to-Turnover Ratia <ol> <li>Scott Coval</li> <li>John Lowenhaupt</li> <li>Mike Schneider</li> </ol> Assist-to-Turnover Ratia <ol> <li>Scott Coval</li> <li>John Lowenhaupt</li> <li>Mick D'Antoni</li> <li>John Lowenhaupt</li> </ol>	1986 1967 1983 1978 1960 1983 <b>2008</b> 1976 1976 1976 1978 1985 1980 <b>2008</b> 0 1985 1985 1985 1985 1985 1985 1985 1985	1998 2008 2003 1994 .917 (* .875 .874 (* .864 (1 .862 .856 (1 .855 (1 .855 (1 .855 (1 .855 (1) .855 (1) .855 (1) .855 (1) .855 (1) .855 (1) .831 2.31 2.31 2.05 ( .984 1.91	2.50 <b>2.46</b> 2.43 2.33 (11-121) (77-88) (11-127) (14-132) (75-87) 31-153) (00-117) (10-117) (112 58 57 56 55 54 50 (168/67) (100/43) (118/51) (159/76) (123/60) (103/52) (86/45)
<ol> <li>Greg Burzell</li> <li>Randy Bracy</li> <li>Nathan Mann</li> <li>Adam Hess</li> <li>Matt Verkey</li> </ol> Free Throw Percentage <ol> <li>Scott Coval</li> <li>Dave Daugherty</li> <li>Tony Traver</li> <li>John Lowenhaupt</li> <li>Tom Farrington</li> <li>Keith Cieplicki</li> <li>David Schneider</li> </ol> Steals <ol> <li>Jim McDonough</li> <li>John Lowenhaupt</li> <li>Randy Bracy</li> <li>John Lowenhaupt</li> <li>Mike Strayhorn</li> <li>Bill Barnes</li> <li>Bill Barnes</li> <li>Bill Barnes</li> <li>Scott Coval</li> <li>Scott Coval</li> <li>Scott Coval</li> <li>John Lowenhaupt</li> </ol>	1986 1967 1983 1978 1960 1983 <b>2008</b> 1976 1976 1976 1978 1978 1981 1982 1980 <b>2008</b> <b>0</b> 1985 1984 1978 2004 1977 <b>2008</b>	1998 2008 2003 1994 .917 (* .875 .874 (* .864 (1 .862 .856 (1 .855 (1 .855 (1 .855 (1 .855 (1) .855 (1) .855 (1) .855 (1) .855 (1) .855 (1) .831 2.31 2.31 2.05 ( .984 1.91	2.50 <b>2.46</b> 2.43 2.33 (11-121) (77-88) (11-127) (14-132) (75-87) 31-153) (00-117) 112 58 57 56 55 54 54 50 (168/67) (100/43) (118/51) (159/76) (123/60) (103/52)

#### CAREER MILESTONES

SCORING	1017 50	0050
1. Chet Giermak	1947-50	2052
2. Jeff Cohen 3. John Lowenhaupt	1958-61 1975-78	2003 1866
23. Corey Cofield	2004-07	1080
24. Laimis Kisielius	2004-07 2005-P	1063
27. Bill Barnes	1979-82	1028
28. Jimmy Apple	1988-91	1017
29. Tim Trout	1985-88	1011
30. Nathan Mann	2005-P	1000
3-POINTERS MADE	1000.00	
1. Matt Verkey	1993-96	218
2. Nathan Mann 3. Randy Bracy	<b>2005-P</b> 1996-99	<b>211</b> 171
10. Bobby Fitzgibbons	1996-97	119
11. Nick D'Antoni	2002-05	104
12. Laimis Kisielius	2005-P	102
13. David Schneider	2007-P	92
<b>3-POINTERS ATTEMPT</b>		
1. Nathan Mann	2005-P	588
2. Matt Verkey	1993-96	583
9. Nick D'Antoni	2002-05	331 <b>316</b>
10. Laimis Kisielius 11. David Schneider	2005-P 2007-P	292
II. David Schneider	2007-P	292
3-POINT PERCENTAGE	=	
1. Greg Burzell		50-358)
2. Bobby Fitzgibbons		19-288)
3. Jim Moran	1998-01 .375 (1	41-376)
<ol> <li>Matt Verkey</li> </ol>	1993-96 .374 (2	218-583)
<ol><li>Mit Winter</li></ol>		(75-205)
6. Brendan Connor		(88-242)
6. Jimmy Apple	1988-91 .364 (1	24-341)
8. Nathan Mann		211-588)
11. Randy Bracy <b>12. Laimis Kisielius</b>	1996-99 .345 (1 2005-P .323 (1	71-495) I <b>02-316)</b>
13. Adam Hess	2002-04 .322 (1	44-447)
15. David Schneider		(92-292)
		,
3-POINTERS MADE PE	R GAME	
<ol> <li>Bobby Fitzgibbons</li> </ol>	1996-97	2.20
2. Matt Verkey	1993-96	2.06
<ol><li>Adam Hess</li></ol>	2002-04	1.92
1 Develop Develop		
4. Randy Bracy	1996-99	1.86
5. Nathan Mann	1996-99 <b>2005-P</b>	1.83
<ol> <li>5. Nathan Mann</li> <li>6. Greg Burzell</li> </ol>	1996-99 <b>2005-P</b> 1987-89	<b>1.83</b> 1.83
5. Nathan Mann 6. Greg Burzell 7. David Schneider	1996-99 <b>2005-P</b> 1987-89 <b>2007-P</b>	<b>1.83</b> 1.83 <b>1.70</b>
<ol> <li>5. Nathan Mann</li> <li>6. Greg Burzell</li> </ol>	1996-99 <b>2005-P</b> 1987-89	<b>1.83</b> 1.83
5. Nathan Mann 6. Greg Burzell 7. David Schneider	1996-99 <b>2005-P</b> 1987-89 <b>2007-P</b>	<b>1.83</b> 1.83 <b>1.70</b>
5. Mathan Mann 6. Greg Burzell 7. David Schneider 8. Mike Johnson ASSISTS 1. Scott Coval	1996-99 <b>2005-P</b> 1987-89 <b>2007-P</b> 2000-02 1983-86	<b>1.83</b> 1.83 <b>1.70</b> 1.63
5. Nathan Mann 6. Greg Burzell 7. David Schneider 8. Mike Johnson ASSISTS 1. Scott Coval 2. John Lowenhaupt	1996-99 2005-P 1987-89 2007-P 2000-02 1983-86 1975-78	<b>1.83</b> 1.83 <b>1.70</b> 1.63 409 369
5. Nathan Mann 6. Greg Burzell 7. David Schneider 8. Mike Johnson ASSISTS 1. Scott Coval 2. John Lowenhaupt 3. Brendan Connor	1996-99 2005-P 1987-89 2000-02 1983-86 1975-78 1990-93	<b>1.83</b> 1.83 <b>1.70</b> 1.63 409 369 358
5. Nathan Mann 6. Greg Burzell 7. David Schneider 8. Mike Johnson ASSISTS 1. Scott Coval 2. John Lowenhaupt 3. Brendan Connor 13. Sherman Rivers	1996-99 2005-P 1987-89 2007-P 2000-02 1983-86 1975-78 1990-93 2000-03	<b>1.83</b> 1.83 <b>1.70</b> 1.63 409 369 358 272
5. Nathan Mann 6. Greg Burzell 7. David Schneider 8. Mike Johnson ASSISTS 1. Scott Coval 2. John Lowenhaupt 3. Brendan Connor 13. Sherman Rivers 14. Nathan Mann	1996-99 2005-P 1987-89 2007-P 2000-02 1983-86 1975-78 1990-93 2000-03 2005-P	<b>1.83</b> 1.83 <b>1.70</b> 1.63 409 369 358 272 <b>245</b>
5. Nathan Mann 6. Greg Burzell 7. David Schneider 8. Mike Johnson ASSISTS 1. Scott Coval 2. John Lowenhaupt 3. Brendan Connor 13. Sherman Rivers	1996-99 2005-P 1987-89 2007-P 2000-02 1983-86 1975-78 1990-93 2000-03	<b>1.83</b> 1.83 <b>1.70</b> 1.63 409 369 358 272
5. Nathan Mann 6. Greg Burzell 7. David Schneider 8. Mike Johnson ASSISTS 1. Scott Coval 2. John Lowenhaupt 3. Brendan Connor 13. Sherman Rivers 14. Nathan Mann	1996-99 2005-P 1987-89 2007-P 2000-02 1983-86 1975-78 1990-93 2000-03 2005-P	<b>1.83</b> 1.83 <b>1.70</b> 1.63 409 369 358 272 <b>245</b>
5. Nathan Mann 6. Greg Burzell 7. David Schneider 8. Mike Johnson ASSISTS 1. Scott Coval 2. John Lowenhaupt 3. Brendan Connor 13. Sherman Rivers 14. Nathan Mann 15. Laimis Kisielius GAME PLAYED 1. Ed McMillan	1996-99 2005-P 1987-89 2007-P 2000-02 1983-86 1975-78 1990-93 2000-03 2005-P	<b>1.83</b> 1.83 <b>1.70</b> 1.63 409 369 358 272 <b>245</b>
5. Nathan Mann 6. Greg Burzell 7. David Schneider 8. Mike Johnson ASSISTS 1. Scott Coval 2. John Lowenhaupt 3. Brendan Connor 13. Sherman Rivers 14. Nathan Mann 15. Laimis Kisielius GAME PLAYED 1. Ed McMillan 2. Nathan Mann	1996-99 2005-P 1987-89 2007-P 2000-02 1983-86 1975-78 1990-93 2000-03 2005-P 2005-P	<b>1.83</b> 1.83 <b>1.70</b> 1.63 409 369 358 272 <b>245</b> <b>224</b> <b>224</b> <b>120</b> <b>115</b>
5. Nathan Mann 6. Greg Burzell 7. David Schneider 8. Mike Johnson ASSISTS 1. Scott Coval 2. John Lowenhaupt 3. Brendan Connor 13. Sherman Rivers 14. Nathan Mann 15. Laimis Kisielius GAME PLAYED 1. Ed McMillan 2. Nathan Mann 3. Sherman Rivers	1996-99 2005-P 1987-89 2000-02 1983-86 1975-78 1990-93 2000-03 2005-P 2005-P 1948-51 2005-P 2005-P 2000-03	<b>1.83</b> 1.83 <b>1.70</b> 1.63 409 369 358 272 <b>245</b> <b>224</b> <b>120</b> <b>115</b> 113
5. Nathan Mann 6. Greg Burzell 7. David Schneider 8. Mike Johnson ASSISTS 1. Scott Coval 2. John Lowenhaupt 3. Sherman Rivers 14. Nathan Mann 15. Laimis Kisielius GAME PLAYED 1. Ed McMillan 2. Nathan Mann 3. Sherman Rivers 3. Keith Cieplicki	1996-99 2005-P 1987-89 2007-P 2000-02 1983-86 1975-78 1990-93 2000-03 2005-P 2005-P 2005-P 2005-P 2005-P	<b>1.83</b> 1.83 <b>1.70</b> 1.63 409 369 358 272 <b>245</b> <b>224</b> <b>120</b> <b>115</b> 113 113
5. Nathan Mann 6. Greg Burzell 7. David Schneider 8. Mike Johnson ASSISTS 1. Scott Coval 2. John Lowenhaupt 3. Brendan Connor 13. Sherman Rivers 14. Nathan Mann 15. Laimis Kisielius GAME PLAYED 1. Ed McMillan 2. Nathan Mann 3. Sherman Rivers 3. Keith Cieplicki 3. Kevin Richardson	1996-99 2005-P 1987-89 2007-P 2000-02 1983-86 1975-78 1990-93 2000-03 2005-P 2005-P 1948-51 2005-P 2000-03 1982-85	1.83 1.83 1.70 1.63 409 369 358 272 245 224 224 224 224 224 120 115 113 113
5. Nathan Mann 6. Greg Burzell 7. David Schneider 8. Mike Johnson ASSISTS 1. Scott Coval 2. John Lowenhaupt 3. Sherman Rivers 14. Nathan Mann 15. Laimis Kisielius GAME PLAYED 1. Ed McMillan 2. Nathan Mann 3. Sherman Rivers 3. Keith Cieplicki	1996-99 2005-P 1987-89 2007-P 2000-02 1983-86 1975-78 1990-93 2000-03 2005-P 2005-P 2005-P 2005-P 2005-P	<b>1.83</b> 1.83 <b>1.70</b> 1.63 409 369 358 272 <b>245</b> <b>224</b> <b>120</b> <b>115</b> 113 113
<ol> <li>Nathan Mann</li> <li>Greg Burzell</li> <li>David Schneider</li> <li>Mike Johnson</li> <li>ASSISTS         <ol> <li>Scott Coval</li> <li>John Lowenhaupt</li> <li>Brendan Connor</li> <li>Sherman Rivers</li> <li>Anthan Mann</li> <li>Laimis Kisielius</li> </ol> </li> <li>GAME PLAYED         <ol> <li>Ed McMillan</li> <li>Nethan Mann</li> <li>Sherman Rivers</li> <li>Keith Cieplicki</li> <li>Kevin Richardson</li> <li>Laimis Kisielius</li> </ol> </li> </ol>	1996-99 2005-P 1987-89 2007-P 2000-02 1983-86 1975-78 1990-93 2000-03 2005-P 2005-P 1948-51 2005-P 2000-03 1982-85	1.83 1.83 1.70 1.63 409 369 358 272 245 224 224 224 224 224 120 115 113 113
5. Nathan Mann 6. Greg Burzell 7. David Schneider 8. Mike Johnson ASSISTS 1. Scott Coval 2. John Lowenhaupt 3. Brendan Connor 13. Sherman Rivers 14. Nathan Mann 15. Laimis Kisielius GAME PLAYED 1. Ed McMillan 2. Nathan Mann 3. Sherman Rivers 3. Keith Cieplicki 3. Kevin Richardson	1996-99 2005-P 1987-89 2007-P 2000-02 1983-86 1975-78 1990-93 2000-03 2005-P 2005-P 1948-51 2005-P 2000-03 1982-85	1.83 1.83 1.70 1.63 409 369 358 272 245 224 224 224 224 224 120 115 113 113
5. Nathan Mann 6. Greg Burzell 7. David Schneider 8. Mike Johnson ASSISTS 1. Scott Coval 2. John Lowenhaupt 3. Brendan Connor 13. Sherman Rivers 14. Nathan Mann 15. Laimis Kisielius GAME PLAYED 1. Ed McMillan 2. Mathan Mann 3. Sherman Rivers 3. Keith Cieplicki 3. Kevin Richardson 6. Laimis Kisielius MINUTES PLAYED	1996-99 2005-P 1987-89 2007-P 2000-02 1983-86 1975-78 1990-93 2000-03 2005-P 2005-P 1948-51 2005-P 2000-03 1982-85 1982-85 1982-85 2005-P	<b>1.83</b> 1.83 <b>1.70</b> 1.63 409 369 358 272 <b>2245</b> <b>2245</b> <b>2245</b> <b>2245</b> <b>2245</b> <b>113</b> 113 113 <b>113</b> <b>112</b>
5. Mathan Mann 6. Greg Burzell 7. David Schneider 8. Mike Johnson ASSISTS 1. Scott Coval 2. John Lowenhaupt 3. Brendan Connor 13. Sherman Rivers 14. Nathan Mann 15. Laimis Kisielius GAME PLAYED 1. Ed McMillan 2. Mathan Mann 3. Sherman Rivers 3. Kevin Richardson 6. Laimis Kisielius MINUTES PLAYED 1. Thomas Roberts 2. Jim Moran 3. Sherman Rivers	1996-99 2005-P 1987-89 2007-P 2000-02 1983-86 1975-78 1990-93 2000-03 2005-P 2005-P 2005-P 2000-03 1982-85 1982-85 2005-P 1990-93 1998-01 2000-03	1.83 1.83 1.70 1.63 409 369 358 272 245 224 120 115 113 113 113 113 113 113 113
5. Nathan Mann 6. Greg Burzell 7. David Schneider 8. Mike Johnson ASSISTS 1. Scott Coval 2. John Lowenhaupt 3. Brendan Connor 13. Sherman Rivers 14. Nathan Mann 15. Laimis Kisielius GAME PLAYED 1. Ed McMillan 2. Nathan Mann 3. Sherman Rivers 3. Keith Cieplicki 3. Kevin Richardson 6. Laimis Kisielius MINUTES PLAYED 1. Thomas Roberts 2. Jim Moran 3. Sherman Rivers 4. Matt Verkey	1996-99 2005-P 1987-89 2007-P 2000-02 1983-86 1975-78 1990-93 2000-03 2005-P 2005-P 2005-P 2005-P 2000-03 1982-85 1982-85 2005-P 1990-93 1998-01 2000-03 1993-96	1.83         1.83           1.83         1.70           1.63         1.63           409         369           358         272           245         224           120         115           113         113           113         113           3706         3557           3049         3049
<ol> <li>Nathan Mann</li> <li>Greg Burzell</li> <li>David Schneider</li> <li>Mike Johnson</li> <li>ASSISTS</li> <li>Scott Coval</li> <li>John Lowenhaupt</li> <li>Brendan Connor</li> <li>Sherman Rivers</li> <li>Anthan Mann</li> <li>Laimis Kisielius</li> </ol> GAME PLAYED <ol> <li>Ed McMillan</li> <li>Netman Rivers</li> <li>Keith Cieplicki</li> <li>Keirin Richardson</li> <li>Laimis Kisielius</li> </ol> MINUTES PLAYED <ol> <li>Thomas Roberts</li> <li>Jim Moran</li> <li>Sherman Rivers</li> <li>Keith Vierkey</li> <li>Mathan Mann</li> </ol>	1996-99 2005-P 1987-89 2007-P 2000-02 1983-86 1975-78 1990-93 2000-03 2005-P 2005-P 2005-P 2005-P 2005-P 2005-P 1982-85 2005-P 1990-93 1998-01 2000-03 1993-96 2005-P	1.83 1.83 1.63 1.63 409 369 358 272 245 224 120 115 113 113 113 113 113 113 113
<ul> <li>5. Mathan Mann</li> <li>6. Greg Burzell</li> <li>7. David Schneider</li> <li>8. Mike Johnson</li> <li>ASSISTS <ol> <li>Scott Coval</li> <li>John Lowenhaupt</li> <li>Brendan Connor</li> <li>Sherman Rivers</li> </ol> </li> <li>14. Nathan Mann</li> <li>15. Laimis Kisielius</li> <li>GAME PLAYED <ol> <li>Ed McMillan</li> <li>Nathan Mann</li> <li>Sherman Rivers</li> <li>Keith Cieplicki</li> <li>Kevin Richardson</li> <li>Laimis Kisielius</li> </ol> </li> <li>MINUTES PLAYED <ol> <li>Thomas Roberts</li> <li>Jim Moran</li> <li>Sherman Rivers</li> <li>Sherman Rivers</li> <li>Sherman Rivers</li> </ol> </li> </ul>	1996-99 2005-P 1987-89 2007-P 2000-02 1983-86 1975-78 1990-93 2000-03 2005-P 2005-P 2005-P 2000-03 1982-85 1982-85 2005-P 1990-93 1998-01 2000-03 1993-96 2005-P	1.83         1.83           1.83         1.70           1.63         1.63           409         369           358         272           245         224           120         115           113         113           113         113           113         2570           32577         3049           2997         2978
<ol> <li>Nathan Mann</li> <li>Greg Burzell</li> <li>David Schneider</li> <li>Mike Johnson</li> <li>ASSISTS</li> <li>Scott Coval</li> <li>John Lowenhaupt</li> <li>Brendan Connor</li> <li>Sherman Rivers</li> <li>Anthan Mann</li> <li>Laimis Kisielius</li> </ol> GAME PLAYED <ol> <li>Ed McMillan</li> <li>Netman Rivers</li> <li>Keith Cieplicki</li> <li>Keirin Richardson</li> <li>Laimis Kisielius</li> </ol> MINUTES PLAYED <ol> <li>Thomas Roberts</li> <li>Jim Moran</li> <li>Sherman Rivers</li> <li>Keith Vierkey</li> <li>Mathan Mann</li> </ol>	1996-99 2005-P 1987-89 2007-P 2000-02 1983-86 1975-78 1990-93 2000-03 2005-P 2005-P 2005-P 2005-P 2005-P 2005-P 1982-85 2005-P 1990-93 1998-01 2000-03 1993-96 2005-P	1.83 1.83 1.63 1.63 409 369 358 272 245 224 120 115 113 113 113 113 113 113 113
<ol> <li>Nathan Mann</li> <li>Greg Burzell</li> <li>David Schneider</li> <li>Mike Johnson</li> <li>ASSISTS</li> <li>Scott Coval</li> <li>John Lowenhaupt</li> <li>Brendan Connor</li> <li>Sherman Rivers</li> <li>Anthan Mann</li> <li>Laimis Kisielius</li> </ol> GAME PLAYED <ol> <li>Ed McMillan</li> <li>Nathan Mann</li> <li>Sherman Rivers</li> <li>Keith Cieplicki</li> <li>Keith Cieplicki</li> <li>Keith Richardson</li> <li>Laimis Kisielius</li> </ol> MINUTES PLAYED <ol> <li>Thomas Roberts</li> <li>Jim Moran</li> <li>Sherman Rivers</li> <li>Anat Verkey</li> <li>Nathan Mann</li> <li>Randy Bracy</li> <li>Laimis Kisielius</li> </ol>	1996-99 2005-P 1987-89 2007-P 2000-02 1983-86 1975-78 1990-93 2000-03 2005-P 2005-P 1948-51 2005-P 2000-03 1982-85 2005-P 1990-93 1998-01 2000-03 1993-96 2005-P	1.83         1.83           1.83         1.70           1.63         1.63           409         369           358         272           245         224           120         115           113         113           113         113           113         2570           32577         3049           2997         2978
<ol> <li>Nathan Mann</li> <li>Greg Burzell</li> <li>David Schneider</li> <li>Mike Johnson</li> <li>ASSISTS</li> <li>Scott Coval</li> <li>John Lowenhaupt</li> <li>Brendan Connor</li> <li>Sherman Rivers</li> <li>Anathan Mann</li> <li>Laimis Kisielius</li> <li>GAME PLAYED</li> <li>Ed McMillan</li> <li>Netman Rivers</li> <li>Keith Cieplicki</li> <li>Keith Cieplicki</li> <li>Keith Richardson</li> <li>Laimis Kisielius</li> <li>MINUTES PLAYED</li> <li>Thomas Roberts</li> <li>Jim Moran</li> <li>Sherman Rivers</li> <li>Keith Cieplicki</li> <li>Keith Richardson</li> <li>Laimis Kisielius</li> </ol>	1996-99 2005-P 1987-89 2007-P 2000-02 1983-86 1975-78 1990-93 2000-03 2005-P 2005-P 2005-P 2005-P 1948-51 2005-P 2005-P 1990-93 1998-01 2005-P 1990-93 1998-01 2005-P 1996-99 2005-P	1.83         1.83         1.63         409         369         358         272         245         224         120         115         113         113         113         3706         3570         3257         3049         2997         2978         2949
<ol> <li>Nathan Mann</li> <li>Greg Burzell</li> <li>David Schneider</li> <li>Mike Johnson</li> <li>ASSISTS</li> <li>Scott Coval</li> <li>John Lowenhaupt</li> <li>Brendan Connor</li> <li>Sherman Rivers</li> <li>Anthan Mann</li> <li>Laimis Kisielius</li> </ol> GAME PLAYED <ol> <li>Ed McMillan</li> <li>Nathan Mann</li> <li>Sherman Rivers</li> <li>Keith Cieplicki</li> <li>Keith Cieplicki</li> <li>Keith Richardson</li> <li>Laimis Kisielius</li> </ol> MINUTES PLAYED <ol> <li>Thomas Roberts</li> <li>Jim Moran</li> <li>Sherman Rivers</li> <li>Anat Verkey</li> <li>Nathan Mann</li> <li>Randy Bracy</li> <li>Laimis Kisielius</li> </ol>	1996-99 2005-P 1987-89 2007-P 2000-02 1983-86 1975-78 1990-93 2000-03 2005-P 2005-P 2005-P 1948-51 2005-P 2000-03 1982-85 2005-P 1998-01 2000-03 1993-96 2005-P 1996-99 2005-P	1.83 1.83 1.63 1.63 409 369 358 272 245 224 120 115 113 113 113 113 113 113 113
<ul> <li>5. Mathan Mann</li> <li>6. Greg Burzell</li> <li>7. David Schneider</li> <li>8. Mike Johnson</li> <li>ASSISTS <ol> <li>Scott Coval</li> <li>John Lowenhaupt</li> <li>Brendan Connor</li> </ol> </li> <li>3. Sherman Rivers</li> <li>Keith Cieplicki</li> <li>Kevin Richardson</li> <li>6. Laimis Kisielius</li> </ul> MINUTES PLAYED <ol> <li>Thomas Roberts</li> <li>Jim Moran</li> <li>Sherman Rivers</li> <li>Sherman Rivers</li> <li>Athan Mann</li> </ol> Birneric PLAYED <ol> <li>Ed McMillan</li> <li>Hathan Mann</li> <li>Sherman Rivers</li> <li>Keith Cieplicki</li> <li>Kevin Richardson</li> <li>Laimis Kisielius</li> </ol> MINUTES PLAYED <ol> <li>Thomas Roberts</li> <li>Jim Moran</li> <li>Sherman Rivers</li> <li>Matt Verkey</li> <li>Nathan Mann</li> <li>Randy Bracy</li> <li>Laimis Kisielius</li> </ol> ASSIST-TO-TURNOVEI <ol> <li>John Lowenhaupt</li> </ol>	1996-99 2005-P 1987-89 2007-P 2000-02 1983-86 1975-78 1990-93 2000-03 2005-P 2005-P 2005-P 1948-51 2005-P 2000-03 1982-85 2005-P 1998-01 2000-03 1993-96 2005-P 1996-99 2005-P	1.83         1.83         1.63         409         369         358         272         245         224         120         115         113         113         113         3706         3570         3257         3049         2997         2978         2949
<ul> <li>5. Mathan Mann</li> <li>6. Greg Burzell</li> <li>7. David Schneider</li> <li>8. Mike Johnson</li> <li>ASSISTS <ol> <li>Scott Coval</li> <li>John Lowenhaupt</li> <li>Brendan Connor</li> </ol> </li> <li>3. Sherman Rivers</li> <li>3. Sherman Rivers</li> <li>Keith Cieplicki</li> <li>Kevin Richardson</li> <li>6. Laimis Kisielius</li> </ul> MINUTES PLAYED <ol> <li>Thomas Roberts</li> <li>Jim Moran</li> <li>Sherman Rivers</li> <li>Mathan Mann</li> <li>Berndan Connor</li> </ol> MINUTES PLAYED <ol> <li>Thomas Roberts</li> <li>Jim Moran</li> <li>Sherman Rivers</li> </ol> Mathan Mann <ol> <li>Sherman Rivers</li> <li>John Lowenhaupt</li> <li>Scott Coval</li> <li>David Schneider</li> <li>Keith Cieplicki</li> </ol>	1996-99 2005-P 1987-89 2007-P 2000-02 1983-86 1975-78 1990-93 2000-03 2005-P 2005-P 2000-03 1982-85 1982-85 2005-P 1990-93 1998-01 2000-03 1993-96 2005-P 1996-99 2005-P	1.83 1.83 1.63 1.63 409 369 358 272 245 224 120 115 113 113 113 113 113 113 113
<ul> <li>5. Nathan Mann</li> <li>6. Greg Burzell</li> <li>7. David Schneider</li> <li>8. Mike Johnson</li> <li>ASSISTS <ol> <li>Scott Coval</li> <li>John Lowenhaupt</li> <li>Brendan Connor</li> </ol> </li> <li>3. Sherman Rivers</li> <li>14. Nathan Mann</li> <li>15. Laimis Kisielius</li> </ul> GAME PLAYED <ol> <li>Ed McMillan</li> <li>Nathan Mann</li> <li>Sherman Rivers</li> <li>Keith Cieplicki</li> <li>Kevin Richardson</li> <li>Laimis Kisielius</li> </ol> MINUTES PLAYED <ol> <li>Thomas Roberts</li> <li>Jim Moran</li> <li>Sherman Rivers</li> <li>Matt Verkey</li> <li>Matt Verkey</li> <li>Matt Verkey</li> <li>Sharman Rivers</li> <li>Sherman Rivers</li> <li>Sherman Rivers</li> <li>Athan Mann</li> <li>Sherman Rivers</li> <li>Sherman Rivers</li> <li>MINUTES PLAYED</li> <li>Thomas Roberts</li> <li>Jim Moran</li> <li>Sherman Rivers</li> <li>Matt Verkey</li> <li>Matt Verkey</li> <li>Shathan Mann</li> <li>Randy Bracy</li> <li>Laimis Kisielius</li> </ol> ASSIST-TO-TURNOVEI <ol> <li>John Lowenhaupt</li> <li>Scott Coval</li> <li>David Schneider</li> <li>Keith Cieplicki</li> <li>Cody Carbaugh</li> </ol>	1996-99 2005-P 1987-89 2007-P 2000-02 1983-86 1975-78 1990-93 2000-03 2005-P 2005-P 2005-P 2000-03 1982-85 1982-85 2005-P 1990-93 1998-01 2000-03 1993-96 2005-P 1996-99 2005-P 1996-99 2005-P	1.83 1.83 1.63 1.63 409 369 358 272 245 224 120 715 113 113 113 113 113 706 3570 3257 3049 2997 2978 2949 326/169) 109/219) 172/100) 184/192) 143/112)
<ul> <li>5. Nathan Mann</li> <li>6. Greg Burzell</li> <li>7. David Schneider</li> <li>8. Mike Johnson</li> <li>ASSISTS</li> <li>1. Scott Coval</li> <li>2. John Lowenhaupt</li> <li>3. Brendan Connor</li> <li>13. Sherman Rivers</li> <li>14. Nathan Mann</li> <li>15. Laimis Kisielius</li> <li>GAME PLAYED</li> <li>1. Ed McMillan</li> <li>2. Nathan Mann</li> <li>3. Sherman Rivers</li> <li>3. Keith Cieplicki</li> <li>3. Kevin Richardson</li> <li>6. Laimis Kisielius</li> <li>MINUTES PLAYED</li> <li>1. Thomas Roberts</li> <li>2. Jim Moran</li> <li>3. Sherman Rivers</li> <li>4. Matt Verkey</li> <li>5. Nathan Mann</li> <li>6. Randy Bracy</li> <li>7. Laimis Kisielius</li> </ul> ASSIST-TO-TURNOVEI <ol> <li>John Lowenhaupt</li> <li>Scott Coval</li> <li>3. David Schneider</li> <li>4. Keith Cieplicki</li> <li>9. Cody Carbaugh</li> <li>10. Nathan Mann</li> </ol>	1996-99 2005-P 1987-89 2007-P 2000-02 1983-86 1975-78 1990-93 2000-03 2005-P 2005-P 2005-P 1948-51 2005-P 2000-03 1982-85 1982-85 2005-P 1996-99 2005-P 1996-99 2005-P 1996-99 2005-P 1996-78 1.93-86 1.87 (2 2007-P 1.26 (2 2005-P 1.26 (2) 2005-P	1.83 1.83 1.63 1.63 409 369 358 272 245 224 120 115 113 113 113 113 113 113 113
<ul> <li>5. Nathan Mann</li> <li>6. Greg Burzell</li> <li>7. David Schneider</li> <li>8. Mike Johnson</li> <li>ASSISTS <ol> <li>Scott Coval</li> <li>John Lowenhaupt</li> <li>Brendan Connor</li> </ol> </li> <li>3. Sherman Rivers</li> <li>14. Nathan Mann</li> <li>15. Laimis Kisielius</li> </ul> GAME PLAYED <ol> <li>Ed McMillan</li> <li>Nathan Mann</li> <li>Sherman Rivers</li> <li>Keith Cieplicki</li> <li>Kevin Richardson</li> <li>Laimis Kisielius</li> </ol> MINUTES PLAYED <ol> <li>Thomas Roberts</li> <li>Jim Moran</li> <li>Sherman Rivers</li> <li>Matt Verkey</li> <li>Matt Verkey</li> <li>Matt Verkey</li> <li>Sharman Rivers</li> <li>Sherman Rivers</li> <li>Sherman Rivers</li> <li>Athan Mann</li> <li>Sherman Rivers</li> <li>Sherman Rivers</li> <li>MINUTES PLAYED</li> <li>Thomas Roberts</li> <li>Jim Moran</li> <li>Sherman Rivers</li> <li>Matt Verkey</li> <li>Matt Verkey</li> <li>Shathan Mann</li> <li>Randy Bracy</li> <li>Laimis Kisielius</li> </ol> ASSIST-TO-TURNOVEI <ol> <li>John Lowenhaupt</li> <li>Scott Coval</li> <li>David Schneider</li> <li>Keith Cieplicki</li> <li>Cody Carbaugh</li> </ol>	1996-99 2005-P 1987-89 2007-P 2000-02 1983-86 1975-78 1990-93 2000-03 2005-P 2005-P 2005-P 1948-51 2005-P 2000-03 1982-85 1982-85 2005-P 1996-99 2005-P 1996-99 2005-P 1996-99 2005-P 1996-78 1.93-86 1.87 (2 2007-P 1.26 (2 2005-P 1.26 (2) 2005-P	1.83 1.83 1.63 1.63 409 369 358 272 245 224 120 715 113 113 113 113 113 706 3570 3257 3049 2997 2978 2949 326/169) 109/219) 172/100) 184/192) 143/112)

#### LEAGUE WINNING STREAK

The Tribe won sixth straight Colonial Athletic Association games prior to its setback against Old Dominion on Jan. 26. Over the stretch, W&M has claimed a trio of victories at home and three more on the road. The streak began with a road win at Old Dominion, before returning home to defeat James Madison. W&M downed Georgia State on the road and then, disposed of Northeastern and Towson at home. The final victory of the streak came as the College tallied an overtime win at Drexel on Jan. 23.

The six-game CAA winning streak was the Tribe's first since the 1997-98 season, and in fact, it is only the third time since joining the CAA that W&M has won six or more league games straight. The 1997-98 squad was the last time to do it, winning seven straight league games during the month of February. The 1982-83 squad, which played the ECAC South as the CAA was known before the 1985-86 season, won 10 straight league games. The team completed the nine-game conference season unbeaten and won its opening ECAC South Tournament game.

It is the seventh time overall in the 103-year history of Tribe basketball that it has had a league winning streak of six or more games. W&M had four other winning streaks of six or more games when it was a part of the Southern Conference from 1936-77. The Tribe had six straight conference wins in 1949-50, 1957-58 and 1965-66. The 1962-63 won nine straight contests as a member of the Southern conference.

#### **DEFENSIVE INTENSITY**

One of the main reasons behind the Tribe's sucess this season has been its play on the defensive end. The College ranks among the CAA leaders in numerous defensive categories this season, including scoring defense, field goal percentage defense and 3-point field goal percentage defense.

The Tribe is third in the league in scoring defense, limiting opponents to just 63.6 points per game. At its current rate, the scoring defense average would be the lowest since the 1998 team held opponents to just 61.8 points per game. W&M also ranks fourth in the CAA in field goal percentage defense and fifth in 3-point field goal percentage defense. Opponents are only shooting 41.6 percent from the field and just 33.3 percent from 3-point range against the Tribe.

W&M's defensive numbers are also impressive on a national scale. As of Feb. 24, W&M ranked 64th in scoring defense and 77th in field goal percentage defense. Its defensive 3-point percentage ranks 79th nationally according to Kenpom.com as of Feb. 24.

#### **CARDIAC KIDS CONTINUE TO STRIKE**

In each of the Tribe's CAA victories over James Madison, at Georgia State, against Northeastern and UNC Wilmington, the College rallied from double-digit deficits on its way to victory. W&M displayed its never-say-die attitude at home, overcoming an 11-point deficit with 8:55 remaining in tallying a 69-66 win over James Madison on Jan. 9. The Tribe followed that up with a 16-point rally to notch a 60-58 victory at Georgia State. The Green and Gold completed the trilogy versus the Huskies as W&M trailed by 12 at halftime, only to notch a 55-53 triumph. Most recently, UNCW led the Tribe by 10 in the second half, before coming back for the 70-66 victory.

The comeback victories marked the fifth, sixth, seventh and eighth times under head coach Tony Shaver that the Tribe has overcome a double-digit deficit in recording a victory. Last season, W&M trailed Cornell by 13 with five minutes remaining before picking up an overtime victory. The Tribe also overcame double-digit deficits in wins over James Madison (2/11/06), Radford (11/10/04) and UNC Wilmington (12/4/03) during Shaver's tenure.

The three straight double-digit second-half comebacks for the College are the most consecutive double-digit rallies for the College in more than 25 years. Dating back to the 1980-81 season, the Tribe had never overcome back-to-back double-digit deficits to record wins, let alone three straight.

The 16-point comeback against Georgia State was the largest by a W&M team since the Tribe trailed by 18 (21-3) with 10:47 left in the opening half against James Madison in Kaplan Arena on Jan. 4, 1997. The Tribe rallied to record at 64-61 win over the Dukes. The last time a W&M team overcame a deficit of at least 16 points on the road in the second half to tally a victory came at UNC Greensboro during the 1992-93 season. The College trailed UNCG, 42-26, with 18:21 remaining, but came back for an 81-76 overtime victory on Dec. 1, 1992.

S



#### **QUIET ASSASSIN**

Despite his laidback and quiet demeanor both on and off the court, sophomore Danny Sumner continues to impress as an impact scorer for the Tribe in 2007-08. The Fairfax, Va., native has scored in double figures in 14 of the Tribe's last 20 games. W&M is 12-8 over that stretch as well. After starting the season coming off the bench, Sumner has become a fixture in the W&M starting lineup, starting the last 16 games for the College. In fact, the Tribe is an impressive 11-7 with Sumner in the starting lineup.

In the last 22 games for the Tribe, Sumner has eclipsed the double-digit mark on 16 occasions. The Tribe is 10-7 this season when Sumner has scored in double figures. Sumner has shown the ability to contribute both as a starter and off the bench. In 18 starts this season, he is averaging 11.3 points per game, but has also led the W&M bench in scoring on six occasions, including a career-high 18 at Wagner.

Sumner has led the Tribe in scoring on seven occasions this season. He is the College's most efficient scorer, while knocking down 50.7 percent of his shots in only 23.4 minutes per game. With his numbers projected over 40 minutes, Sumner leads the Tribe regulars with a 17.2 points per game average. He is also adding 3.4 rebounds per game, while shooting 37.3 percent from 3-point range.

#### **MARKED IMPROVEMENT FROM THE CHARITY STRIPE**

A number of Tribe players have increased their productively from the free throw line this season and are shooting better percentages than they did in 2006-07 or over their careers. The largest improvement in free throw shooting from a season ago belongs to senior Chris Stratton, who is shooting 84.2 percent from the foul line this year.

Sophomores David Schneider and Danny Sumner have also seen their free throw number improve from their rookie seasons. Schneider currently leads the CAA in free throw shooting at 85.5 percent, while Sumner improved his free throw shooting by 40 percent from last season and is knocking down 63.5 percent of his chances in 2007-08. Juniors Chris Darnell and Peter Stein have also bettered their free throw shooting numbers from last season and their careers. Here is a look at the Tribe's improvement at the free throw line this season:

PLAYER Peter Stein

#### FREE THROW PERCENTAGE IMPROVEMENT 06-07 FT% 07-08 FT% CAREER FT%<sup>^</sup> IMP **I**MP Chris Stratton .842 (16-of-19) .333 (1-of-3) +.509.571 +.271Danny Sumner .635 (40-of-63) .235 (4-of-17) +.400 .235 +.400 Chris Darnell .735 (25-of-34) .444 (8-of-18) +.291.500 +.235 David Schneider .855 (100-of-117) .671 (49-of-73) +.184 +.184 .671 .578 (26-of-45) .667 (28-of-42) +.089.584 +.083 ^ prior to the 2007-08 season

#### **IT ONLY MATTERS AT THE END**

In come-from-behind wins over Georgia State and Northeastern, W&M has shown that it doesn't matter who leads for most of the game, it only matters what the scoreboard says at the end. The College has only led once in each of its last two comeback wins and that came with the final margin.

At Georgia State, W&M never held the lead until a Peter Stein lay-up gave the Tribe a 60-58 lead with 1:17 remaining. In the comeback against Northeastern, junior Chris Darnell's 3-point play with 1:26 remaining gave the Tribe a 55-53 advantage. Both buckets were the first and only time the Green and Gold held a lead in each contest.

#### **TRAILING AT THE HALF**

The Tribe has won half its games this season (7) when trailing at the half. W&M trailed Houston Baptist, Georgia State, Northeastern, UNC Wilmington, twice against James Madison and most recent Drexel at the half, before rallying to pick up victories.

The College overcame three straight halftime deficits in wins over James Madison, Georgia State and Northeastern. The last time W&M tallied back-back-to-back wins when rallying from a halftime deficits was 17 years ago. In November of 1990, the Tribe overcame three straight halftime deficits to tally victories. In the season opener on Nov. 24, 1990, the College trailed a Tony Shaver-coached Hampden-Sydney team at the half, 40-37, but ended up with an 89-83 victory. On Nov. 27, 1990, W&M trailed Davidson, 28-27, on the road, but notched a one-point, 59-58, victory. Two days later, Army led W&M, 34-33, at the break, but the College picked up a 73-71 win with a second-half surge.

More impressive than its rallying from a halftime hole has been the College's ability to overtake its opponent when trailing with five minutes remaining. Under Shaver, the Tribe has record five victories when trailing with five minutes remaining in a game and three of those wins have come with this season's version of the 'cardiac kids.'

#### **MISCELLANEOUS STATS**

W-L RECORDS OF STARTING LINEUPS 3-6 - Schneider, Mann, Kisielius, Darnell, Stein - (W - vs. HBU, at UNF, vs. FFD; L - at GU, at NCSU, at Wagner, at UR, vs. VMI, vs. UD)

8-6 - Schneider, Mann, Sumner, Kisielius, Stein - (W - at ODU, vs. NU, vs. TU, at DU, at JMU, vs. UNCW, vs. Hofstra, vs DU; L - vs. ODU, at NU, at UNCW, at TU, vs. LUC, at GMU)

2-1 - Schneider, Mann, Sumner, Darnell, Stein - (W - vs. JMU, at GSU; L - at HU)

1-0 - Barnett, Carrabine, Sumner, Stratton, Stein - (W - vs. Montreat)

0-1 - Schneider, Mann, Kisielius, Darnell, Smith - (L - at VCU)

#### TOTAL 3-POINT PLAYS

15 - D. Sumner (7), C. Darnell (3), D. Schneider (3), L. Kisielius (1), S. Hess (1)

#### TOTAL DUNKS

27 - D. Sumner (20), C. Darnell (4), S. Hess (1), L. Kisieilius (1), M. Kitts (1)

#### TOTAL CHARGES TAKEN

38 - P. Stein (15), D. Schneider (11), J. Sexton (4), N. Mann (3), M. Barnett (1), A. Smith (1), K. Carrabine (1), C. Darnell (1), M. Kitts (1)

#### **CAREER GAMES**

PLAYERS	GP	GS
Nathan Mann	115	80
Laimis Kisielius	112	97
Peter Stein	82	56
Chris Darnell	77	17
Kyle Carrabine	65	3
Alex Smith	61	8
Sean McCurdy <sup>^</sup>	61	6
David Schneider	54	51
Chris Stratton	52	2
Danny Sumner	49	19
Steven Hess	47	0
John Sexton	25	0
Marcus Kitts	12	0
Nils-Paul Skara	4	0
Vali Lazarescu	4	0

^ includes 61 games and 6 starts at Arkansas

VQU

S.

17:00

#### **TRIBE BY THE NUMBERS**

- 3 Senior captains for the Tribe in Laimis Kisielius, Nathan Mann and Chris Stratton
- 8 Number of CAA road wins out of the Tribe's 18 conference victories over the last two seasons
- **II.3** Points per game that Danny Sumner is averaging as a starter this season
- **30th** Nathan Mann became the 30th player in W&M history to register his 1,000th career point at George Mason
- **39** school-record attempts from 3-point range the Tribe took against UNC-Wilmington
- **58.8** Points per game W&M is holding opponents to in victories this season
- **211** Number of career 3-pointers by junior guard Nathan Mann, which ranks second in W&M history
- 221 School-record number of 3pointers of the Tribe have hit during the 2007-08 season
- 410 Career coaching victories for W&M head coach Tony Shaver
- .855 Free throw percentage of David Schneider, the second-best mark in the CAA
- **1,063** Number of point Laimis Kisielius has scored in his W&M career
- 2,997 Career minutes played by senior guard Nathan Mann, the eighth highest total in school history
- **3,954** Miles from Kolas, Norway (home of Nils-Paul Skara) to Williamsburg
- **4,675** Miles from Vilnius, Lithuania (home of Laimis Kisielius) to Williamsburg, Va.

#### DIFFERENCE BETWEEN WINNING AND LOSING

The difference between a Tribe victory and a W&M defeat this season can probably summed up in one simple phrase, shooting the basketball. In its 14 victories in 2007-08, W&M is shooting 46.1 percent from the field and 40 percent from 3-point range. Compared to percentages of 37.9 from the field and 30.7 from 3-point land in W&M losses, the solution is when the Tribe shoots the basketball at a high percentage it wins games. When the Tribe connects on 42 percent or better from the floor this season, the College is 10-2.

The Green and Gold has also done a better job of taking care of the basketball in victories this season. The Tribe is averaging two fewer turnovers a game in victories and has an assist-to-turnover ratio of 1.06 compared to 0.89 in losses. The Tribe's defense is also a staple in victories as the College allows just 58.8 points per game in wins, while limiting opponents to 37.9 percent shooting from the field and 30.3 percent from 3-point range. W&M is 8-1 when holding opponents below 40 percent from the field.

#### **STEIN COMING ON STRONG**

Junior forward Peter Stein has been one of the Tribe's most consistent and solid performers this season. The Houston, Texas native has been one of the driving forces behind the W&M defense throughout his career, and in his third season with the Green and Gold, he is putting his offensive skills on display. Stein had his coming out party against Delaware on Jan. 2, leading all scorers with a career-high 23 points. He showed the ability to not only score in the post, but knock down the 3-point shot as well as take the ball to the basket. Playing against Nebraska-transfer Jim Ledsome and preseason First-Team All-CAA choice Herb Courtney, Stein dominated on his way to 8-of-9 shooting from the floor and 6-of-7 from the free throw line, while adding eight rebounds.

While the Delaware game was the best of Stein's career, it is only part of what has been a growing trend of impressive play from the junior forward. He is averaging career highs with 7.9 points and 4.6 rebounds per game. His numbers have increased in league play where he is averaging 8.4 points and a team-high 4.6 rebounds per game.

#### **400-WIN MILESTONE**

W&M head coach Tony Shaver reached 400-win mark with the Tribe's convincing victory over Fairfield on Dec. 31. Shaver is in his 22nd season patrolling the sidelines in college basketball. Prior to his stint at W&M, he spent 17 seasons as the head man at Hampden-Sydney College in Virginia.

#### SENIOR STATESMEN

Senior captains Nathan Mann and Laimis Kisielius have long been fixtures in the W&M lineup and are slowly working their way into the ranks of Tribe longevity. Both players already rank among the top 10 in career minutes played for the Green and Gold and before their careers are up at the end of the 2007-08, they could rank among the top five in both career games and minutes played for the Tribe.

Mann has appeared in 115 games and played 2,997 minutes during his W&M career. His career minutes played ranks fifth in school history, while his game played are the second-most in Tribe annals. Kisielius has appeared in 112 games for the Tribe, logging 2,949 minutes in the Green and Gold. His minutes played rank seventh in the program's annals, while his games played are the sixth most.

With one remaining regular season games, if Mann and Kisielius play in every contest for the College, they would rank second and third in career games played for the Tribe at 116 and 113, respectively. The duo could also join an elite list of only four W&M players to finish their career with 3,000 minutes played. Both players competed in their 100th career games for the Tribe this season as Mann pulled the trick at Old Dominion on Jan. 5, while Kisielius saw action in his 100th career game against Northeastern on Jan. 16.

15



#### W&M PLAYERS IN THE PROS

Five former W&M players are currently playing professionally overseas, including three who graduated within the last three years. All five are playing in their country's top division of professional basketball.

## 74 # **: Cope**

#### Entente Orleans 45 (France - LNB)

In his second season with Entente Orleans 45 of the French Pro A league ... After averaging 10 points and five rebounds per game last season, is averaging 11 points and 5.2 rebounds per game this year ... Shooting 46 percent from 2point range and 43 percent from 3-point range ... Finished with 12 points and seven rebounds in a 86-79 setback to

Le Havre on Feb. 16. Had back-to-back games of 20-plus points with 24 against Strasbourg on Jan. 5 and 23 versus 7:00 Dijon on Jan. 11 ... Orleans is in 10th place in the French Pro A League at 8-10 overall ... Helped Boncourt from the top division in Switzerland advance to the finals of the LNA Championship in 2005-06, after the team claimed the Swiss regular season crown with an 18-4 record ... Ranked fifth in SBURG. the LNA with 9.8 rebounds per game in 2005-06.

## ADAM**HESS** ILLIA

,2008

T

MARCH

VGU

Ś

#### Roanne (France - LNB)

Averaging 10.3 points and 5.5 rebounds per game, while shooting 45.3 percent from teh floor with Roanne of the French Pro A League ... Roanne is fourth in the league at 12-6 overall ... Finished with 14 points, four rebounds and a team-high 17 evaluation in Roanne's most recent loss to Hyeres-Toulon on Feb. 16 ... Scored 15 points on 7-of-8 shooting from the floor in a loss to Cholet during the Semaine des As Quarterfinals on Feb. 8 ... Scored a a season-high 19 points on a pair of occasions this season ... Played with the Phoenix Suns in the NBA Las Vegas Summer League for the second straight year ... Played in the German Bundesliga with Artland in 2006-07 and earned Second-Team All-Bundesliga honors while ranking fourth in the league in scoring ... In each of his first three professional season have earned all-star honors in Germany and the Czech Republic.

#### JIN MORAN

#### Gran Canaria (Spain - ACB)

In his ninth season with Gran Canaria of the ACB (top division) in Spain ... Averaging 6.1 points, 2.2 rebounds and 1.2 assists per game in 21 contests ... Is shooting 43 percent from 3-point range ... Scored 14 points, including a 4-of-5 effort from the field and 2-of-3 shooitng from 3-point range, on Feb. 3 in an 86-74 win over Iurbentia Bilbao ... Gran Canaria is ninth in the 18-team ACB league at 10-11 ... Scored seven points in an 83-81 loss to Grupo Begar Leon on Jan. 27 ... Played in all 34 regular season games last year, averaging 7.6 points while shooting 35 percent from three-point range to go along with 2.7 rebounds per game.

## AD: MPAYTON

#### BC Boncourt (Switzerland - LNA)

In his first season of professional basketball overseas playing for BC Boncourt of the LNA league in Switzerland ... Averaging 14.3 points, 3.3 rebounds, 3.6 assists, and 2.2 steals per game ... Ranks second on the team in scoring, evaluation (15.0 per game) and minutes played (33.6) ... Leads Boncourt in assists and steals ... Ranks ninth in the LNA in steals per game ... Team is in sixth in the LNA with 16 points and eight wins ... Finished wih 11 points on 5-of-6 shooting to go along wiht four assists in an 81-70 seback to SAV Vacallo Basket on Feb. 16 ... Has scored 20-plus points on three occasions including a season high 23 points against Bristol on Dec. 13.

#### SHERMAN RIVERS

#### Academica de Coimbra (Portugal - Proliga)

Competing in his first season with Academica de Coimbra of the Portuguese Proliga ... Academica is in eighth place in the league at 10-10 overall ... Tallied 12 points and five rebounds in Academica de Coimbra's 63-53 win over Esgueira /Oli on Feb. 17. ... Averaging 9.7 points, four rebounds and 1.6 assists per game with Academica ... Scored a season-high 16 points in a Jan. 5 win over Cv. Aliança/Sangalhos ... Spent previous two seasons with BK Sadska of the NBL (top division) in the Czech Republic ... Averaged 13.8 points and 2.8 rebounds per game in his first season with BK Sadska in 2005-06 and averaged 12.2 points, 4.0 rebounds and 2.1 assists for BK Sadska in 2006-07.

Updated as of Feb. 22.

#### TRIBE SIGNS PAIR TO NATIONAL LETTERS OF INTENT

The Tribe added a pair of players during the early signing period in the form of Quinn McDowell (Mason, Ohio/Archbishop Moeller) and Kendrix Brown (Norfolk, Va./Norview). Both players signed National Letters of Intent and will be eligible to compete for the Tribe during the 2008-09 season.

#### Kendrix Brown (Norfolk, Va./Norview)

Last season, Brown was a First-Team All-Eastern District selection, while averaging 15 points, seven assists, five rebounds and two steals per game at Norview. The 6-3 guard was the District Newcomer of the Year in 2004-05 and earned honorable mention all-district honors. As a sophomore, he was a second-team all-district choice.

"Kendrix Brown is a great addition to our recruiting class," Shaver said. "He is a very bright young man who excels in the classroom, and he will make an immediate impact in our basketball program. Kendrix is the ultimate combo guard. He shoots it well enough to play the shooting guard position, and he handles it well enough to play the point. He is exactly what we were searching for, and we can't wait to get him here."

Each of the last four years, Brown has played on the highly regarded Boo Williams AAU Travel Team. He played alongside a number of Division I basketball recruits on the squad, including national top-20 recruit and North Carolina signee Ed Davis. Brown has also taken part in the Rbk Proving Ground Regional Combine. He was rated the 76th-best point guard in the country by ESPN.com.

The Tidewater area is constantly producing great talent, and we are thrilled to be able to attract another of Boo Williams' players," Shaver said. "John Wilson is Kendrix's coach, and he has been working with Boo for years. He is an outstanding teacher of the game. Kendrix will be prepared to play, and he will understand the commitment necessary to be successful."

Kendix is the son of Kevin and Shirley Brown and was born on March 29, 1990 in Dothan, Alabama. He is a member of the National Honor Society, French National Honor Society and Whos Who of High School Students. Brown intends to major in computer science at W&M.

#### Quinn McDowell (Mason, Ohio/Archbishop Moeller)

McDowell is a second-generation athlete at the College. His father, Dave, graduated from W&M in 1985 after competing on the football field for current Tribe head coach Jimmye Laycock from 1982-84. Last season, McDowell led Moeller to the Division I Ohio High School Athletic Association (OHSAA) Boys State Championship in front of a crowd of over 14,000. He averaged a team-best 15.1 points per game, while chipping in 4.6 rebounds and 2.0 assists per contest. McDowell shot 52 percent from the floor, 36.6 percent from 3-point range and 79.7 percent from the free throw line.

"We are ecstatic to add Quinn McDowell to our program," Shaver said of the program's newest addition. "Quinn is the type of student-athlete that every college program in the country would enjoy. He is a winner, who possesses leadership qualities that we need to continue to attract. He has great passion to compete and hates to lose. The mental side of the game is what separates Quinn from others. Our players will enjoy playing with him because he has that rare trait that allows him to make those around him better. He is a versatile player that will play multiple positions for us ranging from the point guard position to the forward position. Quinn plays at Archbishop Moeller in Cincinnati for Coach Karl Kramer, who is one of the nation's finest coaches at any level."

In the state semifinal against Lake St. Edward High School, the 6-5, 195-pounder finished with 19 points on 6-of-11 shooting from the field to go along with a pair of assists and two steals, while being matched up with Michigan State signee and top-15 recruit Delvon Roe, who is 6-8, 220 pounds. For his performance in the Final Four, McDowell was a First-Team Final Four All-Tournament team choice. During his junior campaign, he led Moeller to a 25-2 record and garnered First-Team All-Greater Catholic League honors as well as Third-Team All-Southwest Ohio and Cincinnati Enguirer All-City accolades.

As a sophomore, McDowell averaged 10.5 points, 2.0 rebounds and 1.8 assists per game, while shooting 45 percent from 3-point range and 79.6 percent from the free throw line. He garnered Greater Catholic League Second Team honors in 2006, while also registering honorable mention All-Southwest district distinction. McDowell played AAU for Shining Star Sports. He helped to capture eight AAU State Championships and four top-10 AAU National finishes.



No.	ΝΑΜΕ	Pos.	CL./EL.	Ηт.	₩т.	Hometown/High School
00	Steven Hess	F	So./So.	6-10	235	Charlotte, N.C./Gaston Day School
1	Vali Lazarescu	G	Fr./Fr.	6-4	190	Brossard, Quebec/Champlain St. Lambert
2	David Schneider	G	So./So.	6-3	175	Phoenix, Ariz./Brophy Prep
3	John Sexton	G	Fr./Fr.	6-3	190	Myrtle, Miss./West Union
4	Alex Smith	F	Jr./Jr.	6-5	250	Greenville, S.C./Oak Hill Academy (Va.)
10	Nils-Paul Skåra	G	Fr./Fr.	6-1	195	Kolsås, Norway/The Norwegian College of Elite Sport
11	Nathan Mann	G	Sr./Sr.	6-2	190	Overland Park, Kan./St. Thomas Aquinas
13	Laimis Kisielius	F	Sr./Sr.	6-8	225	Vilnius, Lithuania/Miller School (Va.)
15	Peter Stein	F	Jr./Jr.	6-9	235	Houston, Texas/Westbury Christian
20	Kyle Carrabine	G	Sr./Sr.	6-7	210	Naperville, Ill./Neuqua Valley
22	Danny Sumner	F	So./So.	6-7	205	Fairfax, Va./Paul VI
23	Chris Darnell	F	Jr./Jr.	6-9	235	Stafford, Va./North Stafford
24	Sean McCurdy *	G	Jr./Jr.	6-1	186	Jersey City, N.J./St. Anthony/Arkansas
25	Chris Stratton	F	Sr./Sr.	6-6	225	Burke, Va./Lake Braddock
45	Marcus Kitts	F	Fr./Fr.	6-9	210	Holly Springs, N.C./Middle Creek
45						
	HABETICAL					
<u>ALP</u>	HABETICAL Name	Pos.	CL./EL.	Ηт.	₩т.	Hometown/High School
<u>ALP</u> No.		Pos. G	<b>CL./EL.</b> Sr./Sr.	<b>Нт.</b> 6-7	<b>Wт.</b> 210	Hometown/High School Naperville, Ill./Neuqua Valley
<b>ALP</b> <b>No.</b> 20	ΝΑΜΕ					
<b>ALP</b> <b>No.</b> 20 23	<b>Name</b> Kyle Carrabine	G	Sr./Sr.	6-7	210	Naperville, Ill./Neuqua Valley
<b>ALP</b> <b>No.</b> 20 23 00	<b>Name</b> Kyle Carrabine Chris Darnell	G F	Sr./Sr. Jr./Jr.	6-7 6-9	210 235	Naperville, Ill./Neuqua Valley Stafford, Va./North Stafford
<b>ALP</b> <b>No.</b> 20 23 00 13	<b>Name</b> Kyle Carrabine Chris Darnell Steven Hess	G F F	Sr./Sr. Jr./Jr. So./So.	6-7 6-9 6-10	210 235 235	Naperville, Ill./Neuqua Valley Stafford, Va./North Stafford Charlotte, N.C./Gaston Day School
<b>ALP</b> <b>No.</b> 20 23 00 13 45	NAME Kyle Carrabine Chris Darnell Steven Hess Laimis Kisielius	G F F F	Sr./Sr. Jr./Jr. So./So. Sr./Sr.	6-7 6-9 6-10 6-8	210 235 235 225	Naperville, Ill./Neuqua Valley Stafford, Va./North Stafford Charlotte, N.C./Gaston Day School Vilnius, Lithuania/Miller School (Va.)
<b>ALP</b> <b>No.</b> 20 23 00 13 45 1	NAME Kyle Carrabine Chris Darnell Steven Hess Laimis Kisielius Marcus Kitts	G F F F F	Sr./Sr. Jr./Jr. So./So. Sr./Sr. Fr./Fr.	6-7 6-9 6-10 6-8 6-9	210 235 235 225 210	Naperville, Ill./Neuqua Valley Stafford, Va./North Stafford Charlotte, N.C./Gaston Day School Vilnius, Lithuania/Miller School (Va.) Holly Springs, N.C./Middle Creek
<b>ALP</b> <b>No.</b> 20 23 00 13 45 1 11	NAME Kyle Carrabine Chris Darnell Steven Hess Laimis Kisielius Marcus Kitts Vali Lazarescu	G F F F G	Sr./Sr. Jr./Jr. So./So. Sr./Sr. Fr./Fr. Fr./Fr.	6-7 6-9 6-10 6-8 6-9 6-4	210 235 235 225 210 190	Naperville, Ill./Neuqua Valley Stafford, Va./North Stafford Charlotte, N.C./Gaston Day School Vilnius, Lithuania/Miller School (Va.) Holly Springs, N.C./Middle Creek Brossard, Quebec/Champlain St. Lambert
<b>ALP</b> <b>No.</b> 20 23 00 13 45 1 11 24 2	NAME Kyle Carrabine Chris Darnell Steven Hess Laimis Kisielius Marcus Kitts Vali Lazarescu Nathan Mann	G F F F G G	Sr./Sr. Jr./Jr. So./So. Sr./Sr. Fr./Fr. Fr./Fr. Sr./Sr.	6-7 6-9 6-10 6-8 6-9 6-4 6-2	210 235 235 225 210 190 190	Naperville, Ill./Neuqua Valley Stafford, Va./North Stafford Charlotte, N.C./Gaston Day School Vilnius, Lithuania/Miller School (Va.) Holly Springs, N.C./Middle Creek Brossard, Quebec/Champlain St. Lambert Overland Park, Kan./St. Thomas Aquinas
<b>ALP</b> <b>No.</b> 20 23 00 13 45 1 11 24 2	NAME Kyle Carrabine Chris Darnell Steven Hess Laimis Kisielius Marcus Kitts Vali Lazarescu Nathan Mann Sean McCurdy *	G F F F G G G	Sr./Sr. Jr./Jr. So./So. Sr./Sr. Fr./Fr. Fr./Fr. Sr./Sr. Jr./Jr.	6-7 6-9 6-10 6-8 6-9 6-4 6-2 6-1	210 235 235 225 210 190 190 186	Naperville, Ill./Neuqua Valley Stafford, Va./North Stafford Charlotte, N.C./Gaston Day School Vilnius, Lithuania/Miller School (Va.) Holly Springs, N.C./Middle Creek Brossard, Quebec/Champlain St. Lambert Overland Park, Kan./St. Thomas Aquinas Jersey City, N.J./St. Anthony/Arkansas
<b>ALP</b> <b>No.</b> 20 23 00 13 45 1 11 24 2 3	NAMEKyle CarrabineChris DarnellSteven HessLaimis KisieliusMarcus KittsVali LazarescuNathan MannSean McCurdy *David Schneider	G F F F G G G G	Sr./Sr. Jr./Jr. So./So. Sr./Sr. Fr./Fr. Fr./Fr. Sr./Sr. Jr./Jr. So./So.	6-7 6-9 6-10 6-8 6-9 6-4 6-2 6-1 6-3	210 235 235 225 210 190 190 186 175	Naperville, Ill./Neuqua Valley Stafford, Va./North Stafford Charlotte, N.C./Gaston Day School Vilnius, Lithuania/Miller School (Va.) Holly Springs, N.C./Middle Creek Brossard, Quebec/Champlain St. Lambert Overland Park, Kan./St. Thomas Aquinas Jersey City, N.J./St. Anthony/Arkansas Phoenix, Ariz./Brophy Prep Myrtle, Miss./West Union
<b>ALP</b> <b>No.</b> 20 23 00 13 45 1 11 24 2 2 3 10	NAME Kyle Carrabine Chris Darnell Steven Hess Laimis Kisielius Marcus Kitts Vali Lazarescu Nathan Mann Sean McCurdy * David Schneider John Sexton	G F F F G G G G G G	Sr./Sr. Jr./Jr. So./So. Sr./Sr. Fr./Fr. Fr./Fr. Sr./Sr. Jr./Jr. So./So. Fr./Fr.	$\begin{array}{c} 6-7 \\ 6-9 \\ 6-10 \\ 6-8 \\ 6-9 \\ 6-4 \\ 6-2 \\ 6-1 \\ 6-3 \\ 6-3 \\ 6-3 \end{array}$	210 235 235 225 210 190 190 186 175 190	Naperville, Ill./Neuqua Valley Stafford, Va./North Stafford Charlotte, N.C./Gaston Day School Vilnius, Lithuania/Miller School (Va.) Holly Springs, N.C./Middle Creek Brossard, Quebec/Champlain St. Lambert Overland Park, Kan./St. Thomas Aquinas Jersey City, N.J./St. Anthony/Arkansas Phoenix, Ariz./Brophy Prep
<b>ALP</b> <b>No.</b> 20 23 00 13 45 1 11 24 2 3 10 4 15	NAMEKyle CarrabineChris DarnellSteven HessLaimis KisieliusMarcus KittsVali LazarescuNathan MannSean McCurdy *David SchneiderJohn SextonNils-Paul Skåra	G F F F G G G G G F F	Sr./Sr. Jr./Jr. So./So. Sr./Sr. Fr./Fr. Fr./Fr. Sr./Sr. Jr./Jr. So./So. Fr./Fr. Fr./Fr.	$\begin{array}{c} 6-7 \\ 6-9 \\ 6-10 \\ 6-8 \\ 6-9 \\ 6-4 \\ 6-2 \\ 6-1 \\ 6-3 \\ 6-3 \\ 6-1 \end{array}$	210 235 235 225 210 190 190 186 175 190 195	Naperville, Ill./Neuqua Valley Stafford, Va./North Stafford Charlotte, N.C./Gaston Day School Vilnius, Lithuania/Miller School (Va.) Holly Springs, N.C./Middle Creek Brossard, Quebec/Champlain St. Lambert Overland Park, Kan./St. Thomas Aquinas Jersey City, N.J./St. Anthony/Arkansas Phoenix, Ariz./Brophy Prep Myrtle, Miss./West Union Kolsås, Norway/The Norwegian College of Elite Sport
<b>ALP</b> <b>No.</b> 20 23 00 13 45 1 11 24 2 3 10 4	NAMEKyle CarrabineChris DarnellSteven HessLaimis KisieliusMarcus KittsVali LazarescuNathan MannSean McCurdy *David SchneiderJohn SextonNils-Paul SkåraAlex Smith	G F F F G G G G G F	Sr./Sr. Jr./Jr. So./So. Sr./Sr. Fr./Fr. Fr./Fr. Sr./Sr. Jr./Jr. So./So. Fr./Fr. Fr./Fr. Jr./Jr.	$\begin{array}{c} 6-7 \\ 6-9 \\ 6-10 \\ 6-8 \\ 6-9 \\ 6-4 \\ 6-2 \\ 6-1 \\ 6-3 \\ 6-3 \\ 6-1 \\ 6-5 \end{array}$	210 235 235 225 210 190 190 186 175 190 195 250	Naperville, Ill./Neuqua Valley Stafford, Va./North Stafford Charlotte, N.C./Gaston Day School Vilnius, Lithuania/Miller School (Va.) Holly Springs, N.C./Middle Creek Brossard, Quebec/Champlain St. Lambert Overland Park, Kan./St. Thomas Aquinas Jersey City, N.J./St. Anthony/Arkansas Phoenix, Ariz./Brophy Prep Myrtle, Miss./West Union Kolsås, Norway/The Norwegian College of Elite Sport Greenville, S.C./Oak Hill Academy (Va.)

HEAD COACH	Tony Shaver
Record at William and Mary	52-91 (.364)/Fifth season
Record overall	410-212 (.659)/22nd season

#### ASSISTANT COACHES

Dee Vick (Hampden-Sydney, 1994) - Fifth Season Antwon Jackson (Pikeville College, 1993) - Third Season Ben Wilkins (North Carolina State, 2001) - Second Season

#### **DIRECTOR OF BASKETBALL OPERATIONS**

Jamie Smith (North Carolina, 2006) - First Season

#### **PRONUNCIATION GUIDE**

Kyle Carrabine	CARE – uh – byne
Laimis Kisielius	LIE - muss kiss - ILL - ee – us
Peter Stein	STYNE
Nils-Paul Skåra	Neals-Paul Scar-a
Vali Lazarescu	Laz-ar-es-cue

## ROSTER BREAKDOWN

BY CLASS
<b>FRESHMEN (4):</b> Marcus Kitts, Vali Lazarescu, John Sexton, Nils-
Paul Skåra
Sophomores (3): Steven Hess,
David Schneider, Danny Sumner
JUNIORS (4): Chris Darnell, Sean McCurdy, Alex Smith, Peter Stein
Seniors (4): Kyle Carrabine, Lai-
mis Kisielius, Nathan Mann, Chris
Stratton
BY HEIGHT
6-10: Steven Hess
6-9: Chris Darnell, Marcus Kitts,
Peter Stein
6-8: Laimis Kisielius
<b>6-7:</b> Kyle Carrabine, Danny Sumner
6-6: Chris Stratton
6-5: Alex Smith
6-4: Vali Lazarescu
6-3: David Schneider, John
Sexton
6-2: Nathan Mann 6-1: Sean McCurdy, Nils-Paul
Skåra

#### BY STATE

ARIZONA (1): David Schneider ILLINOIS (1): Kyle Carrabine KANSAS (1): Nathan Mann New JERSEY (1): Sean McCurdy MISSISSIPPI (1): John Sexton NORTH CAROLINA (2): Steven Hess, Marcus Kitts SOUTH CAROLINA (1): Alex Smith TEXAS (1): Peter Stein VIRGINIA (3): Chris Darnell, Chris Statton, Danny Sumner

#### **BY COUNTRY**

CANADA (1): Vali Lazarescu LITHUANIA (1): Laimis Kisielius Norway (1): Nils-Paul Skåra

#### **BY POSITION**

GUARDS (7): Kyle Carrabine, Vali Lazarescu, Nathan Mann, Sean McCurdy, David Schneider, John Sexton, Nils-Paul Skåra Forwards (8): Steven Hess, Chris Darnell, Laimis Kisielius, Marcus Kitts, Alex Smith, Peter Stein, Chris Startton, Danny Sumner



#### TEAM

Played AP No. 1 team: at #1 Duke, L - 97-61, 12/30/91 Defeated team ranked 2-10 by AP: vs. #2 North Carolina, 78-75, 12/7/77

Defeated team ranked in the AP Top 25: vs. #2 North Carolina, 78-75, 12/7/77

Defeated A.P. top 25 on the road: at #8 West Virginia, 89-76, 3/3/61

#### W&M INDIVIDUALS

Had a triple-double: Never

Had a double-double: Corey Cofield (19 pts., 11 rebs.) at Northeastern, 2/2/06

Had 30-plus points and 10-plus rebounds: Jeff Cohen (49 pts., 31 rebs.) vs. Richmond, 2/25/61

Four players in double figures: Nathan Mann (13), Laimis

Kisielius (12), Danny Sumner (12) and David Schneider (12) vs. Drexel, 2/20/08

Five players in double figures: Laimis Kiselius (15), John Sexton (15), Nathan Mann (11), David Schneider (10) and Peter Stein (10) vs. UNC Wilmington, 2/2/08

Six players in double figures: Todd Cauthorn (17), Thomas Roberts (14), Brendan Connor, Matt Verkey (13 each), Sean Duff (12), and David Cully (11) vs. Shenandoah, 12/22/92

Scored 30-39 points: Adam Hess (36) at Drexel, 2/7/04

Scored 40-49 points: Jeff Cohen (49) vs. Richmond, 2/25/61 Two or more players score 20-29 points in the same game: Nick D'Antoni (25) and Nathan Mann (25) vs. George Mason, 2/12/05 Perfect at FT line (10 att.): Adam Hess (12-12) vs. VCU, 1/18/03 Perfect beyond 3-point line (5 att.): Never

Had 15-19 Rebounds: Adam Hess (15) at VCU, 2/25/02

Had 10 or more assists: Nick D'Antoni (11) at George Mason, 1/31/04

Had 6 or more steals: David Schneider (6) vs. Drexel, 2/20/08 Had 5 or more blocked shots: David Cully (10) vs. George Mason, 2/26/96

#### **OPPONENT INDIVIDUALS**

Had a triple-double: Michael Anderson (10 pts., 11 rebs., 10 assts.), Drexel, 11/30/85

Had a double-double: Junior Hairston (21 pts, 11 rebounds), at Towson, 2/16/08

Four players in double figures: Folarin Campbell (17), John Vaughan (15), Cam Long (12) and Will Thomas (10) at George Mason, 2/27/08

Five players in double figures: Durell Vinson (27 pts.), Mark Porter (22), Jamal Smith (11), Joey Mundweiler (10) and James Ulrich (1), Wagner, 11/20/07

Six players in double figures: Vic Hamilton (24), Jonathan Kerner (16), Deron Rippey (14), Tim Basham (11), Othello Meadows (11), and Tony Parham (11), East Carolina, 2/14/96

Scored 30-39 points: J.J. Hickson (31 pts.), N.C. State, 11/15/07 Scored 40-49 points: Anton Gill (40 pts.), East Carolina, 1/19/94 Two or more players score 20-29 points in the same game: Reggie Williams (27) and Austin Kenon (25), VMI, 12/20/07 Perfect at FT line (10 att.): Bill Mayew (14-14), UNCW, 1/29/97 Had 15-19 Rebounds: Vladimir Kuljanin (19 Rebs.), at UNCW, 2/13/08

Had 10 or more assists: T.J. Carter (10), at UNCW, 2/13/08 Had 6 or more steals: Tramayne Hawthorne (6), Drexel, 1/23/08 Had 5 or more blocked shots: Shawn James (8), Northeastern, 2/2/06

#### W&M FIELD GOAL SHOOTING

Shot 50 percent or better: .529 vs. Hofstra, 2/6/08 Shot 60 percent or better: .609 vs. Georgia State, 1/27/07 Shot 70 percent or better: .746 vs. Virginia Wesleyan, 2/1/84 Made 30-39 field goals: 33 vs. Montreat, 12/22/07 Made 40-49 field goals: 43 vs. George Mason, 2/27/95 Made 50 or more field goals: not since1986-87 Attempted 60-69 field goals: 62 at UNCW, 2/13/08 Attempted 70-79 field goals: 72 at Northeastern, 2/2/06 Attempted 80-89 field goals: 84 vs. George Mason, 2/12/05 Attempted 90 or more field goals: not since1986-87

#### **OPPONENT FIELD GOAL SHOOTING**

Shot 50 percent or better: .500, at George Mason, 2/27/08 Shot 60 percent or better: .614, Navy, 11/28/06 Shot 70 percent or better: .705, Navy, 3/8/85 Made 30-39 field goals: 32, Wagner, 11/20/07 Made 40-49 field goals: 40, George Mason, 2/27/95 Made 50 or more field goals: not since 1986-87 Attempted 60-69 field goals: 63, VMI, 12/20/07 Attempted 70-79 field goals: 71, Old Dominion, 2/9/06 Attempted 80-89 field goals: 80, Kansas State, 11/11/06 Attempted 90 or more field goals: 94, George Mason, 2/27/95

#### **W&M THREE-POINT SHOOTING**

Shot 50 percent or better: .667 (10-15) at James Madison, 1/30/08 Shot 60 percent or better: .667 (10-15) at James Madison, 1/30/08 Shot 70-79 percent: .750 vs. Old Dominion, 2/17/01 Made 10-14 3-point field goals: 11 vs. Hofstra, 2/6/08 Made 15 or more 3-pt. field goals: 16 vs. George Mason, 1/24/96 Attempted 20-29 3-point field goals: 28 at George Mason, 2/27/08

Attempted 30-39 3-point field goals: 31 at UNC Wilmington, 2/13/08

#### **OPPONENT THREE-POINT SHOOTING**

Shot 50 percent or better: .522 (12-23) Loyola-Chicago, 2/23/08 Shot 60 percent or better: .643 at Navy, 11/28/06 Shot 70-79 percent: .750 vs. Richmond, 11/30/88 Shot 80 percent or better: .800 vs. Wake Forest, 2/4/91 Made 10-14 3-point field goals: 12 vs. Loyola-Chicago, 2/23/08 Made 15 or more 3-point field goals: 17 at VCU, 2/19/03 Attempted 20-29 3-point field goals: 23 vs. Loyola-Chicago, 2/23/08

Attempted 30-39 3-point field goals: 35 vs. VMI, 12/20/07



E

7:00

WILLIAMSBURG.

2008

**RCH1.** 

MA

VGU

S

## 2007-08 W&M MEN'S BASKETBALL GAMES NOTES

## THE LAST TIME...

W&M FREE THROW SHOOTING

Shot 80 percent or better: .870 (20-23) vs. Drexel, 2/20/08 Shot 90 percent or better: .938 (15-16) vs. HBU, 11/25/07 Shot 100 percent: 1.000 (13-13) at Drexel, 2/7/04 Made 20-29 free throws: 20 vs. Drexel, 2/20/08 Made 30-39 free throws: 32 vs. Hartford, 11/19/04 Made 40 or more free throws: not since1964 Attempted 10 or fewer free throws: 6 at George Mason, 2/27/08 Attempted 30-39 free throws: 30 vs. James Madison, 1/9/08 Attempted 40-49 free throws: 41 vs. Hartford, 11/19/04 Attempted 50-59 free throws: not since 1986-87 Attempted 60 or more free throws: not since1964

#### **OPPONENT FREE THROW SHOOTING**

Shot 80 percent or better: .944 (17-18) vs. Hofstra, 2/6/08 Shot 90 percent or better: .944 (17-18) vs. Hofstra, 2/6/08 Shot 100 percent: 1.000 (17-17) vs. Old Dominion, 1/26/08 Made 20-29 free throws: 20 at Drexel, 1/23/08 Made 30-39 free throws: 31 vs. VCU, 1/10/07 Made 40 or more free throws: not since1964 Attempted 10 or fewer free throws: 2 at Richmond, 11/28/07 Attempted 30-39 free throws: 37 vs. VCU, 1/10/07 Attempted 40-49 free throws: 42 at George Mason, 1/3/02 Attempted 50-59 free throws: not since 1986-87 Attempted 60 or more free throws: not since1964

#### **W&M SCORING**

Scored 80 or more points: 87 vs. Montreat, 12/22/07 Scored 90 or more points: 90 vs. Georgia State, 2/4/06 Scored 100 or more points: 101 vs. Elon, 12/22/98 Scored 110 or more points: 116 vs. George Mason, 2/27/94

#### **OPPONENT SCORING**

Scored 80 or more points: 83 vs. VMI, 12/20/07 Scored 90 or more points: 90 at VCU, 1/29/07 Scored 100 or more points: 104 vs. George Mason, 2/12/05 Scored 110 or more points: 127 at Virginia Tech, 1/29/73

#### **W&M REBOUNDING**

Had 40 or more rebounds: 45 at Hampton, 12/29/07 Had 50 or more rebounds: 51 vs. Maine, 11/18/06 Had 60 or more rebounds: 67 vs. Marymount, 11/29/95

#### **OPPONENT REBOUNDING**

Had 40 or more rebounds: 41 at UNCW, 2/13/08 Had 50 or more rebounds: 59 at Kansas State, 11/11/06 Had 60 or more rebounds: 60 at VMI, 2/10/65

#### W&M ASSISTS

Had 20 or more assists: 21 vs. Hofstra, 2/6/08 Had 30 or more assists: 33 vs. George Mason, 2/27/95

#### **OPPONENT ASSISTS**

Had 20 or more assists: 20 at Wagner, 11/20/07 Had 30 or more assists: not since 1964

#### W&M BLOCKED SHOTS

Had 10 or more blocked shots: 17 vs. George Mason, 2/26/96

**OPPONENT BLOCKED SHOTS** 

Had 10 or more blocked shots: 13 vs. Drexel, 1/5/06

#### **W&M STEALS**

Had 10 or more steals: 13 vs. Drexel, 2/20/08 Had 15 or more steals: 19 at Virginia Tech, 12/23/03

#### **OPPONENT STEALS**

Had 10 or more steals: 11 at Northeaster, 2/9/08 Had 15 or more steals: 15 at Drexel, 1/23/08

#### MISCELLANEOUS

Two W&M PLAYERS HAD A DOUBLE-DOUBLE IN THE SAME GAME: Adam Hess (23 pts., 10 rebs.) and Zeb Cope (11 pts., 11 rebs.) vs. Towson, 3/5/04

**W&M PLAYER LED THE TEAM IN POINTS, REBOUNDS AND ASSISTS IN THE SAME GAME:** David Schneider (19 points, 6 rebounds, 5 assists) at George Mason, 2/27/08

W&M PLAYED 2OT: vs. George Mason, 2/12/05 (L, 104-99)

**W&M PLAYED 3OT:** vs. Virginia Tech, 1/21/81 (W 48-46)

W&M PLAYED 4OT: Never

**W&M SHOT 70 PERCENT FROM THE FLOOR IN A HALF:** .762 (2nd Half) at James Madison, 2/7/07

W&M SHOT 60 PERCENT FROM THE FLOOR IN A HALF: .647 (11-of-17) (2nd half) at James Madison, 1/30/08

W&M Shot less than 30 percent from the floor in a half: .296 (8-of-27) (1st Half) vs. Drexel,  $2\!/20\!/08$ 

**W&M** Held an Opponent Below 10 percent shooting in a half: .091 (2-of-22) (1st Half) James Madison, 1/24/01

W&M Held an Opponent Below 20 percent shooting for the game: .197 (15-of-76), VMI, 1/17/96

**W&M** OVERCAME A DEFICIT IN THE FINAL FIVE MINUTES TO WIN A GAME: Overcame 51-47 deficit to win 55-53 (Northeastern, H, 1/16/08)

**W&M** overcame a HALFTIME DEFICIT IN TWO CONSECUTIVE GAMES: Overcame 26-24 deficit to win 70-67 (James Madison, A, 1/30/08) Overcame 32-30 deficit to win 70-66 (UNCW, H, 2/2/08)

**W&M** OVERCAME A HALFTIME DEFICIT IN THREE CONSECUTIVE GAMES: Overcame 30-27 deficit to win 69-66 (James Madison, H, 1/9/08) Overcame 35-26 deficit to win 60-58 (Georgia State, A, 1/12/08) Overcame 34-22 deficit to win 55-53 (Northeastern, H, 1/16/08)



In four seasons at W&M, head coach Tony Shaver has led a turnaround of Tribe basketball. During 2006-07 season, W&M enjoyed a breakout season, winning 15 Division I games for only the fifth time in school history. Shaver, though, believes 15 wins is only a rung on the ladder to becoming a perennial Colonial Athletic Association contender. Shaver has spent 21 seasons of coaching at the collegiate level and enters his 32nd season as a head coach.

"I do not want anyone to limit the vision of our program," Shaver said. "I am used to winning as a coach, and last season was a great step towards where I know this program can end up. As a staff, we expect big things not only from our players, but from our program as a whole."

Shaver earned CollegeInsider.com Colonial Athletic Association Coach of the Year honors after guiding the Tribe to a 15-15 record. It marked just the second time in the last 20 years W&M had won 15 games. Shaver also led his troops to eight wins during the tough CAA portion; only the third time in the 22-year history of the league the Tribe has accomplished that feat. Another telling stat of the progression of the program was the four CAA road victories, highlighted by a 67-63 win over 2006 Final Four participant George Mason. In Shaver's first four seasons, W&M had won only three road affairs.

The 2006-07 season brought about a change in styles for the 31st W&M head coach. After spending much of his career coaching an up-tempo offense, featuring a trapping defense, Shaver switched over to a more perimeter-oriented attack last season. The Tribe offensive scheme now spreads the floor and relies on spacing, effective perimeter shooting and players reading and reacting to teammates' cuts and motion. Defensively, W&M employs a plethora of defensive systems to throw off opposing offenses.

The new style led to the Tribe ranking among the top 50 in the country in 3-point field goal defense as well as holding its opponents to 64.2 points per game, the best mark since the 1997-98 season. The College also established school records for 3-point field goals made and 3-point field goals attempted. The success of the new approach was never more evident than in the Tribe's Feb. 14 victory over eventual National Invitational Tournament participant Drexel, 60-47, in Williamsburg. It was the lowest point production for Drexel in four seasons, and marked the highest ranked team, in terms of RPI, that W&M had defeated since 2001.

During the 2005-06 season, W&M started 4-1, marking the best start for the Tribe team since opening the 1992-93 campaign with a 6-1 record. The 4-1 start for the 2005-06 squad though was the first time in school history that the Tribe has opened a year with at least four wins in its first five games against current Division I opponents. Included in those four victories was a 70-60 win at Hampton, which went on to make the NCAA Tournament.

In November 2005, Shaver was inducted into the Episcopal High School Hall of Fame. He led EHS for 10 seasons from 1976-86. Shaver has been inducted into the Hall of Fame at both of his head coaching stops prior to taking over the reigns at W&M.

There have been individual successes as well for the Green and Gold under Shaver's reign. On four occasions, a W&M player has been named All-CAA under Shaver, while another four have been named to the CAA All-Rookie Team. 2004 graduate Adam Hess, currently playing professionally in France, became the first player in school history to lead the CAA in scoring. An outstanding student and athlete, Hess was named the CAA Male Scholar-Athlete of the Year (for all sports) and was a First-Team Academic All-American and all-conference selection as a senior. W&M players have also enjoyed success in the classroom under Shaver, as on seven occasions a Tribe player has been named to the CAA All-Academic team over the last four seasons, including a programhigh three in 2007.

Shaver was named the head coach of the Tribe on May 2, 2003. He came to W&M after coaching 17 seasons at Hampden-Sydney, compiling a record of 358-121 (.747). He turned the Tigers into a Division III national powerhouse, leading the men's basketball team to eight Old Dominion Athletic Conference titles, 12 20-win seasons and 11 NCAA Division III Tournament appearances. The winningest basketball coach in the program's history, he was named the ODAC and South Region Coach of the Year in 1995, 1999 and 2000, and was picked as the Virginia Sports Information Directors Division II-III Coach of the Year in 1997, 1999 and 2000.

In 2003, Shaver took the Tigers to the NCAA Division III Final Four, as his team finished with a record of 28-4. In 1999, Shaver led H-SC to the national championship game, where the Tigers lost by one point in double-overtime to Wisconsin-Platteville. The team finished 29-3, setting a school record for most wins in a season.

Prior to taking over at Hampden-Sydney for the 1986-87 campaign, Shaver spent 10 years as the head boys' basketball coach at Episcopal High School in Alexandria, Virginia. He was named the Virginia State Private School Coach of the Year in 1986, and was twice picked as the Alexandria Coach of the Year, while winning 73 percent of his games.

۶.

MARCH

<u>\_\_\_\_</u>

,2008

WILLIAMSBURG, VA. | 7:00 PN

A 1976 graduate of North Carolina, Shaver was a guard on the Tar Heel men's basketball team from 1972-75 under head coach Dean Smith. Originally a walk-on, he earned a scholarship his rookie season, when he was awarded the prestigious Butch Bennett Award, presented to the freshman who exemplifies determination, sportsmanship and sacrifice for the team. Shaver was voted the honoree by his teammates.

A native of High Point, North Carolina, Shaver and his wife, Ann, are the parents of three sons: Christopher (26), Austin (23) and Jackson (16). Christopher is currently pitching with the Chicago Cubs organization after a former standout career with the Tribe's baseball team. Austin is working toward a graduate degree in sports leadership at VCU, while working as a graduate assistant with the Ram basketball program. Jackson is a junior at Jamestown High School, and plays both basketball and baseball for the Eagles.





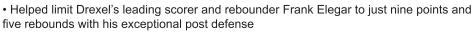
P

17:00

VS. VCU | MARCH 1, 2008 | WILLIAMSBURG, VA.

# 2007-08 W&M MEN'S BASKETBALL GAMES NOTES

## So. - F/C - 6-10 - 235 - Charlotte, N.C./Gaston Day School



- Missed games at UNCW and Towson due to injury
- · Led the W&M bench in scoring on three occasions
- Pulled down at least three rebounds off the bench on 14 occasions this season

• Had a career day at Georgia State (1/12/08) with nine points on 4-of-6 shooting to go along with a career-best six rebounds

• Scored six points and pulled down three important rebounding in the Tribe's comeback victory over James Madison (1/9/08)

• Tallied four points against Delaware (1/2/08), hitting 2-of-3 from the field, including a nifty driving lay-up in the first half

 Logged 16 minutes against Fairfield (12/31/07) and finished with two points and pull down at four rebounds

Tallying five rebounds against Montreat (12/22/07)

· Scored four points and pulled down three rebounds off the bench against VMI (12/20/07)

• With the frontline in foul trouble, came off the bench and contributed a career-high tying four points to go along with a rebound and a block in 14 minutes at James Madison (2/7/07)

Had a two-handed dunk in the second-half against James Madison (1/31/07)

• Played a then-career-high 15 minutes off the bench at Old Dominion (1/24/07) and finished with two points, three rebounds, a blocked shot and two steals

· Registered his first career assist and tallied a career-best four points vs. UMBC (12/22/06)

 After missing most of the week prior to the Kansas State game due to illness, came off the bench to score three points, pull down three rebounds and block a shot in 11 minutes of action

	<b>.</b>				07-08								-	-	~	<b>D</b> 1-
Date N10	Opp I at Georgetown	/lin 2	FG-A 0-0	Pct .000	3FG-A 0-0	Pct .000	FT-A 0-0	Pct .000	<b>O-D</b> 0-0	Tot 0	<b>PF</b> 0	<b>A</b> 0	TO	<b>B</b> 0	<b>S</b> 0	Pts 0
N15	at N.C. State	12	0-0	.000	0-0	.000	0-0	.000	1-1	2	5	ő	1	Ő	Ő	Ő
N20	at Wagner	2	0-0	.000	0-0	.000	0-0	.000	0-0	ō	ő	ŏ	ò	ŏ	ŏ	ŏ
N25	Houston Baptist	3	0-0	.000	0-0	.000	0-0	.000	0-0	ŏ	1	ŏ	1	Ő	Ő	ő
N28	at Richmond	0	0-0	.000	0-0	.000	DNP	.000	0-0	0		0		0	0	0
D5	at VCU						DNP									
D7	at North Florida	2	1-1	1.000	0-0	.000	0-0	.000	0-1	1	1	0	0	0	0	2
220	VMI	8	1-1	1.000	0-0	.000	2-2	1.000	0-3	3	1	1	Ō	Ō	Ō	4
D22	Montreat	8	1-3	.333	0-0	.000	2-5	.400	3-2	5	Ó	1	1	Ō	1	4
D29	at Hampton	7	2-3	.667	0-0	.000	0-2	.000	3-1	4	0	0	0	0	0	4
D31	Fairfield	16	1-3	.333	0-1	.000	0-0	.000	1-3	4	2	1	1	1	0	2
J2	Delaware	15	2-3	.667	0-0	.000	0-0	.000	0-4	4	2	0	1	0	2	4
J5	at Old Dominion	14	1-1	1.000	0-0	.000	2-3	.667	1-3	4	3	1	1	0	2	4
J9	James Madison	21	3-3	1.000	0-0	.000	0-1	.000	0-3	3	2	0	3	0	1	6
J12	at Georgia State	20	4-6	.667	0-0	.000	1-1	1.000	1-5	6	0	2	2	0	2	9
J16	Northeastern	11	0-0	.000	0-0	.000	0-0	.000	0-2	2	2	0	1	1	0	0
J19	Towson	5	0-0	.000	0-0	.000	0-0	.000	0-1	1	0	0	1	0	0	0
J23	at Drexel	9	0-0	.000	0-0	.000	0-0	.000	1-3	4	1	0	0	1	0	0
J26	Old Dominion	14	1-2	.500	0-0	.000	0-0	.000	0-3	3	1	0	2	1	0	2
130	at James Madisor		2-3	.667	0-0	.000	0-0	.000	1-2	3	2	1	0	0	0	4
=2	UNC Wilmington	11	0-1	.000	0-1	.000	0-0	.000	2-1	3	0	0	0	0	0	0
=6 =9	Hofstra	12 5	2-3 0-0	.667	0-0	.000	0-0	.000	0-1 1-0	1	2 1	0	0	0	1	4
-9 -13	at Northeastern at UNCW	5	0-0	.000	0-0	.000	0-0 DNP	.000	1-0	1	1	0	3	0	0	0
=13	at Towson						DNP									
= 10	Drexel	9	0-1	.000	0-0	.000	0-0	.000	0-0	0	0	0	1	0	1	0
-20	Loyola (Chicago)	5	0-0	.000	0-0	.000	0-0	.000	0-0	0	0	0	ó	0	Ó	0
-23	at George Mason	5	1-1	1.000	0-0	.000	0-0	.000	0-0	0	1	0	1	0	2	2
M1	VCU	5	1-1	1.000	0-0	.000	0-0	.000	0-0	U		0		0	4	2

#### **SINGLE-GAME HIGHS**

Points Season Career	9 at Georgia State (1/12/08) 9 at Georgia State (1/12/08)
FIELD GOALS Season	4 at Georgia State (1/12/08)

Career 4 at Georgia State (1/12/08)

#### FIELD GOAL ATTEMPTS

3-P

6 at Georgia State (1/12/08) Season 6 at Georgia State (1/12/08) Career

3-POINT FIELD GOALS	
Season	None
Career	None

#### **3-POINT FIELD GOAL ATTEMPTS**

Season	1 vs. Fairfield (12/31/07)
	1 at N.C. State (11/15/07
Career	1 vs. Fairfield (12/31/07
	1 at N.C. State (11/15/07

#### **FREE THROWS**

Season	2, three time, most recently
	at Old Dominion (1/5/08)
Career	2, five times, most recently
	at Old Dominion (1/5/08)

#### FREE THROW ATTEMPTS

son	5 vs. Montreat (12/22/07)
er	5 vs. Montreat (12/22/07)

#### REBOUNDS

Career

Career

Seas

Care

Season 6 at Georgia State (1/12/08) Career 6 at Georgia State (1/12/08)

Assists Season

2 at Georgia State (1/12/08) 2 at Georgia State (1/12/08)

STEALS Season

2, four times, most recently at George Mason (2/27/08) 2. five times, most recently at George Mason (2/27/08)

#### BLOCKED SHOTS

1. four times, most recently Season vs. Old Dominion (1/26/08) Career 1, 10 times, most recently vs. Old Dominion (1/26/08)

#### MINUTES

```
Season
         21 vs. James Madison (1/9/08)
          21 vs. James Madison (1/9/08)
Career
```

HESS' CAREER STATISTICS

Season	G-GS	Min-Avg	FG-A	Pct	3FG-A	Pct	FT-A	Pct	OR-DR	Reb-Avg	PF-FO	Α	то	Blk	St	Pts-Avg
2006-07	23-0	141-6.1	9-17	.529	0-0	.000	7-16	.438	4-18	22-1.0	28-1	5	11	6	2	25-1.1
2007-08	24-0	228-9.5	22-39	.564	0-3	.000	7-14	.500	15-39	54-2.3	27-1	7	21	4	12	51-2.1
Career	47-0	369-7.9	31-56	.554	0-3	.000	14-30	.467	19-57	76-1.6	55-2	12	32	10	14	76-1.6

#### **HESS' CAA STATISTICS**

Season	G-GS	Min-Avg	FG-A	Pct	3FG-A	Pct	FT-A	Pct	OR-DR	Reb-Avg	PF-FO	Α	то	Blk	St	Pts-Avg
2006-07	13-0	74-5.7	4-5	.800	0-0	.000	0-1	.000	1-10	11-0.8	16-1	4	6	4	2	8-0.6
2007-08	14-0	163-11.6	16-24	.667	0-1	.000	3-5	.600	7-28	35-2.5	17-0	4	16	3	11	35-2.5
Career	27-0	237-8.8	20-29	.690	0-1	.000	3-6	.500	8-38	46-1.7	33-1	8	22	7	13	43-1.6



5

#### **SINGLE-GAME HIGHS**

Season	3 at North Florida (12/7/07)	🔲 🛛 Fr G - 6-4 - 190 - Brossard, Quebec/Champlain St. Lambert
areer	3 at North Florida (12/7/07) 3 at North Florida (12/7/07)	<ul> <li>Made his CAA debut coming on in the Tribe's victory over Hofstra (2/6/08)</li> <li>Saw the first action of his W&amp;M career at North Florida (12/7/07), scoring his first collegiate points on a lay-up in the second half and finished with three points on the night</li> </ul>
eason areer	1 at North Florida (12/7/07) 1 at North Florida (12/7/07)	• Played three minutes in the Tribe's exhibition opener vs. St. Andrews Presbyterian
		Played for head coach John Dangelas, regarded as one of the top coaches in Canada, a the College of Champlain St. Lambert in Montreal, Quebec, which is known for producing the College of Champlain St. Lambert in Montreal, Quebec, which is known for producing the College of Champlain St. Lambert in Montreal, Quebec, which is known for producing the College of Champlain St. Lambert in Montreal, Quebec, which is known for producing the College of Champlain St. Lambert in Montreal, Quebec, which is known for producing the College of Champlain St. Lambert in Montreal, Quebec, which is known for producing the College of Champlain St. Lambert in Montreal, Quebec, which is known for producing the College of Champlain St. Lambert in Montreal, Quebec, which is known for producing the College of Champlain St. Lambert in Montreal, Quebec, which is known for producing the College of Champlain St. Lambert in Montreal, Quebec, which is known for producing the College of Champlain St. Lambert in Montreal, Quebec, which is known for producing the College of Champlain St. Lambert in Montreal, Quebec, which is known for producing the College of Champlain St. Lambert in Montreal, Quebec, which is known for producing the College of Champlain St. Lambert in Montreal, Quebec, which is known for producing the College of Champlain St. Lambert in Montreal, Quebec, which is known for producing the College of Champlain St. Lambert in Montreal, Quebec, which is known for producing the College of Champlain St. Lambert in Montreal, Quebec, which is known for producing the College of Champlain St. Lambert in Montreal, Quebec, which is known for producing the College of Champlain St. Lambert in Montreal, Quebec, which is known for producing the College of Champlain St. Lambert in Montreal, Quebec, which is known for producing the College of Champlain St. Lambert in Montreal, Quebec, which is known for producing the College of Champlain St. Lambert in Montreal, Quebec, which is known for producing the College of Champlain St. Lambert in Mo
eason	1 at North Florida (12/7/07)	Division I talent
areer	1 at North Florida (12/7/07)	<ul> <li>Rated the No. 5 2007 prospect in Canada by HoopstarsCanada.com</li> <li>Earned MVP honors at the Hagen Tournament</li> </ul>
-Point Field eason areer	GOALS	<ul> <li>An excellent leaper, has won numerous dunk contests throughout his career, including the Q-Ball All-Star Classic dunk contest</li> <li>Averaged 20 points per game at the Prep Canada Challenge against top teams from</li> </ul>
-Point Field leason Career	GOAL ATTEMPTS	<ul> <li>Averaged 20 points per game at the Frep Ganada Ghallenge against top teams non Toronto and Ottawa</li> <li>At the 2005-06 Canadian Colleges Athletic Association (CCAA) Nationals, helped his Champlain team to a bronze medal</li> </ul>
REE THROWS	1 at North Florida (12/7/07)	
Career	1 at North Florida (12/7/07)	
REE THROW	Аттеметs 2 at North Florida (12/7/07)	
areer	2 at North Florida (12/7/07)	
EBOUNDS	1 at North Florida (12/7/07)	
	1 at North Florida (12/7/07)	
Season Career Assists Season Career		
Career Assists Geason Career Gteals		LAZARESCU'S 2007-08 GAME-BY-GAME STATISTICS
Career Assists Geason Career GTEALS Geason		Date         Opp         Min         FG-A         Pct         FT-A         Pct         O-D         Tot         PF         A         TO         B         Pts           N10         at Georgetown         DNP         DN
Career Issists ieason Career iteals ieason Career BLOCKED SHO	1 at North Florida (12/7/07)	Date     Opp     Min     FG-A     Pct     3FG-A     Pct     FT-A     Pct     O-D     Tot     PF     A     TO     B     S     Pts       N10     at Georgetown     DNP     D
areer ssists eason areer tEALS eason areer LOCKED SHO eason	1 at North Florida (12/7/07)	Date         Opp         Min         FG-A         Pct         3FG-A         Pct         PT-A         Pct         O-D         Tot         PF         A         TO         B         S         Pts           N10         at Georgetown         DNP         DN
areer ssists eason areer tEALS eason areer LOCKED SHO eason areer	1 at North Florida (12/7/07)	Date         Opp         Min         FG-A         Pct         3FG-A         Pct         PT-A         Pct         O-D         Tot         PF         A         TO         B         S         Pts           N10         at Georgetown         DNP         DN
Career Assists Geason	1 at North Florida (12/7/07)	Date         Opp         Min         FG-A         Pct         3FG-A         Pct         FT-A         Pct         O-D         Tot         PF         A         TO         B         S         Pts           N10         at Georgetown         at Georgetown         DNP
areer Issists eason areer TEALS eason areer BLOCKED SHO eason areer Invutes eason	1 at North Florida (12/7/07)	Date         Opp         Min         FG-A         Pct         3FG-A         Pct         FT-A         Pct         O-D         Tot         PF         A         TO         B         S         Pts           N10         at Georgetown         at N.C. State         DNP

Season	G-GS	Min-Avg	FG-A	Pct	3FG-A	Pct	FT-A	Pct	OR-DR	Reb-Avg	PF-FO	Α	то	Blk	St	Pts-Avg
2007-08	4-0	8-2.0	1-1	1.000	0-0	.000	1-2	.500	0-1	1-0.3	0-0	0	2	0	0	3-0.8
Career	4-0	8-2.0	1-1	1.000	0-0	.000	1-2	.500	0-1	1-0.3	0-0	0	2	0	0	3-0.8
LAZAR	ESCU'S		LISTICS													
Season	G-GS	Min-Avg	FG-A	Pct	3FG-A	Pct	FT-A	Pct	OR-DR	Reb-Avg	PF-FO	Α	то	Blk	St	Pts-Avg
Season 2007-08	<b>G-GS</b> 1-0			<b>Pct</b> .000	<b>3FG-A</b> 0-0	<b>Pct</b> .000	<b>FT-A</b> 0-0	<b>Pct</b> .000	<b>OR-DR</b> 0-0	<b>Reb-Avg</b> 0-0.0	<b>PF-FO</b> 0-0	<b>A</b> 0	<b>TO</b>	<b>Blk</b> 0	<b>St</b> 0	<b>Pts-Avg</b> 0-0.0

23

# So. - G - 6-3 - 175 - Phoenix. Ariz./Brophy Prep



• One of 11 players nationally to lead his team in points (11.0), rebounding (4.9) and assists (3.7) per game

Scored a game-high 19 points, while knocking down a career-best five 3-point field goals at Geroge Mason (2/27/08)

• Became the first player this season to lead W&M In scoring (19), rebounding (6) and assists (5) in a single game against the Patriots

 Ranks second in the CAA and 44th nationally in free throw shooting at 85.5 percent • Finished with a career-high six steals against Drexel (2/20/08) to go along with 12 points and five rebounds

• The six steals were the fourth-best single game total in school history and the best in four seasons

• Led W&M with 13 points and six rebounds at Towson (2/16/08), including a 3-of-5 effort from 3-point range

• Currently ranks third in the CAA and 80th nationally in assist-to-turnover ratio at 1.92

· Connected on a trio of 3-point field goals and finished with 10 points while dishing out six assists compared to zero turnovers against UNCW (2/2/08)

• Hit for 16 points in the Tribe's comeback victory over James Madison (1/9/08)

• Scored a career-high 24 points, including 22 in the second half at Old Dominion (1/5/08), and also added a career-high tying four steals

• Broke out of a shooting slump, knocking down 4-of-6 from 3-point range against the Monarchs

• Led W&M in points (15) and assists (4) in the CAA opener at VCU (12/5/07)

CAA All-Rookie Selection in 2006-07

P

7:00

Ż

WILLIAMSBURG.

VS. VCU | MARCH 1, 2008

• Led the Tribe in points (18), rebounds (9), assists (7), steals (4) and minutes played (38) at Kansas State (11/11/06)

• Father, Jeff Schneider, played basketball at Virginia Tech and was drafted by the Houston

Rockets in the fifth round of the 1982 NBA Draft

	S	CHNEI	DFR	'S 200	7-08	GAME-BY-	GAME	STA	ттят	TCS				
Date		FG-A	Pct	3FG-A	Pct	FT-A Pct	0-D	Tot	PF	Ā	то	в	s	Pts
N10	<ul> <li>at Georgetown 38</li> </ul>	5-12	.417	4-8	.500	0-0 .000	3-4	7	0	4	4	0	2	14
N15	• at N.C. State 34	1-5	.200	1-3	.333	6-6 1.000	4-2	6	0	1	2 3	0	2	9
N20	<ul> <li>at Wagner 32</li> </ul>	5-9	.556	4-6	.667	4-6 .667	0-3	3	4	3	3	0	0	18
N25	Houston Baptist 28	6-11	.545	4-7	.571	3-3 1.000	1-1	2	2	3	0	0	2	19
N28	at Richmond 36	2-9	.222	2-7	.286	2-2 1.000	1-5	6	2	7	1	0	2	8
D5	at VCU 36	4-12	.333	2-6	.333	5-6 .833	1-4	5	1	4	1	0	1	15
D7	<ul> <li>at North Florida 36</li> </ul>	2-10	.200	1-3	.333	2-2 1.000	2-3	5	1	4	2	0	2	7
D20	• VMI 34	4-11	.364	3-9	.333	5-7 .714	1-4	5	3	4	5	0	1	16
D22	Montreat 26	2-5	.400	1-3	.333	4-4 1.000	2-4	6	1	5	1	0	3	9
D29	<ul> <li>at Hampton 36</li> </ul>	3-10	.300	1-5	.200	7-7 1.000	2-5	7	4	4	6	0	2	14
D31	Fairfield 36	1-7	.143	1-5	.200	3-4 .750	0-4	4	3	5	2	0	2	6
J2	Delaware 34	0-7	.000	0-6	.000	3-4 .750	1-3	4	4	5 2 3	2	0	0	3
J5	<ul> <li>at Old Dominion 34</li> </ul>	5-7	.714	4-6	.667	10-12 .833	0-2	2	0		1	0	4	24
J9	<ul> <li>James Madison 37</li> </ul>	4-9	.444	2-6	.333	6-9 .667	1-2	3 7	4	2	4	0	0	16
J12	<ul> <li>at Georgia State 34</li> </ul>	4-7	.571	2-4	.500	0-0 .000	1-6		0	3	1	0	0	10
J16	Northeastern 35	2-6	.333	2-6	.333	4-4 1.000	1-2	3	2	1	3	0	2	10
J19	• Towson 34	0-5	.000	0-2	.000	0-0 .000	0-6	6	4	2	0	0	2	0
J23	<ul> <li>at Drexel 39</li> </ul>	2-6	.333	1-5	.200	0-0 .000	0-7	7	4	3	1	0	3	5
J26	Old Dominion 37	3-8	.375	2-6	.333	2-2 1.000	0-2	2	1	6	1	0	0	10
J30	<ul> <li>at James Madison 38</li> </ul>	3-7	.429	0-1	.000	7-8 .875	0-4	4	2	2	1	0	1	13
F2	<ul> <li>UNC Wilmington 34</li> </ul>	3-11	.273	3-9	.333	1-2 .500	2-3	5	4	6	0	0	1	10
F6	Hofstra 34	2-5	.400	0-3	.000	3-4 .750	0-4	4	3	6	1	0	3	7
F9	<ul> <li>at Northeastern 34</li> </ul>	2-8	.250	1-6	.167	2-2 1.000	2-1	3	3	3	3	0	3	7
F13	<ul> <li>at UNCW 33</li> </ul>	1-10	.100	0-6	.000	5-5 1.000	2-5	7	1	6	0	0	2	7
F16	<ul> <li>at Towson 34</li> </ul>	4-7	.571	3-5	.600	2-2 1.000	2-4	6	2	2	1	0	3	13
F20	Drexel 30	2-4	.500	1-2	.500	7-8 .875	2-3	5	0	1	3	0	6	12
F23	<ul> <li>Loyola (Chicago)31</li> </ul>	0-10	.000	0-7	.000	7-8 .875	2-4	6	4	6	2	0	0	7
F27	<ul> <li>at George Mason 35</li> </ul>	7-14	.500	5-9	.556	0-0 .000	2-4	6	3	5	1	0	1	19
N/1	VCU													

M1 VCU • Games started

		ILLIN S	ΓΑΤΙSΤΙΟ	22												
Season G-C	GS Mi	in-Avg	FG-A	Pct	3FG-A	Pct	FT-A	Pct	OR-DR	Reb-Avg	PF-FO	Α	то	Blk	St	Pts-Avg
2006-07 26-	24 78	86-30.2	60-186	.323	42-141	.298	49-73	.671	22-69	91-3.5	64-0	69	48	0	24	211-8.1
2007-08 28-	27 95	59-34.2	79-232	.341	50-151	.331	100-117	.855	35-101	136-4.9	62-0	103	52	1	50	308-11.0
Career 54-	51 174	45-32.3	139-418	.333	92-292	.315	149-190	.784	57-170	227-4.2	126-0	172	100	1	74	519-9.6

#### SCHNEIDER'S CAA STATISTICS

SS Min-A	vg FG-A	Pct	3FG-A	Pct	FT-A	Pct	OR-DR	Reb-Avg	PF-FO	Α	то	Blk	St	Pts-Avg
15 521-3	).6 41-126	.325	27-96	.281	30-45	.667	17-46	63-3.7	41-0	42	27	0	12	139-8.2
17 592-3-	48-133	.361	28-88	.318	57-68	.838	17-62	79-4.6	38-0	57	24	0	32	181-10.6
32 1113-3	2.7 89-259	.344	55-184	.299	87-113	.770	34-108	142-4.2	79-0	99	51	0	44	320-9.4
1	15 521-30 17 592-34	15 521-30.6 41-126 17 592-34.8 48-133	15         521-30.6         41-126         .325           17         592-34.8         48-133         .361	15 521-30.6 41-126 .325 27-96 17 592-34.8 48-133 .361 28-88	15 521-30.6 41-126 .325 27-96 .281 17 592-34.8 48-133 .361 28-88 .318	15 521-30.6 41-126 .325 27-96 .281 30-45 17 592-34.8 48-133 .361 28-88 .318 57-68	15         521-30.6         41-126         .325         27-96         .281         30-45         .667           17         592-34.8         48-133         .361         28-88         .318         57-68         .838	15         521-30.6         41-126         .325         27-96         .281         30-45         .667         17-46           17         592-34.8         48-133         .361         28-88         .318         57-68         .838         17-62	15 521-30.6 41-126 .325 27-96 .281 30-45 .667 17-46 63-3.7 17 592-34.8 48-133 .361 28-88 .318 57-68 .838 17-62 79-4.6	15         521-30.6         41-126         .325         27-96         .281         30-45         .667         17-46         63-3.7         41-0           17         592-34.8         48-133         .361         28-88         .318         57-68         .838         17-62         79-4.6         38-0	15         521-30.6         41-126         .325         27-96         .281         30-45         .667         17-46         63-3.7         41-0         42           17         592-34.8         48-133         .361         28-88         .318         57-68         .838         17-62         79-4.6         38-0         57	15         521-30.6         41-126         .325         27-96         .281         30-45         .667         17-46         63-3.7         41-0         42         27           17         592-34.8         48-133         .361         28-88         .318         57-68         .838         17-62         79-4.6         38-0         57         24	15 521-30.6 41-126 .325 27-96 .281 30-45 .667 17-46 63-3.7 41-0 42 27 0 17 592-34.8 48-133 .361 28-88 .318 57-68 .838 17-62 79-4.6 38-0 57 24 0	15         521-30.6         41-126         .325         27-96         .281         30-45         .667         17-46         63-3.7         41-0         42         27         0         12           17         592-34.8         48-133         .361         28-88         .318         57-68         .838         17-62         79-4.6         38-0         57         24         0         32

#### **SINGLE-GAME HIGHS**

#### POINTS Season 24 at Old Dominion (1/5/08) Career 24 at Old Dominion (1/5/08)

FIELD GOALS	
Season	7 at George Mason (2/27/08)
Career	7 at George Mason (2/27/08)

#### FIELD GOAL ATTEMPTS

S

C

eason	14 at George Mason (2/27/08)
areer	14 at George Mason (2/27/08)
	14 at Kansas State (11/11/06)

#### **3-POINT FIELD GOALS**

Season	5 at George Mason (2/27/08)
Career	5 at George Mason (2/27/08)

#### **3-POINT FIELD GOAL ATTEMPTS** S

Season	9, three times, most recently
	at George Mason (2/27/08)
Career	9, four times, most recently
	at George Mason (2/27/08)

#### **FREE THROWS**

10 at Old Dominion (1/5/08) Season Career 10 at Old Dominion (1/5/08)

#### FREE THROW ATTEMPTS

12 at Old Dominion (1/5/08) Season 12 at Old Dominion (1/5/08) Career

#### REBOUNDS

7, three time, most recently Season at UNCW (2/13/08) Career 9 at Kansas State (11/11/06)

Assists Season 7 at Richmond (11/28/07) Career 7 at Richmond (11/28/07) 7 at Kansas State (11/11/06)

**S**TEALS 6 vs. Drexel (2/20/08) Season 6 vs. Drexel (2/20/08)

Career

#### **BLOCKED SHOTS**

Season 1 vs. Loyola (Chicago) (2/23/08) Career 1 vs. Loyola (Chicago) (2/23/08)

#### MINUTES Season Career

39 at Drexel (1/23/08) 39 at Drexel (1/23/08)



#### **SINGLE-GAME HIGHS**

#### POINTS

Season 15 vs. UNC Wilmington (2/2/08) Career 15 vs. UNC Wilmington (2/2/08)

FIELD GOALS

Season 4 vs. UNC Wilmington (2/2/08) Career 4 vs. UNC Wilmington (2/2/08)

#### FIELD GOAL ATTEMPTS

Season 6 vs. UNC Wilmington (2/2/08) Career 6 vs. UNC Wilmington (2/2/08)

#### 3-POINT FIELD GOALS

Season 3 vs. UNC Wilmington (2/2/08) Career 3 vs. UNC Wilmington (2/2/08)

#### **3-POINT FIELD GOAL ATTEMPTS**

Season 5 vs. UNC Wilmington (2/2/08) Career 5 vs. UNC Wilmington (2/2/08)

#### **FREE THROWS**

Season 4 vs. UNC Wilmington (2/2/08) Career 4 vs. UNC Wilmington (2/2/08)

#### FREE THROW ATTEMPTS

Season 6 vs. UNC Wilmington (2/2/08) Career 6 vs. UNC Wilmington (2/2/08)

#### REBOUNDS

LEDOUNDO	
Season	3 vs. Drexel (2/20/08)
	3 at Richmond (11/28/07)
Career	3 vs. Drexel (2/20/08)
	3 at Richmond (11/28/07)

Fr G - 6-3 - 180 - Myrtle, Miss./West Union	
• Topped the Tribe bench in scoring with 11 points, including a 3-of-4 effort from 3-point	
range against Loyola-Chicago (2/23/08)	
Newsell OAA Dealthe Afthe March an Ealth A	

Named CAA Rookie of the Week on Feb. 4

• Led the Tribe in scoring with 15 points on 3-of-5 from 3-point range in the victory over UNCW (2/2/08)

• Topped all scorers with 10 points in the opening half against UNCW, including scoring each of the last five points of the half to cut a seven-point deficit to two

- Scored six points on a pair of 3-pointers in the win at James Madison (1/30/08)
- Dished out a career-high two assists in the victory at Old Dominion (1/5/08)

• Scored five points while also blocking his first career shot and tallying his first career steal against Montreat (12/22/07)

- Dished out his first career assist at North Florida (12/7/07)
- Pulled down a career-high three rebounds at Richmond (11/28/07)

• Knocked down his first career 3-pointer to give W&M a 36-33 lead in the first half against Houston Baptist (11/25/07)

**VS. VCU** 

MARCH 1, 2008 | WILLIAMSBURG, VA. | 7:00 PN

• Scored his first collegiate points knocking down a pair of free throws, while playing a 11 minutes off the bench at Wagner (11/20/07)

• Came off the bench for the first action of his W&M career against N.C. State (11/15/07) and pulled down a rebound

- · Earned second-team all-state honors in Mississippi as a senior
- · Finished his high school career with 2,969 career points
- As a senior at West Union, averaged a triple-double with 32.7 points, 12 rebounds and 11.1 assists per game to go along with four steals per contest
- Had ning games of ever 40 points in two speaces at West Union

 Had nine games of over 40 points in two seasons at West Union, including a career-high 50 points against South Pontotoc on Dec. 15, 2006

- Garnered District 2-A Player of the Year honors as a senior
- · Set the North Mississippi All-Star Game scoring record with 38 points

Assists					SEXT	ON'S	2007-	08 G4	ME-B	Y-GA	ME S	ΓΑΤΙ	STIC	s				
Season	2 at Towson (2/16/08)	Date	Орр	Min	FG-A	Pct	3FG-A	Pct	FT-A	Pct	O-D	Tot	PF	A	то	в	s	Pts
	2 at Old Dominion (1/5/08)	N10	at Georgetown						DNP									
Career	2 at Towson (2/16/08)	N15 N20	at N.C. State at Wagner	4 11	0-0 0-1	.000. 000.	0-0 0-1	.000 .000		.000. 000.1	0-1 0-0	1	0	0 0	0	0 0	0 0	0
Garoor	· · · · · · · · · · · · · · · · · · ·	N25	Houston Baptist		1-2	.500	1-2	.500		.000	0-0	0	Ő	ŏ	1	ŏ	ő	3
	2 at Old Dominion (1/5/08)	N28	at Richmond	7	0-0	.000	0-0	.000	0-0	.000	0-3	3	ĭ	ŏ	2	ŏ	Ő	õ
		D5	at VCU						DNP									
STEALS		D7 D20	at North Florida VMI	10	0-1	.000	0-1	.000	1-5 DNP	.200	1-1	2	3	1	0	0	0	1
Season	1. four times, most recent	D20	Montreat	8	1-1	1.000	1-1	1.000		000.1	0-2	2	1	0	0	1	1	5
	at George Mason (2/27/08)	D29	at Hampton	10	0-1	.000	0-1	.000	0-0	.000	0-1	1	1	õ	Ĩ	Ó	Ó	ō
~	<b>U</b> ( )	D31	Fairfield	9	1-3	.333	1-2	.500	0-0	.000	0-1	1	2	0	0	0	0	3
Career	1, four times, most recent	J2	Delaware	10	0-3	.000	0-1	.000	0-0	.000	0-1	1	0	0	0	0 0	0	0
	at George Mason (2/27/08)	J5 J9	at Old Dominion James Madison	9 10	0-0 0-2	.000. 000.	0-0 0-1	.000 .000	0-0 0-0	.000 .000	0-0 0-0	0	0	2	0	0	0	0
	<b>č</b>	J12	at Georgia State		1-3	.333	0-2	.000	0-0	.000	1-0	1	1	õ	ŏ	1	1	2
D	Pueze	J16	Northeastern	8	1-2	.500		1.000	0-0	.000	0-1	1	Ó	õ	õ	Ó	Ó	3
BLOCKED		J19	Towson	13	1-2	.500	1-2	.500	0-0	.000	0-0	0	1	0	0	0	0	3
Season	1, three times, most recent	J23	at Drexel	11	1-1	1.000		1.000	0-0	.000	0-1	1	2	0	2	0	0	3
	vs. Hofstra (2/6/08)	J26 J30	Old Dominion at James Madis	11 on 10	1-2 2-2	.500 1.000	1-2 2-2	.500 1.000	0-0 0-1	.000 .000	1-0 0-1	1	2	0	1	0 0	0 0	3 6
Career	1. three times, most recent	F2	UNC Wilmingtor		4-6	.667	3-5	.600	4-6	.667	0-1	1	1	1	0	0	0	15
Career	,	F6	Hofstra	16	2-4	.500	2-3	.667	0-0	.000	0-1	1	2	ò	ŏ	1	1	6
	vs. Hofstra (2/6/08)	F9	at Northeastern	16	0-3	.000	0-2	.000	0-0	.000	0-2	2	1	0	0	0	0	0
		F13	at UNCW	10	1-1	1.000	1-1	1.000	0-0	.000	0-0	0	1	1	0	0	0	3
MINUTES		F16 F20	at Towson Drexel	8 15	0-2 0-4	.000. 000.	0-2 0-2	.000 .000	0-0 0-0	.000 .000	0-1 0-3	1	1	2 0	1	0 0	0	0
_	(10) $(10)$	F20	Lovola Chicago	16	4-5	.800	3-4	.750	0-0	.000	0-3	2	5	ő	1	ő	1	11
Season	18 vs. UNC Wilmington (2/2/08)	F27	at George Maso		0-1	.000	0-1	.000	0-0	.000	0-2	2	3	ŏ	ò	ŏ	1	ö
Career 18 vs. UNC Wilmington (2/2/08)		M1	VCU															
		• Gan	nes started															

SEXTO	N'S CAI	REER STAT	гізтісз													
Season	G-GS	Min-Avg	FG-A	Pct	3FG-A	Pct	FT-A	Pct	OR-DR	Reb-Avg	PF-FO	Α	то	Blk	St	Pts-Avg
2007-08	25-0	276-11.0	21-52	.404	18-40	.450	9-17	.529	3-25	28-1.1	29-1	7	11	3	5	69-2.8
Career	25-0	276-11.0	21-52	.404	18-40	.450	9-17	.529	3-25	28-1.1	29-1	7	11	3	5	69-2.8
SEXTO	N'S CA	A STATIST	ICS													
Season	G-GS	Min-Avg	FG-A	Pct	3FG-A	Pct	FT-A	Pct	OR-DR	Reb-Avg	PF-FO	Α	то	Blk	St	Pts-Avg
2007-08	16-0	195-12.2	14-38	.368	12-28	.429	4-7	.571	2-14	16-1.0	16-0	6	5	2	3	44-2.8
Career	16-0	195-12.2	14-38	.368	12-28	.429	4-7	.571	2-14	16-1.0	16-0	6	5	2	3	44-2.8



P

00:2

WILLIAMSBURG, VA.

# 2007-08 W&M MEN'S BASKETBALL GAMES NOTES

## Jr. - F - 6-5 - 250 - Greenville, S.C./Oak Hill Academy (Va.)

- Had surgery and will missed the remainder of the 2007-08 season
- Led the Tribe bench in scoring and rebounding with five points and three boards against No. 5 Georgetown (11/10/07)
- Tribe's leading scorer in the exhibition win over St. Andrews, earning the start and scoring
- 15 points on 6-of-7 shooting and pulling down a team-high six rebounds
- Was a pefrect 2-of-2 from 3-point range against the Knights
- Scored seven or more points off the Tribe bench in 11 games last season
- Led the Tribe bench in scoring on 12 occasions and was the leading scorer off the bench averaging 5.5 points per game
- Despite only starting four games, has led the Tribe in rebounding on a team-high eight different occasions
- Scored nine points and pulled down a team-high six rebounds at Drexel (2/21/07)

• Pulled down five rebounds and notched a career-high three blocked shots against Drexel (2/14/07)

• Hit his second 3-pointer of the season at Hofstra on his way to eight points and a teamhigh six rebounds

• Turned a career effort at Delaware (1/13/07) with 16 points on 5-of-9 from the field and 6-of-6 from the free throw line, including a team-high nine rebounds

• Scored 12 points and pulled down a team high five rebounds in 23 minutes vs. VCU (1/10/07)

• Connected on first career 3-pointer at Georgia State (1/8/07)

• Came off the bench and scored 11 points on 4-of-5 shooting from the field to go along with four rebounds in the Tribe's win at George Mason (1/3/07)

• Played for national power Oak Hill Academy in 2004-05, which ended the season ranked No. 1 in the nation in the USA Today Super 25 Boys' Basketball Rankings and finished the season with a record of 34-2

	Career	-	-	_						Y-GA							-	
4	Career	Pts 5	<b>S</b>	B	<b>TO</b>	<b>A</b> 0	<b>PF</b> 3	Tot 3	О-D 1-2	Pct .000	FT-A 0-0	Pct .250	3FG-A 1-4	Pct .333	FG-A 2-6	Min 17	<b>Opp</b> at Georgetown	<b>ate</b>
		5	0			0	3	3	1-2	.000	DNP	.200	1-4	.555	2-0	17	at N.C. State	N15
	<b>S</b> TEALS	2	1	0	0	0	0	2	1-1	.000	0-0	.000	0-0	.333	1-3	5	at Wagner	120
	Season	-	-	-	-	-	-	-			DNP					-	Houston Baptist	125
1		10	0	1	0	0	3	4	4-0	.400	2-5	.000	0-0	.400	4-10	16	at Richmond	8
	Career	1	0	0	0	1	3 0	2	1-1	.500	1-2	.000	0-0	.000	0-3	10	<ul> <li>at VCU</li> </ul>	5
											DNP						at North Florida	7
											DNP						VMI	20
											DNP						Montreat	22
о Ѕнот	BLOCKED										DNP						at Hampton	29 31
											DNP DNP						Fairfield Delaware	51
	Season										DNP						at Old Dominion	
											DNP						James Madison	
	Career										DNP						at Georgia State	2
	Career										DNP						Northeastern	6
											DNP						Towson	19
											DNP						at Drexel	23
											DNP						Old Dominion	126
۱. · · ·	MINUTES										DNP						at James Madiso	30
	Season										DNP						UNC Wilmington	-2
	Career										DNP						Hofstra	6
	Caleel										DNP						at Northeastern	F9
											DNP DNP						at UNCW at Towson	=13 =16
											DNP						Drexel	- 16
											DNP					<b>`</b>	Loyola (Chicago)	F20 F23
											DNP						at George Mason	=27
											DINI						VCU	<u>л</u> 1
																	nes started	

#### SMITH'S CAREER STATISTICS

Season	G-GS	Min-Avg	FG-A	Pct	3FG-A	Pct	FT-A	Pct	OR-DR	Reb-Avg	PF-FO	Α	то	Blk	St	Pts-Avg
2005-06	27-3	252-9.3	23-51	.451	0-1	.000	23-35	.657	16-40	56-2.1	25-1	4	21	6	5	69-2.6
2006-07	30-4	442-14.7	61-116	.526	2-9	.222	41-59	.695	48-59	107-3.6	65-1	12	36	8	7	165-5.5
2007-08	4-1	48-12.0	7-22	.318	1-4	.250	3-7	.429	7-4	11-2.8	5-0	1	1	2	1	18-4.5
Career	61-8	742-12.2	91-189	.481	3-14	.214	67-101	.663	71-103	174-2.9	95-2	17	58	16	13	252-4.1

#### SMITH'S CAA STATISTICS

Season	G-GS	Min-Avg	FG-A	Pct	3FG-A	Pct	FT-A	Pct	OR-DR	Reb-Avg	PF-FO	Α	то	Blk	St	Pts-Avg
2005-06	17-1	160-9.4	14-29	.483	0-1	.000	13-20	.650	10-27	37-2.2	17-1	2	11	2	3	41-2.4
2006-07	18-2	260-14.4	33-63	.524	2-7	.286	29-37	.784	35-34	69-3.8	35-0	9	22	3	3	97-5.4
2007-08	1-1	10-10.0	0-3	.000	0-0	.000	1-2	.500	1-1	2-2.0	0-0	1	0	0	0	1-1.0
Career	36-4	430-11.9	47-95	.495	2-8	.250	43-59	.729	46-62	108-3.0	52-1	12	33	5	6	139-3.9



POINTS

Connor

## SINGLE-GAME HIGHS

10 at Richmond (11/28/07)

Season Career	10 at Richmond (11/28/07) 16 at Delaware (1/13/07)
FIELD GOALS Season Career	4 at Richmond (11/28/07) 5 at Delaware (1/13/07)
FIELD GOAL / Season Career	Аттемеття 10 at Richmond (11/28/07) 10 at Richmond (11/28/07)
<b>3-Point Fiel</b> Season Career	D GOALS 1 at Georgetown (11/10/07) 1, three times, most recently: at Georgetown (11/10/07)
<b>3-P</b> OINT FIEL Season Career	D GOAL ATTEMPTS 4 at Georgetown (11/10/07) 4 at Georgetown (11/10/07)
Free Throws Season Career	s 2 at Richmond (11/28/07) 6 at Delaware (1/13/07)
Free Throw Season Career	ATTEMPTS 5 at Richmond (11/28/07) 6, four times, most recently vs. Georgia State (3/2/07)
<b>Rebounds</b> Season Career	4 at Richmond (11/28/07) 9 at Delaware (1/13/07)
Assists Season Career	1 at VCU (12/5/07) 2 vs. Old Dominion (2/24/07)
STEALS Season Career	1 at Wagner (11/20/07) 2 at Navy (11/28/06) 2 at Towson (12/3/05)
<b>В</b> ьоскер <b>S</b> не Season Career	1 at Richmond (11/28/07) 1 at Georgetown (11/10/07) 3, two times, most recently vs. Drexel (2/14/07)
<b>M</b> INUTES Season Career	17 at Georgetown (11/10/07) 24 at Delaware (1/13/07)

51

NILS-PAULSKARA

VS. VCU | MARCH 1, 2008 | WILLIAMSBURG, VA. | 7:00 PM

21

#### **SINGLE-GAME HIGHS**

Dawas				G - 6	3_1_1							ion (			sf Eli	to Ci	nort
<b>Р</b> оімтs Season	1 vs. Montreat (12/22/07)			u-u	J-1-1	199 - 1	nuia	<b>э, п</b> и	IWa	y/ NUI	weyi	iali u	JUIIC	;yc u	JI EII	IC 9	port
Career FIELD GOALS Season Career	1 vs. Montreat (12/22/07)	• Pu • So (12)	ade his CAA de ulled down his cored his first c /22/07)	first ca ollegiat	reer r te poi	eboun nt on a	d aga a free	ainst F throw	airfie in fiv	ld (12 e mir	2/31/0 nutes	07) of a	ctior	n aga	ainst		
Odicci			aw the first ac	tion of	his \	N&M	caree	er and	l finis	hed v	with a	an a	ssis	t at	Nor	th Fl	orida
FIELD GOAL AT Season Career 3-POINT FIELD Season Career	1 vs. Montreat (12/22/07) 1 vs. Montreat (12/22/07)	• Pl • A • Pl • W in 2	/7/07) layed in the Tril three-year co-c layed for BÆru /on back-to-bac 2005 and 2006 elected as the l	captain ms Ver ck Norv	at the rk in tl vegia	e Norv he Noi n Nati	vegia rwegi onal 、	n Coll an Ju	ege c nior N	of Elite Natior	e Spo nal Te	ort am I	Leag	gue			
<b>3-POINT FIELD</b> Season Career	GOAL ATTEMPTS	• W 3B • Av	/on the Norwe	gian 2r nts per	nd div game	vision e in the	men's e Nor	wegia	ın Elit	e Lea	ague	(BLN	۱0)				
Free Throws Season Career	1 vs. Montreat (12/22/07) 1 vs. Montreat (12/22/07)		member of the ional teams	Norwe	egian	Senio	r Nati	ional <sup>-</sup>	Team	and	has p	olaye	ed oi	n nui	mero	ous :	youth
Free Throw A Season Career	ттемртs 2 vs. Montreat (12/22/07) 2 vs. Montreat (12/22/07)																
<b>Rевоимо</b> Season Career	1 vs. Fairfield (12/31/07) 1 vs. Fairfield (12/31/07)																
Assists Season Career	1 at North Florida (12/7/07) 1 at North Florida (12/7/07)																
STEALS		Dete	Onn Mi			2007-0								то	в	s	Pts
Season Career BLOCKED SHOT	s	N10 N15 N20 N25 N28	Opp Min at Georgetown at N.C. State at Wagner Houston Baptist at Richmond	n FG-A	Pct	эгс-а	PCI	FT-A DNP DNP DNP DNP DNP	Pct	U-D	Tot	PF	A	то	в	3	PIS
Season Career		D5 D7		2 0-0	.000	0-0	.000	DNP 0-0	.000	0-0	0	1	1	0	0	0	0
		D20 D22 D29	VMI Montreat at Hampton	5 0-1	.000	0-0	.000	DNP 1-2 DNP	.500	0-0	0	0	0	0	0	0	1
Minutes Season Career	5 vs. Montreat (12/22/07) 5 vs. Montreat (12/22/07)	D31 J2 J5 J9 J12 J16 J19		2 0-0	.000	0-0	.000	0-0 DNP DNP DNP DNP DNP DNP	.000	0-1	1	0	0	0	0	0	0
		J23 J26 J30 F2 F6 F9 F13 F16 F20 F23 F27 M1	at Drexel Old Dominion at James Madison UNC Wilmington	1 0-0	.000	0-0	.000	DNP DNP DNP DNP DNP DNP DNP DNP DNP DNP	.000	0	0	0	0	0	0	0	0
																	- 1

SKARA	S CAR	EER STATI	STICS													
Season	G-GS	Min-Avg	FG-A	Pct	3FG-A	Pct	FT-A	Pct	OR-DR	Reb-Avg	PF-FO	Α	то	Blk	St	Pts-Avg
2007-08	4-0	9-2.3	0-1	.000	0-0	.000	1-2	.500	0-1	1-0.3	0-0	1	1	0	0	1-0.3
Career	4-0	9-2.3	0-1	.000	0-0	.000	1-2	.500	0-1	1-0.3	0-0	1	1	0	0	1-0.3
SKARA	'S CAA	STATISTI	CS													
Season	G-GS	Min-Avg	FG-A	Pct	3FG-A	Pct	FT-A	Pct	OR-DR	Reb-Avg	PF-FO	Α	то	Blk	St	Pts-Avg
2007-08	1-0	0-0.0	0-0	.000	0-0	.000	0-0	.000	0-0	0-0.0	0-0	0	0	0	0	0-0.0
Career	1-0	0-0.0	0-0	.000	0-0	.000	0-0	.000	0-0	0-0.0	0-0	0	0	0	0	0-0.0



## Sr. - G - 6-2 - 190 - Overland Park, Kan./St. Thomas Aquinas



#### Scored his 1,000th career point at George Mason, becoming the 30th W&M player accomplish the feat

- Only seven 3-pointers away from tying the school-record mark for career trevs made
- Leads W&M in scoring over the last 18 games at 11.4 points per game
- · Connected on three or more 3-pointers on 12 occasions this season and has led the Tribe in scoring a team-best eight times
- His 69 3-pointers this season rank as the second-most in school history
- · Scored a season-high 22 points on 5-of-7 shooting from 3-point range in the win over Hofstra (2/6/08), while also leading W&M in rebounds with five
- Torched JMU (1/30/08) again with a game-high 19 points on 5-of-6 from 3-point range • Knocked down a career-best six 3-pointers at Drexel (1/23/08), which tied for the seventh best total in school history
- · Became only the sixth W&M player to connect on six or more treys in a game
- · Led W&M to a comeback victory with 11 points, including eight in the second half at Georgia State (1/12/08)
- · More important than his points was the defensive effort he put on GSU's leading scorer Leonard Mendez in the final 15 minutes, limiting him to just two points when W&M switch from zone to a man-to-man defense
- Led W&M with a season and game-high 18 points, hitting on 3-of-4 from 3-point range and a career-best 5-of-6 from the free throw line in a comeback win over JMU (1/9/08)
- Equaled his career high with 25 points on 9-of-14 shooting at UNCW (2/10/07), including 18 second-half points
- Led W&M in scoring with a season-high 21 points on 8-of-11 shooting, including 5-of-6 from 3-point range against James Madison (1/31/07)
- · Has knocked down four or more 3-pointers on 16 occasions during his career
- Scored career-high 25 points, shooting 10-of-19 from the floor and 5-of-11 from the 3-point
- line in 41 minutes in double-overtime game against George Mason (2/12/05)

Dete	Opp Min	MAN FG-A	IN'S 2 Pct	2007-0 3FG-A	8 GA Pct	ME-B	Y-GA Pct	ME ST O-D	Tot	PF		то	в	s	Pts
Date N10	• at Georgetown 29	3-11	.273	2-9	.222	0-0	.000	2-5	7	1	<b>A</b> 2	<b>TO</b>	<b>B</b> 0	3	8
N15	• at N.C. State 32	2-9	.273	2-9 1-5	.222	1-2	.500	2-3	5	2	2	1	0	ò	6
N20	• at Wagner 30	5-10	.500	3-7	429	1-2	.500	0-3	3	5	3	4	ő	2	14
N25	Houston Baptist 31	3-6	.500	2-4	.500	0-0	.000	1-2	3	1	2	1	Ő	2	8
N28	• at Richmond 30	4-7	.500	2-4 4-6	.667	1-2	.500	0-2	2	1	3	2	Ő	0	13
D5	• at VCU 30	1-5	.2000	0-4	.000	0-0	.000	0-2	1	Ó	2	4	ő	0	2
D7	• at North Florida 29	4-12	.2000	3-7	.429	1-2	.500	0-2	2	2	1	1	Ő	2	12
D20	• VMI 32	3-4	.750	2-3	.667	0-0	.000	0-6	6	1	1	7	1	1	8
D20	Montreat 19	2-5	.400	1-3	.333	0-0	.000	1-2	3	2	3	1	ò	1	5
D29	• at Hampton 22	0-7	.000	0-5	.000	0-0	.000	0-0	õ	2	õ	2	ŏ	4	ŏ
D31	• Fairfield 31	4-8	.500	4-8	.500	0-0	.000	0-5	5	1	2	0	0	0	12
J2	Delaware 30	5-10	.500	2-5	.400	0-0	.000	0-1	1	ò	2	2	ŏ	1	12
J5	• at Old Dominion 30	2-5	.400	2-3	.667	1-2	.500	1-7	8	2	2	1	ŏ	1	7
J9	James Madison 34	5-7	.714	3-4	.750	5-6	.833	0-2	2	2	2	4	ŏ	1	18
J12	at Georgia State 30	4-10	.400	3-8	.375	0-1	.000	0-1	1	2	3	2	ŏ	2	11
J16	Northeastern 36	2-7	.286	2-6	.333	0-0	.000	0-4	4	2	4	2	õ	ō	6
J19	Towson 30	3-8	.375	2-6	.333		1.000	2-1	3	2	2	ō	Õ	1	10
J23	• at Drexel 38	6-10	.600	6-9	.667	0-0	.000	0-2	2	2	2	7	õ	1	18
J26	Old Dominion 25	1-9	.111	1-7	.143	0-0	.000	1-1	2	2 2	3	1	Ō	1	3
J30	at James Madison 30	5-8	.625	5-6	.833	4-6	.667	1-2	3	4	3	1	ō	1	19
F2	<ul> <li>UNC Wilmington 31</li> </ul>	4-12	.333	3-7	.429	0-0	.000	0-1	1	Ó	2	2	Ō	0	11
F6	Hofstra 28	8-13	.615	5-7	.714	1-2	.500	0-5	5	0	3	0	1	2	22
F9	<ul> <li>at Northeastern 30</li> </ul>	3-12	.250	2-6	.333	4-5	.800	0-1	1	4	2	1	0	0	12
F13	at UNCW 33	3-10	.300	3-10	.300		1.000	0-2	2	5	1	2	Ō	1	11
F16	at Towson 36	2-11	.182	2-7	.286	0-0	.000	0-4	4	1	1	1	Ō	0	6
F20	Drexel 35	4-9	.444	3-5	.600	2-2	1.000	1-4	5	1	2	2	0	2	13
F23	<ul> <li>Loyola (Chicago)31</li> </ul>	3-11	.273	2-9	.222	0-0	.000	0-1	1	3	5	2	Ō	0	8
F27 M1	• at George Mason 35 VCU	3-13	.231	1-10	.100	0-0	.000	0-5	5	1	0	0	0	2	7

### POINTS

Season	22 vs. Hofstra (2/6/08)
Career	25 at UNC Wilmington (2/10/07)
	25 vs. George Mason (2/12/05)

**SINGLE-GAME HIGHS** 

#### FIELD GOALS

8 vs. Hofstra (2/6/08) Season 10 vs. George Mason (2/12/05) Career

#### FIELD GOAL ATTEMPTS

Season	13 at George Mason (2/27/08
	13 vs. Hofstra (2/6/08
Career	19 vs. George Mason (2/12/05

#### 3-POINT FIELD GOALS S

Season	6 at Drexel (1/23/08)
Career	6 at Drexel (1/23/08)

#### 3-POINT FIELD GOAL ATTEMPTS

Season 10 at George Mason (2/27/08) 10 at UNCW (2/13/08) 11 vs. UNC Wilmington (2/3/07) Career 11 vs. George Mason (2/12/05)

#### **FREE THROWS**

**S**TEALS

Season

Career

MINUTES

5 vs. James Madison (1/9/08) Season Career 5 vs. James Madison (1/9/08)

#### FREE THROW ATTEMPTS

Season	6 at James Madison (1/30/08)
	6 vs. James Madison (1/9/08)
Career	6, three times, most recently
	at James Madison (1/30/08)

## REBOUNDS

8 at Old Dominion (1/5/08) Season Career 9 vs. North Florida (12/8/06)

#### Assists 5 vs. Loyola-Chicago (2/23/08) Season 6 vs. Towson (1/26/05) Career

4 at Hampton (12/29/07) 5 vs. Maine (11/18/05) 5 vs. Longwood (12/1/04)

#### **BLOCKED SHOTS** Season

1 vs. Hofstra (2/6/08) 1 vs. VMI (12/20/07) 1, seven times, most recently Career vs. Hofstra (2/6/08)

Season 38 at Drexel (1/23/08) Career 41 vs. George Mason (2/12/05)

MANN'	S CARE	ER STATI	STICS													
Season	G-GS	Min-Avg	FG-A	Pct	3FG-A	Pct	FT-A	Pct	OR-DR	Reb-Avg	PF-FO	Α	то	Blk	St	Pts-Avg
2004-05	29-18	696-24.0	82-226	.363	37-121	.306	25-36	.694	10-58	68-2.3	37-0	76	67	3	25	226-7.8
2005-06	28-7	611-21.8	72-196	.367	51-124	.411	23-30	.767	7-56	63-2.3	46-0	46	31	0	21	218-7.8
2006-07	30-27	833-27.8	97-251	.386	54-167	.323	26-33	.788	12-89	101-3.4	49-2	63	45	2	20	274-9.1
2007-08	28-27	853-30.5	94-249	.378	69-176	.392	25-36	.694	12-75	87-3.1	51-2	60	52	2	29	282-10.1
Career	115-79	2993-26.0	345-922	.374	211-588	.359	99-135	.733	41-278	319-2.8	183-4	245	195	7	95	1000-8.7

#### MANN'S CAA STATISTICS

Season	G-GS	Min-Avg	FG-A	Pct	3FG-A	Pct	FT-A	Pct	OR-DR	Reb-Avg	PF-FO	Α	то	Blk	St	Pts-Avg
2004-05	18-11	460-25.6	54-150	.360	21-77	.273	16-22	.727	7-36	43-2.4	25-0	47	33	2	13	145-8.1
2005-06	18-3	365-20.3	45-124	.363	34-81	.420	16-22	.727	4-29	33-1.8	26-0	26	18	0	8	140-7.8
2006-07	18-16	511-28.4	63-155	.406	40-110	.364	15-19	.789	5-49	54-3.0	27-1	37	28	1	13	181-10.1
2007-08	17-17	537-31.6	61-159	.384	45-110	.409	21-28	.750	6-44	50-2.9	30-1	36	32	1	16	188-11.1
Career	71-47	1873-26.4	223-588	.379	140-378	.370	68-91	.747	22-158	180-2.5	108-2	146	111	4	50	654-9.2



P

7:00

WILLIAMSBURG.

SIN	GLE-GAME HIGHS
Points Season Career	26 vs. Old Dominion (1/26/08) 26 vs. Old Dominion (1/26/08)
<b>F</b> IELD <b>G</b> OAI Season Career	.s 9 vs. Old Dominion (1/26/08) 9 vs. Old Dominion (1/26/08)
<b>F</b> IELD <b>G</b> OAI Season Career	<b>Аттемртs</b> 16 vs. Old Dominion (1/26/08) 16 vs. Old Dominion (1/26/08)
<b>3-Роілт Fi</b> Season Career	ELD <b>G</b> OALS 5 vs. Old Dominion (1/26/08) 5 vs. Old Dominion (1/26/08)
Season	ELD GOAL ATTEMPTS 10 vs. UNC Wilmington (2/2/08) 10 vs. Old Dominion (1/26/08) 10 vs. UNC Wilmington (2/2/08) 10 vs. Old Dominion (1/26/08)
Free Tнro Season Career 9	ws 7 vs. Drexel (2/20/08) vs. Jacksonville State (12/1/06)
Season Career	w <b>А</b> ттемртs 9 vs. Drexel (2/20/08) 12 vs. Hampton (12/28/06) vs. Jacksonville State (12/1/06)
<b>R</b> евоимов Season Career	9 vs. Towson (1/19/08) 9 vs. Towson (1/19/08) 9 at UMBC (12/17/05)
Assists Season Career	7 vs. Hofstra (2/6/08) 7 at Wagner (11/20/07) 7 vs. Hofstra (2/6/08) 7 at Wagner (11/20/07)
<b>S</b> TEALS Season Career	5 vs. Hofstra (2/6/08) 5 vs. Hofstra (2/6/08)
<b>В</b> LOCKED <b>S</b> Season Career	HOTS 1 vs. Fairfield (12/31/07) 1 vs. VMI (12/20/07) 2, five times, most recently vs. Georgia State (3/2/07)
<b>М</b> імитеs Season Career	39 at Drexel (1/23/08) 39 at Drexel (1/23/08)

ME HIGHS	Sr G/F - 6-8 - 225 - Vilnius, Lithuania/The Miller School (Va.)
Dominion (1/26/08)	• Turned in an impressive stat line with 13 points, seven assists and five steals in the win
Dominion (1/26/08)	over Hofstra (2/6/08)
Dominion (1/26/09)	• The assists and steals totals were career highs against the Pride
Dominion (1/26/08) Dominion (1/26/08)	<ul> <li>Led the Tribe with 15 points in the victory over UNCW (2/2/08)</li> <li>Scored his 1,000th career point on a 3-pointer from the right corner with 17 seconds</li> </ul>
	remaining in the first half against James Madison (1/30/08)
Dominion (1/26/08)	• Named CAA Player of the Week after averaging 23 points on 55.2 percent (16-of-29) from
Dominion (1/26/08)	the field and 56.3 percent (9-of-16) from 3-point range against Drexel and ODU • Scored a career-high 26 points against ODU, while knocking down a career-best five
	3-point field goals
Dominion (1/26/08) Dominion (1/26/08)	Scored the College's first six points of overtime with a pair of 3-pointers against Drexel     so big ways to a team heat 20 pointer
Jonninion (1/20/08)	on his way to a team-best 20 points <ul> <li>Led W&amp;M with 17 points and a career-high tying nine rebound against Towson</li> </ul>
емртя Vilmington (2/2/08)	(1/19/08)
Dominion (1/26/08)	• Ranks ninth among active CAA players and 24th W&M history in career points with
Vilmington (2/2/08) Dominion (1/26/08)	1,063 <ul> <li>Led W&amp;M with 19 points including a 6-of-7 effort from the free throw line to go along with</li> </ul>
5011111011 (1/20/00)	five assists against Houston Baptist (11/25/07)
s. Drexel (2/20/08)	Dished out a career-high seven assists at Wagner (11/20/07)     Secred 16 points all in the first half to lead the Tribe in secring against the No. 5 House
ille State (12/1/06)	• Scored 16 points, all in the first half, to lead the Tribe in scoring against the No. 5 Hoyas (11/10/07)
	CAA All-Academic Second Team honoree last season
s. Drexel (2/20/08)	<ul> <li>Led the Tribe to a 60-47 win over Drexel with team-highs in 17 points and eight rebounds</li> </ul>
ampton (12/28/06) ille State (12/1/06)	Scored a season-high 22 points on 8-of-17 from the field at VCU (1/29/07)
· · · · ·	Posted back-to-back 20-point games vs. Cornell (12/2/06) and Jacksonville State (12/1/06)
. Towson (1/19/08)	to earn W&M Tip-Off Classic All-Tournament team honors <ul> <li>CAA All-Rookie selection in 2004-05</li> </ul>
. Towson (1/19/08) UMBC (12/17/05)	
. OMBC (12/17/03)	KISIELIUS' 2007-08 GAME-BY-GAME STATISTICS Date Opp Min FG-A Pct 3FG-A Pct FT-A Pct O-D Tot PF A TO B S Pts
vs. Hofstra (2/6/08)	N10         • at Georgetown         34         6-14         .429         1-7         .143         3-4         .750         1-1         2         3         3         2         0         1         6           N15         • at N.C. State         29         5-15         .333         2-5         .400         0-2         .000         1-3         4         4         0         1         0         0         12
Wagner (11/20/07)	N20         • at Wagner         29         2-7         .286         1-4         .250         5-6         .833         1-2         3         4         7         2         0         0         10           N25         • Houston Baptist         34         5-13         .385         3-9         .333         6-7         .587         0-4         4         2         5         3         0         19           N28         • at Richmond         16         2-7         .286         0-1         .000         0-0         .000         0-4         4         2         4         0         0         4
vs. Hofstra (2/6/08) Wagner (11/20/07)	D5 • at VCU 31 5-9 .556 3-4 .750 0-4 .000 0-4 4 0 1 2 0 2 13 D7 • at North Florida 27 4-9 .444 1-3 .333 2-3 .667 0-2 2 4 2 1 0 2 11
	D20 • VMI 23 3-7 .429 0-2 .000 1-2 .500 0-3 3 4 3 3 1 0 7 D22 Montreat 18 3-7 .429 0-1 .000 0-0 .000 0-4 4 2 1 3 0 1 6
vs. Hofstra (2/6/08)	D29         at Hampton         32         6-13         .462         0-2         .000         1-3         .333         4-2         6         1         1         0         0         13           D31         • Fairfield         28         3-4         .750         2-2         1.000         2-5         .400         2-2         4         2         3         2         1         1         0         0         13           J2         • Delaware         28         1-10         .100         1-2         .500         2-4         .500         3-1         4         4         1         0         2         5
vs. Hofstra (2/6/08)	J5 • at Old Dominion 27 4-12 .333 1-2 .500 5-8 .625 1-3 4 4 2 2 0 0 14 J9 James Madison DNP
	J12 at Georgia State 25 3-7 .429 0-1 .000 4-4 1.000 0-5 5 2 1 1 0 1 10 J16 • Northeastern 27 4-14 .286 0-5 .000 0-0 .000 1-1 2 3 2 1 0 1 8
airfield (12/31/07)	J19         • Towson         30         5-13         .385         2-6         .333         5-6         9         0         2         2         0         1         17           J23         • at Drexel         39         7-13         .538         4-6         .667         2-2         1.000         1-1         2         2         3         5         0         2         20         1         17           J23         • at Drexel         39         7-13         .538         4-6         .667         2-2         1.000         1-1         2         2         3         5         0         2         20         1         17           J26         • Old Dominion         34         9-16         .563         5-10         .500         3-4         .750         0-1         1         2         3         1         0         1         26
vs. VMI (12/20/07) nes, most recently	J26         • Old Dominion         34         9-16         .563         5-10         .500         3-4         .750         0-1         1         2         3         1         0         1         26           J30         • at James Madison 25         3-8         .375         2-3         .667         1-2         .500         0-2         2         3         0         1         26           J30         • at James Madison 25         3-8         .375         2-3         .667         1-2         .500         0-2         2         3         0         1         26         .563         .510         .500         .52         2         3         .667         1-2         .500         0-2         2         3         0         1         26         .563         .510         .500         0-2         2         3         0         7         0         2         9         .512         .513         .385         .310         .300         .2-2         .5000         0-4         4         2         0         1         1         15           F2         UNC Willimington 31         5-13         .385         .310         .300         .2-2         .5000
orgia State (3/2/07)	F6 • Hofstra 33 4-9 .444 1-3 .333 4-6 .667 0-1 1 2 7 2 0 5 13
	F9       • at Northeastern       18       1-6       .167       0-1       .000       0-0       .000       0-1       1       0       1       0       0       0       2         F13       • at UNCW       29       1-7       .143       0-4       .000       0-0       .000       1-1       2       0       1       0       0       0       2         F16       • at Towson       27       2.9       .222       1-4       .250       0-0       .000       1-3       4       2       4       3       1       0       5         F20       Druvel       .24       .250       .200       .27       .270       .201       .4
at Drexel (1/23/08)	F20         • Drexel         31         2-7         .286         1-3         .333         7-9         .778         1-6         7         4         1         5         0         12           F23         • Loyola (Chicago)27         1-6         .167         0-0         .000         3-5         .600         0-2         2         2         2         1         0         0         5           F27         • at George Mason 27         3-9         .333         1-4         .250         1-2         .000         1-0         1         4         3         1         0         1         8
at Drexel (1/23/08)	M1 VCU • Games started

KISIELI	US' CA	REER STA	τιςτις													
Season	G-GS	Min-Avg	FG-A	Pct	3FG-A	Pct	FT-A	Pct	OR-DR	Reb-Avg	PF-FO	Α	то	Blk	St	Pts-Avg
2004-05	28-20	710-25.4	78-203	.384	19-63	.302	69-90	.767	22-65	87-3.1	55-3	53	60	4	14	244-8.7
2005-06	28-25	634-22.6	68-198	.343	12-60	.200	51-68	.750	30-67	97-3.5	53-2	41	64	1	14	199-7.1
2006-07	29-28	846-29.2	112-241	.465	36-89	.404	68-93	.731	36-75	111-3.8	66-1	67	69	13	18	328-11.3
2007-08	27-24	759-28.1	99-264	.375	35-104	.337	59-90	.656	22-69	91-3.4	66-0	63	56	4	25	292-10.8
Career	112-97	2949-26.3	357-906	.394	102-316	.323	247-341	.724	110-276	386-3.4	240-6	224	249	22	71	1063-9.5

KISIELI	US' CA	A STATIS	TICS													
Season	G-GS	Min-Avg	FG-A	Pct	3FG-A	Pct	FT-A	Pct	OR-DR	Reb-Avg	PF-FO	Α	то	Blk	St	Pts-Avg_
2004-05	18-14	504-28.0	57-145	.393	13-36	.361	54-69	.783	17-46	63-3.5	35-1	36	39	4	4	181-10.1
2005-06	18-15	390-21.7	40-125	.320	6-36	.167	31-40	.775	18-27	45-2.5	37-2	25	38	1	9	117-6.5
2006-07	17-17	476-28.0	60-152	.395	20-56	.357	27-37	.730	19-46	65-3.8	45-1	44	35	4	5	167-9.8
2007-08	16-15	462-28.9	59-162	.364	25-68	.368	36-53	.679	13-40	53-3.3	34-0	34	33	2	20	179-11.2
Career	69-61	1832-26.6	216-584	.370	64-196	.327	148-199	.744	67-159	226-3.3	151-4	139	145	11	38	644-9.3

29



P

VA. | 7:00

WILLIAMSBURG.

VS. VCU | MARCH 1, 2008

# 2007-08 W&M MEN'S BASKETBALL GAMES NOTES

# PETERSTEIN Jr. - F - 6-9 - 235 - Houton, Texas/Westbury Christian



## • Limited Mason's leading scorer and the CAA's leading rebounder Will Thomas to just 10 points and eight rebounds at George Mason (2/27/08)

• Nearly had a double-double with 14 points and eight rebounds against Loyola-Chicago (2/23/08)

• Helped limit Drexel's leading scorer and rebounder Frank Elegar to just nine points and five rebounds with his exceptional post defense

• Hit on a pair of 3-pointers and finished with 12 points in just 17 minutes at UNCW (2/13/08)

• Became the first W&M player to have double-digit rebounds in over two seasons with a career-high 11 at Northeastern (2/9/08)

• Scored 10 points and came up with one of the biggest plays of the game, pulling down an offensive rebound and socring on the putback to give W&M a 65-63 lead over UNCW with 1:30 left

· Had a career-high five steals against the Seahawks

• Turned in another dominating performance in the post with 15 points and five rebounds, while helping limit Towson's leading scorer Junior Hariston to just eight points

• Had a career night against Delaware (1/2/08) with a game-high 23 points on 8-of-9 shooting to go along with a career-high tying eight rebounds

• Connected on 2-of-3 from 3-point range at Wagner (11/20/07)

• Turned in an impressive all-around effort with four points, seven rebounds and two blocks, but provided solid post defense against Drexel (2/14/07)

• Had a career-high at James Madison (2/7/07) with 17 points on 7-of-10 shooting

• Scored 12 points while connecting on two 3-point field goals against Georgia State (1/27/07)

• Tallied nine points, including his first career 3-point field goal vs. Northeastern (1/6/07)

• Led the Tribe with eight rebounds in the College's victory over Richmond (12/31/06)

• Had 16 points on a perfect 4-of-4 from the field and 8-of-11 from the free throw line in an

86-68 victory over James Madison (1/28/06)

		STE		2007-0	)8 GA	ME-BY-GAN	ME ST		TIC	S				
Date	Opp Min	FG-A	Pct	3FG-A	Pct	FT-A Pct	0-D	Tot	PF	Ā	то	в	s	Pts
N10	<ul> <li>at Georgetown 25</li> </ul>	1-4	.250	0-0	.000	1-3 .333	0-1	1	4	2	2	0	0	3
N15	at N.C. State 22	3-9	.333	0-1	.000	1-2 .500	2-2	4	5	1	2	0	1	7
N20	<ul> <li>at Wagner 23</li> </ul>	2-5	.400	2-3	.667	1-3 .333	3-1	4	0	1	3	0	2	7
N25	<ul> <li>Houston Baptist 22</li> </ul>	2-5	.400	0-2	.000	0-0 .000	0-2	2	1	2	1	1	1	4
N28	<ul> <li>at Richmond 26</li> </ul>	1-4	.250	0-0	.000	0-0 .000	1-4	5	2	0	1	0	1	2
D5	at VCU 24	4-5	.800	1-1	1.000	0-0 .000	1-2	3	4	3	2	0	0	9
D7	<ul> <li>at North Florida 22</li> </ul>	4-10	.400	0-1	.000	0-0 .000	4-3	7	1	3	0	0	0	8
D20	• VMI 19	5-8	.625	0-0	.000	0-0 .000	3-1	4	5	1	2	1	0	10
D22	Montreat     16	4-5	.800	0-0	.000	0-0 .000	3-2	5	1	2	1	0	0	8
D29	<ul> <li>at Hampton 19</li> </ul>	3-3	1.000	0-0	.000	2-4 .500	2-2	4	5	0	0	1	1	8
D31	Fairfield 19	2-3	.667	0-0	.000	4-4 1.000	4-1	5	3	2	1	0	0	8
J2	Delaware 30	8-9	.889	1-2	.500	6-7 .857	1-7	8	3	1	3	1	0	23
J5	<ul> <li>at Old Dominion 26</li> </ul>	3-6	.500	0-1	.000	2-2 1.000	0-4	4	4	0	3	0	0	8
J9	<ul> <li>James Madison 19</li> </ul>	2-3	.667	0-0	.000	2-2 1.000	3-3	6	5	0	2	0	0	6
J12	<ul> <li>at Georgia State 23</li> </ul>	2-4	.500	0-0	.000	2-2 1.000	1-2	3	3	2	3	0	0	6
J16	Northeastern 21	4-6	.667	0-0	.000	2-2 1.000	1-2	3	4	2	2	1	1	10
J19	Towson 29	6-10	.600	1-2	.500	2-5 .400	0-5	5	4	2	2	1	0	15
J23	<ul> <li>at Drexel 36</li> </ul>	4-8	.500	0-1	.000	0-0 .000	4-5	9	4	4	7	0	1	8
J26	Old Dominion 25	1-4	.250	0-1	.000	0-0 .000	3-3	6	5	4	4	2	0	2
J30	<ul> <li>at James Madison 28</li> </ul>	0-1	.000	0-0	.000	3-4 .750	2-0	2	4	1	1	0	3	3
F2	<ul> <li>UNC Wilmington 28</li> </ul>	5-7	.714	0-2	.000	0-0 .000	3-2	5	3	2	2	1	5	10
F6	Hofstra 22	3-6	.500	2-5	.400	0-0 .000	1-1	2	5	2	1	0	0	8
F9	<ul> <li>at Northeastern 30</li> </ul>	3-5	.600	0-0	.000	0-0 .000	3-8	11	2	0	5	0	2	6
F13	<ul> <li>at UNCW 17</li> </ul>	5-9	.556	2-3	.667	0-2 .000	1-3	5	4	0	1	0	0	12
F16	<ul> <li>at Towson 26</li> </ul>	3-11	.264	0-1	.000	0-0 .000	2-2	4	3	4	3	0	0	6
F20	Drexel 22	1-6	.167	0-2	.000	0-0 .000	2-1	3	3	1	1	2	3	2
F23	<ul> <li>Loyola (Chicago)30</li> </ul>	7-8	.875	0-0	.000	0-0 .000	2-6	8	4	3	2	0	0	14
F27	<ul> <li>at George Mason354</li> </ul>	4-9	.444	0-2	.000	0-0 .000	0-1	1	2	2	3	0	0	8
M1	VCU													

Games started

#### **STEIN'S CAREER STATISTICS**

Season	G-GS	Min-Avg	FG-A	Pct	3FG-A	Pct	FT-A	Pct	OR-DR	Reb-Avg	PF-FO	Α	то	Blk	St	Pts-Avg
2005-06	25-3	371-14.8	41-71	.577	0-6	.000	19-32	.594	19-30	49-2.0	44-1	18	33	4	9	101-4.0
2006-07	30-26	634-21.1	68-119	.571	9-26	.346	26-45	.578	29-68	97-3.2	83-2	35	49	15	11	171-5.7
2007-08	28-27	683-24.4	92-173	.532	9-30	.300	28-42	.667	52-77	129-4.6	94-6	47	60	11	21	221-7.9
Career	83-56	1688-20.3	201-363	.554	18-62	.290	73-119	.613	100-175	275-3.3	221-9	100	142	30	41	493-5.9

#### STEIN'S CAA STATISTICS

Season	G-GS	Min-Avg	FG-A	Pct	3FG-A	Pct	FT-A	Pct	OR-DR	Reb-Avg	PF-FO	Α	то	Blk	St	Pts-Avg
2005-06	17-1	270-15.9	28-51	.549	0-5	.000	18-30	.600	16-19	35-2.1	31-1	13	24	4	6	74-4.4
2006-07	18-17	404-22.4	47-86	.547	8-21	.381	12-19	.632	14-42	56-3.1	53-2	23	27	10	8	114-6.3
2007-08	17-16	440-25.9	58-109	.532	7-23	.304	19-26	.731	28-52	80-4.7	63-3	30	45	8	15	142-8.4
Career	52-34	1114-21.4	133-246	.541	15-49	.306	49-75	.653	58-113	171-3.3	147-6	66	96	22	29	330-6.3

#### **SINGLE-GAME HIGHS**

POINTS Season 23 vs. Delaware (1/2/08) Career 23 vs. Delaware (1/2/08) FIELD GOALS Season 8 vs. Delaware (1/2/08) Career 8 vs. Delaware (1/2/08) FIELD GOAL ATTEMPTS 10 vs. Towson (1/19/08) Season 10 at North Florida (12/7/07) 10, three times, most recently Career vs. Towson (1/19/08)

#### 3-POINT FIELD GOALS

Season 2, three times, most recently at UNCW (2/13/08) Career 2, four times, most recently at UNCW (2/13/08)

#### **3-POINT FIELD GOAL ATTEMPTS**

 Season
 5 vs. Hofstra (2/6/08)

 Career
 5 vs. Hofstra (2/6/08)

#### FREE THROWS

Season 6 vs. Delaware (1/2/08) Career 8 vs. James Madison (1/28/06)

#### FREE THROW ATTEMPTS

Season 7 vs. Delaware (1/2/08) Career 11 vs. James Madison (1/28/06)

#### REBOUNDS

Season11 at Northeastern (2/9/08)Career11 at Northeastern (2/9/08)

#### Assists

Season 4, three times, most recently at Towson (2/16/08) Career 4, six times, most recently at Towson (2/16/08)

## STEALS Season 5 vs. UNC Wilmington (2/2/08) Career 5 vs. UNC Wilmington (2/2/08)

eer 5 vs. UNC Wilmington (2/2/08)

#### BLOCKED SHOTS Season

Season 2 vs. Drexel (2/20/08) 2 vs. Old Dominion (1/26/08) Career 2, six times, most recently vs. Drexel (2/20/08)

#### MINUTES Season Career

36 at Drexel (1/23/08) 36 at Drexel (1/23/08)

30 at Diexei (1/23/06)

# .....

#### **SINGLE-GAME HIGHS**

	. VMI (12/20/07) Towson (12/5/06)
Career 3, three time	. VMI (12/20/07) s, most recently . VMI (12/20/07)
FIELD GOAL ATTEMPTS           Season         8 vs           Career         8 vs	. VMI (12/20/07) . VMI (12/20/07)
Career 3, three time	. VMI (12/20/07) es, most recently . VMI (12/20/07)
	ртs . VMI (12/20/07) . VMI (12/20/07)
FREE THROWS Season Career 3 vs. Old Dor	minion (2/24/07)
	Florida (12/7/07) minion (2/24/07)
at l	es, most recently UNCW (2/13/08) UNCW (2/10/07)
Career 2, four time	agner (11/20/07) es, most recently agner (11/20/07)
vs. Do Career 1, 12 time	es, most recently elaware (1/2/08) es, most recently
BLOCKED SHOTS Season	elaware (1/2/08) neastern (1/6/07)
	. VMI (12/20/07) minion (2/24/07)





• Scored on a putback and added a pair of rebounds in the win over Drexel (2/20/08) · Had a season-high three rebounds and scored on an offensive putback at UNCW (2/13/08)

• Knocked down a 3-pointer from the to top of the key at Northeastern (2/9/08), playing 15 minutes against the Huskies

- Started his first game of the season against Montreat (12/22/07)
- Broke out of a shooting slump with nine points on a trio of 3-point field goals against VMI (12/20/07)
- · Was perfect on the night scoring 12 points in 22 minutes in the Tribe's exhibition win over St. Andrews

· Connected on 4-of-4 from the field, 2-of-2 from 3-point range and 2-of-2 from the charity strip, while adding four rebounds

CAA All-Academic Second Team honoree in 2006-07

• A key reserve for the Tribe averaging 13.2 minutes and 3.5 points per game off the bench, shooting 32.8 percent from 3-point range

• Pulled down a career-high five rebounds at UNCW (2/10/07)

• Played 19 minutes at Georgia State (1/8/07) and scored five straight points to answer a Panther run, including an NBA 3-pointer as the shot clock expired

 Gave W&M its first lead at George Mason (1/3/07) with a 3-pointer from the right wing midway through the first half

· Connected on a pair of 3-pointers during a two-minute span late in the first half to give the Tribe a halftime lead against Hampton (12/28/06)

• In his second career start vs. Towson (12/5/06), scored a career-high 10 points, while connecting on 3-of-6 from 3-point range

• Started his first career game against Jacksonville State (12/1/06) and finished with two points, two rebounds and an assist

• Notched then-career highs in minutes (18), points (9) and 3-point field goals made (3) against Navy (11/28/06)

		-														
					S 200									_	~	
Date	Орр	Min	FG-A	Pct	3FG-A	Pct	FT-A	Pct	O-D	Tot	PF	A	то	B	S	Pts
N10 N15	at Georgetown at N.C. State	14 15	1-4 1-4	.250	1-4 0-1	.250	0-0 0-0	.000. 000.	0-0 0-3	0	1	1	0	0	0 1	3
N15 N20			1-4	.250 .333		.000 .000		.000	0-3	3 0	0 2	0 2		0	0	2 2
	at Wagner	14	0-2	.000	0-1 0-2		0-0 0-0		0-0	3	2	0		0	0	
N25	Houston Baptist	11				.000		.000		3			1			0
N28	at Richmond	10	0-1	.000	0-1	.000	0-0 0-0	.000	0-1 0-0	1	0	0	0	0	0	0
D5	at VCU	5	0-1	.000	0-1	.000		.000		0	0	0	0	0	0	0
D7	at North Florida	1	0-0	.000	0-0	.000	0-2	.000	0-0	0	0	0	0	0	0	0
D20	VMI	20	3-8	.375	3-8	.375	0-0	.000	0-3	3	1	0	3 2	0	0	9
D22	<ul> <li>Montreat</li> </ul>	12	0-1	.000	0-1	.000	0-0	.000	1-2	3	0	0	2	0	0	0
D29	at Hampton	8	1-3	.333	1-2	.500	0-0	.000	1-0	1	0	0	0	0	1	3
D31	Fairfield	6	1-4	.250	1-2	.500	0-0	.000	0-1	1	0	0	0	0	0	3
J2	Delaware	8	0-1	.000	0-0	.000	0-0	.000	0-0	0	1	0	0	0	1	0
J5	at Old Dominion	7	0-1	.000	0-0	.000	0-0	.000	0-0	0	0	1	0	0	0	0
J9	James Madison	4	0-0	.000	0-0	.000	0-0	.000	0-0	0	1	0	0	0	0	0
J12	at Georgia State						DNP									
J16	Northeastern						DNP									
J19	Towson						DNP									
J23	at Drexel						DNP									
J26	Old Dominion						DNP									
J30	at James Madisc						DNP									
F2	UNC Wilmington		0-0	.000	0-0	.000	0-0	.000	0-1	1	0	1	0	0	0	0
F6	Hofstra	1	0-0	.000	0-0	.000	0-0	.000	0-0	0	0	0	0	0	0	0
F9	at Northeastern	15	1-1	1.000		1.000	0-0	.000	0-1	1	1	0	0	0	0	3
F13	at UNCW	7	1-2	.500	0-0	.000	0-0	.000	2-1	3	1	0	0	0	0	2
F16	at Towson	5	0-1	.000	0-1	.000	0-0	.000	0-0	0	1	1	0	0	0	0
F20	Drexel	2	1-1	1.000	0-0	.000	0-0	.000	1-1	2	1	0	0	0	0	2
F23	Loyola (Chicago)		0-0	.000	0-0	.000	0-0	.000	0-0	0	0	0	0	0	0	0
F27	at George Masor	า 1	0-0	.000	0-0	.000	0-0	.000	0-0	0	0	0	0	0	0	0
M1	VCU															
<ul> <li>Gan</li> </ul>	nes started															

CARRA	BINE'S	CAREER S	STATIST	CS												
Season	G-GS	Min-Avg	FG-A	Pct	3FG-A	Pct	FT-A	Pct	OR-DR	Reb-Avg	PF-FO	Α	то	Blk	St	Pts-Avg
2004-05	15-0	75-5.0	6-16	.375	2-10	.200	1-2	.500	2-4	6-0.4	5-0	3	1	0	3	15-1.0
2005-06	8-0	30-3.8	3-11	.273	1-6	.167	2-3	.667	0-4	4-0.5	0-0	0	2	0	0	9-1.1
2006-07	30-2	396-13.2	36-94	.383	22-67	.328	12-23	.522	9-42	51-1.7	14-0	13	11	1	6	106-3.5
2007-08	22-1	170-7.7	11-38	.289	7-25	.280	0-2	.000	5 17	22-1.0	12-0	6	8	0	3	29-1.3
Career	75-3	671-8.9	56-159	.352	32-108	.296	15-30	.500	16-67	83-1.1	31-0	22	22	1	12	159-2.1
CARRA	BINE'S	CAA STA	τιςτις													
Season	G-GS	Min-Avg	FG-A	Pct	3FG-A	Pct	FT-A	Pct	OR-DR	Reb-Avg	PF-FO	Α	то	Blk	St	Pts-Avg

2004-05 6-0. .667 7-0 0-1 1-0.1 2005-06 .200 .300 0-0 <u>2-3</u> 9-18 21-59 356 10-0 2006-07 18-1 261-14.5 12-40 6-29 35-1.9 63-3.5 2007-08 11-0 50-4.5 3-8 375 333 0-0 .000 7 - 0.67-0.6 7-0 386-8.6 31-84 15-53 Career 45-1 .369 .283 12-23 .522 11-38 49-1.1 21-0 14 89-2.0

31

# So. - G/F - 6-7 - 205 - Fairfax. Va./Pau



- Tallied 10 points, all in the second half, at George Mason (2/27/08)
- Equaled his career-high with 18 points on 8-of-15 shooting from the floor to go along with
- a career-best nine rebounds against Loyola-Chicago (2/2308)
- Averaging 11.3 points per game as a starter this season
- . Led W&M in scoring with 14 points to go along with six rebounds and a career-high tying three assists at UNCW (2/13/08)
- Tallied 12 points, including a pair of impressive dunks against Hofstra (2/6/08)

 Scored 12 points, including eight in the second half, of the Tribe's win at James Madison (1/30/08)

· Came up with a clutch free throw after missing the first of two in the closing seconds at JMU to extend the Tribe lead to three points

 Has led the Tribe in scoring on seven occasions this year and has a team-high 17 doubledigit scoring performances

- Chipped in 14 points at Drexel (1/23/08) and 13 points vs. ODU (1/26/08)
- Poured in 17 points on 7-of-9 shooting against James Madison (1/9/08)
- Scored team-highs with 13 points against Fairfield and 14 at Hampton

· Continued his impressive start to the season with a team-best 16 points on 6-of-9 shooting in his first start of the year against Montreat (12/22/07)

 Tallied 13 points and pulled down a team-high six rebounds off the bench at VCU (12/5/07)

• Had a career game against Wagner (11/20/07) with 18 points on 6-of-8 shooting from the floor to go along with four rebounds in 21 minutes of play

Connected on 4-of-5 from 3-point range against Wagner

• Scored his first collegiate points against Wagner (11/20/06) with 12 on 5-of-10 from the field

• Named to the Washington Post First-Team All-Metro squad as a senior

• Named the Virginia Independent Schools State Player of the Year in 2006

			CUM		2007	.00 0	AME-			TAT	ICTI	~6				
Date	Орр М	/lin	FG-A	Pct	3FG-A	Pct	FT-A		O-D	Tot	PF	A	то	в	s	Pts
N10	at Georgetown	11	1-1	1.000	0-0	.000	0-0	.000	1-0	1	0	0	0	0	1	2
N15	at N.C. State	9	1-1	1.000	1-1	1.000	0-0	.000	0-0	0	1	1	0	1	0	3
N20	at Wagner	21	6-8	.750	4-5	.800	2-2	1.000	2-2	4	0	1	1	0	1	18
N25	Houston Baptist	14	2-5	.400	0-2	.000	0-0	.000	1-3	4	0	2	3	0	0	4
N28	at Richmond	8	1-3	.333	0-1	.000	0-0	.000	0-0	0	0	0	1	0	0	2
D5	at VCU	25	6-12	.500	1-2	.500	0-0	.000	2-4	6	2	0	0	1	1	13
D7	at North Florida	22	5-9	.556	1-4	.250	1-1	1.000	2-4	6	0	0	3	0	1	12
D20	VMI	24	3-7	.429	0-2	.000	1-2	.500	0-1	1	2	0	4	1	0	7
D22	<ul> <li>Montreat</li> </ul>	19	6-9	.667	0-1	.000	4-5	.800	0-1	1	3	0	0	1	0	16
D29	<ul> <li>at Hampton</li> </ul>	26	6-14	.429	1-3	.333	1-2	.500	5-0	5	1	0	2	0	1	14
D31	Fairfield	19	4-8	.500	1-1	1.000	4-7	.571	2-2	4	2 2	3	1	0	1	13
J2	Delaware	24	1-7	.143	0-1	.000	2-2		3-4	7	2	0	2 3	1	1	4
J5	<ul> <li>at Old Dominion</li> </ul>	29	4-8	.500	1-3	.333	2-3	.667	1-1	2	3	1	3	0	1	11
J9	<ul> <li>James Madison</li> </ul>	35	7-9	.778	0-2	.000	3-7	.429	1-4	5	1	2	0	1	2	17
J12	<ul> <li>at Georgia State</li> </ul>	23	2-5	.400	1-1	1.000	0-0	.000	1-1	2	1	0	1	1	0	5
J16	<ul> <li>Northeastern</li> </ul>	23	1-4	.250	1-3	.333	0-0	.000	0-1	1	0	0	0	1	0	3
J19	<ul> <li>Towson</li> </ul>	24	3-6	.500	1-2	.500	3-4	.750	0-3	3	2	1	1	0	0	10
J23	<ul> <li>at Drexel</li> </ul>	24	5-8	.625	1-2	.500	3-4	.750	1-0	1	1	0	3	0	1	14
J26	<ul> <li>Old Dominion</li> </ul>	31	6-11	.545	1-2	.500	0-0	.000	0-2	2 6	2	1	1	1	2	13
J30	<ul> <li>at James Madison</li> </ul>	26	5-10	.500	1-2	.500	1-2	.500	1-5	6	1	2 2	4	0	0	12
F2	<ul> <li>UNC Wilmington</li> </ul>	23	2-4	.500	1-3	.333	2-4	.500	0-2	2	2		1	1	1	7
F6	Hofstra	26	5-10	.500	1-2	.500	1-3	.333	2-2	4	2 2 2	2	1	0	1	12
F9	<ul> <li>at Northeastern</li> </ul>	23	3-7	.429	1-3	.333	2-2	1.000	1-3	4	2	0	1	0	0	9
F13	<ul> <li>at UNCW</li> </ul>	29	6-13	.462	1-4	.250	1-1	1.000	2-4	6		3	2	0	1	14
F16	<ul> <li>at Towson</li> </ul>	28	3-7	.429	0-1	.000	1-3	.333	1-4	5	3	1	2	1	0	7
F20	<ul> <li>Drexel</li> </ul>	32	5-11	.455	0-0	.000	2-2	1.000	1-1	2	1	1	0	2	1	12
F23	<ul> <li>Loyola (Chicago)</li> </ul>	30	8-15	.533	1-4	.250	1-3	.333	5-4	9	2	0	1	0	1	18
F27 M1	<ul> <li>at George Mason</li> <li>VCU</li> </ul>		3-5	.600	1-2	.500	3-4	.750	2-1	3	3	2	5	0	0	10

· Games started

7:00


WILLIAMSBURG.

VS. VCU | MARCH 1, 2008

SUMNE	R'S CA	REER STA	TISTICS													
Season	G-GS	Min-Avg	FG-A	Pct	3FG-A	Pct	FT-A	Pct	OR-DR	Reb-Avg	PF-FO	Α	то	Blk	St	Pts-Avg
2006-07	21-1	154-7.3	20-54	.370	3-17	.176	4-17	.235	12-7	19-0.9	4-0	6	14	3	6	47-2.2
2007-08	28-18	656-23.4	110-217	.507	22-59	.373	40-63	.635	37-59	96-3.4	41-0	25	43	13	18	282-10.1
Career	49-19	810-16 5	130-271	480	25-76	.329	44-80	550	49-66	115-2.3	45-0	31	57	16	24	329-67

#### SUMNER'S CAA STATISTICS

Season	G-GS	Min-Avg	FG-A	Pct	3FG-A	Pct	FT-A	Pct	OR-DR	Reb-Avg	PF-FO	Α	то	Blk	St	Pts-Avg
2006-07	12-0	67-5.6	9-19	.474	1-5	.200	4-10	.400	4-5	9-0.8	3-0	4	9	1	3	23-1.9
2007-08	17-15	453-26.6	67-137	.489	13-35	.371	26-41	.634	19-42	61-3.6	30-0	18	27	10	12	173-10.2
Career	29-15	520-17.9	76-156	.487	14-40	.350	30-51	.588	23-47	70-2.4	33-0	22	36	11	15	196-6.8



#### POINTS

Season 18 vs. Loyola-Chicago (2/23/08) 18 at Wagner (11/20/07) 18 vs. Loyola-Chicago (2/23/08) Career 18 at Wagner (11/20/07)

#### FIELD GOALS

8 vs. Loyola-Chicago (2/23/08) Season 8 vs. Loyola-Chicago (2/23/08) Career

#### FIELD GOAL ATTEMPTS

Season 15 vs. Loyola-Chicago (2/23/08) Career 15 vs. Loyola-Chicago (2/23/08)

#### 3-POINT FIELD GOALS

4 at Wagner (11/20/07) Season 4 at Wagner (11/20/07) Career

#### **3-POINT FIELD GOAL ATTEMPTS**

eason	5 at Wagner (11/20/07)
areer	5 at Wagner (11/20/07)
	5 vs. Wagner (11/20/06)

#### **FREE THROWS**

Se

Ca

Sea

Care

ison	4 vs. Fairfield (12/31/07)
	4 vs. Montreat (12/22/07)
eer	4 vs. Fairfield (12/31/07)
	4 vs. Montreat (12/22/07)

#### FREE THROW ATTEMPTS S

Season	7 vs. James Madison (1/9/08)
	7 vs. Fairfield (12/31/07)
Career	7 vs. James Madison (1/9/08)
	7 vs. Fairfield (12/31/07)

#### REBOUNDS

9 vs. Loyola-Chicago (2/23/08) Season Career 9 vs. Loyola-Chicago (2/23/08)

#### Assists

3 vs. Fairfield (12/31/07) Season 3 at UNCW (2/13/08) Career 3, three times, most recently at UNCW (2/13/08) STEALS 2 vs. Old Dominion (1/26/08) Season 2 vs. James Madison (1/9/08) 2, three time, most recently Career vs. Old Dominion (1/26/08)

#### BLOCKED SHOTS

2 vs.	Drexel	(2/20/08)
2 vs.	Drexel	(2/20/08)

#### MINUTES

Season

Career

Season 35 vs. James Madison (1/9/08) Career 35 vs. James Madison (1/9/08)

#### **SINGLE-GAME HIGHS**

FIELD GOALS SeasonSeason7 vs. Montreat (12/22/07) 7 vs. Montreat (12/22/07) 11 at Wagner (11/20/07) CareerSeason11 vs. Montreat (12/22/07) 11 at Wagner (11/20/07)Career11 vs. Montreat (12/22/07) 11 at Wagner (11/28/07)Season2 vs. Fairfield (12/31/07) 2 at Richmond (11/28/07)Career2, three times, most recently vs. Fairfield (12/31/07)Career2, three times, most recently vs. Fairfield (12/31/07)Career4 vs. Fairfield (12/31/07)Career4 vs. Fairfield (12/31/07)Career4 vs. Fairfield (12/31/07)Career4 vs. James Madison (1/30/08) 4 vs. James Madison (1/30/08)Career5 at James Madison (1/30/08) 4 vs. James Madison (1/30/08)Career5 at James Madison (1/30/08) CareerCareer5 at James Madison (1/30/08) CareerCareer5 at James Madison (1/30/08) CareerREBOUNDS Season9 at Hampton (12/29/07) 9 vs. Houston Baptist (11/25/07) CareerAssists Season4 at James Madison (1/30/08) 4 vs. VMI (12/20/07)Career2 vs. VMI (12/20/07) CareerCareer2 vs. VMI (12/20/07) CareerSteason2 vs. VMI (12/20/07) CareerCareer2 at James Madison (1/30/08) 4 vs. VMI (12/20/07) CareerCareer2 at James Madison (1/30/08) 4 vs. VMI (12/20/07) CareerCareer2 at James Madison (1/30/08) 4 vs. VMI (12/20/07) CareerStatas Season2 at James Madison (1/30/08) 3 at Wagner (11/20/07) CareerCareer <td< th=""><th>POINTS           Season         16 vs. Montreat (12/22/07)           Career         16 vs. Montreat (12/22/07)</th></td<>	POINTS           Season         16 vs. Montreat (12/22/07)           Career         16 vs. Montreat (12/22/07)
Season 11 vs. Montreat (12/22/07) 11 at Wagner (11/20/07) Career 11 vs. Montreat (12/22/07) 11 at Wagner (11/20/07) 3-Point Field Goals Season 2 vs. Fairfield (12/31/07) 2 at Richmond (11/28/07) Career 2, three times, most recently vs. Fairfield (12/31/07) Career 4 vs. Fairfield (12/31/07) Career 4 vs. Fairfield (12/31/07) Career 4 vs. Fairfield (12/31/07) FREE THROWS Season 4 at James Madison (1/30/08) 4 vs. James Madison (1/30/08) 4 vs. James Madison (1/30/08) 4 vs. James Madison (1/30/08) Career 4 at James Madison (1/30/08) Career 5 at James Madison (1/30/08) Career 5 at James Madison (1/30/08) REBOUNDS Season 9 at Hampton (12/29/07) 9 vs. Houston Baptist (11/25/07) Career 9 at Hampton (12/29/07) 9 vs. Houston Baptist (11/25/07) Career 4 at James Madison (1/30/08) 4 vs. VMI (12/20/07) Career 4 at James Madison (1/30/08) 4 vs. VMI (12/20/07) Career 2 st James Madison (1/30/08) 4 vs. VMI (12/20/07) Career 2 st James Madison (1/30/08) 4 vs. VMI (12/20/07) Career 2 the state stat	Season 7 vs. Montreat (12/22/07)
<b>3-POINT FIELD GOALS</b> Season       2 vs. Fairfield (12/31/07)         2 at Richmond (11/28/07)         Career       2, three times, most recently vs. Fairfield (12/31/07) <b>3-POINT FIELD GOAL ATTEMPTS</b> Season       4 vs. Fairfield (12/31/07) <b>3-POINT FIELD GOAL ATTEMPTS</b> Season       4 vs. Fairfield (12/31/07)         Career       4 vs. James Madison (1/30/08)         Career       4 at James Madison (1/30/08)         Career       5 at James Madison (1/30/08)         Career       5 at James Madison (1/30/08)         Career       5 at James Madison (1/30/08)         Career       9 at Hampton (12/29/07)         9 vs. Houston Baptist (11/25/07)       9 vs. Houston Baptist (11/25/07)         Career       9 at James Madison (1/30/08)         4 vs. VMI (12/20/07)       4 vs. VMI (12/20/07)         Career       4 at James Madison (1/30/08)         4 vs. VMI (12/20/07)       2 vs. VMI (12/20/07)         Career       2 vs. VMI (12/20/07)         Career       2 vs. VM	Season 11 vs Montreat (12/22/07)
Season       2 vs. Fairfield (12/31/07)         2 at Richmond (11/28/07)         Career       2, three times, most recently vs. Fairfield (12/31/07)         3-Point Field Goal Attempts         Season       4 vs. Fairfield (12/31/07)         Career       4 vs. Fairfield (12/31/07)         Career       4 vs. Fairfield (12/31/07)         FREE THROWS         Season       4 at James Madison (1/30/08)         4 vs. James Madison (1/30/08)         4 vs. James Madison (1/30/08)         4 vs. James Madison (1/30/08)         Career       4 at James Madison (1/30/08)         Career       5 at James Madison (1/30/08)         Career       5 at James Madison (1/30/08)         Career       5 at James Madison (1/30/08)         Career       9 at Hampton (12/29/07)         9 vs. Houston Baptist (11/25/07)       9 vs. Houston Baptist (11/25/07)         Career       9 at James Madison (1/30/08)         4 vs. VMI (12/20/07)       4 vs. VMI (12/20/07)         Career       4 at James Madison (1/30/08)         4 vs. VMI (12/20/07)       2 vs. VMI (12/20/07)         Career       2 vs. VMI (12/20/07)         Career       2 vs. VMI (12/20/07)         Career       2 vs. VMI (12/20/07)         Career <td>Career 11 vs. Montreat (12/22/07) 11 at Wagner (11/20/07)</td>	Career 11 vs. Montreat (12/22/07) 11 at Wagner (11/20/07)
Career 2, three times, most recently vs. Fairfield (12/31/07) 3-POINT FIELD GOAL ATTEMPTS Season 4 vs. Fairfield (12/31/07) Career 4 vs. Fairfield (12/31/07) FREE THROWS Season 4 at James Madison (1/30/08) 4 vs. James Madison (1/30/08) 4 vs. James Madison (1/30/08) Career 4 at James Madison (1/30/08) FREE THROW ATTEMPTS Season 5 at James Madison (1/30/08) Career 5 at James Madison (1/30/08) Career 5 at James Madison (1/30/08) REBOUNDS Season 9 at Hampton (12/29/07) 9 vs. Houston Baptist (11/25/07) Career 9 at Hampton (12/29/07) 9 vs. Houston Baptist (11/25/07) Assists Season 4 at James Madison (1/30/08) 4 vs. VMI (12/20/07) Career 4 at James Madison (1/30/08) 4 vs. VMI (12/20/07) Career 2 vs. VMI (12/20/07) STEALS Season 2 at James Madison (1/30/08) 2 vs. VMI (12/20/07) Career 2, four times, most recently at James Madison (1/30/08) 1 vs. James Madison (1/30/08) 1 vs. VMI (12/20/07) Career 33 vs. Houston Baptist (11/25/07) 33 at Wagner (11/25/07)	Season 2 vs. Fairfield (12/31/07)
3-POINT FIELD GOAL ATTEMPTS Season 4 vs. Fairfield (12/31/07) Career 4 vs. Fairfield (12/31/07) FREE THROWS Season 4 at James Madison (1/30/08) 4 vs. James Madison (1/30/08) 4 vs. James Madison (1/30/08) Career 4 at James Madison (1/30/08) 4 vs. James Madison (1/30/08) Career 5 at James Madison (1/30/08) Career 5 at James Madison (1/30/08) REBOUNDS Season 9 at Hampton (12/29/07) 9 vs. Houston Baptist (11/25/07) Career 9 at Hampton (12/29/07) 9 vs. Houston Baptist (11/25/07) Assists Season 4 at James Madison (1/30/08) 4 vs. VMI (12/20/07) Career 4 at James Madison (1/30/08) 4 vs. VMI (12/20/07) Career 2 vs. VMI (12/20/07) STEALS Season 2 at James Madison (1/30/08) 4 vs. VMI (12/20/07) Career 2, four times, most recently at James Madison (1/30/08) MINUTES Season 33 vs. Houston Baptist (11/25/07) 33 at Wagner (11/20/07) Career 33 vs. Houston Baptist (11/25/07)	Career 2, three times, most recently
Season4 vs. Fairfield $(12/31/07)$ CareerCareer4 vs. Fairfield $(12/31/07)$ FREE THROWSSeason4 at James Madison $(1/30/08)$ 4 vs. James Madison $(1/30/08)$ 4 vs. James Madison $(1/30/08)$ 4 vs. James Madison $(1/30/08)$ FREE THROW ATTEMPTSSeason5 at James Madison $(1/30/08)$ CareerSeason5 at James Madison $(1/30/08)$ Career5 at James Madison $(1/30/08)$ Career5 at James Madison $(1/30/08)$ Career9 at Hampton $(12/29/07)$ 9 vs. Houston Baptist $(11/25/07)$ Career9 at Hampton $(12/29/07)$ 9 vs. Houston Baptist $(11/25/07)$ Career4 at James Madison $(1/30/08)$ 4 vs. VMI $(12/20/07)$ Career4 at James Madison $(1/30/08)$ 4 vs. VMI $(12/20/07)$ Steason2 vs. VMI $(12/20/07)$ Career2 vs. VMI $(12/20/07)$ Career3 at Wagner $(11/25/07)$ $33 at Wagner (11/25/07)$	· · · · ·
FREE THROWS         Season 4 at James Madison (1/30/08) 4 vs. James Madison (1/30/08) 4 vs. James Madison (1/30/08) 4 vs. James Madison (1/30/08)         FREE THROW ATTEMPTS         Season 5 at James Madison (1/30/08)         Career 5 at James Madison (1/30/08)         Career 5 at James Madison (1/30/08)         Season 9 at Hampton (12/29/07)         9 vs. Houston Baptist (11/25/07)         Career 9 at Hampton (12/29/07)         9 vs. Houston Baptist (11/25/07)         Career 9 at Hampton (12/29/07)         9 vs. Houston Baptist (11/25/07)         Career 4 at James Madison (1/30/08) 4 vs. VMI (12/20/07)         Steason 2 vs. VMI (12/20/07)         Career 2 vs. VMI (12/20/07)         C	Season 4 vs. Fairfield (12/31/07)
Season 4 at James Madison (1/30/08) 4 vs. James Madison (1/9/08) Career 4 at James Madison (1/30/08) 4 vs. James Madison (1/30/08) FREE THROW ATTEMPTS Season 5 at James Madison (1/30/08) Career 5 at James Madison (1/30/08) REBOUNDS Season 9 at Hampton (12/29/07) 9 vs. Houston Baptist (11/25/07) Career 9 at Hampton (12/29/07) 9 vs. Houston Baptist (11/25/07) Assists Season 4 at James Madison (1/30/08) 4 vs. VMI (12/20/07) Career 4 at James Madison (1/30/08) 4 vs. VMI (12/20/07) STEALS Season 2 vs. VMI (12/20/07) Career 2 vs. VMI (12/20/07) Career 2, four times, most recently at James Madison (1/30/08) 2 vs. VMI (12/20/07) Career 2, four times, most recently at James Madison (1/30/08) MINUTES Season 33 vs. Houston Baptist (11/25/07) 33 at Wagner (11/25/07) Career 33 vs. Houston Baptist (11/25/07)	Career 4 vs. Fairfield (12/31/07)
4 vs. James Madison (1/9/08)         Career       4 at James Madison (1/30/08)         4 vs. James Madison (1/30/08)         4 vs. James Madison (1/30/08)         FREE THROW ATTEMPTS         Season       5 at James Madison (1/30/08)         Career       5 at James Madison (1/30/08)         Career       5 at James Madison (1/30/08)         REBOUNDS       Season         Season       9 at Hampton (12/29/07)         9 vs. Houston Baptist (11/25/07)         Career       9 at Hampton (12/29/07)         9 vs. Houston Baptist (11/25/07)         Assists         Season       4 at James Madison (1/30/08)         4 vs. VMI (12/20/07)         Career       4 at James Madison (1/30/08)         4 vs. VMI (12/20/07)         Career       2 to James Madison (1/30/08)         2 vs. VMI (12/20/07)       2 vs. VMI (12/20/07)         Career       2 to James Madison (1/30/08)         2 vs. VMI vs. VMI (12/20/0	FREE THROWS
Career 4 at James Madison (1/30/08) 4 vs. James Madison (1/9/08) FREE THROW ATTEMPTS Season 5 at James Madison (1/30/08) Career 5 at James Madison (1/30/08) REBOUNDS Season 9 at Hampton (12/29/07) 9 vs. Houston Baptist (11/25/07) Career 9 at Hampton (12/29/07) 9 vs. Houston Baptist (11/25/07) Assists Season 4 at James Madison (1/30/08) 4 vs. VMI (12/20/07) Career 4 at James Madison (1/30/08) 4 vs. VMI (12/20/07) STEALS Season 2 vs. VMI (12/20/07) Career 2 vs. VMI (12/20/07) Career 2, four times, most recently at James Madison (1/30/08) 2 vs. VMI (12/20/07) Career 2, four times, most recently at James Madison (1/30/08) MINUTES Season 33 vs. Houston Baptist (11/25/07) 33 at Wagner (11/25/07) Career 33 vs. Houston Baptist (11/25/07)	Season 4 at James Madison (1/30/08)
4 vs. James Madison (1/9/08) FREE THROW ATTEMPTS Season 5 at James Madison (1/30/08) Career 5 at James Madison (1/30/08) REBOUNDS Season 9 at Hampton (12/29/07) 9 vs. Houston Baptist (11/25/07) Career 9 at Hampton (12/29/07) 9 vs. Houston Baptist (11/25/07) Assists Season 4 at James Madison (1/30/08) 4 vs. VMI (12/20/07) Career 4 at James Madison (1/30/08) 4 vs. VMI (12/20/07) STEALS Season 2 vs. VMI (12/20/07) Career 2 vs. VMI (12/20/07) BLOCKED SHOTS Season 2 at James Madison (1/30/08) 2 vs. VMI (12/20/07) Career 2, four times, most recently at James Madison (1/30/08) MINUTES Season 33 vs. Houston Baptist (11/25/07) 33 at Wagner (11/25/07) Career 33 vs. Houston Baptist (11/25/07)	Career 4 at James Madison (1/9/08)
Season 5 at James Madison (1/30/08) Career 5 at James Madison (1/30/08) REBOUNDS Season 9 at Hampton (12/29/07) 9 vs. Houston Baptist (11/25/07) Career 9 at Hampton (12/29/07) 9 vs. Houston Baptist (11/25/07) Assists Season 4 at James Madison (1/30/08) 4 vs. VMI (12/20/07) Career 4 at James Madison (1/30/08) 4 vs. VMI (12/20/07) Career 2 vs. VMI (12/20/07) Career 2 vs. VMI (12/20/07) Career 2 vs. VMI (12/20/07) Career 2 vs. VMI (12/20/07) Career 2, four times, most recently at James Madison (1/30/08) 2 vs. VMI (12/20/07) Career 2, four times, most recently at James Madison (1/30/08) MINUTES Season 33 vs. Houston Baptist (11/25/07) 33 at Wagner (11/25/07)	4 vs. James Madison (1/9/08)
Season 5 at James Madison (1/30/08) Career 5 at James Madison (1/30/08) REBOUNDS Season 9 at Hampton (12/29/07) 9 vs. Houston Baptist (11/25/07) Career 9 at Hampton (12/29/07) 9 vs. Houston Baptist (11/25/07) Assists Season 4 at James Madison (1/30/08) 4 vs. VMI (12/20/07) Career 4 at James Madison (1/30/08) 4 vs. VMI (12/20/07) Career 2 vs. VMI (12/20/07) Career 2 vs. VMI (12/20/07) Career 2 vs. VMI (12/20/07) Career 2 vs. VMI (12/20/07) Career 2, four times, most recently at James Madison (1/30/08) 2 vs. VMI (12/20/07) Career 2, four times, most recently at James Madison (1/30/08) MINUTES Season 33 vs. Houston Baptist (11/25/07) 33 at Wagner (11/25/07)	
REBOUNDS       9 at Hampton (12/29/07)         Season       9 at Hampton (12/29/07)         9 vs. Houston Baptist (11/25/07)       9 at Hampton (12/29/07)         9 vs. Houston Baptist (11/25/07)       9 vs. Houston Baptist (11/25/07)         Assists       Season         Season       4 at James Madison (1/30/08)         4 vs. VMI (12/20/07)       Career         Career       4 at James Madison (1/30/08)         4 vs. VMI (12/20/07)       Vs. VMI (12/20/07)         Steason       2 vs. VMI (12/20/07)         Career       2 at James Madison (1/30/08)         2 vs. VMI (12/20/07)       Career         Career       2, four times, most recently at James Madison (1/30/08)         MINUTES       Season 33 vs. Houston Baptist (11/25/07)         3 at Wagner (11/20/07)       Career 33 vs. Houston Baptist (11/25/07)	Season 5 at James Madison (1/30/08)
Season         9 at Hampton (12/29/07)           9 vs. Houston Baptist (11/25/07)         9 at Hampton (12/29/07)           Q at Hampton (12/29/07)         9 at Hampton (12/29/07)           9 vs. Houston Baptist (11/25/07)         9 vs. Houston Baptist (11/25/07)           Assists         Season         4 at James Madison (1/30/08)           4 vs. VMI (12/20/07)         Career         4 at James Madison (1/30/08)           4 vs. VMI (12/20/07)         Steason         2 vs. VMI (12/20/07)           Steason         2 vs. VMI (12/20/07)         Career         2 vs. VMI (12/20/07)           BLOCKED SHOTS         Season         2 at James Madison (1/30/08)         2 vs. VMI (12/20/07)           Career         2, four times, most recently at James Madison (1/30/08)         Minutes         Season 33 vs. Houston Baptist (11/25/07)         33 at Wagner (11/20/07)           Career         33 vs. Houston Baptist (11/25/07)         33 at Wagner (11/20/07)         33 at Wagner (11/20/07)	Career 5 at James Madison (1/30/08)
9 vs. Houston Baptist (11/25/07) 9 at Hampton (12/29/07) 9 vs. Houston Baptist (11/25/07)           Assists Season         4 at James Madison (1/30/08) 4 vs. VMI (12/20/07)           Career         4 at James Madison (1/30/08) 4 vs. VMI (12/20/07)           Career         4 at James Madison (1/30/08) 4 vs. VMI (12/20/07)           Steason         2 vs. VMI (12/20/07)           Steason         2 vs. VMI (12/20/07)           Career         2, four times, most recently at James Madison (1/30/08)           MINUTES         Season 33 vs. Houston Baptist (11/25/07) 33 at Wagner (11/20/07)           Career         33 vs. Houston Baptist (11/25/07)	REBOUNDS
Career         9 at Hampton (12/29/07) 9 vs. Houston Baptist (11/25/07)           Assists         Season         4 at James Madison (1/30/08) 4 vs. VMI (12/20/07)           Career         4 at James Madison (1/30/08) 4 vs. VMI (12/20/07)           Career         2 vs. VMI (12/20/07)           Steason         2 vs. VMI (12/20/07)           Steason         2 vs. VMI (12/20/07)           Career         2, four times, most recently at James Madison (1/30/08)           MINUTES         Season 33 vs. Houston Baptist (11/25/07) 33 at Wagner (11/20/07)           Career         33 vs. Houston Baptist (11/25/07)	Season 9 at Hampton (12/29/07)
9 vs. Houston Baptist (11/25/07) Assists Season 4 at James Madison (1/30/08) 4 vs. VMI (12/20/07) Career 4 at James Madison (1/30/08) 4 vs. VMI (12/20/07) STEALS Season 2 vs. VMI (12/20/07) Career 2 vs. VMI (12/20/07) BLOCKED SHOTS Season 2 at James Madison (1/30/08) 2 vs. VMI (12/20/07) Career 2, four times, most recently at James Madison (1/30/08) MINUTES Season 33 vs. Houston Baptist (11/25/07) 33 at Wagner (11/25/07) Career 33 vs. Houston Baptist (11/25/07)	9 vs. Houston Baptist (11/25/07) Career 9 at Hampton (12/29/07)
Season         4 at James Madison (1/30/08) 4 vs. VMI (12/20/07)           Career         4 at James Madison (1/30/08) 4 vs. VMI (12/20/07)           STEALS         Season           Season         2 vs. VMI (12/20/07)           Career         2 vs. VMI (12/20/07)           BLOCKED SHOTS         Season           Season         2 at James Madison (1/30/08) 2 vs. VMI (12/20/07)           Career         2, four times, most recently at James Madison (1/30/08)           MINUTES         Season 33 vs. Houston Baptist (11/25/07) 33 at Wagner (11/20/07)           Career         33 vs. Houston Baptist (11/25/07)	9 vs. Houston Baptist (11/25/07)
Season         4 at James Madison (1/30/08) 4 vs. VMI (12/20/07)           Career         4 at James Madison (1/30/08) 4 vs. VMI (12/20/07)           STEALS         Season           Season         2 vs. VMI (12/20/07)           Career         2 vs. VMI (12/20/07)           BLOCKED SHOTS         Season           Season         2 at James Madison (1/30/08) 2 vs. VMI (12/20/07)           Career         2, four times, most recently at James Madison (1/30/08)           MINUTES         Season 33 vs. Houston Baptist (11/25/07) 33 at Wagner (11/20/07)           Career         33 vs. Houston Baptist (11/25/07)	A 201070
4 vs. VMI (12/20/07)           Career         4 at James Madison (1/30/08) 4 vs. VMI (12/20/07)           STEALS         Season         2 vs. VMI (12/20/07)           Career         2 vs. VMI (12/20/07)           BLOCKED SHOTS         Season         2 at James Madison (1/30/08) 2 vs. VMI (12/20/07)           Career         2, four times, most recently at James Madison (1/30/08)         2 vs. VMI (12/20/07)           Career         2, four times, most recently at James Madison (1/30/08)         Minutes           Season 33 vs. Houston Baptist (11/25/07) 33 at Wagner (11/20/07)         Career 33 vs. Houston Baptist (11/25/07)	Season 4 at James Madison (1/30/08)
4 vs. VMI (12/20/07) STEALS Season 2 vs. VMI (12/20/07) Career 2 vs. VMI (12/20/07) BLOCKED SHOTS Season 2 at James Madison (1/30/08) 2 vs. VMI (12/20/07) Career 2, four times, most recently at James Madison (1/30/08) MINUTES Season 33 vs. Houston Baptist (11/25/07) 33 at Wagner (11/25/07) Career 33 vs. Houston Baptist (11/25/07)	4 vs. VMI (12/20/07)
STEALS         Season         2 vs. VMI (12/20/07)           Career         2 vs. VMI (12/20/07)           BLOCKED SHOTS         Season         2 at James Madison (1/30/08)           2 vs. VMI (12/20/07)         Career         2, four times, most recently at James Madison (1/30/08)           MINUTES         Season 33 vs. Houston Baptist (11/25/07)         33 at Wagner (11/20/07)           Career         33 vs. Houston Baptist (11/25/07)         33 at Wagner (11/20/07)	Career 4 at James Madison (1/30/08)
Season         2 vs. VMI (12/20/07)           Career         2 vs. VMI (12/20/07)           BLOCKED SHOTS         Season         2 at James Madison (1/30/08)           Season         2 at James Madison (1/30/08)         2 vs. VMI (12/20/07)           Career         2, four times, most recently at James Madison (1/30/08)         MINUTES           Season 33 vs. Houston Baptist (11/25/07)         33 at Wagner (11/20/07)           Career         33 vs. Houston Baptist (11/25/07)	4 (3. (10) (12/20/07)
Career 2 vs. VMI (12/20/07) BLOCKED SHOTS Season 2 at James Madison (1/30/08) 2 vs. VMI (12/20/07) Career 2, four times, most recently at James Madison (1/30/08) MINUTES Season 33 vs. Houston Baptist (11/25/07) 33 at Wagner (11/20/07) Career 33 vs. Houston Baptist (11/25/07)	
BLOCKED SHOTS Season 2 at James Madison (1/30/08) 2 vs. VMI (12/20/07) Career 2, four times, most recently at James Madison (1/30/08) MINUTES Season 33 vs. Houston Baptist (11/25/07) 33 at Wagner (11/20/07) Career 33 vs. Houston Baptist (11/25/07)	Career 2 vs. VMI (12/20/07)
Season 2 at James Madison (1/30/08) 2 vs. VMI (12/20/07) Career 2, four times, most recently at James Madison (1/30/08) MINUTES Season 33 vs. Houston Baptist (11/25/07) 33 at Wagner (11/25/07) Career 33 vs. Houston Baptist (11/25/07)	
2 vs. VMI (12/20/07) Career 2, four times, most recently at James Madison (1/30/08) MINUTES Season 33 vs. Houston Baptist (11/25/07) 33 at Wagner (11/20/07) Career 33 vs. Houston Baptist (11/25/07)	
at James Madison (1/30/08) <b>MINUTES</b> Season 33 vs. Houston Baptist (11/25/07) 33 at Wagner (11/20/07) Career 33 vs. Houston Baptist (11/25/07)	2 vs. VMI (12/20/07)
Season 33 vs. Houston Baptist (11/25/07) 33 at Wagner (11/20/07) Career 33 vs. Houston Baptist (11/25/07)	Career 2, four times, most recently
Season 33 vs. Houston Baptist (11/25/07) 33 at Wagner (11/20/07) Career 33 vs. Houston Baptist (11/25/07)	MINUTES
Career 33 vs. Houston Baptist (11/25/07)	Season 33 vs. Houston Baptist (11/25/07)
33 at Wagner (11/20/07)	33 at Wagner (11/20/07)
	33 at Wagner (11/20/07)





- Shared team-high rebounding honors with six off the bench at George Mason (2/27/08)
- Scored seven points off the bench at UNCW (2/13/08) and at Towson (2/16/08)
- Equaled career-highs with four assists and two blocked shots, while connecting on 4-of-5 from the free throw line at JMU (1/30/08)

• Scored what proved to be the game-winning conventional 3-point play with 1:26 left against Northeastern as part of his 10-point second half

· Led the Tribe with 12 points against NU on 5-of-8 from the field

• Came up with four big free throws and an important offensive rebound in the final two minutes of the comeback victory over James Madison (1/9/08)

• Provided an important spark for the Tribe in the victory over Fairfield (12/31/07), scoring 12 points and converting a pair of conventional 3-point plays, while also knocking down two 3-point field goals

• Equalled his career-high with nine rebound at Hampton (12/29/07)

• Came off the bench and scored a career-high 16 points to lead W&M past Montreat (12/22/07)

**VS. VCU** 

MARCH 1, 2008 | WILLIAMSBURG, VA. | 7:00 PN

33

• Tallied his second straight game with double-digit points, scoring 10 points on 4-of-5 shooting to go along with a career-high two 3-pointers at Richmond (11/28/07)

• Narrowly missed a double-double with 12 points and nine rebounds against Houston Baptist (11/25/07)

- · His point and rebounding totals were career highs, while he shot 5-of-8 from the floor
- Blocked a career-high two shots at Wagner (11/20/07)
- Pulled down five rebounds while dishing out two assists at N.C. State (11/15/07)
- Pulled down six rebounds in a start against No. 5 Georgetown (11/10/07)

• Equalled his then-career high with eight points against Georgia State (1/27/07), including a thunderous baseline dunk

• Tallied a season-high eight points on 3-of-5 from the field to go along with a career-best seven rebounds against Delaware (2/15/06)

N10       at Georgetown       29       1-3       .333       0-0       .000       0-0       .000       1-5       6       2       1       1       0       0         N15       at N.C. State       32       3-8       .375       0-2       .000       2-2       1.000       3-2       5       2       2       0       1       0       0         N20       • at Wagner       33       4-11       .364       0-3       .000       0-0       .000       2-1       3       5       2       2       0       0         N25       • Houston Baptist       33       5-8       .625       0-1       .000       2-2       1.000       4-5       9       3       2       1       0       0       12         N28       • at Richmond       29       4-5       .800       2-3       .667       0-0       .000       0-3       3       0       1       1       0       11						2007	00 0	CAME			стат	тетт	~~				
N10         • at Georgetown         29         1-3         .333         0-0         .000         0-0         .000         1-5         6         2         1         1         0         0         .000           N15         • at N.C. State         32         3-8         .375         0-2         .000         2-2         1.000         3-2         5         2         2         0         1         0         2           N20         • at Wagner         33         4-11         .364         0-3         .000         0-0         .000         2-1         3         5         2         0         0         4           N25         • Houston Baptist 33         5-8         .625         0-1         .000         2-2         1.000         4-5         9         3         2         1         0         0         1           N28         • at Richmond         29         4-5         .800         2-3         .667         0-0         .000         0-3         3         0         1         1         0         1	Date	Opp N												то	в	s	Pts
N15         • at N.C. State         32         3-8         .375         0-2         .000         2-2         1.000         3-2         5         2         2         0         1         0         4           N20         • at Wagner         33         4-11         .364         0-3         .000         0-0         .000         2-1         3         5         2         2         0         0         4           N25         • Houston Baptist         33         5-8         .625         0-1         .000         2-2         1.000         4-5         9         3         2         1         0         1           N28         • at Richmond         29         4-5         .800         2-3         .667         0-0         .000         0-3         3         0         1         1         0         11	N10	<ul> <li>at Georgetown</li> </ul>	29	1-3	.333	0-0	.000	0-0	.000	1-5	6	2	1	1	0	0	2
N28 • at Richmond 29 4-5 .800 2-3 .667 0-0 .000 0-3 3 0 1 1 1 0 10	N15	<ul> <li>at N.C. State</li> </ul>	32	3-8	.375	0-2	.000	2-2	1.000	3-2		2	2		1	0	8
N28 • at Richmond 29 4-5 .800 2-3 .667 0-0 .000 0-3 3 0 1 1 1 0 10	N20	<ul> <li>at Wagner</li> </ul>	33	4-11	.364	0-3	.000	0-0	.000	2-1	3	5	2	2	0	0	8
N28 • at Richmond 29 4-5 .800 2-3 .667 0-0 .000 0-3 3 0 1 1 1 0 10	N25	<ul> <li>Houston Baptist</li> </ul>	33	5-8	.625	0-1	.000	2-2	1.000	4-5	9	3	2	1	0	0	12
D5 • at VCU 25 2-5 400 0-2 000 0-0 000 2-3 5 3 3 3 1 0 4	N28	<ul> <li>at Richmond</li> </ul>	29	4-5	.800	2-3	.667	0-0	.000	0-3	3	0		1	1	0	10
	D5	<ul> <li>at VCU</li> </ul>	25	2-5	.400	0-2	.000	0-0	.000	2-3	5	3	3	3	1	0	4
D7 • at North Florida 15 1-3 .333 0-0 .000 0-0 .000 2-2 4 4 2 0 0 0	D7	<ul> <li>at North Florida</li> </ul>	15	1-3	.333	0-0	.000	0-0	.000	2-2	4	4	2	0		0	2
D20 • VMI 23 2-3 .667 0-0 .000 1-2 .500 1-2 3 1 4 5 2 2	D20	• VMI	23	2-3	.667	0-0	.000	1-2	.500	1-2					2	2	5
	D22	Montreat	21	7-11	.636	0-1	.000	2-2	1.000	3-3			2			0	16
D29 • at Hampton 30 3-10 .300 0-2 .000 1-2 .500 4-5 9 1 2 3 1 0	D29	<ul> <li>at Hampton</li> </ul>	30	3-10	.300	0-2	.000	1-2	.500	4-5	9	1	2	3	1	0	7
	D31	<ul> <li>Fairfield</li> </ul>	24	4-7	.571	2-4	.500	2-2	1.000	0-3		1	1	1	0	0	12
	J2	<ul> <li>Delaware</li> </ul>		0-4	.000	0-2	.000	0-0	.000		2					0	0
J5 at Old Dominion 16 0-3 .000 0-0 .000 0-0 .000 2-2 4 2 1 3 0 0	J5	at Old Dominion	16	0-3	.000	0-0	.000	0-0	.000	2-2	4		1	3	0	0	0
J9 • James Madison 29 1-5 .200 0-3 .000 4-4 1.000 2-2 4 1 3 4 0 0 0	J9	<ul> <li>James Madison</li> </ul>	29	1-5	.200	0-3	.000	4-4	1.000	2-2		1	3	4	0	0	6
J12 • at Georgia State 22 1-3 .333 0-1 .000 1-2 .500 1-1 2 1 1 1 0 0	J12	<ul> <li>at Georgia State</li> </ul>	22	1-3	.333	0-1	.000					1	1		0	0	3
J16 Northeastern 24 5-8 .625 1-1 1.000 1-3 .333 1-2 3 1 1 2 0 1 1	J16		24	5-8	.625	1-1	1.000	1-3	.333	1-2	3	1	1	2	0	1	12
J19 Towson 24 0-4 .000 0-1 .000 2-2 1.000 1-5 6 2 1 2 0 1	J19	Towson	24	0-4	.000	0-1	.000	2-2	1.000	1-5		2	1			1	2 5
J19 Towson 24 0-4 .000 0-1 .000 2-2 1.000 1-5 6 2 1 2 0 1 J23 at Drexel 27 2-5 .400 1-2 .500 0-0 .000 0-3 3 3 1 0 0 1 J26 Old Dominion 20 0-1 .000 0-1 .000 0-0 .000 0-3 3 2 1 1 0 0 0	J23	at Drexel	27	2-5	.400	1-2	.500	0-0	.000	0-3		3	1	0		1	5
J26 Old Dominion 20 0-1 .000 0-1 .000 0-0 .000 0-3 3 2 1 1 0 0	J26	Old Dominion	20	0-1	.000	0-1	.000	0-0	.000	0-3	3	2	1	1	0	0	0
J30 at James Madison 27 0-2 .000 0-1 .000 4-5 .800 1-3 4 4 4 4 2 1	J30	at James Madison	27	0-2	.000	0-1	.000	4-5	.800	1-3				4	2	1	4
F2 UNC Wilmington 21 0-4 .000 0-2 .000 2-3 .500 0-3 3 3 3 0 0 0 2		UNC Wilmington	21	0-4	.000	0-2	.000	2-3	.500	0-3			3			0	2 2
F6 Hofstra 24 1-1 1.000 0-0 .000 0-0 .000 0-3 3 0 1 2 1 0	F6		24	1-1	1.000	0-0	.000	0-0	.000	0-3	3	0	1	2	1	0	2
F9 at Northeastern 15 0-2 .000 0-1 .000 1-2 .500 0-3 3 0 0 1 0 0	F9	at Northeastern	15	0-2	.000	0-1	.000	1-2	.500	0-3	3	0	0	1	0	0	1
F13 at UNCW 21 3-6 .500 1-3 .333 0-0 .000 0-0 0 0 1 0 0 0	F13	at UNCW	21	3-6	.500	1-3	.333	0-0	.000	0-0	0	0	1	0	0	0	7
F16 at Towson 22 3-5 .600 1-2 .500 0-0 .000 2-0 2 3 1 2 0 1	F16	at Towson	22	3-5	.600	1-2	.500	0-0	.000	2-0	2	3	1	2	0	1	7
F20 Drexel 15 0-2 .000 0-1 .000 0-0 .000 0-2 2 0 0 0 0 0	F20	Drexel	15	0-2	.000	0-1	.000	0-0	.000	0-2	2	0	0	0	0	0	0
F23 Loyola (Chicago) 16 1-1 1.000 1-1 1.000 0-0 .000 1-1 2 0 0 2 0 1	F23	Loyola (Chicago)	16	1-1	1.000	1-1	1.000	0-0	.000	1-1	2	0	0	2	0	1	3
F27 at George Mason 21 0-1 .000 0-0 .000 0-0 .000 1-5 6 0 0 2 1 1 0	F27		21	0-1	.000	0-0	.000	0-0	.000	1-5	6	0	0	2	1	1	0
M1 VCU		VCU															
Games started	<ul> <li>Gam</li> </ul>	nes started															

DARNE	DARNELL'S CAREER STATISTICS															
Season	G-GS	Min-Avg	FG-A	Pct	3FG-A	Pct	FT-A	Pct	OR-DR	Reb-Avg	PF-FO	Α	то	Blk	St	Pts-Avg
2005-06	21-1	237-11.3	23-60	.383	4-18	.222	5-8	.625	14-32	46-2.2	5-0	13	13	3	3	55-2.6
2006-07	28-2	292-10.4	20-52	.385	4-14	.286	8-18	.444	12-37	49-1.8	31-0	18	20	5	4	52-1.9
2007-08	28-13	659-23.5	53-131	.405	9-40	.225	25-34	.735	34-74	108-3.9	48-1	43	45	12	9	140-5.0
Career	77-16	1188-15.4	96-243	.395	17-72	.236	38-60	.633	60-143	203-2.6	84-1	74	78	20	16	247-3.2

DARNE	DARNELL'S CAA STATISTICS															
Season	G-GS	Min-Avg	FG-A	Pct	3FG-A	Pct	FT-A	Pct	OR-DR	Reb-Avg	PF-FO	Α	то	Blk	St	Pts-Avg
2005-06	15-1	174-11.6	16-47	.340	2-13	.154	5-8	.625	12-23	35-2.3	3-0	9	10	3	3	39-2.6
2006-07	16-0	167-10.4	11-30	.367	2-10	.200	7-13	.538	7-21	28-1.8	19-0	8	6	2	2	31-1.9
2007-08	17-4	374-22.0	18-61	.295	4-23	.174	15-22	.682	13-42	55-3.2	29-0	24	29	5	6	55-3.2
Career	48-5	715-14.9	45-138	.326	8-46	.174	27-43	.628	32-86	118-2.5	51-0	41	45	10	11	125-2.6

## Ъ Jr. - G - 6-1 - 186 - Jersey City, N.J./St. Anthonys



 Must sitout the 2007-08 season due to NCAA transfer rules and will be eligible to play for the Tribe during the 2008-09 season after spending his first two seasons at Arkansas Helped the Razorbacks advance to the NCAA Tournament and produce a pair of 20-win seasons

• Finished with a career-high 10 points on 2-of-4 shooting from 3-point range to go along with three rebounds and three assists, while playing 25 minutes in a start against Mississippi State (2/14/07)

· Dished out four or more assists on five occasions, including five in victories over UMKC (12/2/06) and Oakland (12/14/06)

 In his collegiate debut against Portland State (11/18/05), scored seven points to go along with six assists and four rebounds

Hit a halfcourt, bank shot at the halftime buzzer to give Arkansas a 39-36 lead against

- Texas Tech and the play was voted second on ESPN's "Plays of the Day" for Dec. 21
- · Missed his senior season due to a broken bone in his right foot

 As a junior, led St. Anthony to a 30-0 record and a national ranking of No. 2 in the country by USAToday

• Averaged 15 points, eight assists and four steals per game under the direction of legendary high school coach Bob Hurley

· Garnered second-team all-state honors and first-team all-junior accolades that season

• Prior to his injury, was rated the No. 128 player nationally by recruiting website Rivals. com

 Father, Bob McCurdy, played at Richmond and earned All-America honors, while leading the nation in scoring with 33 points per game in 1975

 Mother, Cindy, is a part of the well-known Shepherd family from Indiana, which includes her father (William) and brothers (Billy and Dave) are all in the Indiana High School Basketball Hall of Fame, and both Billy (1968) and Dave (1970) were named Indiana Mr. Basketball

McCURDY'S 2007-08 GAME-BY-GAME STATISTICS FG-A Pct 3FG-A Pct FT-A Pct 0-D Tot PF A

DNP

DNP DNP

DNP

DNP

DNF

DNF

DNF

DNP

DNF

DNF

DNP

DNP

DNF DNP DNP

DNP DNF

DNF

DNP DNF

DNF

DNP

DNP

DNP

## **SINGLE-GAME HIGHS**

#### POINTS Season

10 at Mississippi St. (2/14/07) Career 10, vs. Texas-Pan American (12/30/05)

FIELD GOALS Season

Career 4, vs. Texas-Pan Am. (12/30/05)

FIELD GOAL ATTEMPTS Season 8 vs. Texas-Pan Am. (12/30/05) Career

#### 3-POINT FIELD GOALS

Season Career 2. four times, most recent at Mississippi St. (2/14/07)

#### **3-POINT FIELD GOAL ATTEMPTS**

Season 4 at Mississippi St. (2/14/07) Career 4 vs. Western Illinois (1/1/06)

#### **FREE THROWS**

Season Career 3, five times, most recent vs. Tennessee (2/24/07)

#### FREE THROW ATTEMPTS

Season Career 4, fivetimes, most recent vs. Tennessee (2/24/07)

#### REBOUNDS Season

Assists

Season

Career

4, three times, most recent Career vs. Louisiana Tech (12/30/06)

Career 6 vs. Portland St. (11/18/05)

STEALS Season 3 vs. Southern Illinois (11/23/06) Career 3 vs. Western Illinois (1/1/06)

#### **BLOCKED SHOTS** Season

1 at Florida (1/9/07)

MINUTES Season

25 at Mississippi St. (2/14/07) Career

F20 F23 F27 M1 Loyola (Chicago) at George Mason VCU · Games started

**Opp** at Georgetown at N.C. State

at Wagner Houston Baptist

at North Florida VMI Montreat

at Hampton Fairfield Delaware at Old Dominion

James Madison

at Georgia State

Old Dominion at James Madison UNC Wilmington

at Northeastern at UNCW

Towson at Drexel

Hofstra

at Towson Drexel

at Richmond

at VCU

Min

7:00

Ż

LLIAMSBURG.

**MARCH 1.2008** 

VGU

S.

Date N10 N15

N20 N25 N28 D5

D7 D20 D22 D29 D31 J2 J5 J9 J12 J16 J19 J23

J26 J30 F2

F6

F9 F13 F16

#### McCURDY'S CAREER STATISTICS

Season	G-GS	Min-Avg	FG-A	Pct	3FG-A	Pct	FT-A	Pct	OR-DR	Reb-Avg	PF-FO	Α	то	Blk	St	Pts-Avg
2005-06^	30-0	232-7.7	18-56	.321	11-32	.344	7-10	.700	3-21	24-0.8	22-0	40	18	0	6	54-1.8
2006-07^	31-6	288-9.3	12-41	.293	8-23	.348	22-29	.759	2-29	31-1.0	40-1	40	32	1	12	54-1.7
2007-08					Resł	nirt (Trar	nsfer)									
Career	61-6	520-8.5	30-97	.309	19-55	.345	29-39	.744	5-50	55-0.9	62-1	80	50	1	18	108-1.8

то в s Pts

^ at Arkansas



#### SINGLE-GAME HIGHS

#### POINTS

Season 10 vs. Houston Baptist (11/25/07) Career 10 vs. Houston Baptist (11/25/07)

#### FIELD GOALS

Season 3 vs. Houston Baptist (11/25/07) Career 3 vs. Houston Baptist (11/25/07)

#### FIELD GOAL ATTEMPTS

Season	5 at Richmond (11/28/07)
Career	5 at Richmond (11/28/07)

#### 3-POINT FIELD GOALS

Season	None
Career	None

#### 3-POINT FIELD GOAL ATTEMPTS

Season	None
Career	1 vs. James Madison (1/9/08)
	1 at George Mason (1/29/05)

#### FREE THROWS

Season	4 vs. VMI (12/20/07)
	4 vs. Houston Baptist (11/25/07)
Career	4 vs. VMI (12/20/07)
	4 vs. Houston Baptist (11/25/07)

#### FREE THROW ATTEMPTS

Season	4 vs. VMI (12/20/07)
	4 vs. Houston Baptist (11/25/07)
Career	4 vs. VMI (12/20/07)
	4 vs. Houston Baptist (11/25/07)

#### REBOUNDS

Season	7 at Richmond (11/28/07
Career	7 at Richmond (11/28/07

#### Assists

Career

Season	2 at North Florida (12/7/07)
	2 vs. Houston Baptist (11/25/07)
Career	2 at North Florida (12/7/07)
	2 vs. Houston Baptist (11/25/07)
<b>S</b> TEALS	
Season	1, three times, most recenlty
	vs.Northeastern (1/16/08)
Career	1, seven times, most recently
	vs.Northeastern (1/16/08)
_	
BLOCKED	
Season	1 at Georgia State (1/12/08)
Career	1, three times, most recently
	at Georgia State (1/12/08)
MINUTES	
Season	22 at Richmond (11/28/07)

22 at Richmond (11/28/07)





• Knocked down his first career 3-pointer to push the W&M lead back to five after Towson cut the deficit to its closest at 38-36

Came off the bench and had a huge contribution in the final nine minutes at Georgia State (1/12/08) as he scored four points and came up with a huge block on the defensive end
Started his first game in three seasons and finished with four points against Montreat

(12/22/07)

• Made an impact off the bench for the second straight game finishing with six points and a game and career high seven rebounds at Richmond (11/28/07)

• Provided a valuable spark off the W&M bench, scoring a career-high 10 points, while pulling down a career best four rebounds against Houston Baptist (11/25/07)

• Saw four minutes of action in W&M's exhibition contest against St. Andrews and pulled down a rebound

• Equalled a career-high playing 18 minutes off the bench at James Madison and pulled down a season-high three rebounds

• Came off the bench and provided a spark in 11 minutes of action against UNC Wilmington (2/3/07)

• Equalled his career high against the Seahawks for four points on 2-of-2 shooting to go along with a blocked shot

• Capped the Tribe's 81-65 win over Georgia State (1/27/07) with a two-handed dunk

 Saw first action of the 2006-07 season against Wagner (11/20/06) and scored two points

- · Walk on forward from Burke, Va.
- Appeared in nine games, averaging 0.3 points and 0.7 rebounds per game in 2005-06
- Notched a season-high two points in six minutes of action at Towson (12/3/05)

• Pulled down a season-high three rebounds in the season-opening victory over Maine (11/18/05)

• Scored a career-high four points against Longwood (12/1/04)

• Pulled down four rebounds, including three offensive, at UNC Greensboro (12/20/04)

		_					~ ~ ~ ~ ~	-		<b>CT</b> 4 7						
Dete	0				3FG-A		GAME-		JAME 0-D		PF		то	в	s	Pts
Date N10	<b>Opp</b> at Georgetown	Min	FG-A	Pct	3FG-A	Pct	FT-A DNP	Pct	0-D	Tot	PF	Α	то	в	5	Pts
N15	at N.C. State	5	0-0	.000	0-0	.000	0-0	.000	0-0	0	0	0	0	0	0	0
N20	at Wagner	Ŭ	00	.000	00	.000	DNP	.000	00	Ŭ	Ŭ	Ŭ	0	0	0	0
N25	Houston Baptist	18	3-4	.750	0-0	.000	4-4	1.000	1-3	4	2	2	2	0	1	10
N28	at Richmond	22	2-5	.400	0-0	.000	2-2	1.000	5-2	7	1	1	2	0	1	6
D5	at VCU	7	0-1	.000	0-0	.000	0-0	.000	0-1	1	1	0	0	0	0	0
D7	at North Florida	9	2-3	.667	0-0	.000	0-0	.000	2-1	3	0	2	0	0	0	4
D20	VMI	15	1-2	.500	0-0	.000		1.000	1-2	3	2	1	2	0	0	6
D22	<ul> <li>Montreat</li> </ul>	13	1-1	1.000	0-0	.000		1.000	0-0	0	1	1	1	0	0	4
D29	at Hampton						DNP									
D31	Fairfield						DNP									
J2	Delaware	0		4 000	0.0	000	DNP	000	0.0	0	0	0	0	0	0	0
J5 J9	at Old Dominion James Madison	8 8	1-1 0-1	1.000	0-0 0-1	.000. 000.	0-0 0-1	.000. .000	0-0 0-0	0 0	0 1	0 0	0	0 0	0 0	2
J9 J12	at Georgia State	8	1-1	.000	0-1	.000		1.000	0-0	0	0	0	2 2	1	0	0 4
J12	Northeastern	15	1-1	.500	0-0	.000	2-2 1-2	.500	1-1	2	1	0	0	ó	1	3
J19	Towson	11	1-2	.500	1-1	1.000	1-2	.500	0-0	0	Ó	2	0	ő	ò	4
J23	at Drexel	2	0-0	.000	0-0	.000	0-0	.000	0-0	0	ŏ	ō	ő	ŏ	ŏ	0 0
J26	Old Dominion	3	0-0	.000	0-0	.000	0-0	.000	0-0	ŏ	ŏ	õ	ŏ	ŏ	ŏ	ŏ
J30	at James Madiso	n 4	0-0	.000	0-0	.000	0-0	.000	0-0	ŏ	1	ŏ	ŏ	ŏ	Ő	ŏ
F2	UNC Wilmington	1	0-0	.000	0-0	.000	0-0	.000	0-0	Ō	Ó	1	Ō	Ō	Ō	Ō
F6	Hofstra	0+	0-0	.000	0-0	.000	0-0	.000	0-0	0	Ó	0	0	Ó	0	0
F9	at Northeastern	17	0-0	.000	0-0	.000	0-0	.000	0-1	1	3	0	1	0	0	0
F13	at UNCW						DNP									
F16	at Towson						DNP									
F20	Drexel						DNP									
F23	Loyola (Chicago)	1	0-0	.000	0-0	.000	0-0	.000	0-0	0	0	0	0	0	0	0
F27	at George Mason	3	0-0	.000	0-0	.000	0-0	.000	0-0	0	1	0	0	0	0	0
M1	VCU															
<ul> <li>Gan</li> </ul>	nes started															

STRATTON'S CAREER STATISTICS																
Season	G-GS	Min-Avg	FG-A	Pct	3FG-A	Pct	FT-A	Pct	OR-DR	Reb-Avg	PF-FO	Α	то	Blk	St	Pts-Avg
2004-05	14-1	82-5.9	5-9	.556	0-1	.000	2-2	1.000	7-7	14-1.0	6-0	2	5	0	1	12-0.9
2005-06	9-0	24-2.7	1-3	.333	0-0	.000	1-2	.500	2-4	6-0.7	1-0	1	1	1	2	3-0.3
2006-07	9-0	48-5.3	4-5	.800	0-0	.000	1-3	.333	1-3	4-0.4	7-0	1	3	1	1	9-1.0
2007-08	20-1	170-8.5	13-23	.565	1-2	.500	16-19	.842	10-11	21-1.1	15-0	10	12	1	3	43-2.2
Career	52-2	324-6.2	23-40	.575	1-3	.333	20-26	.769	20-25	45-0.9	29-0	14	21	3	7	67-1.3

#### STRATTON'S CAA STATISTICS G-GS Min-Avg Pct 3FG-A OR-DR Reb-Avg PF-FO то Pts-Avg Season FG-A Pct FT-A Pct Α Blk St 2004-05 51-7.3 2-3 .667 .000 0-0 .000 2-3 5-0.7 3-0.4 4-0.6 0-1 6-0 8-0 3-0.4 7-1.2 2005-06 .500 0-0 1-2 .500 .333 1-0 18-2 3 .000 3-0.5 2006-07 000 7-0 6-0 41-68 3-4 0-00 - 3500 8-0 13-1.0 4-8 4-0.3 2007-08 13-0 87-6. 500 4-7 34-1 197-5.8 10-17 588 .500 3-12 15-0.4 22-0 1 - 36-12 27-0.8 Career 10

MARCH 1, 2008 | WILLIAMSBURG, VA. | 7:00 PM

35

VS. VCU |

# Fr. - F - 6-9 - 210 - Holly Springs, N.C./Middle Creek



**SINGLE-GAME HIGHS** 

9 vs. Montreat (12/22/07)

9 vs. Montreat (12/22/07)

4 vs. Montreat (12/22/07)

4 vs. Montreat (12/22/07)

9 vs. Montreat (12/22/07)

9 vs. Montreat (12/22/07)

2 vs. Drexel (2/20/08) 2 at North Florida (12/7/07)

2 vs. Drexel (2/20/08)

2 vs. Drexel (2/20/08)

2 vs. Drexel (2/20/08)

2 at North Florida (12/7/07)

2 at North Florida (12/7/07)

2 at North Florida (12/7/07)

4 at Towson (2/16/08)

4 at Towson (2/16/08)

POINTS Season

Career

REBOUNDS

**FREE THROWS** 

FREE THROW ATTEMPTS

FIELD GOALS

FIELD GOAL ATTEMPTS

3-POINT FIELD GOALS

3-POINT FIELD GOAL ATTEMPTS

#### · Helped limit Drexel's leading scorer and rebounder Frank Elegar to just nine points and five rebounds with his exceptional post defense

· Finished with four points against the Dragons and his lay-up gave W&M the lead for good in the second half

• Ranked second on the Tribe squad in points (8) and rebounds (5) in the loss at Towson (2/16/08)

 Played a career-best 21 minutes and turned in a solid all-around performance with six points on 3-of-4 shooting to go along with two rebounds, two blocks and two assists at UNCW (2/13/08)

· Came off the bench and scored on a post-move lay-off on his first touch at Northeastern (2/9/08), also pulled down an offensive rebound against the Huskies

Made his W&M CAA debut against James Madison (1/9/08)

• Pulled down a team-high seven rebounds and tallied eight points in 17 minutes off the bench against Montreat (12/22/07)

• Scored his first collegiate points at North Florida (12/7/07) finishing with six while also pulling down three rebounds in 16 minutes of action

• Was a perfect 2-of-2 from the field and the free throw line against the Ospreys

• Saw the first action of his W&M career, coming off the bench to play five minutes at N.C. State (11/15/07)

• During his senior campaign, led Middle Creek to its first Tri-Eight Conference champion-

ship and the school's first-ever 4-A state playoff appearance and victory

· A three-time all-conference player

· Selected as a North Carolina All-Star for the 10th Annual Carolinas All-State Classic and led his team in rebounding with 10

A McDonald's All-American nominee

• As a senior, scored 17 points and pulled down 11 rebounds to help Middle Creek to a

59-46 victory over Apex in the Tri-Eight Conference tournament

																	TTEBOORDO	
																	Season	7 vs. Montreat (12/22/07)
			КТТ	TS' 2	007-0		MF-BY	-GAN	AF ST	<b>ATTS</b>	TICS						Career	7 vs. Montreat (12/22/07)
Date	qqQ	Min	FG-A	Pct			FT-A	Pct	0-D	Tot	PF	A	то	в	s	Pts	00.00	
N10	at Georgetown						DNP											
N15	at N.C. State	5	0-0	.000	0-0	.000	0-0	.000	0-0	0	0	0	0	0	0	0	Assists	
N20	at Wagner						DNP										Season	2 at UNCW (2/13/08)
N25	Houston Baptist						DNP										Career	2 at UNCW (2/13/08)
N28	at Richmond						DNP										Oarcer	2 41 011011 (2/10/00)
D5 D7	at VCU at North Florida	16	2.2	1.000	0-0	.000	DNP	1.000	2-1	3	4	4	0	0	0	6		
D20	VMI	10	2-2	1.000	0-0	.000	DNP	1.000	2-1	3			0	0	0	0	STEALS	
D22	Montreat	17	4-9	.444	0-0	.000	0-0	.000	3-4	7	1	1	1	1	0	8	Season	
D29	at Hampton	8	0-1	.000	0-0	.000	0-0	.000	1-2	3 2	1	0 0	2	0	Ŭ 0	õ	Career	
D31	Fairfield	5	0-0	.000	0-0	.000	0-0	.000	2-0	2	1	0	4	1	0	0	Galeel	
J2	Delaware						DNP											
J5	at Old Dominion						DNP			-	-		-		-	-	BLOCKED SHOTS	
J9	James Madison	3	0-1	.000	0-0	.000	0-0	.000	0-0	0	0	0	0	0	0	0	Season	2 at UNCW (2/13/08)
J12 J16	at Georgia State Northeastern						DNP DNP											
J10 J19	Towson						DNP										Career	2 at UNCW (2/13/08)
J23	at Drexel						DNP											
J26	Old Dominion						DNP										MINUTES	
J30	at James Madiso	n					DNP										Season	21 at UNCW (2/13/08)
F2	UNC Wilmington						DNP											
F6	Hofstra	3	0-0	.000	0-0	.000	0-0	.000	0-0	0	0	0	0	0	0	0	Career	21 at UNCW (2/13/08)
F9	at Northeastern	4	1-2	.500	0-0	.000	0-0	.000	1-0	1	1	0	0	0	0	2		
F13	at UNCW	21 14	3-4 4-6	.750 .667	0-0 0-0	.000	0-0 0-0	.000	1-1 3-2	2	2	0 2 1	0 1	2 0	0	6 8		
F16 F20	at Towson Drexel	14	4-0 1-1	1.000	0-0	.000. .000		.000 1.000	3-2 0-1	5	1	1	0	0	0	8		
F20	Loyola (Chicago)		0-0	.000	0-0	.000	2-2 0-0	.000	0-1	1	Ó	ó	0	0	0	4		
F27	at George Masor		0-0	.000	0-0	.000	DNP	.000	0-1		0	0	0	0	0	0		
M1	VCU						DIN											
	nes started																	

#### KITTS' CAREER STATISTICS

	ATT O GAREER OTATIOTICO															
Season	G-GS	Min-Avg	FG-A	Pct	3FG-A	Pct	FT-A	Pct	OR-DR	Reb-Avg	PF-FO	Α	то	Blk	St	Pts-Avg
2007-08	12-0	109-9.1	15-26	.577	0-0	.000	4-6	.667	13-12	25-2.1	8-0	6	8	4	0	34-2.8
Career	12-0	109-9.1	15-26	.577	0-0	.000	4-6	.667	13-12	25-2.1	8-0	6	8	4	0	34-2.8

#### **KITTS' CAA STATISTICS** G-GS Min-Avg FG-A Pct 3FG-A Pct FT-A Pct OR-DR Reb-Avg PF-FO Α TO Blk St Pts-Avg Season 2007-08 54-9.0 9-14 .643 .000 1.000 6-0 0-0 9-1.5 2-2 5-4 9-1.5 6-0 54-9.0 9-14 .643 0-0 .000 1.000 4-0 20-3.3 Career

# VS. VCU | MARCH 1, 2008 | WILLIAMSBURG, VA. | 7:00 PM

# 2007-08 W&M MEN'S BASKETBALL GAMES NOTES

## GAME I #5/5 GEORGETOWN 68, W&M 53 NOVEMBER 10, 2007

## GAME 3 WAGNER 88, W&M 81 NOVEMBER 20, 2007

VS. VCU | MARCH 1, 2008 | WILLIAMSBURG, VA. | 7:00 PM

W8.M         fg         f	W&M       fg       fga       3-pt       relution       relution <threlition< th="">       relution</threlition<>
tot-fg       3-pt       rebounds         Georgetown       fg       fga       fg       fga       fg       fga       fg       fga       fg       fga	tot-fg         3-pt         reburds           Wagner         fg         fga         fga         fg         fga         fg         fga         f
Attendance: 11364 Score by Periods 1st 2nd Total William & Mary 30 23 53 Georgetown 35 33 68	Attendance: 875 Score by Periods 1st 2nd Total William & Mary 29 52 81 Wagner 31 57 88
GAME 2 #21/22 N.C. STATE 66, W&M 47 NOVEMBER 15, 2007	GAME 4 W&M 79, HOUSTON BAPTIST 70 NOVEMBER 25, 2007
tot-fg         3-pt         rebounds           02         Schneider, g         1         5         1         3         6         6         4         2         6         0         9         1         2         0         2         34           11         Mann, g         2         9         1         5         1         2         2         3         5         2         6         0         9         1         2         0         2         34           11         Mann, g         2         9         1         5         1         2         2         3         5         2         6         2         1         0         0         32           13         Kisielius, g         5         15         2         5         0         2         1         4         12         0         1         0         22           23         Darnell, f         3         8         0         2         2         2         3         2         5         0         1         0         0         1         0         0         1         0         0         1         1         0         <	tot-fg       3-pt       reburse         Houston Baptist       fg       fga       faa       faa       faa
W&M         fg         fg	tot-fg         3-pt         reburds         reburds         it         it<         it         it<         it<         it<         it<         it<         it<



	GAME 5 RICHMOND 58, W&M 55 NOVEMBER 28, 2007		GAME 7 W&M 68, NORTH FLORIDA 45 DECEMBER 7, 2007
W&M 13 Kisielius, f 15 Stein, f 23 Darnell, f 02 Schneider, 11 Mann, g 03 Sexton 04 Smith 20 Carrabine 22 Sumner 25 Stratton Team Totals TOTAL FG% 3-Pt. FG% F Throw %	2       7       0       1       0       0       0       4       4       4         1       4       0       0       0       1       4       5       2         4       5       2       3       0       0       0       1       4       5       2         4       5       2       3       0       0       0       3       3       0         2       9       2       7       2       2       1       5       6       2         4       7       4       6       1       2       0       2       2       1       5       6       2         4       10       0       0       0       0       3       3       1         0       1       0       0       0       0       1       1       0	2       0       1       0       1       26         10       1       1       1       0       29         8       7       1       0       2       36         13       3       2       0       0       30         0       0       2       0       0       7         10       0       1       0       16         0       0       0       0       1       22         3       5       14       14       2       4       200         %       Game: 39.2%       59.2%       59.2%       59.2%       59.2%	tot-fg       3-pt       rebunds         W&M       fg       fg<
	2 7 2 6 0 0 0 2 2 2 2 0 3 0 1 0 0 1 1 2 0 0 0 0 0 0 0 0 0 4 4 2 4 13 1 4 0 0 0 4 4 2 5 10 3 6 0 0 0 0 2 2 2 5 10 3 6 0 0 0 2 2 2 1	2       1       0       0       0       15         0       1       0       0       1       14         7       0       1       0       4       35         6       3       3       0       4       35         6       3       3       0       0       21         0       0       1       3       0       8         0       3       0       0       1       19         9       6       1       2       1       33         0       0       1       1       0       6         13       1       1       2       1       24         1       1       2       1       24       1         5       58       16       12       8       9       200         %       Game: 41.2%       5       5       5       5       5	F Throw %       1st Half: 6-9 66.7%       2nd Half: 4-12 33.3%       Game: 47.6%         tot-fg 3-pt       rebounds         North Florida       fg fga fg fga ft ft a of de tot pf tp a to blk s       min         31 Jones, D., f       1       0       0       1       1       2       3       10       0       0       0       1         15 Riley, g       1       2       0       1       1       2       3       1       0       0       0       11         15 Riley, g       1       2       0       0       2       3       1       2       3       2       0       0       0       11         15 Riley, g       2       7       0       2       3       1       2       3       4       0       2       2       1       1       1       2       0       0       3       2       2       0       3       2       2       0       3       2       <
Score by Periods William and Mary Richmond			Score by Periods1st2ndTotalWilliam & Mary363268North Florida232245
, <u>,</u>	GAME 6 VCU 71, W&M 57 DECEMBER 5, 2007		GAME 8 VMI 83, W&M 72 DECEMBER 20, 2007
W&M 04 Smith, f 13 Kisielius, f 23 Darnell, f 02 Schneider, 11 Mann, g 12 Barnett 15 Stein 20 Carrabine 20 Carrabine 22 Sumner 25 Stratton Team Totals	2       5       0       2       0       0       2       3       5       3         1       12       2       6       5       6       1       4       5       1         1       5       0       4       0       0       0       1       1       0         0       1       0       0       0       0       1       1       0         4       5       1       1       0       0       1       1       0         4       5       1       1       0       0       1       1       1       0         6       12       1       2       0       0       2       4       6       2         0       1       0       0       0       0       1       1       1         3       3       6       1       1       3       4       1         22       54       7       20       6       12       10       24       34       1	1       1       0       0       0       10         13       1       2       0       2       31         4       3       3       1       0       25         15       4       1       0       1       36         2       2       4       0       0       30         0       1       2       0       0       7         9       3       2       0       0       25         13       0       0       1       1       25         0       0       0       0       7         9       15       14       2       4       200	tot-fg         3-pt         rebounds           VMI         fg         fga         fga <thga< th="">         fga         fga</thga<>
TOTAL FG% 3-Pt. FG% F Throw %	1st Half: 10-25 40.0%         2nd Half: 12-29 41.4           1st Half: 2-9 22.2%         2nd Half: 5-11 45.5%           1st Half: 1-4 25.0%         2nd Half: 5-8 62.5%           tot-fg         3-pt           rebounds         2nd Half: 5-8 62.5%		3-Pt. FG% 1st Half: 7-19 36.8% 2nd Half: 4-16 25.0% Game: 31.4% F Throw % 1st Half: 3-6 50.0% 2nd Half: 13-22 59.1% Game: 57.1% tot-fg 3-pt rebounds W&M fg fga fg fga ft fta of de tot pf tp a to blk s min
VCU 01 Sanders, f, 15 Anderson, 03 Maynor, g 24 Shuler, g 05 Rozzell 11 Pishchalnił 12 Rodriguez 23 Kearse 42 Gwynn	fg         fga         fg         fga         ft         fta         of         de         tot         p           2         4         0         0         3         4         2         5         7         4           f         4         7         0         1         0         1         0         6         6           7         12         1         4         0         0         1         2         3         1           7         13         2         4         5         6         0         5         5         2           1         5         0         2         0         0         1         0         1	$ \begin{array}{cccccccccccccccccccccccccccccccccccc$	15       Stein, f       5       8       0       0       0       1       4       5       10       1       2       1       0       19         23       Darnell, f       2       3       0       0       1       2       1       2       1       0       1       2       1       2       1       0       19         23       Darnell, f       2       3       0       0       1       2       1       2       3       1       4       5       3       16       4       5       0       1       34         11       Mann, g       3       4       2       3       0       0       6       6       1       8       1       7       1       1       32         13       Kisielius, g       3       7       0       2       1       2       0       3       3       4       1       0 <td< td=""></td<>
Totals	28 55 5 17 10 13 6 25 31 1	3 71 16 8 7 11 200	TOTAL FG% 1st Half: 14-28 50.0% 2nd Half: 11-23 47.8% Game: 49.0%
		% Game: 50.9%	3-Pt. FG%         1st Half: 3-11 27.3%         2nd Half: 5-13 38.5%         Game: 33.3%           F Throw %         1st Half: 2-4 50.0%         2nd Half: 12-15 80.0%         Game: 73.7%
TOTAL FG% 3-Pt. FG% F Throw %	1st Half: 15-30 50.0%         2nd Half: 13-25 52.0           1st Half: 2-7 28.6%         2nd Half: 3-10 30.0%           1st Half: 4-4 100%         2nd Half: 6-9 66.7%		
3-Pt. FG% F Throw % Officials: Mike Ea	1st Half: 2-7 28.6%         2nd Half: 3-10 30.0%           1st Half: 4-4 100%         2nd Half: 6-9 66.7%           ades, Tim Nestor, Raymond Styons         W&M-None. VCU-None.	Game: 29.4%	Officials: Les Jones, Bryan Kersey, Zelton Steed Technical fouls: VMI-WILLIAMS, Reggie. William and Mary-None. Attendance: 2261 Score by Periods 1st 2nd Total

# 2007-08 W&M MEN'S BASKETBALL GAMES NOTES

## GAME 9 W&M 87, MONTREAT 52 DECEMBER 22, 2007

GAME 10
HAMPTON, 70, W&M 63
<b>DECEMBER 29, 2007</b>

Montreatfgfgafgfgaftftaofdetotftpftptptoblksmin23<Njoku, f159220333205032521Collazo, g71559220220212013324Rushing, g0400011233122113324Rushing, g0400011233122113324Rushing, g04001123312001824Rushing, g060112224321001822Whitside0601122111001213000000112200000011213200Totals165682812141014241852619213200Totals15Half: 2-1216.7%2725.9%2nd Half: 9-29 <td< th=""><th>tot-fga-ptreboundsFairfieldrebounds41Evanovich, f3624000444821002344Nero, f3612260062110002333Johnson, c1900126393302011420303615Allen, g11164702000&lt;</th></td<>	tot-fga-ptreboundsFairfieldrebounds41Evanovich, f3624000444821002344Nero, f3612260062110002333Johnson, c1900126393302011420303615Allen, g11164702000<
GAME 10 HAMPTON, 70, W&M 63 DECEMBER 29, 2007	GAME 12 DELAWARE 58, W&M 51 JANUARY 2, 2008
tot-fg         3-pt         rebounds           W&M         fg         fga	tot-fg         3-pt         rebounds           Delaware         fg         fga         fg         fga         ft         ft         of         de         tot         pf         tp         a         to         blk         s         min           01         Egerson, g         4         10         1         5         6         6         1         8         9         1         15         3         4         0         2         37           11         Dawson, g         7         14         1         3         0         0         3         3         6         0         15         1         2         1         0         35           14         Johnson, g         1         6         0         2         7         8         2         3         5         4         9         2         0         1         35           15         Countriey, f         2         8         0         1         3         4         1         6         7         3         7         0         1         0         3         26
22       Summer, g       6       14       1       3       1       2       5       0       5       1       14       0       2       0       1       26         23       Darnell, f       3       10       0       2       1       2       4       5       9       1       7       2       3       1       0       20       1       26         00       Hess       2       3       0       0       2       1       2       4       5       9       1       7       2       3       1       0       30         00       Hess       2       3       0       0       0       2       1       1       0       0       0       7       703       Sexton       0       1       0       0       0       0       1       1       1       0       0       2       1       3       4       2       6       1       13       1       0       0       3       2       0       1       1       0       0       2       2       3       1       0       0       3       0       0       0       3	21       Boney       1       1       2       3       0       0       1       5       1       2       0       0       1       5       1       2       0       0       1       1       1       0       0       1       1       1       0       0       1       1       1       0       0       1       1       1       0       0       1       1       1       0       0       1       1       1       0       0       1       1       1       0       0       0       1       1       1       0       0       0       1       1       1       0
22       Summer, g       6       14       1       3       1       2       5       0       5       1       14       0       2       0       1       26         23       Darnell, f       3       10       0       2       1       2       4       5       9       1       7       2       3       1       0       30         00       Hess       2       3       0       0       0       2       1       1       0       0       0       7       3       0       0       0       1       1       1       0       0       0       0       0       1       1       1       0       0       0       0       0       1       1       1       0       0       0       1       1       1       0       0       0       1       1       1       0       0       0       1       1       1       1       0       0       1       1       1       1       0       1       0       1       0       1       0       1       0       1       1       1       1       0       1       1       1	Consey       1       1       1       1       2       3       0       0       1       5       1       1       0       1       1       1       1       1       1       1       1       1       1       1       1       1       1       1       1       1       1       1       0       0       1       1       1       0       0       1       1       1       0       0       1       1       1       0       0       1       1       1       0       0       1       1       1       1       0       0       1       1       1       1       0       0       1       1       1       1       0       0       1       1       1       1       0       0       0       1
22       Summer, g       6       14       1       3       1       2       5       0       5       1       14       0       2       0       1       26         23       Darnell, f       3       10       0       2       1       2       4       5       9       1       7       2       3       1       0       30         00       Hess       2       3       0       0       0       1       1       1       0       0       0       7       3         03       Sexton       0       1       0       0       0       1       1       1       0       0       0       0       0       1       1       1       0       0       0       1       1       1       0       0       0       1       1       1       0       0       0       1       1       1       0       0       0       1       1       1       1       0       0       0       1       1       1       1       0       0       1       1       1       1       0       0       1       1       1       1       0 </td <td>21       Boney       1       1       1       2       3       0       0       1       5       1       2       1       0       0       1       1       1       1       1       1       1       1       1       1       1       1       0       0       1       1       1       0       0       1       1       1       0       0       1       1       1       0       0       0       1       1       1       0       0       0       1       1       1       0       0       0       1       1       1       1       0       0       0       1       1       1       0       0       0       1       1       1       1       0       0       0       1</td>	21       Boney       1       1       1       2       3       0       0       1       5       1       2       1       0       0       1       1       1       1       1       1       1       1       1       1       1       1       0       0       1       1       1       0       0       1       1       1       0       0       1       1       1       0       0       0       1       1       1       0       0       0       1       1       1       0       0       0       1       1       1       1       0       0       0       1       1       1       0       0       0       1       1       1       1       0       0       0       1



40

# 2007-08 W&M MEN'S BASKETBALL GAMES NOTES

GAME 15

## GAME 13 W&M 70, OLD DOMINION 61

000	GAME 13 W&M 70, OLD DOMINION 61 JANUARY 5, 2008	GAME 15 W&M 60, GEOGIA STATE 58 JANUARY 12, 2008
	W&W         fg	tot-fg         3-pt         rebounds           15         Stein, f         2         4         0         0         2         2         1         2         3         3         6         2         3         0         0         23           23         Darnell, f         1         3         0         1         2         1         2         3         3         6         2         3         0         0         22           22         Schneider, g         4         7         2         4         0         0         1         6         7         0         10         3         1         0         0         2           22         Schneider, g         4         7         2         4         0         0         1         6         7         0         10         3         1         0         0         3           22         Summer, g         4         10         3         8         0         1         1         1         5         0         1         1         0         2         3         0         2         3         0         2         3         0
	TOTAL FG%         1st Half: 10-25 40.0%         2nd Half: 10-19 52.6%         Game: 45.5%           3-Pt. FG%         1st Half: 3-9 33.3%         2nd Half: 5-6 83.3%         Game: 53.3%           F Throw %         1st Half: 5-5 100%         2nd Half: 17-25 68.0%         Game: 73.3%	TOTAL FG%         1st Half: 9-24 37.5%         2nd Half: 13-22 59.1%         Game: 47.8%           3-Pt. FG%         1st Half: 3-11 27.3%         2nd Half: 3-6 50.0%         Game: 35.3%           F Throw %         1st Half: 5-6 83.3%         2nd Half: 5-6 83.3%         Game: 83.3%
3G, VA.   7:00 PM	Old Dominion         fg	tot-fg         3-pt         rebounds           Georgia         State         fg         fg </td
SBUI	3-Pt. FG%         1st Half: 3-11 27.3%         2nd Half: 3-15 20.0%         Game: 23.1%           F Throw %         1st Half: 5-7 71.4%         2nd Half: 8-10 80.0%         Game: 76.5%	3-Pt. FG% 1st Half: 5-10 50.0% 2nd Half: 4-11 36.4% Game: 42.9% F Throw % 1st Half: 6-8 75.0% 2nd Half: 3-6 50.0% Game: 64.3%
WILLIAMSBURG,	Officials: Bob Testa, Mike Cowart, Kevin Sparrock Technical fouls: William and Mary-None. Old Dominion-None. Attendance: 6972	Officials: Freddie Williams, James Williams, Kevin Scott Technical fouls: William & Mary-None. Georgia State-None. Attendance: 972
	Score by Periods1st2ndTotalWilliam and Mary284270Old Dominion243761	Score by Periods1st2ndTotalWilliam & Mary263460Georgia State352358
		<b>†</b>
2008	GAME 14 W&M 69, JAMES MADISON 66 JANUARY 9, 2008	GAME 16 W&M 55, NORTHEASTERN 53 JANUARY 16, 2008
VS. VCU   MARCH 1, 2008	W&M 69, JAMES MADISON 66	W&M 55, NORTHEASTERN 53
NS. VCU	W& Boy, JANES WALSION 65, JANES VICE VICE VICE VICE VICE VICE VICE VICE	W&M 55, NORTHEASTERN 53 JANUARY 16, 2008           tot-fg         3-pt         rebunds           Northeastern         fg         fga         fg fga         ft         fta         of         de tot         pf         ta         to         blk         s         min           03         Allen, g         3         7         0         1         2         2         1         7         8         1         8         3         3         0         0         36           23         Janning, g         4         8         2         4         1         2         0         1         1         2         1         5         0         0         3         3         0         0         36           24         Alko, g         4         8         0         0         2         0         5         5         0         10         1         37           32         Adako, g         4         8         0         0         2         0         5         5         0         10         1         37           3         Alvarez, f         1         2         0
NS. VCU	We be define the colspan="6">We be define the colspan="6" we define the	W&M 55, NORTHEASTERN 53 JANUARY 16, 2008           tot-fg         3-pt         rebounds           Northeastern         fg

## 2007-08 W&M MEN'S BASKETBALL GAMES NOT

## GAME 19 OLD DOMINION 72, W&M 59 **JANUARY 26, 2008** tot-fg fg fga 3-pt rebounds **tp** 8 10 blk Old Dominion fg 3 4 fga fta of 4 3 de 2 3 tot blk to min fg ft pf to min 22 24 31 27 18 12 19 23 3 2 19 **a** 2 0 **s** 1 2 2 0 0 0 0 0 0 **a** 0 0 **s** 0 3 3 0 35 31 02 21 Finney, f 1 2 1 6 6 2 0 0 1 0 2 Hassell f 27 17 30 12 03 23 4 4 0 3 Lee, c 10 2 5 3 Ó 2 4 2 5 3 2 1 2 0 4 4 0 322 1 15 12 4 2 0 11 2 0 8 221 2 2 3 1 0 0 2 1 James, g 6 6 1 Neely, g Lidonde 3 00 04 20 3 2 2 õ 15 000 0 3 0 ò 0 3 0 2 4 9 0 0 3 0 226 2 0 0 2000 1 2 1 2 1 0 0 11 14 Johnson 1 2 3 3 1 0 0 Henderson 3 Harris 002 Õ 2 ŏ ŏ 20 30 0 Ő Õ ō 0 ŏ Ó ò 2 0 2 2 0 2 0000 33 34 0 0 0 0 Carter 1 7 0 0 1 1 1 0 0 51 13 13 4 5 200 3 Adams 3 3 6 3 6 18 25 Team 3 24 59 21 43 13 72 11 0 Game: 32.7% Totals 7 17 17 9 7 200 Game: 39.3% TOTAL FG% 3-Pt. FG% F Throw % 1st Half: 13-37 35.1% 1st Half: 3-12 25.0% 1st Half: 7-7 100% Game: 47.1% 2nd Half: 11-22 50.0% 2nd Half: 4-9 44.4% Game: 40.7% Game: 33.3% 2nd Half: 10-10 100% Game: 100% to blk min a 2 2 2 2 2 1 0 0 1 2 **s** 1 0 2 1 0 0 0 3-pt rebounds 2 2 0 1 tot-fg 30 29 34 30 24 5 13 fga 10 1 2 **de** 1 3 W&M **fga** 16 4 11 8 9 2 2 1 fta of 0 3 0 tot **to** 1 4 blk min **fg** 9 **fg** 5 0 ft 3 0 0 2 0 0 **pf** 2 5 2 1 2 1 **tp** 26 2 13 10 **s** 1 2 0 **a** 3 4 1 ō ò 13 15 22 Kisielius, f 0 2 34 25 31 37 25 14 11 20 3 4 0 2 0 0 1 6 VS. VCU 0 0 0 Stein, f 1 Sumner, g 6 3 2 2 2 2 1 0 õ 02 11 Schneider, g 6 Õ 2 0 0 2 1 0 6 3 0 0 0 Mann, g 1 0 1 3 2 3 0 0 1 0 Ó 3 2 0 1 0 24 00 Hess 3 2 1 0 0 0 õ õ 11 03 23 Sexton 2 1 ŏ Ő Ő 1 3 0 0 2 0 0 0 0 0 1 0 0 1 0 Darnell 0 0 0 0 3 0 1 ō 12 8 1 5 200 25 Stratton 0 0 0 0 0 0 **MARCH 1, 2008** Team 2 4 17 24 15 27 53 10 29 6 18 11 Game: 38.0% 22 5 59 4 4 200 Totals Game: 36.4% Game: 71.4% 1st Half: 14-26 53.8% 1st Half: 7-15 46.7% 2nd Half: 8-27 29.6% 2nd Half: 3-14 21.4% TOTAL FG% Game: 41.5% Game: 34.5% 3-Pt. FG% F Throw % 1st Half: 2-2 100% 2nd Half: 3-4 75.0% Game: 83.3%

Officials: Raymond Styons, Bob Testa, Jose A. Carrion Technical fouls: Old Dominion-None. William and Mary-None.

1st

36 37

2nd

36 22

**GAME 20** 

W&M 70, JAMES MADISON 67

**JANUARY 30, 2008** 

Total

WILLIAMSBURG, VA. | 7:00 PM

41

72 59

Attendance: 5284

Score by Periods Old Dominion William and Mary

1st Half: 5-6 83.3% Officials: Dwayne Gladden, Alan Spainhour, Mike Cowart Technical fouls: Towson-None. William and Mary-None. Attendance: 2781

tot-fa

9

6 5 9

6 0

6 ŏ ŏ

1st Half: 9-25 36.0%

1st Half: 4-14 28.6% 1st Half: 5-12 41.7%

6 0 2

1st Half: 10-23 43.5%

1st Half: 5-11 45.5%

fg 3 2 fga

1 2 3

4 0

0 1

16 49

õ 5 0 2

3

3

ŏ

0 4 2 0 1

19 50 8 22 15

Towson

Hairston, f

Pease, f Williams, g

Coleman, g Thornton, g

Crossin

Nwankwo

Kisielius, f

Schneider, g

Stein f

Mann, g

Sexton

Darnell Stratton

Team

TOTAL FG%

3-Pt. FG% F Throw %

Totals

Sumner, g Hess

Durant

Team

Totals

TOTAL FG%

3-Pt. FG% F Throw %

W&M

13 15

Carr

3-pt

2 8

3

8

6

0 0

Ó

200

2 0

8

ft

23

0 2 1

fg fga ft

4 0 0

11 28

3-nt

6 2 2 5 2 0 6 5 0 2 4

62

2

**fg** 2 1 fga

Ó 0 õ

1

Score by Periods	1st	2nd	Total
Towson	27	24	51
William and Mary	30	31	61

## GAME 18 W&M 73, DREXEL 72 (OT) **JANUARY 23, 2008**

GAME 17

W&M 61, TOWSON 51

**JANUARY 19, 2008** 

fta of 3 1 **de** 6 4 tot

4 0

17

fta of

rebounds

2

2 4 5

3

25

2nd Half: 7-24 29.2% 2nd Half: 7-14 50.0% 2nd Half: 3-5 60.0%

rebounds

de tot

0

õ

27 34 15 61

2nd Half: 9-27 33.3%

2nd Half: 3-11 27.3% 2nd Half: 10-15 66.7%

0

0 5 5

1 0

2

9

3 0 6 5 9 5

Ő 6 6

2 1

0 3

Ő

0

1 0 5 6 0 2

1 21

**tp** 8 6

4

6 9

14

0

1

3

pf

221

Ó

õ 0

õ

10

9 5 2 3

3

2

1 0

	J.						•	,		
W&M 13 Kisielius, f 15 Stein, f 22 Sumner, g 02 Schneider, 11 Mann, g 00 Hess 03 Sexton 23 Darnell 25 Stratton Team Totals	<b>fg fga fg</b> 7 13 4 4 8 0 5 8 1	1     0       2     3       5     0       6     9     0       0     0     0       1     1     0       1     2     0       0     0     0	rebounds           fta         of         de         to           2         1         1         2           0         4         1         0           4         1         0         1           0         0         2         2           0         1         3         4           0         0         1         1           0         0         3         3           0         0         0         0           0         0         1         1           0         0         1         1           0         0         1         1           0         0         1         1           0         1         1         1           0         0         0         0         1           6         7         23         3         3	$\begin{array}{cccccccccccccccccccccccccccccccccccc$	blk         s         min           0         2         39           0         1         36           0         1         24           0         3         39           0         1         24           0         3         39           0         1         24           0         1         24           0         1         27           0         0         2           1         9         225	W&M 13 Kisielius, f 15 Stein, f 22 Sumner, g 02 Schneider, g 11 Mann, g 00 Hess 03 Sexton 23 Darnell 25 Stratton Team Totals	5 8 5 6 2 3 0 0 2 2 2 2 2 0 2 0 1 0 0 0 0	reburds         pf           ft         fd         el         tot         pf           1         2         0         2         2         3           3         4         2         0         2         4           1         2         1         5         6         1           7         8         0         4         4         2         3         4           0         0         1         2         3         4         4         0         1         1         2         1         2         4         4         0         1         1         3         4	9         0         7         0         2         25           3         1         1         0         3         28           12         2         4         0         0         26           13         2         1         0         1         38           19         3         1         0         1         30	
TOTAL FG% 3-Pt. FG% F Throw %	1st Half: 12-21 5 1st Half: 8-14 57 1st Half: 1-2 50.0	.1%	2nd Half: 12-24 2nd Half: 4-10 4 2nd Half: 4-4 10	0.0% Game: 5	53.8%	TOTAL FG% 3-Pt. FG% F Throw %	1st Half: 9-24 37.5% 1st Half: 5-10 50.0% 1st Half: 1-3 33.3%	2nd Half: 11-17 64.7% 2nd Half: 5-5 100% 2nd Half: 19-25 76.0%	Game: 66.7%	
Drexel 25 Oveneke, f 15 Elegar, c 00 Hawthorne 03 Rodgers, g 12 Hampton, g 11 Colds 13 Formbor 23 Harris 33 Neisler 42 Tribbett Team	fg         fga         fga <thfaa'< th="">         fga         <thfaa'< th=""></thfaa'<></thfaa'<>	0     0     3       0     0     8       1     8     2       5     7       1     0       2     0       0     0       0     0       0     0       0     0       0     0	rebounds           fta         of         de         to           6         2         2         4           10         6         9         11           2         1         1         2           0         0         2         2           0         0         2         2           0         0         2         2           0         0         0         0           0         0         0         0           0         0         0         0           0         0         0         0           0         1         1         2           0         0         0         0           0         1         1         2	$\begin{array}{cccccccccccccccccccccccccccccccccccc$	blk         s         min           0         2         39           2         4         43           0         6         41           0         3         43           0         0         34           0         0         11           0         0         1           0         0         5           0         0         7           0         0         1	James Madison 33 James, f 34 Carter, f 55 Thornton, f 10 Jalloh, g 51 Curtis, g 04 Ratner 14 Louis 15 Chami 22 Kendall Team Totals	tot-fg         3-pt           fg         fga         fg         fga           7         8         0         0           2         10         1         2           3         3         0         0           5         10         4         7           3         6         2         2           0         2         0         1           0         3         0         1           0         3         0         1           0         0         0         0           2         7         1         5           22         49         8         18	reburds           ft         fta         of         de         tot         pf           1         3         3         4         7         3           1         3         2         3         5         4           1         3         0         1         1         1           5         7         1         6         7         2           6         6         1         0         1         4           1         2         1         1         2         5           0         0         1         2         3         3         3           0         0         1         2         3         3         3           0         0         0         0         1         2         3         3           0         0         0         0         0         1         2         3         2           1         1         2         3         2         3         2         4           1         1         1         1         1         1         1         1	$ \begin{array}{cccccccccccccccccccccccccccccccccccc$	
Technical fouls: V	24 55 4 1st Half: 11-26 4 1st Half: 2-6 33.3 1st Half: 9-11 81. Greenwood, Sean WaM-None. Drexel-	2.3% 3% .8% Casady, Loi	2nd Half: 12-23 2nd Half: 2-8 25 2nd Half: 6-9 66	52.2% Game: 4 .0% Game: 2	25.0%		1st Half: 9-21 42.9% 1st Half: 4-8 50.0% 1st Half: 4-7 57.1% ater, Sean Casidy, Jeff Ni /illiam and Mary-None. Ja		Game: 44.4%	
Attendance: 1027 Score by Periods W&M Drexel		2nd 32 32	OT 8 7	Total 73 72		Score by Periods William and Mary James Madison	1st 2r 24 46 26 4	6 70		



# 2007-08 W&M MEN'S BASKETBALL GAMES NOTES

GAME 23

NORTHEASTERN 51, W&M 42

## GAME 21 W&M 70, UNC WILMINGTON 66 FEBRUARY 2, 2008

	FEBRUAR	Y 2, 2008	NORTHEASTERN 51, W&M 42 FEBRUARY 9, 2008
UNCW 04 Fountain, f 11 Hendley, f 32 Kuljanin, c 02 Carter, g 03 Jeralds 12 Sheets 21 Lacy Team Totals TOTAL FG% 3-Pt. FG% F Throw %	2       12       2       9       0         4       8       0       0       2         8       10       0       2       2         4       12       1       5       2       3         5       12       4       9       2       3         0       0       0       0       0       0       0         1       2       1       2       0       0       0       0         1       1       0	reburds           ta of de tot pf tp a to blk s min           0         0         5         5         0         6         3         2         1         0         33           2         3         1         4         10         0         2         1         0         33           4         7         7         14         4         18         3         2         0         0         36           2         0         5         5         1         16         1         2         0         0         33           0         0         1         1         0         1         0         33         0         0         0         33           0         0         1         1         0         1         0         0         0         11           0         2         1         3         3         2         0         0         0         11           1         16         28         44         16         66         12         16         3         2         200           11         16         28         44 <t< th=""><th>tot-fg         3-pt         rebounds           W&amp;M         fg         fga         fga</th></t<>	tot-fg         3-pt         rebounds           W&M         fg         fga         fga
<ul> <li>13 Kisielius, f</li> <li>15 Stein, f</li> <li>02 Schneider, g</li> <li>11 Mann, g</li> <li>22 Sumner, g</li> <li>00 Hess</li> <li>00 Hess</li> <li>03 Sexton</li> <li>20 Carrabine</li> <li>23 Darnell</li> <li>25 Stratton</li> <li>Team</li> <li>Totals</li> </ul>	5       13       3       10       2       1         5       7       0       2       0       1         3       11       3       9       1       2         4       12       3       7       0       0         0       1       0       1       0       1       0         4       12       3       7       0       0       0         0       1       0       1       0       1       0       1         4       6       3       5       4       0       0       0       0         0       0       0       0       0       0       0       0       0         0       0       0       0       0       0       0       0       0         23       58       13       39       11       1	2       0       4       4       2       15       2       0       1       1       31         0       3       2       5       3       10       2       2       1       5       28         0       0       1       1       0       6       0       0       1       34         0       0       1       1       0       10       2       2       0       0       31         0       0       1       1       0       11       2       2       0       0       31         4       0       2       2       2       7       2       1       1       1       23         0       1       1       1       15       1       0       0       11       1       18         0       0       1       1       15       1       0       0       2       1       1       1       18       1       1       18       1       1       1       1       1       1       1       1       1       1       1       1       1       1       1       1       1       1	tot-fg         3-pt         rebounds           Northeastern         fg         fga         fg         fga         ft         fta         of         de         tot         pf         tp         a         to         blk         s         mir           02         Alvarez, f         1         3         0         1         3         6         1         3         4         3         5         0         2         0         4         23           32         Adako, f         0         1         0         0         2         2         0         1         0         2         0         1         1         3         4         3         5         5         5         1         0         4         23         4         6         2         15         2         1         1         1         32           3         Allen, g         2         4         1         2         0         0         0         0         0         1         32         1         1         32           3         Janning, g         3         11         2         6         2         2         2 <t< td=""></t<>
TOTAL FG% 3-Pt. FG% F Throw %	1st Half: 6-23 26.1% 2r	nd Half: 12-24 50.0% Game: 39.7% nd Half: 7-16 43.8% Game: 33.3% nd Half: 9-15 60.0% Game: 61.1%	Totals         17         41         5         16         12         18         7         21         28         15         51         9         14         2         11         200           TOTAL FG%         1st Half: 9-23         39.1%         2nd Half: 8-18         44.4%         Game: 41.5%
Technical fouls: UI	nnur, Charles Robinson, Kevin S NCW-None. William and Mary-N		3-Pt. FG%         1st Half: 4-10 40.0%         2nd Half: 1-6 16.7%         Game: 31.3%           F Throw %         1st Half: 3-4 75.0%         2nd Half: 9-14 64.3%         Game: 66.7%
Attendance: 3422 Score by Periods UNCW	1st 2nd 32 34	Total	Officials: Mike Cowart, Alan Spainhour, Raymond Styons Technical fouls: William and Mary-None. Northeastern-None. Attendance: 1054
William and Mary	32 34 30 40	66 70	Score by Periods1st2ndTotalWilliam and Mary152742Northeastern252651
	GAM W&M 74, H0 FEBRUAR	OFSTRA 62	GAME 24 UNC WILMINGTON 77, W&M 64 FEBRUARY 13, 2008
Hofstra 21 Townes, f 50 Johnson, f 13 Agudio, g Johnson, g 22 Jenkins, g 01 Lester 33 Sestokas 11 Cherilus 12 Johnson 32 Washington 45 Davis-Sabb Team Totals	3         8         0         0         1         2           1         4         0         0         0         5           5         14         4         9         8         8           1         3         1         2         0         0           4         10         0         0         5         3           3         11         2         5         1         7           0         4         0         4         2         2           0         4         0         4         2         2           0         4         0         4         2         2           0         1         0         0         0         0           1         1         0         0         0         0         0           1         1         0         0         0         0         0         0           1         1         0         0         0         0         0         0           1         1         0         0         0         0         0         0           1         1	rebounds           red de tot pf tp a to blk s min           a         of de tot pf tp         a         to         blk s         min           0         2         4         4         7         0         0         1         0         25           0         2         3         5         1         2         1         3         0         0         18           8         1         2         1         3         0         0         12           5         3         6         0         13         2         4         0         3         35           2         2         3         5         1         9         1         3         0         1         32           2         1         3         4         2         1         0         1         32           2         1         3         4         2         2         1         0         1         32           2         1         3         4         2         2         0         1         3         15           0         0         0         0	tot-fg         3-pt         rebunds           fg         fga         fga         fg         fga         fga
3-Pt. FG% F Throw %		nd Half: 3-10 30.0% Game: 35.0% nd Half: 13-14 92.9% Game: 94.4%\ rebounds	F Throw % 1st Half: 4-4 100% 2nd Half: 4-6 66.7% Game: 80.0% tot-fg 3-pt rebounds
W&M 13 Kisielius, f 15 Stein, f 02 Schneider, g	fg         fga         fg         fga         ft         ff           4         9         1         3         4         6           3         6         2         5         0         6           1         2         5         0         3         4         6	ta         of         de         tot         pf         tp         a         to         blk         s         min           6         0         1         1         2         13         7         2         0         5         33           0         1         1         2         5         8         2         1         0         22           4         0         4         4         3         7         6         1         0         3	UNCW         fg         fga         fg         fga         ft         fta         of         de         tof         pf         pa         to         blk         s         miri           41         Hendley, f         5         8         0         1         2         0         2         2         1         11         0         1         1         0         31           32         Kuljanin, c         5         8         0         0         2         9         10         19         0         10         2         3         2         0         2         3         2         0         2         3         2         0         2         3         2         0         2         3         2         0         2         3         2         0         2         3         2         0         2         3         2         0         2         3         2         0         2         3         2         1         0         1         0         2         3         5         3         4         0         2         1         0         1         2         3         3         3         <
11     Mann, g       22     Sumner, g       00     Hess       01     Lazarescu       03     Sexton       10     Skara       20     Carrabine       23     Darnell       25     Stratton       45     Kitts Team	$ \begin{array}{cccccccccccccccccccccccccccccccccccc$	$ \begin{array}{cccccccccccccccccccccccccccccccccccc$	01       Downey       1       3       1       3       1       2       0       3       3       0       4       1       0       0       0       1         03       Jeralds       0       0       0       0       0       0       2       2       2       0       1       0       0       0       1       1         12       Sheets       1       3       0       2       0       0       0       0       0       1 </td
11     Mann, g       22     Sumner, g       00     Hess       01     Lazarescu       03     Sexton       10     Skara       20     Carrabine       23     Darnell       25     Stratton       45     Kitts Team       Totals	5         10         1         2         1         3           2         3         0         0         0         0           0         0         0         0         0         0           2         4         2         3         0         0           0         0         0         0         0         0         0           0         0         0         0         0         0         0         0           1         1         0	$ \begin{array}{cccccccccccccccccccccccccccccccccccc$	01         Downey         1         3         1         3         1         2         0         3         3         0         4         1         0         0         0         1         0         0         0         1         0         0         0         1         0         0         0         1         0         0         0         1         0         0         0         1         0         0         0         1         0         0         0         1         1         0         0         0         1         1         0         0         0         1         1         1         0         0         0         1         1         0         0         0         1         1         1         0         0         0         1         1         1         0         0         1 </td
11     Mann, g       22     Sumner, g       00     Hess       01     Lazarescu       03     Sexton       10     Skara       20     Carrabine       23     Darnell       25     Stratton       45     Kitts       Totals       TOTAL FG%       3-Pt. FG%       F Throw %       Officials: Tim Nest	5         10         1         2         1         2           2         3         0         0         0         0           0         0         0         0         0         0           2         4         2         3         0         0           0         0         0         0         0         0         0           0         0         0         0         0         0         0         0           1         1         0	$\begin{array}{cccccccccccccccccccccccccccccccccccc$	01         Downey         1         3         1         3         1         2         0         3         3         0         4         1         0         0         0         1           03         Jeralds         0         0         0         0         0         0         2         2         2         1         0         0         0         0         1

## 2007-08 W&M MEN'S BASKETBALL GAMES NOTES

## **GAME 25 GAME 27 TOWSON 64, W&M 52** LOYOLA-CHICAGO 71, W&M 66 **FEBRUARY** 16, 2008 **FEBRUARY 23, 2008** tot-fg 3-pt rebounds tot-fa rebounds 3-pt Loyola-Chicago W&M fga 11 7 7 fta **pf** 2 2 blk **fg** 3 **fg** 0 fga fta of de to pl tp а 4 to blk **s** 0 min **fg** 6 fga 11 **fg** 4 fga ft of **de** 3 tot **tp** 20 а 8 to min 36 28 26 21 29 0 6 27 Stein, f Robinson, f 3 2 4 5 0 0 0 0 0 0 0 0 0 0 0 0 0 Sumner, f Schneider, g 34 36 27 55 12 2 1 ō Polka f 3 0 Williams, f õ Mann, g 13 2 0 Van Weelden, g 22 23 Kisielius, g Blount, g 0 0 Ā 0 0 2 1 0 2 4 ò 5 22 Sexton Horton Ō 23 Carrabine Ō Telander 2 5 2 33 ŏ ò Cerasoli Darnell Kitts Forman 1 0 Levin 3 Team Totals 17 14 Team Totals 22 50 12 23 15 71 16 11 TOTAL FG% 1st Half: 11-28 39.3% 2nd Half: 10-31 32.3% Game: 35.6% TOTAL FG% 1st Half: 12-27 44.4% 2nd Half: 10-23 43.5% Game: 44.0% 1st Half: 5-10 50.0% 1st Half: 0-0 0.0% 2nd Half: 2-13 15.4% 2nd Half: 3-5 60.0% Game: 30.4% Game: 60.0% 3-Pt. FG% F Throw % 3-Pt EG% 1st Half: 7-14 50.0% 2nd Half: 5-9 55 6% Game: 52.2% F Throw % 1st Half: 0-0 0.0% 2nd Half: 15-24 62.5% Game: 62.5% tot-fg 3-pt rebounds tot-fg 3-p<sup>1</sup> ebounds de min 35 Towson **fga** 16 **fg** 3 fga fta tot **tp** 21 11 hlk **fg** 8 ft 2 2 0 2 of pf **a** 2 to **s** 1 **de tot** 2 2 6 8 4 6 W&M ft fta min fg 1 fga fg fga pf blk Hairston, f of 0 2 2 **tp** 5 7 **a** 2 3 6 2 2 **s** 0 0 0 **VS. VCU** 2 0 15 02 11 22 Kisielius, f 4 0 7 0 30 31 31 30 5 16 9 16 1 4 3 0 Pease, f 2 9 Stein, f 01 Durant, f ō 5 2 2 35 Schneider, a Williams, g 0 0 Mann, g 18 0 03 Thornton, g Ō 0 3 0 0 0 0 9 5 7 Sumner, a 0 2 Crossin Hess 2 0 11 0 0 5 0 05 Coleman 1 Sexton 0 Ő 20 23 25 0 0 0 0 0 0 Carr 0 Carrabine 0 0 Raboin **MARCH 1, 2008** Darnell Stratton 0 0 0 Team 9 Ó ò 11 23 Totals 19 14 Kitts Team TOTAL FG% 1st Half: 10-24 41.7% 2nd Half: 12-27 44.4% Game: 43.1% 16 11 Totals 3-Pt EG% 1st Half: 7-13 53.8% 2nd Half: 4-10 40 0% Game: 47.8% F Throw % 1st Half: 1-2 50.0% 2nd Half: 8-12 66.7% Game: 64.3% TOTAL FG% 1st Half: 9-22 40.9% 2nd Half: 15-34 44.1% Game: 42.9% 3-Pt. FG% 1st Half: 2-10 20.0% 2nd Half: 5-15 33.3% Game: 28.0% Officials: Raymond Styons, Tim Ebersole, Jim Bruno F Throw % 1st Half: 0-1 0.0% 2nd Half: 11-15 73.3% Game: 68.8% Technical fouls: William & Mary-None. Towson-None Attendance: 2348 Officials: Tim Fogarty, James Baker, Jeff Albright Technical fouls: Loyola University Chicago-None. William and Mary-None. Score by Periods 2nd Total 1st Attendance: 2041 William & Mary WILLIAMSBURG, Score by Periods Towson 1st 2nd Total Loyola University Chicago William and Mary GAME 26 **GAME 28** W&M 57, DREXEL 50 GEORGE MASON 60, W&M 54 **FEBRUARY 20, 2008 FEBRUARY 27, 2008** tot-fa 3-pt rebounds tot-fa 3-nt rebounds Drexel fta W&M fta blk fg 4 fga **fg** 0 fga ft of de tot pf tp а to blk min fga fg fga ft of de 0 tot а 3 to min 27 34 35 31 28 5 15 1 21 3 **s** 0 2 2 **fg** 3 **pf** 4 2 3 **tp** 8 8 19 Elegar, f Kisielius, f 4 7 0 15 02 11 22 00 33 37 13 26 Oveneke, f Hawthorne, g 5 Stein, f Schneider, g q 1 2 0 ō õ 1 0 2 0 2 3 0 Mann, g Sumner, g Rodgers, g 4 3 3 0 2 1 0 11 0 Hampton, g 0 0 0 0 0 Colds 4 Hess 23 Formbor 7 ō 3 0 0 Ō 2 2 0 2 20 Sexton Ó 0 0 0 0 0 0 0 2 0 0 7:00 Harris Carrabine ġ Neisler Darnell 0 0 0 1 0 Stratton ŏ ò ŏ ŏ ŏ ò õ ò Team 23 27 11 16 Totals Team PN 12 13 Totals TOTAL FG% 1st Half: 8-19 42.1% 2nd Half: 8-22 36.4% Game: 39.0% 3-Pt. FG% F Throw % 1st Half: 4-9 44.4% 1st Half: 5-7 71.4% 2nd Half: 1-6 16.7% 2nd Half: 8-12 66.7% Game: 33.3% Game: 68.4% 1st Half: 11-23 47.8% TOTAL EG% 2nd Half: 10-30 33.3% Game: 39.6% 1st Half: 4-12 33.3% 2nd Half: 4-16 25.0% 3-Pt. FG% Game: 28.6% F Throw % 1st Half: 1-2 50.0% 2nd Half: 3-4 75.0% Game: 66.7% rebounds tot-fg 3-pt **fga** 3 2 W&M **fg** 2 fga fg ft fta of de tot pf 4 **tp** 2 а 1 to blk s min tot-fg 3-pt rebounds George Mason Kisielius, f 0 2 22 fga 2 **fg** 0 ft fta of de tot blk min **fg** 2 fga pf 4 **tp** 6 а to s ò Stein, f Birdsong, f 2 0 2 8 0 0 37 12 33 37 13 27 2 14 Schneider, g 5 13 2 02 Thomas, f ō 0 0 11 22 00 03 4 35 32 9 15 2 4 2 1 2 0 Mann, g 2 0 Carter, g Ō 0 17 0 Sumner, a 0 1 0 42 Vaughan, g 4 1 5 12 3 0 7 1 0 0 0 2 Hess ò ò ò 0 2 0 Campbell, g Ō Ō Sexton Smith 0 0 2 2 2 1 2 0 23 0 0 1 25 0 0 0 0 Carrabine 15 Long 0 1 1 Darnell Tate Kitts Ō Moldoveanu ō Ō Ō 3 Team Team 7 13 Totals 23 10 Totals TOTAL FG% TOTAL FG% 1st Half: 8-27 29.6% 2nd Half: 8-19 42.1% Game: 34.8% 1st Half: 10-19 52.6% 2nd Half: 9-19 47.4% Game: 50.0% 1st Half: 1-8 12.5% 1st Half: 5-6 83.3% 1st Half: 3-9 33.3% 1st Half: 5-6 83.3% 2nd Half: 3-8 37.5% 2nd Half: 11-18 61.1% Game: 35.3% 2nd Half: 4-7 57.1% Game: 33.3% 3-Pt. FG% F Throw % 3-Pt. FG% 2nd Half: 15-17 88.2% F Throw % Game: 87.0% Game: 66.7% Officials: Requie Greenwood, Sean Casady, Tim Comer Officials: Tim Nestor, Ray Perone, Tony Dawkins Technical fouls: Drexel-None. William and Mary-None. Technical fouls: William & Mary-None. George Mason-None Attendance: 2446 Attendance: 5801 al Score by Periods 1st 2nd Total

William & Mary

George Mason

Score by Periods	1st	2nd	Tota
Drexel	25	25	50
William & Mary	22	35	57

## 2007-08 William and Mary Basketball William and Mary Season Schedule/Results & Leaders (as of Feb 27, 2008) All games

CONF	RD: GAMES ERENCE CONFERENC		OVERALL (14-14) (10-7) (4-7)	HC (9- (6- (3-	2)		(5 (4	WAY -10) -5) -5)	NEUTRAL (0-0) (0-0) (0-0)	-
DATE	TIME	OPPONENT			SCORE		ATTEND	HIGH POINTS		HIGH REBOUNDS
11/10/0	7 12:00 pm	at Georgeto	vn		53-68	L	11364	(16)Kisielius,	Laimis	(7)Mann, Nathan (7)Schneider, David
11/15/0	7 7:00 p.m.	at NC State			47-66	Т	12549	(12)Kisielius,	Laimis	(6)Schneider, David
	7 7:05 pm	at Wagner			81-88			(18)Sumner, Da		(4)Sumner, Danny
, _ , , . ,	· · · · · · · ·	<b>.</b>						(18)Schneider,		(4)Stein, Peter
11/25/0	72 PM	HOUSTON BAP	TIST	W	79-70		930	(19)Kisielius,		(9)Darnell, Chris
								(19)Schneider,	David	
11/28/0	77:00 pm	at Richmond			55-58	L	2850	(13)Mann, Nath	ian	(7)Stratton, Chris
12/5/07	7:30 p.m.	* at VCU			57-71	L	5240	(15)Schneider,	David	(6)Sumner, Danny
12/7/07	7 p.m.	at North Flo	orida	W	68-45		943	(12)Sumner, Da	nny	(7)Stein, Peter
								(12)Mann, Nath	an	
	7 8:40 PM	VMI			72-83	L		(16)Schneider,		(6)Mann, Nathan
12/22/0	72 PM	MONTREAT		W	87-52		1030	(16)Darnell, C		(7)Kitts, Marcus
								(16)Sumner, Da		
12/29/0	7 7:00 pm	at Hampton			63-70	L	723	(14)Sumner, Da		(9)Darnell, Chris
								(14)Schneider,		
12/31/0	72 PM	FAIRFIELD		W	71-50		1153	(13)Sumner, Da	nny	(5)Mann, Nathan
- /- /										(5)Stein, Peter
1/2/08	7 PM	* DELAWARE		.,	51-58	L		(23)Stein, Pet		(8)Stein, Peter
1/5/08	8:08 pm	* at Old Domin		W	70-61			(24)Schneider,		(8)Mann, Nathan
1/9/08	7 PM	* JAMES MADIS		W	69-66			(18)Mann, Nath		(6)Stein, Peter
1/12/08		* at Georgia S		W	60-58			(11)Mann, Nath		(7)Schneider, David
1/16/08		* NORTHEASTER	N	W	55-53			(12)Darnell, C		(4)Mann, Nathan
1/19/08		* TOWSON		W	61-51			(17)Kisielius,		(9)Kisielius, Laimis
1/23/08		* at Drexel		WUT	73-72			(20)Kisielius,		(9)Stein, Peter
1/26/08		* OLD DOMINIO * at James Ma		L/	59-72 70-67	L		(26)Kisielius,		(6)Stein, Peter
2/2/08	7 P.M. 7 PM	* UNCW	IISON	W W	70-67			<pre>(19)Mann, Nath (15)Kisielius,</pre>		(6)Sumner, Danny (5)Schneider, David
2/2/08	7 FM	" UNCW		n	70-00		3422	(15)Sexton, Jo		(5)Stein, Peter
2/6/08	7 PM	* HOFSTRA		W	74-62		2280	(22)Mann, Nath		(5)Mann, Nathan
2/9/08	1 p.m.	* at Northeas	torn	n	42-51	ī		(12)Mann, Nath		(11)Stein, Peter
	1 p.m. 8 7 p.m.	* at UNC Wilm			64-77			(12)Mann, Nach (14)Sumner, Da		(7)Schneider, David
	4:07 p.m.	* at Towson	ingcon		52-64			(13)Schneider,	•	(6)Schneider, David
2/20/08	•	* DREXEL		W	57-50	-		(13)Mann, Nath		(7)Kisielius, Laimis
2/23/08			ERSITY CHICAGO		66-71	Т		(18)Sumner, Da		(9)Sumner, Danny
	9 p.m.	* at George Ma			54-60			(19)Schneider,		(6)Schneider, David
_,, 00	- 4	ut teorge m			5.00	-	2001	(		(6)Darnell, Chris
										(-,

* = Conference game ATTENDANCE SUMMARY	GAMES	TOTALS	AVG/GAME
НОМЕ	13	29568	2274
AWAY	15	61168	4078
NEUTRAL	0	0	0
T0TAL	28	90736	3241

## 2007-08 William and Mary Basketball William and Mary Combined Team Statistics (as of Feb 27, 2008) All games

RECORD: ALL GAMES CONFERENCE NON-CONFERENCE	····· (1 ···· (1	ERALL 4-14) 0-7) -7)	HOME (9-4) (6-2) (3-2)	AWAY (5-10) (4-5) (1-5)	NEUTRAL (0-0) (0-0) (0-0)	
## Player GP-GS		AL   3-PT Pct 3FG-FGA	S  Pct FT-FTA	REBOUNDS  Pct Off Def Tot Avg	PF FO A TO Blk Stl	Pts Avg
02 Schneider, David 28-27 13 Kisielius, Laimis 27-24 11 Mann, Nathan 28-27		.341 50-151 .375 35-104 .378 69-176	.331 100-117 .337 59-90 .392 25-36	.855 35 101 136 4.9 .656 22 69 91 3.4 .694 12 75 87 3.1	66 0 63 56 4 25	308 11.0 292 10.8 282 10.1
22 Sumner, Danny 28-18 15 Stein, Peter 28-27 23 Darnell, Chris 28-13	656 23.4 110-217 683 24.4 92-173 659 23.5 53-131	.507 22-59 .532 9-30 .405 9-40	.373 40-63 .300 28-42 .225 25-34	.635 37 59 96 3.4 .667 52 77 129 4.6 .735 34 74 108 3.9 .429 7 4 11 2.8	94 6 47 60 11 21 48 1 43 45 12 9	282       10.1         221       7.9         140       5.0
04 Smith, Alex 4-1 45 Kitts, Marcus 12-0 03 Sexton, John 25-0 25 Stratton, Chris 20-1	48         12.0         7-22           109         9.1         15-26           276         11.0         21-52           170         8.5         13-23	.318 1-4 .577 0-0 .404 18-40 .565 1-2	.250 3-7 .000 4-6 .450 9-17 .500 16-19	.429         7         4         11         2.8           .667         13         12         25         2.1           .529         3         25         28         1.1           .842         10         11         21         1.1	8 0 6 8 4 0 29 1 7 11 3 5	18       4.5         34       2.8         69       2.8         43       2.2
00 Hess, Steven 24-0 20 Carrabine, Kyle 22-1 12 Barnett, Marcus 9-1 01 Lazarescu, Vali 4-0	228 9.5 22-39 170 7.7 11-38 37 4.1 3-7 8 2.0 1-1	.564 0-3 .289 7-25 .429 0-1 1.000 0-0	.000 7-14 .280 0-2 .000 1-4 .000 1-2	.500         15         39         54         2.3           .000         5         17         22         1.0           .250         1         6         7         0.8           .500         0         1         1         0.3	27     1     7     21     4     12       12     0     6     8     0     3       6     0     2     7     0     3       0     0     0     2     0     0	51 2.1 29 1.3 7 0.8 3 0.8
10 Skara, Nils-Paul 4-0 Team	10 2.5 0-1	.000 0-0	.000 1-2	.500 0 1 1 0.3 38 45 83 3.0	001100 06	1 0.3
Total28 Opponents28		5 .420 221-635 2 .418 198-594	.348 319-455 .333 360-524		464         11         381         385         57         179         17           465         8         340         403         85         224         17	
TEAM STATISTICS		0PP	DATE	OPPONENT	· · · · · · · · ·	ATTEND
SCORING Points per game	1780 63.6	1780 63.6	11/10/07 11/15/07	at Georgetown at NC State	L 53-68 L 47-66	11364 12549
Scoring margin	+0.0	-	11/20/07	at Wagner	L 81-88 W 79-70	875
FIELD GOALS-ATT Field goal pct	.420	11-1462 .418	11/25/07 11/28/07	HOUSTON BAPTIST at Richmond	L 55-58	930 2850
3 POINT FG-ATT 3-point FG pct	221-635 .348	198-594 .333	*12/5/07 12/7/07	at VCU at North Florida	L 57-71 W 68-45	5240 943
3-pt FG made per game	7.9	7.1	12/20/07	VMI	L 72-83	2261
FREE THROWS-ATT		360-524	12/22/07	MONTREAT	W 87-52	1030
Free throw pct	.701 900	.687 960	12/29/07 12/31/07	at Hampton FAIRFIELD	L 63-70 W 71-50	723 1153
Rebounds per game	32.1	34.3	*1/2/08	DELAWARE	L 51-58	1003
Rebounding margin	-2.1 381	- 340	*1/5/08 *1/9/08	at Old Dominion JAMES MADISON	W 70-61 W 69-66	6972 1686
Assists per game	13.6	12.1	*1/12/08	at Georgia State	W 60-58	972
TURNOVERS	385	403	*1/16/08	NORTHEASTERN	W 55-53	3142
Turnovers per game Turnover margin	13.8 +0.6	14.4	*1/19/08 *1/23/08	TOWSON at Drexel	W 61-51 W OT 73-72	2781 1027
Assist/turnover ratio	1.0	0.8	*1/26/08	OLD DOMINION	L 59-72	5284
STEALS	179	224	*1/30/08	at James Madison	W 70-67	3268
Steals per game BLOCKS	6.4 57	8.0 85	*2/2/08 *2/6/08	UNCW HOFSTRA	W 70-66 W 74-62	3422 2389
Blocks per game	2.0	3.0	*2/9/08	at Northeastern	L 42-51	1054
WINNING STREAK	0	-	*02/13/08	at UNC Wilmington	L 64-77	5182
Home win streak	0 29568	- 61168	*2/16/08 *2/20/08	at Towson DREXEL	L 52-64 W 57-50	2348 2446
Home games-Avg/Game		15-4078	2/23/08	LOYOLA UNIVERSITY CH		2041
Neutral site-Avg/Game	-	0-0	*2/27/08 * = Conference	at George Mason	L 54-60	5801
SCORE BY PERIODS:	1st 2nd	OT Total		-		
William and Mary Opponents		8 - 1780 7 - 1780				

# 2007-08 William and Mary Basketball William and Mary Team Game-by-Game Comparison (as of Feb 27, 2008) All games

George Mason	LOYOLA UNIVE	DREXEL	Towson	UNC Wilmington.	Northeastern	HOFSTRA	UNCW	James Madison	OLD DOMINION.	Drexel	TOWSON	NORTHEASTERN.	Georgia State.	JAMES MADISON	01d Dominion	DELAWARE	FAIRFIELD	Hampton	MONTREAT	VMI	North Florida	VCU	Richmond	HOUSTON BAPTIST.	Wagner	NC State	Georgetown		Opponent
	LOYOLA UNIVERSITY CHICAGO			on				n					e	N							a			IST					
27/28 27/32	20/31 46/40	22/25 35/25	27/28 25/36	28/37 36/40	15/25 27/26	36/30 38/32	30/32 40/34	24/26 46/41	37/36 22/36	33/33 32/32	30/27 31/24	22/34 33/19	26/35 34/23	27/30 42/36	28/24 42/37	23/24 28/34	31/25 40/25	25/26 38/44	41/24 46/28	33/40 39/43	36/23 32/22	23/36 34/35	26/31 29/27	36/38 43/32	29/31 52/57	26/39 21/27	30/35 23/33	//	lst 2nd
54-60	66-71	57-50	52-64	64-77	42-51	74-62	70-66	70-67	59-72	73-72	61-51	55-53	60-58	69-66	70-61	51-58	71-50	63-70	87-52	72-83	68-45	57-71	55-58	79-70	81-88	47-66	53-68	/	Score
(6) 21-53/19-38	(5) 24-56/22-50 .429/.440	+7 16-46/16-41	(12) 21-59/22-51 .356/.431	(13) 24-62/28-55	(9) 14-46/17-41	+12 27-51/19-57	+4 23-58/25-57	+3 20-41/22-49	(13) 22-53/24-59	+1 27-51/24-55	+10 19-50/16-49	+2 20-49/21-43	+2 22-46/20-53	+3 22-40/25-57 .550/.439	+9 20-44/21-58	(7) 17-54/18-48	+21 22-48/16-57 .458/.281	(7) 24-65/26-58	+35 33-62/16-56	(11) 25-51/28-63	+23 26-61/12-43	(14) 22-54/28-55 .407/.509	(3) 20-51/21-51	+9 27-56/25-59	(7) 26-57/32-57	(19) 16-55/24-54	(15) 20-56/24-48	/	Mar Total FG
.396/.500	.429/.440	.348/.390	.356/.431	.387/.509	.304/.415	.529/.333	.397/.439	.488/.449	.415/.407	.529/.436	.380/.327	.408/.488	.478/.377	.550/.439	.455/.362	.315/.375	.458/.281	.369/.448	.532/.286	.490/.444	.426/.279	.407/.509	.392/.412	.482/.424	.456/.561	.291/.444	.357/.500	/	FG Pct
8-28/ 6-17	7-25/12-23	5-15/ 5-15	7-23/11-23	8-31/10-24	5-20/ 5-16	11-23/ 7-20	13-39/ 8-25	10-15/ 8-18	10-29/ 7-21	14-26/ 4-16	8-22/11-28	7-22/ 4-9	6-17/ 9-21	5-17/ 3-18	8-15/ 6-26	4-19/ 4-16	12-25/ 6-26	3-20/ 5-16	3-11/ 8-28	8-24/11-35	6-19/ 3-21	7-20/ 5-17	8-19/14-29	10-29/ 6-19	14-30/ 6-17	5-19/ 5-24	9-33/ 9-26	/	3-Pointers
.286/.353	.280/.522	.333/.333	.304/.478	.258/.417	.250/.313	.478/.350	.333/.320	.667/.444	.345/.333	.538/.250	.364/.393	.318/.444	.353/.429	.294/.167	.533/.231	.211/.250	.480/.231	.150/.313	.273/.286	.333/.314	.316/.143	.350/.294	.421/.483	.345/.316	.467/.353	.263/.208	.273/.346	/	3FG Pct
4-6 /16-24 .66	11-16/15-24 .68	20-23/13-19 .87	3-5 / 9-14 .60	8-10/11-17 .80	9-11/12-18 .81	9-15/17-18 .60	11-18/ 8-11 .61	20-28/15-24 .71	5-6 /17-17 .83	5-6 /20-28 .83	15-21/ 8-17 .71	8-11/ 7-11 .72	10-12/ 9-14 .83	20-30/13-19 .66	22-30/13-17 .73	13-17/18-25 .76	15-22/12-18 .68	12-22/13-25 .54	18-24/12-14 .75	14-19/16-28 .73	10-21/18-26 .47	6-12/10-13 .50	7-11/ 2-2 .63	15-16/14-18 .93	15-21/18-28 .71	10-15/13-18 .66	4-7 /11-17 .57	/	Free Throws F
7/.667	.688/.625	0/.684	0/.643	0/.647	8/.667	0/.944	1/.727	4/.625	3/.000	3/.714	4/.471	7/.636	3/.643	7/.684	3/.765	5/.720	2/.667	5/.520	0/.857	7/.571	6/.692	0/.769	6/.000	8/.778	4/.643	7/.722	1/.647	/	FT Pct
	34/35 (																											/	Rebounds
	(1) 16/16																											/-	s Assist
	.6 11/11																												st T0ver
1/3	1/0	4/5	2/2	2/3	0/2	3/4	3/3	2/0	4/0	1/2	1/4	3/5	3/3	1/1	0/4	2/2	3/0	2/3	3/2	6/2	0/4	2/7	2/8	1/2	2/3	2/7	1/4	/	Block
8/6	3/5	13/9	4/4	5/4	5/11	13/6	8/2	8/13	4/7	9/15	5/5	6/2	6/6	4/9	8/10	7/7	4/5	9/13	9/13	4/23	8/5	4/11	4/9	6/6	6/7	4/4	5/7	/	Steal
18/12	21/15	13/19	16/15	16/12	18/15	17/12	15/16	23/25	15/13	19/11	15/17	15/10	10/15	17/27	18/23	20/15	17/23	17/19	13/18	23/19	18/21	11/13	13/16	13/15	20/18	19/17	14/14	/	Fouls

Note: Game totals are displayed in the format TEAM/OPPONENT for each category

## 2007-08 William and Mary Basketball William and Mary Season Schedule/Results & Leaders (as of Feb 27, 2008) Conference games

RECORD: ALL GAMES CONFERENCE. NON-CONFERE	(1 (1	0-7) (6· 0-7) (6·	OME -2) -2) -0)		(4 (4	WAY NEUTRAL -5) (0-0) -5) (0-0) -0) (0-0)	
DATE TIME	OPPONENT		SCORE	A	TTEND	HIGH POINTS	HIGH REBOUNDS
12/5/07 7:30 p.m.	* at VCU		57-71	L	5240	(15)Schneider, David	(6)Sumner, Danny
1/2/08 7 PM	* DELAWARE		51-58	L	1003	(23)Stein, Peter	(8)Stein, Peter
1/5/08 8:08 pm	* at Old Dominion	W	70-61		6972	(24)Schneider, David	(8)Mann, Nathan
1/9/08 7 PM	* JAMES MADISON	W	69-66		1686	(18)Mann, Nathan	(6)Stein, Peter
1/12/08 2:00 PM	* at Georgia State	W	60-58		972	(11)Mann, Nathan	(7)Schneider, David
1/16/08 7 PM	* NORTHEASTERN	W	55-53		3142	(12)Darnell, Chris	(4)Mann, Nathan
1/19/08 2:08 PM	* TOWSON	W	61-51		2781	(17)Kisielius, Laimis	(9)Kisielius, Laimis
1/23/08 7:30	* at Drexel	WOT	73-72		1027	(20)Kisielius, Laimis	(9)Stein, Peter
1/26/08 7:06 PM	* OLD DOMINION		59-72	L	5284	(26)Kisielius, Laimis	(6)Stein, Peter
1/30/08 7 P.M.	* at James Madison	W	70-67		3268	(19)Mann, Nathan	(6)Sumner, Danny
2/2/08 7 PM	* UNCW	W	70-66		3422	(15)Kisielius, Laimis	(5)Schneider, David
						(15)Sexton, John	(5)Stein, Peter
2/6/08 7 PM	* HOFSTRA	W	74-62		2389	(22)Mann, Nathan	(5)Mann, Nathan
2/9/08 1 p.m.	* at Northeastern		42-51	L	1054	(12)Mann, Nathan	(11)Stein, Peter
02/13/08 7 p.m.	* at UNC Wilmingtor	ı	64-77	L	5182	(14)Sumner, Danny	(7)Schneider, David
2/16/08 4:07 p.m.	* at Towson		52-64	L	2348	(13)Schneider, David	(6)Schneider, David
2/20/08 7 PM	* DREXEL	W	57-50		2446	(13)Mann, Nathan	(7)Kisielius, Laimis
2/27/08 9 p.m.	* at George Mason		54-60	L	5801	(19)Schneider, David	(6)Schneider, David (6)Darnell, Chris
* = Conference game	2						
ATTENDANCE		GAMES	тот	TALS	5 4	AVG/GAME	
				215		2769	
			31	L864		3540	
NEUTRAL		0		(	0	0	
TOTAL		17	54	1017	7	3177	

## 2007-08 William and Mary Basketball William and Mary Combined Team Statistics (as of Feb 27, 2008) Conference games

RECORD: ALL GAMES CONFERENCE NON-CONFERENCE	(10	ERALL )-7) )-7) -0)	HOME (6-2) (6-2) (0-0)	AWAY (4-5) (4-5) (0-0)	NEUTRAL (0-0) (0-0) (0-0)
## Player GP-GS	TOTA MinAvg FG-FGA	AL   3-P1 Pct 3FG-FGA		REBOUNDS  ct Off Def Tot Avg	PF FO A TO Blk Stl Pts Avg
13 Kisielius, Laimis 16-15         11 Mann, Nathan 17-17         02 Schneider, David 17-17         02 Schneider, Danny 17-17         12 Sumner, Danny 17-17         15 Stein, Peter 17-16         45 Kitts, Marcus 6-0         23 Darnell, Chris 17-4         03 Sexton, John 16-0         00 Hess, Steven 14-0         04 Smith, Alex 1-1         25 Stratton, Chris 13-0         20 Carrabine, Kyle 11-0         10 Skara, Nils-Paul 1-0         12 Barnett, Marcus 1-0         01 Lazarescu, Vali 1-0	462       28.9       59-162         537       31.6       61-159         592       34.8       48-133         453       26.6       67-137         440       25.9       58-109         54       9.0       9-14         374       22.0       18-61         195       12.2       14-38         163       11.6       16-24         10       10.0       0-3         87       6.7       4-8         50       4.5       3-8         1       1.0       0-0         7       7.0       0-1         0       0.0       0-0	.364         25-68           .384         45-110           .361         28-88           .489         13-35           .532         7-23           .643         0-0           .295         4-23           .368         12-28           .667         0-1           .000         0-0           .500         1-2           .375         1-3           .000         0-0           .000         0-0	$\begin{array}{cccccccccccccccccccccccccccccccccccc$	$ \begin{array}{cccccccccccccccccccccccccccccccccccc$	$\begin{array}{cccccccccccccccccccccccccccccccccccc$
	3425         357-857           3425         365-866	.417 136-381 .421 113-330	.357 188-261 .77 .342 216-306 .70		276422122134117103861.1270620324450127105962.3
TEAM STATISTICS	W&M	0PP	DATE	OPPONENT	W/L SCORE ATTEND
SCORING.         Points per game.         Scoring margin.         FIELD GOALS-ATT.         Field goal pct.         3 POINT FG-ATT.         3-pt FG made per game.         FREE THROWS-ATT.         Free throw pct.         Rebounds per game.         Rebounds per game.         Assists per game.         TURNOVERS.         Turnover margin.         Assist/turnover ratio.         STEALS.         Steals per game.         BLOCKS.         Blocks per game.         WINNING STREAK.         Home win streak.         ATTENDANCE.         Home games-Avg/Game         Neutral site-Avg/Game         William and Mary.	.417 136-381 .357 8.0 188-261 .720 499 29.4 -5.0 221 13.0 221 13.0 221 13.0 +1.4 1.0 117 6.9 34 2.0 0 3 22153 8-2769 -  458 572	1059 62.3 	<pre>*1/2/08 *1/5/08 at *1/9/08 *1/12/08 at *1/16/08 *1/19/08 *1/19/08 *1/23/08 at *1/26/08 *1/30/08 at *2/2/08 *2/6/08 *2/9/08 at *2/9/08 at *2/16/08 at *2/16/08 at *2/20/08</pre>	VCU DELAWARE Old Dominion JAMES MADISON Georgia State NORTHEASTERN TOWSON Drexel OLD DOMINION James Madison UNCW HOFSTRA Northeastern UNC Wilmington Towson DREXEL George Mason me	L 57-71 5240 L 51-58 1003 W 70-61 6972 W 69-66 1686 W 60-58 972 W 55-53 3142 W 61-51 2781 W 0T 73-72 1027 L 59-72 5284 W 70-67 3268 W 70-66 3422 W 74-62 2389 L 42-51 1054 L 64-77 5182 L 52-64 2348 W 57-50 2446 L 54-60 5801
Opponents		8 - 1038 7 - 1059			

# 2007-08 William and Mary Basketball William and Mary Team Game-by-Game Comparison (as of Feb 27, 2008) Conference games

George Mason	DREXEL	Towson	UNC Wilmington	Northeastern	HOFSTRA	UNCW	James Madison	OLD DOMINION	Drexel	TOWSON	NORTHEASTERN	Georgia State	JAMES MADISON	01d Dominion	DELAWARE	VCU		Opponent
27/28 27/32	. 22/25 35/25	27/28 25/36	28/37 36/40	15/25 27/26	36/30 38/32	30/32 40/34	24/26 46/41	37/36 22/36	33/33 32/32	30/27 31/24	22/34 33/19	26/35 34/23	27/30 42/36	28/24 42/37	23/24 28/34	23/36 34/35	//	lst 2nd
54-60	57-50	52-64	64-77	42-51	74-62	70-66	70-67	59-72	73-72	61-51	55-53	60-58	69-66	70-61	51-58	57-71	/	2nd Score
6	+7	(12)	(13)	9	+12	4		(13)	Ł	+10	+2	+2	÷	+9	3	(14)	ł	Mar
(6) 21-53/19-38 .396/.500	+7 16-46/16-41 .348/.390	21-59/22-51 .356/.431	(13) 24-62/28-55 .387/.509	(9) 14-46/17-41 .304/.415	27-51/19-57 .529/.333	23-58/25-57 .397/.439	20-41/22-49 .488/.449	22-53/24-59	27-51/24-55	+10 19-50/16-49 .380/.327	20-49/21-43 .408/.488	22-46/20-53 .478/.377	22-40/25-57 .550/.439	20-44/21-58 .455/.362	17-54/18-48 .315/.375	(14) 22-54/28-55 .407/.509	//	Total FG
.396/.500	.348/.390	.356/.431	.387/.509	.304/.415		.397/.439	.488/.449	.415/.407	.529/.436		.408/.488	.478/.377	.550/.439	.455/.362	.315/.375	.407/.509	/	FG Pct
8-28/ 6-17 .286/.353	5-15/ 5-15 .333/.333	7-23/11-23 .304/.478	8-31/10-24 .258/.417	5-20/ 5-16 .250/.313	11-23/ 7-20 .478/.350	13-39/ 8-25 .333/.320	10-15/ 8-18 .667/.444	(13) 22-53/24-59 .415/.407 10-29/ 7-21 .345/.333	+1 27-51/24-55 .529/.436 14-26/ 4-16 .538/.250	8-22/11-28 .364/.393	7-22/ 4-9 .318/.444	6-17/ 9-21 .353/.429	5-17/ 3-18 .294/.167	8-15/ 6-26 .533/.231	4-19/ 4-16	7-20/ 5-17	//	FG Pct 3-Pointers 3FG Pct
.286/.353	.333/.333	.304/.478	.258/.417	.250/.313	.478/.350			.345/.333	.538/.250		.318/.444				.211/.250	.350/.294	/	3FG Pct
4-6 /16-24	20-23/13-19	3-5 / 9-14	8-10/11-17	9-11/12-18	9-15/17-18	11-18/ 8-11	20-28/15-24	5-6 /17-17 .83	5-6 /20-28	15-21/ 8-17	8-11/ 7-11	10-12/ 9-14	20-30/13-19	22-30/13-17	13-17/18-25	6-12/10-13	/	Free Throws
.667/.667	.870/.684	.600/.643	.800/.647	.818/.667	.600/.944	611/.727	.714/.625	.833/.000	.833/.714	.714/.471	.727/.636	.833/.643	.667/.684	.733/.765	.765/.720	.500/.769	/	FT Pct
28/30	32/27	33/36	29/41	32/28	24/43	27/44	28/30	24/43	30/28	34/34	25/32	29/31	25/34	31/34	34/38	34/31 +3	/	Rebounds
(2)	<del>с</del>	ය	(12)	4	(19)	(17)	2	(19)	+2	ı	3	2	9	ය	4	<b>ჯ</b>	1	
																15/16	· ·	Assist <sup>·</sup>
13/17	13/16	14/14	5/8	15/14	8/18	5/16	19/21	11/11	26/16	8/13	11/18	13/10	19/15	14/15	13/14	14/8	/	T0ver
1/3	4/5	2/2	2/3	0/2	3/4	3/3	2/0	4/0	1/2	1/4	3/5	3/3	1/1	0/4	2/2	2/7	/	Block
8/6	13/9	4/4	5/4	5/11	13/6	8/2	8/13	4/7	9/15	5/5	6/2	6/6	4/9	8/10	7/7	4/11	/	Steal
18/12	13/19	16/15	16/12	18/15	17/12	15/16	23/25	15/13	19/11	15/17	15/10	10/15	17/27	18/23	20/15	11/13	/	Fouls

Note: Game totals are displayed in the format TEAM/OPPONENT for each category

## 2007-08 William and Mary Basketball William and Mary Team Game-by-Game (as of Feb 27, 2008) All games

TEAM STATISTICS

				T0TAI	L	3-PTF	RS				-REBC	UNDS-								
Opponent	Date	Score	W/L	FG-FGA	Pct	3FG-FGA	Pct	FT-FTA	Pct	0ff	Def	Tot	Avg	PF	A	т0	B1k	St1	Pts-	Avg
at Georgetown	11/10/07	53-68	L	20-56	.357	9-33	.273	4-7	.571	9	21	30	 30.0	14	13	11	1	5	53	53.0
at NC State	11/15/07	47-66	L	16-55	.291	5-19	.263	10-15	.667	14	19	33	31.5	19	7	10	2	4	47	50.0
at Wagner	11/20/07	81-88	L	26-57	.456	14-30	.467	15-21	.714	10	15	25	29.3	20	19	15	2	6	81	60.3
HOUSTON BAPTIST	11/25/07	79-70	W	27-56	.482	10-29	.345	15-16	.938	9	26	35	30.8	13	18	14	1	6	79	65.0
at Richmond	11/28/07	55-58	L	20-51	.392	8-19	.421	7-11	.636	13	25	38	32.2	13	14	14	2	4	55	63.0
at VCU	12/5/07	57-71	L	22-54	.407	7-20	.350	6-12	.500	10	24	34	32.5	11	15	14	2	4	57	62.0
at North Florida	12/7/07	68-45	W	26-61	.426	6-19	.316	10-21	.476	18	24	42	33.9	18	18	9	0	8	68	62.9
VMI	12/20/07	72-83	L	25-51	.490	8-24	.333	14-19	.737	7	28	35	34.0	23	15	32	6	4	72	64.0
MONTREAT	12/22/07	87-52	W	33-62	.532	3-11	.273	18-24	.750	17	31	48	35.6	13	16	16	3	9	87	66.6
at Hampton	12/29/07	63-70	L	24-65	.369	3-20	.150	12-22	.545	24	21	45	36.5	17	7	20	2	9	63	66.2
FAIRFIELD	12/31/07	71-50	W	22-48	.458	12-25	.480	15-22	.682	12	24	36	36.5	17	17	12	3	4	71	66.6
DELAWARE	1/2/08	51-58	L	17-54	.315	4-19	.211	13-17	.765	10	24	34	36.2	20	8	13	2	7	51	65.3
at Old Dominion	1/5/08	70-61	W	20-44	.455	8-15	.533	22-30	.733	8	23	31	35.8	18	13	14	0	8	70	65.7
JAMES MADISON	1/9/08	69-66	W	22-40	.550	5-17	.294	20-30	.667	8	17	25	35.1	17	9	19	1	4	69	65.9
at Georgia State	1/12/08	60-58	W	22-46	.478	6-17	.353	10-12	.833	7	22	29	34.7	10	12	13	3	6	60	65.5
NORTHEASTERN	1/16/08	55-53	W	20-49	.408	7-22	.318	8-11	.727	6	19	25	34.1	15	10	11	3	6	55	64.9
TOWSON	1/19/08	61-51	W	19-50	.380	8-22	.364	15-21	.714	7	27	34	34.1	15	12	8	1	5	61	64.6
at Drexel	1/23/08	73-72	Wot	27-51	. 529	14-26	.538	5-6	.833	7	23	30	33.8	19	13	26	1	9	73	65.1
OLD DOMINION	1/26/08	59-72	L	22-53	.415	10-29	.345	5-6	.833	7	17	24	33.3	15	18	11	4	4	59	64.8
at James Madison	1/30/08	70-67	W	20-41	.488	10-15	.667	20-28	.714	6	22	28	33.0	23	13	19	2	8	70	65.1
UNCW	2/2/08	70-66	W	23-58	.397	13-39	.333	11-18	.611	9	18	27	32.8	15	20	5	3	8	70	65.3
HOFSTRA	2/6/08	74-62	W	27-51	. 529	11-23	.478	9-15	.600	3	21	24	32.4	17	21	8	3	13	74	65.7
at Northeastern	2/9/08	42-51	L	14-46	.304	5-20	.250	9-11	.818	11	21	32	32.3	18	6	15	0	5	42	64.7
at UNC Wilmington	02/13/08	64-77	L	24-62	.387	8-31	.258	8-10	.800	9	20	29	32.2	16	15	5	2	5	64	64.6
at Towson	2/16/08	52-64	L	21-59	.356	7-23	.304	3-5	.600	12	21	33	32.2	16	17	14	2	4	52	64.1
DREXEL	2/20/08	57-50	W	16-46	.348	5-15	.333	20-23	.870	10	22	32	32.2	13	7	13	4	13	57	63.8
LOYOLA UNIVERSITY CHI	E 2/23/08	66-71	L	24-56	.429	7-25	.280	11-16	.688	11	23	34	32.3	21	16	11	1	3	66	63.9
at George Mason	2/27/08	54-60	L	21-53	. 396	8-28	.286	4-6	.667	10	18	28	32.1	18	12	13	1	8	54	63.6
William and Mary		1780		620-1475	.420	221-635	.348	319-455	.701	284	616	900	32.1	464	381	385	57	179	1780	63.6
Opponents		1780		611-1462	.418	198-594	.333	360-524	.687	323	637	960	34.3	465	340	403	85	224	1780	63.6

Games played: 28 Points/game: 63.6 FG Pct: 42.0 3FG Pct: 34.8 FT Pct: 70.1 Rebounds/game: 32.1 Assists/game: 13.6 Turnovers/game: 13.8 Assist/turnover ratio: 1.0 Steals/game: 6.4 Blocks/game: 2.0

## 2007-08 William and Mary Basketball William and Mary Game-by-Game Points-Rebounds-Assists (as of Feb 27, 2008) All games

				00	01	02	03	04	10	11	12	13
Opponent	Date	Score	WL	HESS, STEV	LAZARESCU	SCHNEIDER	SEXTON, JO	SMITH, ALE	SKARA, NIL	MANN, NATH	BARNETT, M	KISIELIUS
at Georgetown	11/10/07	53-68	L	0- 0- 0	DNP	14- 7- 4	DNP	5-3-0	DNP	8-7-2	0- 1- 0	16- 2- 3
at NC State	11/15/07	47-66	L	0-2-0	DNP	9-6-1	0-1-0	DNP	DNP	6-5-2	0-0-0	12- 4- 0
at Wagner	11/20/07	81-88	L	0-0-0	DNP	18-3-3	2-0-0	2-2-0	DNP	14- 3- 3	0-0-0	10- 3- 7
HOUSTON BAPTIST	11/25/07	79-70	W	0-0-0	DNP	19- 2- 3	3-0-0	DNP	DNP	8-3-2	DNP	19- 4- 5
at Richmond	11/28/07	55-58	L	DNP	DNP	8-6-7	0-3-0	10- 4- 0	DNP	13- 2- 3	DNP	4-4-2
at VCU	12/5/07	57-71	L	DNP	DNP	15- 5- 4	DNP	1-2-1	DNP	2-1-2	0-1-1	13- 4- 1
at North Florida	12/7/07	68-45	W	2- 1- 0	3- 1- 0	7-5-4	1-2-1	DNP	0- 0- 1	12- 2- 1	0- 0- 1	11- 2- 2
VMI	12/20/07	72-83	L	4-3-1	DNP	16- 5- 4	DNP	DNP	DNP	8-6-1	0-1-0	
MONTREAT	12/22/07	87-52	W	4- 5- 1	0-0-0	9-6-5	5-2-0	DNP	1- 0- 0		5-3-0	
at Hampton	12/29/07	63-70	L	4-4-0	DNP	14- 7- 4	0-1-0	DNP	DNP	0-0-0	0-1-0	
FAIRFIELD	12/31/07	71-50	W	2- 4- 1	0-0-0	6-4-5	3- 1- 0	DNP	0- 1- 0		2-0-0	
DELAWARE	1/2/08	51-58	L	4-4-0	DNP	3-4-2	0-1-0	DNP	DNP	12- 1- 2	DNP	5-4-1
at Old Dominion	1/5/08	70-61	W	4-4-1	DNP	24- 2- 3	0-0-2	DNP	DNP	7-8-2	DNP	14- 4- 2
JAMES MADISON	1/9/08	69-66	W	6-3-0	DNP	16- 3- 2	0- 0- 0	DNP	DNP	18- 2- 2	DNP	DNP
at Georgia State	1/12/08	60-58	W	9-6-2	DNP	10- 7- 3	2- 1- 0	DNP	DNP	11- 1- 3	DNP	10- 5- 1
NORTHEASTERN	1/16/08	55-53	W	0-2-0	DNP	10- 3- 1	3- 1- 0	DNP	DNP	6-4-4	DNP	8-2-2
TOWSON	1/19/08	61-51	W	0- 1- 0	DNP	0-6-2	3-0-0	DNP	DNP	10- 3- 2	DNP	17- 9- 2
at Drexel	1/23/08	73-72	WO	0-4-0	DNP	5-7-3	3- 1- 0	DNP	DNP	18- 2- 2	DNP	20- 2- 3
OLD DOMINION	1/26/08	59-72	L	2-3-0	DNP	10- 2- 6	3- 1- 0	DNP	DNP	3-2-3	DNP	26- 1- 3
at James Madison	1/30/08	70-67	W	4-3-1	DNP	13- 4- 2	6- 1- 0	DNP	DNP	19- 3- 3	DNP	9-2-0
UNCW	2/2/08	70-66	W	0-3-0	DNP	10- 5- 6	15- 1- 1	DNP	DNP	11- 1- 2	DNP	15- 4- 2
HOFSTRA	2/6/08	74-62	W	4- 1- 0	0-0-0	7-4-6	6- 1- 0	DNP	0-0-0		DNP	13- 1- 7
at Northeastern	2/9/08	42-51	L	0- 1- 0	DNP	7-3-3	0-2-0	DNP	DNP	12- 1- 2	DNP	2- 1- 1
at UNC Wilmington	02/13/08	64-77	L	DNP	DNP	7-7-6	3- 0- 1	DNP	DNP	11- 2- 1	DNP	2-2-1
at Towson	2/16/08	52-64	L	DNP	DNP	13- 6- 2	0-1-2	DNP	DNP	6-4-1	DNP	5-4-4
DREXEL	2/20/08	57-50	W	0-0-0	DNP	12- 5- 1	0-3-0	DNP	DNP	13- 5- 2	DNP	12- 7- 1
LOYOLA UNIVERSITY CH		66-71	L	0-0-0	DNP	7-6-6	11- 2- 0	DNP	DNP	8-1-5	DNP	5-2-2
at George Mason	2/27/08	54-60	L	2- 0- 0	DNP	19- 6- 5	0-2-0	DNP	DNP	7- 5- 0	DNP	8-1-3

Opponent	Date	Score	WL	15 STEIN.PET	20 CARRABINE	22 SUMNER.DA	23 DARNELL,C	25 STRATTON.	45 KITTS.MAR
at Georgetown	11/10/07	53-68	L	3-1-2	3-0-1	2-1-0	2-6-1	DNP	DNP
at NC State	11/15/07	47-66	L	7-4-1	2-3-0	3- 0- 1	8-5-2	0-0-0	0-0-0
at Wagner	11/20/07	81-88	L	7-4-1	2-0-2	18- 4- 1	8-3-2	DNP	DNP
HOUSTON BAPTIST	11/25/07	7 <b>9</b> -70	W	4-2-2	0-3-0	4-4-2	12- 9- 2	10- 4- 2	DNP
at Richmond	11/28/07	55-58	L	2-5-0	0-1-0	2-0-0	10- 3- 1	6-7-1	DNP
at VCU	12/5/07	57-71	L	9-3-3	0-0-0	13- 6- 0	4-5-3	0- 1- 0	DNP
at North Florida	12/7/07	68-45	W	8-7-3	0-0-0	12- 6- 0	2-4-2	4-3-2	6-3-1
VMI	12/20/07	72-83	L	10- 4- 1	9-3-0	7-1-0	5-3-4	6-3-1	DNP
MONTREAT	12/22/07	87-52	W	8-5-2	0-3-0	16- 1- 0	16- 6- 2	4-0-1	8-7-1
at Hampton	12/29/07	63-70	L	8-4-0	3- 1- 0	14- 5- 0	7-9-2	DNP	0-3-0
FAIRFIELD	12/31/07	71-50	W	8-5-2	3- 1- 0	13- 4- 3	12- 3- 1	DNP	0-2-0
DELAWARE	1/2/08	51-58	L	23- 8- 1	0-0-0	4-7-0	0-2-2	DNP	DNP
at Old Dominion	1/5/08	70-61	W	8-4-0	0-0-1	11- 2- 1	0-4-1	2-0-0	DNP
JAMES MADISON	1/9/08	69-66	W	6-6-0	0-0-0	17- 5- 2	6-4-3	0-0-0	0-0-0
at Georgia State	1/12/08	60-58	W	6-3-2	DNP	5-2-0	3-2-1	4-0-0	DNP
NORTHEASTERN	1/16/08	55-53	W	10- 3- 2	DNP	3- 1- 0	12- 3- 1	3-2-0	DNP
TOWSON	1/19/08	61-51	W	15- 5- 2	DNP	10- 3- 1	2-6-1	4-0-2	DNP
at Drexel	1/23/08	73-72	WO	8-9-4	DNP	14- 1- 0	5-3-1	0-0-0	DNP
OLD DOMINION	1/26/08	59-72	L	2-6-4	DNP	13- 2- 1	0-3-1	0-0-0	DNP
at James Madison	1/30/08	70-67	W	3-2-1	DNP	12- 6- 2	4-4-4	0-0-0	DNP
UNCW	2/2/08	70-66	W	10- 5- 2	0-1-1	7-2-2	2-3-3	0- 0- 1	DNP
HOFSTRA	2/6/08	74-62	W	8-2-2	0-0-0	12- 4- 2	2-3-1	0-0-0	0-0-0
at Northeastern	2/9/08	42-51	L	6-11- 0	3- 1- 0	9-4-0	1- 3- 0	0-1-0	2- 1- 0
at UNC Wilmington	02/13/08	64-77	L	12- 5- 0	2-3-0	14- 6- 3	7-0-1	DNP	6-2-2
at Towson	2/16/08	52-64	L	6-4-4	0- 0- 1	7-5-1	7-2-1	DNP	8- 5- 1
DREXEL	2/20/08	57-50	W	2-3-1	2-2-0	12- 2- 1	0-2-0	DNP	4- 1- 1
LOYOLA UNIVERSITY CHI		66-71	L	14- 8- 3	0- 0- 0	18- 9- 0	3-2-0	0-0-0	0- 1- 0
at George Mason	2/27/08	54-60	L	8-1-2	0- 0- 0	10- 3- 2	0-6-0	0- 0- 0	DNP

# 2007-08 William and Mary Basketball William and Mary Season Box - Average per 40 Minutes (as of Feb 27, 2008) All games

Total	Barnett, Marcus	## Plaver Min F(
		FGM
52.4 52.0	1	FCA
.420 .418		Prt
7.9	0.0 0.0 0.0 0.0 0.0 0.0 0.0 0.0 0.0 0.0	SECW
22.6 21.1	5.8 0.5 0.5 0.5 0.5 0.5 0.5 0.5 0.5	3FCA
.348	.225 .000 .2337 .337 .250 .250 .250	Prt
11.3 12.8		FTM
16.2 18.6	2.1 2.1 2.2 2.1 2.2 2.2 2.2 2.2 2.2 2.2	FTA
.701	.250 .500 .656 .667 .500 .529 .529 .529 .529 .529 .529 .529 .529	Prt
10.1	2235.001.602.211	OReh
21.9 22.6		DReh
32.0 34.1	5.26 5.26 5.26 5.26 5.26 5.26 5.26 5.26	TReh
16.5 16.5	23540220234226	ħ
13.5	1 1	Δ
13.7 14.3	10.0	5
0.99	0.23 0.23 0.23 0.23 0.23 0.23 0.25 0.25 0.25 0.25 0.25 0.25 0.25 0.25	A/TO
2.0	0.0 0.0 0.1 0.2 0.2 0.0 0.0 0.0 0.0 0.2	Rik
6.4 8.0	3.2 0.7 0.0 0.0 0.0 0.0 0.0 0.0 0.0 0.7 0.7	£
63.3 63.3	7.6 6.8 112.5 113.2 112.8 112.8 113.2 113.2 112.8 113.2 112.9	Pts

Note: All statistics are pro-rated based on an average per 40-minute game.

## 2007-08 William and Mary Basketball William and Mary Combined Team Statistics (as of Feb 27, 2008) Home games

RECORD: ALL GAMES CONFERENCE NON-CONFERENCE.	(	/ERALL 9-4) 5-2) 3-2)	HOME (9-4) (6-2) (3-2)	AWAY (0-0) (0-0) (0-0)	NEUTRAL (0-0) (0-0) (0-0)
## Player GP-GS	T( MinAvg FG-F(	TAL   3-P A Pct 3FG-FGA		REBOUNDS  Pct Off Def Tot Avg P	F FO A TO Blk Stl Pts Avg
13 Kisielius, Laimis 12-11         11 Mann, Nathan 13-12         22 Sumner, Danny 13-9         02 Schneider, David 13-12         15 Stein, Peter 13-13         23 Darnell, Chris 13-5         03 Sexton, John 12-0         25 Stratton, Chris 10-1         12 Barnett, Marcus 3-1         45 Kitts, Marcus 6-0         00 Hess, Steven 13-0         20 Carrabine, Kyle 10-1         10 Skara, Nils-Paul 3-0         01 Lazarescu, Vali 3-0         Team	393       30.2       47-10         324       24.9       53-10         430       33.1       29-99         302       23.2       50-80         295       22.7       26-59         140       11.7       16-30         85       8.5       7-12         18       6.0       3-5         41       6.8       5-12         138       10.6       11-22         75       7.5       5-12         8       2.7       0-1         7       2.3       0-0	19       .431       32-74         16       .500       7-25         19       .293       19-71         19       .625       4-16         10       .441       4-18         11       .441       4-26         12       .600       0-0         .455       0-0       .550         .550       0-2       .294       4-13         .000       0-0       .000       0-0	.432 10-12 .4 .280 23-39 .4 .268 48-59 .4 .250 16-20 .4 .222 16-21 .4 .538 6-8 .4 .500 12-15 .4 .000 1-2 .4 .000 2-2 1.4 .000 4-8 .4 .308 0-0 .4 .000 1-2 .4	$\begin{array}{cccccccccccccccccccccccccccccccccccc$	$ \begin{array}{cccccccccccccccccccccccccccccccccccc$
Total 13 Opponents 13	2600 297-6 2600 271-6	4 .441 103-300	.343 174-238 .		4 5 187 173 35 86 871 67.0 9 5 139 193 30 99 804 61.8
TEAM STATISTICS	W&M	ОРР	DATE	OPPONENT	W/L SCORE ATTEND
SCORING.         Points per game.         Scoring margin.         FIELD GOALS-ATT.         Field goal pct.         3 POINT FG-ATT.         3-point FG pct.         3-pt FG made per game.         FREE THROWS-ATT.         Free throw pct.         Rebounds per game.         Rebounding margin.         ASSISTS.         Assists per game.         TURNOVERS.         Turnover margin.         Assist/turnover ratio.         STEALS.         Steals per game.         BlockS         BlockS per game.         WINNING STREAK.         Home win streak.         ATTENDANCE.         Home games-Avg/Game.         Neutral site-Avg/Game.         SCORE BY PERIODS:	871 67.0 +5.2 297-674 .441 103-300 .343 7.9 174-238 .731 413 31.8 -3.5 187 14.4 173 13.3 +1.5 1.1 86 6.6 35 2.7 0 0 29568 13-2274 - 1st 2nd	804 61.8 - 271-696 .389 92-283 .325 7.1 170-239 .711 458 35.2 - 139 10.7 193 14.8 - 0.7 99 7.6 30 2.3 - 0 0-0 0-0 0-0 Total  - 871	11/25/07 12/20/07 12/22/07 12/31/07 *1/2/08 *1/9/08 *1/16/08 *1/16/08 *1/26/08 *2/2/08 *2/6/08 *2/20/08 2/23/08 * = Conference ga	HOUSTON BAPTIST VMI MONTREAT FAIRFIELD DELAWARE JAMES MADISON NORTHEASTERN TOWSON OLD DOMINION UNCW HOFSTRA DREXEL LOYOLA UNIVERSITY CHICA	W         79-70         930           L         72-83         2261           W         87-52         1030           W         71-50         1153           L         51-58         1003           W         69-66         1686           W         55-53         3142           W         61-51         2781           L         59-72         5284           W         70-66         3422           W         74-62         2389           W         57-50         2446

## 2007-08 William and Mary Basketball William and Mary Combined Team Statistics (as of Feb 27, 2008) Away games

RECORD: ALL GAMES CONFERENCE NON-CONFERENCE.	(5 (4	ERALL -10) -5) -5)	HOME (0-0) (0-0) (0-0)	AWAY (5-10) (4-5) (1-5)	NEUTRAL (0-0) (0-0) (0-0)
## Player GP-GS	TOT MinAvg FG-FGA	AL   3-PT Pct 3FG-FGA	rS  Pct FT-FTA	REBOUNDS  Pct Off Def Tot Avg	PF FO A TO Blk Stl Pts Avg
02       Schneider, David       15-15         13       Kisielius, Laimis       15-13         11       Mann, Nathan       15-13         12       Sumner, Danny       15-15         22       Sumner, Danny       15-9         15       Stein, Peter       15-14         23       Darnell, Chris       15-8         04       Smith, Alex	529         35.3         50-133           415         27.7         54-145           460         30.7         47-140           332         22.1         57-111           381         25.4         42-93           364         24.3         27-72           48         12.0         7-22           68         11.3         10-15           1         1.0         1-1           90         8.2         11-19           85         8.5         6-11           136         10.5         5-16           95         7.9         6-21           19         3.2         0-2           2         2.0         0-0	.372 17-51 .336 37-102	.388 52-58 .333 24-40 .363 15-24 .441 17-24 .357 12-22 .227 9-13 .250 3-7 .000 2-4 .000 1-2 .000 3-6 .000 4-4 .286 3-9 .250 0-2 .000 0-2 .000 0-0	$\begin{array}{cccccccccccccccccccccccccccccccccccc$	$\begin{array}{cccccccccccccccccccccccccccccccccccc$
Total15 Opponents15	3025         323-801           3025         340-766		.352 145-217 .341 190-285	.668 168 319 487 32.5 .667 159 343 502 33.5	
TEAM STATISTICS	W&M	0PP	DATE	OPPONENT	W/L SCORE ATTEND
SCORING. Points per game. Scoring margin. FIELD GOALS-ATT. Field goal pct. 3 POINT FG-ATT. 3-point FG pct. 3-pt FG made per game. FREE THROWS-ATT. Free throw pct. Rebounds per game. Rebounds per game. ASSISTS. Assists per game. TURNOVERS. TURNOVERS. TURNOVERS. TURNOVERS. TURNOVERS. TURNOVERS. TURNOVERS. Blocks per game. BLOCKS. Blocks per game. WINNING STREAK. Home win streak. ATTENDANCE. Home games-Avg/Game. Neutral site-Avg/Game. William and Mary. Opponents.	.352 7.9 145-217 .668 487 32.5 -1.0 194 12.9 212 14.1 -0.1 0.9 93 6.2 22 1.5 0 0 0 0 0 0 0 0 0 0 0 0 0 0 0 0 0 0 0	976 65.1 - 340-766 .444 106-311 .341 7.1 190-285 .667 502 33.5 - 201 13.4 210 14.0 - 1.0 125 8.3 55 3.7 - 61168 15-4078 0-0 OT Total - 8 - 909 7 - 976	11/10/07 11/15/07 11/28/07 *12/5/07 12/7/07 12/29/07 *1/5/08 *1/12/08 *1/12/08 *1/12/08 *1/30/08 *2/9/08 *2/9/08 *2/16/08 *2/27/08 * = Conference	at Georgetown at NC State at Wagner at Richmond at VCU at North Florida at Hampton at Old Dominion at Georgia State at Drexel at James Madison at Northeastern at UNC Wilmington at George Mason game	L 53-68 11364 L 47-66 12549 L 81-88 875 L 55-58 2850 L 57-71 5240 W 68-45 943 L 63-70 723 W 70-61 6972 W 60-58 972 W 0T 73-72 1027 W 70-67 3268 L 42-51 1054 L 64-77 5182 L 52-64 2348 L 54-60 5801

## 2007-08 William and Mary Basketball William and Mary Combined Team Statistics (as of Feb 27, 2008) Games won

RECORD: ALL GAMES CONFERENCE NON-CONFERENCE.	( (	VERALL 14-0) 10-0) 4-0)	HOME (9-0) (6-0) (3-0)	AWAY (5-0) (4-0) (1-0)	NEUTRAL (0-0) (0-0) (0-0)
## Player GP-GS	T MinAvg FG-F	OTAL   3-PT GA Pct 3FG-FGA	•	REBOUNDS  Pct Off Def Tot Avg	PF FO A TO Blk Stl Pts Avg
13 Kisielius, Laimis 13-11         11 Mann, Nathan 14-13         02 Schneider, David 14-13         22 Sumner, Danny 14-11         15 Stein, Peter 14-14         23 Darnell, Chris 14-5         03 Sexton, John 14-0         45 Kitts, Marcus 6-0         25 Stratton, Chris 12-1         00 Hess, Steven 14-0         12 Barnett, Marcus 3-1         01 Lazarescu, Vali 4-0         20 Carrabine, Kyle 9-1         10 Skara, Nils-Paul 4-0         Team	432 30.9 56-1 475 33.9 38-1 339 24.2 56-1	20         .467         44-83           00         .380         22-62           06         .528         10-28           0         .525         3-16           6         .409         4-18           3         .455         13-25           3         .538         0-0           5         .667         1-2           5         .600         0-2           .600         0-0         1.000           .222         1-5	.530         16-23         .           .355         50-60         .           .357         26-42         .           .188         17-21         .           .222         20-26         .           .500         7-14         .           .000         4-4         1           .500         10-13         .           .000         5-10         .           .000         1-4         .           .000         1-2         .           .200         0-2         .	$\begin{array}{cccccccccccccccccccccccccccccccccccc$	$\begin{array}{cccccccccccccccccccccccccccccccccccc$
Total 14 Opponents 14	2825 324-7 2825 278-7				223         2         199         187         28         107         964         68.9         9252         6         144         216         39         106         823         58.8         8
TEAM STATISTICS	W&M	OPP	DATE	OPPONENT	W/L SCORE ATTEND
SCORING. Points per game. Scoring margin. FIELD GOALS-ATT. Field goal pct. 3 POINT FG-ATT. 3-point FG pct. 3-pt FG made per game. FREE THROWS-ATT. Free throw pct. Rebounds per game. Rebounds per game. Assists per game. TURNOVERS. TURNOVERS. TURNOVERS. TURNOVERS. TURNOVERS. TURNOVERS. TURNOVERS. TURNOVERS. BLOCKS. Blocks per game. BLOCKS. Blocks per game. WINNING STREAK. Home win streak. ATTENDANCE. Home games-Avg/Game. Neutral site-Avg/Game. William and Mary. Opponents.	107 7.6 28 2.0 14 9 18979 9-2109 - - 1st 2nd 422 534	823 58.8 - 278-734 .379 88-290 .303 6.3 179-254 .705 462 33.0 - 144 10.3 216 15.4 - 0.7 106 7.6 39 2.8 - 13182 5-2636 0-0 OT Total - 8 - 964 7 - 823	12/22/07 12/31/07 *1/5/08 a *1/9/08 *1/12/08 a *1/16/08 *1/19/08 *1/19/08 *1/23/08 a	HOUSTON BAPTIST at North Florida MONTREAT FAIRFIELD at Old Dominion JAMES MADISON at Georgia State NORTHEASTERN TOWSON at Drexel at James Madison UNCW HOFSTRA DREXEL Jame	W 79-70 930 W 68-45 943 W 87-52 1030 W 71-50 1153 W 70-61 6972 W 69-66 1686 W 60-58 972 W 55-53 3142 W 61-51 2781 W 0T 73-72 1027 W 70-67 3268 W 70-66 3422 W 74-62 2389 W 57-50 2446

## 2007-08 William and Mary Basketball William and Mary Combined Team Statistics (as of Feb 27, 2008) Games lost

RECORD: ALL GAMES CONFERENCE NON-CONFERENCE			-		()	HOME )-4) )-2) )-2)			AV (0- (0- (0-	-5)				(0 (0	UTF -0) -0) -0)	)			
## Player GP-GS				3-PT 3FG-FGA	-	FT-FTA	Pct	 0ff	-REBO Def			PF	F0	A	т0	B1k S	St1	Pts	Avg
02 Schneider, David 14-14	484 34 6	41_132	211	28-89	.315	50-57	.877	23	50	73	5.2	22	0	57	22	1	 10	160	11.4
22 Sumner, Danny 14-14		54-111		12-31		14-21	.667	24	29		3.8		ŏ	9	22	6			9.6
	384 27.4			15-50	.300		. 528	13	28		2.9			32	22	2	8	128	9.1
15 Stein, Peter 14-13		50-93	.538	6-14	.429		.524	24	44		4.9		4		33	5	7	117	
11 Mann, Nathan 14-14	421 30.1	38-129	.295	25-93	.269	9-13	.692	5	35	40			2	27	28	1	13	110	7.9
04 Smith, Alex 4-1	48 12.0	7-22	.318	1-4	.250	3-7	.429	7	4	11	2.8	5	0	1	1	2	1	18	4.5
23 Darnell, Chris 14-8	337 24.1		.400	5-22	.227	5-8	.625	17	35		3.7			20	25	9	5		4.4
45 Kitts, Marcus 6-0	56 9.3	8-13	.615	0-0	.000	0-2	.000	6	6		2.0			3	3	2	0		2.7
20 Carrabine, Kyle 13-0	124 9.5	9-29	.310	6-20	.300	0-0	.000	3	9		0.9		0	4	5	0	3		1.8
03 Sexton, John 11-0	118 10.7	6-19	.316	5-15	.333	2-3	.667	1			1.3			3	6 9	0 1	2 4		1.7
00 Hess, Steven 10-0 25 Stratton, Chris 8-0	75 7.5 73 9.1	7-14 3-8	.500 .375	0-1 0-0	.000	2-4 6-6	.500	5 6	12 6		1.7 1.5		0	1 2	9 5	1	4		$1.6 \\ 1.5$
12 Barnett, Marcus 6-0	13 2.2	0-2	.000	0-0	.000	0-0	.000	1	3		0.7		-	1	4	0	0		0.0
Team	13 2.2	0-2	.000	0-1	.000	0-0	.000		23		3.2		U	T	3	U	U	U	0.0
Total 14 Opponents 14		296-772 33-728		103-340 110-304		121-178 181-270													
TEAM STATISTICS	W&M		0PP		DATI	E		PPONE							/L		DRE	ATTE	
SCORING	816	5	957		11/	10/07	at G	eorget	town						L	53·	-68	113	364
Points per game	58.3	3	68.4		11/	15/07	at NO	C Stat	te						L	47-	-66	125	549
Scoring margin	-10.1		-		11/2	20/07	at Wa	agner							L	81·	-88	8	375
FIELD GOALS-ATT	296-772		33-728			28/07		ichmor	nd						L		-58		350
Field goal pct	. 383		.457		*12/	· · · · ·	at V								L		-71		240
3 POINT FG-ATT	103-340		10-304			20/07		۹I	_						L		-83		261
3-point FG pct	.303		.362 7.9		*1/2	29/07		amptor ELAWAF							L L		-70 -58		723 )03
3-pt FG made per game FREE THROWS-ATT	121-178		81-270		*1/2			LD DON		N					L		-72		284
Free throw pct	.680		.670		*2/9			orthea							L		-51		)54
REBOUNDS	454		498			13/08		VC Wil							Ľ		-77		182
Rebounds per game	32.4		35.6		*2/1			owson							Ē		-64		348
Rebounding margin	-3.1	L	-			3/08	L	DYOLA	UNIV	ERSI	ry Chi	ICAGO	)		L	66-	-71	20	)41
ASSISTS	182	2	196		*2/2	7/08	at Ge	eorge	Maso	n					L	54-	-60	58	301
Assists per game	13.0		14.0		* = Co	onference	e game												
	198		187																
Turnovers per game	14.1		13.4																
Turnover margin	-0.8		1 0																
Assist/turnover ratio STEALS	0.9 72		1.0 118																
Steals per game	5.1		8.4																
BLOCKS	29		46																
Blocks per game	2.1		3.3																
WINNING STREAK	0		-																
Home win streak	0		-																
ATTENDANCE	10589		47986																
Home games-Avg/Game Neutral site-Avg/Game	4-2647 -	· 1	0-4799 0-0																
SCORE BY PERIODS:	lst	2nd	Total																
William and Mary Opponents		447 - 510 -	816 957																

## 2007-08 William and Mary Basketball William and Mary Combined Team Statistics (as of Feb 27, 2008) Last Three Games

RECORD: ALL GAMES CONFERENCE NON-CONFERENCE		(1 (1	ERAL -2) -1) -1)	L	(1 (1	HOME L-1) L-0) D-1)			AW -0) (0- (0-	1) 1)				(0 (0	UTR -0) -0) -0)	)	-		
## Player GP-GS	MinAvg	•	•	3-P 3FG-FGA	•	FT-FTA	Pct	 0ff	REBOU Def			PF	F0	A	to i	31k :	St1	Pts	Avg
22 Sumner, Danny	90 30.0 96 32.0 97 32.3 85 28.3 86 28.7 46 15.3 13 6.5 52 17.3 12 4.0 19 6.3 4 2.0	16-31 9-28 10-33 6-22 12-23 4-10 1-1 1-4 1-1 1-2 0-0	.516 .321 .303 .273 .522 .400 1.000 .250 1.000 .500 .000	2-6 6-18 6-24 2-7 0-4 3-7 0-0 1-2 0-0 0-0 0-0 0-0 0-0	. 333 . 333 . 250 . 286 . 000 . 429 . 000 . 500 . 000 . 000 . 000	6-9 14-16 2-2 11-16 0-0 0-0 2-2 0-0 0-0 0-0 0-0 0-0 35-45	.667 .875 1.000 .688 .000 .000 1.000 .000 .000 .000 .000	8 6 1 2 4 0 0 2 1 0 0 7 	6 11 10 8 8 7 2 8 1 0 0 2 63	17 11 10 12 7 2 10 2 0 0 9	3.7 3.3 4.0 2.3 1.0 3.3 0.7	6 7 5 10 10 9 1 0 1 1 2 0 52	0 0 1 0 0 0	3 12 7 6 6 0 1 0 0 0 0 0 0 35	6 6 7 6 2 0 4 0 2 0 0 0 37	2 1 0 0 2 0 0 1 0 0 0 0 0 0	2 7 4 1 3 2 0 2 0 3 0	38 28 25 24 11 4 3 2	13.3 12.7 9.3 8.3 8.0 3.7 2.0 1.0 0.7 0.7 0.7 0.0
Opponents 3 TEAM STATISTICS	600 W8	57-129	.442 OPP	23-55	.418 DATE	44-67	.657	21 PPONEN	71	92	30.7	46	1	36 	44 /L	8	20 Ore	181 Atte	
SCORING. Points per game. Scoring margin. FIELD GOALS-ATT. Field goal pct 3 POINT FG-ATT. 3-point FG pct 3-pt FG made per game. FREE THROWS-ATT. Free throw pct. Rebounds per game. Rebounding margin. ASSISTS. Assists per game. TURNOVERS. TURNOVERS. Turnover sper game. TURNOVERS. Turnover sper game. Steals per game. Blocks. Blocks. Blocks per game. WINNIG STREAK. Home win streak. ATTENDANCE. Home games-Avg/Game. Neutral site-Avg/Game.	31. +0. 11. 12. +2. 0.	0 3 55 64 65 7 7 7 7 7 7 7 7 7 7 7 7 7 7 7 7 7 7	181 60.3 		*2/20 2/23 *2/27 * = Co	/08	LC at Ge	REXEL IYOLA sorge			гү СН3	ICAG	D	- W		66	 -71 -60	20	 446 441 001

## 2007-08 William and Mary Basketball William and Mary Combined Team Statistics (as of Feb 27, 2008) Last Six Games

15 Stein, Peter	RECORD: ALL GAMES CONFERENCE NON-CONFERENCE		OVE (1- (1-4 (0-1	5) 4)	L	(1 (1	HOME L-1) L-0) D-1)			AV (0- (0- (0-	-4)				(0	UTI -0) -0) -0)	)	-		
02       Schneider, David       6-6       197       32.8       16-33       302       10-35       2.86       23-25       9.20       12       21       33       5.5       13       0       21       15       11       18       0       5       15       11       18       0       15       1       11       8       0       5       5       7       9.         11       Mann, Nathan       6-6       159       26.5       23-44       479       2-8       250       0-2       .000       10       21       2       10       1       2       3       48       8.         13       Kistis, Marcus       5-0       52       10       2.0       10       1       7       14       2       0       0       10       12       2.4       48       8.       13       15       1.5       1.5       0       12       13       3       14       2       3.8       17       14       12       3.8       16       1.0       1       1       1       3       0       2       14       2.       2       7       1       3       3       0       2       14	## Player GP-GS					-	FT-FTA	Pct					PF	F0	A	то	B1k	St1	Pts	Avg
Opponents	02       Schneider, David       6-6         11       Mann, Nathan       6-6         15       Stein, Peter       6-6         13       Kisielius, Laimis       6-6         13       Kisielius, Laimis       6-6         13       Kisielius, Laimis       6-6         13       Kisielius, Laimis       6-0         23       Darnell, Chris       6-0         03       Sexton, John       6-0         20       Carrabine, Kyle       6-0         00       Hess, Steven       4-0         25       Stratton, Chris       3-0         Team	197       32.8         196       32.7         159       26.5         159       26.5         52       10.4         110       18.3         30       13.3         32       5.3         24       6.0         21       7.0	16-53 18-66 23-48 10-44 9-13 7-17 5-16 3-5 1-2 0-0	.302 .273 .479 .227 .692 .412 .313 .600 .500 .000	10-35 13-47 2-8 3-16 0-0 3-8 4-12 1-2 0-0 0-0	.286 .277 .250 .188 .000 .375 .333 .500 .000	23-25 8-9 0-2 11-16 2-2 1-2 0-0 0-0 0-0 0-0 0-0	.920 .889 .000 .688 1.000 .500 .000 .000 .000	12 1 10 4 5 4 0 3 1 0 11	21 17 22 13 5 11 10 3 0 1 5	33 18 32 17 10 15 10 6 1 1 16	5.5 3.0 5.3 2.8 2.0 2.5 1.7 1.0 0.3 0.3 2.7	13 15 19 12 4 3 12 4 2 5 0	0 1 0 0 0 1 0 0 0	23 11 10 12 4 2 3 1 0 0	10 8 15 10 1 7 3 0 5 1 0	1 0 2 1 2 1 0 0 0 0	15 5 2 0 3 2 0 3 0 3 0	65 57 48 34 20 18 14 7 2 0	10.8 9.5 8.0 5.7 4.0 3.0 2.3 1.2 0.5 0.0
SCORING.       335       373       *2/9/08       at Northeastern       L       42-51       1054         Points per game.       55.8       62.2       *02/13/08       at UNC Wilmington       L       64-77       5182         Scoring margin.       -6.3       -       *2/16/08       at Towson       L       52-64       2348         FIELD GOALS-ATT.       120-322       124-276       *2/20/08       DREXEL       W       57-50       2446         Field goal pct.       .373       .449       2/23/08       LOVOLA UNIVERSITY CHICAGO       L       66-71       2041         3 POINT FG-ATT.       40-142       49-118       *2/27/08       at George Mason       L       54-60       5801         3-pt FG made per game.       6.7       8.2       *       *       Conference game       54-60       5801         3-pt FG made per game.       13.3       32.8       Rebounds per game.       13.3       32.8       *       Conference game       73       83         Assists per game.       12.2       13.8       13       32.4       *       *       *       *       *       *       *       *       *       *       *       *       *       *																				
SCORING			M						PPONEN	NT										
STEALS	SCORING. Points per game. Scoring margin. FIELD GOALS-ATT. Field goal pct. 3 POINT FG-ATT. 3-point FG pct. 3-pt FG made per game. FREE THROWS-ATT. Free throw pct. REBOUNDS. Rebounds per game. Rebounding margin. ASSISTS. Assists per game. TURNOVERS. Turnovers per game. TURNOVERS. Steals per game. Steals per game. BLOCKS. Blocks per game. WINNING STREAK. Home win streak. ATTENDANCE. Neutral site-Avg/Game. SCORE BY PERIODS:	33 55 -6. 120-32 .37 40-14 .28 6. 55-7 .77 18. 31. -1. 7 12 7 11 +1. 1. 1. 1. 1. 1. 1. 1. 1. 1. 1. 1. 1. 1	8 3 2 12 3 2 4 2 7 7 5 8 3 5 5 3 2 1 7 5 8 3 5 5 3 2 2 1 8 5 5 3 2 2 1 8 5 5 7 7 7 7 8 8 3 5 5 7 7 7 7 7 7 7 7 7 7 7 7 7 7 7 7 7	373 62.2 - 4-276 .449 9-118 8.2 6-116 .655 197 32.8 80 13.3 13.8 80 13.3 - - 5 2.5 2.5 - 3596 0-0 0tal 		*2/9/ *02/1 *2/16 *2/20 2/23 *2/27	08 3/08 5/08 5/08 5/08 7/08	at No at UM at To DF L( at Ge	NC Wil owson REXEL DYOLA	lming UNIV	ton ERSIT	ry Chi	ICAG	)		L L L	42 64 52 57 66	-51 -77 -64 -50 -71	10 51 23 24 20	954 82 848 846 841
	William and Mary	139	 196 -	335																

## 2007-08 William and Mary Basketball William and Mary Combined Team Statistics (as of Feb 27, 2008) Last Nine Games

RECORD: ALL GAMES CONFERENCE NON-CONFERENCE.			-	L	(3	HOME 3-1) 3-0) )-1)				-				(0 (0	UTI -0] -0]	)	-		
## Player GP-GS	MinAvg	TOTA FG-FGA	•	3-PT 3FG-FGA	•	FT-FTA	Pct	 0ff				PF	F0	A	т0	B1k	St1	Pts	Avg
11 Mann, Nathan 9-9	285 31.7			26-67		13-17	.765		25		3.0			19	11	1	8	109	
22 Sumner, Danny 9-9	245 27.2		.488	7-21		14-24	. 583	15	26	41			0	13	17	4	5	101	
02 Schneider, David 9-9	303 33.7		.316	13-48	.271	34-39	.872	14	32		5.1		0		12	1			10.6
13 Kisielius, Laimis 9-9	248 27.6		.297	9-32 4-15	.281 .267	18-26 3-6	.692 .500	4 16	20 25		2.7		0		19 19	2 3			7.9 7.7
15 Stein, Peter 9-9 03 Sexton, John 9-0	237 26.3 124 13.8		.500 .464	11-22	. 500	3-0 4-7	.500	10	13		1.4			4	4	1	3		4.6
45 Kitts, Marcus 6-0	55 9.2		.692	0-0	.000	2-2	1.000	5	5		1.4		0	4	1	2	0		3.3
23 Darnell, Chris 9-0	182 20.2	8-24	.333	3-11	.273	7-11	.636	5	20		2.8		Ő	10	13	4	4		2.9
00 Hess, Steven 7-0	59 8.4		.556	0-1	.000	0-0	.000	4	4		1.1		ŏ	1	5	ò	4		1.4
20 Carrabine, Kyle 8-0	35 4.4		.600	1-2	. 500	0-0	.000		4		0.9			2	Ő	ŏ	Ō		0.9
10 Skara, Nils-Paul 1-0	1 1.0		.000	0-0	.000	0-0	.000	Ō	Ó		0.0		Õ	ō	Õ	Õ	Õ		0.0
01 Lazarescu, Vali 1-0	0 0.0	0-0	.000	0-0	.000	0-0	.000	Ó	0		0.0		0	0	0	0	0		0.0
25 Stratton, Chris 6-0	26 4.3	0-0	.000	0-0	.000	0-0	.000	0	1	1	0.2	6	0	1	1	0	0	0	0.0
Team								13	11	24	2.7	0			1				
Total	1800	190-472		74-219		95-132	.720											549	
Opponents 9	1800	190-439	.433	72-181	. 398	116-169	.686	93	221	314	34.9	141	2	117	135	22	60	568	63.1
TEAM STATISTICS		&М 	0PP		DATI			PPONEN							√/L 		ORE	ATTE	
SCORING	54	49	568		*1/30	0/08	at Ja	ames M	ladis	on				V	N	70	-67	32	68
Points per game	61		63.1		*2/2,			NCW							N		-66		-22
Scoring margin	-2		-		*2/6,			OFSTRA						V	N		-62	23	
FIELD GOALS-ATT	190-42		90-439		*2/9/			orthea							L		-51	10	
Field goal pct	.40		.433			13/08		NC Wil	ming	ton					L		-77	51	
3 POINT FG-ATT	74-2		72-181		*2/10	• .	at To							1	L		-64		48
3-point FG pct	.3		. 398		*2/2(	• .				EDCT	ту си	тсла	•	v	۷.		-50		46
3-pt FG made per game FREE THROWS-ATT	95-13	.2	8.0 16-169		2/23 *2/23	• .	-	DYOLA				TCAG	,		L		-71 -60		41 01
Free throw pct	.72		.686			onference		eorge	riasu						L	74	-00	20	01
REBOUNDS	20		314		- 0		e game												
Rebounds per game	29		34.9																
Rebounding margin	-5		-																
ASSISTS	12		117																
Assists per game	14	.1	13.0																
TURNOVERS	10	03	135																
Turnovers per game	11	.4	15.0																
Turnover margin	+3		-																
Assist/turnover ratio	1		0.9																
STEALS		67	60																
Steals per game		.4	6.7																
BLOCKS Blocks per game		18 .0	22 2.4																
WINNING STREAK	2	0	-																
Home win streak	1000	0	-																
ATTENDANCE Home games-Avg/Game	1029		17653																
Neutral site-Avg/Game	4-257	-	5-3531 0-0																
SCORE BY PERIODS:	lst	2nd	Total																
William and Marrie																			
William and Mary Opponents		320 - 306 -	549 568																

William and Mary - TEAM GAME HIGHS

POINTS	87		vs	Montreat (12/22/07)
	81			Wagner (11/20/07)
	79			Houston Baptist (11/25/07)
	74			Hofstra (2/6/08)
	73			Drexel (1/23/08)
FIELD GOALS MADE	33			Montreat (12/22/07)
	27		vs	Hofstra (2/6/08)
	27			Drexel (1/23/08)
	27		vs	Houston Baptist (11/25/07)
FIELD GOAL ATTEMPTS	65		at	Hampton (12/29/07)
	62		at	UNC Wilmington (02/13/08)
	62		vs	Montreat (12/22/07)
FIELD GOAL PERCENTAGE				James Madison (1/9/08)
	.532	(33-62)	vs	Montreat (12/22/07)
3 PT FIELD GOALS MADE	14			Drexel (1/23/08)
	14			Wagner (11/20/07)
3 PT FG ATTEMPTS	39			UNCW (2/2/08)
	33			Georgetown (11/10/07)
3 PT FG PERCENTAGE				James Madison (1/30/08)
		(14-26)		Drexel (1/23/08)
FREE THROWS MADE	22			01d Dominion (1/5/08)
	20			Drexel (2/20/08)
	20			James Madison (1/30/08)
	20			James Madison (1/9/08)
FREE THROW ATTEMPTS	30			James Madison (1/9/08)
	30			01d Dominion (1/5/08)
FREE THROW PERCENTAGE				Houston Baptist (11/25/07)
		(20-23)		Drexel (2/20/08)
REBOUNDS	48			Montreat (12/22/07)
1007070	45			Hampton (12/29/07)
ASSISTS	21			Hofstra (2/6/08)
CTEN C	20			UNCW (2/2/08)
STEALS	13			Drexel (2/20/08)
	13			Hofstra (2/6/08)
BLOCKED SHOTS	6 4			VMI (12/20/07)
	4 4			Drexel (2/20/08) Old Dominion (1/26/08)
TURNOVERS	4 32			VMI (12/20/07)
	26			Drexel $(1/23/08)$
FOULS	20		ai 2+	James Madison (1/30/08)
	23			VMI (12/20/07)
	23		v 3	$V \cap I = \left( I \left( I \left( 2 \right) \right) \right)$

**Opponent - GAME HIGHS** 

POINTS	88	at Wagner (11/20/07)
. 01.00	83	vs VMI (12/20/07)
	77	at UNC Wilmington $(02/13/08)$
	72	vs Old Dominion (1/26/08)
	72	at Drexel (1/23/08)
FIELD GOALS MADE	32	at Wagner (11/20/07)
	28	at UNC Wilmington (02/13/08)
	28	vs VMI (12/20/07)
	28	at VCU (12/5/07)
FIELD GOAL ATTEMPTS	63	vs VMI (12/20/07)
	<b>59</b>	vs Old Dominion (1/26/08)
	59	vs Houston Baptist (11/25/07)
FIELD GOAL PERCENTAGE	.561 (32-57	) at Wagner (11/20/07)
	.509 (28-55	) at UNC Wilmington (02/13/08)
	.509 (28-55	) at VCU (12/5/07)
3 PT FIELD GOALS MADE	14	at Richmond (11/28/07)
	12	vs Loyola University Chicago (2/23/08)
3 PT FG ATTEMPTS	35	vs VMI (12/20/07)
	29	at Richmond (11/28/07)
3 PT FG PERCENTAGE		) vs Loyola University Chicago (2/23/08)
		) at Richmond (11/28/07)
FREE THROWS MADE	20	at Drexel (1/23/08)
	18	vs Delaware (1/2/08)
	18	at North Florida (12/7/07)
	18	at Wagner (11/20/07)
FREE THROW ATTEMPTS	28	at Drexel (1/23/08)
	28	vs VMI (12/20/07)
	28	at Wagner (11/20/07)
FREE THROW PERCENTAGE		
DEDOUNDC		) at Richmond (11/28/07)
REBOUNDS	44	vs UNCW (2/2/08)
	43	vs Hofstra (2/6/08)
ACCIETC	43	vs Old Dominion (1/26/08)
ASSISTS	20	at Wagner (11/20/07)
	19	at Towson $(2/16/08)$
	19	at UNC Wilmington (02/13/08)
STEALS		vs VMI (12/20/07)
BLOCKED SHOTS	15 8	at Drexel (1/23/08) at Richmond (11/28/07)
BLOCKED SHOTS	8 7	at VCU (12/5/07)
	7	at NC State (11/15/07)
TURNOVERS	21	at James Madison (1/30/08)
	19	at Hampton (12/29/07)
	19	vs Montreat (12/22/07)
	19	vs VMI (12/20/07)
FOULS	27	vs James Madison (1/9/08)
	25	at James Madison (1/30/08)
	2,5	

## William and Mary - GAME LOWS

DOTNEC	42	
POINTS	42	at Northeastern (2/9/08)
	47	at NC State (11/15/07)
	51	vs Delaware (1/2/08)
	52	at Towson (2/16/08)
	53	at Georgetown (11/10/07)
FIELD GOALS MADE	14	at Northeastern (2/9/08)
	16	at NC State (11/15/07)
	16	vs Drexel (2/20/08)
FIELD GOAL ATTEMPTS	40	vs James Madison (1/9/08)
	41	at James Madison (1/30/08)
FIELD GOAL PERCENTAGE		at NC State (11/15/07)
		at Northeastern (2/9/08)
3 PT FIELD GOALS MADE	3	vs Montreat (12/22/07)
S IT TILLD GUALS MADE	3	at Hampton (12/29/07)
3 PT FG ATTEMPTS		
5 PI FU AIIEMPIS	11	vs Montreat (12/22/07)
	15	at Old Dominion (1/5/08)
	15	at James Madison (1/30/08)
	15	vs Drexel (2/20/08)
3 PT FG PERCENTAGE		at Hampton (12/29/07)
		vs Delaware (1/2/08)
FREE THROWS MADE	3	at Towson (2/16/08)
	4	at Georgetown (11/10/07)
	4	at George Mason (2/27/08)
FREE THROW ATTEMPTS	5	at Towson (2/16/08)
	6	at Drexel (1/23/08)
	6	vs Old Dominion (1/26/08)
	6	at George Mason (2/27/08)
FREE THROW PERCENTAGE	-	at North Florida (12/7/07)
		at VCU (12/5/07)
REBOUNDS	24	vs Old Dominion (1/26/08)
REDOURDSTITTTTTTTTTTTTTTTTTTTTTTTTTTTTTTTTTTT	24	vs Hofstra (2/6/08)
ASSISTS	6	at Northeastern (2/9/08)
A331313	7	at NC State (11/15/07)
	-	
	7	at Hampton (12/29/07)
CTEN C	7	vs Drexel (2/20/08)
STEALS	3	vs Loyola University Chicago (2/23/08)
	4	at NC State (11/15/07)
	4	at Richmond (11/28/07)
	4	at VCU (12/5/07)
	4	vs VMI (12/20/07)
	4	vs Fairfield (12/31/07)
	4	vs James Madison (1/9/08)
	4	vs Old Dominion (1/26/08)
	4	at Towson (2/16/08)
BLOCKED SHOTS	0	at North Florida (12/7/07)
	0	at Old Dominion (1/5/08)
	0	at Northeastern (2/9/08)
TURNOVERS	5	vs UNCW (2/2/08)
	5	at UNC Wilmington (02/13/08)
FOULS	10	at Georgia State $(1/12/08)$
	10	at VCU (12/5/07)
	TT	

**Opponent - GAME LOWS** 

POINTS	45	at North Florida (12/7/07)
	50	vs Fairfield (12/31/07)
	50	vs Drexel (2/20/08)
	51	vs Towson (1/19/08)
	51	at Northeastern (2/9/08)
FIELD GOALS MADE	12	at North Florida (12/7/07)
	16	vs Montreat (12/22/07)
	16	vs Fairfield (12/31/07)
	16	vs Towson (1/19/08)
	16	vs Drexel (2/20/08)
FIELD GOAL ATTEMPTS	38	at George Mason (2/27/08)
	41	at Northeastern (2/9/08)
	41	vs Drexel (2/20/08)
FIELD GOAL PERCENTAGE		at North Florida (12/7/07)
		vs Fairfield (12/31/07)
3 PT FIELD GOALS MADE	3	at North Florida (12/7/07)
	3	vs James Madison (1/9/08)
3 PT FG ATTEMPTS	9	vs Northeastern (1/16/08)
	15	vs Drexel (2/20/08)
3 PT FG PERCENTAGE		at North Florida (12/7/07)
		vs James Madison (1/9/08)
FREE THROWS MADE	2	at Richmond (11/28/07)
	7	vs Northeastern (1/16/08)
FREE THROW ATTEMPTS	2	at Richmond (11/28/07)
	11	vs Northeastern (1/16/08)
	11	vs UNCW (2/2/08)
FREE THROW PERCENTAGE		vs Towson (1/19/08)
		at Hampton $(12/29/07)$
REBOUNDS	24	vs Montreat (12/22/07)
	26	at Richmond (11/28/07)
ASSISTS	6	at North Florida $(12/7/07)$
	6	vs Montreat (12/22/07)
STEALS	2	vs Northeastern (1/16/08)
	2	vs UNCW (2/2/08)
BLOCKED SHOTS	Ō	vs Fairfield (12/31/07)
	0	vs Old Dominion (1/26/08)
	0	at James Madison (1/30/08)
	0	vs Loyola University Chicago (2/23/08)
TURNOVERS	8	at VCU (12/5/07)
	8	at UNC Wilmington (02/13/08)
FOULS	10	vs Northeastern (1/16/08)
-	11	at Drexel (1/23/08)

## William and Mary - INDIVIDUAL GAME HIGHS

POINTS	26	Kisielius, Laimis vs Old Dominion (1/26/08)
	24	Schneider, David at Old Dominion (1/5/08)
	23	Stein, Peter vs Delaware (1/2/08)
	22	Mann, Nathan vs Hofstra (2/6/08)
	20	Kisielius, Laimis at Drexel (1/23/08)
FIELD GOALS MADE	9	Kisielius, Laimis vs Old Dominion (1/26/08)
	8	Sumner, Danny vs Loyola University Chicago (2/23/08
	8	Mann, Nathan vs Hofstra (2/6/08)
	8	Stein, Peter vs Delaware (1/2/08)
FIELD GOAL ATT	16	Kisielius, Laimis vs Old Dominion (1/26/08)
	15	Sumner, Danny vs Loyola University Chicago (2/23/08
	15	Kisielius, Laimis at NC State (11/15/07)
FG PCT (min 5 made)	.889 ( 8-9 )	) Stein, Peter vs Delaware (1/2/08)
	.875 ( 7-8 )	Stein, Peter vs Loyola University Chicago (2/23/08)
3 PT FG MADE	6	Mann, Nathan at Drexel (1/23/08)
	5	Schneider, David at George Mason (2/27/08)
	5	Mann, Nathan vs Hofstra (2/6/08)
	5	Mann, Nathan at James Madison (1/30/08)
	5	Kisielius, Laimis vs Old Dominion (1/26/08)
3 PT FG ATTEMPTS	10	Mann, Nathan at George Mason (2/27/08)
	10	Mann, Nathan at UNC Wilmington (02/13/08)
	10	Kisielius, Laimis vs UNCW (2/2/08)
	10	Kisielius, Laimis vs Old Dominion (1/26/08)
3-PT FG PCT (min 2 made)	1.000 ( 2-2 )	Sexton, John at James Madison (1/30/08)
		Kisielius, Laimis vs Fairfield (12/31/07)
FREE THROWS MADE	10	Schneider, David at Old Dominion (1/5/08)
	7	Schneider, David vs Loyola University Chicago (2/23
	7	Schneider, David vs Drexel (2/20/08)
	7	Kisielius, Laimis vs Drexel (2/20/08)
	7	Schneider, David at James Madison (1/30/08)
	7	Schneider, David at Hampton (12/29/07)
FREE THROW ATT	12	Schneider, David at Old Dominion (1/5/08)
	9	Kisielius, Laimis vs Drexel (2/20/08)
	9	Schneider, David vs James Madison (1/9/08)
FT PCT (min 3 made)	-	Schneider, David at Hampton (12/29/07)
		Schneider, David at NC State (11/15/07)
		Schneider, David at UNC Wilmington (02/13/08)
		Schneider, David vs Northeastern (1/16/08)
		Kisielius, Laimis at Georgia State (1/12/08)
		Darnell, Chris vs James Madison (1/9/08)
		Stein, Peter vs Fairfield (12/31/07)
		Schneider, David vs Montreat (12/22/07)
		Stratton, Chris vs VMI $(12/20/07)$
		Stratton, Chris vs Houston Baptist (11/25/07)
		Schneider, David vs Houston Baptist (11/25/07)
REBOUNDS	11	Stein, Peter at Northeastern (2/9/08)
REDUCIDSTITUTION	9	Sumner, Danny vs Loyola University Chicago (2/23/08
	9	Stein, Peter at Drexel (1/23/08)
	9	Kisielius, Laimis vs Towson (1/19/08)
	9	Darnell, Chris at Hampton (12/29/07)
	9	Darnell, Chris vs Houston Baptist (11/25/07)
ASSISTS	5 7	Kisielius, Laimis vs Hofstra (2/6/08)
AJJJJJJJJJJJJJJJJJJJJJJJJJJJJJJJJJJJJJ	7	Schneider, David at Richmond (11/28/07)
	1	Semicraci, Davia at Kreimona $(11/20/07)$

	7	Kisielius, Laimis at Wagner (11/20/07)
STEALS	6	Schneider, David vs Drexel (2/20/08)
	5	Kisielius, Laimis vs Hofstra (2/6/08)
	5	Stein, Peter vs UNCW (2/2/08)
BLOCKED SHOTS	2	Stein, Peter vs Drexel (2/20/08)
	2	Sumner, Danny vs Drexel (2/20/08)
	2	Kitts, Marcus at UNC Wilmington (02/13/08)
	2	Darnell, Chris at James Madison (1/30/08)
	2	Stein, Peter vs Old Dominion (1/26/08)
	2	Darnell, Chris vs VMI (12/20/07)
	2	Darnell, Chris at Wagner (11/20/07)
TURNOVERS	7	Kisielius, Laimis at James Madison (1/30/08)
	7	Stein, Peter at Drexel (1/23/08)
	7	Mann, Nathan at Drexel (1/23/08)
	7	Mann, Nathan vs VMI (12/20/07)
FOULS	5	Sexton, John vs Loyola University Chicago (2/23/08)
	5	Mann, Nathan at UNC Wilmington (02/13/08)
	5	· · · · · · ·
	5 F	Stein, Peter vs Hofstra (2/6/08)
	р С	Stein, Peter vs Old Dominion (1/26/08)
	5	Stein, Peter vs James Madison (1/9/08)
	5	Stein, Peter at Hampton (12/29/07)
	5	Stein, Peter vs VMI (12/20/07)
	5	Mann, Nathan at Wagner (11/20/07)
	5 5	Darnell, Chris at Wagner (11/20/07)
		Stein, Peter at NC State (11/15/07)
	5	Hess, Steven at NC State (11/15/07)