

#### **MBB CONTACT/ASSOCIATE SID: KRIS SEARS**

#### PHONE: 757-221-3368

EMAIL: KASEAR@WM.EDU

2007-08 W&M Men's BASKETBALL SCHEDULE

Overall: 1-4 Home: 1-0 Away: 0-4 Conference: 0-0

#### NOVEMBER

6	ST. ANDREWS PRESBYTERIAN (exh.)	W, 85-51
10	at No. 5/5 Georgetown ^	L, 53-68
15	at No. 21/22 N.C. State	L, 47-66
20	at Wagner	L, 81-88
25	HOUSTON BAPTIST	W, 79-70
28	at Richmond	L, 55-58
DEC	EMBER	
5	at Virginia Commonwealth *	7:30 PM
7	at North Florida	7 PM
20	VIRGINIA MILITARY INSTITUTE	8 PM
22	MONTREAT COLLEGE	2 PM
29	at Hampton	7 PM
31	FAIRFIELD	2 PM
JAN	IUARY	
2	DELAWARE *	7 PM
5	at Old Dominion * CSN-MA	8 PM
9	JAMES MADISON *	7 PM
12	at Georgia State *	2 PM
16	NORTHEASTERN *	7 PM
19	TOWSON * CSN-MA	2 PM
23	at Drexel *	7:30 PM
26	OLD DOMINION *	7 PM
30	at James Madison *	7 PM
FEB	RUARY	
2	UNC WILMINGTON *	7 PM
6	HOFSTRA *	7 PM
9	at Northeastern *	1 PM
13	at UNC Wilmington *	7 PM
16	at Towson * CSN-MA	4 PM
20		7 PM
	3 O'REILLY ESPNU BRACKETBUSTER	
27	at George Mason * MASN	9 PM

#### MARCH

1	VIRGINIA COMMONWEALTH *	7 PI
7	CAA Tournament First Round (Richmond, Va.)	
8	CAA Tournament Quarterfinals (Richmond, Va.)	


- 9 CAA Tournament Semifinals (Richmond, Va.)
- CAA Tournament Final (Richmond, Va.) 10

\* Colonial Athletic Association game

CSN-MA - Comcast SportsNet Mid-Atlantic

MASN - Mid-Atlantic Sports Network

Home Games are in BOLD CAPS and played at Kaplan Arena



WEDNESDAY | DECEMBER 5, 2007 | 7:30 PM

GAME #6 | RICHMOND, VA. | SIEGEL CENTER

#### **TRIBE OPENS CAA LEDGER AT VCU**

The William and Mary men's basketball team will open the CAA schedule on the road at Virginia Commonwealth on Wednesday, Dec. 5. Tip-off is slated for 7:30 p.m. at the Alltel Pavilion at the Stuart C. Siegel Center. W&M and VCU will be the final two CAA teams to get the league portion of the schedule underway.

W&M is coming off its fourth road defeat of the season at Richmond, 58-55, on Nov. 28. Senior guard Nathan Mann led the way for the Tribe with 13 points on 4-of-6 from 3-point range, while juniors Alex Smith and Chris Darnell each add 10 points in the loss. The Rams are coming off an impressive 85-76 victory over ACC-foe Maryland on Dec. 2. Jamal Schuler and Eric Mayor led VCU with 30 and 25 points, respectively.

The VCU-W&M contest will be streamed over the Web via the VCU Ram Cam. The streaming is available for a monthly charge of \$8.95 at VCUAthletics.com.

The contest will be broadcast over the Tribe Radio Network with Jay Colley, Bill McDonald and Charlie Woollum on the call. The broadcast can also be heard live over the Internet at TribeAthletics.com.

#### **STORY LINES**

- W&M will look for its first victory over VCU since 2003 and its first win in Richmond over the Rams since 2000.

- The Tribe leads the CAA in 3-pointers made per game at 9.2 triples per contest. The number ranks 28th nationally.

- The contest will be the first of two road contest over a three-day stretch for W&M. The College also travels to North Florida on Dec. 7 at 7 p.m.

#### **PROBABLE STARTING LINEUPS**

#### WILLIAM AND MARY TRIBE M

Pos.	No.	Name	Ht.	Wt.	CI./EI.	PPG	APG	RPG Other
G	2	David Schneider	6-3	175	So./So.	13.6	3.6	4.8 .882 FT%
G	11	Nathan Mann	6-2	190	Sr./Sr.	9.8	2.4	4.0 .387 3FG%
G	13	Laimis Kisielius	6-8	225	Sr./Sr.	12.2	3.4	3.4
F	23	Chris Darnell	6-9	235	Jr./Jr.	8.0	1.6	5.2 0.8 BPG
F	15	Peter Stein	6-9	235	Jr./Jr.	4.6	1.2	3.2
VC	U RA	MS						
Pos.	No.	Name	Ht.	Wt.	CI./EI.	PPG	APG	RPG Other
G	3	Eric Maynor	6-2	175	Jr./Jr.	16.3	5.4	3.7 1.4 SPG
G	24	Jamal Schuler	6-3	180	Sr./Sr.	16.6	1.0	4.0 .489 3FG%
G	50	Ed Nixon	6-3	190	Fr./Fr.	3.0	0.7	0.7
F	1	Larry Sanders	6-9	205	Fr./Fr.	2.7	0.0	3.3 1.4 BPG
F	15	Michael Anderson	6-7	205	Sr./Sr.	9.1	0.6	5.1 .512 FG%



#### **SCOUTING VCU**

W&M and VCU will be the last CAA teams to begin the conference portion of the schedule when the two teams battle on Wednesday, Dec. 5, at 7:30 p.m. in Richmond. The Rams enter the contest at 4-3 overall following its biggest victory of the season, downing ACC foe Maryland, 85-76, as part of the BB&T Classic in Washington, D.C. VCU also owns victories over Maryland-Eastern Shore, Houston and Elon. The Rams defeats came to Miami (Fla.) and Arkansas at the Puerto Rico Tip-off as well as Hampton on Nov. 29.

In the victory over Maryland, the VCU pair of senior Jamal Schuler and junior Eric Maynor led the way with 55 combined points in the victory. Schuler scored a game-high 30 points, including six 3-pointers, while Maynor tallied 25 points to go along with teamhighs in rebounds (8) and assists (5). The duo has been the leading force behind the Rams this season as both players rank among the top 10 in scoring in the CAA. Schuler ranks fifth in the league at 16.6 points per game, while Maynor is seventh at a 16.3 clip.

Maynor is the Rams top assist man at 5.4 per contest, which also ranks second in the CAA. The preseason CAA Player of the Year competed for Team USA over the summer at the Pan American Games. Schuler is one of the top 3-point shooters in the CAA. He leads a Ram squad that tops the CAA in 3-point field goal percentage at .429, while holding opponents to just .265 from deep. Schuler ranks second in the league in 3-point field goals per game at 3.14 to go along with a 3-point percentage of .489, which ranks third in the league.

Senior forward Michael Anderson tops the Rams in rebounding at 5.1 per contest. He also chips in 9.1 points per game and has started all seven games for VCU. Senior center Wil Fameni is averaging 7.3 points and four rebounds per game, but did not see action in the Ram's victory over Maryland.

#### **SERIES VS. VCU**

VCU holds a 25-10 advantage in the all-time series, including a 13-3 mark in Richmond. The Tribe will look to snap a 10-game losing streak to VCU, dating back to the 2002-03 season. The last W&M victory in the series came on Jan. 18, 2003 when the Tribe tallied an 88-83, double-overtime win over the Rams in Williamsburg. The College will also look for its first win in Richmond over the Rams since 2000.

#### **W&M IN CAA OPENERS**

W&M is 8-15 all-time in CAA openers. The Tribe will open the CAA slate against VCU for the third time after opening the league ledger at home against Towson last season. W&M and VCU opened the league portion of the schedule against one another in 1996 and 1998. VCU claimed a victory in 1996, while the College returned the favor in 1998. The opener on the road is the first for the College since the 2004-05 campaign. The College will look for its first victory in a CAA opener on the road since a 73-70 win over George Mason in 1991.

#### **RICHMOND RECAP**

The Tribe dropped a close, 58-55, road contest at Richmond on Nov. 28. The College rallied from a halftime deficit to take an eight-point lead midway through the second half, but could not overcome the 14 3-pointers from the Spiders.

Senior guard Nathan Mann led the Tribe in scoring with 13 points on 4-of-6 from 3-point range. Juniors Chris Darnell and Alex Smith each finished with 10 points apiece in the loss. Sophomore guard David Schneider turned in a solid all-around game for the College finishing with eight points, six rebounds and seven assists compared to only one turnover. For the second straight game, senior forward Chris Stratton provided an important spark off the bench with six points and a team-high and career-high seven rebounds, including five on the offensive end.

After trailing by five at the break, W&M opened up a five-point lead by scoring 13 of the opening 16 points of the second half. The Tribe pulled even at 34, before Darnell knocked down a trey from the left corner to give W&M the lead. Smith upped the cushion to five with a putback on his own offensive miss to give the Tribe a 39-34 advantage just 6:30 into the second half.

Darnell's second 3-pointer of the second half pushed the W&M lead to eight, 44-36, at the 10:24 mark. The Tribe maintained the advantage and led 49-41 with 7:39 remaining in the second. Richmond came roaring back by way of the longball as the Spiders connected on four straight over a two-minute stretch to retake the lead.

After Kevin Smith knocked down a triple from the left wing out of the media timeout,

#### **MEDIA INFORMATION**

WILLIAM AND MARY SPORTS INFORMATION Kris Sears, Assoc. Director (MBB Contact) Office: (757) 221-3368 Cell: (765) 860-1205 E-mail: kasear@wm.edu Fax: (757) 221-3412 Website: www.TribeAthletics.com

#### CAA TELEPHONIC PRESS CONFERENCES

Members of the media are invited to participate in the CAA weekly telephonic press conference series. The first call will occur on January 8 and run each Tuesday morning through March 4. CAA coaches will be available to answer questions beginning at 10:00 a.m. The phone number to take part in the call is 866-809-6768. Members of the media should contact Rob Washburn (804-754-1616 x19) at the CAA office with any questions. Comments from the call will also be available on the web at www.caasports. com on Tuesday afternoons.

10:00 am 10:10 am	Tom Pecora (Hofstra) Bill Coen (Northeastern)
10:20 am	Anthony Grant (VCU)
10:30 am	Blaine Taylor (Old Dominion)
10:40 am	Tony Shaver (W&M)
10:50 am	Benny Moss (UNCW)
11:00 am	Dean Keener (James Madison)
11:10 am	Jim Larranaga (George Mason)
11:20 am	Pat Kennedy (Towson)
11:30 am	Monte' Ross (Delaware)
11:40 am	Bruiser Flint (Drexel)
11:50 am	Rod Barnes (Georgia State)
Noon	Selected CAA Women's Coaches

#### WILLIAM AND MARY RADIO NETWORK

Teaming up once again to call all the action of Tribe basketball over the airwaves will be Jay Colley, Charlie Woollum and Bill Mc-Donald.

The flagship stations for the radio network are WYTD, 92.3 FM, and WBACH, 107.9 FM. W&M games can be heard on all of the following stations:

WYTD (92.3 FM)	Williamsburg
WBACH (107.9 FM)	Williamsburg
WCLM (1450 AM)	Richmond
WBRG (1050 AM)	Lynchburg

Tribe basketball games can also be heard live via the Internet. Go to the W&M website: **www.TribeAthletics.com** and click on the "Live Audio" link for more information.

#### **ON THE INTERNET**

For complete coverage of all 23 of William and Mary's teams on the Internet, go to www.TribeAthletics.com. The official site of Tribe athletics features the most recent press releases, statistics and schedule information, as well as the latest basketball game notes and season updates.

#### VIA CELL PHONE

Fans can have final scores for all W&M sports sent as a text message to a cell phone. "eS-CORES" is a free service available from Stretch Internet, the Tribe's Internet broadcast partner. To sign up for this service, go to the W&M web site: www.TribeAthletics. com and click on the "eSCORES" link at the top of the page.



**VCU** 

DEC.

3

, 2007

**RICHMONG**,

7:30

PM

#### TALE OF THE TAPE

SERIES HISTORY ...... VCU leads 25-10 LAST MEETING..... VCU won 90-68 (1/29/07)

Overall Stats	<b>W&amp;M</b>	<b>VCU</b>
Points Per Game	63.0	69.3
Opp. Points Per Game	70.0	66.1
Scoring Differential	-7.0	+3.1
Field Goal Percentage	.396	.429
Opp. Field Goal Percentage	.468	.395
3-Point Percentage	.354	.429
Opp. 3-Point Percentage	.348	.265
Free Throw Percentage	.729	.689
Opp. Free Throw Percentag	e.699	.757
Rebounds Per Game	32.2	35.7
Off. Rebounds Per Game	11.0	12.6
Def. Rebounds Per Game	21.2	23.1
Opp. Rebounds Per Game	34.4	36.3
Opp. Off. Reb. Per Game	10.0	13.9
Opp. Def. Reb. Per Game	24.4	22.4
Rebound Differential	-2.2	-0.6
Assists Per Game	14.2	13.3
Opp. Assists Per Game	14.0	11.4
Turnovers per game	12.8	14.6
Opp. Turnovers per game	12.6	16.9
Blocks Per Game	1.6	4.1
Opp. Blocks Per Game	4.8	4.1
Steals Per Game	5.0	8.0
Opp. Steals Per Game	6.6	5.7
CONFERENCE STATS	W&M	<b>VCU</b>
Points Per Game	63.3	77.7
Opp. Points Per Game	65.6	68.1
Scoring Differential	-2.3	+9.6
Points Per Game Opp. Points Per Game	63.3 65.6 -2.3 .431	77.7 68.1
Points Per Game Opp. Points Per Game Scoring Differential Field Goal Percentage Opp. Field Goal Percentage 3-Point Percentage	63.3 65.6 -2.3 .431 .446 .324 .348 .725	77.7 68.1 +9.6 .472 .460 .435
Points Per Game	63.3	77.7
Opp. Points Per Game	65.6	68.1
Scoring Differential	-2.3	+9.6
Field Goal Percentage	.431	.472
Opp. Field Goal Percentage	.446	.460
3-Point Percentage	.324	.435
Opp. 3-Point Percentage	.348	.372
Free Throw Percentage	.725	.751
Points Per Game	63.3	77.7
Opp. Points Per Game	65.6	68.1
Scoring Differential	-2.3	+9.6
Field Goal Percentage	.431	.472
Opp. Field Goal Percentage	.446	.460
3-Point Percentage	.324	.435
Opp. 3-Point Percentage	.348	.372
Opp. Free Throw Percentage	.725	.751
Opp. Free Throw Percentage	e.707	.700
Rebounds Per Game	30.8	32.9
Off. Rebounds Per Game	9.1	11.6
Def. Rebounds Per Game	21.7	21.3
Opp. Reb. Per Game	31.6	30.6
Opp. Off. Reb. Per Game	9.5	9.6
Opp. Def. Reb. Per Game	22.1	21.0
Points Per Game Opp. Points Per Game Scoring Differential Field Goal Percentage Opp. Field Goal Percentage 3-Point Percentage Opp. 3-Point Percentage Opp. 3-Point Percentage Opp. Free Throw Percentage Opp. Free Throw Percentage Opp. Free Throw Percentage Opp. Free Throw Percentage Opp. Rebounds Per Game Opp. Reb. Per Game Opp. Off. Reb. Per Game Opp. Def. Reb. Per Game Rebound Differential Assists Per Game	63.3 65.6 -2.3 .431 .446 .324 .348 .725 e.707 30.8 9.1 21.7 31.6 9.5 22.1 -0.8 13.0	77.7 68.1 +9.6 .472 .460 .435 .372 .751 .700 32.9 11.6 21.3 30.6 9.6 21.0 +2.3 13.9
Points Per Game Opp. Points Per Game Scoring Differential Field Goal Percentage Opp. Field Goal Percentage 3-Point Percentage Opp. 3-Point Percentage Opp. 3-Point Percentage Opp. Free Throw Percentage Opp. Free Throw Percentag Rebounds Per Game Off. Rebounds Per Game Opp. Reb. Per Game Opp. Off. Reb. Per Game Opp. Def. Reb. Per Game Rebound Differential Assists Per Game Opp. Assists Per Game	63.3 65.6 -2.3 .431 .446 .324 .348 .725 e.707 30.8 9.1 21.7 31.6 9.5 22.1 -0.8 13.0 13.4 12.7 11.8 1.5	77.7 68.1 +9.6 .472 .460 .435 .372 .751 .700 32.9 11.6 21.3 30.6 9.6 21.0 +2.3 13.9 11.9 10.3

Both conference stats are from the 2006-07 season

it was David Gonzalvez who took over for the Spiders. Over a 1:14, the sophomore guard knocked down three straight 3-pointers from deep to turn a six-point W&M lead, 50-44, into a three-point UR advantage, 53-50, with 4:45 remaining in the contest.

The Tribe pulled to within two at 55-53 on a lay-up from Smith, but it was again Gonzalvez who hit his seventh 3-pointer of the game to push the UR lead to 58-53 with 1:46 remaining.

W&M was able to cut the deficit to a single possession with 51 seconds remaining as senior Laimis Kisielius found Darnell for a lay up. After W&M held UR on the defensive end, Kisielius tried to a driving lay-up but had it blocked out a bounds. Following a Tribe timeout with 9.8 seconds remaining, Kisielius took a 3-pointer from the right wing, but it hit off the front iron and UR got the rebound to clinch the victory

The Tribe dominated Richmond on the boards, outrebounding the Spiders, 38-26. W&M knocked down eight 3-point field goals and dished out 14 assists.

Each team started the game on runs as the Spiders hit back-to-back treys to open the game, before W&M responded with seven straight points. A Nathan Mann 3-pointer five minutes into the game put the Tribe on top 7-6. Richmond came right back with eight consecutive points capped by treys from Justin Harper and Gonzalvez to take a 14-7 lead.

Following the trey from Gonzalvez, the Tribe defense tighten and held the Spiders without a field goal for the next five minutes as the College mounted an 11-2 run to retake the lead. Schneider followed four straight Chris Stratton points with a 3-pointer from the right corner to give W&M an 18-16 lead with 6:06 remaining in the opening half.

Richmond answered again as Ryan Butler drilled a three from the left wing, before five more UR points pushed the cushion to 24-18 with 3:03 remaining. W&M drew to within three at 29-26 following a 3-pointer and a free throw from Mann, but UR took a five-point cushion, 31-26, to the locker room on a Harper jumper with six seconds remaining.

#### **TURNING THE CALENDAR**

W&M will leave the month of November behind it, and turn its attention to December. While the Tribe is off to a difficult 1-4 start, the 2007-08 season appears to be taking a similar track as the 2006-07 campaign. Last season, the Tribe started the year 1-3, before rebounding with a hot month of December in which the College went 6-1, including the start of a seven-game winning streak with four straight to end the month. The seven-game winning streak propelled the Tribe to 15 wins last season, the most in nearly a decade.

#### **FAMILY TIES**

W&M head coach Tony Shaver will see a familiar face across the way on the VCU sidelines Wednesday night. One of Shaver's three sons, Austin, serves as a graduate assistant for the Ram program. Austin is working toward a graduate degree in sports leadership at VCU.

#### **SMITH RETURNS**

After missing the better part of three games due to an jury, junior forward Alex Smith returned to action for the Tribe at Richmond. Smith suffered an injury prior to the Tribe's game with N.C. State and sat out. He tried to battle through the injury, but was limited to five minutes and aggravated the injury at Wagner. He also missed hte Tribe's home opening victory over Houston Baptist on Nov. 25. Against Richmond, Smith finished with 10 points, four rebounds and a blocked shot in 16 minutes of action

#### SPARK OFF THE BENCH

After playing sparingly in his first three seasons with the College, senior forward Chris Stratton has made his presence felt as a spark off the W&M bench in the early going this season. Over the Tribe's last two games, Stratton is averaging 8.0 points 5.5 rebounds in 20 minutes of action.

In the Tribe's 79-70 win over Houston Baptist, the Burke, Va., native finished with 10 points and four rebounds in 18 minutes of action, providing a much-needed spark that allowed the College to overcome an early deficit. The 10 points were a career-best for Stratton and nearly half his previous career total of 24 entering the game.

The 6-6, 225-pounder followed that performance with a game-high seven rebounds, including five on the offensive glass, at Richmond. Stratton also finished with six points in a career-high 22 minutes against the Spiders.



Z

7:30

Ž

2007 | RICHMONG,

S.

DEC.

AT VCU

# 2007-08 W&M MEN'S BASKETBALL GAMES NOTES

#### SENSATIONAL START FOR SCHNEIDER

After earning CAA All-Rookie team honors a season ago, much was expected of sophomore guard David Schneider and the Phoenix, Ariz., native has done little to disappoint. Prior to the Tribe's contest against Richmond, he led W&M in scoring with 18 points at Wagner and a career-high 19 in the victory over Houston Baptist. He currently leads the Tribe in points per game 13.6, which ranks 15th in the CAA.

Despite struggling from the field and only finishing with eight points against Richmond, Schneider equaled his career high with seven assists. Even more impressive than his seven dimes was the fact that he only turned the ball over one time in 36 minutes. Schneider currently ranks third in the CAA in assist-to-turnover ratio and eighth in assists per game.

Schneider has been hot from deep during the opening part of the season, connecting on 48.4 percent (15-of-31) of his 3-point attempts. He has knocked down four 3-pointers in three of the first five games this season. He ranks third in the CAA in 3-pointers made per game and fourth in 3-point field goal percentage. His 3-pointers made per game ranks 49th in the country, while his 3-point percentage ranks 33rd. The 6-2 guard has also been nearly flawless from the free throw line. His percentage of 88.2 ranks third in the CAA.

#### **MANN ON THE MARK**

Senior guard Nathan Mann continues to establish himself as one of the top 3-point shooters in W&M history. With his quartet of treys at Richmond on Nov. 28, Mann moved past Greg Burzell into third on the Tribe career 3-point field goals made list. The Overland Park, Kan., native has knocked down 154 treys over his W&M career on 443 chances.

Mann also ranks among the top-10 in W&M history in career 3-pointers attempted, made per game and percentage. He currently sits fourth on the career 3-point field goals attempted list and eighth on the Tribe career 3-point field goal percentage list at 34.8. On average, Mann has knocked down 1.69 treys per game, which ranks sixth in the program's annals. Mann is five 3-point attempts shy of passing former All-CAA performer Adam Hess on the career attempts list and only 18 treys short of passing Randy Bracey for second on the 3-pointers made ledger.

This season, Mann ranks among the CAA leaders in 3-point shooting. He is seventh in 3-pointers made per game at 2.4 and 10th in 3-point field goal percentage at 38.7.

#### **CHASING 400**

With the Tribe's home-opening victory over Houston Baptist, W&M head coach Tony Shaver took another step closer to the 400-win mark. The victory on Nov. 25 was the 397th of Shaver's collegiate coaching career. He is only three wins shy of joining the 400-win club. Shaver is in his 22nd season patrolling the sidelines in college basketball. Prior to his stint at W&M, he spent 17 seasons as the head man at Hampden-Sydney College in Virginia.

#### **TAKING CHARGE**

Junior forward Peter Stein has been a fixture in the Tribe lineup over the last two seasons. While he has shown the ability to score both inside and outside, the 6-9, 235-pounder is the most valuable on the defensive end for the Tribe. Stein is averaging over a charge taken per game this season and leads the team in that category with six on the year.

#### **DISHING IT OUT**

The Tribe has made it a habit of sharing the basketball and making the extra pass. The College currently ranks third in the CAA in assists per game at 14.2 per contest. The Tribe dished out a season-high 19 assists at Wagner, before following that performance up with 18 dimes in the home opener against Houston Baptist.

Sophomore guard David Schneider and senior wing Laimis Kisielius lead the Tribe charge in assists at 3.6 and 3.4 per contest, respectively. Schneider ranks eighth in the CAA, while Kisielius is 12th. Both players have tallied career-high totals in assists as Kisielius dropped seven dimes against Wagner and Schneider dished out seven helpers at Richmond.

The Tribe has also done a good job of protecting the basketball this season. Coupled with its low number of turnovers, the Tribe ranks among the best in the conference in assist-to-turnover ratio. W&M ranks second in the league at a ratio of 1.11. Schneider (third at 1.8) and Kisielius (seventh at 1.42) rank among the top 10 in the league in assist-to-turnover ratio. The pair makes the College one of two teams in the league to have two players ranked among the top-10 in the category. W&M also ranks among the national leaders in fewest turnovers per game. The College is 35th nationally averaging only 12.8 turnovers per game.

#### **TRIBE TRENDS**

I RIBE I RE	NDS	
BY MONTH	06-07	Shaver Era
In November In December In January In February In March	1-4 0-0 0-0 0-0 0-0	10-13 11-11 10-31 8-22 1-4
RECORD IN Decided by 5 pts or less Decided by 5-10 pts Decided by 11 or more pts At night (After 6 p.m.) During the day Decided in OT Televised	0-1 1-1 0-2 0-2 1-1 0-0 0-0	9-16 15-33 21-45 32-53 6-24 2-4 1-11
<b>S</b> CORING Less than 60 points 60-69 points 70-79 points 80-89 points 90-99 points 100 or more points	0-3 0-0 1-0 0-1 0-0 0-0	3-36 10-29 9-12 12-3 5-1 0-0
ALLOWING Less than 60 points 60-69 points 70-79 points 80-89 points 90-99 points 100 or more points	0-1 0-2 1-0 0-1 0-0 0-0	15-7 14-20 9-28 1-17 0-7 0-2
RECORD WHEN Leading at the half Trailing at the half Tied at the half Lead with 5 min. left Trailing with 5 min. left Tied with 5 min. left Three in double digits Four in double digits Five in double digits	0-0 1-4 0-0 1-0 0-3 0-1 0-1 1-1 0-0	28-11 9-66 1-3 36-8 2-71 1-2 14-25 12-9 3-0
SHOOTING FROM THE FIELD 50 percent or better between 40 and 50% Less than 40% Opp. shooting 50% Opp. shoots 40-50% Opp. shoots less than 40% Better than opponent Worse than opponent Hits 8 or more 3-pt. FGs More 3-pt. FG than opp. Shoots 50% from 3-pt. FGs	0-0 1-1 0-3 0-2 1-2 0-0 1-0 0-4 1-3 1-1 0-0	15-0 20-40 4-41 1-38 21-32 17-11 35-9 3-68 15-16 18-19 6-4
SHOOTING FROM THE FREE THRO Makes More Than Opp. Makes Less than Opp. Shoots 70% or better Opp. Shoots 70% or better	ож <b>L</b> іме. 1-1 0-3 1-1 1-3	 33-29 5-47 22-37 12-42
<b>REBOUNDING</b> Outrebounding opp. Outrebounded by opp. Wins Offensive glass Loses Offensive glass Wins Defensive glass Loses Defensive glass	1-1 0-3 0-2 1-1 1-1 0-3	28-31 8-44 16-46 21-33 36-26 3-46
<b>TURNOVERS</b> Fewer Turnovers than opp. More Turnovers than opp. 10 or fewer turnovers more than 10 turnovers	0-2 1-1 0-1 0-3	17-21 19-53 3-6 35-75



SCORING BREA		
C∟ASS	<b>Р</b> тs	<b>Рст.</b>
Freshmen	5	1.6
Sophomore	97	30.8
Junior	80	25.4
Senior	133	42.2
Starters Bench	<b>Р</b> тѕ 241 74	<b>Р</b> ст. 76.5 23.5
Points in the Paint	<b>Ртs</b>	<b>APG</b>
W&M	92	18.4
Opponents	128	25.6
Points off Turnovers	<b>Р</b> тs	<b>APG</b>
W&M	68	13.6
Opponents	56	11.2
Bench Scoring	<b>Р</b> тs	<b>APG</b>
W&M	74	14.8
Opponents	57	11.4
FT% Last 5 minutes + OT	<b>FTM-A</b>	<b>Рст.</b>
W&M	6-11	.545
Opponents	18-26	.692

FG% Last 5 minutes + OT	<b>FGM-A</b>	<b>Рст.</b>
W&M	18-39	.462
Opponents	18-35	.514

3FG% LAST 5 MINUTES + UT	3FGIVI-A	PCT.
W&M	8-20	.400
Opponents	4-12	.333

LEADING SCORERS

3 - Laimis Kisielius (16 at Georgetown, 12 at NC State, 19 vs. HBU)

2 - David Schneiderl (18 at Wagner, 19 vs. HBU) 1 - Danny Sumnerl (18 at Wagner)

1 - Nathan Mann (13 at UR)

. \_

#### LEADING REBOUNDERS 2 - David Schneider (7 at Georgetown, 6 at NC State)

1 - Chris Darnell (9 vs. HBU), Nathan Mann (7 at Georgetown), Danny Sumner (4 at Wagner), Peter Stein (4 at Wagner), Chris Stratton (7 at UR)

LEADING ASSISTS

2 - Laimis Kisielius (7 at Wagner, 5 vs. HBU), David Schneider (4 at Georgetown, 7 at UR)
1 - Nathan Mann (2 at NC State), Chris Darnell (2 at NC State)

#### W-L RECORDS OF STARTING LINEUPS

1-4 - Schneider, Mann, Kisielius, Darnell, Stein - (W - vs. HBU; L - at GU, at NCSU, at Wagner, at UR)

TOTAL 3-POINT PLAYS

1 - D. Schneider (1)

TOTAL DUNKS

4 - C. Darnell (2), D. Sumner (2)

#### TOTAL CHARGES TAKEN

11 - P. Stein (6), D. Schneider (3), J. Sexton (1), A. Smith (1)

#### **BOMBS AWAY**

W&M has proven that opposing defenses need to be well aware of the Tribe's ability to shot the basketball from 3-point range. In two games this season, W&M has knocked double-digit treys. The College connected on 14 at Wagner, before hitting on 10 in the home opener against Houston Baptist. It marked the 10th and 11th times under head coach Tony Shaver that W&M has connected on 10 or more 3-point field goals in a game. W&M is 6-5 in those 11 games.

The back-to-back double-digit 3-pointers made performance marks the second time that has happened under Shaver. W&M also knocked down 10-plus threes in two straight games during his first season in 2003-04. The College connected on 14 treys against Liberty on Nov. 23, 2003, before hitting for 11 vs. Radford on Nov. 24, 2003.

Against Wagner, the College connected on 14-of-30 from long range, including a 10-of-20 effort in the second half. The 14 treys tied for the third-most in school history, trailing only the school-record marks of 16 hit against George Mason on Jan. 24, 1996 and versus UNC Greensboro on Dec. 21, 1993. The 10 second-half triples were also the third most in a single half for the College.

The Tribe leads the CAA and ranks among the national leaders in 3-pointers made per game. The College has connected on 9.2 treys per game and also leads the CAA in 3-point field goals attempted. The Tribe's 9.2 3-pointers made per game ranks 28th nationally.

#### W&M 10+ 3-point Field Goal Efforts Under Head Coach Tony Shaver

Date	Opponent	3-Pointers	Score
11/23/03	vs. Liberty	14-of-25	W, 91-64
11/24/03	vs. Radford	11-of-34	L, 89-86
1/3/04	at Pittsburgh	10-of-20	L, 70-55
1/28/04	at James Madison	12-of-23	W, 99-86
1/26/05	vs. Towson	10-of-22	W, 83-65
2/12/05	vs. George Mason	13-of-29	L, 104-99 (OT)
11/18/05	vs. Maine	10-of-18	W, 89-55
1/27/07	vs. Georgia State	12-of-25	W, 81-65
2/24/07	vs. Old Dominion	11-of-28	L, 62-57
11/20/07	at Wagner	14-of-30	L, 81-88
11/25/07	vs. Houston Baptist	10-of-29	W, 79-70

AT VCU | DEC. 5, 2007 | RICHMONG, VA.

7:30

PM

5

#### **NEARLY A DOUBLE-DOUBLE**

Junior forward Chris Darnell narrowly missed garnering the Tribe's first double-double in two seasons. In the Tribe's home opening win over Houston Baptist, the Stafford, Va., native posted career highs with 12 points and nine rebounds, coming just one board shy of a double-double. He followed that performance up with his second straight double-digit scoring performance with 10 against Richmond. He was 4-of-5 from the floor and 2-of-3 from 3-point range against the Spiders.

After averaging just 10 minutes per game through his freshman and sophomore campaigns, Darnell has started the opening four games of the year for the Tribe and ranks second on the team in minutes per game at 31.2. He is the College's leading rebounder at 5.2 per contest to go along with 8.0 points per game. His rebounding total ranks 16th in the CAA.

#### WINNING THE HOME OPENER

With its 79-70 win over Houston Baptist on Nov. 25, the Tribe improved to 28-10 overall in home openers at Kaplan Arena. The College also bumped its winning streak in home openers to five. The College has not lost a home opener under head coach Tony Shaver. In fact, the Tribe has won eight of its last nine home openers.

#### I,000 WITHIN REACH

Both Tribe seniors Laimis Kisielius and Nathan Mann are within reach of the 1,000point club. The duo could become the 29th and 30th members of the exclusive club in the 103-year history of Tribe basketball. Kisielius currently has 832 career points, needing only 168, while Mann has 767 career points and needs 233. Those numbers equate to Kisielius needing to average seven points per game over the rest of the regular season to reach 1,000 points and Mann needing a 9.7 points per contest scoring average.

If the Tribe duo reaches the milestone this season, they would become only the third pair in history to score their 1,000th career points in the same season. Matt Courage and John Lowenhaupt both scored their 1,000th career points in 1997, while Matt Verkey and



Carl Parker reached the mark in 1996. Kisielius and Mann would be the first to do it in the same season after spending their entire careers together at the College. Two other duos, Bev Vaughan and Jeff Cohen (1958-61) as well as Kevin Richardson and Keith Cieplicki (1982-85), played their entire careers together, but scored their 1,000th career points in separate seasons.

#### **KNOCKING DOWN THE FREEBIES**

The College used the free throw line to its advantage against Houston Baptist. W&M connected on 93.8 percent from the free throw line, knocking down 15 of its 16 chances. In fact, the Tribe was a perfect 12-of-12 in the first half against the Huskies.

It marked the fifth time under W&M head coach Tony Shaver that the Tribe has connected on 90 percent or better of its free throws in a game. The Green and Gold are 3-2 in those contests. The College currently ranks second in the CAA, hitting on 74.6 percent from the charity stripe.

#### **TOUGH START**

W&M will continue to find the opening portion of its 2007-08 schedule a little difficult. Not only did the Tribe open with back-to-back top-25 teams, but six of its first seven games will come on the road.

The College opened the regular season on the road against a pair of top 25 teams in No. 5/5 Georgetown and No. 21/22 N.C. State on Nov. 15. W&M then made the trek to Staten Island, N.Y., to face Wagner on Nov. 20, before winning its home opener against Houston Baptist. W&M will return to Richmond for the second straight week to play VCU on Dec. 5, after dropping a tight road affair at Richmond on Nov. 28. The Tribe will wrap up the road swing at North Florida on Dec. 7, before a two-week break for final exams at the College.

The six road games in the opening seven contests start is the toughest stretch since the 2001-02 season. During that campaign, the College played nine of its first 10 games away from Williamsburg. Of those nine games, seven were road games and another two were played at neutral sites as part of tournaments.

#### **TOUGH START PART TWO**

With the Tribe's back-to-back games to open the year against No. 5/5 Georgetown and No. 21/22 N.C. State, it marked the sixth time in school history that the Tribe played back-to-back games against nationally ranked opponents. It also was the first time in over 20 years as the College last played back-to-back top-25 teams during the 1983-84 season. During that campaign, the College traveled to No. 5 Maryland on Jan. 7 and No. 12 Wake Forest on Jan. 11. W&M also played back-to-back ranked foes during the 1971-72, 1956-57, 1954-55 and 1953-54 seasons.

#### TRIBE SIGNS PAIR TO NATIONAL LETTERS OF INTENT

The Tribe added a pair of players during the early signing period in the form of Quinn McDowell (Mason, Ohio/Archbishop Moeller) and Kendrix Brown (Norfolk, Va./Norview). Both players signed National Letters of Intent and will be eligible to compete for the Tribe during the 2008-09 season.

#### Kendrix Brown (Norfolk, Va./Norview)

Last season, Brown was a First-Team All-Eastern District selection, while averaging 15 points, seven assists, five rebounds and two steals per game at Norview. The 6-3 guard was the District Newcomer of the Year in 2004-05 and earned honorable mention all-district honors. As a sophomore, he was a second-team all-district choice.

Each of the last four years, Brown has played on the highly regarded Boo Williams AAU Travel Team. He played alongside a number of Division I basketball recruits on the squad, including national top-20 recruit and North Carolina signee Ed Davis. Brown has also taken part in the Rbk Proving Ground Regional Combine.

#### Quinn McDowell (Mason, Ohio/Archbishop Moeller)

McDowell is a second-generation athlete at the College. His father, Dave, graduated from W&M in 1985 after competing on the football field for current Tribe head coach Jimmye Laycock from 1982-84. Last season, McDowell led Moeller to the Division I Ohio High School Athletic Association (OHSAA) Boys State Championship in front of a crowd of over 14,000. He averaged a team-best 15.1 points per game, while chipping in 4.6 rebounds and 2.0 assists per contest. McDowell shot 52 percent from the floor, 36.6 percent from 3-point range and 79.7 percent from the free throw line.

#### **GENERAL INFO**

NAME T	The College of Wi Willia	lliam & Mary msburg, Va.
FOUNDED 169	93 (2nd oldest col	
UNDERGRADUAT	E ENROLLMENT	5,500
NICKNAME		Tribe
COLORS	Green, Go	d and Silver
ARENA (CAPACI		aplan Arena
at	William and Mary	
AFFILIATION		AA Division I
CONFERENCE	Colonial Athletic	
PRESIDENT		ne R. Nichol
Alma Mater		State, 1973
CHANCELLOR		ay O'Connor
Alma Mater	Sta	anford, 1950
DIRECTOR OF A		erry Driscoll
Alma Mater		ollege, 1969
SR. Assoc. AD	D/SWA Barl	oara Blosser
Alma Mater	Ohio	State, 1975
TICKET OFFICE	<b>Р</b> номе (75	7) 221-3340

#### **MEN'S HOOPS INFO**

HEAD COACH	Tony Shaver			
Alma Mater	North Carolina, 1976			
RECORD AT W&M	39-81 (Fifth Season)			
CAREER RECORD	397-202 (22nd Season)			
Assistant Coaches				
Dee Vick (H	Hampden-Sydney, 1994)			
Antwon Jackson	(Pikeville College, 1993)			
Ben Wilkins (No	rth Carolina State, 2001)			
DIRECTOR OF BASKETBALL OPERATIONS				
Jamie Smith (North Carolina, 2006)				
2006-07 RECORD	15-15			
CONFERENCE RECORD	b/ <b>F</b> іміsн 8-10/T7th			
CAA TOURNAMENT RECORD 0-1 (.000)				
STARTERS RETURNING/LOST 4/1				
LETTERWINNERS RETURNING/LOST 11/2				
FIRST YEAR OF BASK	<b>етваll</b> 1905-06			
ALL-TIME RECORD	1048-1208 (.463)			

#### W&M INDIVIDUAL SUPERLATIVES

	07-08	CAREER
DOUBLE-DIGIT SCORING GAM	ES	
Laimis Kisielius	4	42
Nathan Mann	2	35
David Schneider	3	12
Peter Stein	0	7
Alex Smith	1	7
Chris Darnell	2	2
Danny Sumner	1	2
Kyle Carrabine	0	1
Chris Stratton	1	1
<b>20-Р</b> оі <b>мт G</b> амеs Laimis Kisielius Nathan Mann	0 0	4 4
<b>10-Rebound Games</b> None		
<b>5-A</b> ssist Games Laimis Kisielius David Schneider Nathan Mann	2 1 0	6 6 5
Double-Doubles None		

AT VCU | DEC. 5, 2007 | RICHMONG, VA. | 7:30 |



DEC.

5

2007

**RICHMONG**,

7:30

PM

#### W&M OPPONENT RATINGS

<b>T</b>		
	RPI.com	RATINGS
William & Mary	236	224
Georgetown	120	14
N.C. State	52	53
Wagner	144	195
Houston Baptist	-	-
Richmond	191	210
VCU	44	81
North Florida	337	340
VMI	263	300
Montreat	-	-
Hampton	98	196
Fairfield	188	207
Delaware	333	281
Old Dominion	115	85
James Madison	124	159
Georgia State	223	257
Northeastern	125	135
Towson	306	231
Drexel	59	101
UNC Wilmington	95	115
Hofstra	209	143
George Mason	53	61

Теам	Pomery Rating	07-08 Record
William & Mary	240	1-4
Georgetown	23	5-0
N.C. State	91	4-2
Wagner	175	5-2
Houston Baptist	-	1-11
Richmond	184	4-4
VCU	83	4-3
North Florida	341	1-5
VMI	385	3-4
Montreat	-	3-6
Hampton	73	4-3
Fairfield	216	2-5
Delaware	194	0-4
Old Dominion	99	4-4
James Madison	156	5-1
Georgia State	854	2-4
Northeastern	135	2-4
Towson	270	3-3
Drexel	226	5-3
UNC Wilmington	149	5-2
Hofstra	174	1-3
George Mason	42	6-2

\* as of Dec. 3

In the state semifinal against Lake St. Edward High School, the 6-5, 195-pounder finished with 19 points on 6-of-11 shooting from the field to go along with a pair of assists and two steals, while being matched up with Michigan State signee and top-15 recruit Delvon Roe, who is 6-8, 220 pounds. For his performance in the Final Four, McDowell was a First-Team Final Four All-Tournament team choice. During his junior campaign, he led Moeller to a 25-2 record and garnered First-Team All-Greater Catholic League honors as well as Third-Team All-Southwest Ohio and Cincinnati Enquirer All-City accolades.

As a sophomore, McDowell averaged 10.5 points, 2.0 rebounds and 1.8 assists per game, while shooting 45 percent from 3-point range and 79.6 percent from the free throw line. He garnered Greater Catholic League Second Team honors in 2006, while also registering honorable mention All-Southwest district distinction. McDowell played AAU for Shining Star Sports. He helped to capture eight AAU State Championships and four top-10 AAU National finishes.

#### PLAYING FINAL FOUR COMPETITION

For the second straight season and the 19th time overall, the W&M men's basketball team faced a NCAA Final Four opponent from the previous season in No. 5/5 Georgetown. The Hoyas advanced to their fifth Final Four last season, before falling in the semifinals to Ohio State.

Last season, the Tribe defeated 2006 Final Four participant George Mason, 67-63, on Jan.3, marking the fifth time in school history that the College defeated a Final Four participant from the previous season. The Tribe also accomplished the feat with wins over N.C. State during the 1950-51 season, West Virginia during the 1959-60 season, North Carolina during the 1977-78 season and Virginia during the 1984-85 campaign.

The victory for the 2006-07 version of the Tribe was the first to pull the trick on the road. The previous four wins all came in contests considered home games, while W&M downed the Patriots in Fairfax, Va. The win over George Mason was also the first over a Final Four participant since the NCAA Tournament field expanded to 64. The 1984 NCAA Tournament was the final event with a 48-team field. The Tribe's victories over N.C. State in 1951 and West Virginia in 1960 were both played in Norfolk, Va., but both were considered home games.

The College played Duke on four occasions (1986-87, 1988-89, 1989-90, 1991-92 and 1999-2000) and North Carolina on three occasions (1957-58, 1977-78 and 1981-82) following Final Four trips for the schools. W&M also played West Virginia on three occasions during the 1959-60 season after the Mountaineers went to the 1959 Final Four. The Tribe has battled Jacksonville in 1970-71, Providence in 1973-74 and Maryland in 2001-02 following Final Four trips for those programs.

#### SMITH GOES INTERNATIONAL WITH PANAMA

Junior forward Alex Smith spent the summer competing with the Panamanian Senior National Team. He played with the squad at the FIBA Americas Championship in Las Vegas, Nev., Aug. 22-Sept. 2 as well as at the Pan-American Games, June 29-July 1.

At the FIBA Americas Championship, Smith averaged 2.5 points and 1.3 rebounds per game, coming off the Panamanian bench. In a loss to Puerto Rico, Smith notched his best statistical game with five points and three rebounds in 20 minutes of action. He also added three points, two rebounds and a steal in Panama's lone victory of the champion-ship against Mexico on Aug. 24.

At the Pan-American Games, Smith played in four games, including one start, and averaged 4.3 points and 1.2 rebounds per game, while shooting 75 percent from the floor. He turned in his best game of the tournament against the U.S. in the fifth-place game, scoring seven points and pulling down two rebounds. Georgetown's Roy Hibbertt was a member of that U.S. Team at the Pan-American Games. Smith also competed in a third tournament with Panama over the summer in Chile. He averaged 7.3 points and 3.0 rebounds in 26.3 minutes of action over the three-game Chile Top 4 Tournament.

#### **TRIBE ON TV**

W&M will once again have a number of games televised as part of the Colonial Athletic Association's (CAA) television package for the 2007-08 season. W&M will have four games broadcast as part of the league's most comprehensive TV package in the 23-year history of the conference.

The Tribe will have a trio of games broadcast on Comcast SportsNet Mid-Atlantic and a game televised on the Mid-Atlantic Sports Network. Three of the Tribe's four TV games will be on the road and one will come in the friendly confines of Kaplan Arena in Williamsburg. The Tribe's contest at Old Dominion on Jan. 5, slated for an 8 p.m. tipoff, will be



Z

7:30

ONG.

RICHMO

2007

# 2007-08 W&M MEN'S BASKETBALL GAMES NOTES

televised on CSN-MA. The network will also broadcast both W&M games against Towson on Jan. 19 and Feb. 16. The Jan. 19 contest is slated for a 4 p.m. tip in Williamsburg, while the Feb. 16 match up in Towson, Md., will start at 2 p.m. The Tribe's final regular season road contest at George Mason on Feb. 27 will also be a part of the television package. MASN will show the game, which is set to begin at 9 p.m.

The 80-game CAA men's basketball composite broadcast slate features 38 appearances on the various ESPN platforms, including four regular-season games and the CAA Championship on ESPN/ESPN2, 14 games on ESPNU and six syndicated games on ESPN Regional Television. The largest-ever Comcast syndicated package features more than 30 games syndicated on the Comcast family of Networks (Comcast SportsNets, SportsNet New York, CSS, CN8), allowing consistent exposure in many of the nation's largest media markets.

#### **O'REILLY ESPNU BRACKETBUSTERS**

For the second straight season, the Tribe will take part in O'Reilly ESPNU Bracket-Busters. All 12 CAA teams will compete in the sixth-annual event. After serving as a road team in 2007, the Tribe will host a game during the 2008 two-day event, Feb. 22-23. BracketBusters will feature 14 nationally televised contests on ESPN2, ESPNU, ESPN Classic and ESPN360.com.

A pool of 100 teams from 16 different conferences will participate in the 2008 BracketBusters. The field includes teams with 74 appearances in the last five NCAA Tournaments, including a team in the Final Four and seven Sweet Sixteen squads. This year's coverage will feature the addition of a game on ESPN Classic. For the third straight year, ESPNU, the 24-hour college sports network, will televise five BracketBusters games while ESPN360.com, ESPN's customized broadband service, will offer two. ESPN2 will televise six contests. ESPN360.com will also simulcast ESPN2's six telecasts. The BracketBusters matchups will be announced Feb. 4, while game time and network assignments will be announced Feb. 11.

The 100-team field will feature 12 teams from the CAA and the Mid-American Conference; 11 from the Ohio Valley Conference; 10 from the Missouri Valley, Horizon League and Metro Atlantic Athletic; nine from the Western Athletic Conference and Big West; four from the America East and Southern; two from the Patriot, Big Sky and Big South; one from the West Coast, Summit League and Atlantic Sun.

#### **STARTERS-BENCH COMPARISON**

5, 2				
DEC	ST	ARTERS-BENC	H COMPARIS	ON
AT VCU   DEC. 5,	OPPONENT at Georgetown at N.C. State at Wagner Houston Baptist at Richmond at VCU at North Florida VMI Montreat at Hampton Fairfield Delaware at Old Dominion James Madison at Georgia State Northeastern Towson at Drexel Old Dominion at James Madison UNC Wilmington Hofstra at Northeastern at UNCW at Towson Drexel at George Mason VCU	Total Points-Rebounds 53-30 47-33 81-25 79-35 55-38	Points Starters-Bench 43-10 42-5 57-24 52-17 37-18	REBOUNDS STARTERS-BENCH 25-5 24-6 16-6 20-11 20-15

#### CAA

	CAA		Ονε	rall
	W-L	Pct.	W-L	Pct.
James Madison	1-0	1.000	5-1	.833
George Mason	1-0	1.000	6-2	.750
UNC Wilmington	1-0	1.000	5-2	.714
Old Dominion	1-0	.000	4-4	.500
VCU	0-0	.000	4-3	.571
Towson	0-0	.000	3-3	.500
William and Mary	0-0	.000	1-4	.200
Delaware	0-0	.000	0-4	.000
Drexel	0-0	.000	5-1	.833
Georgia State	0-1	.000	2-4	.333
Hofstra	0-1	.000	1-3	.250
Northeastern	0-1	.000	2-4	.333

#### DEC. 1

 JMU 68. Northeastern 65 • UNCW 87, Hofstra 83 (OT) Creighton 72, Drexel 48 • ODU 72, Georgia State 64

#### DEC. 2

East Carolina 68, George Mason 65 VCU 85, Maryland 76

DEC. 3 • Towson at Delaware Northeastern at New Hampshire	7 PM 7 PM
DEC. 5 Longwood at James Madison Hofstra at Fordham Hampton at George Mason • W&M at VCU Albany at Delaware UNCW at Missouri State Georgia Tech at Georgia State	7:00 PM 7:00 PM 7:00 PM 7:30 PM 7:00 PM 8:05 PM 9:00 PM
DEC. 6 Northeastern at Connecticut Towson at Temple	7:30 PM 7:00 PM
Dec. 7 W&M at North Florida	7:00 PM
DEC. 8 Delaware at Ohio George Mason at Kent State Georgia St. at Winston-Salem St. Drexel at Toledo UMES at Old Dominion Richmond at VCU	2:00 PM 2:00 PM 7:30 PM 7:00 PM 7:00 PM 7:30 PM
Dec. 9 Niagara at Towson Coastal Carolina at UNCW	1:00 PM 4:00 PM
DEc. 12 Stony Brook at Hofstra	7:00 PM
Dec. 15 Drexel vs. Temple <sup>1</sup> Charlotte at Hofstra	12:00 PM 4:00 PM

UTSA at Georgia State

7:30 PM

7:30 PM

1 – at the Palestra in Philadelphia, Pa

Longwood at VCU

**O**PPONENT

at Georgetown

Houston Baptist

at N.C. State

at Richmond

Northeastern Towson at Drexel Old Dominion at James Madison UNC Wilmington

Hofstra at Northeastern at UNCW at Towson

Drexel

VCU

at George Mason

at Wagner

at VCU at North Florida

VMI Montreat at Hampton Fairfield Delaware at Old Dominion James Madison at Georgia State



AT VCU | DEC. 5, 2007 | RICHMONG, VA. | 7:30 PM

g

#### NATIONAL POLLS

ESPN/USA TODAY COAC 1. North Carolina (23) 2. Memphis (6) 3. Kansas (1) 4. Georgetown (1) 5. Texas 6. Washington State 7. Duke 8. UCLA 9. Pittsburgh 10. Michigan State 11. Louisville 12. Tennessee 13. Butler 14. Texas A&M 15. Indiana 15. Marquette 17. Clemson 18. Oregon 19. Gonzaga 20. Xavier 21. Villanova	7-0 6-0 7-0 <b>5-0</b> 7-0 8-0 7-1 5-1 7-0 5-1 5-1 5-1 5-1 5-1 5-1 5-1 5-1 5-1	753 746 717 <b>670</b> 620 599 594 587 422 402 374 437 422 402 374 357 341 341 255 250 242 171 132	2 3 4 5 8 6 7 1 13 10 12 6 9 5 14 8 7 9 5 14 8 7 9 5 21
20. Xavier	6-1	171	25

**RECEIVING VOTES:** Saint Mary's 48, USC 41, Arkansas 27, Stanford 26, Virginia 26, Southern Illinois 24, Miami (FL) 22, California 21, Connecticut 15, Davidson 8, Syracuse 8, Florida 7, Illinois 5, Creighton 5, **North Carolina State 4**, Rhode Island 3, Kansas State 2, Providence 1, San Diego State 1.

#### Associated Press Poll (12/3/07)

ASSOCIATED PRESS POLL	(12/3/0	()	
1. North Carolina (45)	`7-0	1,769	1
2. Memphis (22)	6-0	1,717	3
3. Kansas (2)	7-0	1,630	4
4. Texas (2)	7-0	1,549	8
5. Georgetown (1)	5-0	1,527	5
6. Duke	8-0	1,429	7
7. UCLA	7-1	1,373	2
8. Washington State	7-0	1,348	6
9. Michigan State	6-1	1,094	10
10. Tennessee	7-1	1,012	11
11. Marquette	5-1	962	13
12. Pittsburgh	7-0	938	14
13. Butler	7-0	893	16
14. Louisville	5-1	885	12
15. Indiana	6-1	809	15
16. Texas A&M	7-1	788	9
17. Gonzaga	7-1	581	19
18. Clemson	7-0	564	18
19. Oregon	6-1	556	17
20. Brigham Young	6-1	365	21
21. Xavier	6-1	336	23
22. Arizona	5-2	212	NR
23. Vanderbilt	7-0	177	NR
24. USC	6-2	163	22
25. Villanova	5-1	151	NR

**RECEVING VOTES:** Saint Mary's 104, Miami (FL) 89, Arkansas 61, Wisconsin 57, Virginia 55, Stanford 42, California 30, West Virginia 27, Creighton 21, **North Carolina State 17**, Kansas State 15, Arizona State 13, Florida 13, Southern Illinois 7, Connecticut 6, Seton Hall 5, **George Mason 4**, Mississippi 4, Ohio State 2.

W&M Opponents in **Bold** 

#### **LEAD-DEFICIT COMPARISON**

LARGEST LEAD
5 (1st - 19:04)
1 (1st - 9:04)
5 (1st - 12:51)
13 (2nd - 5:10)
8 (2nd - 10:27)

LARGEST DEFICIT -18 (2nd - 1:27) -19 (Final) -21 (2nd - 6:51) -8 (1st - 15:05) -7 (1st - 11:05) **Result** L, 53-68 L, 47-66 L, 81-88 W, 79-70 L, 55-58

**W&M VS. OPPONENTS** 

Below is a game-by-game breakdown of how W&M has fared against its opponents in the following categories: Free Throws, Bench Points, Points in the Paint, Second Chance Points and Fast Break Points. W&M stats shown first followed by opponents stats.

GAME at Georgetown at N.C. State at Wagner Houston Baptist at Richmond	<b>FT</b> 4-11 10-13 15-18 15-14 7-2	<b>Велсн</b> 10-2 5-6 24-8 17-19 18-22	<b>Р</b> аінт 14-20 16-36 20-46 22-16 20-10	Огг ТО 8-10 7-7 22-19 15-11 16-9	<b>2nd Chance</b> 10-8 12-20 9-13 8-13 13-6	<b>FB</b> 2-0 0-8 13-16 0-0 0-0
at VCU at North Florida VMI Montreat at Hampton Fairfield Delaware at Old Dominion James Madison at Georgia State Northeastern Towson at Drexel Old Dominion at James Madison UNC Wilmington Hofstra at Northeastern at UNCW at Towson Drexel at George Mason VCU						
TOTALS	51-58	74-57	92-128	68-56	52-60	15-24



......

# 2007-08 W&M MEN'S BASKETBALL GAMES NOTES

No.	ΝΑΜΕ	Pos.	CL./EL.	Ηт.	₩т.	Hometown/High School
00	Steven Hess	F	So./So.	6-10	235	Charlotte, N.C./Gaston Day School
1	Vali Lazarescu	G	Fr./Fr.	6-4	190	Brossard, Quebec/Champlain St. Lambert
2	David Schneider	G	So./So.	6-3	175	Phoenix, Ariz./Brophy Prep
3	John Sexton	G	Fr./Fr.	6-3	190	Myrtle, Miss./West Union
1	Alex Smith	F	Jr./Jr.	6-5	250	Greenville, S.C./Oak Hill Academy (Va.)
10	Nils-Paul Skåra	G	Fr./Fr.	6-1	195	Kolsås, Norway/The Norwegian College of Elite Sport
11	Nathan Mann	G	Sr./Sr.	6-2	190	Overland Park, Kan./St. Thomas Aquinas
12	Marcus Barnett	G	Sr./Sr.	6-2	195	Hampton, Va./Phoebus
13	Laimis Kisielius	F	Sr./Sr.	6-8	225	Vilnius, Lithuania/Miller School (Va.)
15	Peter Stein	F	Jr./Jr.	6-9	235	Houston, Texas/Westbury Christian
20	Kyle Carrabine	G	Sr./Sr.	6-7	210	Naperville, Ill./Neuqua Valley
22	Danny Sumner	F	So./So.	6-7	205	Fairfax, Va./Paul VI
23	Chris Darnell	F	Jr./Jr.	6-9	235	Stafford, Va./North Stafford
24	Sean McCurdy *	G	Jr./Jr.	6-1	186	Jersey City, N.J./St. Anthony/Arkansas
25	Chris Stratton	F	Sr./Sr.	6-6	225	Burke, Va./Lake Braddock
15	Marcus Kitts	F	Fr./Fr.	6-9	210	Holly Springs, N.C./Middle Creek
۱LP	HABETICAL					
No.	ΝΑΜΕ	Pos.	CL./EL.	Ηт.	₩т.	Hometown/High School
2	Marcus Barnett	G	Sr./Sr.	6-2	195	Hampton, Va./Phoebus
0.	Kyle Carrabine	G	Sr./Sr.	6-7	210	Naperville, Ill./Neuqua Valley
23	Chris Darnell	F	Jr./Jr.	6-9	235	Stafford, Va./North Stafford
0	Steven Hess	F	So./So.	6-10	235	Charlotte, N.C./Gaston Day School
3	Laimis Kisielius	F	Sr./Sr.	6-8	225	Vilnius, Lithuania/Miller School (Va.)
15	Marcus Kitts	F	Fr./Fr.	6-9	210	Holly Springs, N.C./Middle Creek
	Vali Lazarescu	G	Fr./Fr.	6-4	190	Brossard, Quebec/Champlain St. Lambert
11	Nathan Mann	G	Sr./Sr.	6-2	190	Overland Park, Kan./St. Thomas Aquinas
24	Sean McCurdy *	G	Jr./Jr.	6-1	186	Jersey City, N.J./St. Anthony/Arkansas
2	David Schneider	G	So./So.	6-3	175	Phoenix, Ariz./Brophy Prep
3	John Sexton	G	Fr./Fr.	6-3	190	Myrtle, Miss./West Union
10	Nils-Paul Skåra	G	Fr./Fr.	6-1	195	Kolsås, Norway/The Norwegian College of Elite Sport
1	Alex Smith	F	Jr./Jr.	6-5	250	Greenville, S.C./Oak Hill Academy (Va.)
15	Peter Stein	F	Jr./Jr.	6-9	235	Houston, Texas/Westbury Christian
25	Chris Stratton	F	Sr./Sr.	6-6	225	Burke, Va./Lake Braddock
22	Danny Sumner	F	So./So.	6-7	205	Fairfax, Va./Paul VI
' - mus	t sit out the 2007-08 s	eason du	e to NCAA '	Fransfer	rules	

Record at William and Mary Record overall

## iam and Mary 39-81 (.325)/Fifth season 397-202 (.663)/22nd season

#### **ASSISTANT COACHES**

Dee Vick (Hampden-Sydney, 1994) - Fifth Season Antwon Jackson (Pikeville College, 1993) - Third Season Ben Wilkins (North Carolina State, 2001) - Second Season

#### **DIRECTOR OF BASKETBALL OPERATIONS**

Jamie Smith (North Carolina, 2006) - First Season

#### **PRONUNCIATION GUIDE**

Kyle Carrabine	CARE – uh – byne
Laimis Kisielius	LIE - muss kiss - ILL - ee – us
Peter Stein	STYNE
Nils-Paul Skåra	Neals-Paul Su-car-a
Vali Lazarescu	Laz-ar-es-cue

#### Roster Breakdown

#### BY CLASS

FRESHMEN (4): Marcus Kitts, Vali Lazarescu, John Sexton, Nils-Paul Skåra

**SOPHOMORES (3):** Steven Hess, David Schneider, Danny Sumner **JUNIORS (4):** Chris Darnell, Sean McCurdy, Alex Smith, Peter Stein **SENIORS (5):** Marcus Barnett, Kyle Carrabine, Laimis Kisielius, Nathan Mann, Chris Stratton

#### **BY HEIGHT**

6-10: Steven Hess
6-9: Chris Darnell, Marcus Kitts, Peter Stein
6-8: Laimis Kisielius
6-7: Kyle Carrabine, Danny Sumner
6-6: Chris Stratton
6-5: Alex Smith
6-4: Vali Lazarescu
6-3: David Schneider, John Sexton
6-2: Marcus Barnett, Nathan
Mann
6-1: Sean McCurdy, Nils-Paul Skåra

#### BY STATE

ARIZONA (1): David Schneider ILLINOIS (1): Kyle Carrabine KANSAS (1): Nathan Mann NEW JERSEY (1): Sean McCurdy MISSISSIPPI (1): John Sexton NORTH CAROLINA (2): Steven Hess, Marcus Kitts SOUTH CAROLINA (1): Alex Smith TEXAS (1): Peter Stein VIRGINIA (4): Marcus Barnett, Chris Darnell, Chris Statton, Danny Sumner

#### **BY COUNTRY**

CANADA (1): Vali Lazarescu LITHUANIA (1): Laimis Kisielius Norway (1): Nils-Paul Skåra

#### **BY POSITION**

GUARDS (8): Marcus Barnett, Kyle Carrabine, Vali Lazarescu, Nathan Mann, Sean McCurdy, David Schneider, John Sexton, Nils-Paul Skåra Forwards (8): Steven Hess, Chris Darnell, Laimis Kisielius, Marcus Kitts, Alex Smith, Peter Stein, Chris Startton, Danny Sumner

# AT VCU | DEC. 5, 2007 | RICHMONG, VA. | 7:30 PM



#### TEAM

Played AP No. 1 team: at #1 Duke, L - 97-61, 12/30/91 Defeated team ranked 2-10 by AP: vs. #2 North Carolina, 78-75, 12/7/77

Defeated team ranked in the AP Top 25: vs. #2 North Carolina, 78-75, 12/7/77

Defeated A.P. top 25 on the road: at #8 West Virginia, 89-76, 3/3/61

#### **W&M INDIVIDUALS**

Had a triple-double: not since1986-87

Had a double-double: Corey Cofield (19 pts., 11 rebs.) at Northeastern, 2/2/06

Had 30-plus points and 10-plus rebounds: Jeff Cohen (49 pts., 31 rebs.) vs. Richmond, 2/25/61

Four players in double figures: David Schneider (19), Laimis Kisielius (19), Chris Darnell (12) and Chris Stratton (10) vs. Houston Baptist, 11/25/07

Five players in double figures: Brian Hutt (13), Corey Cofield (12), Calvin Baker (11), Laimis Kiselius (10) and Taylor Mokris (10) at James Madison 2/11/06

Six players in double figures: Todd Cauthorn (17), Thomas Roberts (14), Brendan Connor, Matt Verkey (13 each), Sean Duff (12), and David Cully (11) vs. Shenandoah, 12/22/92

Scored 30-39 points: Adam Hess (36) at Drexel, 2/7/04

Scored 40-49 points: Jeff Cohen (49) vs. Richmond, 2/25/61 Two or more players score 20-29 points in the same game: Nick D'Antoni (25) and Nathan Mann (25) vs. George Mason, 2/12/05 Perfect at FT line (10 att.): Adam Hess (12-12) vs. VCU, 1/18/03 Perfect beyond 3-point line (5 att.): Never

Had 15-19 Rebounds: Adam Hess (15) at VCU, 2/25/02 Had 10 or more assists: Nick D'Antoni (11) at George Mason, 1/31/04

Had 6 or more steals: Adam Hess (6) at George Mason, 1/31/04 Had 5 or more blocked shots: David Cully (10) vs. George Mason, 2/26/96

#### **OPPONENT INDIVIDUALS**

Had a triple-double: Michael Anderson (10 pts., 11 rebs., 10 assts.), Drexel, 11/30/85

Had a double-double: Mark Porter (22 pts, 10 assists), Wanger, 11/20/07

Four players in double figures: Roy Hibbert (23), Jesse Sapp (18), Jon Wallace (15) and DaJuan Summers (10) at Georgetown, 11/10/07

Five players in double figures: Durell Vinson (27 pts.), Mark Porter (22), Jamal Smith (11), Joey Mundweiler (10) and James Ulrich (1), Wagner, 11/20/07

Six players in double figures: Vic Hamilton (24), Jonathan Kerner (16), Deron Rippey (14), Tim Basham (11), Othello Meadows (11), and Tony Parham (11), East Carolina, 2/14/96

Scored 30-39 points: J.J. Hickson (31 pts.), N.C. State, 11/15/07 Scored 40-49 points: Anton Gill (40 pts.), East Carolina, 1/19/94 Two or more players score 20-29 points in the same game: Durell Vinson (27) and Mark Porter (22), Wagner, 11/20/07 Perfect at FT line (10 att.): Bill Mayew (14-14), UNCW, 1/29/97 Had 15-19 Rebounds: Loren Stokes (15 Rebs.), Hofstra, 1/20/07 Had 10 or more assists: Mark Porter (10), Wagner, 11/20/07 Had 6 or more steals: Keith Simmons (7), Holy Cross, 11/25/06 Had 5 or more blocked shots: Shawn James (8), Northeastern, 2/2/06

#### **W&M FIELD GOAL SHOOTING**

Shot 50 percent or better: .540 at James Madison, 2/7/07 Shot 60 percent or better: .609 vs. Georgia State, 1/27/07 Shot 70 percent or better: .746 vs. Virginia Wesleyan, 2/1/84 Made 30-39 field goals: 32 vs. Wagner, 11/20/06 Made 40-49 field goals: 43 vs. George Mason, 2/27/95 Made 50 or more field goals: not since1986-87 Attempted 60-69 field goals: 64 vs. Wagner, 11/20/06 Attempted 70-79 field goals: 72 at Northeastern, 2/2/06 Attempted 80-89 field goals: 84 vs. George Mason, 2/12/05 Attempted 90 or more field goals: not since1986-87

#### **OPPONENT FIELD GOAL SHOOTING**

Shot 50 percent or better: .561, at Wagner, 11/20/07 Shot 60 percent or better: .614, Navy, 11/28/06 Shot 70 percent or better: .705, Navy, 3/8/85 Made 30-39 field goals: 32, Wagner, 11/20/07 Made 40-49 field goals: 40, George Mason, 2/27/95 Made 50 or more field goals: not since 1986-87 Attempted 60-69 field goals: 60, Drexel, 2/14/07 Attempted 70-79 field goals: 71, Old Dominion, 2/9/06 Attempted 80-89 field goals: 80, Kansas State, 11/11/06 Attempted 90 or more field goals: 94, George Mason, 2/27/95

#### **W&M THREE-POINT SHOOTING**

Shot 50 percent or better: .500 vs. UNC-Greensboro, 12/21/05 Shot 60 percent or better: .750 vs. Old Dominion, 2/16/01 Shot 70-79 percent: .750 vs. Old Dominion, 2/17/01 Made 10-14 3-point field goals: 10 vs. HBU, 11/25/07 Made 15 or more 3-pt. field goals: 16 vs. George Mason, 1/24/96 Attempted 20-29 3-point field goals: 29 vs. HBU, 11/25/07 Attempted 30-39 3-point field goals: 30 at Wagner, 11/20/07

#### **OPPONENT THREE-POINT SHOOTING**

Shot 50 percent or better: .579, Georgia State, 3/2/07 Shot 60 percent or better: .643 at Navy, 11/28/06 Shot 70-79 percent: .750 vs. Richmond, 11/30/88 Shot 80 percent or better: .800 vs. Wake Forest, 2/4/91 Made 10-14 3-point field goals: 14 at Richmond, 11/28/07 Made 15 or more 3-point field goals: 17 at VCU, 2/19/03 Attempted 20-29 3-point field goals: 29 at Richmond, 11/28/07 Attempted 30-39 3-point field goals: 30 vs. Richmond, 12/31/06



#### THE LAST TIME...

#### **W&M FREE THROW SHOOTING**

Shot 80 percent or better: .938 (15-16) vs. HBU, 11/25/07 Shot 90 percent or better: .938 (15-16) vs. HBU, 11/25/07 Shot 100 percent: 1.000 (13-13) at Drexel, 2/7/04 Made 20-29 free throws: 20 vs. Drexel, 2/14/07 Made 30-39 free throws: 32 vs. Hartford, 11/19/04 Made 40 or more free throws: not since1964 Attempted 10 or fewer free throws: 7 at Georgetown (11/10/07) Attempted 30-39 free throws: 34 vs. VCU, 1/10/07 Attempted 40-49 free throws: 41 vs. Hartford, 11/19/04 Attempted 50-59 free throws: not since 1986-87 Attempted 60 or more free throws: not since1964

#### **OPPONENT FREE THROW SHOOTING**

Shot 80 percent or better: .800 (12-15) at Fairfield, 2/17/07 Shot 90 percent or better: .917 (11-12) vs. Northeastern, 1/6/07 Shot 100 percent: 1.000 at George Mason, 1/26/06 Made 20-29 free throws: 21 vs. VCU, 2/25/06 Made 30-39 free throws: 31 vs. VCU, 1/10/07 Made 40 or more free throws: not since1964 Attempted 10 or fewer free throws: 2 at Richmond, 11/28/07 Attempted 30-39 free throws: 37 vs. VCU, 1/10/07 Attempted 40-49 free throws: 42 at George Mason, 1/3/02 Attempted 50-59 free throws: not since 1986-87 Attempted 60 or more free throws: not since 1964

#### W&M SCORING

Scored 80 or more points: 81 at Wagner, 11/20/07 Scored 90 or more points: 90 vs. Georgia State, 2/4/06 Scored 100 or more points: 101 vs. Elon, 12/22/98 Scored 110 or more points: 116 vs. George Mason, 2/27/94

#### **OPPONENT SCORING**

Scored 80 or more points: 88 at Wagner, 11/20/07 Scored 90 or more points: 90 at VCU, 1/29/07 Scored 100 or more points: 104 vs. George Mason, 2/12/05 Scored 110 or more points: 127 at Virginia Tech, 1/29/73

#### **W&M REBOUNDING**

Had 40 or more rebounds: 40 vs. Richmond, 12/31/06 Had 50 or more rebounds: 51 vs. Maine, 11/18/06 Had 60 or more rebounds: 67 vs. Marymount, 11/29/95

#### **OPPONENT REBOUNDING**

Had 40 or more rebounds: 42 at N.C. State, 11/15/07 Had 50 or more rebounds: 59 at Kansas State, 11/11/06 Had 60 or more rebounds: 60 at VMI, 2/10/65

#### **W&M ASSISTS**

Had 20 or more assists: 25 vs. Georgia State, 2/4/06 Had 30 or more assists: 33 vs. George Mason, 2/27/95

#### **OPPONENT ASSISTS**

Had 20 or more assists: 20 at Wagner, 11/20/07 Had 30 or more assists: not since 1964

#### **W&M BLOCKED SHOTS**

Had 10 or more blocked shots: 17 vs. George Mason, 2/26/96

#### **OPPONENT BLOCKED SHOTS**

Had 10 or more blocked shots: 13 vs. Drexel.1/5/06

#### **W&M STEALS**

Had 10 or more steals: 12 vs. North Florida, 12/8/06 Had 15 or more steals: 19 at Virginia Tech, 12/23/03

#### **OPPONENT STEALS**

Had 10 or more steals: 12 at Drexel, 2/21/07 Had 15 or more steals: 19 at Towson, 12/3/05

#### **MISCELLANEOUS**

Two W&M PLAYERS HAD A DOUBLE-DOUBLE IN THE SAME GAME: Adam Hess (23 pts., 10 rebs.) and Zeb Cope (11 pts., 11 rebs.) vs. Towson, 3/5/04

W&M PLAYER LED THE TEAM IN POINTS, REBOUNDS AND ASSISTS IN THE SAME GAME: Laimis Kisielius (22 points, 4 rebounds, 3 assists) at VCU, 1/29/07

W&M PLAYED 2OT: vs. George Mason, 2/12/05 (L, 104-99)

W&M PLAYED 3OT: vs. Virginia Tech, 1/21/81 (W 48-46)

W&M PLAYED 4OT: Never

W&M SHOT 70 PERCENT FROM THE FLOOR IN A HALF: .762 (2nd Half) at James Madison, 2/7/07

W&M SHOT 60 PERCENT FROM THE FLOOR IN A HALF: .625 (15-of-24) (2nd half) vs. Georgia State, 1/27/07

W&M SHOT LESS THAN 30 PERCENT FROM THE FLOOR IN A HALF: .281 (9-of-32) (2nd Half) at N.C. State, 11/15/07

W&M Held an Opponent Below 10 percent shooting in a half: .091 (2-of-22) (1st Half) James Madison, 1/24/01

W&M OVERCAME A DEFICIT IN THE FINAL FIVE MINUTES TO WIN A GAME: Overcame 59-46 deficit to win 73-68 in OT vs. Cornell. 12/2/06

W&M OVERCAME A HALFTIME DEFICIT IN TWO CONSECUTIVE GAMES: Overcame 33-31 deficit to win 67-63 (George Mason, A, 1/3/07) Overcame 27-26 deficit to win 60-57 (Northeastern, H, 1/6/07)

, C

DEC.

VGU

Z



In four seasons at W&M, head coach Tony Shaver has led a turnaround of Tribe basketball. During 2006-07 season, W&M enjoyed a breakout season, winning 15 Division I games for only the fifth time in school history. Shaver, though, believes 15 wins is only a rung on the ladder to becoming a perennial Colonial Athletic Association contender. Shaver has spent 21 seasons of coaching at the collegiate level and enters his 32nd season as a head coach.

"I do not want anyone to limit the vision of our program," Shaver said. "I am used to winning as a coach, and last season was a great step towards where I know this program can end up. As a staff, we expect big things not only from our players, but from our program as a whole."

Shaver earned CollegeInsider.com Colonial Athletic Association Coach of the Year honors after guiding the Tribe to a 15-15 record. It marked just the second time in the last 20 years W&M had won 15 games. Shaver also led his troops to eight wins during the tough CAA portion; only the third time in the 22-year history of the league the Tribe has accomplished that feat. Another telling stat of the progression of the program was the four CAA road victories, highlighted by a 67-63 win over 2006 Final Four participant George Mason. In Shaver's first four seasons, W&M had won only three road affairs.

The 2006-07 season brought about a change in styles for the 31st W&M head coach. After spending much of his career coaching an up-tempo offense, featuring a trapping defense, Shaver switched over to a more perimeter-oriented attack last season. The Tribe offensive scheme now spreads the floor and relies on spacing, effective perimeter shooting and players reading and reacting to teammates' cuts and motion. Defensively, W&M employs a plethora of defensive systems to throw off opposing offenses.

The new style led to the Tribe ranking among the top 50 in the country in 3-point field goal defense as well as holding its opponents to 64.2 points per game, the best mark since the 1997-98 season. The College also established school records for 3-point field goals made and 3-point field goals attempted. The success of the new approach was never more evident than in the Tribe's Feb. 14 victory over eventual National Invitational Tournament participant Drexel, 60-47, in Williamsburg. It was the lowest point production for Drexel in four seasons, and marked the highest ranked team, in terms of RPI, that W&M had defeated since 2001.

During the 2005-06 season, W&M started 4-1, marking the best start for the Tribe team since opening the 1992-93 campaign with a 6-1 record. The 4-1 start for the 2005-06 squad though was the first time in school history that the Tribe has opened a year with at least four wins in its first five games against current Division I opponents. Included in those four victories was a 70-60 win at Hampton, which went on to make the NCAA Tournament.

In November 2005, Shaver was inducted into the Episcopal High School Hall of Fame. He led EHS for 10 seasons from 1976-86. Shaver has been inducted into the Hall of Fame at both of his head coaching stops prior to taking over the reigns at W&M.

There have been individual successes as well for the Green and Gold under Shaver's reign. On four occasions, a W&M player has been named All-CAA under Shaver, while another four have been named to the CAA All-Rookie Team. 2004 graduate Adam Hess, currently playing professionally in France, became the first player in school history to lead the CAA in scoring. An outstanding student and athlete, Hess was named the CAA Male Scholar-Athlete of the Year (for all sports) and was a First-Team Academic All-American and all-conference selection as a senior. W&M players have also enjoyed success in the classroom under Shaver, as on seven occasions a Tribe player has been named to the CAA All-Academic team over the last four seasons, including a programhigh three in 2007.

Shaver was named the head coach of the Tribe on May 2, 2003. He came to W&M after coaching 17 seasons at Hampden-Sydney, compiling a record of 358-121 (.747). He turned the Tigers into a Division III national powerhouse, leading the men's basketball team to eight Old Dominion Athletic Conference titles, 12 20-win seasons and 11 NCAA Division III Tournament appearances. The winningest basketball coach in the program's history, he was named the ODAC and South Region Coach of the Year in 1995, 1999 and 2000, and was picked as the Virginia Sports Information Directors Division II-III Coach of the Year in 1997, 1999 and 2000.

In 2003, Shaver took the Tigers to the NCAA Division III Final Four, as his team finished with a record of 28-4. In 1999, Shaver led H-SC to the national championship game, where the Tigers lost by one point in double-overtime to Wisconsin-Platteville. The team finished 29-3, setting a school record for most wins in a season.

Prior to taking over at Hampden-Sydney for the 1986-87 campaign, Shaver spent 10 years as the head boys' basketball coach at Episcopal High School in Alexandria, Virginia. He was named the Virginia State Private School Coach of the Year in 1986, and was twice picked as the Alexandria Coach of the Year, while winning 73 percent of his games.

G

DEC.

67

2007

RICHMONG, VA. | 7:30 PN

íR

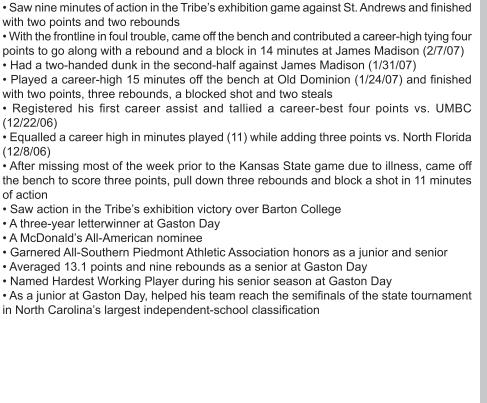
A 1976 graduate of North Carolina, Shaver was a guard on the Tar Heel men's basketball team from 1972-75 under head coach Dean Smith. Originally a walk-on, he earned a scholarship his rookie season, when he was awarded the prestigious Butch Bennett Award, presented to the freshman who exemplifies determination, sportsmanship and sacrifice for the team. Shaver was voted the honoree by his teammates.

A native of High Point, North Carolina, Shaver and his wife, Ann, are the parents of three sons: Christopher (26), Austin (23) and Jackson (16). Christopher is currently pitching with the Chicago Cubs organization after a former standout career with the Tribe's baseball team. Austin is working toward a graduate degree in sports leadership at VCU, while working as a graduate assistant with the Ram basketball program. Jackson is a junior at Jamestown High School, and plays both basketball and baseball for the Eagles.





#### STEVENHESS So. - F/C - 6-10 - 235 - Charlotte, N.C./Gaston Day School



								~ • • •	- ot	TTO							
Date	Opp	Min	FG-A	Pct	3FG-A	S GAP Pct	TT-A	-GAM Pct	E 51 P	Tot	PF	А	то	в	s	Pts	
N10 N15 N20 N25 N28 D5 D7	at Georgetown at N.C. State at Wagner Houston Baptist at Richmond at VCU at North Florida	2 12 2 3	0-0 0-4 0-0 0-0	.000 .000 .000 .000	0-0 0-1 0-0 0-0	.000 .000 .000 .000	0-0 0-0 0-0 0-0 DNP	.000 .000 .000 .000	0-0 1-1 0-0 0-0	0 2 0 0	0 5 0 1		1 1 0 1	0 0 0 0	0 0 0 0	0 0 0 0	Assi Seas Care
D20 D22 D29 D31 J2 J5	VMI Montreat at Hampton Fairfield Delaware at Old Dominion																<b>S</b> тел Seas Care
19 112 116 119 123 126 130	at Georgia State Northeastern Towson at Drexel Old Dominion at James Madiso	n															BLoo Seas Care
F2 F6 F9 F13 F16 F20 F27 M1	UNC Wilmington Hofstra at Northeastern at UNCW at Towson Drexel at George Mason VCU ess started																<b>М</b> іми Seas Care

#### HESS' CAREER STATISTICS

		JIAIIJI														
Season	G-GS	Min-Avg	FG-A	Pct	3FG-A	Pct	FT-A	Pct	OR-DR	Reb-Avg	PF-FO	Α	ТО	Blk	St	Pts-Avg
2006-07	23-0	141-6.1	9-17	.539	0-0	.000	7-16	.438	4-18	22-1.0	28-1	5	11	6	2	25-1.1
2007-08	4-0	19-4.8	0-4	.000	0-1	.000	0-0	.000	1-1	2-0.5	5-1	0	1	0	0	0-0.0
Career	27-0	160-5.9	9-21	.429	0-1	.000	7-16	.438	5-19	24-0.9	33-2	5	12	6	2	25-0.9

#### HESS' CAA STATISTICS

Season	G-GS	Min-Avg	FG-A	Pct	3FG-A	Pct	FT-A	Pct	OR-DR	Reb-Avg	PF-FO	Α	то	Blk	St	Pts-Avg
2006-07	13-0	74-5.7	4-5	.800	0-0	.000	0-1	.000	1-10	11-0.8	16-1	4	7	4	2	8-0.6
2007-08	0-0	0-0.0	0-0	.000	0-0	.000	0-0	.000	0-0	0-0.0	0-0	0	0	0	0	0-0.0
Career	13-0	74-5.7	4-5	.800	0-0	.000	0-1	.000	1-10	11-0.8	16-1	4	7	4	2	8-0.6

#### **SINGLE-GAME HIGHS**

4 at James Madison (2/7/07)

Points Season

Career

#### 4 vs. UMBC (12/22/06) FIELD GOALS Season Career 2 at James Madison (2/7/07) FIELD GOAL ATTEMPTS 4 at N.C. State (11/15/07) Season 4 at N.C. State (11/15/07) Career **3-POINT FIELD GOALS** Season Career None **3-POINT FIELD GOAL ATTEMPTS** Season 1 at N.C. State (11/15/07) Career 1 at N.C. State (11/15/07) **FREE THROWS** Season 2 vs. Hampton (12/28/06) Career 2 vs. UMBC (12/22/06) FREE THROW ATTEMPTS Season Career 4 vs. North Florida (12/8/06) 4 at Kansas State (11/11/06) REBOUNDS 2 at N.C. State (11/15/07) Season 3, four times, most recently reer vs. Drexel (2/14/07) ISTS ason 1, five times, most recently eer vs. Drexel (2/14/07) ALS ason eer 2 at Old Dominion (1/24/07) CKED SHOTS ason 1, six times, most recently eer vs. Drexel (2/14/07) UTES 12 at N.C. State (11/15/07) ason 15 at Old Dominion (1/24/07) eer

P

Fr. - G

- 6-4 - 190 - Brossard. Ouebec/Champlain St. Lambert

· Played three minutes in the Tribe's exhibition opener vs. St. Andrews Presbyterian

#### **SINGLE-GAME HIGHS**

POINTS Season Career

• Played for head coach John Dangelas, regarded as one of the top coaches in Canada, at FIELD GOALS the College of Champlain St. Lambert in Montreal, Quebec, which is known for producing Season **Division I talent** Career · Rated the No. 5 2007 prospect in Canada by HoopstarsCanada.com · Earned MVP honors at the Hagen Tournament FIELD GOAL ATTEMPTS Season An excellent leaper, has won numerous dunk contests throughout his career, including Career the Q-Ball All-Star Classic dunk contest · Averaged 20 points per game at the Prep Canada Challenge against top teams from Toronto and Ottawa **3-POINT FIELD GOALS** • At the 2005-06 Canadian Colleges Athletic Association (CCAA) Nationals, helped his Season Career Champlain team to a bronze medal **3-POINT FIELD GOAL ATTEMPTS** Season Career **FREE THROWS** Season Career FREE THROW ATTEMPTS Season Career REBOUNDS Season Career Assists Season Career LAZARESCU'S 2007-08 GAME-BY-GAME STATISTICS **S**TEALS **Opp** at Georgetown at N.C. State at Wagner Min Pct 3FG-A Pct то в Pct PF Date FT-A DNP O-D Tot FG-A Α Season N10 N15 N20 DNP DNP Career N25 Houston Baptist DNP BLOCKED SHOTS N28 D5 D7 at Richmond at VCU DNP Season at North Florida Career D20 D22 D29 VMI Montreat MINUTES at Hampton D31 Fairfield Season J2 J5 Delaware Career at Old Dominion J9 J12 J16 James Madison at Georgia State Northeastern J19 J23 J26 Towson at Drexel Old Dominion at James Madison UNC Wilmington J30 F2 F6 Hofstra F0 F9 F13 F16 at Northeastern at UNCW at Towson Drexel at George Mason F20 F27 VCU M1 · Games started

LAZARESCU'S CAREER STATISTICS G-GS 3FG-A **OR-DR** Reb-Avg PF-FO Blk Season Min-Avg FG-A Pct Pct FT-A Pct Α TO St Pts-Avg 2007-08 0-0 0-0.0 0-0 .000 0-0 .000 0-0 .000 0-0 0-0.0 0-0 0 0-0.0 0 0 0 0-0 0-0.0 .000 0-0 .000 0-0 0-0.0 0-0 0-0.0 Career 0-0 .000 0-0 0 0 0 0 LAZARESCU'S CAA STATISTICS Pct PF-FO 3FG-A FT-A то Blk Season G-GS Min-Avg FG-A Pct Pct OR-DR Reb-Avg Α St Pts-Avg 2007-08 0-0 0-0.0 0-0 .000 0-0 .000 0-0 .000 0-0 0-0.0 0-0 0 0 0-0.0 0 0 0-0 0-0.0 0-0 .000 0-0 .000 0-0 .000 0-0.0 0 0 0 0-0.0 0-0 0-0 0 Career

AT VCU DEC. 5, 2007 | RICHMONG, VA. | 7:30 PM

15

s Pts

# So. - G - 6-3 - 175 - Phoenix. Ariz./Brophy Prep



- Ranks 33rd nationally in 3-point field goal percentage (.484) and 49th in the country in 3-point field goal made per game (3.0) as of Dec. 2
- Equaled his career high with seven assists compared to only one turnover at Richmond (11/28/07)
- · Has led W&M in scoring with 18 at Wagner (11/20/07) and a career-high 19 agianst Houston Baptist (11/25/07)
- · Has knocked down four 3-pointers in three of the first five Tribe games this season
- Topped the Tribe in rebounding for the second straight game at N.C. State (11/15/07) with six boards and finished with nine points on a perfect 6-of-6 from the free throw line
- Led W&M in minutes (38), rebounds (7), assists (4), 3-point field goals (4) and steals (2)
- in the Tribe's game against No. 5 Georgetown (11/10/07)
- · Finished with 14 points against the Hoyas
- CAA All-Rookie Selection in 2006-07

Z

17:30

- Broke out of a slump with 11 points, including back-to-back 3-pointers in the second half
- to extend the Tribe's lead to double digits at James Madison (2/7/07)
- · Dished out five or more assists in a game on five occasions
- Named CAA Rookie of the Week on two occasions (Nov. 13 and Jan. 8)
- · Connected on a career-high tying four 3-point field goals, scoring 13 points and pulling down a team-high eight rebounds vs. Northeastern (1/6/07)
- Tallied 10 points to go along with four assists in his first career CAA road game at George Mason (1/3/07)
- After missing three games with an injury returned to the floor, coming off the bench to lead W&M with 18 points, including four 3-point field goals against Towson (12/5/06)
- Led the Tribe in points (18), rebounds (9), assists (7), steals (4) and minutes played (38) at Kansas State (11/11/06)
- Father, Jeff Schneider, played basketball at Virginia Tech and was drafted by the Houston Rockets in the fifth round of the 1982 NBA Draft

• Leo at Ka • Fat	I with 18 poin d the Tribe in ansas State ( her, Jeff Schr kets in the fift	nts, poin 11/1 neide	inclu its (1 1/06 er, pla	ding † 8), re ) ayed	bound baske	∙point Is (9) tball	t field , assis at Virç	goals sts (7 ginia <sup>-</sup>	s agaii ), stea	nst To als (4	ows ) an	on ( d m	12/5 inute	/06) es pla	ayec	l (38)
		60	UNET		S 200	7 00	CAME	. DV	CAME	CT A	гтет					
N15 N20 N25 N28 D5	<ul> <li>at Georgetown</li> <li>at N.C. State</li> <li>at Wagner</li> <li>Houston Baptist</li> <li>at Richmond at VCU</li> </ul>	<b>/lin</b>   38 34 32	FG-A 5-12 1-5 5-9 6-11 2-9	Pct .417 .200 .556 .545 .222	<b>3FG-A</b> 4-8 1-3 4-6 4-7 2-7	Pct .500 .333 .667 .571 .286	<b>FT-A</b> 0-0 6-6 4-6 3-3	Pct .000 1.000 .667 1.000 1.000	0-D 3-4 4-2 0-3 1-1 1-5	<b>Tot</b> 7 6 3 2 6	<b>PF</b> 0 4 2 2	A 4 1 3 7	<b>TO</b> 4 2 3 0 1	<b>B</b> 0 0 0 0	<b>S</b> 2 2 0 2 2	<b>Pts</b> 14 9 18 19 8
D7 D20 D22 D29 D31 J2 J5	at North Florida VMI Montreat at Hampton Fairfield Delaware at Old Dominion															
J9 J12 J16 J19 J23 J26	James Madison at Georgia State Northeastern Towson at Drexel Old Dominion															
J30 F2 F6 F9 F13 F16 F20 F27 M1	at James Madison UNC Wilmington Hofstra at Northeastern at UNCW at Towson Drexel at George Mason VCU															

#### SCHNEIDED'S CADEED STATISTICS

JCHILL	DEN 3	CAREER 3	IAIISII													
Season	G-GS	Min-Avg	FG-A	Pct	3FG-A	Pct	FT-A	Pct	OR-DR	Reb-Avg	PF-FO	Α	то	Blk	St	Pts-Avg
2006-07	26-24	786-30.2	60-186	.323	42-141	.298	49-73	.672	22-69	91-3.5	64-0	69	48	0	24	211-8.1
2007-08	5-5	168-33.6	19-46	.413	15-31	.484	15-17	.882	9-15	24-4.8	8-0	18	10	0	8	68-13.6
Career	31-29	954-30.8	79-232	.341	57-172	.331	64-90	.711	31-84	115-3.7	72-0	87	58	0	32	279-9.0

#### SCHNEIDER'S CAA STATISTICS

Season	G-GS	Min-Avg	FG-A	Pct	3FG-A	Pct	FT-A	Pct	OR-DR	Reb-Avg	PF-FO	Α	то	Blk	St	Pts-Avg
2006-07	17-15	521-30.6	41-126	.325	27-96	.281	29-43	.674	17-46	63-3.7	41-0	42	27	0	12	139-8.2
2007-08	0-0	0-0.0	0-0	.000	0-0	.000	0-0	.000	0-0	0-0.0	0-0	0	0	0	0	0-0.0
Career	17-15	521-30.6	41-126	.325	27-96	.281	29-43	.674	17-46	63-3.7	41-0	42	27	0	12	139-8.2

#### **SINGLE-GAME HIGHS**

#### POINTS

Season 19 vs. Houston Baptist (11/25/07) Career 19 vs. Houston Baptist (11/25/07)

#### FIELD GOALS

Season	6 vs. Houston Baptist (11/25/07)
Career	6 vs. Houston Baptist (11/25/07)

#### FIELD GOAL ATTEMPTS

Season	12 at Georgetown (11/10/07)
Career	14 at Kansas State (11/11/06)

#### 3-POINT FIELD GOALS

Season	4, three times, most recent:
	vs. Houston Baptist (11/25/07)
Career	4, five times, most recent:
	vs. Houston Baptist (11/25/07)

#### **3-POINT FIELD GOAL ATTEMPTS**

8 at Georgetown (11/10/07) Season Career 9 at Kansas State (11/11/06)

#### **FREE THROWS** Se

ason	6 at N.C. State (11/15/07)
reer	6 at N.C. State (11/15/07)
	6 at Hofstra (1/20/07)

#### FREE THROW ATTEMPTS

6 at Wagner (11/20/07)
6 at N.C. State (11/15/07)
7 at Hofstra (1/20/07)
7 at Kansas State (11/11/06)

#### REBOUNDS Season

7 at Georgetown (11/10/07) 9 at Kansas State (11/11/06)

7 at Richmond (11/28/07) eason 7 at Richmond (11/28/07) Career 7 at Kansas State (11/11/06)

#### TEALS

2, four times, most recently Season at Richmond (11/28/07) 4 at Kansas State (11/11/06)

#### **BLOCKED SHOTS**

#### None None

#### 38 at Georgetown (11/10/07) 38 at Georgetown (11/10/07) 38 at Kansas State (11/11/06)



Ę

#### **SINGLE-GAME HIGHS**

	<b>Fr G - 6 - 3 - 180 - Myrtle, Miss./West Union</b>
Season 3 vs. Houston Baptist (11/25/07) Career 3 vs. Houston Baptist (11/25/07) FIELD GOALS	<ul> <li>Pulled down a career-high three rebounds at Richmond (11/28/07)</li> <li>Knocked down his first career 3-pointer to give W&amp;M a 36-33 lead in the first half against Houston Baptist (11/25/07)</li> </ul>
Season 1 vs. Houston Baptist (11/25/07) Career 1 vs. Houston Baptist (11/25/07)	<ul> <li>Scored his first collegiate points knocking down a pair of free throws, while playing a 11 minutes off the bench at Wagner (11/20/07)</li> </ul>
FIELD GOAL ATTEMPTS Season 2 vs. Houston Baptist (11/25/07)	• Came off the bench for the first action of his W&M career against N.C. State (11/15/07) and pulled down a rebound
Career 2 vs. Houston Baptist (11/25/07)	<ul> <li>Saw five minutes of action in the Tribe's exhibition win and pulled down a rebound</li> <li>Earned second-team all-state honors in Mississippi as a senior</li> </ul>
<b>3-POINT FIELD GOALS</b> Season 1 vs. Houston Baptist (11/25/07) Career 1 vs. Houston Baptist (11/25/07)	<ul> <li>Finished his high school career with 2,969 career points</li> <li>As a senior at West Union, averaged a triple-double with 32.7 points, 12 rebounds and 11.1 assists per game to go along with four steals per contest</li> </ul>
<b>3-POINT FIELD GOAL ATTEMPTS</b> Season 2 vs. Houston Baptist (11/25/07) Career 2 vs. Houston Baptist (11/25/07)	<ul> <li>Played his freshman and sophomore seasons at Munford in Memphis, Tenn.</li> <li>Named District AAA Player of the Year as a sophomore</li> <li>Garnered <i>Covington Star Ledger</i> and <i>Mullington Star</i> Player of the Year honors at</li> </ul>
FREE THROWS	Munford
Season         2 at Wagner (11/20/07)           Career         2 at Wagner (11/20/07)	<ul> <li>Had nine games of over 40 points in two seasons at West Union, including a career-high 50 points against South Pontotoc on Dec. 15, 2006</li> </ul>
FREE THROW ATTEMPTSSeason2 at Wagner (11/20/07)Career2 at Wagner (11/20/07)	<ul> <li>Named a pre-season <i>Clarian Ledger</i> Mississippi Dandy Dozen list</li> <li>Garnered District 2-A Player of the Year honors as a senior</li> <li>Set the North Mississippi All-Star Game scoring record with 38 points</li> </ul>
REBOUNDSSeason3 at Richmond (11/28/07)Career3 at Richmond (11/28/07)	
Assists Season Career	
Steals Season	SEXTON'S 2007-08 GAME-BY-GAME STATISTICS Date Opp Min FG-A Pct 3FG-A Pct FT-A Pct 0-D Tot PF A TO B S Pts
Career	N10 at Georgetown DNP N15 at N.C. State 4 0-0 .000 0-0 .000 0-1 .000 0-1 1 0 0 1 0 0 0
BLOCKED SHOTS Season Career	N25 Houston Baptist 6 1-2 .500 1-2 .500 0-0 .000 0-0 0 0 0 1 0 0 3 N28 at Richmond 7 0-0 .000 0-0 .000 0-0 .000 0-3 3 1 0 2 0 0 0 D5 at VCU
Minutes	D7 at North Florida D20 VMI D22 Montreat
Season         11 at Wagner (11/20/07)           Career         11 at Wagner (11/20/07)	D29 at Hampton D31 Fairfield J2 Delaware J5 at Old Dominion
	J9 James Madison J12 at Georgia State J16 Northeastern
	J19 Towson J23 at Drexel J26 Old Dominion
	J30 at James Madison F2 UNC Wilmington F6 Hofstra F9 at Northeastern
	F13 at UNCW F16 at Towson F20 Drexel
	F27 at George Mason M1 VCU • Games started

SEXTO	N'S CAI		гізтісз													
Season	G-GS	Min-Avg	FG-A	Pct	3FG-A	Pct	FT-A	Pct	OR-DR	Reb-Avg	PF-FO	Α	то	Blk	St	Pts-Avg
2007-08	4-0	28-7.0	1-3	.333	1-3	.333	2-3	.667	0-4	4-1.0	0-0	0	4	0	0	5-1.3
Career	4-0	28-7.0	1-3	.333	1-3	.333	2-3	.667	0-4	4-1.0	0-0	0	4	0	0	5-1.3
SEXTO	N'S CA	A STATIST	ICS													
Season	G-GS	Min-Avg	FG-A	Pct	3FG-A	Pct	FT-A	Pct	OR-DR	Reb-Avg	PF-FO	Α	то	Blk	St	Pts-Avg
2007-08	0-0	0-0.0	0-0	.000	0-0	.000	0-0	.000	0-0	0-0.0	0-0	0	0	0	0	0-0.0
Career	0-0	0-0.0	0-0	.000	0-0	.000	0-0	.000	0-0	0-0.0	0-0	0	0	0	0	0-0.0

17



Z

17:30

AT VCU | DEC. 5, 2007 | RICHMONG, VA.

# 2007-08 W&M MEN'S BASKETBALL GAMES NOTES

#### <u>الم الم الح (S MITH</u> Jr. - F - 6-5 - 250 - Greenville, S.C./Oak Hill Academy (Va.)



#### • After missing two games due to injury, Smith returned to the Tribe lineup and scored 10 points while pulling down four rebounds against Richmond (11/28/07)

• Led the Tribe bench in scoring and rebounding with five points and three boards against No. 5 Georgetown (11/10/07)

- Tribe's leading scorer in the exhibition win over St. Andrews, earning the start and scoring
- 15 points on 6-of-7 shooting and pulling down a team-high six rebounds
- Was a pefrect 2-of-2 from 3-point range against the Knights
- · Scored seven or more points off the Tribe bench in 11 games last season

• Led the Tribe bench in scoring on 12 occasions and was the leading scorer off the bench averaging 5.5 points per game

• Despite only starting four games, has led the Tribe in rebounding on a team-high eight different occasions

• Scored nine points and pulled down a team-high six rebounds at Drexel (2/21/07)

• Pulled down five rebounds and notched a career-high three blocked shots against Drexel (2/14/07)

• Hit his second 3-pointer of the season at Hofstra on his way to eight points and a teamhigh six rebounds

• Turned a career effort at Delaware (1/13/07) with 16 points on 5-of-9 from the field and 6-of-6 from the free throw line, including a team-high nine rebounds

• Scored 12 points and pulled down a team high five rebounds in 23 minutes vs. VCU (1/10/07)

• Connected on first career 3-pointer at Georgia State (1/8/07)

• Came off the bench and scored 11 points on 4-of-5 shooting from the field to go along with four rebounds in the Tribe's win at George Mason (1/3/07)

• Had a trio of 3-point plays on the block vs. the Patriots

• Played for national power Oak Hill Academy in 2004-05, which ended the season ranked No. 1 in the nation in the USA Today Super 25 Boys' Basketball Rankings and finished the season with a record of 34-2

	Орр	Min	FG-A	Pct	3FG-A	Pct	FT-A	Pct	O-D	Tot	PF	Α	то	в	s	Pts
N10 N15	at Georgetown at N.C. State	17	2-6	.333	1-4	.250	0-0 DNP	.000	1-2	3	3	0	1	1	0	5
√20 √25	at Wagner Houston Baptist	5	1-3	.333	0-0	.000	0-0 DNP	.000	1-1	2	0	0	0	0	1	2
N28 D5 D7 D20	at Richmond at VCU at North Florida VMI	16	4-10	.400	0-0	.000	2-5	.400	4-0	4	3	0	0	1	0	10
D22 D29 D31 J2 J5	Montreat at Hampton Fairfield Delaware at Old Dominion															
J9 J12 J16 J19	James Madison at Georgia State Northeastern Towson															
J23 J26 J30 =2 =6 =9 =13 =16 =20 =27 W1	at Drexel Old Dominion at James Madisc UNC Wilmington Hofstra at Northeastern at UNCW at Towson Drexel at George Masor VCU															

#### SMITH'S CAREER STATISTICS

Season	G-GS	Min-Avg	FG-A	Pct	3FG-A	Pct	FT-A	Pct	OR-DR	Reb-Avg	PF-FO	Α	то	Blk	St	Pts-Avg
2005-06	27-3	252-9.3	23-51	.451	0-1	.000	23-35	.657	16-40	56-2.1	25-1	4	21	6	5	69-2.6
2006-07	30-4	442-14.7	61-116	.526	2-9	.222	41-59	.695	48-59	107-3.6	65-1	12	36	8	7	165-5.5
2007-08	3-0	38-12.7	7-19	.368	1-4	.250	2-5	.400	6-3	9-3.0	5-0	0	1	2	1	17-5.7
Career	60-7	732-12.2	91-186	.489	3-14	.214	66-99	.667	70-102	172-2.9	95-2	16	58	16	13	251-4.2

#### SMITH'S CAA STATISTICS

Season	G-GS	Min-Avg	FG-A	Pct	3FG-A	Pct	FT-A	Pct	OR-DR	Reb-Avg	PF-FO	Α	то	Blk	St	Pts-Avg
2005-06	17-1	160-9.4	14-29	.483	0-1	.000	13-20	.650	10-27	37-2.2	17-1	2	11	2	3	41-2.4
2006-07	18-2	260-14.4	33-63	.524	2-7	.286	29-37	.784	35-34	69-3.8	35-0	9	22	3	3	97-5.4
2007-08	0-0	0-0.0	0-0	.000	0-0	.000	0-0	.000	0-0	0-0.0	0-0	0	0	0	0	0-0.0
Career	35-3	420-12.0	47-92	.511	2-8	.250	42-57	.737	45-61	106-3.0	52-1	11	33	5	6	138-3.9

#### **SINGLE-GAME HIGHS**

SINC	GLE-GAME HIGHS
POINTS	
Season Career	10 at Richmond (11/28/07) 16 at Delaware (1/13/07)
FIELD GOALS	3
Season	4 at Richmond (11/28/07)
Career	5 at Delaware (1/13/07)
FIELD GOAL	ATTEMPTS
Season	10 at Richmond (11/28/07)
Career	10 at Richmond (11/28/07)
3-POINT FIEL	LD GOALS
Season	1 at Georgetown (11/10/07)
Career	1, three times, most recently:
	at Georgetown (11/10/07)
3-POINT FIEL	D GOAL ATTEMPTS
Season	4 at Georgetown (11/10/07)
Career	4 at Georgetown (11/10/07)
FREE THROW	/S
Season	2 at Richmond (11/28/07)
Career	6 at Delaware (1/13/07)
FREE THROW	ATTEMPTS
Season	5 at Richmond (11/28/07)
Career	6, four times, most recently
REBOUNDS	vs. Georgia State (3/2/07)
Season	4 at Richmond (11/28/07)
Career	9 at Delaware (1/13/07)
A	
Assists Season	
Career	2 vs. Old Dominion (2/24/07)
_	× ,
STEALS	1 of Magner (11/20/07)
Season Career	1 at Wagner (11/20/07) 2 at Navy (11/28/06)
Caleel	2 at Towson (12/3/05)
D 0.	
BLOCKED SH Season	1 at Richmond (11/28/07)
0643011	1 at Georgetown (11/10/07)
Career	3, two times, most recently
	vs. Drexel (2/14/07)
MINUTES	
Season	17 at Georgetown (11/10/07)
Career	24 at Delaware (1/13/07)

in 2005 and 2006

national teams

3B

· Selected as the league's MVP in 2006

Fr. - G - 6-1 - 195 - Kolas, Norway/Norwegian College of Elite Sport

• Played in the Tribe's exhibition win over St. Andrews, scoring two points in two minutes

• Won back-to-back Norwegian National Junior Men's Championship with BÆrums Verk

· Won the Norwegian 2nd division men's league and the U20 championship with Club

• A member of the Norwegian Senior National Team and has played on numerous youth

• A three-year co-captain at the Norwegian College of Elite Sport

· Played for BÆrums Verk in the Norwegian Junior National Team League

• Averaged 16 points per game in the Norwegian Elite League (BLNO)

#### **SINGLE-GAME HIGHS**

**Р**оімтs Season Career

FIELD GOALS Season Career FIELD GOAL ATTEMPTS

Season Career

**3-POINT FIELD GOALS** Season Career

**3-POINT FIELD GOAL ATTEMPTS** Season Career

FREE THROWS Season Career

FREE THROW ATTEMPTS Season Career

REBOUNDS Season Career

Career	
Assists Season Career	
STEALS Season Career BLOCKED SHOTS Season Career MINUTES Season Career	SKARA'S 2007-08 GAME-BY-GAME STATISTICS         Date       Opp       Min       FG-A       Pct       3FG-A       Pct       FT-A       Pct       O-D       Tot       PF       A       TO       B       S       Pts         N10       at Georgetown       DNP       DNP       DNP       DNP       DNP         N20       at Wagner       DNP       DNP       DNP       DNP         N28       at Richmond       DNP       DNP       DNP       DNP         D5       at VCU       DT       at North Florida       DNP         D20       VMI       DNP       DNP       DNP         D21       at North Florida       DNP       DNP         D22       Wontreat       DNP       DNP         D23       at Old Dominion       J3       J3       Delaware         J35       at Old Dominion       J3       J3       at James Madison         J23       Delaware       J3       J3
	Games started

SKARA	SKARA'S CAREER STATISTICS															
Season	G-GS	Min-Avg	FG-A	Pct	3FG-A	Pct	FT-A	Pct	OR-DR	Reb-Avg	PF-FO	Α	то	Blk	St	Pts-Avg
2007-08	0-0	0-0.0	0-0	.000	0-0	.000	0-0	.000	0-0	0-0.0	0-0	0	0	0	0	0-0.0
Career	0-0	0-0.0	0-0	.000	0-0	.000	0-0	.000	0-0	0-0.0	0-0	0	0	0	0	0-0.0
SKARA	'S CAA	STATISTI	CS													
Season	G-GS	Min-Avg	FG-A	Pct	3FG-A	Pct	FT-A	Pct	OR-DR	Reb-Avg	PF-FO	Α	то	Blk	St	Pts-Avg
2007-08	0-0	0-0.0	0-0	.000	0-0	.000	0-0	.000	0-0	0-0.0	0-0	0	0	0	0	0-0.0
Career	0-0	0-0.0	0-0	.000	0-0	.000	0-0	.000	0-0	0-0.0	0-0	0	0	0	0	0-0.0

AT VCU | DEC. 5, 2007 | RICHMONG, VA. | 7:30 PM

19



# Sr. - G - 6-2 - 190 - Overland Park, Kan./St. Thomas Aquinas



· Led W&M in scoring with 13 points, including 4-of-6 from 3-point range at Richmond (11/28/07)

 Scored 14 points, all in the second half, while knocking down 5-of-10 from the floor and 3-of-7 from 3-point range at Wagner (11/20/07) to go along with three assists and two steals

• Led the Tribe in rebounding with seven to go along with eight points on a pair of 3-pointers against No. 5 Georgetown (11/10/07)

• Over the final 13 games of last season, shot 40.7 percent (35-of-86) from 3-point range • Averaged 13.3 points over the Tribe's last nine games of 2007

 Knocked down a pair of vital 3-pointers in the Tribe's furious comeback against Georgia State (3/2/07) in the CAA Tournament

Scored 12 points, including three 3-point field goals against Drexel (2/14/07)

 Equaled his career high with 25 points on 9-of-14 shooting at UNCW (2/10/07), including 18 second-half points

• Led W&M in scoring with a season-high 21 points on 8-of-11 shooting, including 5-of-6 from 3-point range against James Madison (1/31/07)

• The five 3-point field goals tied a career-high, marking the fifth time in his career he has connected on five treys in a game

· Has knocked down four or more 3-pointers on 13 occasions

		25 po		field ( shooti			from		oor a	nd 5	-of-	11 frc	om th	1e 3-	-poir
	in 41 minutes in														pon
	_			007-0									_	_	
	<ul> <li>at Georgetown 29</li> </ul>	<b>FG-A</b> 3-11	.273	<b>3FG-A</b> 2-9	Pct .222	<b>FT-A</b> 0-0	Pct .000	<b>О-D</b> 2-5	Tot 7	<b>PF</b> 1	<b>A</b> 2	<b>то</b> 0	<b>B</b> 0	<b>S</b> 1	Pts 8
	• at N.C. State 32 • at Wagner 30	2-9 5-10	.222 .500	1-5 3-7	.200 429		.500 .500	2-3 0-3	5 3	2 5	2 3	1 4	0 0	0 2	6 14
N25	Houston Baptist 31	3-6	.500	2-4	.500	0-0	.000	1-2	3	1	2	1	0	2 2 0	8
N28 D5	at Richmond 30     at VCU	4-7	.571	4-6	.667	1-2	.500	0-2	2	1	3	2	0	0	13
D7 D20	at North Florida VMI														
D22	Montreat														
D29 D31	at Hampton Fairfield														
J2	Delaware														
J5 J9	at Old Dominion James Madison														
J12	at Georgia State														
J16 J19	Northeastern Towson														
J23 J26	at Drexel Old Dominion														
J26 J30	at James Madison														
F2	UNC Wilmington														
6 9	Hofstra at Northeastern														
F13	at UNCW														
=9	at Northeastern at UNCW at Towson														
	Drexel at George Mason														
F27 M1	VCU														
0	nes started														

#### MANN'S CAREER STATISTICS

I.I.MININ S		EN SIAH	31103													
Season	G-GS	Min-Avg	FG-A	Pct	3FG-A	Pct	FT-A	Pct	OR-DR	Reb-Avg	PF-FO	Α	то	Blk	St	Pts-Avg_
2004-05	29-18	696-24.0	82-226	.363	37-121	.306	25-36	.694	10-58	68-2.3	37-0	76	67	3	25	226-7.8
2005-06	28-7	611-21.8	72-196	.367	51-124	.411	23-30	.767	7-56	63-2.3	46-0	46	31	0	21	218-7.8
2006-07	30-27	833-27.8	97-251	.386	54-167	.323	26-33	.788	12-89	101-3.4	49-2	63	45	2	20	274-9.1
2007-08	5-5	152-30.4	17-43	.395	12-31	.387	3-6	.500	5-15	20-4.0	11-1	12	7	0	5	49-9.8
Career	92-67	2292-24.9	268-716	.374	154-443	.348	77-105	.733	34-218	252-2.7	142-3	195	150	5	71	767-8.3

#### MANN'S CAA STATISTICS

Season	G-GS	Min-Avg	FG-A	Pct	3FG-A	Pct	FT-A	Pct	OR-DR	Reb-Avg	PF-FO	Α	то	Blk	St	Pts-Avg
2004-05	18-11	460-25.6	54-150	.360	21-77	.273	16-22	.727	7-36	43-2.4	25-0	47	33	2	13	145-8.1
2005-06	18-3	365-20.3	45-124	.363	34-81	.420	16-22	.727	4-29	33-1.8	26-0	26	18	0	8	140-7.8
2006-07	18-16	511-28.3	63-155	.406	40-110	.364	15-19	.789	5-49	54-3.0	27-1	37	28	1	13	181-10.1
2007-08	0-0	0-0.0	0-0	.000	0-0	.000	0-0	.000	0-0	0-0.0	0-0	0	0	0	0	0-0.0
Career	54-30	1315-24.4	161-429	.375	95-268	.354	47-63	.746	16-114	130-2.4	78-1	111	79	3	34	466-8.6

#### **SINGLE-GAME HIGHS**

#### POINTS

Season 14 at Wagner (11/20/07) Career 25 at UNC Wilmington (2/10/07) 25 vs. George Mason (2/12/05)

#### FIELD GOALS

5 at Wagner (11/20/07) Season Career 10 vs. George Mason (2/12/05)

#### FIELD GOAL ATTEMPTS

11 at Georgetown (11/10/07) Season 19 vs. George Mason (2/12/05) Career

#### **3-POINT FIELD GOALS**

4 at Richmond (11/28/07) Season 5, five times, most recently Career vs. James Madison (1/31/07)

#### **3-POINT FIELD GOAL ATTEMPTS**

Season 9 at Georgetown (11/10/07) 11 vs. UNC Wilmington (2/3/07) Career 11 vs. George Mason (2/12/05)

#### FREE THROWS

Season	1, three times, most recently
	at Richmond (11/28/07)
Career	4, six times, most recently
	vs. North Florida (12/8/06)

#### FREE THROW ATTEMPTS

Season	2, three times, most recently
	at Richmond (11/28/07)
Career	6 vs. Hampton (12/30/04)

#### BOUNDS 7 at Georgetown (11/10/07) ason 9 vs. North Florida (12/8/06) reer

SISTS 3 at Richmond (11/28/07) ason 3 at Wagner (11/20/07)

6 vs. Towson (1/26/05) reer

STEALS	
Season	2 vs. Houston Baptist (11/25/07)
	2 at Wagner (11/20/07)
Career	5 vs. Maine (11/18/05)
	5 vs. Longwood (12/1/04)

#### OCKED SHOTS

ason reer

1, five times, most recently vs. Northeastern (1/6/07)

#### NUTES ason

32 at N.C. State (11/15/07)



Z

17:30

SINGLE-GAME HIGHS
Points Season
Career None
FIELD GOALS Season
Career None
FIELD GOAL ATTEMPTS Season
Career 1 at Georgetown (11/10/07) 1 at James Madison (2/7/07)
3-POINT FIELD GOALS Season
Career None
<b>3-POINT FIELD GOAL ATTEMPTS</b> Season 1 at Georgetown (11/10/07)
Season 1 at Georgetown (11/10/07) Career 1 at Georgetown (11/10/07)
Free Throws Season
Career None
FREE THROW ATTEMPTS
Season Career 1 vs. Wagner (11/20/06)
REBOUNDS Season 1 at Georgetown (11/10/07)
Career 1 at Georgetown (11/10/07)
1 vs. Wagner (11/20/06)
Assists Season
Career None
STEALS
Season Career None
BLOCKED SHOTS
Season Career 1 vs. Wagner (11/20/06)
MINUTES
Season 1 at N.C. State (11/15/07) 1 at Georgetown (11/10/07)
Career 2 vs. Wagner (11/20/06)





- Played against No. 5 Georgetown (11/10/07) and pulled down a rebound
- Saw eight minutes of action in the Tribe's exhibition win over St. Andrews
- Finished with two points, two rebounds, an assist, a blocked shot and a steal against the Knights
- Played in five games as a junior in 2006-07
- Saw the first action of his W&M career against Wagner (11/20/06) and finished with a rebound and a blocked shot

AT VCU

| DEC. 5, 2007 | RICHMONG, VA. | 7:30 PM

- Joined the Tribe as a walk-on prior to the 2006-07 season
- A three-year letterwinner as a point and shooting guard at Phoebus
- A 2004 Basketball Zooms Scholar-Athlete Award winner
- Was the Phoebus team captain in 2003-04
- · Lived and grew up in Italy

			E	BARNE	ETT'S	2007	08 G	AME-	BY-GA	ME S	TAT	ISTI	cs				
	Date Op			FG-A	Pct	3FG-A	Pct	FT-A	Pct	O-D	Tot	PF	Α	то	<b>B</b> 0	S	Pts
None		Georgetown	1	0-1	.000	0-1	.000	0-0	.000	0-1	1	0	0	0		0	0
		N.C. State Wagner	1	0-0 0-0	.000. 000.	0-0 0-0	.000. .000.	0-0 0-0	.000 .000	0-0 0-0	0	0	0	0	0	0	0
		buston Baptist		0-0	.000	0-0	.000	DNP	.000	0-0	0	0	0	0	0	0	0
		Richmond						DNP									
		VCU															
None		North Florida															
	D20 VM D22 Mc	ontreat															
		Hampton															
	D31 Fa	irfield															
- 14/		elaware															
s. Wagner (11/20/06)		Old Dominion mes Madison															
		Georgia State															
	J16 No	ortheastern															
N.C. State (11/15/07)		wson															
eorgetown (11/10/07)		Drexel d Dominion															
		James Madiso	n														
s. Wagner (11/20/06)	F2 UN	VC Wilmington															
		ofstra															
		Northeastern UNCW															
		Towson															
		exel															
		George Masor	۱														
	M1 VC																
	Games	started															

#### **BARNETT'S CAREER STATISTICS**

Season	G-GS	Min-Avg	FG-A	Pct	3FG-A	Pct	FT-A	Pct	OR-DR	Reb-Avg	PF-FO	Α	то	Blk	St	Pts-Avg
2006-07	5-0	5-1.0	0-1	.000	0-0	.000	0-1	.000	0-1	1-0.2	1-0	0	2	1	0	0-0.0
2007-08	3-0	3-1.0	0-1	.000	0-1	.000	0-0	.000	0-1	1-0.3	0-0	0	0	0	0	0-0.0
Career	8-0	8-1.0	0-2	.000	0-1	.000	0-1	.000	0-2	2-0.3	1-0	0	2	1	0	0-0.0

BARNE	TT'S C/	AA STATIS	STICS													
Season	G-GS	Min-Avg	FG-A	Pct	3FG-A	Pct	FT-A	Pct	OR-DR	Reb-Avg	PF-FO	Α	то	Blk	St	Pts-Avg
2006-07	3-0	2-0.7	0-1	.000	0-0	.000	0-0	.000	0-0	0-0.0	0-0	0	2	0	0	0-0.0
2007-08	0-0	0-0.0	0-0	.000	0-0	.000	0-0	.000	0-0	0-0.0	0-0	0	0	0	0	0-0.0
Career	3-0	2-0.7	0-1	.000	0-0	.000	0-0	.000	0-0	0-0.0	0-0	0	2	0	0	0-0.0

# Sr. - G/F - 6-8 - 225 - Vilnius. Lithuania/The Miller School (Va.)



#### • Led W&M with 19 points including a 6-of-7 effort from the free throw line to go along with five assists against Houston Baptist (11/25/07)

- · Has scored in double figures in six straight games dating back to last season
- Dished out a career-high seven assists at Wagner (11/20/07)
- · Scored 16 points, all in the first half, to lead the Tribe in scoring against the No. 5 Hoyas (11/10/07)
- CAA All-Academic Second Team honoree last season

• His 40.4 percent (36-of-86) from 3-point range last season ranked eighth in W&M history

 Played a career-high 36 minutes in the CAA Tournament against Georgia State (3/2/07) and finished with 13 points to go along with five rebounds and career highs in steals (3) and blocked shots (2)

 Led the Tribe to a 60-47 win over Drexel with team-highs in 17 points and eight rebounds

Scored a season-high 22 points on 8-of-17 from the field at VCU (1/29/07)

· Equalled a career-high with five assists to go along with a team-high 17 points vs. Georgia State (1/27/07)

• Tallied a team-high 17 points on 7-of-11 shooting against George Mason (1/16/07)

• Had an all-around game at George Mason (1/3/07), equalling a season-high with eight rebounds and tying a then career-high with five assists

• In a win over UMBC (12/22/06), led W&M for the fourth time on the year with 19 points and tied a career-high with two blocked shots

• Posted back-to-back 20-point games vs. Cornell (12/2/06) and Jacksonville State (12/1/06) to earn W&M Tip-Off Classic All-Tournament team honors

• Played for Lithuania in the Global Games over the summer of 2006 and helped his squad

to a silver medal in the tournament

CAA All-Rookie selection in 2004-05

• Tallied a career-high 23 points, along with five assists, at UNCW (2/9/04)

		KISIE	LIUS	2007	-08 G	AME-	BY-G		STAT	ISTI	cs				
Date		FG-A	Pct		Pct	FT-A	Pct	O-D	Tot	PF	Ā	то	в	s	Pts
N10	<ul> <li>at Georgetown 34</li> </ul>	6-14	.429	1-7	.143	3-4	.750	1-1	2	3	3	2	0	1	16
N15	<ul> <li>at N.C. State 29</li> </ul>	5-15	.333	2-5	.400	0-2	.000	1-3	4	4	0	1	0	0	12
N20	<ul> <li>at Wagner 29</li> </ul>	2-7	.286	1-4	.250	5-6	.833	1-2	3	4	7	2 3	0	0	10
N25	<ul> <li>Houston Baptist 34</li> </ul>	5-13	.385	3-9	.333	6-7	.587	0-4	4	2	5	3	0	0	19
N28	<ul> <li>at Richmond 16</li> </ul>	2-7	.286	0-1	.000	0-0	.000	0-4	4	4	2	4	0	0	4
D5	at VCU														
D7	at North Florida														
D20	VMI														
D22	Montreat														
D29	at Hampton														
D31 J2	Fairfield Delaware														
J2 J5	at Old Dominion														
J9	James Madison														
J12	at Georgia State														
J16	Northeastern														
J19	Towson														
J23	at Drexel														
J26	Old Dominion														
J30	at James Madison														
F2	UNC Wilmington														
F6	Hofstra														
F9	at Northeastern														
F13	at UNCW														
F16	at Towson														
F20	Drexel														
F27	at George Mason														
M1	VCU														

#### KISIELIUS' CAREER STATISTICS

Season	G-GS	Min-Avg	FG-A	Pct	3FG-A	Pct	FT-A	Pct	OR-DR	Reb-Avg	PF-FO	Α	то	Blk	St	Pts-Avg
2004-05	28-20	710-25.4	78-203	.384	19-63	.302	69-90	.767	22-65	87-3.1	55-3	53	60	4	14	244-8.7
2005-06	28-25	634-22.6	68-198	.343	12-60	.200	51-68	.750	30-67	97-3.5	53-2	41	64	1	14	199-7.1
2006-07	29-28	846-29.2	112-241	.465	36-89	.404	68-93	.731	36-73	111-3.8	66-1	67	69	13	18	328-11.3
2007-08	5-5	142-28.4	20-56	.357	7-26	.269	14-19	.737	3-14	17-3.4	17-0	17	12	0	1	61-12.2
Career	90-78	2332-25.9	272-684	.398	74-238	.311	202-270	.748	91-221	312-3.5	191-6	175	203	18	46	832-9.2

#### **KISIELIUS' CAA STATISTICS**

Season	G-GS	Min-Avg	FG-A	Pct	3FG-A	Pct	FT-A	Pct	OR-DR	Reb-Avg	PF-FO	Α	то	Blk	St	Pts-Avg
2004-05	18-14	504-28.0	57-145	.393	13-36	.361	54-69	.783	17-46	63-3.5	35-1	36	39	4	4	181-10.1
2005-06	18-15	390-21.7	40-125	.320	6-36	.167	31-40	.775	18-27	45-2.5	37-2	25	38	1	9	117-6.5
2006-07	17-17	476-28.0	60-152	.395	20-56	.357	27-37	.730	19-46	65-3.8	45-1	44	35	4	5	167-9.8
2007-08	0-0	0-0.0	0-0	.000	0-0	.000	0-0	.000	0-0	0-0.0	0-0	0	0	0	0	0-0.0
Career	53-46	1372-25.9	157-422	.372	39-128	.305	112-146	.767	54-119	173-3.3	117-4	105	112	9	18	465-8.8

#### **SINGLE-GAME HIGHS**

#### POINTS

Season 19 vs. Houston Baptist (11/25/07) Career 23 at UNC Wilmington (2/9/05)

FIELD GOALS	
Season	6 at Georgetown (11/10/07)
Career	8 at VCU (1/29/07)
	8 vs. Wagner (11/20/06)

#### FIELD GOAL ATTEMPTS

Season 15 at N.C. State (11/15/07) 15 at N.C. State (11/15/07) Career 15 at UNC Wilmington (2/9/05)

#### 3-POINT FIELD GOALS

Season 3 vs. Houston Baptist (11/25/07) Career 3, seven times, most recently vs. Houston Baptist (11/25/07)

#### **3-POINT FIELD GOAL ATTEMPTS**

Season 9 vs. Houston Baptist (11/25/07) Career 9 vs. Houston Baptist (11/25/07)

#### **FREE THROWS**

Season 6 vs. Houston Baptist (11/25/07) Career 9 vs. Jacksonville State (12/1/06)

#### FREE THROW ATTEMPTS

Season 7 vs. Houston Baptist (11/25/07) 12 vs. Hampton (12/28/06) Career 12 vs. Jacksonville State (12/1/06)

<b>Rевоимо</b> s Season	4, three time, most recently at Richmond (11/28/07)
Career	9 at UMBC (12/17/05)
Assists Season Career	7 at Wagner (11/20/07) 7 at Wagner (11/20/07)
<b>S</b> TEALS Season Career	1 at Georgetown (11/10/07) 3 vs. Georgia State (3/2/07)

3 vs. Georgia State (3/2/07) 3 vs. Wagner (11/20/06)

#### **BLOCKED SHOTS** Season

2. five times, most recently vs. Georgia State (3/2/07)

#### MINUTES

Career

Season 34 vs. Houston Baptist (11/25/07) 34 at Georgetown (11/10/07) 36 vs. Georgia State (3/2/07) Career



Þ

17:30

AT VCU | DEC. 5, 2007 | RICHMONG, VA.

#### **SINGLE-GAME HIGHS**

#### POINTS

 Season
 7 at Wagner (11/20/07)

 7 at N.C. State (11/15/07)

 Career
 17 at James Madison (2/7/07)

 FIELD GOALS

 Season
 3 at N.C. State (11/15/07)

 Career
 7 at James Madison (2/7/07)

 FIELD GOAL ATTEMPTS

 Season
 9 at N.C. State (11/15/07)

 Career
 10 at James Madison (2/7/07)

#### 3-POINT FIELD GOALS

Season	2 at Wagner (11/20/07)
Career	2 at Wagner (11/20/07)
	2 vs. Georgia State (1/27/07)

#### **3-POINT FIELD GOAL ATTEMPTS**

Season	3 at Wagner (11/20/07)
Career	3 at Wagner (11/20/07)

#### FREE THROWS

Season	1, three times, most recent:
	at Wagner (11/20/07)
Career	8 vs. James Madison (1/28/06)

#### FREE THROW ATTEMPTS

Season	3 at Wagner (11/20/07)
	3 at Georgetown (11/10/07)
Career	11 vs. James Madison (1/28/06)

#### REBOUNDS

Season	5 at Richmond (11/28/07)
Career	8 vs. Richmond (12/31/06)

#### Assists

Career

Season Career	2 vs. Houston Baptist (11/25/07) 2 at Georgetown (11/10/07) 4, three times, most recently at Georgia State (1/8/07)
<b>S</b> TEALS Season Career	2 at Wagner (11/20/07) 2, five times, most recently at Wagner (11/20/07)
BLOCKED Season Career	Sнотs 1 vs. Houston Baptist (11/25/07) 2, four times, most recently vs. Drexel (2/14/07)
MINUTES Season	26 at Richmond (11/28/07)

30 vs. Cornel



### Jr. - F - 6-9 - 235 - Houton, Texas/Westbury Christian

- Pulled down a season-high five rebounds at Richmond (1128/07)
- · Leads W&M in charges taken with six
- Posted back-to-back games of seven points and four rebounds against N.C. State (11/15/07) and Wagner (11/20/07)
- · Connected on 2-of-3 from 3-point range at Wagner
- Saw 16 minutes of action in the exhibition against St. Andrews, finishing with two points, a rebound and a steal

• Turned in an impressive all-around effort with four points, seven rebounds and two blocks, but provided solid post defense against Drexel (2/14/07)

• Had a career-high at James Madison (2/7/07) with 17 points on 7-of-10 shooting, including a pair of dunks in the closing minutes

• Scored 12 points while connecting on two 3-point field goals against Georgia State (1/27/07)

• Connected on 3-pointer for the second straight game at Georgia State (1/8/07) finishing with five points and team-highs in rebounds (7) and assists (4)

Tallied nine points, including his first career 3-point field goal vs. Northeastern (1/6/07)
Led the Tribe with a career-high eight rebounds in the College's victory over Richmond

DEC.

61

, 2007

| RICHMONG, VA. | 7:30 PM

(12/31/06)

• Tallied his fourth career double-digit performance with 10 points against North Florida to go along with a career-high two blocked shots

- Led the Tribe with six rebounds and four assists against Jacksonville State (12/1/06), both totals were career highs
- Started the Tribe's exhibition opening victory over Barton College, scoring seven points and pulling down two rebounds

• Had a career high 16 points on a perfect 4-of-4 from the field and 8-of-11 from the free throw line in an 86-68 victory over James Madison (1/28/06)

• Helped Westbury Christian win three Texas Private School state championships

(11/20/07)																	L.
(12/31/06)			STEI	N'S 2	2007-0	8 GA	ME-B	Y-GAI	ME ST	ATIS	TIC	5					
	N10	• at Georgetown 25	<b>FG-A</b> 1-4	Pct .250	3FG-A 0-0	Pct .000	<b>FT-A</b> 1-3	Pct .333	<b>О-D</b> 0-1	Tot 1	<b>PF</b> 4	<b>A</b> 2	<b>TO</b> 2	<b>B</b> 0	<b>S</b> 0	Pts 3	
: (11/25/07)	N15 N20	at N.C. State 22     at Wagner 23	3-9 2-5	.333 .400	0-1 2-3	.000 .667	1-2 1-3	.500 .333	2-2 3-1	4 4	5 0	1 1	2 3	0 0	1 2	7 7	
(11/10/07)	N25 N28	Houston Baptist 22     at Richmond 26	2-5 1-4	.400 .250	0-2 0-0	.000 .000	0-0 0-0	.000 .000	0-2 1-4	2 5	1 2	2 0	1 1	1 0	1 1	4 2	
ost recently	D5	at VCU	1.4	.200	0.0	.000	0.0	.000	1.4	0	2	0		0		2	
ate (1/8/07)	D7 D20	at North Florida VMI															
	D22 D29	Montreat at Hampton															
(11/20/07)	D31	Fairfield															
ost recently	J2 J5	Delaware at Old Dominion															
(11/20/07)	J9 J12	James Madison at Georgia State															
	J16 J19	Northeastern Towson															
(44/05/07)	J23	at Drexel															
: (11/25/07) ost recently	J26 J30	Old Dominion at James Madison															
el (2/14/07)	F2 F6	UNC Wilmington Hofstra															
	F9	at Northeastern															
	F13 F16	at UNCW at Towson															
(11/28/07)	F20 F27	Drexel at George Mason															
ell (12/2/06)	M1	VCU nes started															
	- Gan	ica aldi leu															

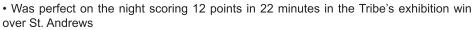
#### **STEIN'S CAREER STATISTICS**

STEIN'S CAA STATISTICS

Season	G-GS	Min-Avg	FG-A	Pct	3FG-A	Pct	FT-A	Pct	OR-DR	Reb-Avg	PF-FO	Α	то	Blk	St	Pts-Avg
2005-06	25-3	371-14.8	41-71	.577	0-6	.000	19-32	.594	19-30	49-2.0	44-1	18	33	4	9	101-4.0
2006-07	30-26	634-21.1	68-119	.571	9-26	.346	26-45	.578	29-68	97-3.2	83-2	35	49	15	11	171-5.7
2007-08	5-5	118-23.6	9-27	.333	2-6	.333	3-8	.375	6-10	16-3.2	12-1	6	9	1	5	23-4.6
Career	60-34	1113-18.6	119-217	.548	11-38	.289	48-85	.565	54-108	162-2.7	135-4	57	89	20	25	295-4.9

JI EIIN J	CAA 3															
Season	G-GS	Min-Avg	FG-A	Pct	3FG-A	Pct	FT-A	Pct	OR-DR	Reb-Avg	PF-FO	Α	то	Blk	St	Pts-Avg
2005-06	17-1	270-15.9	28-51	.549	0-5	.000	18-30	.600	16-19	35-2.1	31-1	13	24	4	6	74-4.4
2006-07	18-17	394-21.9	47-86	.547	8-21	.381	12-19	.632	14-42	56-3.1	50-2	24	28	8	8	109-6.1
2007-08	0-0	0-0.0	0-0	.000	0-0	.000	0-0	.000	0-0	0-0.0	0-0	0	0	0	0	0-0.0
Career	35-18	664-19.0	75-137	.547	8-26	.308	30-49	.612	30-61	91-2.6	81-3	37	52	12	14	183-5.2

# Sr. - F - 6-7 - 210 - Naperville, III./Neugua Valley



• Connected on 4-of-4 from the field, 2-of-2 from 3-point range and 2-of-2 from the charity strip, while adding four rebounds

CAA All-Academic Second Team honoree in 2006-07

Z

17:30

AT VCU | DEC. 5, 2007 | RICHMONG, VA.

• A key reserve for the Tribe averaging 13.2 minutes and 3.5 points per game off the bench, shooting 32.8 percent from 3-point range

• Had a pair of backdoor lay ups for four points to go along with three rebounds, two assists and a steal against Drexel (2/14/07)

• Pulled down a career-high five rebounds at UNCW (2/10/07)

• Played 19 minutes at Georgia State (1/8/07) and scored five straight points to answer a Panther run, including an NBA 3-pointer as the shot clock expired

• Gave W&M its first lead at George Mason (1/3/07) with a 3-pointer from the right wing midway through the first half

• Connected on a pair of 3-pointers during a two-minute span late in the first half to give the Tribe a halftime lead against Hampton (12/28/06)

• In his second career start vs. Towson (12/5/06), scored a career-high 10 points, while connecting on 3-of-6 from 3-point range

• Started his first career game against Jacksonville State (12/1/06) and finished with two points, two rebounds and an assist

• Notched then-career highs in minutes (18), points (9) and 3-point field goals made (3) against Navy (11/28/06)

• Knocked down his lone 3-point field goal on the season on his way to scoring a then career-high five points at Old Dominion (2/9/06)

Date	Орр	Min	FG-A	Pct	'S 200 3FG-A	Pct	FT-A	Pct	0-D	Tot	PF	A	то	в	s	Pts
N10	at Georgetown	14	1-4	.250	1-4	.250	0-0	.000	0-0	0	1	1	0	0	Ō	3
V15	at N.C. State	15	1-4	.250	0-1	.000	0-0	.000	0-3	3	0	0	1	0	1	2
V20	at Wagner	14	1-3	.333	0-1	.000	0-0	.000	0-0	0	2	2	1	0	0	2
V25	Houston Baptist	11	0-2	.000	0-2	.000	0-0	.000	0-3	3	1	0	1	0	0	0
V28	at Richmond	10	0-1	.000	0-1	.000	0-0	.000	0-1	1	0	0	0	0	0	0
D5	at VCU															
D7	at North Florida															
D20	VMI															
D22	Montreat															
D29	at Hampton															
D31	Fairfield															
J2	Delaware															
J5	at Old Dominion															
19	James Madison															
J12	at Georgia State															
J16	Northeastern															
J19	Towson															
J23	at Drexel															
J26	Old Dominion															
130	at James Madiso															
-2 -6	UNC Wilmington Hofstra															
-0 -9	at Northeastern															
-9 -13	at UNCW															
-13	at Towson															
- 16	Drexel															
-20	at George Masor															
-∠/ M1	VCU															
	nes started															

#### CARRABINE'S CAREER STATISTICS

SAIMA		CANEEN.	, , , , , , , , , , , , , , , , , , , ,													
Season	G-GS	Min-Avg	FG-A	Pct	3FG-A	Pct	FT-A	Pct	OR-DR	Reb-Avg	PF-FO	Α	то	Blk	St	Pts-Avg_
2004-05	15-0	75-5.0	6-16	.375	2-10	.200	1-2	.500	2-4	6-0.4	5-0	3	1	0	3	15-1.0
2005-06	8-0	30-3.8	3-11	.273	1-6	.167	2-3	.667	0-4	4-0.5	0-0	0	2	0	0	9-1.1
2006-07	30-2	396-13.2	36-94	.383	22-67	.328	12-23	.522	9-42	51-1.7	14-0	13	11	1	6	106-3.5
2007-08	5-0	64-12.8	3-14	.214	1-9	.111	0-0	.000	0-7	7-1.4	1-0	3	3	0	1	7-1.4
Career	58-2	575-9.9	48-135	.356	26-92	.283	15-28	.536	11-57	68-1.2	19-0	19	17	1	10	137-2.4

#### CARRABINE'S CAA STATISTICS

Season	G-GS	Min-Avg	FG-A	Pct	3FG-A	Pct	FT-A	Pct	OR-DR	Reb-Avg	PF-FO	Α	то	Blk	St	Pts-Avg
2004-05	9-0	52-5.8	4-9	.444	1-5	.200	1-2	.500	2-4	6-0.7	4-0	0	1	0	1	10-1.1
2005-06	7-0	23-3.3	3-8	.375	1-5	.200	2-3	.667	0-1	1-0.1	0-0	0	0	0	0	9-1.3
2006-07	18-1	261-14.5	21-59	.356	12-40	.300	9-18	.500	6-29	35-1.9	9-0	11	7	1	5	63-3.5
2007-08	0-0	0-0.0	0-0	.000	0-0	.000	0-0	.000	0-0	0-0.0	0-0	0	0	0	0	0-0.0
Career	34-1	336-9.9	28-76	.368	14-50	.280	13-23	.565	8-34	42-1.2	13-0	11	8	1	6	82-2.4

#### **SINGLE-GAME HIGHS**

	POINTS	
	Season 3 at Georgetown (11/10/07)	
1	Career 10 vs. Towson (12/5/06)	
/	Field Goals	
	Season1 at Georgetown (11/10/07)Career3 vs. Towson (12/5/06)	
	3 at Navy (11/28/06)	
,	5 at Navy (11/20/00)	
	FIELD GOAL ATTEMPTS	
5	Season 4 at N.C. State (11/15/07)	
	4 at Georgetown (11/10/07)	
	Career 7 at Old Dominion (1/24/07)	
I	7 at Navy (11/28/06)	
J	3-POINT FIELD GOALS	
	Season 1 at Georgetown (11/10/07)	
;	Career 3 vs. Towson (12/5/06) 3 at Navy (11/28/06)	
	5 at Navy (11/20/00)	
;	3-POINT FIELD GOAL ATTEMPTS	
	Season 4 at Georgetown (11/10/07)	
)	Career 7 at Navy (11/28/06)	
)		
	Season Career 3 vs. Old Dominion (2/24/07)	
۱	Career 3 vs. Old Dominion (2/24/07)	
	FREE THROW ATTEMPTS	
	Season	
	Career 4 vs. Old Dominion (2/24/07)	
	_	
	REBOUNDS	
	Season 3 vs. Houston Baptist (11/25/07)	
	Season 3 vs. Houston Baptist (11/25/07) 3 at N.C. State (11/15/07)	
	Season 3 vs. Houston Baptist (11/25/07)	
	Season 3 vs. Houston Baptist (11/25/07) 3 at N.C. State (11/15/07)	
	Season         3 vs. Houston Baptist (11/25/07)         3 at N.C. State (11/15/07)           Career         5 at UNCW (2/10/07)           Assists	
	Season3 vs. Houston Baptist (11/25/07) 3 at N.C. State (11/15/07)Career5 at UNCW (2/10/07)AssistsSeasonSeason2 at Wagner (11/20/07)Career2, four times, most recently	
	Season         3 vs. Houston Baptist (11/25/07) 3 at N.C. State (11/15/07)           Career         5 at UNCW (2/10/07)           Assists         2 at Wagner (11/20/07)	
	Season 3 vs. Houston Baptist (11/25/07) 3 at N.C. State (11/15/07) Career 5 at UNCW (2/10/07) Assists Season 2 at Wagner (11/20/07) Career 2, four times, most recently at Wagner (11/20/07)	
	Season 3 vs. Houston Baptist (11/25/07) 3 at N.C. State (11/15/07) Career 5 at UNCW (2/10/07) Assists Season 2 at Wagner (11/20/07) Career 2, four times, most recently at Wagner (11/20/07) STEALS	
	Season3 vs. Houston Baptist (11/25/07) 3 at N.C. State (11/15/07) CareerCareer5 at UNCW (2/10/07)Assists Season2 at Wagner (11/20/07) CareerCareer2, four times, most recently at Wagner (11/20/07)Steals Season1 at N.C. State (11/15/07)	
	Season       3 vs. Houston Baptist (11/25/07) 3 at N.C. State (11/15/07)         Career       5 at UNCW (2/10/07)         Assists       Season         Season       2 at Wagner (11/20/07)         Career       2, four times, most recently at Wagner (11/20/07)         Steason       1 at N.C. State (11/15/07)         Career       1, 10 times, most recently	
	Season3 vs. Houston Baptist (11/25/07) 3 at N.C. State (11/15/07) CareerCareer5 at UNCW (2/10/07)Assists Season2 at Wagner (11/20/07) CareerCareer2, four times, most recently at Wagner (11/20/07)Steals Season1 at N.C. State (11/15/07)	
	Season       3 vs. Houston Baptist (11/25/07) 3 at N.C. State (11/15/07)         Career       5 at UNCW (2/10/07)         Assists       Season         Season       2 at Wagner (11/20/07)         Career       2, four times, most recently at Wagner (11/20/07)         Steason       1 at N.C. State (11/15/07)         Career       1, 10 times, most recently	
	Season3 vs. Houston Baptist (11/25/07) 3 at N.C. State (11/15/07) CareerCareer5 at UNCW (2/10/07)Assists Season2 at Wagner (11/20/07) CareerSteason Career2 at Wagner (11/20/07)Steason Career1 at N.C. State (11/15/07) CareerCareer1 at N.C. State (11/15/07) CareerCareer1 at N.C. State (11/15/07) at N.C. State (11/15/07)	
	Season 3 vs. Houston Baptist (11/25/07) 3 at N.C. State (11/15/07) Career 5 at UNCW (2/10/07) Assists Season 2 at Wagner (11/20/07) Career 2, four times, most recently at Wagner (11/20/07) STEALS Season 1 at N.C. State (11/15/07) Career 1, 10 times, most recently at N.C. State (11/15/07) BLOCKED SHOTS	
	Season3 vs. Houston Baptist (11/25/07) 3 at N.C. State (11/15/07)Career5 at UNCW (2/10/07)AssistsSeason 2, four times, most recently at Wagner (11/20/07)Steason1 at N.C. State (11/15/07) CareerCareer1, 10 times, most recently at N.C. State (11/15/07)BLOCKED SHOTS Season Career1 vs. Northeastern (1/6/07)	
	Season 3 vs. Houston Baptist (11/25/07) 3 at N.C. State (11/15/07) Career 5 at UNCW (2/10/07) Assists Season 2 at Wagner (11/20/07) Career 2, four times, most recently at Wagner (11/20/07) STEALS Season 1 at N.C. State (11/15/07) Career 1, 10 times, most recently at N.C. State (11/15/07) BLOCKED SHOTS Season Career 1 vs. Northeastern (1/6/07) MINUTES	
	Season 3 vs. Houston Baptist (11/25/07) 3 at N.C. State (11/15/07) Career 5 at UNCW (2/10/07) Assists Season 2 at Wagner (11/20/07) Career 2, four times, most recently at Wagner (11/20/07) STEALS Season 1 at N.C. State (11/15/07) Career 1, 10 times, most recently at N.C. State (11/15/07) BLOCKED SHOTS Season Career 1 vs. Northeastern (1/6/07) MINUTES Season 15 at N.C. State (11/15/07)	
	Season 3 vs. Houston Baptist (11/25/07) 3 at N.C. State (11/15/07) Career 5 at UNCW (2/10/07) Assists Season 2 at Wagner (11/20/07) Career 2, four times, most recently at Wagner (11/20/07) STEALS Season 1 at N.C. State (11/15/07) Career 1, 10 times, most recently at N.C. State (11/15/07) BLOCKED SHOTS Season Career 1 vs. Northeastern (1/6/07) MINUTES	
	Season 3 vs. Houston Baptist (11/25/07) 3 at N.C. State (11/15/07) Career 5 at UNCW (2/10/07) Assists Season 2 at Wagner (11/20/07) Career 2, four times, most recently at Wagner (11/20/07) STEALS Season 1 at N.C. State (11/15/07) Career 1, 10 times, most recently at N.C. State (11/15/07) BLOCKED SHOTS Season Career 1 vs. Northeastern (1/6/07) MINUTES Season 15 at N.C. State (11/15/07)	

#### SINGLE-GAME HIGHS

18 at Wagner (11/20/07)

18 at Wagner (11/20/07)

#### **Р**оімтs Season

Career

FIELD GOALS	
Season	6 at Wagner (11/20/07)
Career	6 at Wagner (11/20/07)

#### FIELD GOAL ATTEMPTS

 Season
 8 at Wagner (11/20/07)

 Career
 10 vs. Wagner (11/20/06)

#### 3-POINT FIELD GOALS

Season	4 at Wagner (11/20/07)
Career	4 at Wagner (11/20/07)

#### 3-POINT FIELD GOAL ATTEMPT

eason	5 at Wagner (11/20/07)
areer	5 at Wagner (11/20/07)
	5 vs. Wagner (11/20/06)

#### FREE THROWS

Se

Са

 Season
 2 at Wagner (11/20/07)

 Career
 2 at Wagner (11/20/07)

 2 at Delaware (1/13/07)
 2 at Delaware (1/13/07)

#### FREE THROW ATTEMPTS

Season	2 at Wagner (11/20/07)
Career	6 vs. Jacksonville State (12/1/06)

#### REBOUNDS

Season Career	4 vs. Houston Baptist (11/25/07) 4 at Wagner (11/20/07) 4, three times, most recently vs. Houston Baptist (11/25/07)
Assists Season Career	2 vs. Houston Baptist (11/25/07) 3 at Drexel (2/21/07)
<b>S</b> TEALS Season Career	1 at Wagner (11/20/07) 1 at Georgetown (11/10/07) 2 at VCU (1/29/07)
<b>В</b> LOCKED Season Career	Sнотs 1 at N.C. State (11/15/07) 1, four times, most recently at N.C. State (11/15/07)
<b>М</b> імитеs Season Career	21 at Wagner (11/20/07) 21 at Wagner (11/20/07)





• Had a career game against Wagner (11/20/07) with 18 points on 6-of-8 shooting from the floor to go along with four rebounds in 21 minutes of play

- Connected on 4-of-5 from 3-point range against Wagner
- Played 21 minutes and scored 13 points while pulling down four rebounds, including three offensive boards, in the Tribe's exhibition victory over St. Andrews
- Tallied five points, including a 3-pointer, to go along with a career and team-high three assists at Drexel (2/21/07)
- Came off the bench and scored four points with a blocked shot at Fairfield (2/17/07)
- $\cdot$  Led the W&M bench in scoring with seven points on 3-of-4 shooting from the field to go along with a career-high two steals at VCU (1/29/07)
- Slammed a highlight reel two-handed dunk after driving the left baseline in the first half at Georgia State (1/8/07)
- Made first career start against Cornell (12/2/06)
- Scored his first collegiate points against Wagner (11/20/06) with 12 on 5-of-10 from the field
- · Pulled down three rebounds, all offensive, against the Seahawks
- Played 12 minutes and finished with two points, three rebounds and a block against Barton College

**VCU** 

DEC.

3

2007 | RICHMONG, VA. | 7:30 PM

- Named to the Washington Post First-Team All-Metro squad as a senior
- A First-Team D.C. Examined and WCAC All-Conference selection
- Named the Virginia Independent Schools State Player of the Year in 2006
- Averaged 19.3 points, 8.6 rebounds, 2.0 assists and 2.0 blocks per game as a senior at Paul VI Catholic
- First W&M player from PVI since David Cully, who graduated from W&M in 1996 as the College's all-time blocked shots leader (248)

most recently																		
otist (11/25/07)				SUMN	IER'S	2007	-08 G	AME-I	BY-GA	ME S	ΤΑΤΙ	STIC	S					
otist (11/25/07) rexel (2/21/07)	Date N10 N15 N20 N25	<b>Opp</b> at Georgetown at N.C. State at Wagner Houston Baptist	Min 11 9 21	FG-A 1-1 1-1 6-8 2-5	Pct 1.000 1.000 .750 .400	<b>3FG-A</b> 0-0 1-1 4-5 0-2		<b>FT-A</b> 0-0 0-0		O-D 1-0 0-0 2-2 1-3	<b>Tot</b> 1 0 4 4	<b>PF</b> 0 1 0 0	<b>A</b> 0 1 1 2	<b>TO</b> 0 1 3	<b>B</b> 0 1 0	<b>S</b> 1 0 1 0	<b>Pts</b> 2 3 18 4	
· · · ·	N28 D5 D7 D20	at Richmond at VCU at North Florida	8	1-3	.333	0-1	.000	0-0	.000	0-0	0	0	0	1	0	Ö	2	
ner (11/20/07)	D22	Montreat																
own (11/10/07)	D29	at Hampton																
VCU (1/29/07)	D31 J2 J5 J9 J12	Fairfield Delaware at Old Dominion James Madison at Georgia State																
ate (11/15/07)	J16	Northeastern																
most recently	J19 J23	Towson at Drexel																
ate (11/15/07)	J23 J26	Old Dominion																
, , , ,	J30 F2 F6	at James Madiso UNC Wilmingtor Hofstra																
ner (11/20/07)	F9 F13	at Northeastern at UNCW																
ner (11/20/07)	F16 F20 F27 M1	at Towson Drexel at George Maso VCU nes started	n															

SUMNE	R'S CA	REER STA	TISTICS													
Season	G-GS	Min-Avg	FG-A	Pct	3FG-A	Pct	FT-A	Pct	OR-DR	Reb-Avg	PF-FO	Α	то	Blk	St	Pts-Avg
2006-07	21-1	154-7.3	20-54	.370	3-17	.176	4-17	.235	12-7	19-0.9	4-0	6	14	3	6	47-2.2
2007-08	5-0	63-12.6	11-18	.611	5-9	.556	2-2	1.000	4-5	9-1.8	1-0	4	5	1	2	29-5.8
Career	26-1	217-8.3	31-72	.431	8-26	.308	6-19	.316	16-12	28-1.1	5-0	10	19	4	8	76-2.9

SUMNE	SUMNER'S CAA STATISTICS															
Season	G-GS	Min-Avg	FG-A	Pct	3FG-A	Pct	FT-A	Pct	OR-DR	Reb-Avg	PF-FO	Α	то	Blk	St	Pts-Avg
2006-07	12-0	67-5.6	9-19	.474	1-5	.200	4-10	.400	4-5	9-0.8	2-0	4	9	0	4	23-1.9
2007-08	0-0	0-0.0	0-0	.000	0-0	.000	0-0	.000	0-0	0-0.0	0-0	0	0	0	0	0-0.0
Career	12-0	67-5.6	9-19	.474	1-5	.200	4-10	.400	4-5	9-0.8	2-0	4	9	0	4	23-1.9



# Jr. - F - 6-9 - 235 - Stafford, Va./North Stafford



POINTS

FIELD GOALS

Season

Career

Season

Career

Season

Career

Career

Career

**FREE THROWS** 

FREE THROW ATTEMPTS

FIELD GOAL ATTEMPTS

3-POINT FIELD GOALS

**3-POINT FIELD GOAL ATTEMPTS** 

**SINGLE-GAME HIGHS** 

Season 12 vs. Houston Baptist (11/25/07)

Career 12 vs. Houston Baptist (11/25/07)

Season 5 vs. Houston Baptist (11/25/07)

Career 5 vs. Houston Baptist (11/25/07)

Season 2 vs. Houston Baptist (11/25/07)

Season 2 vs. Houston Baptist (11/25/07) 2 at N.C. State (11/15/07)

11 at Wagner (11/20/07)

11 at Wagner (11/20/07)

2 at Richmond (11/28/07)

2 at Richmond (11/28/07)

3 at Richmond (11/28/07)

3, four times, most recently

3 at Wagner (11/20/07)

at Richmond (11/28/07)

2 at N.C. State (11/15/07)

at N.C. State (11/15/07)

2, 11 times, most recently

at N.C. State (11/15/07)

33 at Wagner (11/20/07)

2, five times, most recently

2 vs. Maine (11/18/05)

#### • Tallied his second straight game with double-digit points, scoring 10 points on 4-of-5 shooting to go along with a career-high two 3-pointers at Richmond (11/28/07)

 Narrowly missed a double-double with 12 points and nine rebounds against Houston Baptist (11/25/07)

- His point and rebounding totals were career highs, while he shot 5-of-8 from the floor
- Blocked a career-high two shots at Wagner (11/20/07)
- Pulled down five rebounds while dishing out two assists at N.C. State (11/15/07)
- Pulled down six rebounds in a start against No. 5 Georgetown (11/10/07)

• Equalled his career high with eight points against Georgia State (1/27/07), including a thunderous baseline dunk

· Played a career-high 26 minutes and pulled down four rebounds at Old Dominion (1/24/07)

- Had a career-high two blocked shots vs. Cornell (12/2/06)
- Started his first game of the season and second of his career at Navy (11/28/06)

• Turned in an all-around solid performance against Wagner (11/20/06) with seven points, five rebounds and a career-high three assists in 15 minutes off the bench

- · Came off the bench in Tribe's exhibition win over Barton College, finishing with three
- points, three rebounds and two assists in 14 minutes of action • Earned his first career start against Hofstra (2/20/06)

• In his first career game against Maine (11/18/05), knocked down a pair of 3-point field goals on his way to six points, four rebounds and two assists in 15 minutes

 Tallied a season-high eight points on 3-of-5 from the field to go along with a career-best seven rebounds against Delaware (2/15/06)

· Led the team in rebounding on three occasions, including back-to-back games with seven boards against Delaware (2/15/06) and four vs. Hofstra (2/20/06)

· Set North Stafford High School's career scoring record with 1,464 points

50			DARN	ELL'S	2007-	-08 G	AME-BY-G	AME S	БТАТ	ISTI	cs				-	REBOUNDS Season 9 vs. Houston Baptist (11/25/07) Career 9 vs. Houston Baptist (11/25/07)
Ň	Date N10	• at Georgetown 29		Pct .333	3FG-A 0-0	Pct .000	FT-A Pct 0-0 .000	<b>О-D</b> 1-5	Tot 6	<b>PF</b> 2	<b>A</b> 1	<b>TO</b> 1	<b>B</b> 0	<b>S</b> 0	Pts 2	· · · · · ·
	N15 N20	at N.C. State 32     at Wagner 33		.375 .364	0-2 0-3	.000 .000	2-2 1.000 0-0 .000	3-2 2-1	5	2 5	2 2	0 2	1 0	0 0	8 8	Assists
3	N25 N28	Houston Baptist 33     at Richmond 29	5-8	.625 .800	0-1 2-3	.000	2-2 1.000 0-0 .000	4-5 0-3	3 9 3	3 0	2	1	0	0 0	12 10	Season 2 vs. Houston Baptist (11/25/07) 2 at N.C. State (11/15/07)
	D5	at VCU	4-5	.000	2-3	.007	0-0 .000	0-3	5	0	'		'	0	10	Career 3, four times, most recently
_	D7 D20	at North Florida VMI														vs. Cornell (12/2/06)
3	D22 D29	Montreat at Hampton														STEALS
	D31 J2	Fairfield Delaware														Season
	J5 J9	at Old Dominion James Madison														Career 1, seven times, most recently
	J12 J16	at Georgia State Northeastern														at Drexel (2/21/07)
	J19	Towson														BLOCKED SHOTS
	J23 J26	at Drexel Old Dominion														Season 2 at Wagner (11/20/07)
	J30 F2	at James Madison UNC Wilmington														Career 2 at Wagner (11/20/07) 2 vs. Cornell (12/2/06)
	F6 F9	Hofstra at Northeastern														2 v3. 00mcii (12/2/00)
	F13 F16	at UNCW at Towson														MINUTES
	F20	Drexel														Season 33 vs. Houston Baptist (11/25/07)
	F27 M1	at George Mason VCU														33 at Wagner (11/20/07) Career 33 vs. Houston Baptist (11/25/07)
1	<ul> <li>Gan</li> </ul>	nes started														33 at Wagner (11/20/07)

#### DARNELL'S CAREER STATISTICS

Season	G-GS	Min-Avg	FG-A	Pct	3FG-A	Pct	FT-A	Pct	OR-DR	Reb-Avg	PF-FO	Α	то	Blk	St	Pts-Avg
2005-06	21-1	237-11.3	23-60	.383	4-18	.222	5-8	.625	14-32	46-2.2	5-0	13	13	3	3	55-2.6
2006-07	28-2	292-10.4	20-52	.385	4-14	.286	8-18	.444	12-37	49-1.8	31-0	18	20	5	4	52-1.9
2007-08	5-5	158-31.6	17-35	.486	2-9	.222	4-4	1.000	10-16	26-5.2	12-1	8	5	4	0	40-8.0
Career	54-8	685-12.7	60-147	.408	10-41	.244	17-30	.567	36-85	121-2.2	46-1	39	37	12	7	147-2.7

#### DARNELL'S CAA STATISTICS

Season	G-GS	Min-Avg	FG-A	Pct	3FG-A	Pct	FT-A	Pct	OR-DR	Reb-Avg	PF-FO	Α	то	Blk	St	Pts-Avg
2005-06	15-1	174-11.6	16-47	.340	2-13	.154	5-8	.625	12-23	35-2.3	3-0	9	10	3	3	39-2.6
2006-07	16-0	167-10.4	11-30	.367	2-10	.200	7-14	.500	7-21	28-1.8	17-0	8	6	3	2	31-1.9
2007-08	0-0	0-0.0	0-0	.000	0-0	.000	0-0	.000	0-0	0-0.0	0-0	0	0	0	0	0-0.0
Career	31-1	344-11.1	27-77	.351	4-23	.174	12-22	.545	19-44	63-2.0	20-0	17	16	6	5	70-2.3

# 7:30 AT VCU | DEC. 5, 2007 | RICHMONG, VA.

Z

#### **SINGLE-GAME HIGHS**

#### POINTS

Season

10 at Mississippi St. (2/14/07) Career 10, vs. Texas-Pan American (12/30/05)

#### FIELD GOALS

Season Career 4, vs. Texas-Pan Am. (12/30/05)

#### FIELD GOAL ATTEMPTS

Season 8 vs. Texas-Pan Am. (12/30/05) Career

#### 3-POINT FIELD GOALS

Season 2, four times, most recent Career at Mississippi St. (2/14/07)

#### **3-POINT FIELD GOAL ATTEMPTS**

Season 4 at Mississippi St. (2/14/07) Career 4 vs. Western Illinois (1/1/06)

#### FREE THROWS

Season Career 3, five times, most recent vs. Tennessee (2/24/07)

#### FREE THROW ATTEMPTS

4, fivetimes, most recent vs. Tennessee (2/24/07)

# Jr. - G - 6-1 - 186 - Jersey City, N.J./St. Anthonys

 Must sitout the 2007-08 season due to NCAA transfer rules and will be eligible to play for the Tribe during the 2008-09 season after spending his first two seasons at Arkansas • Helped the Razorbacks advance to the NCAA Tournament and produce a pair of 20-win seasons

• Finished with a career-high 10 points on 2-of-4 shooting from 3-point range to go along with three rebounds and three assists, while playing 25 minutes in a start against Mississippi State (2/14/07)

· Dished out four or more assists on five occasions, including five in victories over UMKC (12/2/06) and Oakland (12/14/06)

• In his collegiate debut against Portland State (11/18/05), scored seven points to go along with six assists and four rebounds

• Hit a halfcourt, bank shot at the halftime buzzer to give Arkansas a 39-36 lead against Texas Tech and the play was voted second on ESPN's "Plays of the Day" for Dec. 21

· Missed his senior season due to a broken bone in his right foot

• As a junior, led St. Anthony to a 30-0 record and a national ranking of No. 2 in the country by USAToday

• Averaged 15 points, eight assists and four steals per game under the direction of legendary high school coach Bob Hurley

· Garnered second-team all-state honors and first-team all-junior accolades that season • Prior to his injury, was rated the No. 128 player nationally by recruiting website Rivals. com

• Father, Bob McCurdy, played at Richmond and earned All-America honors, while leading the nation in scoring with 33 points per game in 1975

· Mother, Cindy, is a part of the well-known Shepherd family from Indiana, which includes her father (William) and brothers (Billy and Dave) are all in the Indiana High School Basketball Hall of Fame, and both Billy (1968) and Dave (1970) were named Indiana Mr. **Basketball** 

REBOUNDS
Cassan

Season

Career

REBOUNDS																
Season	-					2007	00 0				CTAT	тстт	66			
Career	4, three times, most recent vs. Louisiana Tech (12/30/06)	N15	<b>Opp</b> at Georgetown at N.C. State at Wagner		McCUR FG-A	3FG-A		FT-A DNP DNP DNP	Pct	O-D	Tot	1511 PF	A	то	в	S
Assists Season Career	- 6 vs. Portland St. (11/18/05)	N25 N28 D5 D7	Houston Baptist at Richmond at VCU at North Florida VMI					DNP DNP								
<b>S</b> TEALS Season Career 3	- vs. Southern Illinois (11/23/06)	D22 D29 D31 J2	Montreat at Hampton Fairfield Delaware at Old Dominion													
	3 vs. Western Illinois (1/1/06)	J9 J12 J16	James Madison at Georgia State Northeastern Towson													
BLOCKED S Season	HOTS -	J23 J26	at Drexel Old Dominion													
Career	1 at Florida (1/9/07)	F2 F6	at James Madisc UNC Wilmington Hofstra													
MINUTES Season	-	F13	at Northeastern at UNCW at Towson													
Career	25 at Mississippi St. (2/14/07)	F27 M1	Drexel at George Masor VCU es started	n												

McCUR	DY'S C/	AREER STA	ATISTICS	5												
Season	G-GS	Min-Avg	FG-A	Pct	3FG-A	Pct	FT-A	Pct	OR-DR	Reb-Avg	PF-FO	Α	то	Blk	St	Pts-Avg
2005-06	30-0	232-7.7	18-56	.321	11-32	.344	7-10	.700	3-21	24-0.8	22-0	40	18	0	6	54-1.8
2006-07	31-6	288-9.3	12-41	.293	8-23	.348	22-29	.759	2-29	31-1.0	40-1	40	32	1	12	54-1.7
2007-08					Resh	nirt (Trar	nsfer)									
Career	61-6	520-8.5	30-97	.309	19-55	.345	29-39	.744	5-50	55-0.9	62-1	80	50	1	18	108-1.8

DEC. 67 2007 **RICHMONG, VA.** 7:30 PN

Pts

2

VCU

#### ╞ Sr. - F - 6-6 - 225 - Burke, Va./Lake Braddock



#### Made an impact off the bench for the second straight game finishing with six points and a game and career high seven rebounds at Richmond (11/28/07)

 Provided a valuable spark off the W&M bench, scoring a career-high 10 points, while pulling down a career best four rebounds against Houston Baptist (11/25/07)

· Saw four minutes of action in W&M's exhibition contest against St. Andrews and pulled down a rebound

• Equalled a career-high playing 18 minutes off the bench at James Madison and pulled down a season-high three rebounds

· Came off the bench and provided a spark in 11 minutes of action against UNC Wilmington (2/3/07)

• Equalled his career high against the Seahawks for four points on 2-of-2 shooting to go along with a blocked shot

• Capped the Tribe's 81-65 win over Georgia State (1/27/07) with a two-handed dunk

• Saw first action of the 2006-07 season against Wagner (11/20/06) and scored two points

· Walk on forward from Burke, Va.

Z

7:30

- Appeared in nine games, averaging 0.3 points and 0.7 rebounds per game in 2005-06
- Notched a season-high two points in six minutes of action at Towson (12/3/05)

· Pulled down a season-high three rebounds in the season-opening victory over Maine (11/18/05)

- Scored a career-high four points against Longwood (12/1/04)
- Pulled down four rebounds, including three offensive, at UNC Greensboro (12/20/04)

Scored a caree Pulled down fo		-hi	gh foı	ur poi		ainst	Long	wood	(12/1	/04)					
		C						DV							
Date Opp	Min		FG-A		5 2007 3FG-A	Pct	GAME FT-A	-BY-C Pct	O-D	Tot	PF		то	в	s
10 at Georgetown 15 at N.C. State	5	5	0-0	.000	0-0	.000	DNP 0-0	.000	0-0	0	0	0	0	0	0
120 at Wagner							DNP				-	-	-	-	-
125     Houston Baptist       128     at Richmond       5     at VCU       7     at North Florida       120     VMI       122     Montreat       129     at Hampton       131     Fairfield       2     Delaware       5     at Old Dominion       9     James Madison       12     at Georgia State       16     Northeastern       19     Towson       23     at Drexel       26     Old Dominion	22		3-4 2-5	.750 .400	0-0 0-0	.000 .000		1.000	1-3 5-2	47	2 1	2	2 2	0 0	1

#### STRATTON'S CAREER STATISTICS

Season	G-GS	Min-Avg	FG-A	Pct	3FG-A	Pct	FT-A	Pct	OR-DR	Reb-Avg	PF-FO	Α	то	Blk	St	Pts-Avg
2004-05	14-1	82-5.9	5-9	.556	0-1	.000	2-2	1.000	7-7	14-1.0	6-0	2	5	0	1	12-0.9
2005-06	9-0	24-2.7	1-3	.333	0-0	.000	1-2	.500	2-4	6-0.7	1-0	1	1	1	2	3-0.3
2006-07	9-0	48-5.3	4-5	.800	0-0	.000	1-3	.333	1-3	4-0.4	5-0	1	3	1	1	9-1.0
2007-08	3-0	45-15.0	5-9	.556	0-0	.000	6-6	1.000	6-5	11-3.7	3-0	3	4	0	2	16-5.3
Career	35-1	199-5.7	15-26	.577	0-1	.000	10-13	.769	16-19	35-1.0	17-0	7	13	2	6	40-1.1

#### STRATTON'S CAA STATISTICS

Season	G-GS	Min-Avg	FG-A	Pct	3FG-A	Pct	FT-A	Pct	OR-DR	Reb-Avg	PF-FO	Α	то	Blk	St	Pts-Avg
2004-05	7-1	51-7.3	2-3	.667	0-1	.000	0-0	.000	2-3	5-0.7	6-0	0	2	0	1	4-0.6
2005-06	8-0	18-2.3	1-2	.500	0-0	.000	1-2	.500	0-3	3-0.4	1-0	1	1	1	2	3-0.4
2006-07	6-0	41-6.8	3-4	.750	0-0	.000	1-3	.333	0-3	3-0.8	5-0	1	2	1	1	7-1.4
2007-08	0-0	0-0.0	0-0	.000	0-0	.000	0-0	.000	0-0	0-0.0	0-0	0	0	0	0	0-0.0
Career	21-1	110-5.2	6-9	.667	0-1	.000	2-5	.400	2-9	11-0.6	14-0	2	5	2	4	14-0.7

#### **SINGLE-GAME HIGHS**

#### POINTS

Season 10 vs. Houston Baptist (11/25/07) Career 10 vs. Houston Baptist (11/25/07)

#### FIELD GOALS

Season 3 vs. Houston Baptist (11/25/07) Career 3 vs. Houston Baptist (11/25/07)

#### FIELD GOAL ATTEMPTS

5 at Richmond (11/28/07) Season 5 at Richmond (11/28/07) Career

#### **3-POINT FIELD GOALS** Season

None None

#### 3-POINT FIELD GOAL ATTEMPTS

Season None Career 1 at George Mason (1/29/05)

#### **FREE THROWS**

Career

Season 4 vs. Houston Baptist (11/25/07) Career 4 vs. Houston Baptist (11/25/07)

#### FREE THROW ATTEMPTS

Season 4 vs. Houston Baptist (11/25/07) Career 4 vs. Houston Baptist (11/25/07)

#### REBOUNDS

7 at Richmond (11/28/07) Season Career 7 at Richmond (11/28/07)

#### Assists

Season 2 vs. Houston Baptist (11/25/07) Career 2 vs. Houston Baptist (11/25/07)

#### **S**TEALS

1 at Richmond (11/28/07) Season 1 vs. Houston Baptist (11/25/07) 1, six times, most recently Career at Richmond (11/28/07)

#### **BLOCKED SHOTS**

Season 1 vs. UNC Wilmington (2/3/07) Career 1 vs. Hofstra (2/20/06)

#### MINUTES Season Career

22 at Richmond (11/28/07) 22 at Richmond (11/28/07)

#### **SINGLE-GAME HIGHS**

**Р**оімтs Season Career

FIELD GOALS Season Career

FIELD GOAL ATTEMPTS Season Career

**3-POINT FIELD GOALS** Season Career

**3-POINT FIELD GOAL ATTEMPTS** Season Career

FREE THROWS Season Career

FREE THROW ATTEMPTS Season Career

REBOUNDS Season Career

Assists Season Career



KITTS'	CAREE	R STATIST	ICS													
Season	G-GS	Min-Avg	FG-A	Pct	3FG-A	Pct	FT-A	Pct	OR-DR	Reb-Avg	PF-FO	Α	то	Blk	St	Pts-Avg
2007-08	1-0	5-5.0	0-0	.000	0-0	.000	0-0	.000	0-0	0-0.0	0-0	0	0	0	0	0-0.0
Career	1-0	5-5.0	0-0	.000	0-0	.000	0-0	.000	0-0	0-0.0	0-0	0	0	0	0	0-0.0
<b>KITTS'</b>		<b>TATISTICS</b>														
Season	G-GS	Min-Avg	FG-A	Pct	3FG-A	Pct	FT-A	Pct	OR-DR	Reb-Avg	PF-FO	Α	то	Blk	St	Pts-Avg
2007-08	0-0	0-0.0	0-0	.000	0-0	.000	0-0	.000	0-0	0-0.0	0-0	0	0	0	0	0-0.0
Career	0-0	0-0.0	0-0	.000	0-0	.000	0-0	.000	0-0	0-0.0	0-0	0	0	0	0	0-0.0



# Fr. - F - 6-9 - 210 - Holly Springs, N.C./Middle Creek

• Saw the first action of his W&M career, coming off the bench to play five minutes at N.C. State (11/15/07)

• Saw action in against St. Andrews and finished with three rebounds and an assist in five minutes

• During his senior campaign, led Middle Creek to its first Tri-Eight Conference championship and the school's first-ever 4-A state playoff appearance and victory

• A three-time all-conference player

• Selected as a North Carolina All-Star for the 10th Annual Carolinas All-State Classic and led his team in rebounding with 10

A McDonald's All-American nominee

• As a senior, scored 17 points and pulled down 11 rebounds to help Middle Creek to a 59-46 victory over Apex in the Tri-Eight Conference tournament

- Scored a season-high 29 points against Panther Creek on Jan. 9
- Averaged 19 points and 12 rebounds as a junior.
- · Earned MVP honors at the 2006 North Carolina State Games Tournament
- Played AAU basketball for the Carolina Celtics and Garner Road in Raleigh

DEC. 5, 2007 | RICHMONG, VA. | 7:30 PN

AT VCU



GAME 3

WAGNER 88, W&M 81

#### GAME I #5/5 GEORGETOWN 68, W&M 53 NOVEMBER 10, 2007

8

000		#5/5 GEORGET NOVEMB	BER 10, 2007	WAGNER 88, W&M 81 NOVEMBER 20, 2007
1	W&M 02 Schneider, g 11 Mann, g 13 Kisielius, g 15 Stein, f 23 Darnell, f 00 Hess 04 Smith 12 Barnett 20 Carrabine 22 Sumner Team Totals TOTAL FG% 1st	tot-fg         3-pt           fg         fga         fg           5         12         4         8           3         11         2         9         0           6         14         1         7         3           1         4         0         0         0           2         6         1         4         0           2         6         1         4         0           1         1         0         1         0           2         6         1         4         0           1         1         0         0         0           1         1         0         1         0           1         1         0         0         0           1         1         0         0         0           2         56         9         33         4           Half:         11-24         45.8%	report visities         report         report <threport< th=""></threport<>	tot-fg         3-pt         rebounds           15         Stein, f         2         5         2         3         1         ft         for         ft
	3-Pt. FG% 1st	Half: 5-12 41.7% Half: 3-5 60.0%	2nd Half: 4-21 19.0%         Game: 27.3%           2nd Half: 1-2 50.0%         Game: 57.1%	TOTAL FG%         1st Half: 10-24 41.7%         2nd Half: 16-33 48.5%         Game: 45.6%           3-Pt. FG%         1st Half: 4-10 40.0%         2nd Half: 10-20 50.0%         Game: 46.7%           F Throw %         1st Half: 5-6 83.3%         2nd Half: 10-15 66.7%         Game: 71.4%
VA.   7:30 PM	Georgetown       02     Wallace, g       03     Summers, f       21     Sapp, g       33     Ewing, f       55     Hibbert, c       01     Macklin       04     Wright       05     Rivers       15     Freeman       22     Crawford       Team     Totals	tot-fg         3-pt           fg         fg         fg         ft           5         9         4         7         3           3         6         2         5         2           6         12         3         7         3           0         2         0         1         0         0           9         11         0         0         5         0           0         2         0         1         0         0         0           0         1         0         1         1         0         0         0           0         2         0         2         0         1         0         0         0           0         0         0         0         0         0         0         0           1         4         0         3         0         0         0         0         0           24         48         9         26         11         1         1         1         1         1         1         1         1         1         1         1         1         1         1         1	rta         of         de         tof         ta         to         blk         s         min           2         0         0         0         1         15         4         1         0         2         33           2         0         6         6         4         1         0         2         33           2         0         6         6         2         18         6         4         0         1         33           0         1         5         6         2         18         6         4         0         1         33           1         1         2         0         0         0         1         1         3         28           8         2         6         8         2         23         1         1         3         28           0         1         1         2         0         0         0         0         28         38         3         3         3         3         3         3         3         3         3         3         3         3         3         3         3         3         3         3 <td>tot-fg         3-pt         rebounds           15         Ulrich, f         3         5         0         0         4         6         3         2         5         4         10         0         4         0         12         3         5         0         0         4         6         3         2         5         4         10         0         4         0         19           25         Vinson, f         13         17         0         0         1         2         3         6         4         27         2         2         2         1         38           20         Smith, g         4         11         2         4         1         1         2         7         9         2         11         2         4         0         1         30           20         Smith, g         4         11         2         4         1         1         2         7         9         2         11         2         0         1         333           5         Mudweller, g         3         6         2         5         10         13         0         0         0</td>	tot-fg         3-pt         rebounds           15         Ulrich, f         3         5         0         0         4         6         3         2         5         4         10         0         4         0         12         3         5         0         0         4         6         3         2         5         4         10         0         4         0         19           25         Vinson, f         13         17         0         0         1         2         3         6         4         27         2         2         2         1         38           20         Smith, g         4         11         2         4         1         1         2         7         9         2         11         2         4         0         1         30           20         Smith, g         4         11         2         4         1         1         2         7         9         2         11         2         0         1         333           5         Mudweller, g         3         6         2         5         10         13         0         0         0
ONG, \	3-Pt. FG% 1st	: Half: 6-17 35.3% : Half: 7-10 70.0%	2nd Half: 3-9 33.3%         Game: 34.6%           2nd Half: 4-7 57.1%         Game: 64.7%	TOTAL FG%         1st Half: 12-28 42.9%         2nd Half: 20-29 69.0%         Game: 56.1%           3-Pt. FG%         1st Half: 2-10 20.0%         2nd Half: 4-7 57.1%         Game: 35.3%           F Throw %         1st Half: 5-6 83.3%         2nd Half: 13-22 59.1%         Game: 64.3%
		nell, William Bush, Ed Co n & Mary-Team. Georget		Officials: John Sweeney, Joseph Battiato, Andrew Maira Technical fouls: William & Mary-None. Wagner-Vinson, Durell. Attendance: 875
<b>RIC</b>	Score by Periods William & Mary Georgetown	1st         2nd           30         23           35         33	Total 53 68	Score by Periods1st2ndTotalWilliam & Mary295281Wagner315788
0			AME 2	GAME 4
,2007			ГАТЕ 66, W&M 47 BER 15, 2007	W&M 79, HOUSTON BAPTIST 70 NOVEMBER 25, 2007
AT VCU   DEC. 5, 20	W&M 02 Schneider, g 11 Mann, g 13 Kisielius, g 15 Stein, f 23 Darnell, f 00 Hess 03 Sexton 12 Barnett 20 Carrabine 22 Sumner 25 Stratton 45 Kitts TEAM Totals	tot-fg         3-pt           fg         fga         fg         fga         ft           1         5         1         3         6           2         9         1         5         1           5         15         2         5         0           3         9         0         1         1           3         8         0         2         2           0         4         0         1         0           0         0         0         0         0         0           1         1         1         0         0         0         0           0         0         0         0         0         0         0         0           1         1         1         1         0	TATE 66, W&H 47           BER 1, 2007           rebounds           fta         of         de         to         s         min           6         4         2         6         9         1         2         0         2         34           2         2         3         5         2         6         2         1         0         0         32           2         3         5         2         6         2         1         0         0         32           2         3         5         2         6         2         1         0         2         32           3         4         4         12         0         1         2         2         3         32           0         1         1         2         0         1         0         32           0         1         1         2         0         1         0         32           0         1         1         0         0         0         1         0         32           0         1         1         0         0         0         1<	W&M 79, HOUSTON BAPTIST 70
AT VCU   DEC.5,	02         Schneider, g           11         Mann, g           13         Kisielius, g           15         Stein, f           23         Darnell, f           00         Hess           03         Sexton           12         Barnett           20         Carrabine           22         Sumner           25         Stratton           45         Kitts           TEAM         Totals           TOTAL FG%         1st           Phys.FG%         1st           Phys.FG%         1st           N.C. State         1           01         Hickson, c           04         Fells, g           11         Grant, f           12         Degand, g           33         Costher, f           02         Harris           10         Gonzalez           15         Ferguson           23         Smith           31         Horner           34         McCauley           TEAM         Totals	tot-fg         3-pt           fg         fga         fg         fga         ft           1         5         1         3         6         ft           2         9         1         5         1         3         6           2         9         1         5         1         3         8         0         2         2           0         4         0         1         0	Area         Bit         Sector	W&M 79, HOUSTON BAPTIST 70 NOVEMBER 25, 2007         tot-fg       3-pt       rebounds         rebounds         Houston Baptist       fg
AT VGU   DEC. 5,	02         Schneider, g           11         Mann, g           13         Kisielius, g           15         Stein, f           00         Hess           03         Sexton           12         Barnett           20         Carrabine           22         Sumner           25         Stratton           45         Kitts           TEAM         Totals           TOTAL FG%         1st           3-Pt. FG%         1st           F Throw %         1st           N.C. State         1           01         Hickson, c           04         Fells, g           11         Grant, f           12         Degand, g           33         Costner, f           02         Harris           10         Gonzalez           15         Ferguson           23         Smith           31         Horner           34         McCauley           TEAM         Totals           TOTAL FG%         1st           TOTAL FG%         1st	tot-fg         3-pt           fg         fga         fg         fga         ft           1         5         1         3         6         2         9         1         5         1         3         6         2         9         1         5         1         3         6         2         9         1         5         15         2         5         0         3         9         0         1         1         5         1         0         1         1         1         1         1         1	Tebounds         rebounds         tia of de tot pf tp a to blk s       min         6       4       2       6       0       9       1       2       0       2       34         2       2       3       5       2       6       2       1       0       0       2       34       4       12       0       1       0       0       22       2       4       5       7       1       2       0       1       22       3       5       2       8       2       0       1       0       0       22       2       2       4       5       7       1       2       0       1       0       0       32         0       1       1       2       5       0       0       1       0       0       32         0       1       1       0       0       0       0       1       0       0       12       10       1       10       1       10       1       15       2       0       1       1       1       1       1       1       1       1       1       1	W&M 79, HOUSTON BAPTIST 70 NOVEMBER 25, 2007           tot-fg fg fga fg
AT VGU   DEC. 5,	02         Schneider, g           11         Mann, g           13         Kisielius, g           15         Stein, f           23         Darnell, f           00         Hess           03         Sexton           12         Barnett           20         Carrabine           22         Sumner           25         Straton           45         Kitts           TEAM         Totals           TOTAL FG%         1st           S-Pt. FG%         1st           State         1st           O1         Hickson, c           04         Fells, g           11         Grant, f           12         Degand, g           33         Costner, f           02         Harris           10         Gonzalez           15         Ferguson           23         Smith           31         Horner           34         McCauley           TEAM         Totals           TOTAL FG%         1st           TOTAL FG%         1st           TOTAL FG%         1st           TOTAL	$\begin{array}{c c c c c c c c c c c c c c c c c c c $	Table 56, W&M 47         Tebounds         Tebounds         fta       of       de       to       p       to       blk       s       min         6       4       2       6       0       9       1       2       0       2       34         2       1       3       4       4       12       0       1       0       0       22         2       2       2       4       5       7       1       2       0       1       2       0       1       0       0       22         2       2       2       4       5       7       1       2       0       1       0       0       32         0       1       1       0       0       0       0       1       0       12       1       0       1       12         0       1       1       0       0       0       0       0       1       0       1       15       14       1       1       1       12       1       1       1       1       1       1       1       1       1       1	W&M 79, HOUSTON BAPTIST 70 NOVEMBER 25, 2007         tot-fg       3-pt       rebounds         rebounds         tot-fg       3-pt       rebounds         10 Atang, g       3       s       min         03 Morris, g       4       10       1       g       no       0       0       0       0       0       0       1       1       1       0

#### GAME 5 RICHMOND 58, W&M 55 **NOVEMBER 28, 2007**

W&M 13 Kisielius, f 15 Stein, f 23 Darnell, f 02 Schneider, 11 Mann, g 03 Sexton 04 Smith 00 Carabine 22 Sumner 25 Stratton Team Totals	2 1 4 2 4 0 4 0 4 0 1 2	ga         fg         f           7         0           4         0           5         2           9         2           7         4           0         0           10         0           1         0           3         0           5         0		fta         c           0         0           0         0           2         0           5         0           0         0           2         0           5         0           0         0	ebound           of         de           0         4           1         4           0         3           1         5           0         2           0         3           4         0           5         2           2         1           3         25	Is           tot         p           4         4           5         2           3         0           6         2           3         1           4         2           1         0           0         0           7         1           3         1           3         1           3         1	4 2 2 10 2 8 13 0 2 10 0 0 2 6	<b>a</b> 2 0 1 7 3 0 0 0 0 1 <b>14</b>	<b>to</b> 4 1 1 2 2 0 0 1 2 <b>14</b>	<b>blk</b> 0 1 0 0 1 0 0 1 0 0 0 2	<b>s</b> 0 1 0 2 0 0 0 0 0 1 <b>4</b>	min 16 29 36 30 7 16 10 8 22 <b>200</b>
TOTAL FG% 3-Pt. FG% F Throw %	1st Half: 9 1st Half: 3 1st Half: 5	-9 33.3%	, 0	2nd Ha	alf: 11-2 alf: 5-10 alf: 2-4	50.0%		Ga	ame:	39.2 42.1 63.6	%	
Richmond11Sylla, f21Hovde, f41Geriot, c05Gonzalvez,44Butler, g04Giddings12Smith, K.14Anderson15Moliva32Harper Team Totals	0 0 3 7 2 0 0 4 	ga         fg         f           1         0           1         0           6         1           10         7           2         0           3         0           13         1           0         0           10         3	t           fga         ft           0         2           0         0           2         0           10         0           6         0           1         0           0         0           6         0           1         0           0         0           6         0           2         2	fta         c           2         1           0         2           0         2           0         2           0         1	ebound           of         de           0         1           2         2           1         3           1         1           0         2           1         1           0         4           0         4           0         2           1         1           0         4           0         2           1         1           0         2           0         2           1         1           0         2           0         2           0         2           1         1	ds         p           tot         p           1         1           4         0           4         2           2         2           2         2           4         2           2         2           4         2           2         2           4         2           2         2           1         1           2         2           2         2           1         1           2         2           1         1	2 0 7 2 2 1 2 6 0 0 2 9 0 2 9 0 2 13	<b>a</b> 1 1 0 1 3 0 3 6 0 1 <b>16</b>	<b>to</b> 0 1 3 3 1 0 1 1 1 1 <b>12</b>	<b>blk</b> 0 0 0 0 3 0 2 1 2 <b>8</b>	<b>s</b> 0 1 1 4 0 0 1 1 0 1 <b>9</b>	<pre>min 15 14 25 35 21 8 19 33 6 24 200</pre>
TOTAL FG% 3-Pt. FG% F Throw %	1st Half: 1 1st Half: 7 1st Half: 2	-15 46.7%		2nd Ha	alf: 10-2 alf: 7-14 alf: 0-0	\$ 50.0%		Ga	me:	41.2 48.3 1009	%	
Officials: Ray Per Technical fouls: V Attendance: 2850	Villiam and M				AM.							
Score by Periods William and Mary Richmond	·	1st 26 31	2nd 29 27		Total 55 58							

AT VCU | DEC. 5, 2007 | RICHMONG, VA. | 7:30 PM

31

#### 2006-07 William and Mary Basketball William and Mary Season Schedule/Results & Leaders (as of Nov 28, 2007) All games

RECORD: ALL GAMES CONFERENCE NON-CONFERENC	(0-0)	(1 (0	OME -0) -0) -0)		(0 (0	-4) (0 -0) (0	UTRAL -0) -0) -0)
DATE TIME	OPPONENT		SCORE		ATTEND	HIGH POINTS	HIGH REBOUNDS
11/10/07 12:00 pm	at Georgetown		53-68	L	11364	(16)Kisielius, Lai	nis (7)Mann, Nathan (7)Schneider, David
11/15/07 7:00 p.m.	at NC State		47-66	L	12549	(12)Kisielius, Lai	
11/20/07 7:05 pm	at Wagner		81-88	L	875	(18)Sumner, Danny	(4)Sumner, Danny
	-					(18)Schneider, Dav	id (4)Stein, Peter
11/25/07 2 PM	HOUSTON BAPTIST	W	79-70		930	(19)Kisielius, Lai	nis (9)Darnell, Chris
						(19)Schneider, Dav	id
11/28/07 7:00 pm	at Richmond		55-58	L	2850	(13)Mann, Nathan	(7)Stratton, Chris
AWAY NEUTRAL	SUMMARY	GAMES 1 4 0 5		9	30 38 0	AVG/GAME 930 6910 0 5714	

#### 2006-07 William and Mary Basketball William and Mary Combined Team Statistics (as of Nov 28, 2007) All games

RECORD: ALL GAMES CONFERENCE NON-CONFERENCE.	( (	VERALL 1-4) 0-0) 1-4)	HOME (1-0) (0-0) (1-0)	(0 (0	WAY -4) -0) -4)	NEL (0- (0- (0-	0)
## Player GP-GS		TOTAL    FGA Pct 3FG-			OUNDS  Tot Avg	PF FO A	TO Blk Stl Pts Avg
02         Schneider, David         5-5           13         Kisielius, Laimis         5-5           14         Mann, Nathan         5-5           23         Darnell, Chris         5-5           23         Darnell, Chris         5-5           22         Sumner, Danny         5-0           04         Smith, Alex	168       33.6       19-4         142       28.4       20-4         152       30.4       17-4         156       31.2       17-4         63       12.6       11-3         38       12.7       7-4         45       15.0       5-4         118       23.6       9-4         64       12.8       3-4         28       7.0       1-4         5       5.0       0-4         2       0.7       0-4         19       4.8       0-4	36         .357         7-           .395         12-           .55         .486         2-           .88         .611         5-           .99         .368         1-           .9         .556         0-           .7         .333         2-           .333         1-         0           .333         1-         0           .333         1-         0           .333         1-         0           .333         1-         0           .000         0-         0-	-26         .269         14-19           -31         .387         3-6           -9         .222         4-4           -9         .556         2-2           -4         .250         2-5           -0         .000         6-6           -6         .333         3-8           -9         .111         0-0           -3         .333         2-3	.882         9         15           .737         3         14           .500         5         15           1.000         10         16           1.000         4         5           .400         6         3           1.000         6         5           .375         6         10           .000         0         7           .667         0         4           .000         0         1           .000         1         1           .000         1         1	20 4.0 26 5.2 9 1.8 9 3.0 11 3.7 16 3.2 7 1.4 4 1.0 0 0.0 1 0.3 2 0.5	$\begin{array}{cccccccccccccccccccccccccccccccccccc$	$ \begin{array}{cccccccccccccccccccccccccccccccccccc$
Team5 Total5 Opponents5	1000 109-2 1000 126-2		-130 .354 51-70 -115 .348 58-83	5 10 .729 55 106 .699 50 122	161 32.2		1 64 8 25 315 63.0 63 24 33 350 70.0
TEAM STATISTICS	W&M	OPP	DATE	OPPONENT		W/	L SCORE ATTEND
SCORING Points per game Scoring margin FIELD GOALS-ATT Field goal pct 3-point FG pct 3-pt FG made per game FREE THROWS-ATT Free throw pct Rebounds per game Rebounds per game Assists per game TURNOVERS Turnovers per game TURNOVERS Turnovers per game Steals per game Blocks per game Blocks per game Home win streak Home win streak ATTENDANCE Home games-Avg/Game Neutral site-Avg/Game William and Mary Opponents		350 70.0 - 126-269 .468 40-115 .348 8.0 58-83 .699 172 34.4 - 70 14.0 63 12.6 - 1.1 33 6.6 24 4.8 - 27638 4-6910 0-0 Total  - 315 - 350	11/10/07 11/15/07 11/20/07 11/25/07 11/28/07	at Georgetown at NC State at Wagner HOUSTON BA at Richmond			L 53-68 11364 L 47-66 12549 L 81-88 875 79-70 930 L 55-58 2850

# 2006-07 William and Mary Basketball William and Mary Team Game-by-Game Comparison (as of Nov 28, 2007) All games

Richmond	HOUSTON BAPTIST	Wagner	NC State	Georgetown		Opponent
. 26/3	. 36/3	. 29/3	. 26/3	. 30/3	/-	lst
1 29/2	8 43/3;	1 52/5	9 21/2	5 23/3	/	2nd
7 55-5	2 79-7	7 81-8	7 47-6	3 53-6	/-	Scor
8 (3)	0 +9	8 (7	6 (1	8 (1	1	e Ma
) 20-51/21-51	27-56/25-59	) 26-57/32-57	9) 16-55/24-54	5) 20-56/24-48	/	r Total FG
.392/.412	.482/.424	.456/.561	.291/.444	.357/.500	/	FG Pct
8-19/14-29 .	10-29/ 6-19 .	14-30/ 6-17 .	5-19/ 5-24 .	9-33/ 9-26 .	/	1st 2nd Score Mar Total FG FG Pct 3-Pointers 3FG Pct Free Throws
421/.483	345/.316	467/.353	263/.208	273/.346	/	3FG Pct
7-11/ 2-2	15-16/14-18	15-21/18-28	10-15/13-18	4-7 /11-17	/	Free Throws
.636/.000	.938/.778	.714/.643	.667/.722	.571/.647	/	FT Pct
38/26 +	35/31 +	25/38 (	33/42 (	30/35 (	/	Rebounds Assist
12 14	4 18	13) 19	9) 7	5) 13	;	s As
/16 1	/9 1	/20 1	/13 1	/12 1	/	sist T
.4/12	.4/11	.5/16	.0/10	.1/14	-/	<b>T</b> 0ver
2/8	1/2	2/3	2/7	1/4	/	Block
4/9	6/6	6/7	4/4	5/7	/	Steal
13/16	13/15	20/18	19/17	14/14	/	Fouls

Note: Game totals are displayed in the format TEAM/OPPONENT for each category

#### 2006-07 William and Mary Basketball William and Mary Team Game-by-Game (as of Nov 28, 2007) All games

TEAM STATISTICS

		TOTAL   3-PTRS				REBOUNDS													
Opponent	Date	Score	W/L	FG-FGA	Pct	3FG-FGA	Pct	FT-FTA	Pct	Off Def	Tot	Avg	PF	A	то	B1k 	St1	Pts-	Avg
at Georgetown	11/10/07	53-68	L	20-56	.357	9-33	.273	4-7	.571	9 21	30	30.0	14	13	11	1	5	53	53.0
at NC State	11/15/07	47-66	L	16-55	.291	5-19	.263	10-15	.667	14 19	33	31.5	19	7	10	2	4	47	50.0
at Wagner	11/20/07	81-88	L	26-57	.456	14-30	.467	15-21	.714	10 15	25	29.3	20	19	15	2	6	81	60.3
HOUSTON BAPTIST	11/25/07	79-70	W	27-56	.482	10-29	.345	15-16	.938	9 26	35	30.8	13	18	14	1	6	79	65.0
at Richmond	11/28/07	55-58	L	20-51	. 392	8-19	.421	7-11	.636	13 25	38	32.2	13	14	14	2	4	55	63.0
William and Mary		315		109-275	. 396	46-130	.354	51-70	.729	55 106	161	32.2	79	71	64	8	25	315	63.0
Opponents		350		126-269	.468	40-115	.348	58-83	.699	50 122	172	34.4	80	70	63	24	33	350	70.0

Games played: 5 Points/game: 63.0 FG Pct: 39.6 3FG Pct: 35.4 FT Pct: 72.9 Rebounds/game: 32.2 Assists/game: 14.2 Turnovers/game: 12.8 Assist/turnover ratio: 1.1 Steals/game: 5.0 Blocks/game: 1.6

#### 2006-07 William and Mary Basketball William and Mary Game-by-Game Points-Rebounds-Assists (as of Nov 28, 2007) All games

				00	02	03	04	11	12	13	15	20
Opponent	Date	Score	WL	HESS,STEV	SCHNEIDER	SEXTON, JO	SMITH, ALE	MANN, NATH	BARNETT,M	KISIELIUS	STEIN, PET	CARRABINE
at Georgetown	11/10/07	53-68	L	0- 0- 0	14- 7- 4	DNP	5-3-0	8-7-2	0- 1- 0	16- 2- 3	3- 1- 2	3- 0- 1
at NC State	11/15/07	47-66	L	0-2-0	9- 6- 1	0- 1- 0	DNP	6-5-2	0- 0- 0	12- 4- 0	7-4-1	2- 3- 0
at Wagner	11/20/07	81-88	L	0- 0- 0	18- 3- 3	2- 0- 0	2-2-0	14- 3- 3	0- 0- 0	10- 3- 7	7-4-1	2- 0- 2
HOUSTON BAPTIST	11/25/07	7 <b>9</b> -70	W	0- 0- 0	19- 2- 3	3- 0- 0	DNP	8-3-2	DNP	19- 4- 5	4-2-2	0-3-0
at Richmond	11/28/07	55-58	L	DNP	8-6-7	0-3-0	10- 4- 0	13- 2- 3	DNP	4-4-2	2- 5- 0	0- 1- 0

				22	23	25	45
Opponent	Date	Score	WL	SUMNER, DA	DARNELL,C	STRATTON,	KITTS,MAR
at Georgetown	11/10/07	53-68	L	2- 1- 0	2-6-1	DNP	DNP
at NC State	11/15/07	47-66	L	3- 0- 1	8-5-2	0- 0- 0	0-0-0
at Wagner	11/20/07	81-88	L	18- 4- 1	8-3-2	DNP	DNP
HOUSTON BAPTIST	11/25/07	79-70	W	4-4-2	12- 9- 2	10- 4- 2	DNP
at Richmond	11/28/07	55-58	L	2- 0- 0	10- 3- 1	6-7-1	DNP

# 2006-07 William and Mary Basketball William and Mary Season Box - Average per 40 Minutes (as of Nov 28, 2007) All games

Total Opponents		## Player
40 40	40	Min
21.8 25.2	7.4371440504100	FGM
55.0 53.8	20.0 9.0 11.3 11.3 9.2 20.0 11.3 11.3 11.3 11.3 11.3 11.3 11.3	FGA
.396		Pct
9.2 8.0	3.2	3FGM
26.0 23.0	20.0 5.6 7.3 4.2 2.1 7.3 7.4 4.2 2.0 2.0	3FGA
.354 .348	. 2000 . 222 . 269 . 387 . 387 . 333 . 250 . 256	Pct
10.2	1.3 2.9 2.9 2.9 2.9 2.9 2.9 2.9 2.9 2.9 2.9	FTM
14.0 16.6	1.3 2.5 4.0 6.0 0.0 0.0 0.0 0.0 0.0 0.0 0.0 0.0 0	FTA
.729	. 000 . 0000 . 000 . 0000 . 000 . 00	Pct
11.0	0.0 0.0 0.0 0.0 0.0 0.0 0.0 0.0 0.0 0.0	OReb
21.2 24.4	20. 20. 20. 20. 20. 20. 20. 20. 20. 20.	DReb
32.2 34.4	20 5.7 5.8 5.7 5.7 5.7 5.7 5.7 5.7 5.7 5.7 5.7 5.7	TReb
15.8 16.0	$\begin{array}{c} 0.0\\ 12.6\\ 2.5\\ 2.6\\ 1.4\\ 2.6\\ 2.6\\ 1.4\\ 2.6\\ 1.4\\ 1.9\\ 1.4\\ 1.6\\ 1.4\\ 1.6\\ 1.6\\ 1.6\\ 1.6\\ 1.6\\ 1.6\\ 1.6\\ 1.6$	Ŗ
14.2 14.0	2.20043002190 2.20004300000000000000000000000000000000	A
12.8 12.6	3.111. 3.21.	0
1.11	0.00 1.00 1.60 1.60 1.42 1.42 0.00 0.00 0.00 0.67 0.75	A/T0
1.6 4.8	0.0000000000000000000000000000000000000	B]k
5.0	$\begin{array}{c} 0.0\\ 0.0\\ 0.0\\ 0.0\\ 0.0\\ 0.0\\ 0.0\\ 0.0$	St]
63.0 70.0	0.0 0.0 10.3 10.3 17.2 16.2 7.1 18.4	Pts

Note: All statistics are pro-rated based on an average per 40-minute game.

### 2006-07 William and Mary Basketball William and Mary Combined Team Statistics (as of Nov 28, 2007) Home games

RECORD: ALL GAMES CONFERENCE NON-CONFERENCE		(1 (0	ERAL -0) -0) -0)	L	(1 (0	IOME 0) 0) 0)			AW (0- (0- (0-	0)				(0 (0	UTR -0) -0) -0)	)		
## Player GP-GS	MinAvg			3-P 3FG-FGA		FT-FTA	Pct	 0ff			 Avg	PF	F0	A	TO I	31k S	Stl	Pts Avg
02       Schneider, David       1-1         13       Kisielius, Laimis       1-1         23       Darnell, Chris       1-1         25       Stratton, Chris       1-0         11       Mann, Nathan       1-0         15       Stein, Peter       1-1         25       Summer, Danny       1-0         03       Sexton, John       1-0         20       Carrabine, Kyle       1-0         00       Hess, Steven       1-0         Team       1-0	28 28.0 34 34.0 33 33.0 18 18.0 31 31.0 22 22.0 14 14.0 6 6.0 11 11.0 3 3.0	6-11 5-13 5-8 3-4 3-6 2-5 2-5 1-2 0-2 0-0	.545 .385 .625 .750 .500 .400 .500 .000 .000	4-7 3-9 0-1 0-0 2-4 0-2 0-2 1-2 0-2 1-2 0-2 0-0	.571 .333 .000 .000 .500 .000 .000 .500 .000 .0	3-3 6-7 2-2 4-4 0-0 0-0 0-0 0-0 0-0 0-0 0-0	1.000 .857 1.000 1.000 .000 .000 .000 .000 .000	1 0 4 1 0 1 0 0 0 1	1 4 5 2 2 3 0 3 0 3 0 3	2 4 9 4 3 2 4 0 3 0 4	4.0 9.0 4.0 3.0 2.0 4.0 0.0 3.0 0.0	2 2 3 2 1 1 0 0 1 1 0	0 0 0 0 0 0 0 0 0	3 5 2 2 2 2 2 2 0 0 0	0 3 1 2 1 1 3 1 1 1 0	0 0 0 0 1 0 0 0 0	2 0 1 2 1 0 0 0	19 19.0 19 19.0 12 12.0 10 10.0 8 8.0 4 4.0 4 4.0 3 3.0 0 0.0 0 0.0
Total 1 Opponents 1	200 200	27-56 25-59	.482 .424	10-29 6-19		15-16 14-18	.938 .778	9 10	26 21		35.0 31.0		0 0		14 11	1 2	6 6	79 79.0 70 70.0
TEAM STATISTICS	200 W&		0PF		DATE			PONEN		51	51.0	15	U		/L			ATTEND
SCORING. Points per game Scoring margin FIELD GOALS-ATT. Field goal pct 3 POINT FG-ATT.	7 79. +9. 27-5 .48 10-2	0 0 6 2 9	70 70.0 25-59 .424 6-19	) )	11/2	5/07		USTON						W			-70	930
3-point FG pct 3-pt FG made per game FREE THROWS-ATT Free throw pct REBOUNDS Rebounds per game	.34 10. 15-1 .93 35.	0 6 8 5	.316 6.0 14-18 .778 31 31.0	) 3 5														
Rebounding margin ASSISTS Assists per game TURNOVERS Turnovers per game Turnover margin	+4. 1 18. 1 14. -3.	8 0 4 0	9.0 11 11.0	)     														
Assist/turnover ratio STEALS Steals per game BLOCKS Blocks per game WINNING STREAK	6. 1.	6 0 1	0.8 6.0 2.0	5 ) 2														
Home win streak ATTENDANCE Home games-Avg/Game Neutral site-Avg/Game	93 1-93	1 0 0 -	- 0-0 0-0	)														
SCORE BY PERIODS: 	1st  36	2nd  43 -	Total  79															
Opponents		43 - 32 -	79															

# 2006-07 William and Mary Basketball William and Mary Combined Team Statistics (as of Nov 28, 2007) Away games

RECORD: ALL GAMES CONFERENCE NON-CONFERENCE		OVEF (0-4 (0-0 (0-4	4) ))	L	(0 (0	IOME (-0) (-0) (-0)		AV (0- (0- (0-	-0)				(0 (0	UTF -0) -0) -0)	)	
## Player GP-GS	MinAvg	TOTAL· FG-FGA		3-PT 3FG-FGA		FT-FTA	Pct	REBO Off Def			PF	F0	A	T0 I	Blk St	l Pts Avg
02         Schneider, David         4-4           13         Kisielius, Laimis         4-4           11         Mann, Nathan         4-4           23         Darnell, Chris         4-4           23         Darnell, Chris         4-4           22         Sumner, Danny         4-4           22         Sumner, Danny         4-0           04         Smith, Alex         3-0           15         Stein, Peter         4-4           25         Stratton, Chris         2-0           20         Carrabine, Kyle	108 27.0	15-43	.371 .349 .378 .444 .692 .368 .318 .400 .250 .000 .000 .000	11-24 4-17 10-27 2-8 5-7 1-4 2-4 0-0 1-7 0-1 0-1 0-1 0-1	.458 .235 .370 .250 .714 .250 .500 .000 .143 .000 .000 .000	12-14 8-12 3-6 2-2 2-5 3-8 2-2 0-0 2-3 0-0 0-0 0-0	.857 .667 .500 1.000 .400 .375 1.000 .000 .667 .000 .000	8 14 3 10 4 13 6 11 3 2 6 3 6 8 5 2 0 4 0 4 0 0 1 1 4 7	4 4 0 1 2	3.3 4.3 4.3 1.3 3.0 3.5 3.5	6 15 9 1 5 11 3 1 0 0 5 0	0 0 1 1 0 0 1 0 0 0 0 0 0 1	15 12 10 6 2 0 4 1 3 0 0 0 0 0	10 9 6 4 2 1 8 2 3 0 0 2 1	0 0 4 1 2 0 0 0 0 0 0 0	5       49       12.3         42       10.5       3         1       10.3       28         2       5       6.3         1       7.5       7         4       19       4.8         6       3.0       7         1       9       4.8         0       2       0.7         0       0       0.0         0       0       0.0         0       0       0.0
Total 4 Opponents 4	800 800 1			36-101 34-96		36-54 44-65	.667 .677	46 80 40 101	126	31.5	66		53 61	50 52	7 19 22 2	
TEAM STATISTICS	W&M	1	OPP		DATE			PONENT						/L 	SCOR	
SCORING. Points per game. Scoring margin. FIELD GOALS-ATT. Field goal pct 3 POINT FG-ATT. 3-point FG pct 3-pt FG made per game FREE THROWS-ATT. Free throw pct. Rebounds per game Rebounding margin ASSISTS. ASSISTS. ASSISTS. TURNOVERS. TURNOVERS. TURNOVERS. TURNOVERS. TURNOVERS. TURNOVERS. TURNOVERS. TURNOVERS. Steals per game BloCKS. Blocks per game Blocks per game WINNING STREAK Home win streak. ATTENDANCE. Home games-Avg/Game Neutral site-Avg/Game	236 59.0 -11.0 82-219 .374 36-100 .356 9.0 36-54 .667 120 31.5 -3.7 55 13.3 55 12.5 +0.5 1.1 19 4.8 7 1.8 6 0 0 0 0 0 0 0	) ) 101 4 5 5 4 4 7 5 5 5 5 5 5 5 5 5 5 5 5 5	280 70.0  1-2100 .4811 34-96 .354 8.5 44-65 .677 141 35.2 - 135.0 - 115.3 52 13.0 - 1.2 27 6.8 22 5.5 5 - - - - - - - - - - - - - - - - -		11/1 11/1 11/2 11/2	5/07 0/07	at NC at Wa	orgetown State Igner chmond							53-6 47-6 81-8 55-5	5 12549 8 875
SCORE BY PERIODS:	1st		otal													
William and Mary Opponents		125 - 144 -	236 280													

### 2006-07 William and Mary Basketball William and Mary Combined Team Statistics (as of Nov 28, 2007) Games won

$\begin{array}{cccccccccccccccccccccccccccccccccccc$	RECORD: ALL GAMES CONFERENCE NON-CONFERENCE		OVE (1- (0- (1-	-0)	L	(1 (0	IOME 0) )-0) 0)			Ak (0- (0- (0-	0)				(0 (0	UTR -0) -0) -0)	)		
13 Kisfelius, Laimis. 1-1 34 34.0 5-13 385 3-9 333 6-7 8.57 0 4 4 4.0 2 0 5 3 0 0 19 19.0 25 Stratton, Chris 1-0 18 18.0 3-4 7.50 0-0 000 4-4 1.000 1 3 4 4.0 2 0 2 2 0 1 10 10.0 15 Stein, Peter 1-1 12 22.20 2-5 4.00 0-2 000 0-0 000 1 2 3 3.0 1 0 2 1 1 0 2 8 8.0 15 Stein, Peter 1-1 22 22.0 2-5 4.00 0-2 000 0-0 000 1 2 2 3.0 0 1 0 2 1 1 1 4 4.0 25 Carrabine, Kyle 1-0 11 11.0 0-2 000 0-2 000 0-0 0.00 1 3 4 4.0 0 0 2 3 0 0 4 4.0 00 dess, Steven 1-0 3 3.0 0-0 0.00 0-2 0.00 0 0 0 0 0 0 0 0 0 0 0 0 0 0 0 0 0	## Player GP-GS	MinAvg	•		•		FT-FTA	Pct					PF	F0	A	TO I	31k S	Stl	Pts Avg
Total	25 Stratton, Chris 1-0 11 Mann, Nathan 1-1 15 Stein, Peter 1-1 22 Sumner, Danny 1-0 03 Sexton, John 1-0 20 Carrabine, Kyle 1-0 00 Hess, Steven 1-0 Team	34 34.0 33 33.0 18 18.0 31 31.0 22 22.0 14 14.0 6 6.0 11 11.0	5-13 5-8 3-4 2-5 2-5 1-2 0-2	.385 .625 .750 .500 .400 .400 .500 .000	3-9 0-1 0-0 2-4 0-2 0-2 1-2 0-2	.333 .000 .000 .500 .000 .000 .500 .000	6-7 2-2 4-4 0-0 0-0 0-0 0-0 0-0	.857 1.000 1.000 .000 .000 .000 .000	0 4 1 0 1 0 0 0	4 5 2 2 3 0 3 0	4 9 4 3 2 4 0 3 0	4.0 9.0 4.0 3.0 2.0 4.0 0.0 3.0 0.0	2 3 1 1 0 0 1 1	0 0 0 0 0 0 0	5 2 2 2 2 2 2 0 0	3 1 2 1 3 1 1 1	0 0 0 1 0 0 0 0	0 0 1 2 1 0 0 0	19 19.0 12 12.0 10 10.0 8 8.0 4 4.0 4 4.0 3 3.0 0 0.0
Team     STATISTICS     W&M     OPP     DATE     OPPONENT     W/L     SCORE     ATTEND       SCORING	Total 1																		
SCORING.       79       70       11/25/07       HOUSTON BAPTIST       W       79-70       930         Scoring margin       49.0       -       -       -       -       -       -       930         Field goal pct.       48.2       424       -       -       -       -       -       -       -       930         3-point FG pct.       .482       424       -											31	31.0	12	U					
Points per game	TEAM STATISTICS	W&	M 			DATE		OP 	PONEN	IT 							SC(	ORE	ATTEND
William and Mary	Points per game Scoring margin FIELD GOALS-ATT Field goal pct 3 POINT FG-ATT 3-point FG pct 3-pt FG made per game FREE THROWS-ATT Free throw pct Rebounds per game Rebounding margin ASSISTS Assists per game TURNOVERS. TURNOVERS. TURNOVERS. TURNOVERS. Steals per game BLOCKS Blocks per game WINNING STREAK Home win streak ATTENDANCE Neutral site-Avg/Game	79. +9. 27-5 .48 10-2 .34 10. 15-1 .93 35. +4. 1 18. 1 14. -3. 1. 6. 1. 93 1-93	0 0 6 2 9 5 0 6 6 8 5 0 0 8 8 0 0 8 8 0 0 8 8 0 0 8 8 0 0 3 6 0 1 1 1 0 0 1 1 1 0 0 -	70.0 - 25-59 .424 6-19 .316 6.0 14-18 .778 31 31.0 - 9 9.0 11 11.0 - 0.8 6.0 2 2.0 - - 0.8 6.0 2 2.0 - - 0.0 0-0 0-0 Total															
				79															

### 2006-07 William and Mary Basketball William and Mary Combined Team Statistics (as of Nov 28, 2007) Games lost

RECORD: ALL GAMES CONFERENCE NON-CONFERENCE	···· (	VERALL 0-4) 0-0) 0-4)	HOME (0-0) (0-0) (0-0)	(0 (0	WAY -4) -0) -4)	NEUT (0-0) (0-0) (0-0)	)	
## Player GP-GS	<sup>-</sup> MinAvg FG-I	TOTAL    FGA Pct 3FG-	•		OUNDS  Tot Avg	PF FO A TO	Blk Stl	Pts Avg
02         Schneider, David         4-4           13         Kisielius, Laimis         4-4           14         Mann, Nathan         4-4           23         Darnell, Chris         4-4           22         Sumner, Danny         4-4           22         Sumner, Danny         4-0           04         Smith, Alex         3-0           15         Stein, Peter         4-4           25         Stratton, Chris	140         35.0         13           108         27.0         15           121         30.3         14           123         30.8         12           49         12.3         9           38         12.7         7           96         24.0         7           27         13.5         2-           53         13.3         3           22         7.3         0           5         5.0         0           2         0.7         0           16         5.3         0-4	3         .349         4-           37         .378         10-           7         .444         2-           .3         .692         5-           .9         .368         1-           .2         .318         2-           .3         .400         0-           .2         .250         1-           .000         0-         .000           .000         0-         .000	1-24         .458         12-14           1-17         .235         8-12           1-27         .370         3-6           2-8         .250         2-2           5-7         .714         2-2           1-4         .250         2-5           2-4         .500         3-8           1-0         .000         2-2           1-7         .143         0-0           0-1         .000         2-3           0-0         .000         0-0           0-1         .000         0-0	.857         8         14           .667         3         10           .500         4         13           1.000         6         11           1.000         3         2           .400         6         3           .375         6         8           1.000         5         2           .000         0         4           .667         0         4           .000         0         0           .000         0         1           .000         1         1           .000         1         4	13       3.3         17       4.3         17       4.3         5       1.3         9       3.0         14       3.5         7       3.5         4       1.0         4       1.3         0       0.0         1       0.3         2       0.7	$\begin{array}{cccccccccccccccccccccccccccccccccccc$	0 6 0 1 0 3 4 0 1 2 2 1 0 4 0 1 0 1 0 1 0 0 0 0 0 0 0 0	49       12.3         42       10.5         41       10.3         28       7.0         25       6.3         17       5.7         19       4.8         6       3.0         7       1.8         2       0.7         0       0.0         0       0.0         0       0.0
Total 4 Opponents 4	800 82- 800 101-			.667 46 80 .677 40 101	126 31.5 141 35.2	66 4 53 50 65 0 61 52	7 19 22 27	236 59.0 280 70.0
TEAM STATISTICS	W&M	OPP	DATE	OPPONENT		W/L	SCORE	ATTEND
SCORING. Points per game. Scoring margin. FIELD GOALS-ATT. Field goal pct. 3 POINT FG-ATT. 3-point FG pct. 3-pt FG made per game. FREE THROWS-ATT. Free throw pct. Rebounds per game. Rebounds per game. Rebounds per game. TURNOVERS. TURNOVERS. TURNOVERS. TURNOVERS. TURNOVERS. TURNOVERS. TURNOVERS. TURNOVERS. Steals per game. Blocks. Blocks per game. Blocks. Blocks per game. Home win streak. ATTENDANCE. Home games-Avg/Game. Neutral site-Avg/Game.	$\begin{array}{c} 236\\ 59.0\\ -11.0\\ 82-219\\ .374\\ 36-101\\ .356\\ 9.0\\ 36-54\\ .667\\ 126\\ 31.5\\ -3.7\\ 53\\ 13.3\\ 50\\ 12.5\\ +0.5\\ 1.1\\ 19\\ 4.8\\ 7\\ 1.8\\ 0\\ 0\\ 0\\ 0\\ 0-0\\ -\end{array}$	280 70.0 .481 34-96 .354 8.5 44-65 .677 141 35.2 61 15.3 52 13.0 - 1.2 27 6.8 22 5.5	11/10/07 11/15/07 11/20/07 11/28/07	at Georgetown at NC State at Wagner at Richmond			53-68 47-66 81-88 55-58	11364 12549 875 2850
SCORE BY PERIODS:	lst 2nd	Total						
William and Mary Opponents		- 236						

### 2006-07 William and Mary Basketball William and Mary Combined Team Statistics (as of Nov 28, 2007) Last Three Games

RECORD: ALL GAMES CONFERENCE NON-CONFERENCE	(1-2 (0-0			OVERALLHOME(1-2)(1-0)(0-0)(0-0)(1-2)(1-0)			AWAY (0-2) (0-0) (0-2)				NEUTRAL (0-0) (0-0) (0-0)						
## Player GP-GS	MinAvg	•	•	3-PT 3FG-FGA		FT-FTA	Pct	RE Off De			PF	F0	A	т0	B1k :	St1	Pts Avg
2         Schneider, David         3-3           11         Mann, Nathan         3-3           13         Kisielius, Laimis         3-3           23         Darnell, Chris         3-3           23         Darnell, Chris         3-0           25         Stratton, Chris         2-0           4         Smith, Alex         2-0           15         Stein, Peter	96 32.0 91 30.3 79 26.3 95 31.7 43 14.3 40 20.0 21 10.5 71 23.7 24 8.0 35 11.7 5 2.5 0 0.0	13-29 12-23 9-27 13-24 9-16 5-9 5-13 5-14 1-3 1-6 0-0 0-0	.448 .522 .333 .542 .563 .556 .385 .357 .333 .167 .000 .000	10-20 9-17 4-14 2-7 4-8 0-0 0-0 2-5 1-3 0-4 0-0 0-0 0-0	.500 .529 .286 .286 .500 .000 .400 .333 .000 .000 .000	9-11 2-4 11-13 2-2 2-2 6-6 2-5 1-3 2-2 0-0 0-0 0-0 0-0	.818 .500 .846 1.000 1.000 .400 .333 1.000 .000 .000	1 1 6 3 6 5 4 0 0 0	5 11 1 6 7 11	3.7         3.7         5.0         2.7         5.5         3.0         3.7         5.5         3.0         1.0         1.3         0.0	8 7 10 8 0 3 2 3 1 3 1 0	0 1 0 1 0 0 0 0 0 0 0 0 0	13 8 14 5 3 0 3 0 2 0 0 0	4 6 9 4 5 4 0 5 3 2 1 0	0 0 3 0 1 1 0 0 0 0 0	4 4 0 1 2 1 4 0 0 0 0	45 15.0 35 11.7 33 11.0 30 10.0 24 8.0 16 8.0 12 6.0 13 4.3 5 1.7 2 0.7 0 0.0 0 0.0
Team Total	600	73-164		32-78		37-48	.771	32 6		32.7	0 46	2	51	0 43			215 71.7
Opponents 3 TEAM STATISTICS	600 W8	78-167 м	.467 OPF	26-65	.400 DATE	34-48	.708	29 6 PPONENT	56 95	31.7	49	0	45 ⊾	39	13		216 72.0
TEAM STATISTICS		2141 	UPP		DATE			'PUNEN I						/L		ORE	ATTEND
SCORING. Points per game Scoring margin FIELD GOALS-ATT Field goal pct 3 POINT FG-ATT 3-point FG pct 3-pt FG made per game FREE THROWS-ATT Free throw pct REBOUNDS. Rebounds per game Rebounds per game ASSISTS Assists per game TURNOVERS. Turnovers per game	32 +1 17 17	7 3 44 45 7 8 8 0 7 7 8 8 7 1 8 8 7 0 1 1 0 8 3 3	216 72.0 - 78-167 .467 26-65 .400 8.7 34-48 .708 95 31.7 - 45 15.0 .39 13.0	) , , , , , , , , , , , , , , , , , , ,	11/2	0/07 5/07 8/07		USTON B	BAPTIST	T			h		79	-88 -70 -58	875 930 2850
Turnover margin Assist/turnover ratio STEALS Steals per game BLOCKS Blocks per game WINNING STREAK Home win streak Home games-Avg/Game Neutral site-Avg/Game SCORE BY PERIODS: 	5. 1. 9: 1-9:  9: 1. 9:  91	2 6 3 5 7 0 1 80 80 -	 1.2 22 7.3 13 4.3  3725 2-1862 0-0 Total  215 216														

### William and Mary - TEAM GAME HIGHS

79         vs Houston Baptist (11/25/07)           55         at Richmond (11/28/07)           53         at Georgetown (11/10/07)           47         at NC State (11/15/07)           FIELD GOALS MADE	POINTS	81			Wagner (11/20/07)
53         at Georgetown (11/10/07)           47         at NC State (11/15/07)           FIELD GOALS MADE.         27         vs Houston Baptist (11/25/07)           26         at Wagner (11/20/07)           57         at Wagner (11/20/07)           56         vs Houston Baptist (11/25/07)           56         at Georgetown (11/10/07)           56         vs Houston Baptist (11/25/07)           56         at Georgetown (11/10/07)           7         482 (27-56) vs Houston Baptist (11/25/07)           7         482 (27-56) vs Houston Baptist (11/25/07)           8         at Georgetown (11/10/07)           9         7         482 (27-56) vs Houston Baptist (11/25/07)           10         vs Houston Baptist (11/25/07)         456 (26-57) at Wagner (11/20/07)           3         97 FG ATTEMPTS         33         at Georgetown (11/10/07)           3         97 FG PERCENTAGE         467 (14-30) at Wagner (11/20/07)           10         vs Houston Baptist (11/25/07)         421 (8-19) at Richmond (11/28/07)           11         at Wagner (11/20/07)         421 (8-19) at Wagner (11/20/07)           15         at Wagner (11/20/07)         15           16         vs Houston Baptist (11/25/07)           174         15-16)		-			
47       at NC State (11/15/07)         FIELD GOALS MADE.       27       vs Houston Baptist (11/25/07)         26       at Wagner (11/20/07)         FIELD GOAL ATTEMPTS.       57       at Wagner (11/20/07)         56       vs Houston Baptist (11/25/07)       56         57       at Wagner (11/20/07)         56       vs Houston Baptist (11/25/07)         56       at Georgetown (11/10/07)         FIELD GOAL PERCENTAGE.       .482 (27-56) vs Houston Baptist (11/25/07)         .456 (26-57) at Wagner (11/20/07)       .456 (26-57) at Wagner (11/20/07)         3 PT FIELD GOALS MADE.       14       at Georgetown (11/10/07)         3 PT FG ATTEMPTS.       33       at Georgetown (11/10/07)         30       at Wagner (11/20/07)       .421 (8-19) at Richmond (11/28/07)         7 FREE THROWS MADE.       15       vs Houston Baptist (11/25/07)         15       at Wagner (11/20/07)       .714 (15-21) at Wagner (11/20/07)         16       vs Houston Baptist (11/25/07)       .714 (15-21) at Wagner (11/20/07)         17       .15       at Richmond (11/28/07)         26       .81 vs Houston Baptist (11/25/07)       .714 (15-21) at Wagner (11/20/07)         27       .72       .714 (15-21) at Wagner (11/20/07)         28       .15-16) v					
FIELD GOALS MADE.       27       vs Houston Baptist (11/25/07)         26       at Wagner (11/20/07)         FIELD GOAL ATTEMPTS.       57       at Wagner (11/20/07)         57       at Wagner (11/20/07)       56         58       at Georgetown (11/10/07)         FIELD GOAL PERCENTAGE.       .482 (27-56) vs Houston Baptist (11/25/07)         3       PT FIELD GOALS MADE.       .482 (27-56) vs Houston Baptist (11/25/07)         3       PT FIELD GOALS MADE.       .482 (27-56) vs Houston Baptist (11/25/07)         3       PT FIELD GOALS MADE.       .482 (27-56) vs Houston Baptist (11/25/07)         3       PT FIELD GOALS MADE.       .442 (27-56) vs Houston Baptist (11/25/07)         3       PT FIELD GOALS MADE.       .456 (26-57) at Wagner (11/20/07)         3       PT FG ATTEMPTS.       .33       at Georgetown (11/10/07)         3       at Georgetown (11/10/07)       .421 (8-19) at Richmond (11/28/07)         421 (8-19) at Kagner (11/20/07)       .421 (8-19) at Wagner (11/20/07)         FREE THROW SMADE.       .5       vs Houston Baptist (11/25/07)         FREE THROW ATTEMPTS.       .21       at Wagner (11/20/07)         FREE THROW PERCENTAGE.       .938 (15-16) vs Houston Baptist (11/25/07)         .714 (15-21) at Wagner (11/20/07)       .714 (15-21) at Wagner (11/20/07)					
26       at Wagner (11/20/07)         FIELD GOAL ATTEMPTS       57       at Wagner (11/20/07)         56       vs Houston Baptist (11/25/07)         56       at Georgetown (11/10/07)         FIELD GOAL PERCENTAGE					
FIELD GOAL ATTEMPTS       57       at Wagner (11/20/07)         56       vs Houston Baptist (11/25/07)         57       at Georgetown (11/10/07)         FIELD GOAL PERCENTAGE       .482 (27-56) vs Houston Baptist (11/25/07)         .456 (26-57) at Wagner (11/20/07)         3 PT FIELD GOALS MADE       14         at Wagner (11/20/07)         3 PT FG ATTEMPTS	FIELD GOALS MADE				
56         vs Houston Baptist (11/25/07) at Georgetown (11/10/07)           FIELD GOAL PERCENTAGE         .482 (27-56) vs Houston Baptist (11/25/07)           .482 (27-56) vs Houston Baptist (11/20/07)         .482 (27-56) vs Houston Baptist (11/25/07)           .456 (26-57) at Wagner (11/20/07)         .456 (26-57) at Wagner (11/20/07)           .444 at Wagner (11/20/07)         .456 (26-57) at Wagner (11/20/07)           .457 (14-30) at Wagner (11/20/07)         .467 (14-30) at Wagner (11/20/07)           .457 (14-30) at Wagner (11/20/07)         .421 ( 8-19) at Richmond (11/28/07)           .458 (15-16) vs Houston Baptist (11/25/07)         .421 ( 8-19) at Wagner (11/20/07)           .458 (15-16) vs Houston Baptist (11/25/07)         .421 ( 15-21) at Wagner (11/20/07)           .714 (15-21) at Wagner (11/20/07)         .714 (15-21) at Wagner (11/20/07)           .714 (15-21) at Wagner (11/20/07)         .714 (15-21) at Wagner (11/20/07)           .714 (15-21) at Wagner (11/20/07)         .714 (15-21) at Wagner (11/20/07)           .714 (15-21) at Wagner (11/20/07)         .714 Wagner (11/20/07) <t< td=""><td></td><td></td><td></td><td></td><td></td></t<>					
56       at Georgetown (11/10/07)         FIELD GOAL PERCENTAGE       .482 (27-56) vs Houston Baptist (11/25/07)         .456 (26-57) at Wagner (11/20/07)         3 PT FIELD GOALS MADE       14         at Wagner (11/20/07)         3 PT FG ATTEMPTS       33         3 PT FG PERCENTAGE       .467 (14-30) at Wagner (11/20/07)         .421 ( 8-19) at Richmond (11/28/07)         .421 ( 8-19) at Wagner (11/20/07)         .421 ( 11/28/07)         .421 ( 11/28/07)         .421 ( 11/28/07)<	FIELD GOAL ATTEMPTS				
FIELD GOAL PERCENTAGE.       .482 (27-56) vs Houston Baptist (11/25/07)         .456 (26-57) at Wagner (11/20/07)       .456 (26-57) at Wagner (11/20/07)         .10       vs Houston Baptist (11/25/07)         .11       at Wagner (11/20/07)         .11       at Georgetown (11/10/07)         .11       at Georgetown (11/10/07)         .11       at Wagner (11/20/07)         .11       .11         .11       at Wagner (11/20/07)         .11       .11         .11					
.456       (26-57)       at Wagner (11/20/07)         3 PT FIELD GOALS MADE       14       at Wagner (11/20/07)         10       vs Houston Baptist (11/25/07)         3 PT FG ATTEMPTS					
3 PT FIELD GOALS MADE       14       at Wagner (11/20/07)         10       vs Houston Baptist (11/25/07)         3 PT FG ATTEMPTS	FIELD GOAL PERCENTAGE				
10       vs Houston Baptist (11/25/07)         3 PT FG ATTEMPTS       33       at Georgetown (11/10/07)         30       at Wagner (11/20/07)         30       at Wagner (11/20/07)         30       at Wagner (11/20/07)         31       at Wagner (11/20/07)         32       .467 (14-30) at Wagner (11/20/07)         33       at Wagner (11/20/07)         3421 (8-19) at Richmond (11/28/07)         35       vs Houston Baptist (11/25/07)         36       at Wagner (11/20/07)         37       15         38       at Wagner (11/20/07)         39       15-16) vs Houston Baptist (11/25/07)         37       16       vs Houston Baptist (11/25/07)         38       at Richmond (11/28/07)         39       vs Houston Baptist (11/25/07)         714       (15-21) at Wagner (11/20/07)         8       vs Houston Baptist (11/25/07)         9       at Wagner (11/20/07)         18       vs Houston Baptist (11/25/07)         19       at Wagner (11/20/07)         10       at Richmond (11/28/07)         2       at Richmond (11/28/07)         2       at Wagner (11/20/07)         2       at Richmond (11/28/07)	A DT FTELD COALC MADE		(26-57)		
3 PT FG ATTEMPTS	3 PT FIELD GUALS MADE				
30       at Wagner (11/20/07)         3 PT FG PERCENTAGE       .467 (14-30) at Wagner (11/20/07)         .421 ( 8-19) at Richmond (11/28/07)       .421 ( 8-19) at Wagner (11/20/07)         FREE THROWS MADE       15       vs Houston Baptist (11/25/07)         FREE THROW ATTEMPTS       21       at Wagner (11/20/07)         FREE THROW PERCENTAGE       938 (15-16) vs Houston Baptist (11/25/07)         FREE THROW PERCENTAGE       .938 (15-16) vs Houston Baptist (11/25/07)         REBOUNDS	2 DT FC ATTEMPTS				
3 PT FG PERCENTAGE       .467 (14-30) at Wagner (11/20/07)         .421 (8-19) at Richmond (11/28/07)         FREE THROWS MADE       15 vs Houston Baptist (11/25/07)         IS at Wagner (11/20/07)         FREE THROW ATTEMPTS       21 at Wagner (11/20/07)         FREE THROW PERCENTAGE       938 (15-16) vs Houston Baptist (11/25/07)	5 PI FU ATTEMPTS				
.421 (8-19) at Richmond (11/28/07)         FREE THROWS MADE         FREE THROW ATTEMPTS         FREE THROW ATTEMPTS         21       at Wagner (11/20/07)         15       at Wagner (11/20/07)         16       vs Houston Baptist (11/25/07)         174       15-16) vs Houston Baptist (11/25/07)         714       15-21) at Wagner (11/20/07)         8       at Richmond (11/28/07)         714       15-21) at Wagner (11/20/07)         8       at Richmond (11/28/07)         714       15-21) at Wagner (11/20/07)         8       at Richmond (11/28/07)         714       15-21) at Wagner (11/20/07)         8       at Richmond (11/28/07)         8       at Richmond (11/28/07)         9       at Wagner (11/20/07)         8       vs Houston Baptist (11/25/07)         9       at Wagner (11/20/07)         8       vs Houston Baptist (11/25/07)         9       at Richmond (11/28/07)         9       at Richmond (11/28/07)         9       at Wagner (11/20/07)         9       at Wagner (11/20/07)         10       at Richmond (11/28/07)         114       vs Houston Baptist (11/25/07)         1	2 DT EC DEDCENTACE				
FREE THROWS MADE       15       vs Houston Baptist (11/25/07)         FREE THROW ATTEMPTS       21       at Wagner (11/20/07)         FREE THROW PERCENTAGE       938 (15-16) vs Houston Baptist (11/25/07)         REBOUNDS	3 FI FU PERCENTAUE				
15       at Wagner (11/20/07)         FREE THROW ATTEMPTS       21       at Wagner (11/20/07)         16       vs Houston Baptist (11/25/07)         174       (15-21)       at Wagner (11/20/07)         REBOUNDS       38       at Richmond (11/28/07)         35       vs Houston Baptist (11/25/07)         36       at Richmond (11/28/07)         37       38         38       at Wagner (11/20/07)         39       at Wagner (11/20/07)         38       at Richmond (11/28/07)         39       at Wagner (11/20/07)         39       at Wagner (11/20/07)         39       at Wagner (11/20/07)         39       at Wagner (11/20/07)         39       at Richmond (11/28/07)         39       at Richmond (11/28/07)         39       at Richmond (11/28/07)         39       at Wagner (11/20/07)         39	EREE THROWS MADE		( 0-19)		
FREE THROW ATTEMPTS       21       at Wagner (11/20/07)         I6       vs Houston Baptist (11/25/07)         FREE THROW PERCENTAGE       .938 (15-16) vs Houston Baptist (11/25/07)         .714 (15-21) at Wagner (11/20/07)         REBOUNDS       38         at Richmond (11/28/07)         .714 (15-21) at Wagner (11/20/07)         ASSISTS       19         at Wagner (11/20/07)         ASSISTS         19       at Wagner (11/20/07)         18       vs Houston Baptist (11/25/07)         STEALS       6         BLOCKED SHOTS					
I6       VS Houston Baptist (11/25/07)         FREE THROW PERCENTAGE       .938 (15-16) vs Houston Baptist (11/25/07)         .714 (15-21) at Wagner (11/20/07)       .714 (15-21) at Wagner (11/20/07)         REBOUNDS       38       at Richmond (11/28/07)         ASSISTS       19       at Wagner (11/20/07)         I8       vs Houston Baptist (11/25/07)         ASSISTS       19       at Wagner (11/20/07)         I8       vs Houston Baptist (11/25/07)         BLOCKED SHOTS       6       vs Houston Baptist (11/25/07)         2       at Richmond (11/28/07)         2       at Wagner (11/20/07)         2       at Wagner (11/20/07)         2       at Wagner (11/20/07)         15       at Wagner (11/20/07)         14       at Richmond (11/28/07)         14       at Richmond (11/28/07)         15       at Wagner (11/20/07)         14       vs Houston Baptist (11/25/07)         15       at Wagner (11/20/07)         14       vs Houston Baptist (11/25/07)         20       at Wagner (11/20/07)	EREE THROW ATTEMPTS	21			
FREE THROW PERCENTAGE       .938 (15-16) vs Houston Baptist (11/25/07)         .714 (15-21) at Wagner (11/20/07)         REBOUNDS       38 at Richmond (11/28/07)         .35 vs Houston Baptist (11/25/07)         ASSISTS       19 at Wagner (11/20/07)         .88 vs Houston Baptist (11/25/07)         .714 (15-21) at Wagner (11/20/07)         .715 (14) vs Houston Baptist (11/25/07)         .720 (14) Wagn		16			
.714 (15-21) at Wagner (11/20/07)         REBOUNDS	FREE THROW PERCENTAGE	-			
REBOUNDS					
35       vs Houston Baptist (11/25/07)         ASSISTS       19       at Wagner (11/20/07)         18       vs Houston Baptist (11/25/07)         STEALS       6       vs Houston Baptist (11/25/07)         6       at Wagner (11/20/07)         8LOCKED SHOTS       2       at Richmond (11/28/07)         2       at Wagner (11/20/07)         2       at Wagner (11/20/07)         2       at NC State (11/15/07)         15       at Wagner (11/20/07)         14       at Richmond (11/28/07)         14       vs Houston Baptist (11/25/07)         15       at Wagner (11/20/07)	REBOUNDS				
ASSISTS       19       at Wagner (11/20/07)         18       vs Houston Baptist (11/25/07)         STEALS       6       vs Houston Baptist (11/25/07)         6       at Wagner (11/20/07)         8       vs Houston Baptist (11/25/07)         6       at Wagner (11/20/07)         8       at Wagner (11/20/07)         8       at Wagner (11/20/07)         9       at Wagner (11/20/07)         10       2         11       at Wagner (11/20/07)         12       at Wagner (11/20/07)         13       at Wagner (11/20/07)         14       at Richmond (11/28/07)         14       vs Houston Baptist (11/25/07)         14       vs Houston Baptist (11/25/07)         14       vs Houston Baptist (11/20/07)         14       vs Houston Baptist (11/20/07)		35			
STEALS	ASSISTS	19			
6       at Wagner (11/20/07)         BLOCKED SHOTS       2         at Richmond (11/28/07)         2       at Wagner (11/20/07)         2       at Wagner (11/20/07)         2       at NC State (11/15/07)         15       at Wagner (11/20/07)         14       at Richmond (11/28/07)         14       vs Houston Baptist (11/25/07)         15       at Wagner (11/20/07)		18		vs	Houston Baptist (11/25/07)
BLOCKED SHOTS	STEALS	6		vs	Houston Baptist (11/25/07)
2       at Wagner (11/20/07)         2       at NC State (11/15/07)         2       at NC State (11/15/07)         15       at Wagner (11/20/07)         14       at Richmond (11/28/07)         14       vs Houston Baptist (11/25/07)         14       at Wagner (11/20/07)         14       vs Houston Baptist (11/25/07)         14       at Wagner (11/20/07)		6		at	Wagner (11/20/07)
2       at NC State (11/15/07)         TURNOVERS       15       at Wagner (11/20/07)         14       at Richmond (11/28/07)         14       vs Houston Baptist (11/25/07)         14       at Wagner (11/20/07)         14       vs Houston Baptist (11/25/07)         15       at Wagner (11/20/07)	BLOCKED SHOTS				
TURNOVERS       15       at Wagner (11/20/07)         14       at Richmond (11/28/07)         14       vs Houston Baptist (11/25/07)         14       vs Houston Baptist (11/25/07)         14       at Wagner (11/20/07)					
14at Richmond (11/28/07)14vs Houston Baptist (11/25/07)FOULS20at Wagner (11/20/07)					
14         vs Houston Baptist (11/25/07)           FOULS         20         at Wagner (11/20/07)	TURNOVERS				
FOULS					
19 at NC State (11/15/07)	FOULS	-			
		19		at	NC State (11/15/07)

Opponent - GAME HIGHS

POINTS	88		at	Wagner (11/20/07)
	70			Houston Baptist (11/25/07)
	68			Georgetown (11/10/07)
	66			NC State (11/15/07)
	58			Richmond (11/28/07)
FIELD GOALS MADE	32		at	Wagner (11/20/07)
	25		vs	Houston Baptist (11/25/07)
FIELD GOAL ATTEMPTS	59		vs	Houston Baptist (11/25/07)
	57		at	Wagner (11/20/07)
FIELD GOAL PERCENTAGE				Wagner (11/20/07)
	. 500	(24-48)		Georgetown (11/10/07)
3 PT FIELD GOALS MADE	14			Richmond (11/28/07)
	9			Georgetown (11/10/07)
3 PT FG ATTEMPTS	29			Richmond (11/28/07)
	26			Georgetown (11/10/07)
3 PT FG PERCENTAGE				Richmond (11/28/07)
		( 6-17)		Wagner (11/20/07)
FREE THROWS MADE	18			Wagner (11/20/07)
	14			Houston Baptist (11/25/07)
FREE THROW ATTEMPTS	28			Wagner (11/20/07)
	18			Houston Baptist (11/25/07)
	18			NC State (11/15/07)
FREE THROW PERCENTAGE				
		(14-18)		Houston Baptist (11/25/07)
REBOUNDS	42			NC State (11/15/07)
ACCTCTC	38			Wagner (11/20/07)
ASSISTS	20			Wagner (11/20/07)
CTEN C	16			Richmond (11/28/07)
STEALS	9 7			Richmond (11/28/07)
				Wagner (11/20/07)
	7			Georgetown $(11/10/07)$
BLOCKED SHOTS	8 7			Richmond (11/28/07)
TURNOVERS	16			NC State (11/15/07)
	16			Wagner (11/20/07) Georgetown (11/10/07)
FOULS	14			Wagner (11/20/07)
FUUL3	10			NC State (11/15/07)
	1/		ai	NC State (11/13/0/)

# William and Mary - GAME LOWS

POINTS	47 at NC State (11/15/07)
	53 at Georgetown (11/10/07)
	55 at Richmond (11/28/07)
	79 vs Houston Baptist (11/25/07)
	81 at Wagner (11/20/07)
FIELD GOALS MADE	16 at NC State (11/15/07)
	20 at Georgetown (11/10/07)
	20 at Richmond (11/28/07)
FIELD GOAL ATTEMPTS	51 at Richmond (11/28/07)
	55 at NC State (11/15/07)
FIELD GOAL PERCENTAGE	.291 (16-55) at NC State (11/15/07)
	.357 (20-56) at Georgetown (11/10/07)
3 PT FIELD GOALS MADE	5 at NC State (11/15/07)
	8 at Richmond (11/28/07)
3 PT FG ATTEMPTS	19 at NC State (11/15/07)
	19 at Richmond (11/28/07)
3 PT FG PERCENTAGE	.263 ( 5-19) at NC State (11/15/07)
	.273 ( 9-33) at Georgetown (11/10/07)
FREE THROWS MADE	4 at Georgetown (11/10/07)
	7 at Richmond (11/28/07)
FREE THROW ATTEMPTS	7 at Georgetown (11/10/07)
	11 at Richmond (11/28/07)
FREE THROW PERCENTAGE	.571 ( 4-7 ) at Georgetown (11/10/07)
	.636 ( 7-11) at Richmond (11/28/07)
REBOUNDS	25 at Wagner (11/20/07)
	30 at Georgetown (11/10/07)
ASSISTS	7 at NC State (11/15/07)
	13 at Georgetown (11/10/07)
STEALS	4 at NC State (11/15/07)
	4 at Richmond (11/28/07)
BLOCKED SHOTS	1 at Georgetown (11/10/07)
	1 vs Houston Baptist (11/25/07)
TURNOVERS	10 at NC State (11/15/07)
	11 at Georgetown (11/10/07)
FOULS	13 vs Houston Baptist (11/25/07)
	13 at Richmond (11/28/07)

Opponent - GAME LOWS

POINTS	58 66 68		at	Richmond (11/28/07) NC State (11/15/07) Georgetown (11/10/07)
	70			Houston Baptist (11/25/07)
	88			Wagner (11/20/07)
FIELD GOALS MADE	21			Richmond (11/28/07)
	24 24			Georgetown (11/10/07) NC State (11/15/07)
FIELD GOAL ATTEMPTS	48			Georgetown (11/10/07)
	51			Richmond (11/28/07)
FIELD GOAL PERCENTAGE				Richmond (11/28/07)
				Houston Baptist (11/25/07)
3 PT FIELD GOALS MADE	5			NC State (11/15/07)
	6			Wagner (11/20/07)
	6			Houston Baptist (11/25/07)
3 PT FG ATTEMPTS	17			Wagner (11/20/07)
A DT FC DEDCENTAGE	19			Houston Baptist (11/25/07)
3 PT FG PERCENTAGE				NC State (11/15/07)
FREE THROWS MADE	.316 (			Houston Baptist (11/25/07) Richmond (11/28/07)
FREE THROWS MADE	11			Georgetown (11/10/07)
FREE THROW ATTEMPTS	2			Richmond (11/28/07)
	17			Georgetown $(11/10/07)$
FREE THROW PERCENTAGE	.643 (1			Wagner (11/20/07)
		1-17)	at	Georgetown (11/10/07)
REBOUNDS	26			Richmond (11/28/07)
	31			Houston Baptist (11/25/07)
ASSISTS	9			Houston Baptist (11/25/07)
CTEN C	12			Georgetown (11/10/07)
STEALS	4			NC State (11/15/07)
BLOCKED SHOTS	6 2			Houston Baptist (11/25/07) Houston Baptist (11/25/07)
BLUCKED SHUTS	2			Wagner $(11/20/07)$
TURNOVERS	10			NC State (11/15/07)
	11			Houston Baptist (11/25/07)
FOULS	14			Georgetown (11/10/07)
	15			Houston Baptist (11/25/07)

William and Mary - INDIVIDUAL GAME HIGHS

POINTS	19	Kisielius, Laimis vs Houston Baptist (11/25/07)
	19	Schneider, David vs Houston Baptist (11/25/07)
	18	Sumner, Danny at Wagner (11/20/07)
	18	Schneider, David at Wagner (11/20/07)
	16	Kisielius, Laimis at Georgetown (11/10/07)
FIELD GOALS MADE	6	Schneider, David vs Houston Baptist (11/25/07)
	6	Sumner, Danny at Wagner (11/20/07)
	6	Kisielius, Laimis at Georgetown (11/10/07)
FIELD GOAL ATT	15	Kisielius, Laimis at NC State (11/15/07)
	14	Kisielius, Laimis at Georgetown (11/10/07)
FC DCT (min F mode)		
FG PCT (min 5 made)		Sumner, Danny at Wagner (11/20/07)
		Darnell, Chris vs Houston Baptist (11/25/07)
3 PT FG MADE	4	Mann, Nathan at Richmond (11/28/07)
	4	Schneider, David vs Houston Baptist (11/25/07)
	4	Sumner, Danny at Wagner (11/20/07)
	4	Schneider, David at Wagner (11/20/07)
	4	Schneider, David at Georgetown (11/10/07)
3 PT FG ATTEMPTS	9	Kisielius, Laimis vs Houston Baptist (11/25/07)
	9	Mann, Nathan at Georgetown (11/10/07)
3-PT FG PCT (min 2 made)	.800 ( 4-5 )	Sumner, Danny at Wagner (11/20/07)
		Mann, Nathan at Richmond (11/28/07)
		Schneider, David at Wagner (11/20/07)
		Darnell, Chris at Richmond (11/28/07)
		Stein, Peter at Wagner (11/20/07)
FREE THROWS MADE	6	Kisielius, Laimis vs Houston Baptist (11/25/07)
FREE THROWS MADE	-	
	6	Schneider, David at NC State (11/15/07)
FREE THROW ATT	7	Kisielius, Laimis vs Houston Baptist (11/25/07)
	6	Schneider, David at Wagner (11/20/07)
	6	Kisielius, Laimis at Wagner (11/20/07)
	6	Schneider, David at NC State (11/15/07)
FT PCT (min 3 made)		Schneider, David at NC State (11/15/07)
		Stratton, Chris vs Houston Baptist (11/25/07)
	1.000 ( 3-3 )	Schneider, David vs Houston Baptist (11/25/07)
REBOUNDS	9	Darnell, Chris vs Houston Baptist (11/25/07)
	7	Stratton, Chris at Richmond (11/28/07)
	7	Mann, Nathan at Georgetown (11/10/07)
	7	Schneider, David at Georgetown (11/10/07)
ASSISTS	7	Schneider, David at Richmond (11/28/07)
	7	Kisielius, Laimis at Wagner (11/20/07)
STEALS	2	Schneider, David at Richmond (11/28/07)
	2	Mann, Nathan vs Houston Baptist (11/25/07)
	2	Schneider, David vs Houston Baptist (11/25/07)
	2	Stein, Peter at Wagner (11/20/07)
	2	Mann, Nathan at Wagner (11/20/07)
	2	Schneider, David at NC State (11/15/07)
	2	Schneider, David at Georgetown (11/10/07)
BLOCKED SHOTS	2	Darnell, Chris at Wagner (11/20/07)
BLOCKLD JIIVIJ	2 1	Smith, Alex at Richmond (11/28/07)
	1	Darnell, Chris at Richmond (11/28/07)
	1	Stein, Peter vs Houston Baptist (11/25/07)
	1	Darnell, Chris at NC State (11/15/07)
	1	Sumner, Danny at NC State (11/15/07)
	1	Smith, Alex at Georgetown (11/10/07)

TURNOVERS	4	Kisielius, Laimis at Richmond (11/28/07)
	4	Schneider, David at Georgetown (11/10/07)
FOULS	5	Darnell, Chris at Wagner (11/20/07)
	5	Mann, Nathan at Wagner (11/20/07)
	5	Stein, Peter at NC State (11/15/07)
	5	Hess, Steven at NC State (11/15/07)