K E T BAL

CHRIS DA

MBB CONTACT/ASSOCIATE SID: KRIS SEARS PHONE: 757-221-3368 Fax: 757-221-3412 EMAIL: KASEAR@WM.EDU Game #17 Newark, Del. | Bob Carpenter Center 2008-09 W&M Men's Basketball Schedule William and Mary Tribe (6-10, 1-5 CAA) Overall: 6-10 Home: 4-5 Away: 1-5 Conference: 1-5 AT NOVEMBER at Penn State TV: BTN Delaware Blue Hens (7-10, 1-4 CAA) 14 L, 51-65 16 at Ohio L, 55-74 NORFOLK STATE W, 74-58 19 Saturday | January 17, 2009 Т Noon 22 NAVY L. 99-102 3 OT 25 RADFORD W, 73-53 W&M OPENS THREE-GAME ROAD TRIP AT DELAWARE vs. South Carolina State ^ W, 74-63 28 The William and Mary men's basketball team open the first of two three-29 at Liberty ^ L, 74-80 20T game CAA road trips at Delaware on Saturday, Jan. 17. Tip-off is slated for noon at the Bob Carpenter Center in Newark, Del. The Blue Hen-Tribe tilt will be televised on a trio of Comcast platforms. The broadcast will be available on Comcast DECEMBER SportsNet Mid-Atlantic. Comcast SportsNet Philadelphia and Comcast/Charter at Loyola (Chicago) TV: ESPN Full Court/ESPN360 L, 61-64 2 Sports Southeast. It will be the first and only meeting between the two schools L, 50-66 VCU³ 6 during the regular season. W, 83-50 20 HAVERFORD W&M put a scare into CAA-leading George Mason, overcoming a 12-point HARVARD W, 67-54 31 second half deficit to take the lead, before falling in a narrow defeat, 61-57. The College took a 47-46 lead with 9:24 remaining in the game after trailing 42-30 five JANUARY minutes into the second half. With the game tied at 55, Mason scored six of the 3 at Northeastern * L, 44-60 game's final eight points to pull out the win. Junior Danny Sumner once again led **OLD DOMINION *** 5 L, 50-62 the Tribe in scoring with 17, while fellow classmate David Schneider notched his at UNCW * TV: ESPN Regional/MASN W, 73-59 7 first career double-double with 15 points and 11 rebounds. Delaware dropped its **JAMES MADISON *** 10 L, 65-74 most recent contest to the CAA's other unbeaten team, Northeastern, 67-47, on **GEORGE MASON *** L. 57-61 14 Jan 15 at Delaware * TV: CSN-MA, CSN-P, CSS 12 PM Fans can catch all the action on the Tribe Radio Network with Jay Colley. Bill 17 7 PM 21 at Hofstra McDonald and Charlie Woollum on the call. The broadcast can also be heard live 24 at Drexel * 4 PM over the Internet at TribeAthletics.com. 28 **TOWSON *** 7 PM 31 **GEORGIA STATE * TV: CSS, WSKY** 5 PM **STORY LINES** - In each of the Tribe's last two games, junior guard Danny Sumner has led the FEBRUARY College in scoring. He is averaging 16.5 points per game of the stretch and was 3-of-8 from 3-point range in both contests. 4 NORTHEASTERN * TV: CSN-NE, WSKY 7 PM 7 at VCU * 7:30 PM UNCW * - W&M will look to snap a 10-game losing streak to Delaware. The College has 7 PM 11 not defeated the Blue Hens since 2002 and is without a victory in Newark, Del., at James Madison * 14 7 PM since the 1982-83 season. 18 at Towson * 7 PM 21 ESPNU BRACKETBUSTER 25 at Old Dominion * 7 PM **PROBABLE STARTING LINEUPS** 7 PM 28 DREXEL * WILLIAM AND MARY TRIBE MARCH CAA Tournament First Round (Richmond, Va.) P 6 G CAA Tournament Quarterfinals (Richmond, Va.) 7 G CAA Tournament Semifinals (Richmond, Va.) 8 G CAA Tournament Final (Richmond, Va.) 9 F

^ Liberty Thanksgiving Tournament (Lynchburg, Va.)

* Colonial Athletic Association game

BTN - Big Ten Network

- CSN-MA Comcast SportsNet Mid-Atlantic
- CSN-P Comcast SportsNet Philadelphia
- CSN-NE Comcast SportsNet New England
- MASN Mid-Atlantic Sports Network
- CSS Comcast/Charter Sports Southeast
- WSKY WSKY-TV (Hampton Roads) Channel 4

Home Games are in BOLD CAPS and played at Kaplan Arena

Pos. No.	Name	Ht.	Wt.	CI./EI.	PPG	APG	RPG Other	
G 24	Sean McCurdy	6-1	184	Sr./Jr.	5.7	3.4	2.8	
G 2	David Schneider	6-3	187	Jr./Jr.	14.2	3.0	3.3 .889 FT%	
G 22	Danny Sumner	6-7	215	Jr./Jr.	15.9	1.1	4.7 .356 3FG%	
F 4	Alex Smith	6-5	250	Sr./Jr.	7.3	0.3	3.6	
F 15	Peter Stein	6-9	240	Sr./Sr.	6.1	1.9	4.5	
Delaware	Delaware Blue Hens							
Pos. No.	Name	Ht.	Wt.	CI./EI.	PPG	APG	RPG Other	
F 34	Jim Ledsome	6-9	240	5th/Sr.	5.8	0.9	6.7 2.1 BPG	
G 3	Jawan Carter	5-11	185	Jr./So.	16.9	2.6	2.3 1.4 SPG	
G 11	Alphonso Dawson	6-4	198	So./So.	15.3	0.9	5.2	
G 1	Marc Egerson	6-6	235	5th/Sr.	14.5	2.9	10.5	
G 5	Brian Johnson	5-10	185	Jr./Jr.	9.1	4.2	2.3 .375 3FG%	

STEIN



SCOUTING DELAWARE

Delaware enters the game with the Tribe having lost four straight games in falling to 7-11 overall and 1-5 in CAA play. Most recently, the Blue Hens fell to Northeastern, 67-47, on Thursday night in a game televised on ESPNU. During the stretch, UD also lost games to Towson, Hofstra and UNC Wilmington. The Blue Hens lone CAA victory on the year came over defending league champion VCU at home in early January.

A trio of Delaware players average over 14 points per game led by St. Joseph's transfer Jawan Carter at 16.9 points per game. His scoring average ranks second in the CAA. The 5-11 guard shoots 34.9 percent from 3-point range and also averages. 1.4 steals per game. Sophomore Alphonso Dawson is second on the squad at 15.3 points per game. In two of the Blue Hens last three games, Dawson has led the team in rebounding, pulling down 13 at Hofstra and 10 at UNCW.

Senior Marc Egerson is the only player in the CAA averaging a double-double on the year at 14.5 points and 10.5 rebounds per game. His rebounding average ranks 13th nationally. He shoots 34.2 percent from 3-point range, while also connecting on 75 percent from the free throw line. Junior guard Brian Johnson leads the team in assists at 4.2 per game and 3-point shooting at 37.5 percent, while averaging 9.1 points per contest. Senior forward Jim Ledsome ranks fourth in the CAA and 37th nationally in blocks per game at 2.1. As a team, UD is fourth in the CAA in scoring nearly 70 points per game, but also ranks 11th in scoring defense, giving up 72.1 points per game.

The Blue Hens have won the last 10 meeting between the two schools dating back to 2002. Last season, Delaware won the lone meeting between the programs, 58-51, in Williamsburg. The College's last win over Delaware was during the 2002 season, while its last victory on the road in the sereis came during the 1982-83 season.

TRIBE CAREER VS. DELAWARE

CHRIS D	ARNEL	L													
Date	Starts	Min	FG-A	Pct	3FG-A	Pct	FT-A	Pct	O-D	Tot	Α	то	в	s	Pts
2/15/06		21	3-5	.600	1-2	.500	1-2	.500	4-3	7	3	1	1	1	8
1/13/07		8	1-2	.500	0-1	.000	0-0	.000	0-1	1	0	0	0	0	2
1/2/08	*	21	0-4	.000	0-2	.000	0-0	.000	0-2	2	4	2	0	0	0
Totals	3/1	50-16.7	4-11	.364	1-5	.200	1-2	.500	4-6	10-3.3	5	3	1	1	10-3.3
STEVEN	HESS														
Date	Starts	Min	FG-A	Pct	3FG-A	Pct	FT-A	Pct	O-D	Tot	Α	то	в	s	Pts
1/2/08		15	2-3	.667	0-0	.000	0-0	.000	0-4	4	0	1	0	2	4
Totals	1/0	15-15.0	2-3	.667	0-0	.000	0-0	.000	0-4	4-4.0	0	1	0	2	4-4.0
DAVID S	CHNEID	ER													
Date	Starts	Min	FG-A	Pct	3FG-A	Pct	FT-A	Pct	O-D	Tot	Α	то	в	s	Pts
1/13/07	*	33	2-8	.250	1-5	.200	2-2	1.000	2-0	2	2	1	0	0	7
1/2/08	*	34	0-7	.000	0-6	.000	3-4	.750	1-3	4	2	2	0	0	3
Totals	2/2	67-33.5	2-15	.133	1-11	.091	5-6	.833	3-3	6-3.0	4	3	0	0	10-5.0
PETER S	STEIN														
Date	Starts	Min	FG-A	Pct	3FG-A	Pct	FT-A	Pct	O-D	Tot	Α	то	в	s	Pts
2/15/06		24	2-4	.500	0-0	.000	0-0	.000	2-4	6	1	4	0	0	4
1/13/07	*	13	2-4	.500	0-0	.000	1-2	.500	0-2	2	0	2	0	1	5
1/2/08	*	30	8-9	.889	1-2	.500	6-7	.857	1-7	8	1	3	1	0	23
Totals	3/2	67-22.3	12-17	.706	1-2	.500	7-9	.778	3-13	16-5.3	2	9	1	1	32-10.7
ALEX SM	ИТН														
Date	Starts	Min	FG-A	Pct	3FG-A	Pct	FT-A	Pct	O-D	Tot	Α	то	в	s	Pts
2/15/06		7	1-1	1.000	0-0	.000	0-0	.000	1-3	4	0	0	0	0	2
1/13/07		24	5-9	.556	0-1	.000	6-6	1.000	7-2	9	0	1	0	0	16
Totals	2/0	31-15.5	6-10	.600	0-1	.000	6-6	1.000	8-5	13-6.5	0	1	0	0	18-9.0
DANNY	SUMNER	ર													
Date	Starts	Min	FG-A	Pct	3FG-A	Pct	FT-A	Pct	O-D	Tot	Α	то	в	s	Pts
1/2/08		24	1-7	.143	0-1	.000	2-2	1.000	3-4	7	0	2	1	1	4
Totals	1/0	24-24.0	1-7	.143	0-1	.000	2-2	1.000	3-4	7-7.0	0	2	1	1	4-4.0

DOUBLE-DOUBLES AROUND

Junior guard David Schneider became the third Tribe player this season to register a double-double, finishing with 15 points and 11 rebounds against George Mason on Jan. 14. Fellow classmate Danny Sumner had a double-double earlier this season against Navy, while freshman Quinn McDowell notched a double-double at home in the Tribe's win over Harvard. It marks the first time since the 2003-04 season that three different Tribe players registered a double-double during the season. Going into this season, no Tribe player had accomplished the feat in three seasons. During the 2003-04 season, four different W&M players registered double-doubles. Nick D'Antoni, Zeb Cope, Adam Hess and Corey Cofield each had double-doubles during that campaign.

MEDIA INFORMATION

WILLIAM AND MARY SPORTS INFORMATION

Kris Sears, Assoc. Director (MBB Contact) Office: (757) 221-3368 Cell: (765) 860-1205 E-mail: kasear@wm.edu Fax: (757) 221-3412 Website: www.TribeAthletics.com

CAA TELEPHONIC PRESS CONFERENCES

Members of the media are invited to participate in the CAA weekly telephonic press conference series. The first call will occur on January 5 and run each Monday morning through March 2. CAA coaches will be available to answer questions beginning at 10:00 a.m. The phone number to take part in the call is 866-809-6768. Members of the media should contact Rob Washburn (804-754-1616 x19) at the CAA office with any questions. Comments from the call will also be available on the web at www.caasports.com on Monday afternoons.

10:00am 10:10am	Tom Pecora, Hofstra Bill Coen, Northeastern
10:20am	Anthony Grant, VCU
10:30am	Blaine Taylor, ODU
10:40am	Tony Shaver, W&M
10:50am	Benny Moss, UNCW
11:00am	Matt Brady, JMU
11:10am	Jim Larranaga, MASON
11:20am	Pat Kennedy, Towson
11:30am	Monte' Ross, Delaware
11:40am	Bruiser Flint, Drexel
11:50am	Rod Barnes, Georgia State

WILLIAM AND MARY RADIO NETWORK

Teaming up once again to call all the action of Tribe basketball over the airwaves will be **Jay Colley**, **Charlie Woollum** and **Bill McDonald**. It is the 20th season for Colley and McDonald on the air together, while Woollum joins the crew for the fifth season.

The flagship stations for the radio network are WYTD, 92.3 FM, and WBACH, 107.9 FM. W&M games can be heard on all of the following stations:

WYTD (92.3 FM)	Williamsburg
WBACH (107.9 FM)	Williamsburg
WCLM (1450 AM)	Richmond
WBRG (1050 AM)	Lynchburg

Tribe basketball games can also be heard live via the Internet. Go to the W&M website: **www.TribeAthletics.com** and click on the "Live Audio" link for more information.

ON THE INTERNET

For complete coverage of all 23 of William and Mary's teams on the Internet, go to **www.TribeAthletics. com**. The official site of Tribe athletics features the most recent press releases, statistics and schedule information, as well as the latest basketball game notes and season updates.

VIA CELL PHONE

Fans can have final scores for all W&M sports sent as a text message to a cell phone. "eSCORES" is a free service available from Stretch Internet, the Tribe's Internet broadcast partner. To sign up for this service, go to the W&M web site: **www.TribeAthletics.com** and click on the "eSCORES" link at the top of the page.

TALE OF THE TAPE

SERIES HISTORY Delaware leads 14-6 LAST MEETING..... Delaware won 58-51 (1/2/08)

Overall Stats	W&M	Delaware
Points Per Game	65.6	70.9
Opp. Points Per Game	65.3	72.4
Scoring Differential	+0.3	-1.4
Field Goal Percentage	.420	.414
Opp. Field Goal Percentage	.436	.444
3-Point Percentage	.313	.330
Opp. 3-Point Percentage	.356	.329
Free Throw Percentage	.697	.687
Opp. Free Throw Percentage	.694	.707
Rebounds Per Game	34.9	35.7
Off. Rebounds Per Game	12.1	11.5
Def. Rebounds Per Game	22.8	24.2
Opp. Reb. Per Game	33.3	38.2
Opp. Off. Reb. Per Game	10.7	12.1
Opp. Def. Reb. Per Game	22.6	26.2
Rebound Differential	+1.6	-2.5
Assists Per Game	14.5	12.7
Opp. Assists Per Game	12.9	12.8
Turnovers per game	14.6	14.8
Opp. Turnovers per game	14.8	15.2
Block Shots Per Game	2.3	3.6
Opp. Block Shots Per Game	3.7	2.6
Steals Per Game	6.5	6.6
Opp. Steals Per Game	7.2	5.9
CONFERENCE STATS Points Per Game Opp. Points Per Game Scoring Differential	W&M 56.5 63.7 -7.2	Delaware
Points Per Game Opp. Points Per Game	56.5 63.7	
Points Per Game Opp. Points Per Game Scoring Differential Field Goal Percentage Opp. Field Goal Percentage 3-Point Percentage	56.5 63.7 -7.2 .379 .446 .263	
Points Per Game Opp. Points Per Game Scoring Differential Field Goal Percentage Opp. Field Goal Percentage 3-Point Percentage Opp. 3-Point Percentage Free Throw Percentage	56.5 63.7 -7.2 .379 .446 .263 .413 .723	
Points Per Game Opp. Points Per Game Scoring Differential Field Goal Percentage Opp. Field Goal Percentage 3-Point Percentage Opp. 3-Point Percentage Free Throw Percentage Opp. Free Throw Percentage Rebounds Per Game Off. Rebounds Per Game Opf. Reb. Per Game Opp. Off. Reb. Per Game Opp. Def. Reb. Per Game	56.5 63.7 -7.2 .379 .446 .263 .413 .723 .756 31.0 11.2 19.8 33.3 9.8 23.5	
Points Per Game Opp. Points Per Game Scoring Differential Field Goal Percentage Opp. Field Goal Percentage 3-Point Percentage Opp. 3-Point Percentage Free Throw Percentage Opp. Free Throw Percentage Rebounds Per Game Off. Rebounds Per Game Opp. Reb. Per Game Opp. Off. Reb. Per Game Opp. Off. Reb. Per Game Opp. Def. Reb. Per Game Rebound Differential Assists Per Game	56.5 63.7 -7.2 .379 .446 .263 .413 .723 .756 31.0 11.2 19.8 33.3 9.8 23.5 -2.3 10.5	
Points Per Game Opp. Points Per Game Scoring Differential Field Goal Percentage Opp. Field Goal Percentage J-Point Percentage Opp. 3-Point Percentage Opp. 3-Point Percentage Opp. Free Throw Percentage Opp. Free Throw Percentage Opp. Free Throw Percentage Off. Rebounds Per Game Opf. Reb. Per Game Opp. Off. Reb. Per Game Opp. Opf. Reb. Per Game Opp. Def. Reb. Per Game Rebound Differential Assists Per Game Opp. Assists Per Game	56.5 63.7 -7.2 .379 .446 .263 .413 .723 .756 31.0 11.2 19.8 33.3 9.8 23.5 -2.3 10.5 13.5 13.7	

ON THE ROAD AGAIN

The Tribe will begin one of two three-game CAA road trips when it travels to Delaware on Jan. 17. The Green and Gold will then trek to Hempstead, N.Y. to face Hofstra on Wednesday, Jan. 21, before journeying to Drexel on Saturday, Jan. 24. Later in the CAA schedule, W&M will travel to James Madison on Feb. 14, before playing at Towson on Feb. 18. After a non-conference game in the ESPNU BracketBusters event, the Tribe makes the trip down to Norfolk, Va., to face Old Dominion. Taking the entire CAA schedule into account, there are only four three-game road trips on the slate. Georgia State and UNC Wilmington are the only other CAA schools to play three straight league games on the road this season.

WHAT CAN BROWN DO FOR YOU?

Freshman guard Kendrix Brown has stepped up his offensive production for the Tribe over the last three games. Known for his athleticism and ability on the defensive end through the opening half of the season, the rookie from Norfolk, Va., is starting to show his skill on the offensive end of the court as well. Over the last three games, Brown is averaging eight points per game off the bench. He enjoyed a career night in the Tribe's 74-65 setback to James Madison on Jan. 10 as he tallied his first career double-digit scoring performance with 10 points on 4-of-7 from the floor. He also added a career-best six rebounds to go along with a team-high two steals. Against both UNC Wilmington and George Mason, Brown tallied seven points. He has also shown the ability to knock down the outside shot, hitting on 40 percent of his 3-point attempts on the year.

DOWN BUT NOT OUT

The Tribe has proven to be a resilient group during the 2008-09 season. On four different occasions, the College has trailed by double-digits in the second half only to rally and force overtime or have a chance to tie in the waning seconds. Here is a look at the Tribe comebacks:

- In the Tribe's most recent contest against George Mason, W&M trailed by 42-30 five minutes into the second half, but used a 17-4 run to take a 47-46 with nine minutes to play. The game was tied with two minutes remaining, but Mason scored six of the final eight points in the game to pull out the win. The Tribe had a chance at a tie on a 3-pointer from the right wing with eight seconds remaining, but the attempt came up short.

- Against Navy, the College closed regulation on a 14-2 run to erase at 64-52 deficit with 5:13 remaining. Junior Danny Sumner capped the run with a trey from the left wing with 5.9 seconds remaining to tie the game at 66 and force OT. Freshman Quinn McDowell came up with a big shot as well for W&M. The Mason, Ohio native drilled a longball from the right side with just 2.2 seconds left on the clock to push the game to a third overtime session.

- In the championship game of the Liberty Thanksgiving Classic, the Tribe trailed 56-45 with 3:57 left, but came back to send the game to extra sessions. W&M scored 15 of the final 19 points in the second half to force OT. Junior David Schneider sent the game to overtime with a 3-pointer from the left side with 22.4 seconds remaining.

- During its most recent affair with Loyola (Chicago), W&M trailed 54-42 with 4:41 remaining. The College pulled within three points, 64-61, with 28.1 seconds remaining. The College had a pair of attempts in the final seconds to tie the contest and force overtime, but both chances were off the mark.

SUMNER REGAINING THE STROKE

After failing to scored in double figures in three of four games, junior guard Danny Sumner appears to have regained the stroke that produced five-straight games of 20-plus points earlier this season and placed him among the league leaders in scoring. In the College's last two games against James Madison and George Mason, Sumner led the Tribe in scoring and is averaging 16.5 points per game, while connecting on 37.5 percent from 3-point range. He scored 16 points and added a team-high eight rebounds against JMU, before tallying 17 points, including a trio of 3-point field goals, vs. George Mason. In his four previous games, Sumner was averaging just 6.8 points per game.

ON THE OFFENSIVE GLASS

The Tribe has seen a significant increase in offensive rebounding recently. Through the opening five games of the season, W&M averaged just 8.2 offensive rebounds per game, but over the last 11 contests, the Green and Gold has upped that number to 13.8 per contest. In six of the Tribe's last 11 games, W&M pulled down 16 or more offensive rebounds. Over the previous two seasons combined, W&M only had four games with at least 16 offensive



rebounds. In the Tribe's last two contest against James Madison and George Mason, W&M pulled down more offensive rebounds than its foes, resulting in a significant advantage in second chance points. The College pulled down 19 offensive rebounds against JMU, leading to a 20-4 advantage in second chance points. Versus Mason, the Green and Gold corralled 14 boards on the offensive end and turned it into an 18-6 cushion in second chance points.

STEIN IN CHARGE

Over the last two seasons, senior forward Peter Stein has been regarded as the Tribe's top defender, doing numerous things that do not translate over to the box score. Last season, Stein led the Tribe with 20 charges taken and in rebounding at 4.8 per game. He is well on his way to bettering the charge total during his senior season as he once again tops the team with 17 charges taken, an average of more than one per game. In the College's victory at UNCW, Stein turned in a stout defensive effort with three charges taken and two blocked shots. It was the seventh time in his career he blocked a pair of shots in a game.

MIGHTY QUINN

Over the last seven games, freshman Quinn McDowell has developed into a consistent scoring option for the Tribe. He is averaging 9.9 points and 5.1 rebounds per game, while shooting 53.3 percent from the floor and 80 percent from the free throw line. In three of his last six games, McDowell has scored double-digits, including 12 points in a win at UNCW.

McDowell has made an impact on the Tribe lineup throughout his rookie season. Appearing in all 15 games with one start, the Mason, Ohio native ranks third on the team in scoring at 8.2 points per game. He has led the Tribe bench in scoring on 10 occasions this season, including six double-digit showings against Ohio (11 points), Navy (13 points), Liberty (11 points), Harvard (13 points), Northeastern (12) and UNCW (12). He tallied his first career double-double against Harvard on Dec. 31. Along with his stellar scoring and rebound averages, McDowell tops W&M in field goal percentage at 51.6 percent and is shooting 80.6 percent from the foul line.

BENCH SCORING AND REBOUNDING

A signature of W&M teams under head coach Tony Shaver over the last few seasons has been the College's production off the bench and 2008-09 is no different. The Tribe is outscoring and outrebounding its opponents off the bench this season. W&M is producing 19.4 points and 10.8 rebounds per game off the bench compared to 16.8 points and 9.4 rebounds per game from its opposition. In total, the Green and Gold has outscored its foes in 11 of the College's 15 games, while outrebounding its opponents on 11 occasions.

On 10 occasions this season, the College has produced a double-digit scorer off the bench. Freshman Quinn McDowell has been the College's top reserve this season, averaging 8.2 points and 4.2 rebounds per game. He has topped the Tribe in scoring off the bench on 10 occasions, including six double-digit scoring performances. He has also topped the W&M bench in rebounding on 10 occasions. Here is the look at the Tribe leading reserve scorers and rebounders by game this season:

Dате 11/14 11/16	О рромемт at Penn State at Ohio	LEADING BENCH SCORER Quinn McDowell (5) Quinn McDowell (11)	LEADING BENCH REBOUNDER Marcus Kitts (4) Quinn McDowell (4) Marcus Kitts (4)
11/19	Norfolk State	Matt McFadden (8)	Matt McFadden (3) Marcus Kitts (3)
11/22 11/25	Navy Radford	Quinn McDowell (13) Steven Hess (6)	Quinn McDowell (5) Steven Hess (3) Marcus Kitts (3)
11/28 11/29	vs. SCSU at Liberty	Marcus Kitts (11) Quinn McDowell (11)	Marcus Kitts (4) Quinn McDowell (7) Chris Darnell (7)
12/2	at Loyola	Quinn McDowell (7)	Quinn McDowell (4) Marcus Kitts (4)
12/6 12/20 12/31 1/3 1/5 1/7 1/10 1/14	VCU Haverford Harvard at Northeastern Old Dominion at UNCW James Madison George Mason	Chris Darnell (8) Alex Smith (16) Quinn McDowell (13) Quinn McDowell (12) Quinn McDowell (7) Quinn McDowell (12) Kendrix Brown (10) Quinn McDowell (8)	Chris Darnell (5) Quinn McDowell (8) Quinn McDowell (10) Quinn McDowell (4) Quinn McDowell (3) Quinn McDowell (3) Kendrix Brown (6) Quinn McDowell (3) Kendrix Brown (3)

TRIBE TRENDS

THIDE	INEND	5	
By MONTH In November In December In January In February In March	07-08 1-4 3-3 7-2 3-5 3-2	08-09 3-4 2-2 1-4 0-0 0-0	SHAVER ERA 13-17 16-16 18-37 11-27 4-6
RECORD IN Decided by 5 pts or less Decided by 5-10 pts Decided by 11 or more pts At night (After 6 p.m.) During the day Decided in OT Televised	9-2 4-6 4-8 9-12 8-4 1-0 4-4	0-3 0-2 6-5 4-8 2-2 0-2 1-3	18-20 18-40 31-56 45-71 15-29 3-6 6-18
SCORING Less than 60 points 60-69 points 70-79 points 80-89 points 90-99 points 100 or more points	4-11 5-3 7-1 1-1 0-0 0-0	0-6 1-2 4-1 1-0 0-1 0-0	7-50 16-34 19-14 14-3 5-2 0-0
ALLOWING Less than 60 points 60-69 points 70-79 points 80-89 points 90-99 points 100 or more points	9-5 6-4 2-5 0-2 0-0 0-0	5-0 1-6 0-2 0-1 0-0 0-1	29-11 23-28 10-35 1-19 0-7 0-3
RECORD WHEN Leading at the half Trailing at the half Tied at the half Lead with 5 min. left Trailing with 5 min. left Tied with 5 min. left Three in double digits Four in double digits Five in double digits	7-1 9-15 1-0 12-0 4-15 1-1 9-7 4-1 1-0	4-1 2-6 0-3 6-0 0-10 0-0 2-3 1-1 1-0	39-13 19-83 2-6 52-8 6-93 2-2 25-34 16-10 5-0
SHOOTING FROM THE FIELD 50 percent or better between 40 and 50% Less than 40% Opp. shooting 50% Opp. shoots 40-50% Opp. shoots less than 40% Better than opponent Worse than opponent Hits 8 or more 3-pt. FGs More 3-pt. FG than opp. Shoots 50% from 3-pt. FGs	4-0 10-5 3-11 0-5 8-10 9-1 13-2 4-14 9-8 13-5 3-0	3-0 3-2 0-8 0-0 3-10 3-0 4-0 2-10 2-2 4-2 0-0	22-0 31-46 7-57 1-41 31-50 29-12 51-11 9-88 25-23 33-25 9-4
SHOOTING FROM THE FREE THRO Makes More Than Opp. Makes Less than Opp. Shoots 70% or better Opp. Shoots 70% or better	w Line 12-1 4-14 10-7 9-7	6-3 0-6 4-3 2-5	50-32 9-64 35-46 22-51
REBOUNDING Outrebounding opp. Outrebounded by opp. Wins Offensive glass Loses Offensive glass Wins Defensive glass Loses Defensive glass	5-5 11-10 3-10 13-5 11-2 6-13	4-3 2-6 3-4 2-4 5-1 1-9	36-38 21-57 22-57 36-41 51-28 10-65
TURNOVERS Fewer Turnovers than opp. More Turnovers than opp. 10 or fewer turnovers more than 10 turnovers	11-5 5-6 5-4 12-12	3-4 3-5 1-1 5-9	31-28 26-63 9-10 51-93

SCORING BREAKDOWN

CLASS	Рт я	Рст.
Freshmen	187	17.8
Sophomore	94	9.0
Junior	604	57.5
Senior	165	15.7
Scoring	Р тs	Рст.
Starters	740	70.5
Bench	310	29.5
POINTS IN THE PAINT	Р т ѕ	APG
W&M	414	25.9
Opponents	382	23.9
Points off Turnovers	Р тs	APG
W&M	266	16.6
Opponents	237	14.8
Венсн Scoring	Р тs	APG
W&M	310	19.4
Opponents	268	16.8
FT% Last 5 minutes + OT	FTM-A	Рст.
W&M	93-110	.845
Opponents	74-106	.717
FG% Last 5 minutes + OT	FGM-A	Рст.
W&M	70-161	.435
Opponents	62-133	.466
3FG% Last 5 minutes + OT	3FGM-A	Рст.
W&M	24-66	.364
Opponents	13-38	.342

LEADING SCORERS

10 - **Danny Sumner** (15 at PSU, 12 at Ohio, 24 vs. NSU, 21 vs. RU, 23 at LU, 18 at LUC, 18 vs. VCU, 14 at NU, 16 vs. JMU, 17 vs. Mason)

6 - David Schneider (31 vs. Navy, 22 vs. SCSU, 23 at LU, 16 vs. Harvard, 17 vs. ODU, 17 at UNCW) 1 - Alex Smith (16 vs. Haverford)

LEADING REBOUNDERS

4 - Chris Darnell (6 vs. NSU, 7 vs. RU, 7 vs. SCSU, 7 at LU); Danny Sumner (5 at Ohio, 11 vs. Navy, 5 at NU, 8 vs. JMU)

3 - Quinn McDowell (7 at LU, 8 vs. Haverford, 10 vs. Harvard); Peter Stein (6 vs. NSU, 11 vs. VCU, 4 vs. ODU)

2 - Sean McCurdy (6 at PSU, 4 vs. ODU); David Schneider (4 at UNCW, 11 vs. Mason)

1 - Kendrix Brown (6 at LUC)

LEADING ASSISTS

7 - Sean McCurdy (7 at PSU, 3 at LUC, 8 vs. Haverford, 2 at NU, 4 vs. ODU, 3 at UNCW, 5 vs. JMU) 6 - David Schneider (6 vs. NSU, 6 vs. RU, 4 vs.

SCSU, 7 at LU, 4 vs. VCU, 2 at NU) 3 - Kendrix Brown (5 at Ohio, 5 vs. Navy, 4 vs.

SCSU); Matt McFadden (5 vs. Navy, 4 vs. SCSU); Matt McFadden (5 vs. Navy, 4 vs. SCSU, 3 at UNCW); Peter Stein (3 at LUC, 5 vs. Harvard, 4 vs.Mason)

1 - Chris Darnell (6 vs. NSU); Danny Sumner (3 at LUC)

CLUTCH FREE THROWS

While the Tribe is shooting 69.7 percent from the charity stripe, which ranks fourth in the CAA, on the season, W&M has seen its free throw percent increase dramatically over the final five minutes of regulation and in overtime. The Green and Gold connects on free throws at an 84.5 percent clip during that time frame. Junior guard David Schneider, who leads the CAA at 88.9 percent from the foul line, is a near perfect 29-of-30 from the free throw line in the final five minutes and overtime. Here is a look at how the Tribe has fared from the free throw line over the final five minutes of regulation and in overtime:

Chris Darnell	6-of-6 (1.000)
Alex Smith	3-of-3 (1.000)
David Schneider	29-of-30 (.967)
Quinn McDowell	14-of-15 (.933)
Peter Stein	10-of-12 (.833)
Sean McCurdy	6-of-8 (.750)
Danny Sumner	16-of-22 (.727)
Kendrix Brown	8-of-12 (.667)
Marcus Kitts	1-of-2 (.500)
Total	93-of-110 (.845)

70 PERCENT SHOOTING HALVES

W&M overcame a four-point halftime deficit by shooting 72.7 percent (16-of-22) from the floor in knocking off UNC Wilmington, 73-59, on Jan. 7. It marked the third time under head coach Tony Shaver that the College has shot 70-plus percent from the floor in a half. W&M also pulled the trick in wins at James Madison in 2007 and in the CAA quarterfinals against Old Dominion last season. It marked the 12th time since 1990 that W&M has shot 70-plus percent from the floor in a half. The Green and Gold is 9-3 in those contests. The 70-plus percent second half by the Tribe also was the fifth time it has happened on the road since 1990. Here is a look at W&M 70-plus percent shooting halves since 1990:

.810 (17-21) vs. JMU (1st half) on 3/3/90 in a 93-83 loss* .731 (19-26) vs. ODU (2nd half) on 2/29/92 in a 94-85 loss

.750 (15-20) at GMU (2nd half) on 2/10/93 in an 82-78 win .700 (14-20) vs. Richmond (2nd half) on 2/3/96 in an 81-64 win

.704 (19-27) at JMU (2nd half) on 1/6/96 in a 96-71 win

.714 (15-21) vs. Richmond (2nd half) on 12/5/98 in a 56-55 win

.727 (16-22) vs. UNCW (2nd half) on 12/6/00 in a 75-54 win

.720 (18-25) vs. High Point (2nd half) on 11/17/00 in an 87-62 win

.733 (11-15) at ODU (1st half) on 1/10/01 in a 74-54 loss

.762 (16-21) at JMU (2nd half) on 2/7/07 in a 71-56 win

.737 (14-19) vs. Old Dominion (2nd half) on 3/8/08 in a 63-60 win*

.727 (16-22) at UNCW (2nd half) on 1/7/09 in a 73-59 win

*CAA Tournament

PERFECTION

Junior forward Alex Smith was perfect from the floor for the second time this season in the win at UNCW. The 6-5 forward was 4-of-4 from the field, including a 3-pointer, to finish with nine points in 13 minutes of action. Smith, who started his second straight game against the Seahawks, was also perfect from the field in the Tribe's win over Haverford. In his first game back from injury after missing the opening nine games of the season, Smith was 6-of-6 from the field, including a 3-pointer, to finish with a game-high 16 points against the Fords.

MCDOWELL NAMED CAA ROOKIE OF THE WEEK

Freshman forward Quinn McDowell was named CAA Rookie of the Week on Jan. 5. The 6-5, 195-pounder led W&M in scoring (12.5 ppg) and rebounding (7 rpg) in the Tribe's split against Harvard and Northeastern. He also shot 64.2 percent from the floor and was a perfect 7-of-7 from the free throw line. In the victory over Harvard, McDowell turned in his first collegiate double-double with career marks in points (13) and rebounds (10). He followed that up with 12 points and four rebounds off the bench at Northeastern.



SCHNEIDER FROM DEEP

Junior guard David Schneider ranks second in the CAA in 3-pointers made per game. On the year, Schneider is connecting on 2.7 3-point field goals per game. He drilled five 3pointers against Old Dominion on Jan. 5 and has connected on five or more triples on four occasions this season. He hit a career-high seven 3-pointers against Navy and at Liberty, while also knocking down five 3-pointers against South Carolina State. For his career, he has six games with five or more trifectas. As of Jan. 8, Schneider ranks 62nd nationally in 3-pointers made per game.

MOVING UP THE CAREER STANDINGS

With his five 3-point field goals against Old Dominion, junior David Schneider moved into fifth-place on the Tribe's career 3-pointers made list. He currently has 149 for his career and trails Greg Burzell for fourth on the Tribe's career list by only one trey. In just over two and a half season with the Green and Gold, Schneider has averaged two 3-pointers per game, and at his current pace, he will become the most prolific 3-point shooter in school history. His two 3-pointers per game over his career is the third-best in school history.

5. David Schneider	149	2007-P
 Greg Burzell 	150	1987-89
Randy Bracy	171	1996-99
2. Nathan Mann	215	2005-08
1. Matt Verkey	218	1993-96

DEFENSE A KEY TO SUCCESS

One of the biggest keys to success for the College has been its play on the defensive end. W&M is perfect this season with holding opponents under 60 points this season, improving to 5-0 after its 73-59 win at UNCW. Under head coach Tony Shaver, W&M is 29-11 when allowing opponents to score fewer than 60 points in a game over the last six years. When W&M holds opponents to below 40 percent shooting from the floor, the Tribe is 3-0 in 2008-09 and 12-1 over the last two seasons. In Shaver's six years at the helm, the Green and Gold is 29-12 when holding opponents to a shooting percentage below 40 percent.

STARTERS-BENCH COMPARISON						
Opponent	TOTAL POINTS-REBOUNDS	Points Starters-Bench	REBOUNDS STARTERS-BENCH			
at Penn State	51-27	40-11	18-6			
at Ohio	55-29	33-22	15-11			
Norfolk State	74-36	62-12	22-8			
Navy	99-40	77-22	31-7			
Radford	73-30	61-12	19-9			
vs. S. Carolina St.	74-38	50-24	25-10			
at Liberty	74-49	55-19	26-15			
at Loyola (Chicago)	64-34	43-18	17-12			
VCU	50-38	40-10	22-9			
Haverford	83-39	49-34	17-20			
Harvard	67-50	37-30	28-20			
at Northeastern	44-23	27-17	15-6			
Old Dominion	50-26	41-9	14-9			
at UNCW	73-24	46-27	14-8			
James Madison	65-39	43-22	22-12			
George Mason at Delaware at Hofstra	57-36	36-21	23-11			
at Drexel						
Towson						
Georgia State						
Northeastern						
at VCU						
UNCW						
at James Madison						
at Towson						
ESPN BracketBusters						
at Old Dominion	5					
Drexel						

W&M OPPONENT RATINGS

_		
Теам	RPI.Com *	RATINGS
William & Mary	237	230
Penn State	83	72
Ohio	102	105
Norfolk State	321	317
Navy	122	137
Radford	215	208
South Carolina State	295	304
Liberty	173	162
Loyola (Chicago)	144	161
VCU	69	76
Haverford	-	-
Harvard	209	204
Northeastern	67	84
Old Dominion	213	150
UNC Wilmington	297	318
James Madison	139	128
George Mason	56	73
Delaware	229	242
Hofstra	119	169
Drexel	108	158
Towson	180	225
Georgia State	287	290
	Pomery	08-09
Теам	RATING	RECORD
William & Mary	214	6-10
Penn State	76	13-5

Теам	RATING	Record
William & Mary	214	6-10
Penn State	76	13-5
Ohio	113	9-6
Norfolk State	316	3-11
Navy	174	13-4
Radford	179	8-9
South Carolina State	285	6-8
Liberty	149	12-6
Loyola (Chicago)	196	10-8
VCU	61	12-5
Haverford	-	5-4
Harvard	216	9-6
Northeastern	88	11-5
Old Dominion	133	10-6
UNC Wilmington	315	4-14
James Madison	125	12-6
George Mason	77	13-3
Delaware	242	7-11
Hofstra	187	10-7
Drexel	168	7-8
Towson	264	7-11
Georgia State	271	4-13
* as of Jan. 12		

at of Jan. 15





NAME	The College of William & Mary
LOCATION	Williamsburg, Va.
FOUNDED	1693 (2nd oldest college in U.S.)
ENROLLMENT (INCLUDES	S GRADUATE) 7,625
NICKNAME	Tribe
COLORS	Green, Gold and Silver
ARENA (CAPACITY)	Kaplan Arena
	at William and Mary Hall (8,600)
	NČAA Division I
CONFERENCE	Colonial Athletic Association
PRESIDENT	W. Taylor Reveley
CHANCELLOR	Sandra Day O'Connor
Alma Mater	Stanford, 1950
DIRECTOR OF ATHLETIC	s Terry Driscoll
Alma Mater	Boston College, 1969
TICKET OFFICE PHONE	(757) 221-3340

MEN'S HOOPS INFO

Head Coach	Tony Shaver
Alma Mater	North Carolina, 1976
RECORD AT W&M	61-103 (Sixth Season)
CAREER RECORD 4	19-224 (23rd Season)
ASSISTANT COACHES	
	Carolina State, 2001)
	lount St. Mary's, 2004)
	(North Carolina, 2003)
DIRECTOR OF BASKETBALL OPERAT	
	s (South Florida, 2000)
2007-08 Record	17-16
CONFERENCE RECORD/FINISH	10-8/5th
CAA TOURNAMENT RECORD	3-1 (.750)
	CAA Finalists
STARTERS RETURNING/LOST	3/2
LETTERWINNERS RETURNING/LOST	9/5
FIRST YEAR OF BASKETBALL	1905-06
ALL-TIME RECORD	1071-1228 (.466)

W&M INDIVIDUAL SUPERLATIVES

WOM INDIVIDUAL SUPERLATIVES					
	07-08	08-09			
DOUBLE-DIGIT SCORING GAMES David Schneider Danny Sumner Peter Stein Alex Smith Chris Darnell Quinn McDowell Sean McCurdy Marcus Kitts Kendrix Brown	17 20 8 1 5 - 0	12 13 2 2 6 3 1 1	38 35 18 9 7 6 5 1 1		
20-Point Games David Schneider Danny Sumner Peter Stein	2 0 1	4 5 0	6 5 1		
10-REBOUND GAMES Peter Stein Danny Sumner Quinn McDowell David Schneider	1 0 - 0	1 1 1 1	2 1 1 1		
5-Assist GAMES David Schneider Sean McCurdy Kendrix Brown Chris Darnell Matt McFadden Peter Stein	10 - - 0 - 0	4 3 2 1 1	19 6 2 1 1		
DOUBLE-DOUBLES Quinn McDowell Danny Sumner David Schneider	- 0 0	1 1 1	1 1 1		

SCHNEIDER FROM THE CHARITY STRIPE

Over the last two seasons, junior David Schneider has proven to be one of the best free throw shooters in the CAA. After ranking second in the league in free throw percentage last season at 85.5 percent, Schneider is hitting on a higher percentage this season (88.9 percent) and leads the CAA in the statistical category. As of the latest NCAA rankings released on Jan. 12, Schneider ranks 22nd nationally in free throw shooting. His career free throw percentage of 80.9 (203-of-251) currently ranks sixth in W&M history.

DISHING IT OUT

W&M ranks fourth in the CAA in assists per game at 14.5. The average is the best for the College since 2004 and currently ranks eighth in school history. At its current pace, the Tribe's assist total for the season would ranks among the top five in the program's history. On three occasions, W&M has eclipsed the 20-assist mark. W&M dished out a season-best 23 helpers at Liberty on Nov. 29 and against Haverford on Dec. 20.

An even more impressive stats is W&M's percentage of field goals off assists. According to Kenpom.com (as of Jan. 13), the College ranks 22nd nationally in assist percentage at 63.5 percent. That means that nearly 65 percent of the Tribe's field goals made have come as a result of assists from teammates. The percentage is tops among CAA schools. W&M also ranks fifth in the CAA in assist-to-turnover ratio at 1.0.

TRIUMPHANT RETURN

After missing a total of 38 games over the last two seasons due to injuries, junior forward Alex Smith has made a big return to the W&M lineup in the College's victories over Haverford and Harvard. Smith missed 29 games last season due to injury, including the final 27 of the year after suffering a season-ending injury in December. The injuries carried over to the 2008-09 season, causing him to miss the opening nine games this season, but Smith returned to the Tribe lineup, playing the College's last seven games, while starting each of the last four.

For the season, Smith is averaging 7.3 points and 3.6 rebounds per game. Smith is only averaging 13.7 minutes per game as he works his way back into playing shape, but appeared in a season-best 21 minutes vs. Old Dominion. Smith's numbers projected over 40 minutes of

W&M VS. OPPONENTS

Below is a game-by-game breakdown of how W&M has fared against its opponents in the following categories: Free Throws, Bench Points, Points in the Paint, Second Chance Points and Fast Break Points. W&M stats shown first followed by opponents stats.

Game	FT	BENCH	PAINT	Off TO	2nd Chance	FB
at Penn State	4-11	11-5	24-22	20-19	9-8	7-8
at Ohio	10-12	22-25	22-30	15-15	10-13	4-12
Norfolk State	14-8	12-7	24-28	12-17	5-10	4-6
Navy	15-20	22-20	24-38	19-21	15-17	0-2
Radford	28-9	12-9	22-18	25-5	9-6	2-0
vs. S. Carolina St.	12-6	24-13	26-38	11-14	9-8	10-8
at Liberty	7-23	19-4	26-34	13-22	16-23	2-6
at Loyola (Chicago)	10-10	18-9	28-30	12-8	8-12	8-11
VCU	10-7	10-18	22-12	10-14	9-3	2-4
Haverford	10-1	34-30	44-18	30-14	11-5	12-2
Harvard	15-5	30-34	32-16	12-19	11-10	2-2
at Northeastern	15-11	17-5	14-16	5-12	2-5	4-4
Old Dominion	9-8	9-32	20-18	18-15	9-16	4-0
at UNCW	14-6	27-19	36-16	20-9	5-10	9-4
James Madison	18-27	22-29	26-18	23-14	20-4	6-4
George Mason	7-9	21-9	24-30	21-19	18-6	6-8
at Delaware						
at Hofstra						
at Drexel						
Towson						
Georgia State						
Northeastern						
at VCU						
UNCW						
at James Madison						
at Towson						
ESPN BracketBusters						
at Old Dominion						
Drexel						
Total	198-173	310-268	414-382	266-237	166-156	82-81
7					at Delaware	, 1/17/09



action are impressive. He is averaging 21.2 points and 10.4 rebounds per 40 minutes.

In his first game back from injury vs. Haverford, he equaled a career-high with 16 points on 6-of-6 shooting from the floor. He connected on his only 3-point field goal attempt and finished with four rebounds. Smith tallied 10 points and seven rebounds in W&M's most recent contest against Harvard. The Greenville, S.C., native was 6-of-7 from the free throw line.

Smith was on the brink of a breakout season last year, before receiving a redshirt. During the summer of 2007, Smith competed for the Panamanian National Team at both the Pan American Games as well as the FIBA Americas Championship.

SCHNEIDER PROTECTING THE LEATHER

During his career, junior guard David Schneider has gained a reputation for taking care of the basketball and the 2008-09 season has not been any different. He currently leads in the CAA in assist-to-turnover ratio, while ranking 49th nationally (as of Jan. 12) at 2.2. This season, Schneider has a miniscule turnover rate of one turnover for every 24:22 of game action, which is an improvement from his already solid rate of a turnover every 20:21 minutes last season. Schneider currently has the second-best mark career assist-to-turnover ratio in W&M annals at 1.91. He has 241 career assists compared to just 126 turnovers. On the year, Schneider also ranks 13th in the CAA at three assists per game.

DYNAMIC DUO

The Tribe possesses one of the best 1-2 scoring punches in the CAA in juniors Danny Sumner and David Schneider. The pair currently ranks No. 5 and No. 11, respectively, in the league. W&M is one of three schools in the league with two players among the top 15 in scoring. Sumner is averaging 15.9 points per game, while Schneider is putting in 14.2 points per contest. The duo has accounted for 482 of the Tribe's 1050 points this season, which equates to 45.9 percent. Combined, the pair connects five 3-pointers per game, having knocked down 79 on the year. In all but one game this season, either Sumner or Schneider has led the Tribe in scoring with Sumner leading the way on 10 occasions and Schneider six times.

On four occasions this season, both Sumner and Schneider scored 20 or more points. In W&M's home-opening win over Norfolk State, the duo both scored 20-plus points, becoming the first W&M pair to pull the trick since 2005. In W&M's 3OT loss to Navy, Schneider and Sumner became only the second set of teammates in W&M history to score 30 or more points in the same game. Both turned in career-best totals as Schneider scored a game-high 31 points and Sumner added 30 points. The feat last occurred during the 1967-68 season.

50 PERCENT EQUALS VICTORIES

The Tribe has been flawless under head coach Tony Shaver when it hits on 50 percent or better from the floor, going a combined 22-0 over his six seasons. W&M is 3-0 in 2008-09 when shooting 50 percent from the floor. The Tribe connected on 53.2 percent in wins over Norfolk State and Haverford, before hitting a season-high 57.4 percent at UNC Wilmington. Here is a look at the Tribe's 50-percent or better shooting from the field under Shaver:

11/20/06WagnerW, 77-53.500 (32-64)2/4/06Georgia StateW, 90-73.633 (31-49)1/28/06James MadisonW, 86-68.518 (29-56)12/21/05UNC GreensboroW, 83-73.536 (30-56)11/26/05CampbellW, 93-79.589 (33-56)1/26/05TowsonW, 83-65.521 (25-48)12/1/04LongwoodW, 90-60.500 (30-60)1/28/04at James MadisonW, 99-86.600 (33-55)	Date 1/7/09 12/20/08 11/19/08 2/6/08 1/23/08 1/9/08 12/22/07 2/7/07 1/27/07 1/27/07 1/28/06 12/22/06	Team at UNCW Haverford Norfolk State Hofstra at Drexel James Madison Montreat James Madison Georgia State Hampton UMBC	Result W, 73-59 W, 83-50 W, 74-58 W, 74-62 W, 73-72 (OT) W, 69-66 W, 87-52 W, 71-56 W, 81-65 W, 72-67 W, 70-58	Pct. (FGM-FGA) .574 (27-47) .532 (33-62) .532 (25-47) .529 (27-51) .529 (27-51) .532 (33-62) .540 (27-50) .609 (28-46) .512 (21-41) .500 (21-42)
1/26/04 Old Dominion W, 86-77 .545 (30-55) 12/30/03 Campbell W, 82-67 .500 (29-58) 11/23/03 Liberty W, 91-64 .540 (34-63)	1/28/06 12/21/05 11/26/05 1/26/05 12/1/04 1/28/04 1/26/04 12/30/03	Georgia State James Madison UNC Greensboro Campbell Towson Longwood at James Madison Old Dominion Campbell	W, 90-73 W, 86-68 W, 83-73 W, 93-79 W, 83-65 W, 90-60 W, 99-86 W, 86-77 W, 82-67	.633 (31-49) .518 (29-56) .536 (30-56) .589 (33-56) .521 (25-48) .500 (30-60) .600 (33-55) .545 (30-55) .500 (29-58)

CAA

	CAA		Ove	erall
	W-L	Pct.	W-L	Pct.
George Mason	6-0	1.000	13-3	.813
Northeastern	6-0	1.000	11-5	.688
VCU	5-1	.833	12-5	.706
James Madison	4-2	.667	12-6	.667
Old Dominion	3-3	.500	10-6	.625
Drexel	3-3	.500	7-8	.467
Hofstra	2-4	.333	10-7	.588
Towson	2-4	.333	7-11	.389
Georgia State	2-4	.333	4-13	.235
William and Mary	1-5	.167	6-10	.375
Delaware	1-5	.167	7-11	.389
UNC Wilmington	1-5	.167	4-14	.222

JAN. 10

VCU 68, Hofstra 60 George Mason 61, Old Dominion 53 Northeastern 68, Towson 53 Drexel 63, Georgia State 60 James Madison 74, W&M 65 UNCW 75, Delaware 72

JAN. 13

Old Dominion 73, Georgia State 56

JAN. 14


James Madison 79, UNCW 58 George Mason 61, W&M 57 Drexel 70, Hofstra 52 VCU 78, Towson 71

JAN. 15

Northeastern 67, Delaware 47

JAN. 17

W&M at Delaware Northeastern at Hofstra James Madison at George Mason Towson at Georgia State Old Dominion at VCU Drexel at UNCW	12 PM 12 PM 2 PM 4 PM 4 PM 7 PM
JAN. 20 Delaware at Drexel	7 PM
JAN. 21 VCU at Georgia State UNCW at Old Dominion W&M at Hofstra George Mason at Northeastern Towson at James Madison	7 PM 7 PM 7 PM 7 PM 7 PM 7 PM
JAN. 24 Georgia State at Delaware W&M at Drexel George Mason at VCU UNCW at Towson Hofstra at James Madison Northeastern at Old Dominion	2 PM 4 PM 4 PM 7 PM 7 PM 7 PM
JAN. 27 Delaware at George Mason Northeastern at VCU	7 PM 9 PM
JAN. 28 Georgia State at Drexel Old Dominion at James Madison Hofstra at UNC Wilmington Towson at William & Mary	7 PM 7 PM 7 PM 7 PM





W-L RECORDS OF STARTING LINEUPS

1-3 - McCurdy, Schneider, Sumner, Darnell, Stein (Wvs. Haverford; L - at PSU; at Ohio; at NU) 4-3 - Brown, Schneider, Sumner, Darnell, Stein (W

- NSU, RU, vs. SCSU, vs. Harvard; L - Navy, at LU, at LUC)

0-1 - Brown, Schneider, Sumner, McDowell, Stein (L - vs. VCU)

1-3 - McCurdy, Schneider, Sumner, Smith, Stein (W - at UNCW; L - vs. ODU, vs. JMU, vs. Mason)

TOTAL 3-POINT PLAYS

20 - Quinn McDowell (5); Danny Sumner (4); Sean McCurdy (3); David Schneider (3); Alex Smtih (2); Peter Stein (1); Marcus Kitts (1); Chris Darnell (1)

TOTAL DUNKS

25 - Danny Sumner (15); Marcus Kitts (5); Chris Darnell (3); Peter Stein (1); Steven Hess (1)

TOTAL CHARGES TAKEN

34 - Peter Stein (17); David Schneider (13; Quinn McDowell (2); Chris Darnell (1); Sean McCurdy (1)

CAREER GAMES

PLAYERS	GP	GS
Peter Stein	104	76
Chris Darnell	95	27
David Schneider	75	72
Sean McCurdy [^]	71	14
Danny Sumner	70	39
Alex Smith	68	12
Steven Hess	62	0
JohnMark Ludwick#	29	5
Marcus Kitts	32	0
Quinn McDowell	16	1
Kendrix Brown	15	8
John Treherne	0	0

^ includes 61 games and 6 starts at Arkansas # includes 29 games and 5 starts at UTSA

FREE THROWS VALUABLE TO SUCCESS

Free throw shooting has proven to be another key ingredient in the Tribe's winning recipe over the last few seasons. Getting to the foul line has been a valuable commodity for the Green and Gold. Last season, W&M was 12-1 when connecting on more free throws than its opponent, and so far in 2008-09, the Tribe is 6-3.

Over the last four seasons, W&M is 28-13 when shooting 20 or more free throws in a game. Last season, the College was 9-2 when attempting 20 or more freebies in a contest and the Green and Gold is 4-2 this year when pulling the trick. It is just as important for the Tribe to connect on its free throw opportunities. W&M was 9-1 last season when making more than 15 free throws in a game. Over the last three seasons, the College has posted a 17-8 mark when connecting on 15 or more free throws. The Tribe's record jumps to 12-2 over the last four seasons when hitting on 20-plus free throws.

IMPACT TRANSFER

The College has a strong tradition of impact transfers under the direction of sixth-year head coach Tony Shaver. Hawley Smith served as a two-year captain for the Tribe during the 2005 and 2006 seasons after transferring from Temple, while Adam Payton earned All-CAA honors in 2007 after moving to Williamsburg from Vanderbilt. Payton is currently playing professionally in France. W&M has another impact transferring to the fold this season in junior guard Sean McCurdy, who sat out last season after transferring to the College from Arkansas.

Despite missing part of the season due to various injuries, McCurdy has started eight of his 10 games this season and is averaging 5.7 points, 2.8 rebounds and a team-best 3.4 assists per game. The Jersey City, N.J., native spent his redshirt year and the off season improving his strength and his jump shot. In two seasons at Arkansas, McCurdy appeared in 61 games, while making six starts, in helping the Razorbacks to the NCAA Tournament twice.

MCDOWELL DOUBLE-DOUBLE

Freshman forward Quinn McDowell became the second W&M player this year to register a double-double, finishing with 13 points and 10 rebounds. Both totals were season highs as McDowell became the first Tribe rookie since Corey Cofield in 2004 to register a double-double. Cofield had six double-doubles during his freshman year in 2003-04 on his way to earning CAA Rookie of the Year honors. McDowell was the second and one of only four freshmen in the CAA this season to register a double-double.

LEAD-DEFICIT COMPARISON

Game	LARGEST LEAD	LARGEST DEFICIT	FINAL
at Penn State	Never	-17 (2nd - 15:59)	L, 51-65
at Ohio	2 (1st - 1:09)	-19 (2nd - 1:19)	L, 55-74
Norfolk State	28 (2nd - 13:18)	-2 (1st - 14:41)	W, 74-58
Navy	10 (1st - 7:21)	-12 (2nd - 8:13)	L, 99-102 3OT
Radford	20 (2nd - 0:41)	-6 (1st - 7:11)	W, 73-53
vs. S. Carolina St.	15 (2nd - 1:58)	-2 (1st - 18:51)	W, 74-63
at Liberty	3 (1st - 1:36)	-11 (2nd - 3:57)	L,74-80 2OT
at Loyola (Chicago)	4 (1st - 9:26)	-15 (2nd - 19:44)	L, 61-64
VCU	3 (1st - 15:31)	-21 (2nd - 3:29)	L, 50-66
Haverford	35 (2nd - 0:27)	-3 (1st - 13:36)	W, 83-50
Harvard	13 (2nd - 1:34)	-6 (1st - 6:38)	W, 67-54
at Northeastern	5 (1st - 18:35)	-16 (2nd - 2:09)	L, 44-60
Old Dominion	10 (1st - 6:26)	-15 (2nd - 3:38)	L, 50-62
at UNCW	16 (2nd - 1:32)	-6 (1st - 12:55)	W, 73-59
James Madison	14 (1st - 8:59)	-11 (2nd - 1:47)	L, 65-74
George Mason	3 (1st - 11:51)	-12 (2nd - 15:29)	L, 57-61
at Delaware			
at Hofstra			
at Drexel			
Towson			
Georgia State			
Northeastern			
at VCU			
UNCW			
at James Madison			
at Towson			
ESPN BracketBusters			
at Old Dominion			
Drexel			



THIEVES ON THE COURT

In the victory over Haverford, W&M tallied 16 steals, which were the most for the College since the 1991-92 season. The 16 swipes also tied the third-best total for the Tribe since steals became an official statistic during the 1985-86 season. In total, eight of the 10 Tribe players that saw action against the Fords tallied a steal. Senior Peter Stein, junior Sean Mc-Curdy and freshman Quinn McDowell each finished with three steals, while juniors Alex Smith and David Schneider each registered a pair of swipes. It marks the fifth time since the steals became an official NCAA statistic that W&M has tallied 16 or more in a game. Here is a look at the Tribe's single-game top-5 steals list (since 1985-86):

1) 18 vs. Virginia Wesleyan (11/22/91)

- 2) 17 vs. Marymount (2/4/92)
- 3) 16 vs. Haverford (12/20/08)
- 3) 16 at The Citadel (12/2/98)
- 3) 16 vs. UNC Greensboro (12/4/91)

SCHOOL AND LEAGUE RECORDS FALL

In the Tribe's 80-74 overtime loss at Liberty in the championship game of the Liberty Thanksgiving Classic, W&M set a pair of school and CAA records. The College attempted a program-high 46 3-pointers, bettering the previous mark of 39 set last season in a victory over UNC Wilmington. The total also topped the CAA record of 45 attempted by VCU in 2003 and Navy in 1990. Junior guard David Schneider not only bettered the W&M school record for 3-pointers attempted in a game with 23, but also topped the CAA mark. The previous school mark as well as the CAA record was 16 by W&M's Greg Burzell at Richmond in 1988.

AS TOUGH AS NAILS

Junior guard David Schneider is an all-out type of player, who gives it everything he has game after game. That statement was no more evident than in the Tribe's most recent double-overtime game at Liberty. With less than two minutes remaining in the opening half, Schneider dove out of bounds to save the ball that resulted in a fast-break lay-up for the Tribe. On the dive, Schneider hit a guard rail that surrounded the playing floor and separated the fans from the court. He lost a tooth and needed stitches on two facial cuts. The injury did not impact the junior guard's effectiveness as he came out in the second half and went on to finish with a game-high 23 points on seven 3-pointers. One of those treys came with 22.4 seconds remaining in regulation to tie the game at 60 and send it to OT.

OVERTIME

In the championship game of the Liberty Thanksgiving Classic, W&M played its second multiple overtime game of the season. In fact, the Tribe played a triple overtime game against Navy (Nov. 22) and a double overtime contest vs. Liberty (Nov. 29) in a week time frame. It marked the first time in school history that W&M played a triple OT and double OT game in the same season. The only other time W&M played two multiple OT games in a season was during the 1978-79 season when it played two double OT games against East Carolina and Davidson. Those two games came nine days apart on Jan. 30, 1979 and Feb. 8, 1979.

The Tribe's triple overtime setback to Navy on Nov. 22 marked the fifth time in W&M history that the program played three overtime periods. The Green and Gold also played three OTs in 1949 against George Washington in the Southern Conference Tournament, in 1958 against Richmond, in 1961 against Furman in the Southern Conference Tournament and against Virginia Tech in 1981.

SUMNER FIVE STRAIGHT 20-POINT EFFORTS

Junior wing Danny Sumner became the first W&M player in nearly 40 years to score 20-plus points in five straight games from Nov. 19-29. He tallied his fifth straight game with 20 or more points, pouring in a game-high 23 points in the championship game of the Liberty Classic against the host Flames. During the streak, the Fairfax, Va., native added 20 points against South Carolina State (Nov. 28), 24 vs. Norfolk State (Nov. 19), a career-high 30 points against Navy (Nov. 22) and 21 points vs. Radford (Nov. 25). He became the first Tribe player since Bob Sherwood during the 1969-70 season to tally five straight games of 20 or more points. Sherwood had six consecutive games of 20-plus points against Richmond (21), at Duke (22), George Washington (20), Virginia Tech (23), VMI (22) and Virginia (20).

30 AND 10

Junior Danny Sumner was sensational for the Tribe in its tripled overtime loss to Navy, finishing with the program's first double-double in three seasons with 30 points and 11 rebounds. The fact that makes those numbers more impressive is that its the first time a Tribe player has scored 30 or more points and pulled down 10 or more rebounds in a game since 1961. All-American Jeff Cohen pulled the trick with 49 points and 31 rebounds against Richmond during the 1961 campaign.

TRIBE IN THE CAA RANKINGS

as of Jan. 16

TEAM (TOP 6 ONLY) SCORING DEFENSE 6. W&M	65.3
SCORING MARGIN 6. W&M	+0.3
FREE THROW PERCENTAGE 4. W&M	.697
REBOUNDING OFFENSE 6. W&M	34.9
REBOUNDING DEFENSE 4. W&M	33.3
REBOUNDING MARGIN 5. W&M	+1.6
OFFENSIVE REBOUNDS 6. W&M	12.1
ASSISTS 4. W&M	14.5
ASSIST-TO-TURNOVER RATIO 5. W&M	1.0
3-POINTERS MADE 5. W&M	7.0
INDIVIDUALS SCORING 5. Danny Sumner 11. David Schneider	15.9 14.2
FIELD GOAL PERCENTAGE 11. Danny Sumner	.422
ASSISTS T13. David Schneider	3.0
FREE THROW PERCENTAGE 1. David Schneider	.889
STEALS 8. David Schneider	1.5
3-POINT FIELD GOAL PERCENTAGE 9. Danny Sumner 15. David Schneider	.356 .312
3-POINTERS MADE 2. David Schneider 9. Danny Sumner	2.7 2.3
ASSIST-TO-TURNOVER RATIO T1. David Schneider	2.2
DEFENSIVE REBOUNDS 14. Danny Sumner	3.6
MINUTES PLAYED 4. Danny Sumner 10. David Schneider	34.5 33.5

GAME NOTES



POINTS

- 31 David Schnieder vs. Navy (11/22/08)
- 30 Danny Sumner vs. Navy (11/22/08)
- 24 Danny Sumner vs. Norfolk State (11/19/08)
- 23 David Schneider at Liberty (11/29/08)
- 23 Danny Sumner at Liberty (11/29/08)
- 22 David Schneider vs. S. Carolina St. (11/28/08)
- 21 Danny Sumner vs. Radford (11/25/08)

REBOUNDS

- 11 Peter Stein vs. VCU (12/6/08)
- 11 Danny Sumner vs. Navy (11/22/08)
- 11 David Schneider vs. George Mason (1/14/09)
- 10 Quinn McDowell vs. Harvard (12/31/08)
- 8 Danny Sumner vs. James Madison (1/10/09)
- 8 Quinn McDowell vs. Haverford (12/20/08)

ASSISTS

- 8 Sean McCurdy vs. Haverford (12/20/08)
- 7 Sean McCurdy at Penn State (11/14/08)
- 7 David Schneider at Liberty (11/29/08)
- 6 David Schneider vs. Radford (11/25/08)
- 6 Chris Darnell vs. Norfolk State (11/19/08)
- 6 David Schneider vs. Norfolk State (11/19/08)

STEALS

- 4 David Schneider vs. Radford (11/25/08)
- 4 David Schneider vs. George Mason (1/14/09)
- 3 Sean McCurdy vs. Haverford (12/20/08)
- 3 Peter Stein vs. Haverford (12/20/08)
- 3 Quinn McDowell vs. Haverford (12/20/08)
- 3 David Schneider vs. Navy (11/22/08)
- 3 David Schneider vs. Ohio (11/16/08)

BLOCKED SHOTS

- 2 Chris Darnell vs. Ohio (11/16/08)
- 2 Peter Stein at UNCW (1/7/09)
- 2 Steven Hess at UNCW (1/7/09)

FIELD GOALS MADE

- 11 Danny Sumner vs. Navy (11/22/08)
- 10 Danny Sumner at Liberty (11/29/08)
- 9 David Schnieder vs. Navy (11/22/08)
- 9 Danny Sumner vs. Norfolk State (11/19/08)
- 8 David Schneider vs. S. Carolina St. (11/28/08)

3-POINT FIELD GOALS MADE

- 7 David Schneider vs. Navy (11/22/08)
- 7 David Schneider at Liberty (11/29/08)
- 5 David Schneider vs. Old Dominion (1/5/09)
- 5 David Schneider vs. S. Carolina St. (11/28/08)
- 4 Danny Sumner vs. Navy (11/22/08)
- 4 Danny Sumner at Loyola (Chicago) (12/2/08)

FREE THROWS MADE

- 9 Danny Sumner at Northeastern (1/3/09)
- 8 Chris Darnell vs. Radford (11/25/08)
- 8 David Scheider vs. Radford (11/25/08)
- 6 Quinn McDowell vs. James Madison (1/10/09)
- 6 Alex Smith vs. Harvard (12/31/08)

SUMNER NAMED CAA PLAYER OF THE WEEK

Junior Danny Sumner was named Colonial Athletic Association co-Player of the Week on Nov. 24. The 6-7 wing averaged 27 points and eight rebounds per game in the Tribe's first two home games of the season and shared the honor with Northeastern's Matt Janning.

In the home-opener against Norfolk State, Sumner scored a then-career high 24 points on 9-of-13 shooting from the floor in leading the College to a 74-58 win. The Fairfax, Va., native followed that performance by eclipsing his career mark for the second straight night, scoring 30 points and pulling down 11 rebounds. It was the first W&M double-double in three seasons. Sumner was 11-of-22 from the floor and 4-of-9 from 3-point range against the Midshipmen. With just five seconds remaining in regulation, the Tribe junior knocked down a trey from the left side to cap a 12-point W&M rally and send the game to OT. For the week, Sumner shot 60.6 percent (20-of-35) from the floor and 50 percent (7-of-14) from 3-point range.

SCHNEIDER IN THE RECORD BOOKS

Junior David Schneider has already etched his name into the Tribe record books in a number of capacities. He ranks among the W&M career leaders in assist-to-turnover ratio, minutes per game, minutes played, 3-pointers made, 3-pointers attempted, 3-point field goal percentage, 3-pointers made per game, assists per game, assists, steals, steals per game and free throw percentage. Here is a look at where Schneider ranks in each category:

Assist-to-Turnover Ratio: 2nd (1.91) Minutes Per Game: 4th (33.0) Minutes Played: 17th (2472) 3-Pointers Made: 5th (149) 3-Pointers Attempted: 4th (463) 3-Point Percentage: 15th (31.8 percent) 3-Pointers Made Per Game: 3rd (1.99) Assists Per Game: 4th (3.21) Assists: 15th (241) Steals Per Game: 9th (1.39) Steals: 15th (104) Free Throw Percentage: 6th (80.9 percent)

LIKE FATHER, LIKE SON

Six current Tribe players are following in their father's footsteps playing athletics collegiately. Senior Peter Stein, juniors David Schneider and Sean McCurdy, sophomores Marcus Kitts and Matt McFadden as well as freshman Quinn McDowell are second-generation college athletes.

Three fathers played basketball collegiately, while three more were college football players. Schneider's father, Jeff, played basketball at Virginia Tech, before being drafted in the fifth round of the 1982 NBA Draft by the Houston Rockets. McCurdy's father, Bob, was an All-American at the University of Richmond after leading the nation in scoring during the 1975 season. McFadden's father, John, played basketball for four years at Rutgers.

Kitts' father, Jon, played college football at Central Michigan from 1978-81, while Mc-Dowell's father, Dave, graduated from W&M in 1985 and played football for current Tribe head coach Jimmye Laycock. Stein's father, Mike, played football at Princeton from 1973-76.

NEW FACES ON STAFF

While every year bring new faces to collegiate programs in form of players, W&M also added two new assistant coaches and a new director of basketball operations during the offseason. Former assistant coaches Dee Vick and Antwon Jackson left W&M for opportunities as the head coach at Hampden-Sydney College and an assistant coach at UMass, respectively. Those two vacancies paved the way for the hiring of Jamion Christian and Jonathan Holmes as assistant coaches. Both young coaches bring experience as both collegiate players and coaches. Coupled with third-year assistant Ben Wilkins, the Tribe's assistant coaching staff is one of the youngest in the country.

Christian spent the last two seasons on staff at Bucknell University. In Christian's first season with the Bison during the 2006-07 campaign, Bucknell finished with a 22-9 mark and advanced to the Patriot League Championship game before falling to Holy Cross. As a player, Christian was the VHSL Group A State Player of the Year at New Kent, before playing at Mount St. Mary's where he was a three-year captain.

Holmes has enjoyed coaching stops at Montreat College and Francis Marion University. He furthers the Tribe's North Carolina connection, having played four years for the Tar Heels. Holmes was runner-up for Indiana's "Mr. Basketball" as a high school senior, before helping North Carolina to the 2000 Final Four.

The Tribe also added David Kontaxis to the program as the director of basketball operations during the offseason. Kontaxis spent seven seasons as a basketball coach at Central High School in Capitol Heights, Md. Each of the last two years, he was the head coach of the Falcon program after spending five season as an assistant.



KYLE GAILLARD, MATT RUM SIGN WITH TRIBE

William and Mary head men's basketball coach Tony Shaver announced the signing of Kyle Gaillard (Huntersville, N.C./North Mecklenburg) and Matt Rum (Chapel Hill, N.C./Loyola Blakefield) to National Letters of Intent. Both players will be eligible to compete for the Tribe during the 2009-10 season.

Kyle Gaillard (Huntersville, N.C./North Mecklenburg)

Gaillard is a three-year letterwinner for Duane Lewis at North Mecklenburg, where he helped propel the Vikings to the MECA-7 regular season championship and a North Carolina 4A Sectional Championship as a junior in 2008. The 6-7 lefty averaged 17 points per game for one of the top teams in the state of North Carolina last season, while shooting 43 percent from 3-point range. He was named to the MECA-7 All-Conference team and received all-region honors.

Gaillard grew four inches between his sophomore and junior years of high school and is listed as a two-star recruit by Scout.com. He was ranked the 47th best small forward prospect in the class of 2009 by ESPN.com. As one of the top underclassmen in the state of North Carolina, Gaillard was invited to participate in the second annual Carolina Challenge in 2008 by national recruiting analyst Dave Telep. Prior to signing with the Tribe, Gaillard gained recruiting interest from Penn State, Michigan, Davidson and Winthrop. He was recently named a McDonald's All-American nominee.

During his high school career, Gaillard was named North Mecklenburg's Most Improved player in 2007. This coming season, he will serve as the Viking's team captain. Also during his high school career, Gaillard was a two-year letterwinner as a pitcher on the North Mecklenburg varsity baseball team.

During his AAU career, Gaillard was a part of six different teams that won North Carolina State Championships. He played for the Carolina Flight 11U-16U and the Charlotte Royals 17U. He participated in the 2008 Hoops Group Elite Camp and was named to two of their Super Seven lists, while playing in the summer event that included over 3,400 athletes. Hoops Group Elite ranked Gaillard the No. 6 in Best Player from Outside the Northeast list and also ranked him No. 3 in Best Players from North Carolina list.

Kyle is the son of Jill and Ted Gaillard and was born on April 15, 1991 in Naperville, III. His father, Ted, played baseball at the University of Delaware from 1977-79. At North Mecklenburg, Kyle was a Junior Marshall for the 2008 Graduating Class and was chosen based on his top 50 academic standing in the junior class of 525 students. As a senior in high school, Kyle was voted homecoming king at North Mecklenburg.

Matt Rum (Chapel Hill, N.C./Loyola Blakefield)

Rum signs with the Tribe as one of the top players in the Baltimore area. As a junior, the 6-3 guard was named to the All MIAA 'A' Conference, All-Baltimore Catholic League and All-Baltimore County. Rum led Loyola Blakefield to the semifinals of the BCL playoffs for the first time since 1998 as he averaged 15.7 points per game, 5.7 rebounds and knocked down 44 3-point field goals. The Baltimore Catholic League is nationally known for its level of play, including producing numerous Division I and NBA players. Rum also was named the MVP of Gilman High School Holiday Tournament as a junior.

During his sophomore year at Loyola, Rum averaged 14.8 points per game, while shooting 40 percent from 3-point range. He highlighted the campaign by knocking down eight 3pointers on his way to a career-high 30 points in a victory over Archbishop Curley. Over his career at Loyola Blakefield, Rum has scored 720 points and knocked down 91 3-point field goals.

Rum also received recruiting interest from Towson, Radford and Boston University. He played AAU basketball for Severna Park/Maryland 3D and is listed as a two-star recruit by Scout.com. Rum grew up in Chapel Hill, N.C., prior to moving to Baltimore for high school. He played AAU for the North Carolina Gators out of Greensboro and helped the program to 13U and 14U state champions.

As a youth, Rum was a ball boy at Duke University in 2000 when the Blue Devils had the likes of current and former NBA players Mike Dunleavy, Jr., Carlos Boozer, Shane Battier and Jason Williams. He is one of the first former Duke ball boys to earn a Division I scholarship to play basketball. Rum also had the opportunity to play HORSE against ESPN college basketball guru and Hall of Famer Dick Vitale during his time as a Blue Devil ball boy.

Matt is the son of Steve and Carol Rum and was born Nov. 9, 1989 in Alexandria, Va. His father, Steve, played professional baseball in Italy and Japan and is currently the senior associate vice president for development and alumni relations at Johns Hopkins Medicine. Along with his athletic exploits, Matt has also been involved with numerous community service projects, including Special Olympics and day camps for Eagle Scouts.

NATIONAL POLLS

ESPN/USA TODAY COACHES POLL (JAN. 12)

ESPN/USA TODAY CO	ACHES POLL	. (JAN. 1
1. Pittsburgh (29)	15-0	773
2. Duke	14-1	729
Wake Forest (2)	14-0	725
Connecticut	14-1	660
Oklahoma	15-1	617
North Carolina	14-2	611
7. UCLA	13-2	576
Syracuse	16-1	560
Clemson	16-0	528
10. Michigan State	13-2	503
11. Texas	12-3	421
Georgetown	11-3	365
Notre Dame	12-3	363
Marquette	15-2	353
Arizona State	14-2	328
16. Xavier	13-2	279
Minnesota	15-1	262
18. Butler	14-1	256
19. Purdue	12-4	182
20. Louisville	11-3	173
21. Baylor	13-2	159
22. Villanova	13-3	110
California	15-2	109
24. Michigan	13-3	78
25. Saint Mary's	15-1	62

RECEIVING VOTES: Arkansas 51, Illinois 47, Memphis 42, Brigham Young 37, Gonzaga 17, Dayton 14, Tennessee 11, Utah State 11, Wisconsin 10, Florida 9, Illinois State 9, West Virginia 7, Davidson 6, Boston College 6, Ohio State 5, Miami (FL) 4, Washington 3, Missouri 2, Texas A&M 1, UNLV 1.

Associated Press Poll (Jan. 12)

ASSOCIATED PRESS POLL	(JAN. 12)	
1. Pittsburgh (70)	15-0	1,798
2. Wake Forest (2)	14-0	1,686
3. Duke	14-1	1,678
 Connecticut 	14-1	1,549
North Carolina	14-2	1,461
6. Oklahoma	15-1	1,440
Michigan State	13-2	1,356
8. Syracuse	16-1	1,232
9. UCLA	13-2	1,222
10. Clemson	16-0	1,153
11. Texas	12-3	1,009
12. Notre Dame	12-3	1,008
13. Georgetown	11-3	908
14. Marquette	15-2	752
15. Xavier	13-2	710
16. Arizona State	14-2	573
17. Butler	14-1	521
18. Minnesota	15-1	508
19. Purdue	12-4	490
20. Louisville	11-3	433
21. Baylor	13-2	364
22. California	15-2	299
23. Villanova	13-3	229
24. Tennessee	10-4	198
25. Michigan	13-3	153

RECEVING VOTES: GONZAGA 137, Arkansas 132, Illinois 115, Memphis 86, Saint Mary's 50, Miami (FL) 25, Florida 25, Wisconsin 24, Brigham Young 18, Davidson 12, West Virginia 12, Boston College 11, Kansas 6, Florida State 5, South Carolina 3, George Mason 2, Oklahoma State 2, Harvard 1, TCU 1, Texas A&M 1, Virginia Military 1, Missouri 1.

ROSTER

BREAKDOWN

BY CLASS FRESHMEN (4): Kendrix Brown, Quinn McDowell, John Treherne

SOPHOMORES (3): Marcus Kitts, John-Mark Ludwick, Matt McFadden

JUNIORS (5): Steven Hess, Sean McCurdy, David Schneider, Alex Smith, Danny Sumner

SENIORS (2): Chris Darnell, Peter Stein

By Height

6-10: Steven Hess 6-9: Chris Darnell, Marcus Kitts, Peter Stein 6-7: Danny Sumner, JohnMark Ludwick 6-5: Quinn McDowell, Alex Smith 6-4: John Treherne 6-3: Kendrix Brown, David Schneider 6-2: Matt McFadden 6-1: Sean McCurdy

ByState

Arizona (1): David Schneider New JERSEY (2): Sean McCurdy, Matt McFadden North Carolina (2): Steven Hess, Marcus Kitts Оню (1): Quinn McDowell SOUTH CAROLINA (1): Alex Smith TEXAS (2): JohnMark Ludwick, Peter Stein VIRGINIA (4): Kendrix Brown, Chris Darnell, Danny Sumner, John Treherne

By Position

GUARDS (8): Kendrix Brown, Sean Mc-Curdy, Quinn McDowell, Matt McFadden, David Schneider, John Treherne

WINGS (2): Quinn McDowell, Danny Sumner

Forwards (7): Steven Hess, Chris Darnell, Marcus Kitts, JohnMark, Ludwick, Alex Smith, Peter Stein, Danny Sumner

NUN	MERICAL					
No.	Name	Pos.	CL./EL.	HT.	WT.	Hometown/High School/Previous School
00	Steven Hess	F	Jr./Jr.	6-10	235	Charlotte, N.C./Gaston Day School
1	Kendrix Brown	G	Fr./Fr.	6-3	205	Norfolk, Va./Norview
2	David Schneider	G	Jr./Jr.	6-3	187	Phoenix, Ariz./Brophy Prep
3	Chris Darnell	F	Sr./Sr.	6-9	230	Stafford, Va./North Stafford
4	Alex Smith	F	Sr./Jr.	6-5	250	Greenville, S.C./Oak Hill Academy (Va.)
12	Matt McFadden	G	Jr./So.	6-2	185	Medford, N.J./Shawnee
15	Peter Stein	F	Sr./Sr.	6-9	240	Houston, Texas/Westbury Christian
20	Quinn McDowell	G/F	Fr./Fr.	6-5	195	Mason, Ohio/Archbishop Moeller
22	Danny Sumner	G/F	Jr./Jr.	6-7	215	Fairfax, Va./Paul VI
24	Sean McCurdy	G	Sr./Jr.	6-1	184	Jersey City, N.J./St. Anthony/Arkansas
25	John Treherne	G	Fr./Fr.	6-4	180	Chesapeake, Va./Norfolk Academy/Fork Union
33	JohnMark Ludwick*	F	So./So.	6-7	210	San Antonio, Texas/Reagan/UT-San Antonio
45	Marcus Kitts	F	So./So.	6-9	225	Holly Springs, N.C./Middle Creek

ALPHABETICAL

Na	Name	Pos.	Сі./Еі.	Hī.	Wt.	Hometown/High School/Previous School
No.						
1	Kendrix Brown	G	Fr./Fr.	6-3	205	Norfolk, Va./Norview
3	Chris Darnell	F	Sr./Sr.	6-9	230	Stafford, Va./North Stafford
00	Steven Hess	F	Jr./Jr.	6-10	235	Charlotte, N.C./Gaston Day School
45	Marcus Kitts	F	So./So.	6-9	225	Holly Springs, N.C./Middle Creek
33	JohnMark Ludwick*	F	So./So.	6-7	210	San Antonio, Texas/Reagan/UT-San Antonio
24	Sean McCurdy	G	Sr./Jr.	6-1	184	Jersey City, N.J./St. Anthony/Arkansas
20	Quinn McDowell	G/F	Fr./Fr.	6-5	195	Mason, Ohio/Archbishop Moeller
12	Matt McFadden	G	Jr./So.	6-2	185	Medford, N.J./Shawnee
2	David Schneider	G	Jr./Jr.	6-3	187	Phoenix, Ariz./Brophy Prep
4	Alex Smith	F	Sr./Jr.	6-5	250	Greenville, S.C./Oak Hill Academy (Va.)
15	Peter Stein	F	Sr./Sr.	6-9	240	Houston, Texas/Westbury Christian
22	Danny Sumner	G/F	Jr./Jr.	6-7	215	Fairfax, Va./Paul VI
25	John Treherne	G	Fr./Fr.	6-4	180	Chesapeake, Va./Norfolk Academy/Fork Union

* must sit out the 2008-09 season as a transfer from Texas-San Antonio

HEAD COACH

Tony Shaver Record at William and Mary Record overall

61-103 (.372)/Sixth season 419-224 (.652)/23rd season

ASSISTANT COACHES

Ben Wilkins (North Carolina State, 2001) - Third Season Jamion Christian (Mt. St. Mary's, 2004) - First season Jonathan Holmes (North Carolina, 2003) - First season

DIRECTOR OF BASKETBALL OPERATIONS

David Kontaxis (South Florida, 2000) - First season

PRONUNCIATION GUIDE

Peter Stein	STYNE
John Treherne	Tree-hern

'08-09 TRIBE BASKETBALL

13



TEAM

Played AP No. 1 team: at #1 Duke, L - 97-61, 12/30/91 Defeated team ranked 2-10 by AP: vs. #2 North Carolina, 78-75, 12/7/77

Defeated team ranked in the AP Top 25: vs. #2 North Carolina, 78-75, 12/7/77

Defeated A.P. top 25 on the road: at #8 West Virginia, 89-76, 3/3/61

W&M INDIVIDUALS

Had a triple-double: Never

Had a double-double: David Schneider (15 pts., 11 rebs.) vs. George Mason, 1/14/09

Had 30-plus points and 10-plus rebounds: Danny Sumner (30 pts., 11 rebs.) vs. Navy, 11/22/08

Four players in double figures: David Schneider (16), Quinn Mc-Dowell (13), Chris Darnell (11) and Alex Smith (10) vs. Harvard, 12/31/08

Five players in double figures: Alex Smith (16), Danny Sumner (14), David Schneider (11), Sean McCurdy (10) and Peter Stein (10) vs. Haverford, 12/20/08

Six players in double figures: Todd Cauthorn (17), Thomas Roberts (14), Brendan Connor, Matt Verkey (13 each), Sean Duff (12), and David Cully (11) vs. Shenandoah, 12/22/92

Scored 30-39 points: Danny Sumner (30) and David Schneider (31) vs. Navy, 11/22/08

Scored 40-49 points: Jeff Cohen (49) vs. Richmond, 2/25/61 Two or more players score 20-29 points in the same game: David Schneider (23) and Danny Sumner (23) at Liberty, 11/29/08

Two or more players score 30-39 points in the same game: Danny Sumner (30) and David Schneider (31) vs. Navy, 11/22/08

Perfect at FT line (10 att.): Adam Hess (12-12) vs. VCU, 1/18/03 Perfect beyond 3-point line (5 att.): Never

Had 15-19 Rebounds: Adam Hess (15) at VCU, 2/25/02

Had 10 or more assists: Nick D'Antoni (11) at George Mason, 1/31/04

Had 6 or more steals: David Schneider (6) vs. Drexel, 2/20/08 Had 5 or more blocked shots: David Cully (10) vs. George Mason, 2/26/96

OPPONENT INDIVIDUALS

Had a triple-double: Michael Anderson (10 pts., 11 rebs., 10 assts.), Drexel, 11/30/85

Had a double-double: Ben Finney (10 pts, 11 rebounds), vs. Old Dominion, 1/5/09

Four players in double figures: Anthony Smith (22), Seth Curry (21), Kyle Ohman (13) and Jesse Sanders (11) at Liberty, 11/29/08

Five players in double figures: Durell Vinson (27 pts.), Mark Porter (22), Jamal Smith (11), Joey Mundweiler (10) and James Ulrich (1), Wagner, 11/20/07

Six players in double figures: Vic Hamilton (24), Jonathan Kerner (16), Deron Rippey (14), Tim Basham (11), Othello Meadows (11), and Tony Parham (11), East Carolina, 2/14/96

Scored 30-39 points: Michael Deloach (32 pts.), Norfolk State, 11/19/08

Scored 40-49 points: Anton Gill (40 pts.), East Carolina, 1/19/94 Two or more players score 20-29 points in the same game: An-

thony Smith (22) and Seth Curry (21), at Liberty, 11/29/08 Perfect at FT line (10 att.): Bill Mayew (14-14), UNCW, 1/29/97 Had 15-19 Rebounds: Vladimir Kuljanin (19 Rebs.), at UNCW, 2/13/08

Had 10 or more assists: T.J. Carter (10), at UNCW, 2/13/08 Had 6 or more steals: Tramayne Hawthorne (6), Drexel, 1/23/08 Had 5 or more blocked shots: Shawn James (8), Northeastern, 2/2/06

W&M FIELD GOAL SHOOTING

Shot 50 percent or better: .574 at UNCW, 1/7/09 Shot 60 percent or better: .609 vs. Georgia State, 1/27/07 Shot 70 percent or better: .746 vs. Virginia Wesleyan, 2/1/84 Made 30-39 field goals: 33 vs. Haverford, 12/20/08 Made 40-49 field goals: 43 vs. George Mason, 2/27/95 Made 50 or more field goals: not since1986-87 Attempted 60-69 field goals: 60 vs. George Mason, 1/14/09 Attempted 70-79 field goals: 70 at Liberty, 11/29/08 Attempted 80-89 field goals: 84 vs. George Mason, 2/12/05 Attempted 90 or more field goals: not since1986-87

OPPONENT FIELD GOAL SHOOTING

Shot 50 percent or better: .500, at George Mason, 2/27/08 Shot 60 percent or better: .614, Navy, 11/28/06 Shot 70 percent or better: .705, Navy, 3/8/85 Made 30-39 field goals: 34, vs. Navy, 11/22/08 Made 40-49 field goals: 40, George Mason, 2/27/95 Made 50 or more field goals: not since 1986-87 Attempted 60-69 field goals: 60, vs. Harvard, 12/31/08 Attempted 70-79 field goals: 75, vs. Navy, 11/22/08 Attempted 80-89 field goals: 80, Kansas State, 11/11/06 Attempted 90 or more field goals: 94, George Mason, 2/27/95

W&M THREE-POINT SHOOTING

Shot 50 percent or better: .667 (10-15) at James Madison, 1/30/08 Shot 60 percent or better: .667 (10-15) at James Madison, 1/30/08 Shot 70-79 percent: .750 vs. Old Dominion, 2/17/01 Made 10-14 3-point field goals: 13 at Liberty, 11/29/08 Made 15 or more 3-pt. field goals: 16 vs. George Mason, 1/24/96 Attempted 20-29 3-point field goals: 25 vs. George Mason, 1/14/09

Attempted 30-39 3-point field goals: 34 vs. Navy, 11/22/08 Attempted 40-49 3-point field goals: 46 at Liberty, 11/29/08

OPPONENT THREE-POINT SHOOTING

Shot 50 percent or better: .500 (13-26) vs. VCU, 12/6/08 Shot 60 percent or better: .615 (8-13) at Ohio, 11/16/08 Shot 70-79 percent: .750 vs. Richmond, 11/30/88 Shot 80 percent or better: .800 vs. Wake Forest, 2/4/91 Made 10-14 3-point field goals: 11 at UNCW, 1/7/09 Made 15 or more 3-point field goals: 17 at VCU, 2/19/03 Attempted 20-29 3-point field goals: 21 vs. Old Dominion, 1/5/09 Attempted 30-39 3-point field goals: 31 at UNCW, 1/7/09

W&M FREE THROW SHOOTING

Shot 80 percent or better: .875 (14-16) at UNCW, 1/7/09 Shot 90 percent or better: .938 (15-16) vs. HBU, 11/25/07 Shot 100 percent: 1.000 (13-13) at Drexel, 2/7/04



Made 20-29 free throws: 28 vs. Radford, 11/25/08 Made 30-39 free throws: 32 vs. Hartford, 11/19/04 Made 40 or more free throws: not since1964 Attempted 10 or fewer free throws: 9 at Liberty, 11/29/08 Attempted 30-39 free throws: 32 vs. Radford, 11/25/08 Attempted 40-49 free throws: 41 vs. Hartford, 11/19/04 Attempted 50-59 free throws: not since 1986-87 Attempted 60 or more free throws: not since1964

OPPONENT FREE THROW SHOOTING

Shot 80 percent or better: .900 (27-30) vs. James Madison, 1/10/09

Shot 90 percent or better: .900 (27-30) vs. James Madison, $1/10/09\,$

Shot 100 percent: 1.000 (17-17) vs. Old Dominion, 1/26/08 Made 20-29 free throws: 27 vs. James Madison, 1/10/09 Made 30-39 free throws: 31 vs. VCU, 1/10/07 Made 40 or more free throws: not since1964 Attempted 10 or fewer free throws: 9 vs. Harvard, 12/31/08 Attempted 30-39 free throws: 30 vs. James Madison, 1/10/09 Attempted 40-49 free throws: 42 at George Mason, 1/3/02 Attempted 50-59 free throws: not since 1986-87 Attempted 60 or more free throws: not since1964

W&M SCORING

Scored 80 or more points: 83 vs. Haverford, 12/20/08 Scored 90 or more points: 99 vs. Navy, 11/22/08 Scored 100 or more points: 101 vs. Elon, 12/22/98 Scored 110 or more points: 116 vs. George Mason, 2/27/94

OPPONENT SCORING

Scored 80 or more points: 90 at Liberty, 11/29/08 Scored 90 or more points: 102 vs. Navy, 11/22/08 Scored 100 or more points: 102 vs. Navy, 11/22/08 Scored 110 or more points: 127 at Virginia Tech, 1/29/73

W&M REBOUNDING

Had 40 or more rebounds: 50 vs. Harvard, 11/31/08 Had 50 or more rebounds: 50 vs. Harvard, 11/31/08 Had 60 or more rebounds: 67 vs. Marymount, 11/29/95

OPPONENT REBOUNDING

Had 40 or more rebounds: 50 vs. Navy, 11/22/08 Had 50 or more rebounds: 50 vs. Navy, 11/22/08 Had 60 or more rebounds: 60 at VMI, 2/10/65

W&M ASSISTS

Had 20 or more assists: 23 vs. Haverford, 12/20/08 Had 30 or more assists: 33 vs. George Mason, 2/27/95

OPPONENT ASSISTS

Had 20 or more assists: 20 at Wagner, 11/20/07 Had 30 or more assists: not since 1964

W&M BLOCKED SHOTS

Had 10 or more blocked shots: 17 vs. George Mason, 2/26/96

OPPONENT BLOCKED SHOTS

Had 10 or more blocked shots: 13 vs. Drexel,1/5/06

W&M STEALS

Had 10 or more steals: 10 vs. James Madison, 1/10/09 Had 15 or more steals: 16 vs. Haverford, 12/20/08

OPPONENT STEALS

Had 10 or more steals: 10 vs. George Mason, 1/14/09 Had 15 or more steals: 15 at Drexel, 1/23/08

MISCELLANEOUS

Two W&M PLAYERS HAD A DOUBLE-DOUBLE IN THE SAME GAME: Adam Hess (23 pts., 10 rebs.) and Zeb Cope (11 pts., 11 rebs.) vs. Towson, 3/5/04

W&M PLAYER LED THE TEAM IN POINTS, REBOUNDS AND ASSISTS IN THE SAME GAME: David Schneider (19 points, 6 rebounds, 5 assists) at George Mason, 2/27/08

W&M PLAYED 2OT:

at Liberty, 11/29/08 (L, 74-80)

W&M PLAYED 3OT: vs. Navy, 11/22/08 (L, 99-102)

W&M PLAYED 4OT: Never

W&M SHOT 70 PERCENT FROM THE FLOOR IN A HALF: .727 (2nd Half 16-of-22) at UNCW, 1/7/09

W&M Shot 60 Percent from the floor in a half: .632 (12-of-19) (2nd half) vs. Norfolk State, 11/19/08

W&M SHOT LESS THAN **30** PERCENT FROM THE FLOOR IN A HALF: .256 (10-of-39) (2nd Half) vs. James Madison, 1/10/09

W&M Held an Opponent Below 10 percent shooting in a half: .091 (2-of-22) (1st Half) James Madison, 1/24/01

W&M Held an Opponent Below 20 percent shooting for the game: .197 (15-of-76), VMI, 1/17/96

W&M OVERCAME A DEFICIT IN THE FINAL FIVE MINUTES TO WIN A GAME: Overcame 48-41 deficit to win 58-57 (Georgia State, N, 3/7/08)

W&M OVERCAME A HALFTIME DEFICIT IN TWO CONSECUTIVE GAMES: Overcame 26-24 deficit to win 70-67 (James Madison, A, 1/30/08) Overcame 32-30 deficit to win 70-66 (UNCW, H, 2/2/08)

W&M OVERCAME A HALFTIME DEFICIT IN THREE CONSECUTIVE GAMES: Overcame 30-27 deficit to win 69-66 (James Madison, H, 1/9/08) Overcame 35-26 deficit to win 60-58 (Georgia State, A, 1/12/08) Overcame 34-22 deficit to win 55-53 (Northeastern, H, 1/16/08)

HEAD COACH TONY SHAVER

TONYSHAVER Head Coach [,] Sixth Season at W&M

nibe

When Tony Shaver accepted the head coaching position at William and Mary in May of 2003, he set his sights on making the Tribe a winning program. Fast-forward five years and the two-time CAA Coach of the Year and National Mid-Major Coach of the Year finalist has led a revival of the Green and Gold program, and last season, took it to the brink of its first-ever CAA title and NCAA Tournament appearance. Despite all the recent success, Shaver's vision and intensity to win has not wavered.

"I do not want anyone to limit the vision of our program," Shaver said. "We expect our teams to win and the last two seasons have been exceptional steps toward where we know our program can be."

In 2007-08, William and Mary posted its first winning season in a decade finishing with a 17-16 ledger. In fact it was only the sixth time in school history that a Tribe team had won 17 or more contests. W&M also finished fifth in the league on the strength of a 10-8 CAA ledger. It marked only the second time in the Tribe's 23-year history in the CAA that it has won doubledigit games. Over the last two seasons, W&M ranks fifth in the league in conference wins with 18. The stat demonstrates the rising success of the Tribe program, given W&M won only 10 CAA games in Shaver's first three seasons at the helm.

In five seasons at the helm of the William and Mary men's basketball program, Tony Shaver has turned the William and Mary men's basketball program into a winner. Over the last two seasons, the program posted back-to-back 15-plus win seasons for the first time in a quarter of a century. The Tribe also put together consecutive seasons with a .500 or better record for the first time in 23 years.

Shaver was voted the 2008 CAA Coach of the Year by the league's media, coaches and sports information directors. The Shaver-led Tribe punctuated the honor by reeling off three-straight last-second wins on its way to the CAA Championship Game. Included in the run was a 56-54 win over regular season champion and No. 1 seed VCU in the semifinals. W&M won three contests to get to the championship game, matching the program's victory total in the tournament from the previous 22 years. As a result of the title game appearance, W&M had its first-ever national televised game and made its first appearance on ESPN.

The Tribe accomplished numerous other milestones during the historic 2007-08 season. W&M established not only school records, but CAA marks for 3-pointers made (257) and attempted (755) in a season. The Tribe also bettered the school standard for 3-pointers per game (7.79), double-digit 3-point efforts in a season (9) and consecutive double-digit 3-point shooting performances (5). Shaver engineered a quartet of double-digit comebacks for the Tribe in 2008, including three straight in wins over James Madison (1/9), at Georgia State (1/12) and against Northeastern (1/16). It marked the first time in school history W&M overcame two-straight double-digit second-half deficits, let alone three. The Tribe's 16-point second-half comeback at Georgia State was the largest deficit that W&M overcame on the road in 15 years. Shaver also reached a coaching milestone of his own on December 31, 2007, winning his 400th collegiate coaching game as the Tribe defeated Fairfield, 71-50, at Kaplan Arena.

W&M demonstrated its mettle as a winning team with not only its ability to overcame deficits, but also with being able to win close games. The Tribe won more than half its games (nine) when trailing at the half. W&M also won nine games by four or fewer points this season, bettering the total (six) from Shaver's first four seasons at the helm of the program. The Tribe put together a six-game CAA winning streak from Jan. 5 through Jan. 23, which marked only the third such league winning streak in Tribe history. Shaver also guided the Tribe to four straight CAA road wins in 2008. It equaled the program's longest CAA mark and was the second-longest single-season road winning streak in school history.

In 2006-07, Shaver earned CollegeInsider.com Colonial Athletic Association Coach of the Year honors after guiding the Tribe to a 15-15 record. It marked just the second time in the last 20 years W&M had won 15 games.



Shaver also led his troops to eight wins during the tough CAA portion; only the third time the Tribe has accomplished that feat. Another telling stat of the progression of the program was the four CAA road victories, highlighted by a 67-63 win over 2006 Final Four participant George Mason. In Shaver's first four seasons, W&M had won only three road affairs.

The 2006-07 season brought about a change in styles for the 31st W&M head coach. After spending much of his career coaching an up-tempo offense, featuring a trapping defense, Shaver switched over to a more perimeter-oriented attack last season. The Tribe offensive scheme now spreads the floor and relies on spacing, effective perimeter shooting and players reading and reacting to teammates' cuts and motion. Defensively, W&M employs a plethora of defensive systems to throw off opposing offenses.

The new style led to the Tribe ranking among the top 50 in the country in 3-point field goal defense as well as holding its opponents to 64.2 points per game, the best mark since the 1997-98 season. The College also established school records for 3-point field goals made and 3-point field goals attempted. The success of the new approach was never more evident than in the Tribe's Feb. 14 victory over eventual National Invitational Tournament participant Drexel, 60-47, in Williamsburg. It was the lowest point production for Drexel in four seasons, and marked the highest ranked team, in terms of RPI, that W&M had defeated since 2001.

There have been individual successes as well for the Green and Gold under Shaver's reign. On five occasions, a W&M player has been named All-CAA under Shaver, while another four have been named to the CAA All-Rookie Team. 2004 graduate Adam Hess, currently playing professionally in France, became the first player in school history to lead the CAA in scoring. An outstanding student and athlete, Hess was named the CAA Male Scholar-Athlete of the Year (for all sports) and was a First-Team Academic All-American and all-conference selection as a senior. Corey Cofield was voted the 2004 CAA Rookie of the Year, leading all freshmen in the league in points, rebounds and field goal percentage. W&M players have also enjoyed success in the classroom under Shaver, as on 10 occasions a Tribe player has been named to the CAA All-Academic team over the last five seasons, including a program-high thee in 2007 and 2008. This past season, junior David Schneider garnered the third CAA Men's Basketball Scholar-Athlete of the Year award under Shaver.

In total, four former W&M athletes who played under Shaver have gone on to or will shortly begin professional careers overseas. Hess is currently playing his second season for Artland in the German Bundesliga. He spent last season in France after earning Second-Team All-Bundesliga honors with Artland in 2007. Fellow 2004 graduate Zeb Cope is in his sixth professional season overseas and third in France. He is playing in the French Pro A League with JDA Dijon Bourgogne. Adam Payton, a 2007 graduate of W&M, completed his first season in 2008 with BC Boncourt in Switzerland and signed with Lille Metropole in the French N1 League. Laimis Kisielius, who graduated last season, will begin his professional career in Europe in the fall.



NOTES

Date Opp

at Penn State

Norfolk State

vs. S. Carolina St.

at Loyola (Chicago)

at Northeastern

James Madison

George Mason

Georgia State

at James Madison

at Old Dominion

ESPN BracketBusters

Northeastern

at Delaware

at Hofstra

at Drexel

Towson

at VCU

UNCW

Drexel

at Towson

Old Dominion

at Ohio

Radford

at Liberty

Haverford

at UNCW

Harvard

VCU

N14

N16

N19

N22 Navv

N25

N28

N29

D2

D6

D20

D31

J3

J5

J7

J10

.114

J17

J21

.124

J28

J31

F4

F7

F11

F14

F18

F21

F25

F28

Min

5

4

4

8

3

1

4

11

6 9

5

FG-A

1-1 1.000

0-1

0-0

3-3 1.000

0-0

0-0

0-5

0-0

1-1

1-2

0-0

Pct

.000

000

.000

.000

.000

000

.500

000

1.000

3FG-A

0-0 .000

0-0 .000

0-0 .000

0-0 .000

0-0 .000

0-0 .000

0-0 .000

0-0 000

0-0 .000

0-0 .000

0-0 000

Appeared in 11 games as a sub in the low post ... Blocked a career-high two shots, while also pulling down of rebounds and adding a two-handed dunk at UNCW ... Saw a season-high 11 minutes off the bench agains and provided solid defense, while pulling down two boards, registering a steal and tallying an assist ... Pullec a season-best four rebounds against Haverford ... Hit his first two free throws of the season against South Ca State ... Provided a much needed spark off the bench with six points and three rebounds in the victory over R ... Helped W&M on a 9-0 second half run to put the game away with back-to-back offensive putbacks ... Con on his only field goal attempt at Penn State, finishing with two points.

HESS' 2008-09 GAME-BY-GAME STATISTICS

FT-A

0-0

0-0

0-0

0-0

2-2

0-0

DNP

DNP

DNP

DNP

0-0

0-0

0-0

0-0

0-0

DNP

Pct

O-D

0-0

0-0

0-0

2-1

0-1

0-0

3-1

1-1

1-1

0-0

0-0

Tot PF

0 0

0 1 0 0 0 0

3 1 4 0 1

0 0 0

4 1 0

2

20

Λ Λ 0 Λ Λ 0

1

0

0 Õ 0 Õ Ó

1 1

2

то в s

> 1 1

0

0 0

0 0

0

0

0

1

0 1 2 0 0

0

1 1 2 0

Ó Ó

Pct

.000

.000

000

.000

.000

.000

000

.000

.000

000

1.000

U I	POINTSSeason6 vs. Radford (11/25/08)Career9 at Georgia State (1/12/08)	
n a pair st ODU d down	FIELD GOALS Season 3 vs. Radford (11/25/08) Career 4 at Georgia State (1/12/08)	
Carolina Radford Inected	FIELD GOAL ATTEMPTS Season 5 vs. Haverford (12/20/08) Career 6 at Georgia State (1/12/08)	
	3-POINT FIELD GOALS Season Career None	
	3-POINT FIELD GOAL ATTEMPTS Season Career 1 vs. Fairfield (12/31/07) 1 at N.C. State (11/15/07) FREE THROWS Season 2 vs. SCSU (11/28/08) Career 2, 6 times, most recently vs. SCSU (11/28/08) FREE THROW ATTEMPTS Season 2 vs. SCSU (11/28/08)	
Pts 2 0 0 2 0 0 0 2 2 0	Career 5 vs. Montreat (12/22/07) REBOUNDS Season 4 vs. Haverford (12/20/08) Career 6 at Georgia State (1/12/08) Assists Season 1, three times, most recently at UNCW (1/7/09) Career 2 at Georgia State (1/12/08) STEALS Season 1 vs. Old Dominion (1/5/09) Career 2, 5 times, most recently at George Mason (2/27/08) BLOCKED SHOTS Season 2 at UNCW (1/7/09) Career 2 at UNCW (1/7/09) Career 2 at UNCW (1/7/09) MINUTES Season 11 vs. Old Dominion (1/5/09) Career 21 vs. James Madison (1/9/08)	

HESS' CAREER STATISTICS Season G-GS Min-Avg FG-A Pct 3FG-A Pct FT-A Pct OR-DR Reb-Avg PF-FO Α то Blk St Pts-Avg 7-16 2006-07 9-17 529 0-0 000 438 4-18 22-10 28-1 5 11 2 25-11 23-0 141-6 1 6 2007-08 28-0 246-8.8 23-40 .575 0-3 .000 9-16 .563 15-43 58-2.1 31-1 7 23 5 12 55-2.0 60-5.5 6-13 0-0 .000 2-2 1.000 7-5 9-0 3 3 2008-09 11-0 .462 12-1.1 6 2 14-1.3 Career 62-0 440-7.1 38-70 .543 0-3 .000 18-34 .529 26-66 92-1.5 68-2 15 40 14 16 94-1.5 HESS' CAA STATISTICS

Season	G-GS	Min-Avg	FG-A	Pct	3⊦G-A	Pct	FI-A	Pct	OR-DR	Reb-Avg	PF-F0	A	10	BIK	St	Pts-Avg
2006-07	13-0	74-5.7	4-5	.800	0-0	.000	0-1	.000	1-10	11-0.8	16-1	4	6	4	2	8-0.6
2007-08	14-0	163-11.6	16-24	.667	0-1	.000	3-5	.600	7-28	35-2.5	17-0	4	16	3	11	35-2.5
2008-09	4-0	31-7.8	2-3	.667	0-0	.000	0-0	.000	2-2	4-1.0	4-0	2	1	2	2	4-1.0
Career	31-0	259-8.4	22-32	.688	0-1	.000	3-6	.500	10-40	50-1.6	37-1	10	23	9	15	47-1.5



SINGLE-GAME HIGHS

NOTES

POINTS Season 10 vs. JMU (1/10/09) Career 10 vs. JMU (1/10/09)
FIELD GOALS Season 4 vs. JMU (1/10/09) Career 4 vs. JMU (1/10/09)
Field Goal Attempts Season 7 vs. Mason (1/14/09) 7 vs. JMU (1/10/09)
Career 7 vs. JMU (1/10/09) 7 vs. Mason (1/14/09) 7 vs. JMU (1/10/09)
3-POINT FIELD GOALS Season 1, six times, most recently
vs. Mason (1/14/09) Career 1, six times, most recently vs. Mason (1/14/09)
3-POINT FIELD GOAL ATTEMPTS Season 2, six times, most recently
vs. Mason (1/14/09) Career 2, six times, most recently vs. Mason (1/14/09)
FREE THROWS
Season 4 at UNCW (1/7/09) Career 4 at UNCW (1/7/09)
FREE THROW ATTEMPTS Season 4, three times, most recently at UNCW (1/7/09)
Career 4, three, most recently at UNCW (1/7/09)
REBOUNDS Season 6, three times, most recently
vs. JMU (1/10/09) Career 6, three times, most recently vs. JMU (1/10/09)
Assists Season 5 vs. Navy (11/22/08)
Season 5 vs. Navy (11/22/08) 5 at Ohio (11/16/08) Career 5 vs. Navy (11/22/08) 5 at Ohio (11/16/08) 5 at Ohio (11/16/08)
STEALS Season 2, three times, most recently
Career 2, three times, most recently vs. JMU (1/10/09) Career 2, three times, most recently vs. JMU (1/10/09)
BLOCKED SHOTS
Season 1, four times, most recently vs. Old Dominion (1/5/09) Career 1, four times, most recently
vs. Old Dominion (1/5/09)
Season 30 vs. Norfolk State (11/19/08) Career 30 vs. Norfolk State (11/19/08)

KIENDRIXBROWN FR. - G - 6-3 - 205 - NORFOLK. N.C./NORVIEW

Over the last three games is averaging eight points per game off the bench for the Tribe ... Finished with seven points, including a 3-point field goal, against Mason ... Scored a career-high 10 points with six rebounds against James Madison ... Led the Tribe with two steals against the Dukes ... Turned in a solid all-around game at UNCW, finishing with seven points, including a perfect 4-of-4 from the free throw line, while also providing the College with a good defensive effort ... Drew the defensive assignment of All-Ivy League guard Jeremy Lin in W&M's win over Harvard and held him to just nine points on 3-of-12 from the floor and 1-of-4 from 3-point range after Lin entered the game averaging 18.6 points per game and shooting averages of 51.9 percent from the floor and 48.8 percent from 3-point range ... Missed the College's game against Haverford with illness ... Led W&M in rebounding with six all on the defensive glass at Loyola (Chicago) ... Dished out a team-high four assists compared to just one turnover to go along with five rebounds against South Carolina State ... Played 30 minutes and turned in an impressive allaround stat line against the Spartans with eight points, four rebounds, three assists and two steals ... Dished out a team-high five assists and pulled down six rebound with his first collegiate blocked shot against Navy ... Limited NSU's leading scorer Corey Lyons to just seven points on 2-of-11 from the floor and 1-of-7 from 3-point range on the defensive end ... A key reserve coming off the bench in the first two games of the season, averaging 12.5 minutes per game ... Scored his first two collegiate points on a pull jumper in the second half against Penn State ... At Ohio, led W&M with five assists compared to zero turnovers in a career-high 18 minutes of action ... Added three rebounds and a steal against the Bobcats.

Career	4, three	e, most recently																		-
		UNCW (1/7/09)					B	ROWN'S 2	2008-09 G	AME-BY-G	AME ST	ATISTICS								
		()	Date	Орр	Min	FG-A	Pct	3FG-/		FT-A	Pct		Tot	PF	Α	то	в	S	Pts	
REBOUNDS	;		N14	at Penn State	7	1-1	1.000	0-0	000. 0	0-0	.000	0-0	0	2	0	1	0	1	2	
Season	6, three times	s, most recently	N16	at Ohio	18	0-2	.000	0-0		0-1	.000	2-1	3	1	5	0	0	1	0	
	VS	. JMU (1/10/09)		Norfolk State	30	3-5	.600	1-3		1-4	.250	0-4	4	1	3	3	0	2	8	
Career		s, most recently		2 Navy	29	0-0	.000	0-0		1-2	.500	2-4	6	4	5	5	1	0	1	
	VS	. JMU (1/10/09)		5 Radford	24	1-4	.250	0-		0-0	.000	0-4	4	1	1	0	1	1	2	
				3 vs. S. Carolina St		1-5	.200	1-1		0-0	.000	2-3	5	2	4	1	0	0	3	
Assists				at Liberty	23	0-3	.000	0-2		1-2	.500	0-4	4	3	1	3	0	1	1	
Season	5 vs. 1	Navy (11/22/08)	• D2			3-6	.500	1-3		0-0	.000	0-6	6	2	1	0	0	0	7	
	5 at	Ohio (11/16/08)	• D6	VCU	23	1-5	.200	0-0	000. 0	0-0	.000	2-1	3	4	2	3	0	2	2	
Career	5 vs. 1	Vavy (11/22/08)	D20	Haverford						DNP			_		-	-				
	5 at	Ohio (11/16/08)		1 Harvard	21	0-3	.000	0-0		3-4	.750	2-3	5	0	2	2	1	0	3	
			J3	at Northeastern	7	1-2	.500	1-1		0-0	.000	0-0	0	1	0	1	0	0	3	
STEALS			J5	Old Dominion	7	0-1	.000	0-0		0-0	.000	1-1	2 1	1	0	0	1	1	0	
Season	2, three times	s, most recently	J7	at UNCW	19	1-1	1.000	1-		4-4	1.000	0-1		1	1	1	0	0	7	
		JMU (1/10/09)	J10	James Madison	22	4-7	.571	0-		2-2	1.000	3-3	6 3	2 2	0 0	1	0	2	10	
Career	2, three times	s, most recently	J14	George Mason	22	3-7	.429	1-1	2 .500	0-0	.000	1-2	3	2	0	1	0	1	7	
	VS	. JMU (1/10/09)	J17 J21	at Delaware at Hofstra																
			J21	at Drexel																
BLOCKED S	Shots		J24 J28	Towson																
Season	1, four times	s, most recently	J31	Georgia State																
		minion (1/5/09)	F4	Northeastern																
Career		s, most recently	F7	at VCU																
		minion (1/5/09)	F11	UNCW																
	V0. 010 D0		F14	at James Madisor	n															
			F18	at Towson																
	0 vs Norfolk S	State (11/19/08)	F21	ESPN BracketBu	sters															
		State (11/19/08)	F25	at Old Dominion																
Juicei U			F28	Drexel																
			,																	
BROV		EER STATIST																		
Seaso		Min-Avg	FG-A	Pct 3FG-			T-A	Pct	OR-DR	Reb-A	<u> </u>	PF-FO	Α	то	Blk	St		ts-Av	<u> </u>	
2008-0		296-19.7	19-52	.365 6-15			2-19	.633	15-37	52-3.	-	27-0	25	22	4	12		56-3.		
Career	r 15-8	296-19.7	19-52	.365 6-15	5.40	0 12	2-19	.633	15-37	52-3.	.5	27-0	25	22	4	12		56-3.	7	

BROWN	J'S CAA	STATISTIC	5													
Season	G-GS	Min-Avg	FG-A	Pct	3FG-A	Pct	FT-A	Pct	OR-DR	Reb-Avg	PF-FO	Α	то	Blk	St	Pts-Avg
2008-09	6-1	100-16.7	10-23	.435	3-6	.500	6-6	1.000	7-8	15-2.5	11-0	3	7	1	6	29-4.8
Career	6-1	100-16.7	10-23	.435	3-6	.500	6-6	1.000	7-8	15-2.5	11-0	3	7	1	6	29-4.8

PLAYER PROFILES: DAVID SCHNEIDER

DAVIDSCHNEIDER

Jr. - G - 6-3 - 187 - Phoenix, Ariz./Brophy Prep



SINGLE-GAME HIGHS

31 vs. Navy (11/22/08)

31 vs. Navy (11/22/08)

9 vs. Navy (11/22/08)

9 vs. Navy (11/22/08)

23 at Liberty (11/29/08)

23 vs. Navy (11/22/08) 23 at Liberty (11/29/08)

23 vs. Navy (11/22/08)

7 at Liberty (11/29/08) 7 vs. Navy (11/22/08) 7 at Liberty (11/29/08)

7 vs. Navy (11/22/08)

23 at Liberty (11/29/08)

23 at Liberty (11/29/08)

8 vs. Radford (11/25/08)

8 vs. Radford (11/25/08)

10 at Old Dominion (1/5/08)

8 vs. Norfolk State (11/19/08)

POINTS

Season

Season

Career

Season

Career

Season

Career

Season

Career

Season

Career

Season

FREE THROWS

FREE THROW ATTEMPTS

FIELD GOALS

FIELD GOAL ATTEMPTS

3-POINT FIELD GOALS

3-POINT FIELD GOAL ATTEMPTS

Career

NOTES

Started every game for the Tribe in the backcourt ... Ranks in the top 12 in the CAA at 14.2 points per game ... Leads the CAA in free throw percentage and assist-to-turnover ratio, while ranking second in 3-pointers made per game ... Ranks 22nd nationally in free throw percentage and 49th in assist-to-turnover ratio (as of Jan. 12) ... Recorded his first career double-double with 15 points and 11 rebounds against George Mason ... Led the Tribe in scoring with 17 points against both ODU and UNCW ... Knocked down five 3-pointers on four occasions this year, including the most recent contest against ODU ... Earned Liberty Thanksgiving Classic All-Tournament team honors, averaging 22.5 points per game at the event, while connecting on 12 3-pointers over the two games ... Set a W&M record with 23 3-pointers attempted against Liberty and knocked down a career-high tying seven ... Tied a career-high with seven assists vs. Liberty ... Required stitches on two cuts and lost a tooth, diving out of bounds at the end of the first half to save the ball for W&M vs. Liberty, but returned to score a game-high 23 points, including the game-tying 3-pointer with 22.4 seconds remaining in regulation ... Hit on a career-best 8-of-8 from the free throw line against Radford ... Registered a season-high four steals against the Highlanders ... Erupted for a career-best 31 points on 7-of-15 from 3-point range to go along with four assists compared to zero turnovers in 48 minutes against Navy ... His 15 3-pointers attempted were a Kaplan Arena record ... Fouled out of his first career game at Ohio and had a team-best three steals ... Currently has the second-best assists-to-turnover ratio in W&M history at 1.91 (241/126) and the fourth-most minutes per game (33.0) in W&M history ... Ranks fifth in W&M history in career 3-pointers made (149) and fourth in career 3-pointers attempted (463) as well as 15th in career 3-point percentage (31.8 percent) ... Ranks third in career 3-pointers made per game (1.99) ... Holds the fourth-best career assist per game total (3.21) and is 15th in total career assists with 241 ... Holds the ninth-best steals per game mark (1.39) and the 16th highest steals total (104) in school history ... Ranks sixth in W&M career free throw percentage (.809) ... Named CAA Men's Basketball Scholar Athlete of the Year as a sophomore in 2008 and garnered CAA All-Academic First-Team honors and CAA All-Championship accolades as well.

			SCH	NEIDER'S 2	008-09	GAME-BY	-GAME ST	TATISTICS								Career	12 at Old Dominion (1/5/08)
Date Opp	Min	FG-A	Pct	3FG-A	Pct	FT-A	Pct	O-D	Tot	PF	Α	то	в	S	Pts	Deserves	
 N14 at Penn State 	31	3-12	.250	2-10	.200	1-2	.500	0-0	0	2	1	1	0	0	9	REBOUNDS	
 N16 at Ohio 	18	1-4	.250	1-2	.500	2-2	1.000	1-1	2	5	0	2	0	3	5	Season	5, three times, most recently
 N19 Norfolk State 	34	5-12	.417	3-7	.429	7-8	.875	0-1	1	4	6	3	1	2	20		vs. Harvard (12/31/08)
 N22 Navy 	48	9-23	.391	7-15	.467	6-6	1.000	0-3	3	4	4	0	0	3	31	Career	9 at Kansas State (11/11/06)
N25 Radford	38	3-12	.250	2-8	.250	8-8	1.000	0-0	0	0	6	0	0	4	16		
N28 vs. S. Carolina St.	35	6-11	.545	5-8	.625	5-7	.714	0-5	5	3	4	1	0	1	22	Assists	
 N29 at Liberty 	45	7-23	.304	7-23	.304	2-2	1.000	1-4	5	4	7	1	0	0	23	Season	7 at Liberty (11/29/08)
D2 at Loyola (Chicago		0-7	.000	0-6	.000	2-2	1.000	0-0	0	4	2	3	0	1	2	Career	7, four times, most recently
• D6 VCU	34	4-14	.286	2-8	.250	0-0	.000	2-2	4	0	4	2	0	0	10	Ourcer	at Liberty (11/29/08)
D20 Haverford	29	4-11	.364	3-9	.333	0-0	.000	0-4	4	0	5	1	0	2	11		at Liberty (11/29/00)
D31 Harvard	39	6-13	.462	2-5	.400	2-2	1.000	1-4	5	2	3	1	0	0	16	_	
• J3 at Northeastern	29	1-8	.125	0-3	.000	0-0	.000	1-1	2	2	2	2	0	2	2	STEALS	
J5 Old Dominion	32	5-11	.455	5-9	.556	2-3	.667	0-3	3	2	0	2	0	0	17	Season	4 vs. Mason (1/14/09)
 J7 at UNCW J10 James Madison 	29 35	5-10	.500	2-4	.500	5-5	1.000	0-4 2-1	4 3	3 3	0	0	0	0	17		4 vs. Radford (11/25/08)
	35 34	3-16 6-15	.188 .400	1-12 1-9	.083 .111	4-5 2-2	.800 1.000	2-1 3-8	3 11	3	2 2	2	0	2 4	11 15	Career	6 vs. Drexel (2/20/08)
J14 George Mason J17 at Delaware	34	0-15	.400	1-9	. ! ! !	2-2	1.000	3-8		4	2	2	0	4	15		
J21 at Hofstra																BLOCKED	SHOTS
J24 at Drexel																Season	1 vs. JMU (1/10/09)
J28 Towson																ocason	1 vs. Norfolk State (11/19/08)
J31 Georgia State																Career	· · · · · · · · · · · · · · · · · · ·
F4 Northeastern																Career	1, three times, most recently
F7 at VCU																	vs. JMU (1/10/09)
F11 UNCW																	
F14 at James Madison																MINUTES	
F18 at Towson																Season	48 vs. Navy (11/22/08)
F21 ESPN BracketBus	ters															Career	48 vs. Navy (11/22/08)
F25 at Old Dominion																	,
F28 Drexel																	

SCHNEIDER'S CAREER STATISTICS

Α	PF-FO	~ <i>'</i>					
	11-10		A T(то	Blk	St	Pts-Avg
69	64-0	6	69 48	48	0	24	211-8.1
124	77-0	12	124 56	56	1	56	360-10.9
48	42-1	4	48 22	22	2	24	227-14.2
241	182-1	1 24	241 12	126	3	104	798-10.6
		1	-				

SCHNEIDER'S CAA STATISTICS

Season	G-GS	Min-Avg	FG-A	Pct	3FG-A	Pct	FT-A	Pct	OR-DR	Reb-Avg	PF-FO	Α	то	Blk	St	Pts-Avg
2006-07	17-15	521-30.6	41-126	.325	27-96	.281	30-45	.667	17-46	63-3.7	41-0	42	27	0	12	139-8.2
2007-08	18-18	627-34.8	51-143	.357	30-94	.319	57-68	.838	18-63	81-4.5	42-0	60	26	0	34	189-10.5
2008-09	6-6	193-32.2	24-74	.324	11-45	.244	13-15	.867	8-19	27-4.5	14-0	10	9	1	8	72-12.0
Career	41-39	1341-32.7	116-343	.338	68-235	.289	100-128	.781	43-128	171-4.2	97-0	110	60	1	54	400-9.8



SINGLE-GAME HIGHS

SINGLE-GAME HIGHS	
POINTS Season 14 vs. Radford (11/25/08) Career 16 vs. Montreat (12/22/07)	
FIELD GOALSSeason5 vs. Harvard (12/31/08)Career7 vs. Montreat (12/22/07)	
FIELD GOAL ATTEMPTS Season 7 vs. Harvard (12/31/08) 7 at Penn State (11/14/08) Career 11 vs. Montreat (12/22/07) 11 at Wagner (11/20/07)	
3-POINT FIELD GOALS Season 2, three times, most recently at Liberty (11/29/08) Career 2, five times, most recently at Liberty (11/29/08)	
3-POINT FIELD GOAL ATTEMPTS Season 6 at Penn State (11/14/08) Career 6 at Penn State (11/14/08)	
FREE THROWSSeason8 vs. Radford (11/25/08)Career8 vs. Radford (11/25/08)	
FREE THROW ATTEMPTSSeason9 vs. Radford (11/25/08)Career9 vs. Radford (11/25/08)	
REBOUNDS Season 7, four times, most recently vs. Harvard (12/31/08) Career 9 at Hampton (12/29/07) 9 vs. Houston Baptist (11/25/07)	
Assists Season 6 vs. Norfolk State (11/19/08) Career 6 vs. Norfolk State (11/19/08)	
STEALS Season 1, four times, most recently vs. Haverford (12/20/08) Career 2 vs. VMI (12/20/07)	
BLOCKED SHOTS Season 2 at Ohio (11/16/08) Career 2, five times, most recently at Ohio (11/16/08)	

SR. - F - 6-9 - 230 - STAFFORD, VA./NORTH STAFFORD



NOTES

Started 11 of his 13 games played this season ... Returned to the Tribe lineup after missing games against Old Dominion, UNCW and James Madison due to injury ... Made each of his last 13 free throws attempted ... A force on the boards recently, leading the Tribe in rebounding in three straight games against Radford, South Carolina State and Liberty with seven rebounds in each contest ... Has pulled down five or more rebounds in eight games this season, including a season-best seven boards on four occasions ... Was 5-of-7 from the floor, including a pair of dunks in finishing with 11 points and seven rebounds against Harvard ... Turned in a nice all-around game with eight points and five rebounds against VCU ... Knocked down two 3-pointers for the second time in three games against Liberty and finished with eight points and four assists before fouling out ... Turned in his best game of the season in the win over Radford, finishing with 14 points and a game-high seven rebounds ... Was 2-of-3 from 3-point range, tying a career-best for treys made in a game, while establishing career marks connecting on 8-of-9 from the charity stripe Totaled five rebounds and knocked down his first two free throws of the season against Navy ... Led W&M in assists (6) and rebounds (6) in the season-opening win over Norfolk State ... His assist total was a career-high compared to just two turnovers ... Equaled his career high with two 3-point field goals against Penn State ... Finished with three assists and a steal against the Nittany Lions as well ... Finished with four points, all in the second half, at Ohio ... Tied a career-high with two blocked shots vs. the Bobcats ... Had an impressive follow-up dunk over a pair of Ohio defenders off a missed jumper in the second half.

3 v3. Raulolu (11/20/00)																	-
9 vs. Radford (11/25/08)				DAI	RNELL'S 20	08-09 G	AMF-RY-C	GAME STA	ATISTICS								
	Date Opp	Min	FG-A	Pct	3FG-A	Pct	FT-A	Pct	O-D	Tot	PF	Α	то	в	s	Pts	
	• N14 at Penn State	29	2-7	.222	2-6	.333	0-0	.000	1-1	2	3	3	10	0	1	6	
four times, most recently	• N16 at Ohio	20	2-7	.667	0-1	.000	0-0	.000	2-1	3	0	0	4	2	0	4	
	N19 Norfolk State	31	2-3 1-3	.333	0-1	.000	0-0	.000	1-5	6	3	6		0	0	2	
vs. Harvard (12/31/08)	N22 Navy	39	1-3	.333	0-2	.000	2-2	1.000	2-3	5	3	1	2 3	0	0	4	
9 at Hampton (12/29/07)		39	2-5				2-2 8-9		2-3 3-4	5	3	1	3	0	1		
ouston Baptist (11/25/07)	N25 Radford			.400	2-3	.667		.889		4	3	3	4	-		14	
	N28 vs. S. Carolina St.	24 37	1-4	.250	1-4	.250	0-0	.000	3-4	7	5	2		0	0	3	
	N29 at Liberty		2-4	.500	2-4	.500	2-2	1.000	3-4		5	4	0	1	1	8	
	 D2 at Loyola (Chicago) 	13	0-2	.000	0-2	.000	0-0	.000	1-1	2	1	0	0	0	0	0	
Norfolk State (11/19/08)	D6 VCU	24	3-4	.750	0-1	.000	2-2	1.000	1-4	5	1	2	0	0	0	8	
Norfolk State (11/19/08)	D20 Haverford	21	2-5	.400	0-2	.000	0-0	.000	1-4	5	3	2 4 2	3	1	1	4	
· · · /	 D31 Harvard 	24	5-7	.714	0-0	.000	1-1	1.000	2-5	7	2		3	0	0	11	
	 J3 at Northeastern 	23	0-3	.000	0-1	.000	0-0	.000	1-2	3	3	0	1	0	0	0	
	J5 Old Dominion						DNP										
four times, most recently	J7 at UNCW						DNP										
vs. Haverford (12/20/08)	J10 James Madison						DNP										
2 vs. VMI (12/20/07)	J14 George Mason	13	0-2	.000	0-1	.000	4-4	1.000	1-1	2	0	0	2	0	0	4	
(,	J17 at Delaware																
	J21 at Hofstra																
	J24 at Drexel																
2 at Ohio (11/16/08)	J28 Towson																
five times, most recently	J31 Georgia State																
at Ohio (11/16/08)	F4 Northeastern																
	F7 at VCU																
	F11 UNCW																
	F14 at James Madison																
39 vs. Navy (11/22/08)	F18 at Towson																
39 vs. Navy (11/22/08)	F21 ESPN BracketBuste	ers															
,,,,,,,,,,,,,,,,,,,,,,,,,,,,,,,,,,,,,,,	F25 at Old Dominion																
	F28 Drexel																
	-																_
L'S CAREER STATIS	TICS																
		-	t FT		D-4	R-DR	Reh-A		PF-FO		то			-			
G-GS Min-Ava	FG-A Pct 3FG-A	P	T FI	- 4	Pct (JK-1)K	Ren-A	va	PF_F()	Δ	то	Blk	St	- F	Pts-Δv	n a	

DARNELL'S CAREER STATI Min-Avg Season G-GS FG-A 3FG-A FT-A Pct OR-DR Reb-Avg Pts-Avg PCI PCI PF-FC BIK SI 2005-06 21-1 237-11.3 23-60 .383 4-18 222 5-8 .625 14-32 46-2.2 5-0 13 13 3 3 55-2.6 28-2 20-52 18 2006-07 292-10.4 .385 .286 8-18 .444 12-37 49-1.8 31-0 20 5 52-1.9 4-14 4 2007-08 33-13 742-22.5 55-138 399 10-45 222 25-34 .735 36-86 122-3.7 55-1 45 50 12 9 145-4.4 2008-09 13-11 329-25.3 21-52 .404 7-28 .250 19-20 .950 22-39 61-4.7 28-1 27 21 4 68-5.2 4 Career 95-27 1600-16.8 119-302 .394 25-105 .238 57-80 84-194 278-2.9 119-2 103 105 24 19 320-3.4 .713

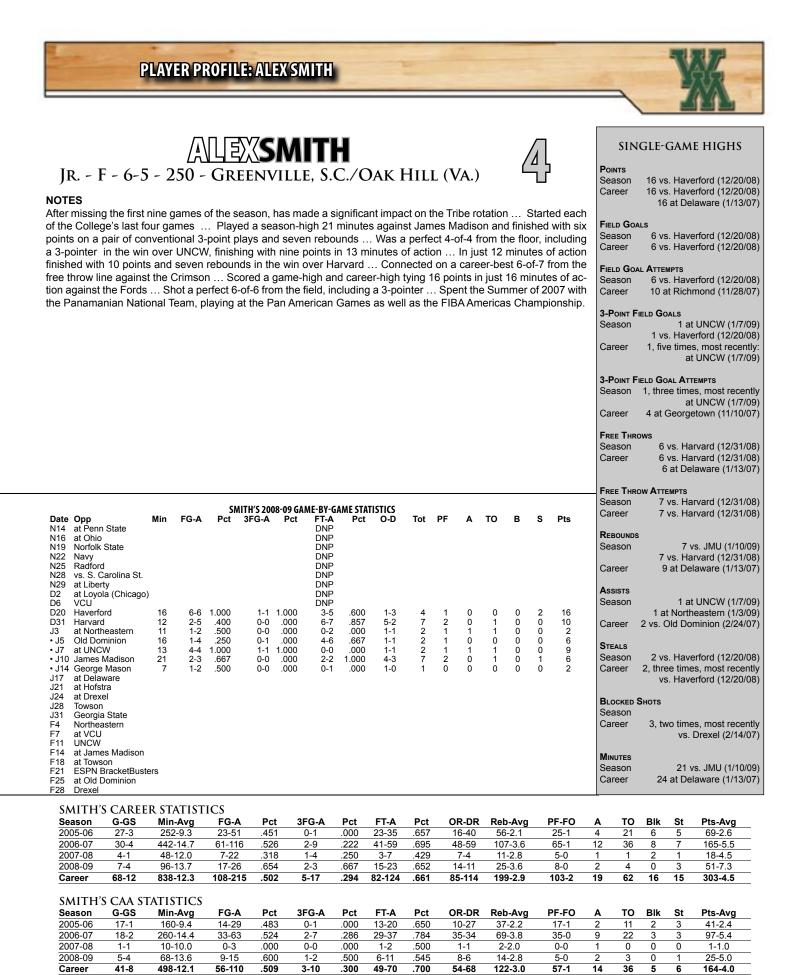
DARNELL'S CAA STATISTICS

Season	G-GS	Min-Avg	FG-A	Pct	3FG-A	Pct	FT-A	Pct	OR-DR	Reb-Avg	PF-FO	Α	то	Blk	St	Pts-Avg
2005-06	15-1	174-11.6	16-47	.340	2-13	.154	5-8	.625	12-23	35-2.3	3-0	9	10	3	3	39-2.6
2006-07	16-0	167-10.4	11-30	.367	2-10	.200	7-13	.538	7-21	28-1.8	19-0	8	6	2	2	31-1.9
2007-08	18-4	396-22.0	18-63	.286	4-24	.167	15-22	.682	13-46	59-3.3	32-0	24	30	5	6	55-3.1
2008-09	3-1	60-20.0	3-9	.333	0-3	.000	6-6	1.000	3-7	10-3.3	4-0	2	3	0	0	12-4.0
Career	52-6	797-15.3	48-149	.322	8-50	.160	33-49	.673	35-97	132-2.5	58-0	43	49	10	11	137-2.6

MINUTES Season

Career

20



21

'08-09 TRIBE BASKETBA	11
-----------------------	----

at Delaware, 1/17/09



SINGLE-GAME HIGHS POINTS Season 8 vs. Norfolk State (11/19/08) Career 8 vs. Norfolk State (11/19/08) FIELD GOALS Season 3, three times, most recently vs. Haverford (12/20/08) 3, three times, most recently Career vs. Haverford (12/20/08) FIELD GOAL ATTEMPTS 7 vs. Navy (11/22/08) Season 7 vs. Navy (11/22/08) Career 3-POINT FIELD GOALS Season 2 vs. Norfolk State (11/19/08) Career 2 vs. Norfolk State (11/19/08) 3-POINT FIELD GOAL ATTEMPTS 4 vs. Navy (11/22/08) 4 vs. Norfolk State (11/19/08) Season 4 vs. Navy (11/22/08) Career 4 vs. Norfolk State (11/19/08) FREE THROWS Season Career FREE THROW ATTEMPTS Season 1 at Ohio (11/16/08) Career 1 at Ohio (11/16/08) REBOUNDS Season 3 Career 2 Assists Season Career STEALS Season Career

SO. - G - 6-2 - 185 - MEDFORD, N.I./SHAWNEE



NOTES

Returned to the Tribe after sitting out the last two seasons ... A key reserve for the College at the guard position ... Scored six or more points off the bench in four games this season, including back-to-back seven points efforts against Haverford and Harvard ... Led the Tribe in assists for the third time this season with three at UNCW ... Connected on 3-of-4 from the field, including a 3-pointer in wins over Harvard and Haverford ... Dished out a team-best four assists compared to one turnover in 21 minutes off the bench against South Carolina State ... Topped the Tribe with five assists against Navy ... Had an assist-to-turnover ratio of 5-to-1 in 33 minutes against the Midshipmen to go along with a steal and a blocked shot ... Two of his assists against the Midshipmen came on each of the College's last second game-tying 3-pointers at the end of regulation and in the second OT period ... One of three Tribe players with eight points against Norfolk State ... Drilled a pair of 3-pointers against the Spartans and added three rebounds and his first career blocked shot ... Was the first player off the W&M bench at Penn State and has averaged 13.5 minutes per game off the bench ... Scored six first-half points, including W&M's first four of the game to get the Green and Gold started against Ohio ... Tallied his first collegiate steals in W&M's game at Penn State.

					McF	ADDEN'S 2	008-09 G	AME-BY-G	AME ST	ATISTICS								
3 vs. Norfolk State (11/19/08)	Date	Орр	Min	FG-A	Pct	3FG-A	Pct	FT-A	Pct	O-D	Tot	PF	Α	то	в	s	Pts	
3 vs. Norfolk State (11/19/08)	N14	at Penn State	10	0-0	.000	0-0	.000	0-0	.000	0-0	0	1	0	1	0	1	0	
3 vs. Norioik State (11/19/06)	N16	at Ohio	17	3-6	.500	0-1	.000	0-1	.000	0-0	0	0	0	1	0	0	6	
	N19	Norfolk State	16	3-5	.600	2-4	.500	0-0	.000	0-3	3	1	0	4	1	0	8	
	N22	Navy	33	2-7	.286	1-4	.250	0-0	.000	0-2	2	1	5	1	1	1	5	
5 vs. Navy (11/22/08)	N25	Radford	18	0-3	.000	0-1	.000	1-2	.500	0-2	2 2 2	0	0	1	0	0	1	
5 vs. Navy (11/22/08)	N28	vs. S. Carolina St.	21	1-6	.167	0-3	.000	0-0	.000	1-1		1	4	1	0	1	2	
, , ,	N29	at Liberty	16	0-2	.000	0-2	.000	0-0	.000	1-1	2	2	2	4	0	0	0	
	D2	at Loyola (Chicago)		1-3	.333	0-1	.000	0-0	.000	0-1	1	0	2	1	0	1	2	
1, seven times, most recently	D6	VCU	5	0-1	.000	0-0	.000	0-0	.000	0-0	0	0	0	2	0	0	0	
· · · ·	D20	Haverford	17	3-4	.750	1-2	.500	0-0	.000	1-1	2	1	1	2	0	1	7	
at UNCW (1/7/09)	D31	Harvard	19	3-4	.750	1-1	1.000	0-0	.000	0-1	1	1	0	3	0	0	7	
1, seven times, most recently	J3	at Northeastern	5	0-0	.000	0-0	.000	0-0	.000	0-0	0	0	0	0	0	0	0	
at UNCW (1/7/09)	J5	Old Dominion	12	1-3	.333	0-1	.000	0-0	.000	1-0	1	0	1	0	0	1	2 2	
	J7	at UNCW	11	1-1	1.000	0-0	.000	0-0	.000	0-2	2	0	3	1	0	1	2	
SHOTS	J10	James Madison	4	0-1	.000	0-0	.000	0-0	.000	0-0	0	0	0	0	0	0	0	
1 vs. Navy (11/22/08)	J14	George Mason	9	0-2	.000	0-1	.000	0-0	.000	0-1	1	1	0	0	0	0	0	
	J17	at Delaware																
1 vs. Norfolk State (11/19/08)	J21	at Hofstra																
1 vs. Navy (11/22/08)	J24	at Drexel																
1 vs. Norfolk State (11/19/08)	J28	Towson																
	J31	Georgia State																
	F4	Northeastern																
33 vs. Navy (11/22/08)	F7	at VCU																
33 vs. Navy (11/22/08)	F11	UNCW																
00 10. 11019 (11/22/00)	F14	at James Madison																
	F18	at Towson																
	F21	ESPN BracketBuste	ers															
	F25	at Old Dominion																
	F28	Drexel																
ADDEN'S CAREER STAT	ISTIC	S																
			D -			D-4 (Dala A.				-		04			-	
n G-GS Min-Ava	FG-A	Pct 3FG-A	Pc	ι Γ	Г-А	Pct (DR-DR	Reb-Av	u I	PF-FO	A	то	Blk	St	- P	ts-Av	u	

Season	G-GS	Min-Avg	FG-A	Pct	3FG-A	Pct	FT-A	Pct	OR-DR	Reb-Avg	PF-FO	Α	то	Blk	St	Pts-Avg
2008-09	16-0	225-14.1	18-47	.383	5-21	.238	0-1	.000	4-15	19-1.2	9-0	18	22	2	7	42-2.6
Career	16-0	225-14.1	18-47	.383	5-21	.238	0-1	.000	4-15	19-1.2	9-0	18	22	2	7	42-2.6
MCFAD	DEN'S C	CAA STATIS	TICS													
MCFAD Season	DEN'S C g-gs	CAA STATIS Min-Avg	TICS FG-A	Pct	3FG-A	Pct	FT-A	Pct	OR-DR	Reb-Avg	PF-FO	А	то	Blk	St	Pts-Avg
-				Pct .286	3FG-A 0-2	Pct .000	FT-A 0-0	Pct .000	OR-DR 1-3	Reb-Avg 4-0.7	PF-FO 1-0	A 4	TO 3	Blk 0	St 2	Pts-Avg 4-0.7

BLOCKED S Season Career

MINUTES Season Career

MCFA

PLAYER PROFILE: PETER STEIN

PETERSTEIN

SR. - F - 6-9 - 240 - HOUSTON TEXAS/WESTBURY CHRISTIAN

NOTES

Date Opp • N14 at Penn State

N19 Norfolk State

N28 vs. S. Carolina St.

D2 at Loyola (Chicago)
 D6 VCU

• J3 at Northeastern • J5 Old Dominion

at UNCW

J10 James Madison

J14 George Mason

at Hofstra

at Drexel

Towson Georgia State

at VCU UNCW

at Delaware

Northeastern

at James Madison at Towson ESPN BracketBusters

at Old Dominion Drexel

N16 at Ohio

N25 Radford

N29 at Liberty

D20 Haverford

D31 Harvard

• J7

J17

.121

J24

J28

.131 F4

F7 F11

F14

F18 F21 F25

F28

N22 Navv

Min

31 17

32 28 20

20 26

24

28 21

24 29

26

28

19

28

FG-A

3-9

0-3 .000

3-6

4-8

1-3

1-2 .500

0-0 .000

6-8 .750

3-7 5-7

2-2 2-4

1-6

2-5 3-5

0-6

Pct

.333

.500

.333

.429

1.000

.500

.167

.400

600

.000

Started every game this season at forward ... Leads W&M in charges taken at 17 ... Had an impressive defensiv performance at UNCW, finishing with three charges taken and a pair of blocked shots ... Dished out a career-hig five assists to go along with eight rebounds, all defensive, against Harvard ... Tallied his third double-digit scorir effort with 10 points on 5-of-7 shooting vs. Haverford ... Pulled down a career-high tying 11 rebounds vs. VCU ar narrowly missed a double-double with nine points ... Scored a season-high 16 points on 6-of-8 shooting from th floor to go along with a perfect 4-of-4 effort from the free throw line at Loyola (Chicago) ... Added five rebound and three assists against the Ramblers ... Battled Radford's large front line and finished with eight points and three assists, while also turning in another solid defensive performance ... Was a career-best 6-of-6 from the free thro line against the Highlanders ... Battled foul trouble against Navy and finished with 11 points and four rebounds Played a season-high 32 minutes against Norfolk State ... Turned in a solid all-around game vs. NSU with eig points and six rebounds, while drawing two charges ... Hit his first 3-pointer of the season against the Spartans Held returning All-Big Ten player Jamelle Cornley to just 4-of-11 shooting from the floor at Penn State ... Finishe with eight points, five rebounds and three assists against the Nittany Lions.

STEIN'S 2008-09 GAME-BY-GAME STATISTICS

FT-A

2-2 2-2

1-2

2-4

6-6

0-0

0-0

4-4

3-8

0-0

0-0 2-2 0-1

0-0

0-0

0-1

Pct 1.000

1.000

.500

1.000

.000

.000

1.000

.375

.000

.000

.000

.000

000

.000

1.000

O-D

1-4

0-3

2-4

2-4 0-4 1-1

0-3 3-1 3-2

6-5

0-2

0-2 0-8 1-3 1-3

1-1 2-2

1-4

Tot PF

5 3

3325443220343352

то в s Pts

3 1

1

 $3 \\ 0 \\ 0 \\ 3 \\ 1 \\ 2 \\ 5 \\ 1 \\ 1$

22

4 1 0 1 2 1

4 3

0 1 1 0

0

1 3

0 0

1 1

200 0

0

8 2

8

0

1

ŏ

Ō

0

Ō

0

Pct .000

.000

.000

.000

1 000

3FG-A

0-2

0-1 .000

1-1 1.000

1-3 .333

0-1

0-1

0-0

0-0 .000

0-0 .000

0-1

0-0 .000

0-0 000

0-1 .000

0-0 1-1 .000

0-1 .000

SINGLE-	GAME	HIGHS

	SINGLE GAME IIIGIIS	
	POINTS Season 16 at Loyola (III.) (12/2/08) Career 23 vs. Delaware (1/2/08)	
ive gh ng	FIELD GOALSSeason6 at Loyola (III.) (12/2/08)Career8 vs. Delaware (1/2/08)	
nd he ids ree	FIELD GOAL ATTEMPTS Season 9 at Penn State (11/14/08) Career 10, three times, most recently vs. Towson (1/19/08)	
ow ght	3-POINT FIELD GOALS Season 1, three times, most recently vs. JMU (1/10/09)	
ed	Career 2, four times, most recently at UNCW (2/13/08)	
	Season 3 vs. Navy (11/22/08) Career 5 vs. Hofstra (2/6/08)	
	FREE THROWS Season 6 vs. Radford (11/25/08) Career 8 vs. James Madison (1/28/06)	
	FREE THROW ATTEMPTS Season 6 vs. Radford (11/25/08) Career 11 vs. James Madison (1/28/06)	
	Rевоимов Season 11 vs. VCU (12/6/08) Career 11 vs. VCU (12/6/08) 11 at Northeastern (2/9/08)	
	Assists Season 5 vs. Harvard (12/31/08) Career 5 vs. Harvard (12/31/08)	
	STEALS Season 3 vs. Haverford (12/20/08) Career 5 vs. UNC Wilmington (2/2/08)	
	BLOCKED SHOTS Season 2 at UNCW (1/7/09) Career 2, seven times, most recently at UNCW (1/7/09)	
	MINUTES Season 32 vs. Norfolk State (11/19/08) Career 36 at Drexel (1/23/08)	
		1

STEIN'S	STEIN'S CAREER STATISTICS															
Season	G-GS	Min-Avg	FG-A	Pct	3FG-A	Pct	FT-A	Pct	OR-DR	Reb-Avg	PF-FO	Α	то	Blk	St	Pts-Avg
2005-06	25-3	371-14.8	41-71	.577	0-6	.000	19-32	.594	19-30	49-2.0	44-1	18	33	4	9	101-4.0
2006-07	30-26	634-21.1	68-119	.571	9-26	.346	26-45	.578	29-68	97-3.2	83-2	35	49	15	11	171-5.7
2007-08	33-31	813-24.6	106-200	.530	11-32	.344	38-58	.655	63-94	157-4.8	113-7	50	69	12	23	261-7.9
2008-09	16-16	401-25.1	36-81	.444	3-13	.231	22-32	.688	22-50	72-4.5	48-2	30	37	6	10	97-6.1
Career	104-76	2219-21.3	249-467	.533	23-77	.299	105-167	.629	133-242	375-3.6	288-12	132	188	37	52	630-6.1

STEIN'S CAA STATISTICS

Season	G-GS	Min-Avg	FG-A	Pct	3FG-A	Pct	FT-A	Pct	OR-DR	Reb-Avg	PF-FO	Α	то	Blk	St	Pts-Avg
2005-06	17-1	270-15.9	28-51	.549	0-5	.000	18-30	.600	16-19	35-2.1	31-1	13	24	4	6	74-4.4
2006-07	18-17	404-22.4	47-86	.547	8-21	.381	12-19	.632	14-42	56-3.1	53-2	23	27	10	8	114-6.3
2007-08	18-16	468-26.0	63-117	.538	8-24	.333	23-31	.742	29-57	86-4.8	66-3	30	48	8	15	157-8.7
2008-09	6-6	158-26.3	11-33	.333	1-3	.333	5-12	.417	12-18	30-5.0	19-1	11	15	3	2	28-4.7
Career	59-40	1300-22.0	149-287	.519	17-53	.321	58-92	.630	71-136	207-3.5	169-7	77	114	24	30	373-6.3



SINGLE-GAME HIGHS

13 vs. Harvard (12/31/08)

13 vs. Harvard (12/31/08)

13 vs. Navy (11/22/08)

13 vs. Navy (11/22/08)

6 at UNCW (1/7/09)

6 at UNCW (1/7/09)

vs. JMU (1/10/09)

vs. JMU (1/10/09)

6 vs. Navy (11/22/08)

9, five times, most recently

9. five times, most recently

1, six times, most recently

1, six times, most recently

4 at Loyola (III.) (12/2/08)

vs. Mason (1/14/09)

vs. Mason (1/14/09)

4 vs. JMU (1/10/09) 4 at Loyola (III.) (12/2/08) 4 vs. JMU (1/10/09)

6 vs. Navy (11/22/08)

POINTS Season

Career

Season

Career

Season

Career

Season

Career

Season

Career

Career

Assists Season Career

STEALS

Season

Career

Career

BLOCKED SHOTS Season Career MINUTES Season

FREE THROWS Season Career

FREE THROW ATTEM Season Career REBOUNDS Season

10 vs

10 vs

3 vs.

3 vs.

36

36

FIELD GOALS

FIELD GOAL ATTEMPTS

3-POINT FIELD GOALS

3-POINT FIELD GOAL ATTEMPTS

QUINNMcDOWELL



FR. - G/F - 6-5 - 195 - MASON, OHIO/ARCHBISHOP MOELLER

NOTES

Named CAA Rookie of the Week on Jan. 5 ... Led the Tribe bench in scoring and rebounding on 10 occasions ... Tallied six double-digit scoring performances off the bench ... Over the last seven games, averaging nearly 10 points and a team-best 5.1 rebounds per game, while shooting 53.5 percent from the floor and 80 percent from the free throw line ... Poured in 12 points on 6-of-7 shooting from the floor at UNCW ... Tallied his first career double-double with 13 points and 10 rebounds, both career highs, in the College win over Harvard ... Became the first W&M freshman since Corey Cofield, who won CAA Rookie of the Year, in 2004 to register a double-double ... Led the Tribe with eight rebounds against Haverford to go along with a career-best three steals, while adding nine points, including a 5-of-7 effort from the free throw line ... Earned his first collegiate start vs. VCU ... Turned in a hard-nosed effort against Liberty with 11 points and a career-high seven rebounds to go along with four assists ... Pulled W&M even in the first OT period with a minute remaining on a 3-pointer from the right side vs. the Flames ... Connected on an important 3-pointer from the top of the key to snap a Radford run and start a 9-0 Tribe run that put the game out of reach in the second half against RU ... Scored 13 points on 6-of-9 shooting and added five rebounds in a career-best 30 minutes against Navy ... Knocked down a 3-pointer from the right side with 2.2 seconds remaining to send the Navy game to a third overtime ... Pulled down four rebounds as a reserve at Ohio to go along with his first career double-digit scoring performance of 11 points ... Canned his first career 3-pointer from the right wing to give W&M its first lead late in the first half against the Bobcats.

6 vs. JMU (1/10/09) 6 vs. JMU (1/10/09)					McD	OWELL'S 2	008-09	GAME-RV	GAME ST	ΔΤΙςΤΙCS								
0 v3. 51v10 (1/10/03)	Date	Орр	Min	FG-A	Pct	3FG-A	Pct	FT-A	Pct	O-D	Tot	PF	Α	то	в	s	Pts	
MPTS		at Penn State	12	2-2	1.000	0-0	.000	1-1	1.000	1-1	2	0	1	0	0	ō	5	
8 vs. JMU (1/10/09)	N16	at Ohio	25	4-6	.667	1-2	.500	2-2	1.000	1-3	4	0	0	1	0	1	11	
· · · · · · · · · · · · · · · · · · ·	N19	Norfolk State	16	0-2	.000	0-2	.000	2-2	1.000	0-2	2	1	0	2	0	0	2	
8 vs. JMU (1/10/09)	N22	Navy	30	6-9	.667	1-2	.500	0-0	.000	1-4	2 5	3	1	1	0	0	13	
	N25	Radford	12	1-2	.500	1-1	1.000	0-0	.000	0-1	1	3 2	1	2	0	0	3	
	N28	vs. S. Carolina St.	23	4-6	.667	0-1	.000	1-1	1.000	1-2	3	2	0	1	0	1	9	
/s. Harvard (12/31/08)	N29	at Liberty	36	4-9	.444	1-3	.333	2-3	.667	5-2	7	1	4	0	0	0	11	
/s. Harvard (12/31/08)	D2	at Loyola (Chicago)		3-9	.333	1-4	.250	0-0	.000	2-2	4	1	0	0	0	0	7	
	• D6	VCU	24	0-3	.000	0-1	.000	1-2	.500	1-2	3	0	2 2	0	0	1	1	
	D20	Haverford	20	2-4	.500	0-1	.000	5-7	.714	4-4	8	0	2	0	0	3	9	
4 at Liberty (11/29/08)	D31	Harvard	31	5-9	.556	0-2	.000	3-3	1.000	3-7	10	1	1	3	0	0	13	
4 at Liberty (11/29/08)	J3	at Northeastern	27	4-5	.800	0-0	.000	4-4	1.000	1-3	4	0	1	1	0	2	12	
	J5	Old Dominion	33	3-5	.600	0-0	.000	1-1	1.000	2-1	3	1	0	3	0	0	7	
	J7	at UNCW	32	6-7	.857	0-1	.000	0-0	.000	0-3	3	1	1	2	0	1	12	
Lisus fand (40/00/00)	J10	James Madison	32	1-9	.111	0-4	.000	6-8	.750	3-2	5	3	1	1	0	1	8	
Haverford (12/20/08)	J14	George Mason	25	3-6	.500	1-2	.500	1-2	.500	1-2	3	0	1	2	0	0	8	
. Haverford (12/20/08)	J17	at Delaware																
	J21	at Hofstra																
	J24 J28	at Drexel Towson																
	J20 J31	Georgia State																
	F4	Northeastern																
	F7	at VCU																
	F11	UNCW																
6 at Liberty (11/29/08)	F14	at James Madison																
6 at Liberty (11/29/08)	F18	at Towson																
	F21	ESPN BracketBuste	ers															
	F25	at Old Dominion																
	F28	Drexel																
																	-	
LL'S CAREER STAT	LISTIC	S																

MCDOWELL'S G-GS Pct 3FG-A FT-A Pct OR-DR PF-FO то Blk St Season Min-Avg FG-A Pct Reb-Avg Α Pts-Avg 2008-09 16-1 406-25.4 48-93 .516 6-26 .231 29-36 .805 26-41 67-4.2 16-0 17 19 0 10 131-8.2 .805 17 0 10 131-8.2 Career 16-1 406-25.4 48-93 .516 6-26 .231 29-36 26-41 67-4.2 16-0 19 MCDOWELL'S CAA STATISTICS 3FG-A G-GS OR-DR PF-FO то Blk St Season Min-Avg FG-A Pct Pct FT-A Pct Reb-Avg Α Pts-Avg 2008-09 6-1 173-28.8 17-35 .486 1-8 .125 13-17 .765 8-13 21-3.5 5-0 6 9 0 5 48-8.0 173-28.8 17-35 Career 6-1 .486 1-8 .125 13-17 .765 8-13 21-3.5 5-0 6 9 0 5 48-8.0

at Delaware, 1/17/09

PLAYER PROFILE: DANNY SUMNER





SINGLE-GAME HIGHS

POINTS Season 30 vs. Navy (11/22/08) 30 vs. Navy (11/22/08) Career FIELD GOALS Season 11 vs. Navy (11/22/08) Career 11 vs. Navy (11/22/08) FIELD GOAL ATTEMPTS 22 at Liberty (11/29/08) Season 22 vs. Navy (11/22/08) Career 22 at Liberty (11/29/08) 22 vs. Navy (11/22/08) 3-POINT FIELD GOALS 4 at Loyola (III.) (12/2/08) Season 4 vs. Navy (11/22/08) Career 4, three times, most recently at Loyola (III.) (12/2/08) 3-POINT FIELD GOAL ATTEMPTS 12 at Liberty (11/29/08) Season Career 12 at Liberty (11/29/08) FREE THROWS Season 9 at Northeastern (1/3/09) 9 at Northeastern (1/3/09) Career FREE THROW ATTEMPTS 11 at Northeastern (1/3/00) asson

NOTES

Leads the Tribe in scoring (15.9) ... Ranks fifth in the CAA in scoring ... Lead W&M in scoring on 10 occasions, including each of the last two contests against James Madison (16 points) and George Mason (17 points) ... In both contests also went 3-of-8 from 3-point range ... Tallied a career-best 9-of-11 from the free throw line in leading the Tribe in scoring with 14 points and five rebounds at Northeastern ... Scored 20-plus points in five straight games from Nov. 19-Nov. 29, becoming the first Tribe player in nearly 40 years to accomplish the feat ... Knocked down a career-high tying four 3-pointers, scoring 18 points, all in the second half, at Lovola (Chicago) ... Dished out three assists against the Ramblers for the second straight game ... Named to the Liberty Thanksgiving Classic All-Tournament team, averaging 21.5 points per game at the event ... Tallied a game-high 21 to go along with six rebounds against Radford ... Named CAA Player of the Week after averaging 27 points and eight rebounds against Norfolk State and Navy ... Was outstanding vs. Navy with 30 points on 11-of-22 shooting and 4-of-9 from 3-point range ... Became the first Tribe player with 30 or more points and 10 or more rebounds in a game since All-American Jeff Cohen in 1961 ... Tallied W&M's first double-double in three seasons adding 11 rebounds against Navy ... Knocked down the game-tying 3-pointer to send the game to OT from the left side with 5.9 seconds remaining ... Turned in an sensational performance in the season-opening win against Norfolk State with a career-high 24 points on 9-of-13 shooting from the floor and 3-of-5 from 3-point range ... Marked the first 20-point game of his Tribe career as he also pulled down five rebounds for the third straight game ... Topped the College with 12 points and five rebounds at Ohio ... Scored a W&M best 15 points on 6-of-13 shooting at Penn State ... Knocked down 3-of-6 from 3-point range against the Nittany Lions.

																Season	TT at Northeastern (1/3/09)
			SU	MNER'S 20	08-09 G	AME-BY-G	AME STA	TISTICS								Career	12 vs. Georgia State (3/7/08)
Date Opp	Min	FG-A	Pct	3FG-A	Pct	FT-A	Pct	O-D	Tot	PF	Α	то	в	S	Pts		
N14 at Penn State	34	6-13	.462	3-6	.500	0-0	.000	2-3	5	1	0	1	0	1	15	REBOUNDS	;
 N16 at Ohio 	36	5-13	.385	1-5	.200	1-2	.500	1-4	5	2	0	1	1	0	12	Season	11 vs. Navy (11/22/08)
 N19 Norfolk State 	33	9-13	.692	3-5	.600	3-4	.750	1-4	5	1	1	2	0	1	24	Career	11 vs. Navy (11/22/08)
 N22 Navy 	52	11-22	.500	4-9	.444	4-6	.667	1-10	11	4	1	1	0	2	30	00.00	
 N25 Radford 	37	7-14	.500	2-5	.400	5-7	.714	1-5	6	2	1	2	0	1	21	Assists	
 N28 vs. S. Carolina St. 	33	8-15	.533	3-7	.429	1-5	.200	1-4	5	2	1	6	1	0	20		0
 N29 at Liberty 	44	10-22	.455	3-12	.250	0-0	.000	1-5	6	4	3	2	0	1	23	Season	3 at Loyola (III.) (12/2/08)
D2 at Loyola (Chicago		6-15	.400	4-7	.571	2-7	.286	2-2	4	0	3	1	1	1	18		3 at Liberty (11/29/08)
• D6 VCU	33	6-18	.333	2-9	.222	4-6	.667	0-1	1	3	1	0	1	1	18	Career	3, five times, most recently
D20 Haverford	30	6-10	.600	1-4	.250	1-4	.250	2-1	3	1	1	2	0	0	14		at Loyola (III.) (12/2/08)
D31 Harvard	25	1-8	.125	1-3	.333	0-2	.000	1-2	3 5	1	0	3	1	1	3		
J3 at Northeastern	35	2-8	.250	1-5	.200	9-11	.818	0-5	5	1	1	1	1	0	14	STEALS	
J5 Old Dominion J7 at UNCW	31 28	1-9 3-10	.111 .300	1-4 1-4	.250 .250	0-0 0-0	.000 .000	0-1 0-3	3	4 0	1	3	0 0	0	3 7	Season	2 vs. Mason (1/14/09)
• J10 James Madison	20 31	6-17	.300	3-8	.250	1-2	.500	2-6	8	2	2	3	1	0	16	0643011	
J14 George Mason	35	7-16	.438	3-8 3-8	.375	0-0	.000	2-0 0-2	2	2	1	2	0	2	17	0	2 vs. Navy (11/22/08)
J17 at Delaware	55	7-10	.430	5-0	.575	0-0	.000	0-2	2	5		2	0	2	17	Career	2, six time, most recently
J21 at Hofstra																	vs. Mason (1/14/09)
J24 at Drexel																	
J28 Towson																BLOCKED	Shots
J31 Georgia State																Season	1, six times, most recently
F4 Northeastern																	vs. JMU (1/10/09)
F7 at VCU																Career	2 vs. Drexel (2/20/08)
F11 UNCW																Career	2 VS. DIEXEI (2/20/00)
F14 at James Madison																	
F18 at Towson																MINUTES	
F21 ESPN BracketBust	ers															Season	52 vs. Navy (11/22/08)
F25 at Old Dominion																Career	52 vs. Navy (11/22/08)
F28 Drexel																	

SUMNER'S CAREER STATISTICS

Season	G-GS	Min-Avg	FG-A	Pct	3FG-A	Pct	FT-A	Pct	OR-DR	Reb-Avg	PF-FO	Α	то	Blk	St	Pts-Avg
2006-07	21-1	154-7.3	20-54	.370	3-17	.176	4-17	.235	12-7	19-0.9	4-0	6	14	3	6	47-2.2
2007-08	33-22	832-25.2	132-262	.504	30-78	.385	54-85	.635	47-74	121-3.7	46-0	28	53	15	21	348-10.5
2008-09	16-16	553-34.6	94-223	.422	36-101	.356	31-56	.554	15-58	73-4.6	31-0	18	31	6	13	255-15.9
Career	70-39	1539-22.0	246-526	.468	69-198	.348	89-158	.563	74-139	213-3.0	81-0	52	98	24	40	650-9.3
		STATISTIC										-				
SUMNE				Pct	3FG-A	Pct	FT-A	Pct	OR-DR	Reb-Avg	PF-FO	А	то	Bik	St	Pts-Avg
	R'S CAA	STATISTIC	CS				FT-A 4-10	Pct .400	OR-DR 4-5	Reb-Avg 9-0.8	PF-FO 3-0	A 4				Pts-Avg 23-1.9
SUMNE Season	R'S CAA G-GS	STATISTIC	CS FG-A	Pct	3FG-A	Pct			-		-		то		St	×
SUMNE Season 2006-07	R'S CAA G-GS 12-0	STATISTIC Min-Avg 67-5.6	CS FG-A 9-19	Pct .474	3FG-A 1-5	Pct .200	4-10	.400	4-5	9-0.8	3-0	4	TO 9	Bik 1	St 3	23-1.9



SINGLE-GAME HIGHS

POINTS

 Season
 13 vs. Old Dominion (1/5/09)

 Career
 13 vs. Old Dominion (1/5/09)

 FIELD GOALS
 Season

 Season
 5 vs. Old Dominion (1/5/09)

 Career
 5 vs. Old Dominion (1/5/09)

FIELD GOAL ATTEMPTS

Season	7 vs. Old Dominion (1/5/09)
Career	8 vs. Texas-Pan Am. (12/30/05)

3-POINT FIELD GOALS

Season	1, four times, most recently
	vs. Old Dominion (1/5/09)
Career	2, four times, most recent
	at Mississippi St. (2/14/07)

3-POINT FIELD GOAL ATTEMPTS

Season	3 vs. Haverford (12/20/08)
Career	4 at Mississippi St. (2/14/07)
	4 vs. Western Illinois (1/1/06)

FREE THROWS

Season	5 at UNCW (1/7/09)
Career	5 at UNCW (1/7/09)

FREE THROW ATTEMPTS

Season	7 at UNCW (1/7/09)
Career	7 at UNCW (1/7/09)

R евоимоз Season Career	6 at Penn State (11/14/08) 6 at Penn State (11/14/08)	
Assists		
Season Career	8 vs. Haverford (12/20/08) 8 vs. Haverford (12/20/08)	
S TEALS Season Career	3 vs. Haverford (12/20/08) 3, three times, most recently vs. Haverford (12/20/08)	
BLOCKED SI Season	· · · ·	
Career	1 at Florida (1/9/07)	
M INUTES Season Career	32 at Penn State (11/14/08) 32 at Penn State (11/14/08)	

NOTES

Missed six games, but returned to the starting lineup at Northeastern... Led the Tribe in assists in seven of his 10 games played this season, including three games of five or more assists ... Had a career scoring night against Old Dominion, finishing with 13 points on 5-of-7 shooting from the floor, including a 3-pointer ... Led W&M in assists (4), rebounds (4), and steals (2) against ODU ... Turned in an excellent floor game in the win over Haverford with a career-high tying 10 points to go along with eight assists and three steals (also both career-highs) ... Played 23 minutes in a reserve role at Loyola and finished with three points, three rebounds, three assists and two steals ... Suffered an injury prior to the Tribe's game against Norfolk State and missed five games ... Equaled his career-high with 10 points on 4-of-6 shooting from the floor at Ohio ... Added a pair of driving 3-point plays in the first half against the Bobcats ... In the season-opener at Penn State, led W&M in assists (7) and rebounds (6) ... Both totals against the Nittany Lions were career highs ... Sat out the season due to NCAA transfer rules and will have two years of eligibility remaining ... Played first two years at Arkansas, helping the Razorbacks to the NCAA Tournament in both seasons as well as 20-win campaigns.

SEANMcCURDY

JR. - G - 6-1 - 184 - JERSEY CITY, N.J./ST. ANTHONY

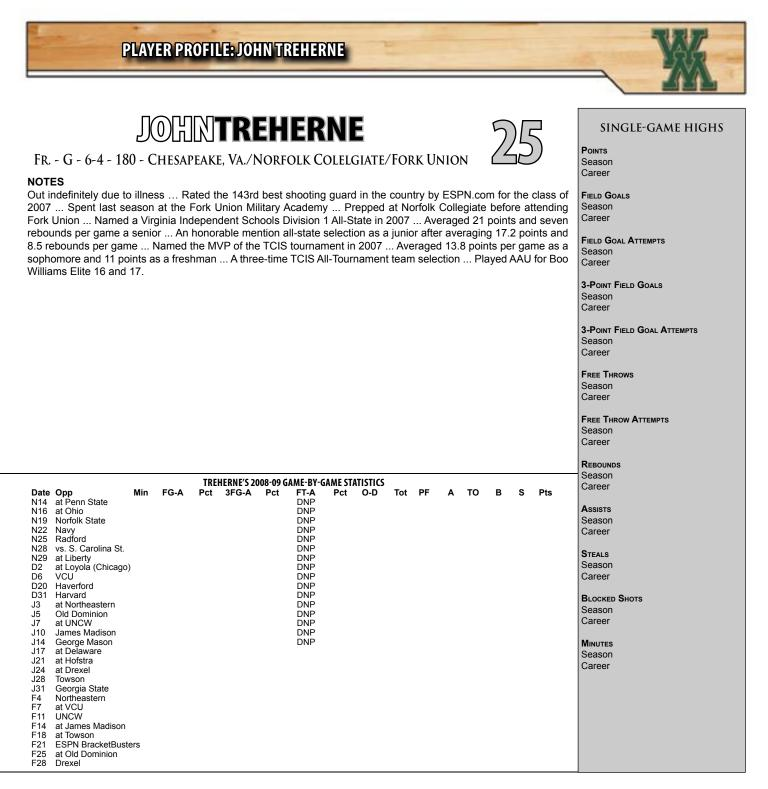
				Mc	URDY'S 2	008-09 G	AME-BY-	GAME STA	TISTICS							
Date	Орр	Min	FG-A	Pct	3FG-A	Pct	FT-A	Pct	O-D	Tot	PF	Α	то	в	s	Pts
• N14	at Penn State	32	1-4	.250	0-1	.000	0-0	.000	1-5	6	1	7	5	0	0	2
• N16	at Ohio	28	4-6	.667	0-1	.000	2-3	.667	0-2	2	3	1	5	0	1	10
N19	Norfolk State						DNP									
N22	Navy						DNP									
N25	Radford						DNP									
N28	vs. S. Carolina St.						DNP									
N29	at Liberty						DNP									
D2	at Loyola (Chicago)	23	1-2	.500	1-1	1.000	0-0	.000	1-2	3	4	3	1	0	2	3
	VCU	17	0-2	.000	0-0	.000	0-0	.000	0-2	3 2 3	4 2 1	1	2	0	1	0
• D20	Haverford	30	4-6	.667	1-3	.333	1-1	1.000	2-1	3	1	8	2 3	Ó	3	10
D31	Harvard						DNP									
• J3	at Northeastern	30	2-6	.333	1-2	.500	0-0	.000	0-1	1	4	2	4	0	0	5
• J5	Old Dominion	29	5-7	.714	1-2	.500	2-2	1.000	0-4	4	1	4	4	Ó	2	13
• J7	at UNCW	28	2-6	.333	0-1	.000	5-7	.714	1-2	3	1	3	1	0	1	g
• J10	James Madison	23	0-2	.000	0-1	.000	3-4	.750	0-0	0	5	5	4	0	2	3
• J14	George Mason	15	1-2	.500	0-1	.000	0-0	.000	2-2	4	2	0	1	0	0	2
J17	at Delaware															
J21	at Hofstra															
J24	at Drexel															
J28	Towson															
J31	Georgia State															
F4	Northeastern															
	at VCU															
	UNCW															
	at James Madison															
	at Towson															
	ESPN BracketBuste	rs														
	at Old Dominion															
F28	Drexel															

MCCURDY'S CAREER STATISTICS

Season	G-GS	Min-Avg	FG-A	Pct	3FG-A	Pct	FT-A	Pct	OR-DR	Reb-Avg	PF-FO	Α	то	Blk	St	Pts-Avg
2005-06^	30-0	232-7.7	18-56	.321	11-32	.344	7-10	.700	3-21	24-0.8	22-0	40	18	0	6	54-1.8
2006-07^	31-6	288-9.3	12-41	.293	8-23	.348	22-29	.759	2-29	31-1.0	40-1	40	32	1	12	54-1.7
2007-08					Rest	nirt (Trar	nsfer)									
2008-09	10-8	255-25.5	20-43	.465	4-13	.308	13-17	.765	7-21	28-2.8	24-1	34	30	0	12	57-5.7
Career	71-14	775-10.9	50-140	.357	23-68	.338	42-56	.750	12-71	83-1.2	86-2	114	75	1	30	165-2.3
MCCUD		A STATIST														
											DF FO		T 0		<u>.</u>	
Season	G-GS	Min-Avg	FG-A	Pct	3FG-A	Pct	FT-A	Pct	OR-DR	Reb-Avg	PF-FO	Α	то	Blk	St	Pts-Avg
2008-09	6-5	142-23.7	10-25	.400	2-7	.286	10-13	.769	3-11	14-2.3	15-1	15	16	0	6	32-5.3
Career	6-5	142-23.7	10-25	.400	2-7	.286	10-13	.769	3-11	14-2.3	15-1	15	16	0	6	32-5.3

^ at Arkansas





TREHERNE'S CAREER STATISTICS

Season	G-GS	Min-Avg	FG-A	Pct	3FG-A	Pct	FT-A	Pct	OR-DR	Reb-Avg	PF-FO	Α	то	Blk	St	Pts-Avg
2008-09	0-0	0-0.0	0-0	.000	0-0	.000	0-0	.000	0-0	0-0.0	0-0	0	0	0	0	0-0.0
Career	0-0	0-0.0	0-0	.000	0-0	.000	0-0	.000	0-0	0-0.0	0-0	0	0	0	0	0-0.0
TREHEF	RNE'S CA	AA STATIST	TICS													
				Pct	3FG-A	Pct	FT-A	Pct	OR-DR	Reb-Ava	PF-FO	Α	то	Bik	St	Pts-Ava
TREHEF <u>Season</u> 2008-09	RNE'S CA G-GS 0-0	AA STATIST Min-Avg 0-0.0	TICS FG-A 0-0	Pct	3FG-A 0-0	Pct	FT-A 0-0	Pct .000	OR-DR 0-0	Reb-Avg 0-0.0	PF-FO 0-0	A 0	TO 0	Blk 0	St 0	Pts-Avg 0-0.0



SINGLE-GAME HIGHS

Points Season -Career 23 vs. Central Arkansas (1/17/08)

FIELD GOALS Season -Caree 6 vs. Central Arkansas (1/17/08)

FIELD GOAL ATTEMPTS Season -Career 11 vs. Northwestern St. (1/19/08)

3-POINT FIELD GOALS Season -Career 6 vs. Central Arkansas (1/17/08)

3-POINT FIELD GOAL ATTEMPTS Season -Career 11 vs. Northwestern St. (1/19/08)

FREE THROWS Season -Career 5 vs. Central Arkansas (1/17/08)

 FREE THROW ATTEMPTS

 Season

 Career
 6 vs. Central Arkansas (1/17/08)

REBOUNDS Season

JOHNMARKLUDWICK



SO. - F - 6-7 - 215 - SAN ANTONIO, TEXAS/REAGAN/UTSA

Must sit out the 2008-09 season due to NCAA transfer rules

AT TEXAS-SAN ANTONIO (2007-08)

Averaged 6.2 points and 2.1 rebounds per game in lone season at UT-San Antonio ... Played in 29 games and started five contests ... Shot a remarkable 41.2 percent (42-of-102) from 3-point range, while connecting on 42 triples ... Led UTSA in 3-point field goal percentage, while ranking second in threes made ... Connected on 45.2 percent (47-of-126) from the floor and 80.6 percent (25-of-31) from the charity stripe ... Averaged 9.1 points per game in Southland Conference contests and shot 42 percentage (34-of-81) from 3-point range ... Finished the year with eight double-digit scoring performances ... Hit for a career-high 23 points on a perfect 6-of-6 from 3-point range in a victory over Central Arkansas (1/17/08) ... Over the last 16 games of the year, he averaged 9.2 points per game ... Had a career-best six rebounds to go along with 17 points at Texas A&M – Corpus Christi (2/2/08).

PREP CAREER

Garnered first-team all-state, all-region, all-city and all-district honors as a senior at Reagan High School in San Antonio's Northeast I.S.D. ... Named District 26-5A co-MVP along with Notre Dame recruit Carleton Scott of Madison ... Averaged 19.0 points and 9.3 rebounds per game for head coach Jimmy Littleton ... Shot 47 percent from behind the 3-point line and 87 percent from the free throw line ... Helped Reagan to a 24-11 overall record, a runner-up finish in the highly-competitive District 26-5A and the area round of the playoffs in 2006-07 ... Ranked as the No. 44 senior prospect in the state by Mike Kundstadt's TexasHoops.com ... Participated in the 42nd Annual Faith 7 Bowl Oklahoma vs. Texas All-Star Game on June 9, 2007, in Norman, Okla., scoring five points and pulling down four rebounds ... Graduated with a 3.5 grade point average.

Career 6 at Texas A&M-CC (2/208)	LUDWICK'S 2008-09 GAME-BY-GAME STATISTICS	
	Date Opp Min FG-A Pct 3FG-A Pct FT-A Pct O-D Tot PF A TO B S Pts	
Assists	N14 at Penn State DNP	
Season -	N14 at Ohio DNP	
Career 3 vs. UMKC (11/29/07)		
	N22 Navy DNP	
0	N25 Radford DNP	
STEALS	N28 vs. S. Carolina St. DNP	
Season -	N29 at Liberty DNP	
Career 2, three time, most recently	D2 at Loyola (Chicago) DNP	
vs. UT-Arlington (2/20/08)		
ũ ()	D20 Haverford DNP	
BLOCKED SHOTS	D31 Harvard DNP	
Season -	J3 at Northeastern DNP	
	J5 Old Dominion DNP	
Career 1, six times, most recently		
at Sam Houston State (3/5/08)		
	J14 George Mason DNP	
MINUTES	J17 at Delaware	
Season -	J21 at Hofstra	
Career 36 vs. Northwestern St. (1/19/08)	J24 at Drexel	
	526 1603011	
	J31 Georgia State	
	F4 Northeastern	
	F7 at VCU	
	F11 UNCW	
	F14 at James Madison F18 at Towson	
	F10 at lowson F21 ESPN BracketBusters	
	F25 at Old Dominion F28 Drexel	

LUDWIG	CK'S CA	REER STAT	ISTICS													
Season	G-GS	Min-Avg	FG-A	Pct	3FG-A	Pct	FT-A	Pct	OR-DR	Reb-Avg	PF-FO	Α	то	Blk	St	Pts-Avg
2007-08^	29-5	518-17.9	57-126	.452	42-102	.412	25-31	.806	16-46	62-2.1	59-0	13	33	6	10	181-6.2
2008-09						Rec	lshirt (Tra	nsfer)								
Career	29-5	518-17.9	57-126	.452	42-102	.412	25-31	.806	16-46	62-2.1	59-0	13	33	6	10	181-6.2

^ at Texas-San Antonio

PLAYER PROFILE: MARCUS KITTS

MARCUSKITTS SO. - F - 6-9 - 210 - HOLLY SPRINGS, N.C./MIDDLE CREEK



SINGLE-GAME HIGHS

11 vs. SCSU (11/28/08)

11 vs. SCSU (11/28/08)

4 at Liberty (11/29/08)

4 vs. SCSU (11/28/08)

at Liberty (11/29/08)

4, four times, most recently

7 at Loyola (III.) (12/2/08)

9 vs. Montreat (12/22/07)

7 at Liberty (11/29/08)

3 vs. SCSU (11/28/08)

3 vs. SCSU (11/28/08)

5 at Loyola (III.) (12/2/08)

POINTS

Season

Career

Season

Career

Season

Career

Season Career

Season Career FREE THROWS

Season

Career

Season

FIELD GOALS

FIELD GOAL ATTEMPTS

3-POINT FIELD GOALS

FREE THROW ATTEMPTS

3-POINT FIELD GOAL ATTEMPTS

NOTES

Played in every game as a reserve bigman off the bench ... Led the Tribe bench in rebounding on five occasions ... Scored four points on a pair of dunks to go along with a block and a steal at UNCW ... Registered a career-high three steals at Loyola (Chicago), while also scoring six points and pulling down four rebounds off the bench ... Enjoyed an exceptional two-game showing at the Liberty Thanksgiving Classic ... Scored a career-high 11 points and pulled down four rebounds to go along with three assists against South Carolina State ... Chipped in eight points and gathered six rebounds in a career-high 23 minutes vs. Liberty ... Pulled down four rebounds in each of the first two games of the season at Penn State and Ohio ... Scored a season-best five points, including a fast-break dunk, at Ohio ... Represented the United States playing for Athletes in Action at the 2008 William Jones Cup in Taipei, Taiwan ... Helped AIA to the silver medal at the event, averaging 5.9 points and 3.6 rebounds per game, while shooting 56.8 percent from the floor ... Turned in a trio of double-digit performances during the preliminary rounds, including his best effort of 17 points and eight rebounds against the Korean University Select Team.

																		5 vs. SCSU (11/28/08)
				K	(ITTS' 2008	-09 GAN	F-RY-GAN	ΙΕ STATIO	STICS								Career	5 at Loyola (III.) (12/2/08)
Date	Орр	Min	FG-A	Pct	3FG-A	Pct	FT-A	Pct	O-D	Tot	PF	Α	то	в	s	Pts		5 vs. SCSU (11/28/08)
N14	at Penn State	9	1-3	.333	0-0	.000	0-2	.000	2-2	4	0	0	0	0	Ō	2		
N16	at Ohio	17	2-5	.400	0-0	.000	1-2	.500	0-4	4	2	1	2	0	0	5	REBOUNDS	
N19	Norfolk State	8	1-1	1.000	0-0	.000	0-0	.000	1-2	3	0	1	1	0	0	2	Season	6 at Liberty (11/29/08)
N22	Navy	12	2-2	1.000	0-0	.000	0-2	.000	2-0	2	2	1	3	1	0	4	Career	7 vs. Montreat (12/22/07)
N25	Radford	11	1-1	1.000	0-0	.000	0-0	.000	0-3	3	4	0	1	0	0	2	Caleel	7 vs. Montreat (12/22/07)
N28	vs. S. Carolina St.	16	4-5	.800	0-0	.000	3-5	.600	2-2	4	3	3	0	1	0	11		
N29	at Liberty	23	4-7	.571	0-0	.000	0-0	.000	4-2	6	5	2	4	0	1	8	Assists	
D2	at Loyola (Chicago)		2-7	.286	0-0	.000	2-5	.400	3-1	4	1	1	1	0	3	6	Season	3 vs. SCSU (11/28/08)
D6	VCU	12	1-1	1.000	0-0	.000	0-0	.000	1-1	2	0	0	2	1	1	2	Career	3 vs. SCSU (11/28/08)
D20	Haverford	12	1-4	.250	0-0	.000	0-2	.000	1-1	2	1	0	0	0	1	2		· · · ·
D31	Harvard	5	0-4	.000	0-0	.000	0-2	.000	2-0	2	0	1	0	0	0	0	STEALS	
J3	at Northeastern	4	0-0	.000	0-0	.000	0-0	.000	0-0	0	0	0	0	1	0	0	Season	3 at Loyola (III.) (12/2/08)
J5	Old Dominion	3 6	0-0 2-2	.000	0-0	.000	0-0 0-0	.000	0-1	1	0 0	0	1	0	0 1	0		
J7 J10	at UNCW James Madison	о 4	2-2 1-3	1.000 .333	0-0 0-0	.000 .000	0-0	.000. 000.	0-0 1-0	1	2	0	1	0	0	4 2	Career	3 at Loyola (III.) (12/2/08)
J14	George Mason	4	1-3	.500	0-0	.000	0-0	.000	2-0	2	0	1	0	1	0	2		
J14 J17	at Delaware	'	1-2	.500	0-0	.000	0-2	.000	2-0	2	0	1	0	1	0	2	BLOCKED SH	IOTS
J21	at Hofstra																Season	1, six times, most recently
J24	at Drexel																	vs. Mason (1/14/09)
J28	Towson																Career	2 at UNCW (2/13/08)
J31	Georgia State																Garoor	2 41 611611 (2,16,66)
F4	Northeastern																MINUTES	
F7	at VCU																	00 - 11 11 - 11 - (11 /00 /00)
F11	UNCW																Season	23 at Liberty (11/29/08)
F14	at James Madison																Career	23 at Liberty (11/29/08)
F18	at Towson																	
F21	ESPN BracketBuste	ers																
F25	at Old Dominion																	
F28	Drexel																	

KITTS' CAREER STATISTICS

Season	G-GS	Min-Avg	FG-A	Pct	3FG-A	Pct	FT-A	Pct	OR-DR	Reb-Avg	PF-FO	Α	то	Blk	St	Pts-Avg
2007-08	16-0	147-9.2	17-29	.586	0-0	.000	5-13	.385	18-18	36-2.3	9-0	7	9	6	0	39-2.4
2008-09	16-0	167-10.4	23-47	.489	0-0	.000	6-22	.273	21-19	40-2.5	20-1	11	15	6	7	52-3.3
Career	32-0	314-9.8	40-76	.526	0-0	.000	11-35	.314	39-37	76-2.4	29-1	18	25	12	7	91-2.8

KITTS' (CAA STA	TISTICS														
Season	G-GS	Min-Avg	FG-A	Pct	3FG-A	Pct	FT-A	Pct	OR-DR	Reb-Avg	PF-FO	Α	то	Blk	St	Pts-Avg
2007-08	7-0	63-9.0	10-15	.667	0-0	.000	2-4	.500	9-6	15-2.1	4-0	5	1	3	0	22-3.1
2008-09	6-0	36-6.0	5-8	.625	0-0	.000	0-2	.000	4-2	6-1.0	2-0	1	4	4	2	10-1.7
Career	13-0	99-7.6	15-23	.652	0-0	.000	2-6	.333	13-8	21-1.6	6-0	6	5	7	2	32-2.5

2008-09 William & Mary Men's Basketball William and Mary Season Schedule/Results & Leaders (as of Jan 14, 2009) All games

RECORD:		OVERALL		но	ME		AWAY	NEUTRAL
ALL GAMES	5	6-10		4	-5		1-5	1-0
CONFEREN	CE	1-5		0	-4		1-1	0-0
NON-CONF		5-5			-1		0-4	1-0
Date	Opponent			Score		Att.	High Points	High Rebounds
11/14/08	at Penn State			51-65	L	8026	(15)Sumner, Danny	(6)McCurdy, Sean
11/16/08	at Ohio Univers	ity		55-74	L	3846	(12)Sumner, Danny	(5)Sumner, Danny
11/19/08	NORFOLK STAT	Έ	W	74-58		2022	(24)Sumner, Danny	(6)Darnell, Chris
								(6)Stein, Peter
11/22/08	NAVY			99-102	LOT	1867	(31)Schneider, David	(11)Sumner, Danny
11/25/08	RADFORD		W	73-53		665	(21)Sumner, Danny	(7)Darnell, Chris
11/28/08	^vs South Caroli	na State	W	74-63		1064	(22)Schneider, David	(7)Darnell, Chris
11/29/08	^at Liberty			74-80	LOT	934	(23)Sumner, Danny	(7)Darnell, Chris
							(23)Schneider, David	(7)McDowell, Quinn
12/02/08	at Loyola			61-64	L	1517	(18)Sumner, Danny	(6)Brown, Kendrix
12/06/08	*VCU			50-66	L	2318	(18)Sumner, Danny	(11)Stein, Peter
12/20/08	HAVERFORD		W	83-50		971	(16)Smith, Alex	(8)McDowell, Quinn
12/31/08	HARVARD		W	67-54		2083	(16)Schneider, David	(10)McDowell, Quinn
01/03/09	*at Northeasterr	ı		44-60	L	1023	(14)Sumner, Danny	(5)Sumner, Danny
1/5/09	*OLD DOMINION	1		50-62	L	2077	(17)Schneider, David	(4)Stein, Peter
								(4)McCurdy, Sean
01/07/08	*at UNC Wilming	jton	W	73-59		3682	(17)Schneider, David	(4)Schneider, David
1/10/09	*JAMES MADISO	N		65-74	L	2437	(16)Sumner, Danny	(8)Sumner, Danny
1/14/09	*GEORGE MASO	N		57-61	L	2283	(17)Sumner, Danny	(11)Schneider, David

* = Conference game^ = Liberty Thanksgiving Classic (Lynchburg, Va.)

Attendance Summary	Games	Attend	Avg/Game
Home	9	16723	1858
Away	6	19028	3171
Neutral	1	1064	1064
Total	16	36815	2301

2008-09 William & Mary Men's Basketball William and Mary Combined Team Statistics (as of Jan 14, 2009) All games

RECORD:	OVERALL	HOME	AWAY	NEUTRAL
ALL GAMES	6-10	4-5	1-5	1-0
CONFERENCE	1-5	0-4	1-1	0-0
NON-CONFERENCE	5-5	4-1	0-4	1-0

		ſ																	_		
				Tota		3-Poi	nt	F-Thre	w	I	Rebo	unds									
##	Player	gp-gs	min avg	fg-fga	fg%	3fg-fga	3fg%	ft-fta	ft%	off	def	tot	avg	pf	dq	а	to	blk	stl	pts	avg
22	Sumner, Danny	16-16	552 34.5	94-223	.42	36-101	.35	31-56	.55	15	58	73	4.6	31	0	18	31	7	12	255	15.9
02	Schneider, David	16-16	536 33.5	68-202	.33	43-138	.31	48-54	.88	11	41	52	3.3	42	1	48	22	2	24	227	14.2
20	McDowell, Quinn	16-1	407 25.4	48-93	.51	6-26	.23	29-36	.80	26	41	67	4.2	16	0	16	19	0	10	131	8.2
04	Smith, Alex	7-4	96 13.7	' 17-26	.65	2-3	.66	15-23	.65	14	11	25	3.6	8	0	2	4	0	3	51	7.3
15	Stein, Peter	16-16	401 25.1	36-81	.44	3-13	.23	22-32	.68	22	50	72	4.5	48	2	30	37	8	10	97	6.1
24	McCurdy, Sean	10-8	255 25.5	5 20-43	.46	4-13	.30	13-17	.76	7	21	28	2.8	24	1	34	30	0	12	57	5.7
03	Darnell, Chris	13-11	329 25.3	8 21-52	.40	7-28	.25	19-20	.95	22	39	61	4.7	28	1	27	21	4	4	68	5.2
01	Brown, Kendrix	15-8	296 19.7	' 19-52	.36	6-15	.40	12-19	.63	15	37	52	3.5	27	0	25	22	4	12	56	3.7
45	Kitts, Marcus	16-0	167 10.4	23-47	.48	0-0	.00	6-22	.27	21	19	40	2.5	20	1	11	16	6	7	52	3.3
12	McFadden, Matt	16-0	225 14.1	18-48	.37	5-21	.23	1-3	.33	4	15	19	1.2	9	0	18	22	2	7	42	2.6
00	Hess, Steven	11-0	60 5.5	6-13	.46	0-0	.00	2-2	1.000	7	5	12	1.1	10	0	3	6	3	3	14	1.3
	Team									29	28	57		1			4				
	Total	16	3325	370-880	.42	112-358	.31	198-284	.69	193	365	558	34.9	264	6	232	234	361	04	105	65.6
	Opponents	16	3325	378-867	.43	114-320	.35	175-252	.69	171	362	533	33.3	293	7	206	236	591	15	104	65.3

TEAM STATISTICS	W&M	OPP	_	Date	Opponent		Score	Att.
SCORING	1050	1045	_	11/14/08	at Penn State	L	51-65	8026
Points per game	65.6	65.3		11/16/08	at Ohio University	L	55-74	3846
Scoring margin	+0.3	-		11/19/08	NORFOLK STATE	W	74-58	2022
FIELD GOALS-ATT	370-880	378-867		11/22/08	NAVY	Lot	99-102	1867
Field goal pct	.420	.436	٨	11/25/08 11/28/08	RADFORD vs South Carolina State	W W	73-53 74-63	665 1064
3 POINT FG-ATT	112-358	114-320		11/29/08	at Liberty	Lot	74-80	934
3-point FG pct	.313	.356		12/02/08	at Loyola	L	61-64	1517
3-pt FG made per gam	7.0	7.1	*	12/06/08	VCU	L	50-66	2318
FREE THROWS-ATT	198-284	175-252		12/20/08	HAVERFORD	W	83-50	971
Free throw pct	.697	.694		12/31/08	HARVARD	W	67-54	2083
F-Throws made per ga	12.4	10.9	*	01/03/09 1/5/09	at Northeastern OLD DOMINION	L	44-60 50-62	1023 2077
REBOUNDS	558	533	*	01/07/08	at UNC Wilmington	L W	50-62 73-59	3682
Rebounds per game	34.9	33.3	*	1/10/09	JAMES MADISON	L	65-74	2437
Rebounding margin	+1.6	-	*	1/14/09	GEORGE MASON	L	57-61	2283
ASSISTS	232	206						
Assists per game	14.5	12.9		= Conferen	5			
TURNOVERS	234	236	Λ	= Liberty I	hanksgiving Classic (Lynchburg	i, va.)		
Turnovers per game	14.6	14.8						
Turnover margin	+0.1	-						
Assist/turnover ratio	1.0	0.9						
STEALS	104	115						
Steals per game	6.5	7.2						
BLOCKS	36	59						
Blocks per game	2.3	3.7						
ATTENDANCE	16723	20092						
Home games-Avg/Gam	9-1858	6-3171						
Neutral site-Avg/Game	-	1-1064						
. teatrar onto 7 trg, damo		1 1001						

Score by Periods	1st	2nd	ОТ	OT2	отз	Totals
William and Mary	454	549	20	14	13	1050
Opponents	461	528	20	20	16	1045

2008-09 William & Mary Men's Basketball William and Mary Team Game-by-Game Comparison (as of Jan 14, 2009) All games

Opponent	1st 2nd	Score	Mar	1st 2nd Score Mar Total FG FG Pct 3-Pointers 3FG Pct Free	FG Pct	3-Pointers	3FG Pct	Free Throw	FT Pct	Rebounds	unds	Assist T/Over Block	T/Over		Steal	Fouls
Penn State	24/35 27/30 51-65		(14)	(14) 20-52/23-49 .385/.469 7-25/8-20	.385/.469		.280/.400	.280/.400 4-7/11-15	.571/.733	27/32	(5)	15/11	15/13	0/2	6/7	14/13
Ohio University	28/30 27/44	55-74	(19)	(19) 21-49/27-55 .429/.491 3-13/8-13	.429/.491		.231/.615	.231/.615 10-15/12-16	.667/.750	29/31	2	8/17	19/13	4/5	7/7	16/19
NORFOLK STATE	31/20 43/38	74-58	+16	+16 25-47/23-61 .532/.377 10-23/4-15	.532/.377		.435/.267	.435/.267 14-20/8-16	.700/.500	36/30	+ ი	18/8	18/11	2/2	5/11	13/18
NAVY	32/29 34/37 99-102	99-102	(3)	(3) 35-74/34-75 .473/.453 14-34/14-36 .412/.389 15-22/20-29	.473/.453	14-34/14-36	.412/.389	15-22/20-29	.682/.690	40/50	(10)	20/19	17/18	3/4		26/21
RADFORD	30/34 43/19	73-53	+20	+20 19-47/20-48	.404/.417	.404/.417 7-20/4-13	.350/.308	.350/.308 28-32/9-11	.875/.818	30/31	(1	15/10	10/20	1/1		20/29
South Carolina State	35/27 39/36	74-63	÷	+11 26-54/26-53	.481/.491	.481/.491 10-26/3-12	.385/.250	.385/.250 12-20/8-16	.600/.500	38/29	+9	18/15	13/12	2/2		18/20
Liberty	28/28 32/32	74-80	(6)	(6) 27-70/26-63	.386/.413	.386/.413 13-46/5-30	.283/.167 7-9/23-32		.778/.719	49/38	÷	23/9	20/13	2/1		27/17
Loyola	16/29 45/35	61-64	(3)	(3) 22-59/25-57 .373/.439 7-23/4-16	.373/.439	7-23/4-16	.304/.250	.304/.250 10-18/10-16	.556/.625	34/41	٦	15/12	9/13	3/6		15/18
VCU	27/33 23/33	50-66	(16)	(16) 18-55/23-48	.327/.479	4-19/13-26	.211/.500	.211/.500 10-18/7-11	.556/.636	38/30	÷ 8	13/15	14/13	2/7		12/20
HAVERFORD	40/27 43/23	83-50	+33	+33 33-62/22-52	.532/.423	7-23/5-16	.304/.313 10-1	10-19/1-2	.526/.500	39/25	+14	23/14	12/20	2/1	16/8	9/16
HARVARD	37/28 30/26	67-54	+13	+13 24-55/21-60 .436/.350		4-11/7-23	.364/.304	.364/.304 15-21/5-9	.714/.556	50/26	+24	14/10	19/12	3/7	1/11	13/16
Northeastern	22/30 22/30	44-60	(16)	(16) 13-38/22-47 .342/.468		3-13/5-14	.231/.357	.231/.357 15-19/11-15	.789/.733	23/30	5	8/9	13/9	2/4		16/18
OLD DOMINION	23/23 27/39	50-62	(12)	(12) 17-46/22-53 .370/.415 7-18/10-21	.370/.415		.389/.476 9-13/8-12	9-13/8-12	.692/.667	26/40	(14)	8/17	15/15	2/6	6/6	14/15
UNC Wilmington	26/30 47/29	73-59	+14	+14 27-47/21-55 .574/.382	.574/.382	5-12/11-31	.417/.355 14-1	14-16/6-8	.875/.750	24/32	8)	14/15	12/18	5/1	5/6	12/18
JAMES MADISON	29/29 36/45	65-74	(9)	(9) 21-65/20-42 .323/.476	.323/.476	5-27/7-18	.185/.389 18-2:	18-23/27-30	.783/.900	39/32	+7	11/15	15/20	2/4	10/3	25/23
GEORGE MASON	26/29 31/32 57-61	57-61	(4)	(4) 22-60/23-49 .367/.469 6-25/6-16	.367/.469		.240/.375 7-12/9-14		.583/.643 36/36	36/36	ı	9/10	13/16	1/6	7/10	14/12

Note: Game totals are displayed in the format TEAM/OPPONENT for each category

2008-09 William & Mary Men's Basketball William and Mary Season Schedule/Results & Leaders (as of Jan 14, 2009) Conference games

RECORD:	OVERALL	HOME	AWAY	NEUTRAL
ALL GAMES	1-5	0-4	1-1	0-0
CONFERENCE	1-5	0-4	1-1	0-0
NON-CONFERENCE	0-0	0-0	0-0	0-0
Date Opponent		Score	Att. High Points	High Rebounds

12/06/08	*VCU		50-66	L	2318 (18)Sumner, Danny ((11)Stein, Peter
01/03/09	*at Northeastern		44-60	L	1023 (14)Sumner, Danny ((5)Sumner, Danny
1/5/09	*OLD DOMINION		50-62	L	2077 (17)Schneider, David ((4)Stein, Peter
					((4)McCurdy, Sean
01/07/08	*at UNC Wilmington	W	73-59		3682 (17)Schneider, David ((4)Schneider, David
1/10/09	*JAMES MADISON		65-74	L	2437 (16)Sumner, Danny ((8)Sumner, Danny
1/14/09	*GEORGE MASON		57-61	L	2283 (17)Sumner, Danny ((11)Schneider, David

* = Conference game

^ = Liberty Thanksgiving Classic (Lynchburg, Va.)

Attendance Summary	Games	Attend	Avg/Game
Home	4	9115	2279
Away	2	4705	2352
Neutral	0	0	0
Total	6	13820	2303

2008-09 William & Mary Men's Basketball William and Mary Combined Team Statistics (as of Jan 14, 2009) **Conference games**

RECORD:	OVERALL	HOME	AWAY	NEUTRAL
ALL GAMES	1-5	0-4	1-1	0-0
CONFERENCE	1-5	0-4	1-1	0-0
NON-CONFERENCE	0-0	0-0	0-0	0-0

		г																			
				Tota	1	3-Po	int	F-Thr	ow	F	lebou	unds									
##	Player	gp-gs	min avg	fg-fga	fg%	3fg-fga	3fg%	ft-fta	ft%	off	def	tot	avg	pf	dq	а	to	blk	stl	pts	avg
22	Sumner, Danny	6-6	193 32.2	2 25-78	.32	11-38	.28	14-19	.73	2	18	20	3.3	13	0	7	10	3	4	75	12.5
02	Schneider, David	6-6	193 32.2	2 24-74	.32	11-45	.24	13-15	.86	8	19	27	4.5	14	0	10	9	1	8	72	12.0
20	McDowell, Quinn	6-1	17328.8	3 17-35	.48	1-8	.12	13-17	.76	8	13	21	3.5	5	0	6	9	0	5	48	8.0
24	McCurdy, Sean	6-5	142 23.7	/ 10-25	.40	2-7	.28	10-13	.76	3	11	14	2.3	15	1	15	16	0	6	32	5.3
04	Smith, Alex	5-4	68 13.6	9-15	.60	1-2	.50	6-11	.54	8	6	14	2.8	5	0	2	3	0	1	25	5.0
01	Brown, Kendrix	6-1	100 16.7	/ 10-23	.43	3-6	.50	6-6	1.000	7	8	15	2.5	11	0	3	7	1	6	29	4.8
15	Stein, Peter	6-6	158 26.3	3 11-33	.33	1-3	.33	5-12	.41	12	18	30	5.0	19	1	11	15	3	2	28	4.7
03	Darnell, Chris	3-1	60 20.0) 3-9	.33	0-3	.00	6-6	1.000	3	7	10	3.3	4	0	2	3	0	0	12	4.0
45	Kitts, Marcus	6-0	36 6.0) 5-8	.62	0-0	.00	0-2	.00	4	2	6	1.0	2	0	1	4	4	2	10	1.7
00	Hess, Steven	4-0	31 7.8	3 2-3	.66	0-0	.00	0-0	.00	2	2	4	1.0	4	0	2	1	2	2	4	1.0
12	McFadden, Matt	6-0	46 7.7	7 2-8	.25	0-2	.00	0-0	.00	1	3	4	0.7	1	0	4	3	0	2	4	0.7
	Team									9	12	21					2				
	Total	6	1200	118-311	.37	30-114	.26	73-101	.72	67	119	1863	31.0	93	2	63	82	14	38	339	56.5
	Opponents	6	1200	131-294	.44	52-126	.41	68-90	.75	59	141	2003	3.3	106	2	81	91	28	39	382	63.7

* * * * *

TEAM STATISTICS	W&M	OPP
SCORING	339	382
Points per game	56.5	63.7
Scoring margin	-7.2	-
FIELD GOALS-ATT	118-311	131-294
Field goal pct	.379	.446
3 POINT FG-ATT	30-114	52-126
3-point FG pct	.263	.413
3-pt FG made per gam	5.0	8.7
FREE THROWS-ATT	73-101	68-90
Free throw pct	.723	.756
F-Throws made per ga	12.2	11.3
REBOUNDS	186	200
Rebounds per game	31.0	33.3
Rebounding margin	-2.3	-
ASSISTS	63	81
Assists per game	10.5	13.5
TURNOVERS	82	91
Turnovers per game	13.7	15.2
Turnover margin	+1.5	-
Assist/turnover ratio	0.8	0.9
STEALS	38	39
Steals per game	6.3	6.5
BLOCKS	14	28
Blocks per game	2.3	4.7
ATTENDANCE	9115	4705
Home games-Avg/Gam	4-2279	2-2352
Neutral site-Avg/Game	-	0-0

Score by Periods 1st 2nd Totals William and Mary 153 186

174 208

Opponents

339

382

Date	Opponent		Score	Att.
12/06/08	VCU	L	50-66	2318
01/03/09	at Northeastern	L	44-60	1023
1/5/09	OLD DOMINION	L	50-62	2077
01/07/08	at UNC Wilmington	W	73-59	3682
1/10/09	JAMES MADISON	L	65-74	2437
1/14/09	GEORGE MASON	L	57-61	2283

* = Conference game ^ = Liberty Thanksgiving Classic (Lynchburg, Va.)

2008-09 William & Mary Men's Basketball William and Mary Team Game-by-Game Comparison (as of Jan 14, 2009) Conference games

Opponent	1st 2nd Si	core I	Mar	Total FG	FG Pct	3-Pointers	3FG Pct	Free Throw	FT Pct	Rebou	nds	Assist T	'Over E	Block	Steal	Fouls
VCU	27/33 23/33 50-66 (16) 18-55/23-48 .327/.479 4-19/13-26 .211/.500 10-18/7-11 .556/.636 38/30 +8 13/15 14/13 2/7 6/6 12/20	0-66 ((16)	18-55/23-48	.327/.479	4-19/13-26	.211/.500	10-18/7-11	.556/.636	38/30	⇔	13/15	14/13	2/7	6/6	12/20
Northeastern	22/30 22/30 4.	4-60 ((16)	13-38/22-47	.342/.468	3-13/5-14	.231/.357	15-19/11-15	.789/.733	23/30	2	8/9	13/9	2/4	4/8	16/18
OLD DOMINION	23/23 27/39 5	0-62 ((12)	17-46/22-53	.370/.415	7-18/10-21	.389/.476	9-13/8-12	.692/.667	26/40	(14)	8/17	15/15	2/6	6/6	14/15
UNC Wilmington	26/30 47/29 7;	3-59 -	+14	27-47/21-55	.574/.382	5-12/11-31	.417/.355	14-16/6-8	.875/.750	24/32	8	14/15	12/18	5/1	5/6	12/18
JAMES MADISON	29/29 36/45 6	5-74	(9)	21-65/20-42	.323/.476	5-27/7-18	.185/.389	18-23/27-30	.783/.900	39/32	+7	11/15	15/20	2/4	10/3	25/23
GEORGE MASON	26/29 31/32 5	7-61	(4)	22-60/23-49	.367/.469	6-25/6-16	.240/.375	7-12/9-14	.583/.643	36/36	ı	9/10	13/16	1/6	7/10	14/12

Note: Game totals are displayed in the format TEAM/OPPONENT for each category

2008-09 William & Mary Men's Basketball William and Mary Team Game-by-Game (as of Jan 14, 2009) All games

TEAM STATISTICS

				Total		3-Point	ers	Free thr	ows	I	Rebou	unds							
Opponent	Date	Score		fg-fga	pct	3fg-fga	pct	ft-fta	pct	off	def	tot avg	pf	а	t/o	blk	stl	pts	avg
at Penn State	11/14/	51-65	L	20-52	.38	7-25	.28	4-7	.57	9	18	27 27.0	14	15	15	0	6	51 5	51.0
at Ohio University	11/16/	55-74	L	21-49	.42	3-13	.23	10-15	.66	9	20	29 28.0	16	8	19	4	7	55 5	53.0
NORFOLK STATE	11/19/	74-58	W	25-47	.53	10-23	.43	14-20	.70	7	29	36 30.7	13	18	18	2	5	74 6	60.0
NAVY	11/22/	99-102	Lot	35-74	.47	14-34	.41	15-22	.68	8	32	40 33.0	26	20	17	3	7	99 6	69.8
RADFORD	11/25/	73-53	W	19-47	.40	7-20	.35	28-32	.87	8	22	30 32.4	20	15	10	1	9	73 7	70.4
vs South Carolina Stat	11/28/	74-63	W	26-54	.48	10-26	.38	12-20	.60	13	25	38 33.3	18	18	13	2	3	74 7	71.0
at Liberty	11/29/	74-80	Lot	27-70	.38	13-46	.28	7-9	.77	23	26	49 35.6	27	23	20	2	4	74 7	71.4
at Loyola	12/02/	61-64	L	22-59	.37	7-23	.30	10-18	.55	16	18	34 35.4	15	15	9	3	8	617	70.1
VCU	12/06/	50-66	L	18-55	.32	4-19	.21	10-18	.55	17	21	38 35.7	12	13	14	2	6	50 6	67.9
HAVERFORD	12/20/	83-50	W	33-62	.53	7-23	.30	10-19	.52	16	23	39 36.0	9	23	12	2	16	83 6	69.4
HARVARD	12/31/	67-54	W	24-55	.43	4-11	.36	15-21	.71	17	33	50 37.3	13	14	19	3	1	67 6	69.2
at Northeastern	01/03/	44-60	L	13-38	.34	3-13	.23	15-19	.78	5	18	23 36.1	16	8	13	2	4	44 6	67.1
OLD DOMINION	1/5/09	50-62	L	17-46	.37	7-18	.38	9-13	.69	7	19	26 35.3	14	8	15	2	6	50 6	65.8
at UNC Wilmington	01/07/	73-59	W	27-47	.57	5-12	.41	14-16	.87	5	19	24 34.5	12	14	12	5	5	73 6	66.3
JAMES MADISON	1/10/0	65-74	L	21-65	.32	5-27	.18	18-23	.78	19	20	39 34.8	25	11	15	2	10	65 6	66.2
GEORGE MASON	1/14/0	57-61	L	22-60	.36	6-25	.24	7-12	.58	14	22	36 34.9	14	9	13	1	7	576	65.6
William and Mary		1050		370-880	.420	112-358	.313	198-284	.697	193	365	558 34.9	264	232	234	36	104	1050	65.6
Opponents		1045		378-867	.436	114-320	.356	175-252	.694	171	362	533 33.3	293	206	236	59	115	045	65.3

Games played: 16 Points/game: 65.6 FG Pct: 42.0 3FG Pct: 31.3 FT Pct: 69.7 Rebounds/game: 34.9 Assists/game: 14.5 Turnovers/game: 14.6 Assist/turnover ratio: 1.0 Steals/game: 6.5 Blocks/game: 2.3

2008-09 William & Mary Men's Basketball William and Mary Game-by-Game Points-Rebounds-Assists (as of Jan 14, 2009) All games

				00	01	02	03	04	12	15
Opponent	Date	Score	HE	SS,STEVE	BROWN,KENS	SCHNEIDER,	DARNELL,C	SMITH,ALEX	MCFADDEN,	STEIN,PETE
at Penn State	11/14/08	51-65	L	2-0-0	2-0-0	9-0-1	6-2-3	DNP	0-0-0	8-5-3
at Ohio University	11/16/08	55-74	L	0-0-0	0-3-5	5-2-0	4-3-0	DNP	6-0-0	2-3-1
NORFOLK STATE	11/19/08	74-58	W	DNP	8-4-3	20-1-6	2-6-6	DNP	8-3-0	8-6-1
NAVY	11/22/08	99-10 L	_0	0-0-1	1-6-5	31-3-4	4-5-1	DNP	5-2-5	11-4-1
RADFORD	11/25/08	73-53	w	6-3-0	2-4-1	16-0-6	14-7-3	DNP	1-2-0	8-2-3
vs South Carolina State	11/28/08	74-63	w	2-1-0	3-5-4	22-5-4	3-7-2	DNP	2-2-4	2-3-0
at Liberty	11/29/08	74-80 L	_0	DNP	1-4-1	23-5-7	8-7-4	DNP	0-2-2	0-4-0
at Loyola	12/02/08	61-64	L	0-0-0	7-6-1	2-0-2	0-2-0	DNP	2-1-2	16-5-3
VCU	12/06/08	50-66	L	DNP	2-3-2	10-4-4	8-5-2	DNP	0-0-0	9-11-1
HAVERFORD	12/20/08	83-50	W	0-4-0	DNP	11-4-5	4-5-4	16-4-0	7-2-1	10-2-2
HARVARD	12/31/08	67-54	W	DNP	3-5-2	16-5-3	11-7-2	10-7-0	7-1-0	4-8-5
at Northeastern	01/03/09	44-60	L	DNP	3-0-0	2-2-2	0-3-0	2-2-1	0-0-0	6-4-1
OLD DOMINION	1/5/09	50-62	L	0-2-1	0-2-0	17-3-0	DNP	6-2-0	2-1-1	2-4-1
at UNC Wilmington	01/07/08	73-59	W	2-2-1	7-1-1	17-4-0	DNP	9-2-1	2-2-3	4-2-2
JAMES MADISON	1/10/09	65-74	L	2-0-0	10-6-0	11-3-2	DNP	6-7-0	0-0-0	7-4-2
GEORGE MASON	1/14/09	57-61	L	0-0-0	7-3-0	15-11-2	4-2-0	2-1-0	0-1-0	0-5-4

			20	22	24	45
Opponent	Date	Score M		, SUMNER,DA I	MCCURDY,S	KITTS,MARC
at Penn State	11/14/08	51-65 ∟	5-2-1	15-5-0	2-6-7	2-4-0
at Ohio University	11/16/08	55-74 L	11-4-0	12-5-0	10-2-1	5-4-1
NORFOLK STATE	11/19/08	74-58 w	2-2-0	24-5-1	DNP	2-3-1
NAVY	11/22/08	99-10 LO	13-5-1	30-11-1	DNP	4-2-1
RADFORD	11/25/08	73-53 w	3-1-1	21-6-1	DNP	2-3-0
vs South Carolina State	11/28/08	74-63 w	9-3-0	20-5-1	DNP	11-4-3
at Liberty	11/29/08	7 4-80 lo	11-7-4	23-6-3	DNP	8-6-2
at Loyola	12/02/08	61-64 L	7-4-0	18-4-3	3-3-3	6-4-1
VCU	12/06/08	50-66 L	1-3-2	18-1-1	0-2-1	2-2-0
HAVERFORD	12/20/08	83-50 w	9-8-2	14-3-1	10-3-8	2-2-0
HARVARD	12/31/08	67-54 w	13-10-1	3-3-0	DNP	0-2-1
at Northeastern	01/03/09	44-60 L	12-4-1	14-5-1	5-1-2	0-0-0
OLD DOMINION	1/5/09	50-62 L	7-3-0	3-1-1	13-4-4	0-1-0
at UNC Wilmington	01/07/08	73-59 w	12-3-1	7-3-2	9-3-3	4-0-0
JAMES MADISON	1/10/09	65-74 ∟	8-5-1	16-8-1	3-0-5	2-1-0
GEORGE MASON	1/14/09	57-61 L	8-3-1	17-2-1	2-4-0	2-2-1

2008-09 William & Mary Men's Basketball William and Mary Season Box - Average per 40 Minutes (as of Jan 14, 2009) All games

##	Player	min	fgm	fga	pct	3fgm	3fga	pct	ftm	fta	pct	oreb	dreb	treb	pf	а	to	blk	stl	pts
01	Brown, Kendrix	40	2.6	7.0	.365	0.8	2.0	.400	1.6	2.6	.632	2.0	5.0	7.0	3.6	3.4	3.0	0.5	1.6	7.6
03	Darnell, Chris	40	2.6	6.3	.404	0.9	3.4	.250	2.3	2.4	.950	2.7	4.7	7.4	3.4	3.3	2.6	0.5	0.5	8.3
00	Hess, Steven	40	4.0	8.7	.462	0.0	0.0	.000	1.3	1.3	1.00	4.7	3.3	8.0	6.7	2.0	4.0	2.0	2.0	9.3
45	Kitts, Marcus	40	5.5	11.3	.489	0.0	0.0	.000	1.4	5.3	.273	5.0	4.6	9.6	4.8	2.6	3.8	1.4	1.7	12.5
24	McCurdy, Sean	40	3.1	6.7	.465	0.6	2.0	.308	2.0	2.7	.765	1.1	3.3	4.4	3.8	5.3	4.7	0.0	1.9	8.9
20	McDowell, Quinn	40	4.7	9.1	.516	0.6	2.6	.231	2.9	3.5	.806	2.6	4.0	6.6	1.6	1.6	1.9	0.0	1.0	12.9
12	McFadden, Matt	40	3.2	8.5	.375	0.9	3.7	.238	0.2	0.5	.333	0.7	2.7	3.4	1.6	3.2	3.9	0.4	1.2	7.5
02	Schneider, David	40	5.1	15.1	.337	3.2	10.3	.312	3.6	4.0	.889	0.8	3.1	3.9	3.1	3.6	1.6	0.1	1.8	16.9
04	Smith, Alex	40	7.1	10.8	.654	0.8	1.2	.667	6.2	9.6	.652	5.8	4.6	10.4	3.3	0.8	1.7	0.0	1.2	21.2
15	Stein, Peter	40	3.6	8.1	.444	0.3	1.3	.231	2.2	3.2	.688	2.2	5.0	7.2	4.8	3.0	3.7	0.8	1.0	9.7
22	Sumner, Danny	40	6.8	16.2	.422	2.6	7.3	.356	2.2	4.1	.554	1.1	4.2	5.3	2.2	1.3	2.2	0.5	0.9	18.5
	Total	40	22.3	52.9	.420	6.7	21.5	.313	11.9	17.1	.697	11.6	22.0	33.6	15.9	14.	14.	2.2	6.3	63.2
	Opponents	40	22.7	52.2	.436	6.9	19.2	.356	10.5	15.2	.694	10.3	21.8	32.1	17.6	12.	14.	3.5	6.9	62.9

Note: All statistics are pro-rated based on an average per 40-minute game.

2008-09 William & Mary Men's Basketball William and Mary Combined Team Statistics (as of Jan 14, 2009) Home games

RECORD:	OVERALL	HOME	AWAY	NEUTRAL
ALL GAMES	4-5	4-5	0-0	0-0
CONFERENCE	0-4	0-4	0-0	0-0
NON-CONFERENCE	4-1	4-1	0-0	0-0

		1																			
				Tota		3-Po	int	F-Thro	w	F	Rebou	inds									
<u>##</u>	Player	gp-gs	min avg	g fg-fga	fg%	3fg-fga	3fg%	ft-fta	ft%	off	def	tot	avg	pf	dq	а	to	blk	stl	pts	avg
02	Schneider, David	9-9	323 35.9	9 45-127	.35	26-82	.31	31-34	.91	8	26	34	3.8	19	0	32	11	2	17	147	16.3
22	Sumner, Danny	9-9	306 34.0) 54-127	.42	20-55	.36	18-31	.58	8	32	40	4.4	21	0	8	16	3	8	146	16.2
04	Smith, Alex	5-3	72 14.4	12-20	.60	1-2	.50	15-21	.71	12	9	21	4.2	6	0	0	2	0	3	40	8.0
20	McDowell, Quinn	9-1	224 24.9	9 21-49	.42	3-15	.20	19-25	.76	15	25	40	4.4	11	0	9	14	0	5	64	7.1
03	Darnell, Chris	7-5	183 26.1	14-29	.48	2-10	.20	17-18	.94	11	26	37	5.3	15	0	18	14	1	2	47	6.7
15	Stein, Peter	9-9	226 25.1	22-50	.44	3-9	.33	12-22	.54	13	33	46	5.1	26	2	20	22	3	7	59	6.6
24	McCurdy, Sean	5-4	114 22.8	3 10-19	.52	2-7	.28	6-7	.85	4	9	13	2.6	11	1	18	14	0	8	28	5.6
01	Brown, Kendrix	8-5	178 22.3	3 12-32	.37	2-6	.33	7-12	.58	11	22	33	4.1	15	0	13	15	4	9	33	4.1
12	McFadden, Matt	9-0	133 14.8	3 12-30	.40	5-14	.35	1-2	.50	2	10	12	1.3	5	0	7	13	2	3	30	3.3
45	Kitts, Marcus	9-0	74 8.2	2 8-18	.44	0-0	.00	0-8	.00	10	8	18	2.0	9	0	4	9	3	2	16	1.8
00	Hess, Steven	6-0	41 6.8	3 4-10	.40	0-0	.00	0-0	.00	6	3	9	1.5	7	0	2	1	0	3	8	1.3
	Team									13	18	31		1			2				
	Total	9	1875	214-511	.41	64-200	.32	126-180	.70	113	221	334	37.1	146	3	131	133	18	67	618	68.7
	Opponents	9	1875	208-488	.42	70-184	.38	94-134	.70	88	212	300	33.3	170	3	118	145	38	64	580	64.4

618

580

TEAM STATISTICS	W&M	OPP
SCORING	618	580
Points per game	68.7	64.4
Scoring margin	+4.2	-
FIELD GOALS-ATT	214-511	208-488
Field goal pct	.419	.426
3 POINT FG-ATT	64-200	70-184
3-point FG pct	.320	.380
3-pt FG made per gam	7.1	7.8
FREE THROWS-ATT	126-180	94-134
Free throw pct	.700	.701
F-Throws made per ga	14.0	10.4
REBOUNDS	334	300
Rebounds per game	37.1	33.3
Rebounding margin	+3.8	-
ASSISTS	131	118
Assists per game	14.6	13.1
TURNOVERS	133	145
Turnovers per game	14.8	16.1
Turnover margin	+1.3	-
Assist/turnover ratio	1.0	0.8
STEALS	67	64
Steals per game	7.4	7.1
BLOCKS	18	38
Blocks per game	2.0	4.2
ATTENDANCE	16723	0
Home games-Avg/Gam	9-1858	0-0
Neutral site-Avg/Game	-	0-0
Score by Periods 1st 2	nd OT OT	2 OT3 Totals

William and Mary 275 310 9 11 13

Opponents 252 292 9 11 16

	Date	Opponent		Score	Att.
	11/19/08	NORFOLK STATE	W	74-58	2022
	11/22/08	NAVY	Lot	99-102	1867
	11/25/08	RADFORD	W	73-53	665
*	12/06/08	VCU	L	50-66	2318
	12/20/08	HAVERFORD	W	83-50	971
	12/31/08	HARVARD	W	67-54	2083
*	1/5/09	OLD DOMINION	L	50-62	2077
*	1/10/09	JAMES MADISON	L	65-74	2437
*	1/14/09	GEORGE MASON	L	57-61	2283

* = Conference game

^ = Liberty Thanksgiving Classic (Lynchburg, Va.)

2008-09 William & Mary Men's Basketball William and Mary Combined Team Statistics (as of Jan 14, 2009) Away games

RECORD:	OVERALL	HOME	AWAY	NEUTRAL
ALL GAMES	1-5	0-0	1-5	0-0
CONFERENCE	1-1	0-0	1-1	0-0
NON-CONFERENCE	0-4	0-0	0-4	0-0

		I																	_		
				Tota		3-Po	int	F-Thr	ow	F	Rebou	Inds									
##	Player	gp-gs	min avg	fg-fga	fg%	3fg-fga	3fg%	ft-fta	ft%	off	def	tot	avg	pf	dq	а	to	blk	stl	pts	avg
22	Sumner, Danny	6-6	213 35.5	32-81	.39	13-39	.33	12-20	.60	6	22	28	4.7	8	0	9	9	3	4	89	14.8
02	Schneider, David	6-6	178 29.7	17-64	.26	12-48	.25	12-13	.92	3	10	13	2.2	20	1	12	10	0	6	58	9.7
20	McDowell, Quinn	6-0	160 26.7	23-38	.60	3-10	.30	9-10	.90	10	14	24	4.0	3	0	7	4	0	4	58	9.7
15	Stein, Peter	6-6	155 25.8	13-29	.44	0-3	.00	10-10	1.000	9	14	23	3.8	18	0	10	13	5	3	36	6.0
24	McCurdy, Sean	5-4	141 28.2	10-24	.41	2-6	.33	7-10	.70	3	12	15	3.0	13	0	16	16	0	4	29	5.8
04	Smith, Alex	2-1	24 12.0	5-6	.83	1-1	1.000	0-2	.00	2	2	4	2.0	2	0	2	2	0	0	11	5.5
45	Kitts, Marcus	6-0	77 12.8	11-24	.45	0-0	.00	3-9	.33	9	9	18	3.0	8	1	4	7	2	5	25	4.2
03	Darnell, Chris	5-5	122 24.4	6-19	.31	4-14	.28	2-2	1.000	8	9	17	3.4	12	1	7	6	3	2	18	3.6
01	Brown, Kendrix	6-2	93 15.5	6-15	.40	3-7	.42	5-7	.71	2	12	14	2.3	10	0	8	6	0	3	20	3.3
12	McFadden, Matt	6-0	71 11.8	5-12	.41	0-4	.00	0-1	.00	1	4	5	0.8	3	0	7	8	0	3	10	1.7
00	Hess, Steven	4-0	16 4.0	2-3	.66	0-0	.00	0-0	.00	1	1	2	0.5	3	0	1	5	3	0	4	1.0
	Team									13	10	23					2				
	Total	6	1250	130-315	.41	38-132	.28	60-84	.71	67	119	1863	31.0	100	3	83	88	16	34	358	59.7
	Opponents	6	1250	144-326	.44	41-124	.33	73-102	.71	75	129	2043	34.0	103	3	73	79	19	43	402	67.0
	McFadden, Matt Hess, Steven Team Total	4-0 6	16 4.0 1250	2-3 130-315	.66 .41	0-0 38-132	.00	0-0 60-84	.00	67	1 10 119	2 23 1863	0.5	3 100	0		5 2 88	3 16	0 34	4 358	1 59

TEAM STATISTICS			W&	м	OPP
SCORING			35	58	402
Points per game			59	.7	67.0
Scoring margin			-7	.3	-
FIELD GOALS-ATT		13	30-31	5	144-326
Field goal pct			.41	3	.442
3 POINT FG-ATT		3	38-13	32	41-124
3-point FG pct			.28	88	.331
3-pt FG made per ga	am		6	.3	6.8
FREE THROWS-ATT	•		60-8	34	73-102
Free throw pct			.71	4	.716
F-Throws made per	ga		10	.0	12.2
REBOUNDS			18	86	204
Rebounds per game	9		31	.0	34.0
Rebounding margin			-3	.0	-
ASSISTS			8	33	73
Assists per game			13	.8	12.2
TURNOVERS			8	88	79
Turnovers per game			14	.7	13.2
Turnover margin			-1	.5	-
Assist/turnover ratio			0	.9	0.9
STEALS			3	34	43
Steals per game			5	.7	7.2
BLOCKS			1	6	19
Blocks per game			2	.7	3.2
ATTENDANCE				0	19028
Home games-Avg/G			0	-0	6-3171
Neutral site-Avg/Gar	ne			-	0-0
Score by Periods	st	2nd	от	OT2	2 Totals
William and Mary 1	44	200	11	3	3 358

182 200 11 9

402

Opponents

_	Date	Opponent		Score	Att.
	11/14/08	at Penn State	L	51-65	8026
	11/16/08	at Ohio University	L	55-74	3846
۸	11/29/08	at Liberty	Lot	74-80	934
	12/02/08	at Loyola	L	61-64	1517
*	01/03/09	at Northeastern	L	44-60	1023
*	01/07/08	at UNC Wilmington	W	73-59	3682

2008-09 William & Mary Men's Basketball William and Mary Combined Team Statistics (as of Jan 14, 2009) Games won

RECORD:	OVERALL	HOME	AWAY	NEUTRAL
ALL GAMES	6-0	4-0	1-0	1-0
CONFERENCE	1-0	0-0	1-0	0-0
NON-CONFERENCE	5-0	4-0	0-0	1-0

	[Tota	ıl	3-Po	int	F-Thr	ow	F	Rebo	unds									
Player	gp-gs	min av	g fg-fga	fg%	3fg-fga	3fg%	ft-fta	ft%	off	def	tot	avg	pf	dq	а	to	blk	stl	pts	avg
Schneider, David	6-6	204 34	.0 29-69	.42	17-41	.41	27-30	.90	1	18	19	3.2	12	0	24	7	1	9	102	17.0
Sumner, Danny	6-6	185 30	.8 34-70	.48	11-28	.39	10-22	.45	6	19	25	4.2	7	0	6	18	2	4	89	14.8
Smith, Alex	3-1	41 13	.7 12-15	.80	2-2	1.000	9-12	.75	7	6	13	4.3	4	0	1	2	0	2	35	11.7
McCurdy, Sean	2-2	58 29	.0 6-12	.50	1-4	.25	6-8	.75	3	3	6	3.0	2	0	11	4	0	4	19	9.5
McDowell, Quinn	6-0	135 22	.5 18-30	.60	1-8	.12	11-13	.84	8	19	27	4.5	7	0	5	10	0	5	48	8.0
Darnell, Chris	5-5	131 26	.2 11-24	.45	3-11	.27	9-10	.90	10	22	32	6.4	12	0	17	10	1	2	34	6.8
Stein, Peter	6-6	145 24	.2 14-25	.56	1-4	.25	7-8	.87	4	19	23	3.8	16	0	13	8	4	4	36	6.0
Brown, Kendrix	5-4	119 23	.8 6-18	.33	3-6	.50	8-12	.66	4	15	19	3.8	5	0	11	7	2	3	23	4.6
McFadden, Matt	6-0	10217	.0 11-23	.47	4-11	.36	1-2	.50	2	10	12	2.0	4	0	8	12	1	3	27	4.5
Kitts, Marcus	6-0	58 9	.7 9-17	.52	0-0	.00	3-9	.33	6	8	14	2.3	8	0	5	2	2	2	21	3.5
Hess, Steven	4-0	21 5	.3 4-9	.44	0-0	.00	2-2	1.000	6	4	10	2.5	7	0	1	2	2	1	10	2.5
Team									9	8	17		1			2				
Total	6	1200	154-312	.49	43-115	.37	93-128	.72	66	151	217	36.2	85	0	102	84	15	39	444	74.0
Opponents	6	1200	133-329	.40	34-110	.30	37-62	.59	60	113	1732	28.8	117	4	72	93	14	46	337	56.2
	Schneider, David Sumner, Danny Smith, Alex McCurdy, Sean McDowell, Quinn Darnell, Chris Stein, Peter Brown, Kendrix McFadden, Matt Kitts, Marcus Hess, Steven Team Total	Schneider, David6-6Sumner, Danny6-6Smith, Alex3-1McCurdy, Sean2-2McDowell, Quinn6-0Darnell, Chris5-5Stein, Peter6-6Brown, Kendrix5-4McFadden, Matt6-0Kitts, Marcus6-0Hess, Steven4-0Team6	Schneider, David 6-6 204 34. Sumner, Danny 6-6 185 30. Smith, Alex 3-1 41 13. McCurdy, Sean 2-2 58 29. McDowell, Quinn 6-0 135 22. Darnell, Chris 5-5 131 26. Stein, Peter 6-6 145 24. Brown, Kendrix 5-4 119 23. McFadden, Matt 6-0 102 17. Kitts, Marcus 6-0 58 9. Hess, Steven 4-0 21 5. Team 6 1200	Playergp-gsminavgfg-fgaSchneider, David6-6204 34.029-69Sumner, Danny6-6185 30.834-70Smith, Alex3-141 13.712-15McCurdy, Sean2-258 29.06-12McDowell, Quinn6-0135 22.518-30Darnell, Chris5-5131 26.211-24Stein, Peter6-6145 24.214-25Brown, Kendrix5-4119 23.86-18McFadden, Matt6-058 9.79-17Hess, Steven4-021 5.34-9Team61200154-312	Schneider, David 6-6 204 34.0 29-69 .42 Sumner, Danny 6-6 185 30.8 34-70 .48 Smith, Alex 3-1 41 13.7 12-15 .80 McCurdy, Sean 2-2 58 29.0 6-12 .50 McDowell, Quinn 6-0 135 22.5 18-30 .60 Darnell, Chris 5-5 131 26.2 11-24 .45 Stein, Peter 6-6 145 24.2 14-25 .56 Brown, Kendrix 5-4 119 23.8 6-18 .33 McFadden, Matt 6-0 102 17.0 11-23 .47 Kitts, Marcus 6-0 58 9.7 9-17 .52 Hess, Steven 4-0 21 5.3 4-9 .44 Team 6 1200 154-312 .49	Playergp-gsminavgfg-fgafg%3fg-fgaSchneider, David6-6204 34.029-69.4217-41Sumner, Danny6-6185 30.834-70.4811-28Smith, Alex3-141 13.712-15.802-2McCurdy, Sean2-258 29.06-12.501-4McDowell, Quinn6-0135 22.518-30.601-8Darnell, Chris5-5131 26.211-24.453-11Stein, Peter6-6145 24.214-25.561-4Brown, Kendrix5-4119 23.86-18.333-6McFadden, Matt6-0102 17.011-23.474-11Kitts, Marcus6-0589.79-17.520-0Hess, Steven4-0215.34-9.440-0Team61200154-312.4943-115	Playergp-gsminavgfg-fgafg%3fg-fga3fg%Schneider, David6-6204 34.029-69.4217-41.41Sumner, Danny6-6185 30.834-70.4811-28.39Smith, Alex3-141 13.712-15.802-21.000McCurdy, Sean2-258 29.06-12.501-4.25McDowell, Quinn6-0135 22.518-30.601-8.12Darnell, Chris5-5131 26.211-24.453-11.27Stein, Peter6-6145 24.214-25.561-4.25Brown, Kendrix5-4119 23.86-18.333-6.50McFadden, Matt6-0102 17.011-23.474-11.36Kitts, Marcus6-058 9.79-17.520-0.00Hess, Steven4-0215.34-9.440-0.00Team6120154-312.49 43-115.37	Playergp-gsminavgfg-fgafg%3fg-fga3fg%ft-ftaSchneider, David6-6204 34.029-69.4217-41.4127-30Sumner, Danny6-6185 30.834-70.4811-28.3910-22Smith, Alex3-141 13.712-15.802-21.0009-12McCurdy, Sean2-258 29.06-12.501-4.256-8McDowell, Quinn6-0135 22.518-30.601-8.1211-13Darnell, Chris5-5131 26.211-24.453-11.279-10Stein, Peter6-6145 24.214-25.561-4.257-8Brown, Kendrix5-4119 23.86-18.333-6.508-12Kitts, Marcus6-058 9.79-17.520-0.003-9Hess, Steven4-021 5.34-9.440-0.002-2Team6120154-312.49 43-115.37 93-128	Playergp-gsminavgfg-fgafg%3fg-fga3fg%ft-ftaft%Schneider, David6-6204 34.029-69.4217-41.4127-30.90Sumner, Danny6-6185 30.834-70.4811-28.3910-22.45Smith, Alex3-141 13.712-15.802-21.0009-12.75McCurdy, Sean2-258 29.06-12.501-4.256-8.75McDowell, Quinn6-0135 22.518-30.601-8.1211-13.84Darnell, Chris5-5131 26.211-24.453-11.279-10.90Stein, Peter6-6145 24.214-25.561-4.257-8.87Brown, Kendrix5-4119 23.86-18.333-6.508-12.50Kitts, Marcus6-0589.79-17.520-0.003-9.33Hess, Steven4-0215.34-9.440-0.002-21.000Team6120154-312.4943-115.379-128.72	Player gp-gs min avg fg-fga fg% 3fg-fga 3fg% ft-fta ft% off Schneider, David 6-6 204 34.0 29-69 .42 17-41 .41 27-30 .90 1 Sumner, Danny 6-6 185 30.8 34-70 .48 11-28 .39 10-22 .45 6 Smith, Alex 3-1 41 13.7 12-15 .80 2-2 1.000 9-12 .75 7 McCurdy, Sean 2-2 58 29.0 6-12 .50 1-4 .25 6-8 .75 3 McDowell, Quinn 6-0 135 22.5 18-30 .60 1-8 .12 11-13 .84 8 Darnell, Chris 5-5 131 26.2 11-24 .45 3-11 .27 9-10 .90 10 Stein, Peter 6-6 145 24.2 14-25 .56 1-4 .25 .78 .87 4 McFadden, Matt 6	Player gp-gs min avg fg-fga fg% 3fg-fga 3fg% ft-fta ft% off def Schneider, David 6-6 204 34.0 29-69 .42 17-41 .41 27-30 .90 1 18 Sumner, Danny 6-6 185 30.8 34-70 .48 11-28 .39 10-22 .45 6 19 Smith, Alex 3-1 41 13.7 12-15 .80 2-2 1.000 9-12 .75 7 6 McCurdy, Sean 2-2 58 29.0 6-12 .50 1-4 .25 6-8 .75 3 3 McDowell, Quinn 6-0 135 22.5 18-30 .60 1-8 .12 11-13 .84 8 19 Darnell, Chris 5-5 131 26.2 11-24 .45 3-11 .27 9-10 .90 10 22 Stein, Peter 6-6 145 24.2 14-25 .56 1-4	Player gp-gs min avg fg-fga fg% 3fg-fga 3fg% ft-fta ft% off def tot Schneider, David 6-6 204 34.0 29-69 .42 17-41 .41 27-30 .90 1 18 19 Sumner, Danny 6-6 185 30.8 34-70 .48 11-28 .39 10-22 .45 6 19 25 Smith, Alex 3-1 41 13.7 12-15 .80 2-2 1.000 9-12 .75 7 6 13 McCurdy, Sean 2-2 58 29.0 6-12 .50 1-4 .25 6-8 .75 3 3 6 McDowell, Quinn 6-0 135 22.5 18-30 .60 1-8 .12 11-13 .84 8 19 27 Darnell, Chris 5-5 131 26.2 11-24 .45 3-11 .27 9-10 .90 10 22 32 <	Player gp-gs min avg fg-fga fg% 3fg-fga 3fg% ft-fta ft% off def tot avg Schneider, David 6-6 204 34.0 29-69 .42 17-41 .41 27-30 .90 1 18 19 3.2 Sumner, Danny 6-6 185 30.8 34-70 .48 11-28 .39 10-22 .45 6 19 25 4.2 Smith, Alex 3-1 41 13.7 12-15 .80 2-2 1.000 9-12 .75 7 6 13 4.3 McCurdy, Sean 2-2 58 29.0 6-12 .50 1-4 .25 6-8 .75 3 3 6 3.0 McDowell, Quinn 6-0 135 22.5 18-30 .60 1-8 .12 11-13 .84 8 19 27 4.5 Darnell, Chris 5-5 131 26.2 11-24 .45 3-11 .27	Player gp-gs min avg fg-fga fg% 3fg-fga 3fg% ft-fta ft% off def tot avg pf Schneider, David 6-6 204 34.0 29-69 .42 17-41 .41 27-30 .90 1 18 19 3.2 12 Sumner, Danny 6-6 185 30.8 34-70 .48 11-28 .39 10-22 .45 6 19 25 4.2 7 Smith, Alex 3-1 41 13.7 12-15 .80 2-2 1.000 9-12 .75 7 6 13 4.3 4 McCurdy, Sean 2-2 58 29.0 6-12 .50 1-4 .25 6-8 .75 3 3 6 3.0 2 McDowell, Quinn 6-0 135 22.5 18-30 .60 1-8 .12 11-13 .84 8 19 22 3.8 16 Brown, Kendrix 5-5	Player gp-gs min avg fg-fga fg% 3fg-fga 3fg% ft-fta ft% off def tot avg pf dq Schneider, David 6-6 204 34.0 29-69 .42 17-41 .41 27-30 .90 1 18 19 3.2 12 0 Sumner, Danny 6-6 185 30.8 34-70 .48 11-28 .39 10-22 .45 6 19 25 4.2 7 0 Smith, Alex 3-1 41 13.7 12-15 .80 2-2 1.000 9-12 .75 7 6 13 4.3 4 0 McCurdy, Sean 2-2 58 29.0 6-12 .50 1-4 .25 6-8 .75 3 3 6 3.0 2 0 McDowell, Quinn 6-0 135 22.5 18-30 .60 1-8 .12 11-13 .84 8 19 23 .8 <td>Player gp-gs min avg fg-fga fg% 3fg-fga 3fg% ft-fta ft% off def tot avg pf dq a Schneider, David 6-6 204 34.0 29-69 .42 17-41 .41 27-30 .90 1 18 19 3.2 12 0 24 Sumner, Danny 6-6 185 30.8 34-70 .48 11-28 .39 10-22 .45 6 19 25 4.2 7 0 6 Smith, Alex 3-1 41 13.7 12-15 .80 2-2 1.000 9-12 .75 7 6 13 4.3 4 0 1 McCurdy, Sean 2-2 58 29.0 6-12 .50 1-4 .25 6-8 .75 3 3 6 3.0 2 0 11 McDowell, Quinn 6-0 135 22.5 18-30 .60 1.8 .12 1.1</td> <td>Player gp-gs min avg fg-fga fg/s 3fg-fga 3fg 0 0 1 18 19 3.2 12 0 2fa 3fg 3g 10-22 4fs 13 3g 10-23 4fg 13 4fg 3g 12 11 3g 3g 16 3g 3g 16 3g 3g 16</td> <td>Player gp-gs min avg fg-fga fg/% 3fg-fga 3fg/% ft-fta ft/% off def tot avg pf dq a tot bl Schneider, David 6-6 204 34.0 29-69 .42 17-41 .41 27-30 .90 1 18 19 .22 12 0 24 7 1 Sumner, Danny 6-6 185 30.8 34-70 .48 11-28 .39 10-22 .45 6 19 25 4.2 7 0 6 18 2 Smith, Alex 3-1 4113.7 12-15 .80 2-2 1.000 9-12 .75 7 6 13 4.3 4 0 1 4 0 McCurdy, Sean 2-2 58 29.0 6-12 .50 1-4 .25 7-8 .87 4 19 23 .8 10 17 10 1 <t< td=""><td>Player gp-gs min avg fg-fga fg% 3fg-fga 3fg% ft-fa ft% off def avg pf dq a to k stl Schneider, David 6-6 204 34.0 29-69 .42 17-41 .41 27-30 .90 1 18 19 3.2 12 0 24 7 1 9 Sumner, Danny 6-6 185 30.8 34-70 .48 11-28 .39 10-22 .45 6 19 25 4.2 7 0 6 18 2 4 Smith, Alex 3-1 4113.7 12-15 .80 2-2 1.000 9-12 .75 7 6 13 4.3 4 0 1 2 0 1 4 0 4 4 McCurdy, Sean 2-2 58 2.9.0 6-12 .50 1-4 .25 7-8 .87 4 19 2.3</td><td>Player gp-gs min avg fg-fga fg-fga</td></t<></td>	Player gp-gs min avg fg-fga fg% 3fg-fga 3fg% ft-fta ft% off def tot avg pf dq a Schneider, David 6-6 204 34.0 29-69 .42 17-41 .41 27-30 .90 1 18 19 3.2 12 0 24 Sumner, Danny 6-6 185 30.8 34-70 .48 11-28 .39 10-22 .45 6 19 25 4.2 7 0 6 Smith, Alex 3-1 41 13.7 12-15 .80 2-2 1.000 9-12 .75 7 6 13 4.3 4 0 1 McCurdy, Sean 2-2 58 29.0 6-12 .50 1-4 .25 6-8 .75 3 3 6 3.0 2 0 11 McDowell, Quinn 6-0 135 22.5 18-30 .60 1.8 .12 1.1	Player gp-gs min avg fg-fga fg/s 3fg-fga 3fg 0 0 1 18 19 3.2 12 0 2fa 3fg 3g 10-22 4fs 13 3g 10-23 4fg 13 4fg 3g 12 11 3g 3g 16 3g 3g 16 3g 3g 16	Player gp-gs min avg fg-fga fg/% 3fg-fga 3fg/% ft-fta ft/% off def tot avg pf dq a tot bl Schneider, David 6-6 204 34.0 29-69 .42 17-41 .41 27-30 .90 1 18 19 .22 12 0 24 7 1 Sumner, Danny 6-6 185 30.8 34-70 .48 11-28 .39 10-22 .45 6 19 25 4.2 7 0 6 18 2 Smith, Alex 3-1 4113.7 12-15 .80 2-2 1.000 9-12 .75 7 6 13 4.3 4 0 1 4 0 McCurdy, Sean 2-2 58 29.0 6-12 .50 1-4 .25 7-8 .87 4 19 23 .8 10 17 10 1 <t< td=""><td>Player gp-gs min avg fg-fga fg% 3fg-fga 3fg% ft-fa ft% off def avg pf dq a to k stl Schneider, David 6-6 204 34.0 29-69 .42 17-41 .41 27-30 .90 1 18 19 3.2 12 0 24 7 1 9 Sumner, Danny 6-6 185 30.8 34-70 .48 11-28 .39 10-22 .45 6 19 25 4.2 7 0 6 18 2 4 Smith, Alex 3-1 4113.7 12-15 .80 2-2 1.000 9-12 .75 7 6 13 4.3 4 0 1 2 0 1 4 0 4 4 McCurdy, Sean 2-2 58 2.9.0 6-12 .50 1-4 .25 7-8 .87 4 19 2.3</td><td>Player gp-gs min avg fg-fga fg-fga</td></t<>	Player gp-gs min avg fg-fga fg% 3fg-fga 3fg% ft-fa ft% off def avg pf dq a to k stl Schneider, David 6-6 204 34.0 29-69 .42 17-41 .41 27-30 .90 1 18 19 3.2 12 0 24 7 1 9 Sumner, Danny 6-6 185 30.8 34-70 .48 11-28 .39 10-22 .45 6 19 25 4.2 7 0 6 18 2 4 Smith, Alex 3-1 4113.7 12-15 .80 2-2 1.000 9-12 .75 7 6 13 4.3 4 0 1 2 0 1 4 0 4 4 McCurdy, Sean 2-2 58 2.9.0 6-12 .50 1-4 .25 7-8 .87 4 19 2.3	Player gp-gs min avg fg-fga fg-fga

TEAM STATISTICS	W&M	OPP
SCORING	444	337
Points per game	74.0	56.2
Scoring margin	+17.8	-
FIELD GOALS-ATT	154-312	133-329
Field goal pct	.494	.404
3 POINT FG-ATT	43-115	34-110
3-point FG pct	.374	.309
3-pt FG made per gam	7.2	5.7
FREE THROWS-ATT	93-128	37-62
Free throw pct	.727	.597
F-Throws made per ga	15.5	6.2
REBOUNDS	217	173
Rebounds per game	36.2	28.8
Rebounding margin	+7.3	-
ASSISTS	102	72
Assists per game	17.0	12.0
TURNOVERS	84	93
Turnovers per game	14.0	15.5
Turnover margin	+1.5	-
Assist/turnover ratio	1.2	0.8
STEALS	39	46
Steals per game	6.5	7.7
BLOCKS	15	14
Blocks per game	2.5	2.3
ATTENDANCE	5741	4746
Home games-Avg/Gam	4-1435	1-3682
Neutral site-Avg/Game	-	1-1064

_	Date	Opponent		Score	Att.
	11/19/08	NORFOLK STATE	W	74-58	2022
	11/25/08	RADFORD	W	73-53	665
۸	11/28/08	vs South Carolina State	W	74-63	1064
	12/20/08	HAVERFORD	W	83-50	971
	12/31/08	HARVARD	W	67-54	2083
*	01/07/08	at UNC Wilmington	W	73-59	3682

_

Score by Periods	1st	2nd	Totals
William and Mary	199	245	444
Opponents	166	171	337

2008-09 William & Mary Men's Basketball William and Mary Combined Team Statistics (as of Jan 14, 2009) Games lost

RECORD:	OVERALL	HOME	AWAY	NEUTRAL
ALL GAMES	0-10	0-5	0-5	0-0
CONFERENCE	0-5	0-4	0-1	0-0
NON-CONFERENCE	0-5	0-1	0-4	0-0

		I		1																	
				Tota		3-Po	int	F-Thr	ow	I	Rebou	unds									
##	Player	gp-gs	min av	g fg-fga	fg%	3fg-fga	3fg%	ft-fta	ft%	off	def	tot	avg	pf	dq	а	to	blk	stl	pts	avg
22	Sumner, Danny	10-10	367 36.	7 60-153	.39	25-73	.34	21-34	.61	9	39	48	4.8	24	0	12	13	5	8	166	16.6
02	Schneider, David	10-10	332 33.	2 39-133	.29	26-97	.26	21-24	.87	10	23	33	3.3	30	1	24	15	1	15	125	12.5
20	McDowell, Quinn	10-1	272 27.	2 30-63	.47	5-18	.27	18-23	.78	18	22	40	4.0	9	0	11	9	0	5	83	8.3
15	Stein, Peter	10-10	256 25.	5 22-56	.39	2-9	.22	15-24	.62	18	31	49	4.9	32	2	17	29	4	6	61	6.1
24	McCurdy, Sean	8-6	197 24.	5 14-31	.45	3-9	.33	7-9	.77	4	18	22	2.8	22	1	23	26	0	8	38	4.8
03	Darnell, Chris	8-6	198 24.8	3 10-28	.35	4-17	.23	10-10	1.000	12	17	29	3.6	16	1	10	11	3	2	34	4.3
04	Smith, Alex	4-3	55 13.8	3 5-11	.45	0-1	.00	6-11	.54	7	5	12	3.0	4	0	1	2	0	1	16	4.0
01	Brown, Kendrix	10-4	177 17.	7 13-34	.38	3-9	.33	4-7	.57	11	22	33	3.3	22	0	14	15	2	9	33	3.3
45	Kitts, Marcus	10-0	109 10.9	9 14-30	.46	0-0	.00	3-13	.23	15	11	26	2.6	12	1	6	14	4	5	31	3.1
12	McFadden, Matt	10-0	123 12.3	3 7-25	.28	1-10	.10	0-1	.00	2	5	7	0.7	5	0	10	10	1	4	15	1.5
00	Hess, Steven	7-0	39 5.	5 2-4	.50	0-0	.00	0-0	.00	1	1	2	0.3	3	0	2	4	1	2	4	0.6
	Team									20	20	40					2				
	Total	10	2125	216-568	.38	69-243	.28	105-156	.67	127	214	341	34.1	179	6	130	150	21	65	606	60.6
	Opponents	10	2125	245-538	.45	80-210	.38	138-190	.72	111	249	360	36.0	176	3	134	143	45	69	708	70.8

606

708

TEAM STATISTICS	W&M	OPP
SCORING	606	708
Points per game	60.6	70.8
Scoring margin	-10.2	-
FIELD GOALS-ATT	216-568	245-538
Field goal pct	.380	.455
3 POINT FG-ATT	69-243	80-210
3-point FG pct	.284	.381
3-pt FG made per gam	6.9	8.0
FREE THROWS-ATT	105-156	138-190
Free throw pct	.673	.726
F-Throws made per ga	10.5	13.8
REBOUNDS	341	360
Rebounds per game	34.1	36.0
Rebounding margin	-1.9	-
ASSISTS	130	134
Assists per game	13.0	13.4
TURNOVERS	150	143
Turnovers per game	15.0	14.3
Turnover margin	-0.7	-
Assist/turnover ratio	0.9	0.9
STEALS	65	69
Steals per game	6.5	6.9
BLOCKS	21	45
Blocks per game	2.1	4.5
ATTENDANCE	10982	15346
Home games-Avg/Gam	5-2196	5-3069
Neutral site-Avg/Game	-	0-0
Score by Periods 1st 2	nd OT OT	2 OT3 Tota

William and Mary 255 304 20 14 13

Opponents 295 357 20 20 16

	Date	Opponent		Score	Att.
	11/14/08	at Penn State	L	51-65	8026
	11/16/08	at Ohio University	L	55-74	3846
	11/22/08	NAVY	Lot	99-102	1867
۸	11/29/08	at Liberty	Lot	74-80	934
	12/02/08	at Loyola	L	61-64	1517
*	12/06/08	VCU	L	50-66	2318
*	01/03/09	at Northeastern	L	44-60	1023
*	1/5/09	OLD DOMINION	L	50-62	2077
*	1/10/09	JAMES MADISON	L	65-74	2437
*	1/14/09	GEORGE MASON	L	57-61	2283

* = Conference game

^ = Liberty Thanksgiving Classic (Lynchburg, Va.)

2008-09 William & Mary Men's Basketball William and Mary Combined Team Statistics (as of Jan 14, 2009) Last Three Games

RECORD:	OVERALL	HOME	AWAY	NEUTRAL
ALL GAMES	1-2	0-2	1-0	0-0
CONFERENCE	1-2	0-2	1-0	0-0
NON-CONFERENCE	0-0	0-0	0-0	0-0

		ſ											-						_		
				Tota	I	3-Po	int	F-Thr	ow	R	lebou	inds									
##	Player	gp-gs	min avg	fg-fga	fg%	3fg-fga	3fg%	ft-fta	ft%	off	def	tot av	g	pf (dq	а	to I	olk	stl	pts	avg
02	Schneider, David	3-3	98 32.7	14-41	.34	4-25	.16	11-12	.91	5	13	18 6.	0 1	0	0	4	3	1	6	43	14.3
22	Sumner, Danny	3-3	94 31.3	16-43	.37	7-20	.35	1-2	.50	2	11	13 4.	3	5	0	4	8	1	3	40	13.3
31	McDowell, Quinn	3-0	89 29.7	10-22	.45	1-7	.14	7-10	.70	4	7	11 3.	7	4	0	3	5	0	2	28	9.3
01	Brown, Kendrix	3-0	6321.0	8-15	.53	2-4	.50	6-6	1.000	4	6	10 3.	3	5	0	1	3	0	3	24	8.0
04	Smith, Alex	3-3	41 13.7	7-9	.77	1-1	1.000	2-3	.66	6	4	10 3.	3	3	0	1	2	0	1	17	5.7
24	McCurdy, Sean	3-3	66 22.0	3-10	.30	0-3	.00	8-11	.72	3	4	72.	3	8	1	8	6	0	3	14	4.7
03	Darnell, Chris	1-0	13 13.0	0-2	.00	0-1	.00	4-4	1.000	1	1	22.	0	0	0	0	2	0	0	4	4.0
15	Stein, Peter	3-3	75 25.0	5-16	.31	1-2	.50	0-1	.00	4	7	11 3.	71	0	1	8	7	2	1	11	3.7
45	Kitts, Marcus	3-0	17 5.7	4-7	.57	0-0	.00	0-2	.00	3	0	31.	0	2	0	1	1	2	1	8	2.7
00	Hess, Steven	3-0	20 6.7	2-3	.66	0-0	.00	0-0	.00	1	1	2 0.	7	3	0	1	1	2	1	4	1.3
12	McFadden, Matt	3-0	24 8.0	1-4	.25	0-1	.00	0-0	.00	0	3	31.	0	1	0	3	1	0	1	2	0.7
	Team									5	4	9					1				
	Total	3	600	70-172	.40	16-64	.25	39-51	.76	38	61	99 33.	0 5	51	2	34	40	8	22	195	65.0
	Opponents	3	600	64-146	.43	24-65	.36	42-52	.80	29	71	100 33.	3 5	53	1	40	54	11	19	194	64.7

TEAM STATISTICS	W&M	OPP		Date	Opponent		Score	Att.
SCORING	195	194	*	01/07/08	at UNC Wilmington	W	73-59	3682
Points per game	65.0	64.7	*	1/10/09	JAMES MADISON	L	65-74	2437
Scoring margin	+0.3	-	*	1/14/09	GEORGE MASON	L	57-61	2283
FIELD GOALS-ATT	70-172	64-146	*	= Conferen	00 0000			
Field goal pct	.407	.438			nanksgiving Classic (Lynchbui	αVa)		
3 POINT FG-ATT	16-64	24-65				g, 1 a.)		
3-point FG pct	.250	.369						
3-pt FG made per gam	5.3	8.0						
FREE THROWS-ATT	39-51	42-52						
Free throw pct	.765	.808.						
F-Throws made per ga	13.0	14.0						
REBOUNDS	99	100						
Rebounds per game	33.0	33.3						
Rebounding margin	-0.3	-						
ASSISTS	34	40						
Assists per game	11.3	13.3						
TURNOVERS	40	54						
Turnovers per game	13.3	18.0						
Turnover margin	+4.7	-						
Assist/turnover ratio	0.9	0.7						
STEALS	22	19						
Steals per game	7.3	6.3						
BLOCKS	8	11						
Blocks per game	2.7	3.7						
ATTENDANCE	4720	3682						
Home games-Avg/Gam	2-2360	1-3682						
Neutral site-Avg/Game	-	0-0						
Score by Periods 1st	2nd Totals							
William and Mary 81	114 195							
Opponents 88	106 194							

2008-09 William & Mary Men's Basketball William and Mary Combined Team Statistics (as of Jan 14, 2009) Last Six Games

RECORD:	OVERALL	HOME	AWAY	NEUTRAL
ALL GAMES	2-4	1-3	1-1	0-0
CONFERENCE	1-4	0-3	1-1	0-0
NON-CONFERENCE	1-0	1-0	0-0	0-0

		ſ																			
				Tota		3-Po	int	F-Thr	ow	F	lebou	unds									
##	Player	gp-gs	min avg	fg-fga	fg%	3fg-fga	3fg%	ft-fta	ft%	off	def	tot	avg	pf	dq	а	to	blk	stl	pts	avg
02	Schneider, David	6-6	198 33.0	26-73	.35	11-42	.26	15-17	.88	7	21	28	4.7	16	0	9	8	1	8	78	13.0
22	Sumner, Danny	6-6	185 30.8	20-68	.29	10-32	.31	10-15	.66	3	19	22	3.7	11	0	6	13	3	4	60	10.0
20	McDowell, Quinn	6-0	180 30.0	22-41	.53	1-9	.11	15-18	.83	10	18	28	4.7	6	0	5	12	0	4	60	10.0
24	McCurdy, Sean	5-5	125 25.0	10-23	.43	2-7	.28	10-13	.76	3	9	12	2.4	13	1	14	14	0	5	32	6.4
04	Smith, Alex	6-4	80 13.3	11-20	.55	1-2	.50	12-18	.66	13	8	21	3.5	7	0	2	4	0	1	35	5.8
03	Darnell, Chris	3-2	60 20.0	5-12	.41	0-2	.00	5-5	1.000	4	8	12	4.0	5	0	2	6	0	0	15	5.0
01	Brown, Kendrix	6-1	98 16.3	9-21	.42	3-6	.50	9-10	.90	7	10	17	2.8	7	0	3	6	2	4	30	5.0
15	Stein, Peter	6-6	154 25.7	10-28	.35	1-3	.33	2-4	.50	6	21	27	4.5	20	1	15	14	4	2	23	3.8
12	McFadden, Matt	6-0	60 10.0	5-11	.45	1-3	.33	0-0	.00	1	4	5	0.8	2	0	4	4	0	2	11	1.8
45	Kitts, Marcus	6-0	29 4.8	4-11	.36	0-0	.00	0-4	.00	5	1	6	1.0	2	0	2	2	3	1	8	1.3
00	Hess, Steven	4-0	31 7.8	2-3	.66	0-0	.00	0-0	.00	2	2	4	1.0	4	0	2	1	2	2	4	1.0
	Team									6	10	16		1			3				
	Total	6	1200	124-311	.39	30-106	.28	78-104	.75	67	131	1983	33.0	94	2	64	87	15	33	356	59.3
	Opponents	6	1200	129-306	.42	46-123	.37	66-88	.75	60	136	1963	32.7	102	2	76	90	28	44	370	61.7

356 59.3 -2.3 124-311 .399	370 61.7 -
-2.3 124-311	-
124-311	-
-	100.000
200	129-306
.599	.422
30-106	46-123
.283	.374
5.0	7.7
78-104	66-88
.750	.750
13.0	11.0
198	196
33.0	32.7
+0.3	-
64	76
10.7	12.7
87	90
14.5	15.0
+0.5	-
0.7	0.8
33	44
5.5	7.3
15	28
2.5	4.7
8880	4705
4-2220	2-2352
-	0-0
I Totals	
	78-104 .750 13.0 198 33.0 +0.3 64 10.7 87 14.5 +0.5 0.7 33 5.5 15 2.5 8880 4-2220

356

370

William and Mary 163 193

169 201

Opponents

	Date	Opponent		Score	Att.
	12/31/08	HARVARD	W	67-54	2083
*	01/03/09	at Northeastern	L	44-60	1023
*	1/5/09	OLD DOMINION	L	50-62	2077
*	01/07/08	at UNC Wilmington	W	73-59	3682
*	1/10/09	JAMES MADISON	L	65-74	2437
*	1/14/09	GEORGE MASON	L	57-61	2283

2008-09 William & Mary Men's Basketball William and Mary Combined Team Statistics (as of Jan 14, 2009) Last Nine Games

RECORD:	OVERALL	HOME	AWAY	NEUTRAL
ALL GAMES	3-6	2-4	1-2	0-0
CONFERENCE	1-5	0-4	1-1	0-0
NON-CONFERENCE	2-1	2-0	0-1	0-0

		I					. 1														
				Tota		3-Po	int	F-Thr	w	F	Rebou	unds									
##	Player	gp-gs	min av	/g fg-fga	fg%	3fg-fga	3fg%	ft-fta	ft%	off	def	tot	avg	pf	dq	а	to	blk	stl	pts	avg
22	Sumner, Danny	9-9	28431	.6 38-111	.34	17-52	.32	17-32	.53	7	23	30	3.3	15	0	11	16	5	6	110	12.2
02	Schneider, David	9-9	28731	.9 34-105	.32	16-65	.24	17-19	.89	9	27	36	4.0	20	0	20	14	1	11	101	11.2
20	McDowell, Quinn	9-1	252 28	.0 27-57	.47	2-15	.13	21-27	.77	17	26	43	4.8	7	0	9	12	0	8	77	8.6
04	Smith, Alex	7-4	96 13	.7 17-26	.65	2-3	.66	15-23	.65	14	11	25	3.6	8	0	2	4	0	3	51	7.3
15	Stein, Peter	9-9	227 25	.2 24-50	.48	1-4	.25	9-16	.56	15	30	45	5.0	24	1	21	19	6	5	58	6.4
24	McCurdy, Sean	8-6	19524	.4 15-33	.45	4-11	.36	11-14	.78	6	14	20	2.5	20	1	26	20	0	11	45	5.6
01	Brown, Kendrix	8-3	140 17	.5 13-32	.40	4-8	.50	9-10	.90	9	17	26	3.3	13	0	6	9	2	6	39	4.9
03	Darnell, Chris	6-4	11819	.7 10-23	.43	0-7	.00	7-7	1.000	7	17	24	4.0	10	0	8	9	1	1	27	4.5
12	McFadden, Matt	9-0	94 10	.4 9-19	.47	2-6	.33	0-0	.00	2	6	8	0.9	3	0	7	9	0	4	20	2.2
45	Kitts, Marcus	9-0	71 7	.9 8-23	.34	0-0	.00	2-11	.18	10	4	14	1.6	4	0	3	5	4	6	18	2.0
00	Hess, Steven	6-0	36 6	.0 2-8	.25	0-0	.00	0-0	.00	5	3	8	1.3	5	0	2	2	3	2	4	0.7
	Team									15	15	30		1			3				
	Total	9	1800	197-487	.40	48-171	.28	108-159	.67	116	193	3093	34.3	130	2	115	122	22	63	550	61.1
	Opponents	9	1800	199-463	.43	68-181	.37	84-117	.71	90	202	2923	32.4	156	2	117	136	42	65	550	61.1

TEAM STATISTICS	W&M	OPP
SCORING	550	550
Points per game	61.1	61.1
Scoring margin	+0.0	-
FIELD GOALS-ATT	197-487	199-463
Field goal pct	.405	.430
3 POINT FG-ATT	48-171	68-181
3-point FG pct	.281	.376
3-pt FG made per gam	5.3	7.6
FREE THROWS-ATT	108-159	84-117
Free throw pct	.679	.718
F-Throws made per ga	12.0	9.3
REBOUNDS	309	292
Rebounds per game	34.3	32.4
Rebounding margin	+1.9	-
ASSISTS	115	117
Assists per game	12.8	13.0
TURNOVERS	122	136
Turnovers per game	13.6	15.1
Turnover margin	+1.6	-
Assist/turnover ratio	0.9	0.9
STEALS	63	65
Steals per game	7.0	7.2
BLOCKS	22	42
Blocks per game	2.4	4.7
ATTENDANCE	12169	6222
Home games-Avg/Gam	6-2028	3-2074
Neutral site-Avg/Game	-	0-0

	Date	Opponent		Score	Att.
	12/02/08	at Loyola	L	61-64	1517
*	12/06/08	VCU	L	50-66	2318
	12/20/08	HAVERFORD	W	83-50	971
	12/31/08	HARVARD	W	67-54	2083
*	01/03/09	at Northeastern	L	44-60	1023
*	1/5/09	OLD DOMINION	L	50-62	2077
*	01/07/08	at UNC Wilmington	W	73-59	3682
*	1/10/09	JAMES MADISON	L	65-74	2437
*	1/14/09	GEORGE MASON	L	57-61	2283

Score by Periods	1st	2nd	Totals
William and Mary	246	304	550
Opponents	258	292	550

2008-09 William & Mary Men's Basketball William and Mary Team High/Low Analysis (as of Jan 14, 2009) All games

William and Mary - TEAM GAME HIGHS

POINTS	99		NAVY (11/22/08)
	83		HAVERFORD (12/20/08)
	74		at Liberty (11/29/08)
	74		vs South Carolina State (11/28/08)
	74		NORFOLK STATE (11/19/08)
FIELD GOALS MADE	35		NAVY (11/22/08)
	33		HAVERFORD (12/20/08)
FIELD GOAL ATTEMPTS	74		NAVY (11/22/08)
	70		at Liberty (11/29/08)
FIELD GOAL PERCENTAGE	.574	(27-47)	at UNC Wilmington (01/07/08)
	.532	(33-62)	HAVERFORD (12/20/08)
3 PT FIELD GOALS MADE	14		NAVY (11/22/08)
	13		at Liberty (11/29/08)
3 PT FG ATTEMPTS	46		at Liberty (11/29/08)
	34		NAVY (11/22/08)
3 PT FG PERCENTAGE	.435	(10-23)	NORFOLK STATE (11/19/08)
	.417	(5-12)	at UNC Wilmington (01/07/08)
FREE THROWS MADE	28		RADFORD (11/25/08)
	18		JAMES MADISON (1/10/09)
FREE THROW ATTEMPTS	32		RADFORD (11/25/08)
	23		JAMES MADISON (1/10/09)
FREE THROW PERCENTAGE	.875	(28-32)	RADFORD (11/25/08)
	.875	(14-16)	at UNC Wilmington (01/07/08)
REBOUNDS	50		HARVARD (12/31/08)
	49		at Liberty (11/29/08)
ASSISTS	23		HAVERFORD (12/20/08)
	23		at Liberty (11/29/08)
STEALS	16		HAVERFORD (12/20/08)
	10		JAMES MADISON (1/10/09)
BLOCKED SHOTS	5		at UNC Wilmington (01/07/08)
	4		at Ohio University (11/16/08)
TURNOVERS	20		at Liberty (11/29/08)
	19		HARVARD (12/31/08)
	19		at Ohio University (11/16/08)
FOULS	27		at Liberty (11/29/08)
	26		NAVY (11/22/08)

2008-09 William & Mary Men's Basketball William and Mary High/Low Analysis (as of Jan 14, 2009) All games

Opponent - GAME HIGHS

POINTS	102		NAVY (11/22/08)
	80		at Liberty (11/29/08)
	74		JAMES MADISON (1/10/09)
	74		at Ohio University (11/16/08)
	66		VCU (12/06/08)
FIELD GOALS MADE	34		NAVY (11/22/08)
	27		at Ohio University (11/16/08)
FIELD GOAL ATTEMPTS	75		NAVY (11/22/08)
	63		at Liberty (11/29/08)
FIELD GOAL PERCENTAGE	.491	(27-55)	at Ohio University (11/16/08)
	.491	(26-53)	
3 PT FIELD GOALS MADE	14	(,	NAVY (11/22/08)
	13		VCU (12/06/08)
3 PT FG ATTEMPTS	36		NAVY (11/22/08)
	31		at UNC Wilmington (01/07/08)
3 PT FG PERCENTAGE	.615	(8-13)	at Ohio University (11/16/08)
	.500	(13-26)	
FREE THROWS MADE	27	(JAMES MADISON (1/10/09)
	23		at Liberty (11/29/08)
FREE THROW ATTEMPTS	32		at Liberty (11/29/08)
	30		JAMES MADISON (1/10/09)
FREE THROW PERCENTAGE	.900	(27-30)	
	.818	(9-11)	RADFORD (11/25/08)
REBOUNDS	50	. ,	NAVY (11/22/08)
	41		at Loyola (12/02/08)
ASSISTS	19		NAVY (11/22/08)
	17		OLD DOMINION (1/5/09)
	17		at Ohio University (11/16/08)
STEALS	11		HARVARD (12/31/08)
	11		NORFOLK STATE (11/19/08)
BLOCKED SHOTS	7		HARVARD (12/31/08)
	7		VCU (12/06/08)
TURNOVERS	20		JAMES MADISON (1/10/09)
	20		HAVERFORD (12/20/08)
	20		RADFORD (11/25/08)
FOULS	29		RADFORD (11/25/08)
	23		JAMES MADISON (1/10/09)

2008-09 William & Mary Men's Basketball William and Mary High/Low Analysis (as of Jan 14, 2009) All games

William and Mary - GAME LOWS

POINTS	44		at Northeastern (01/03/09)
	50		VCU (12/06/08)
	50		OLD DOMINION (1/5/09)
	51		at Penn State (11/14/08)
	55		at Ohio University (11/16/08)
FIELD GOALS MADE	13		at Northeastern (01/03/09)
	17		OLD DOMINION (1/5/09)
FIELD GOAL ATTEMPTS	38		at Northeastern (01/03/09)
	46		OLD DOMINION (1/5/09)
FIELD GOAL PERCENTAGE	.323	(21-65)	JAMES MADISON (1/10/09)
	.327	(18-55)	VCU (12/06/08)
3 PT FIELD GOALS MADE	3	(,	at Ohio University (11/16/08)
	3		at Northeastern (01/03/09)
3 PT FG ATTEMPTS	11		HARVARD (12/31/08)
	12		at UNC Wilmington (01/07/08)
3 PT FG PERCENTAGE	.185	(5-27)	JAMES MADISON (1/10/09)
	.211	(4-19)	VCU (12/06/08)
FREE THROWS MADE	4	(,	at Penn State (11/14/08)
	7		at Liberty (11/29/08)
	7		GEORGE MASON (1/14/09)
FREE THROW ATTEMPTS	. 7		at Penn State (11/14/08)
	9		at Liberty (11/29/08)
FREE THROW PERCENTAGE	.526	(10-19)	HAVERFORD (12/20/08)
	.556	(10-18)	at Loyola (12/02/08)
	.556	(10-18)	VCU (12/06/08)
REBOUNDS	23	(,	at Northeastern (01/03/09)
	24		at UNC Wilmington (01/07/08)
ASSISTS	8		at Ohio University (11/16/08)
	8		at Northeastern (01/03/09)
	8		OLD DOMINION (1/5/09)
STEALS	1		HARVARD (12/31/08)
	3		vs South Carolina State (11/28/08)
BLOCKED SHOTS	0		at Penn State (11/14/08)
	1		RADFORD (11/25/08)
	1		GEORGE MASON (1/14/09)
TURNOVERS	9		at Loyola (12/02/08)
	10		RADFORD (11/25/08)
FOULS	9		HAVERFORD (12/20/08)
	12		VCU (12/06/08)
	12		at UNC Wilmington (01/07/08)

2008-09 William & Mary Men's Basketball William and Mary High/Low Analysis (as of Jan 14, 2009) All games

Opponent - GAME LOWS

POINTS	50		HAVERFORD (12/20/08)
	53		RADFORD (11/25/08)
	54		HARVARD (12/31/08)
	58		NORFOLK STATE (11/19/08)
	59		at UNC Wilmington (01/07/08)
FIELD GOALS MADE	20		RADFORD (11/25/08)
TILLO GOALS MADE	20		JAMES MADISON (1/10/09)
FIELD GOAL ATTEMPTS	42		JAMES MADISON (1/10/09)
TILLE GOAL ATTEMPTS	47		at Northeastern (01/03/09)
FIELD GOAL PERCENTAGE	.350	(21-60)	HARVARD (12/31/08)
TILLE GOAL FERCENTAGE	.377		NORFOLK STATE (11/19/08)
3 PT FIELD GOALS MADE	.377	(25-01)	vs South Carolina State (11/28/08)
S FT TILLD GOALS MADE	4		NORFOLK STATE (11/19/08)
	4		RADFORD (11/25/08)
	4		at Loyola (12/02/08)
3 PT FG ATTEMPTS	12		vs South Carolina State (11/28/08)
S PT FG ATTEMPTS	12		at Ohio University (11/16/08)
	13		
3 PT FG PERCENTAGE	.167	(5-30)	RADFORD (11/25/08)
5 PT FG PERCENTAGE	.250		at Liberty (11/29/08) vs South Carolina State (11/28/08)
		(3-12)	
FREE THROWS MADE	.250	(4-16)	at Loyola (12/02/08)
FREE THROWS MADE	1 5		HAVERFORD (12/20/08)
	2		HARVARD (12/31/08) HAVERFORD (12/20/08)
FREE THROW ATTEMPTS			
	8	(1 2)	at UNC Wilmington (01/07/08)
FREE THROW PERCENTAGE	.500	(1-2)	HAVERFORD (12/20/08)
	.500	(8-16)	NORFOLK STATE (11/19/08)
REPOUNDS	.500	(8-16)	vs South Carolina State (11/28/08)
REBOUNDS	25		HAVERFORD (12/20/08)
ACCICTC	26		HARVARD (12/31/08)
ASSISTS	8		NORFOLK STATE (11/19/08)
	9		at Liberty (11/29/08)
CTEALC	9		at Northeastern (01/03/09)
STEALS	2		RADFORD (11/25/08)
	3		JAMES MADISON (1/10/09)
BLOCKED SHOTS	1		RADFORD (11/25/08)
	1		at Liberty (11/29/08)
	1		HAVERFORD (12/20/08)
	1		at UNC Wilmington (01/07/08)
TURNOVERS	9		at Northeastern (01/03/09)
50111.0	11		NORFOLK STATE (11/19/08)
FOULS	12		GEORGE MASON (1/14/09)
	13		at Penn State (11/14/08)

2008-09 William & Mary Men's Basketball William and Mary Player High/Low Analysis (as of Jan 14, 2009) All games

William and Mary - INDIVIDUAL GAME HIGHS

Points	31		Schneider, David vs Navy (11/22/08)
	30		Sumner, Danny vs Navy (11/22/08)
	24		Sumner, Danny vs Norfolk State (11/19/08)
	23		Schneider, David at Liberty (11/29/08)
	23		Sumner, Danny at Liberty (11/29/08)
Field Goals Made	11		Sumner, Danny vs Navy (11/22/08)
	10		Sumner, Danny at Liberty (11/29/08)
Field Goal Att.	23		Schneider, David at Liberty (11/29/08)
	23		Schneider, David vs Navy (11/22/08)
FG Pct (min 5 made)	1.000	(6-6)	Smith, Alex vs Haverford (12/20/08)
	.857	(6-7)	McDowell, Quinn at UNC Wilmington (01/07/08)
3-Point FG Made	7	(07)	Schneider, David at Liberty (11/29/08)
	7		Schneider, David vs Navy (11/22/08)
3-Point FG Att.	23		Schneider, David at Liberty (11/29/08)
	15		Schneider, David vs Navy (11/22/08)
3-Pt FG Pct (min 2 made)	.667	(2-3)	Darnell, Chris vs Radford (11/25/08)
	.625	(5-8)	Schneider, David vs South Carolina State (11/28/08)
Free Throws Made	9	(5 0)	Sumner, Danny at Northeastern (01/03/09)
	8		Schneider, David vs Radford (11/25/08)
	8		Darnell, Chris vs Radford (11/25/08)
Free Throw Att.	11		Sumner, Danny at Northeastern (01/03/09)
	9		Darnell, Chris vs Radford (11/25/08)
FT Pct (min 3 made)	1.000	(8-8)	Schneider, David vs Radford (11/25/08)
	1.000	(6-6)	Stein, Peter vs Radford (11/25/08)
	1.000	(6-6)	Schneider, David vs Navy (11/22/08)
	1.000	(5-5)	Schneider, David at UNC Wilmington (01/07/08)
	1.000	(4-4)	Darnell, Chris vs George Mason (1/14/09)
	1.000	(4-4)	Brown, Kendrix at UNC Wilmington (01/07/08)
	1.000	(4-4)	McDowell, Quinn at Northeastern (01/03/09)
	1.000	(4-4)	Stein, Peter at Loyola (12/02/08)
	1.000	(3-3)	McDowell, Quinn vs Harvard (12/31/08)
Rebounds	11	(55)	Schneider, David vs George Mason (1/14/09)
	11		Stein, Peter vs VCU (12/06/08)
	11		Sumner, Danny vs Navy (11/22/08)
Assists	8		McCurdy, Sean vs Haverford (12/20/08)
	7		Schneider, David at Liberty (11/29/08)
	7		McCurdy, Sean at Penn State (11/14/08)
Steals	4		Schneider, David vs George Mason (1/14/09)
	4		Schneider, David vs Radford (11/25/08)
Blocked Shots	2		Stein, Peter at UNC Wilmington (01/07/08)
	2		Hess, Steven at UNC Wilmington (01/07/08)
	2		Darnell, Chris at Ohio University (11/16/08)
Turnovers	6		Sumner, Danny vs South Carolina State (11/28/08)
	5		Stein, Peter at Liberty (11/29/08)
	5		Brown, Kendrix vs Navy (11/22/08)
	5		McCurdy, Sean at Ohio University (11/16/08)
	5		McCurdy, Sean at Penn State (11/14/08)
Fouls	5		Stein, Peter vs James Madison (1/10/09)
	5		McCurdy, Sean vs James Madison (1/10/09)
	5		Kitts, Marcus at Liberty (11/29/08)
	5		Darnell, Chris at Liberty (11/29/08)
	5		Stein, Peter vs Navy (11/22/08)
	5		Schneider, David at Ohio University (11/16/08)

2008-09 William & Mary Men's Basketball William and Mary Opponent High/Low Analysis (as of Jan 14, 2009) All games

OPPONENT INDIVIDUAL GAME HIGHS

Points	32		DELOACH, Michael vs Norfolk State (11/19/08)
Fornes	26		Kina, Kaleo vs Navy (11/22/08)
	20		Harris, Chris vs Navy (11/22/08)
	20		Janning, Matt at Northeastern (01/03/09)
	22		SMITH, Anthony at Liberty (11/29/08)
Field Goals Made	12		DELOACH,Michael vs Norfolk State (11/19/08)
	9		CERASOLI, Justin at Loyola (12/02/08)
	9		CURRY, Seth at Liberty (11/29/08)
	9		FLAGLER, Jason vs South Carolina State (11/28/08)
Field Goal Att.	23		DELOACH, Michael vs Norfolk State (11/19/08)
	19		CURRY, Seth at Liberty (11/29/08)
FG Pct (min 5 made)	1.000	(5-5)	Veazey, Mark vs Navy (11/22/08)
	.778	(7-9)	Janning, Matt at Northeastern (01/03/09)
	.778	(7-9)	Rodriguez, Joey vs VCU (12/06/08)
3-Point FG Made	.770	(7)	Rodriguez, Joey vs VCU (12/06/08)
5-Forne Formade	6		Harris, Chris vs Navy (11/22/08)
	6		Teague, Adam vs Navy (11/22/08)
3-Point FG Att.	14		Harris, Chris vs Navy (11/22/08)
5-Forne FO Att.	14		Tomko, Chad at UNC Wilmington (01/07/08)
	12		Teague, Adam vs Navy (11/22/08)
3-Pt FG Pct (min 2 made)	1.000	(2-2)	ORR, Justin at Ohio University (11/16/08)
	.857	(6-7)	Rodriguez, Joey vs VCU (12/06/08)
Free Throws Made	.057	(0-7)	SMITH, Anthony at Liberty (11/29/08)
The Throws Flade	9		Kina, Kaleo vs Navy (11/22/08)
Free Throw Att.	13		SMITH, Anthony at Liberty (11/29/08)
Thee throw Att.	10		Harris, Chris vs Navy (11/22/08)
	10		Kina, Kaleo vs Navy (11/22/08)
FT Pct (min 3 made)	1.000	(6-6)	PARAKHOUSKI, Artsiom vs Radford (11/25/08)
TT FCC (mm 5 made)	1.000	(0-0) (5-5)	Swanston, Kyle vs James Madison (1/10/09)
	1.000	(5-5)	SANDERS, Jesse at Liberty (11/29/08)
	1.000	(4-4)	Battle, Talor at Penn State (11/14/08)
	1.000	(3-3)	Janning, Matt at Northeastern (01/03/09)
	1.000	(3-3)	ALLEN, Michael at Ohio University (11/16/08)
Rebounds	1.000	(3 3)	Cornley, Jamelle at Penn State (11/14/08)
Rebounds	11		Finney, Ben vs Old Dominion (1/5/09)
	11		POLKA, Andy at Loyola (12/02/08)
Assists	7		Greg Rosnick vs Haverford (12/20/08)
1001010	6		Lin, Jeremy vs Harvard (12/31/08)
	6		Maynor, Eric vs VCU (12/06/08)
Steals	5		WORSLEY,Kevin vs Norfolk State (11/19/08)
	4		Kenyi, Max vs Harvard (12/31/08)
	4		SANDERS, Jesse at Liberty (11/29/08)
Blocked Shots	3		Vaughan, John vs George Mason (1/14/09)
	3		Adako, Manny at Northeastern (01/03/09)
	3		Lin, Jeremy vs Harvard (12/31/08)
	3		Kenyi, Max vs Harvard (12/31/08)
	3		Sanders, Larry vs VCU (12/06/08)
	3		Pishchalnikov, K. vs VCU (12/06/08)
	3		CERASOLI, Justin at Loyola (12/02/08)
Turnovers	7		Teague, Adam vs Navy (11/22/08)
	6		Wells, Julius vs James Madison (1/10/09)
	6		Tomko, Chad at UNC Wilmington (01/07/08)
Fouls	5		Tomko, Chad at UNC Wilmington (01/07/08)
	-		

5	Alvarez, Chris at Northeastern (01/03/09)
5	SMITH, Anthony at Liberty (11/29/08)
5	WILLIAMS, Jimmy vs South Carolina State (11/28/08)
5	THOMAS, Kenny vs Radford (11/25/08)
5	LYNCH-FLOHR, Joey vs Radford (11/25/08)
5	Avworo, O.J. vs Navy (11/22/08)