KETBAL

CHRIS DARN

757-221-3368 Fax: 757-221-3412

Game #15 Williamsburg, Va. |

Kaplan Arena

EMAIL: KASEAR@WM.EDU

STEIN

M	BB CO	NTACT//	SSOCIATE SI	D: KRIS SEA	rs Phon	IE: 7	
	2008-09 W&M Men's Basketball Schedule						
	Ove	rall: 6-8	Home: 4-3	Away: 1-5	Conference: 1-3		
	NOVE	MBER					
	14	at Penn	State TV: BTN	I	L, 51-6	5	
	16	at Ohio			L, 55-7	4	
	19	NORFO	LK STATE		W, 74-5	8	
	22	NAVY			L, 99-102 3 O	Т	
	25	RADFO	RD		W, 73-5	3	
	28	vs. Sout	h Carolina Sta	te ^	W, 74-6	3	
	29	at Libert	y ^		L, 74-80 20	Т	
	DECE	MBER					
	2	at Loyol	a (Chicago) ⊺v	: ESPN Full Co	urt/ESPN360 L, 61-6	4	
	6	VCU *			L, 50-6	6	
	20	HAVER	FORD		W, 83-5	0	
	31	HARVA	RD		W, 67-5	4	
	JANU	ARY					
	3	at North	eastern *		L, 44-6	0	
	5	OLD DO	MINION *		L, 50-6	2	
	7	at UNC\	N * TV: ESPN	Regional/MAS	SN W, 73-5	9	
	10	JAMES	MADISON *		7 PI	N	
	14	GEORG	E MASON *		7 PI	N	
	17		vare * TV: CSN	I-MA, CSN-P,	CSS 12 PM	N	
	21	at Hofst	-		7 PI		
	24	at Drexe			4 PI		
	28	TOWSC			7 PI	N	
	31	GEORG	IA STATE * T	/: CSS, WSK	Y 5 PI	N	
	FEBR	UARY					

7 PM NORTHEASTERN * TV: CSN-NE, WSKY at VCU * 7:30 PM UNCW * 7 PM 11 at James Madison * 7 PM 14 7 PM 18 at Towson * 21 ESPNU BRACKETBUSTER 25 at Old Dominion * 7 PM 7 PM 28 DREXEL *

MARCH

4

7

CAA Tournament First Round (Richmond, Va.) 6

- CAA Tournament Quarterfinals (Richmond, Va.) 7
- CAA Tournament Semifinals (Richmond, Va.) 8
- CAA Tournament Final (Richmond, Va.) 9

^ Liberty Thanksgiving Tournament (Lynchburg, Va.)

- * Colonial Athletic Association game
- BTN Big Ten Network
- CSN-MA Comcast SportsNet Mid-Atlantic CSN-P - Comcast SportsNet Philadelphia
- CSN-NE Comcast SportsNet New England
- MASN Mid-Atlantic Sports Network
- CSS Comcast/Charter Sports Southeast
- WSKY WSKY-TV (Hampton Roads) Channel 4
- Home Games are in BOLD CAPS and played at Kaplan Arena

WILLIAM AND MARY TRIBE (6-8, 1-3 CAA) VS.



Saturday January 10, 2008 Т 7 PM

W&M RETURNS HOME TO HOST JAMES MADISON

After recording its first road win of the season, the William and Mary men's basketball team returns home to start a brief two-game homestand against James Madison on Saturday, Jan. 10. Tip-off is slated for 7 p.m. at Kaplan Arena.

W&M notched its first CAA win of the season with a 73-59 victory at UNC Wilmington on Jan. 7. Junior guard David Schneider led the Tribe with 17 points on 5-of-10 from the field to go along with four rebounds. Freshman Quinn Mc-Dowell garnered his sixth double-digit performance of the season and third in the last four games with 12 points on 6-of-7 shooting from the floor. Juniors Alex Smith and Sean McCurdy each finished with nine points in the win. The Tribe trailed at the half, but shot a remarkable 72.7 percent from the floor in the second half on the way to a season-best 57.4 percent in tallying the win. James Madison is coming off an impressive road victory of its own, winning at Old Dominion, 70-62, for the first time since 2000. The Dukes connected on 66.7 percent from the field and senior Juwann James led the JMU attack with 23 points and seven rebounds.

Fans can catch all the action on the Tribe Radio Network with Jay Colley, Bill McDonald and Charlie Woollum on the call. The broadcast can also be heard live over the Internet at TribeAthletics.com. Live stats will be available at the home for Tribe Sports.

STORY LINES

- W&M will look to extend its winning streak over the Dukes. The Tribe has won eight straight against JMU dating back to the 2005 season.

- Freshman forward Quinn McDowell was named the CAA Rookie of the Week on Jan. 5. Over the last five games, he is averaging 10.6 points and 5.3 rebounds per game, while shooting 66.7 percent from the floor.

PROBABLE STARTING LINEUPS

WILLIAM AND MARY TRIBE

Pos. G G F F	No. 24 2 22 4 15	Name Sean McCurdy David Schneider Danny Sumner Alex Smith Peter Stein	Ht. 6-1 6-3 6-7 6-5 6-9	Wt. 184 187 215 250 240	CI./EI. Sr./Jr. Jr./Jr. Jr./Jr. Sr./Jr. Sr./Sr.	PPG 6.5 14.4 15.9 8.6 6.4	APG 3.6 3.1 1.1 0.4 1.7	RPG Other 3.0 2.7 .894 FT% 4.5 .353 3FG% 3.4 4.5
James		Name	Ht.	Wt.	CI./EI.	PPG	APG	RPG Other
Pos.		Kyle Swanston	6-7	180	Sr./Sr.	12.4	0.6	3.8.434 3FG%
F		Julius Wells	6-5	190	Fr./Fr.	11.6	1.4	4.6
F		Dazzmond Thornton	6-7	275	Sr./Jr.	10.1	3.8	4.0.509 FG%
G		Devon Moore	6-4	165	Fr./Fr.	7.6	2.9	4.6 1.4 SPG
G		Pierre Curtis	6-3	180	Jr./Jr.	5.7	0.1	3.1



SCOUTING JAMES MADISON

James Madison enters the game with the Tribe riding a high, following its 70-62 win at Old Dominion on Jan. 7. It marked the Duke's first win in Norfolk since 2000 as it shot a Constant Center record 66.7 percent from the floor. With the win, JMU upped its ledger to 10-6 overall on the season and 2-2 in CAA play. The Dukes have won two straight including its 66-60 home victory over Drexel on Jan. 5. James Madison is under the direction of first-year head coach Matt Brady.

In the victory over Old Dominion, senior Juwann James led the Dukes with 23 points on 10-of-16 shooting from the floor and seven rebounds. The freshman duo of Julius Wells and Devon Moore also finished in double figures with 13 and 12 points, respectively. Moore also dished out a game-high seven assists.

James leads JMU in scoring on the season at 16.3 points per contest, but missed seven games due to illness. In each of his last three games, he has scored over 20 points, finishing with 24 against both Towson and Drexel, before his 23-point performance at ODU. In CAA games alone, James leads the league in scoring at 23.7 points per contest. He also tops JMU in rebounding at 5.9 per game on the year, while shooting 58.3 percent from the field.

Senior Kyle Swanston is second on the squad in scoring at 12.4 points per game and is among the leading 3-point shooters in the CAA. He is shooting 43.4 percent from 3-point range on the year. Wells and Moore both average in double figures as well at 11.6 and 10.1 points per game, respectively. Wells is shooting 41.3 percent from 3-point range, while add-ing 4.6 rebounds per game. Moore is connecting on 50.9 percent from the field and 81.3 percent from the free throw line, while leading the team in assists at 3.8 per game.

The Tribe has won each of the last eight meetings between the two schools dating back to the 2005 season. Under W&M head coach Tony Shaver, the Tribe is 9-2 against the Dukes. Last season, the College rallied from an 11-point second-half deficit to record a 69-66 win over JMU in Williamsburg, before tallying a 70-67 win in Harrisonburg.

TRIBE CAREER VS. JAMES MADISON

CHRIS D	DARNEL	L												
Date	Starts	Min	FG-A	Pct	3FG-A	Pct	FT-A	Pct	O-D	Tot	Α	то	в	S Pts
1/28/06		3	2-3	.667	0-0	.000	0-0	.000	1-0	1	0	1	0	0 4
2/11/06		3	0-1	.000	0-1	.000	0-0	.000	1-0	1	0	0	0	0
1/31/07		6	0-0	.000	0-0	.000	0-0	.000	1-0	1	0	1	0	0 0
2/7/07		1	0-0	.000	0-0	.000	0-0	.000	0-0	0	0	0	0	0 0
1/9/08	*	29	1-5	.200	0-3	.000	4-4	1.000	2-2	4	3	4	0	0 6
1/30/08		27	0-2	.000	0-1	.000	4-5	.800	1-3	4	4	4	2	1 4
Totals	6/1	69-11.5	3-11	.273	0-5	.000	8-9	.889	6-5	11-1.8	7	10	0	0 14-2.3
STEVEN	HESS													
Date	Starts	Min	FG-A	Pct	3FG-A	Pct	FT-A	Pct	O-D	Tot	Α	то	в	S Pts
1/31/07	otarto	3	1-1	1.000	0-0	.000	0-0	.000	0-0	0	0	1	0	0 2
2/7/07		14	2-2	1.000	0-0	.000	0-0	.000	1-0	1	1	0 0	1	0 4
1/9/08		21	3-3	1.000	0-0	.000	0-1	.000	0-3	3	0	3	ò	1 6
1/30/08		12	2-3	.667	0-0	.000	0-0	.000	1-2	3	1	0	õ	0 4
Totals	4/0	50-12.5	8-9	.889	0-0	.000	0-1	.000	2-5	7-1.8	2	4	ĭ	1 16-4.0
10(113	4/0	50-12.5	0-5	.005	0-0	.000	0-1	.000	2-5	7-1.0	-	-		1 10-4.0
DAVID S	CHNEID	ER												
Date	Starts	Min	FG-A	Pct	3FG-A	Pct	FT-A	Pct	O-D	Tot	Α	то	в	S Pts
1/31/07	*	30	1-6	.167	0-5	.000	0-0	.000	0-2	2	6	1	0	2 2
2/7/07	*	32	3-6	.500	2-5	.400	3-7	.429	0-4	4	2	2	0	1 11
1/9/08	*	37	4-9	.444	2-6	.333	6-9	.667	1-2	3	2	4	0	0 16
1/30/08	*	38	3-7	.429	0-1	.000	7-8	.875	0-4	4	2	1	0	1 13
Totals	4/4	137-34.3	11-28	.393	4-17	.235	16-24	.667	1-12	13-3.3	12	8	0	4 42-10.5
ALEX S	мітн													
Date	Starts	Min	FG-A	Pct	3FG-A	Pct	FT-A	Pct	O-D	Tot	Α	то	в	S Pts
1/28/06		10	1-3	.333	0-0	.000	0-0	.000	0-3	3	0	0	0	0 2
2/11/06		3	0-0	.000	0-0	.000	1-2	.500	0-0	0	0	0	0	0 1
1/31/07		19	0-3	.000	0-0	.000	2-4	.500	4-2	6	1	0	0	1 2
2/7/07		7	1-2	.500	0-1	.000	0-0	.000	1-0	1	0	2	0	0 2
Totals	4/0	39-9.8	2-8	.250	0-1.	000	3-6	.500	5-5	10-2.5	1	2	0	1 7-1.8
PETER	STEIN													
Date	Starts	Min	FG-A	Pct	3FG-A	Pct	FT-A	Pct	O-D	Tot	Α	то	в	S Pts
1/28/06	•	19	4-4	1.000	0-0	.000	8-11	.727	1-1	2	3	0	0	1 16
2/11/06		18	1-3	.333	0-0	.000	1-2	.500	3-0	3	1	1	1	0 3
1/31/07	*	22	3-4	.750	1-1	1.000	0-0	.000	0-2	2	1	1	2	0 7
2/7/07	*	24	7-10	.700	1-2	.500	2-2	1.000	0-3	3	2	2	0	1 17
1/9/08	*	19	2-3	.667	0-0	.000	2-2	1.000	3-3	6	0	2	ŏ	0 6
1/30/08	*	28	0-1	.000	0-0	.000	3-4	.750	2-0	2	1	1	ŏ	3 3
Totals	6/4	130-21.7	17-25	.680	2-3	.667	16-21		9-9	18-3.0	8	7	3	5 52-8.7
		_												
DANNY			FC 4	Det	250 4	Det	FT 4	Det	0.0	Tet	•	то		C D4a
Date	Starts	Min	FG-A	Pct	3FG-A	Pct	FT-A	Pct	O-D	Tot	A	то	B	S Pts
1/31/07		4	0-0	.000	0-0	.000	0-0	.000	0-0	0	0	0	0	0 0
2/7/06	*	1	0-0	.000	0-0	.000	0-0	.000	0-0	0	0	0	0	0 0
1/9/08	*	35	7-9	.778	0-2	.000	3-7	.429	1-4	5	2	0	1	2 17
1/30/08		26	5-10	.500	1-2	.500	1-2	.500	1-5	6	2 4	4	0	0 12
Totals	4/2	66-16.5	12-19	.632	1-4	.250	4-9	.444	2-9	11-2.8	4	4	1	2 29-7.3

MEDIA INFORMATION

WILLIAM AND MARY SPORTS INFORMATION

Kris Sears, Assoc. Director (MBB Contact) Office: (757) 221-3368 Cell: (765) 860-1205 E-mail: kasear@wm.edu Fax: (757) 221-3412 Website: www.TribeAthletics.com

CAA TELEPHONIC PRESS CONFERENCES

Members of the media are invited to participate in the CAA weekly telephonic press conference series. The first call will occur on January 5 and run each Monday morning through March 2. CAA coaches will be available to answer questions beginning at 10:00 a.m. The phone number to take part in the call is 866-809-6768. Members of the media should contact Rob Washburn (804-754-1616 x19) at the CAA office with any questions. Comments from the call will also be available on the web at www.caasports.com on Monday afternoons.

10:00am	Tom Pecora, Hofstra
10:10am	Bill Coen, Northeastern
10:20am	Anthony Grant, VCU
10:30am	Blaine Taylor, ODU
10:40am	Tony Shaver, W&M
10:50am	Benny Moss, UNCW
11:00am	Matt Brady, JMU
11:10am	Jim Larranaga, MASON
11:20am	Pat Kennedy, Towson
11:30am	Monte' Ross, Delaware
11:40am	Bruiser Flint, Drexel
11:50am	Rod Barnes, Georgia State

WILLIAM AND MARY RADIO NETWORK

Teaming up once again to call all the action of Tribe basketball over the airwaves will be **Jay Colley**, **Charlie Woollum** and **Bill McDonald**. It is the 20th season for Colley and McDonald on the air together, while Woollum joins the crew for the fifth season.

The flagship stations for the radio network are WYTD, 92.3 FM, and WBACH, 107.9 FM. W&M games can be heard on all of the following stations:

WYTD (92.3 FM)	Williamsburg
WBACH (107.9 FM)	Williamsburg
WCLM (1450 AM)	Richmond
WBRG (1050 AM)	Lynchburg

Tribe basketball games can also be heard live via the Internet. Go to the W&M website: **www.TribeAthletics.com** and click on the "Live Audio" link for more information.

ON THE INTERNET

For complete coverage of all 23 of William and Mary's teams on the Internet, go to www.TribeAthletics. com. The official site of Tribe athletics features the most recent press releases, statistics and schedule information, as well as the latest basketball game notes and season updates.

VIA CELL PHONE

Fans can have final scores for all W&M sports sent as a text message to a cell phone. "eSCORES" is a free service available from Stretch Internet, the Tribe's Internet broadcast partner. To sign up for this service, go to the W&M web site: **www.TribeAthletics.com** and click on the "eSCORES" link at the top of the page.

TALE OF THE TAPE

Series History		
Overall Stats	W&M	JMU
Points Per Game	66.3	69.8
Opp. Points Per Game	65.0	67.0
Scoring Differential	+1.3	+2.8
Field Goal Percentage	.433	.465
Opp. Field Goal Percentage	.432	.423
3-Point Percentage	.330	.377
Opp. 3-Point Percentage	.353	.321
Free Throw Percentage	.695	.741
Opp. Free Throw Percentage	.668	.729
Rebounds Per Game	34.5	33.1
Off. Rebounds Per Game	11.4	9.8
Def. Rebounds Per Game	23.1	23.3
Opp. Reb. Per Game	33.2	32.8
Opp. Off. Reb. Per Game	11.3	11.8
Opp. Def. Reb. Per Game	21.9	21.0
Rebound Differential	+1.3	+0.3
Assists Per Game	15.1	11.9
Opp. Assists Per Game	12.9	13.9
Turnovers per game	14.7	14.9
Opp. Turnovers per game	14.3	13.9
Block Shots Per Game	2.4	2.0
Opp. Block Shots Per Game	3.5	1.8
Steals Per Game	6.2	6.4
Opp. Steals Per Game	7.3	7.3
CONFERENCE STATS	W&M	JMU
Points Per Game	54.2	62.0
Opp. Points Per Game	61.8	60.0
Scoring Differential	-7.5	+2.0
Field Goal Percentage	.403	.495
Opp. Field Goal Percentage	.433	.410
3-Point Percentage	.306	.250
Opp. 3-Point Percentage	.424	.216
Free Throw Percentage	.727	.681
Opp. Free Throw Percentage	.696	.646
Rebounds Per Game	27.8	32.2
Off. Rebounds Per Game	8.5	8.0
Def. Rebounds Per Game	19.3	24.2
Opp. Reb. Per Game	33.0	31.3
Opp. Off. Reb. Per Game	11.5	12.5
Opp. Def. Reb. Per Game	21.5	18.8
Rebound Differential	-5.2	+0.9
Assists Per Game	10.8	12.0
Opp. Assists Per Game	14.0	13.3
Turnovers per game	13.5	16.0
Opp. Turnovers per game	13.8	13.3
Block Shots Per Game	2.8	2.8
Opp. Block Shots Per Game	4.5	1.5
Steals Per Game	5.3	6.8
Opp. Steals Per Game	6.5	8.8

70 PERCENT SHOOTING HALVES

W&M overcame a four-point halftime deficit by shooting 72.7 percent (16-of-22) from the floor in knocking off UNC Wilmington, 73-59, on Jan. 7. It marked the third time under head coach Tony Shaver that the College has shot 70-plus percent from the floor in a half. W&M also pulled the trick in wins at James Madison in 2007 and in the CAA quarterfinals against Old Dominion last season. It marked the 12th time since 1990 that W&M has shot 70-plus percent from the floor in a half. The Green and Gold is 9-3 in those contests. The 70-plus percent second half by the Tribe also was the fifth time it has happened on the road since 1990. Here is a look at W&M 70-plus percent shooting halves since 1990:

.810 (17-21) vs. JMU (1st half) on 3/3/90 in a 93-83 loss* .731 (19-26) vs. ODU (2nd half) on 2/29/92 in a 94-85 loss .750 (15-20) at GMU (2nd half) on 2/10/93 in an 82-78 win .700 (14-20) vs. Richmond (2nd half) on 2/3/96 in an 81-64 win .704 (19-27) at JMU (2nd half) on 1/6/96 in a 96-71 win .714 (15-21) vs. Richmond (2nd half) on 12/5/98 in a 56-55 win .727 (16-22) vs. UNCW (2nd half) on 12/6/00 in a 75-54 win .720 (18-25) vs. High Point (2nd half) on 11/17/00 in an 87-62 win .733 (11-15) at ODU (1st half) on 1/10/01 in a 74-54 loss	
.762 (16-21) at JMU (2nd half) on 2/7/07 in a 71-56 win .737 (14-19) vs. Old Dominion (2nd half) on 3/8/08 in a 63-60 win* .727 (16-22) at UNCW (2nd half) on 1/7/09 in a 73-59 win	
*CAA Tournament	

PERFECTION

Junior forward Alex Smith was perfect from the floor for the second time this season in the win at UNCW. The 6-5 forward was 4-of-4 from the field, including a 3-pointer, to finish with nine points in 13 minutes of action. Smith, who started his second straight game against the Seahawks, was also perfect from the field in the Tribe's win over Haverford. In his first game back from injury after missing the opening nine games of the season, Smith was 6-of-6 from the field, including a 3-pointer, to finish with a game-high 16 points against the Fords.

STEIN IN CHARGE

Over the last two seasons, senior forward Peter Stein has been regarded as the Tribe's top defender, doing numerous things that do not translate over to the box score. Last season, Stein led the Tribe with 20 charges taken and in rebounding at 4.8 per game. He is well one his way to bettering his charge total during his senior season as he once again tops the team with 15 charges taken, an average of more than one per game. He also tops the team in total rebounds this season with 63, pulling down 4.5 per contest. In the College's most recent victory at UNCW, Stein turned in a stout defensive effort with three charges taken and a careerbest two blocked shots. It was the seventh time in his career that he has blocked a pair of shots in a game.

MIGHTY QUINN

Over the last five games, freshman Quinn McDowell has developed into a consistent scoring option for the Tribe. He is averaging 10.6 points and 5.6 rebounds per game, while shooting 66.7 percent from the floor. In three of his last four games, McDowell has scored double-digits, including a 12-point effort in the win at UNCW.

McDowell has made an impact on the Tribe lineup throughout his rookie season. Appearing in all 14 games with one start, the Mason, Ohio native ranks third on the team in scoring at 8.2 points per game. He has led the Tribe bench in scoring on nine occasions this season, including six double-digit showings against Ohio (11 points), Navy (13 points), Liberty (11 points), Harvard (13 points), Northeastern (12) and UNCW (12). He tallied his first career double-double against Harvard on Dec. 31. Along with his stellar scoring and rebound averages, McDowell tops W&M in field goal percentage at 56.4 percent and is shooting 84 percent from the foul line.

McCURDY PRODUCING AS A STARTER

Despite missing six games this season due to injury, junior guard Sean McCurdy has returned to the lineup and put up solid numbers in his six games as a starter. He is averaging 8.2 points, 3.2 rebounds and 4.2 assists per game as a starter, which is an increase in every category from his season averages of 6.5 points, three rebounds and 3.7 assists per game. In three of his six starts this season, McCurdy has scored in double figures. He tallied a careerbest 13 points against Old Dominion after scoring 10 points at Ohio and against Haverford. In six of his eight games this season, McCurdy has led the Tribe in assists.



SCHNEIDER'S SCORING TOUCH

Over the Tribe's last four games, junior guard David Schneider has topped the Green and Gold in scoring on three occasions. He scored a team-best 16 points in the victory over Harvard, before leading the College each of the last two contests against Old Dominion and at UNCW with 17 points in each game. On six occasions this season, Schneider has led W&M in scoring and the Tribe is 3-3 when it occurs.

CLUTCH FREE THROWS

While the Tribe is shooting 69.5 percent from the charity stripe, which ranks fourth in the CAA, on the season, W&M has seen its free throw percent increase dramatically over the final five minutes of regulation and in overtime. The Green and Gold connects on free throws at an 85.6 percent clip during that time frame. Junior guard David Schneider, who leads the CAA at 89.4 percent from the foul line, is a perfect 25-of-25 from the free throw line in the final five minutes and overtime. Here is a look at how the Tribe has fared from the free throw line over the final five minutes of regulation and in overtime:

David Schneider 25-of-25 (1.000) Chris Darnell 6-of-6 (1.000) 2-of-2 (1.000) Alex Smith Quinn McDowell 12-of-13 (.923) Peter Stein 10-of-11 (.909) Sean McCurdy 5-of-6 (.833) Danny Sumner 16-of-22 (.727) Kendrix Brown 6-of-10 (.600) Marcus Kitts 1-of-2 (.500) Total 83-of-97 (.856)

MCDOWELL NAMED CAA ROOKIE OF THE WEEK

Freshman forward Quinn McDowell was named CAA Rookie of the Week on Jan. 5. The 6-5, 195-pounder led W&M in scoring (12.5 ppg) and rebounding (7 rpg) in the Tribe's split against Harvard and Northeastern. He also shot 64.2 percent from the floor and was a perfect 7-of-7 from the free throw line. In the victory over Harvard, McDowell turned in his first collegiate double-double with career marks in points (13) and rebounds (10). He followed that up with 12 points and four rebounds off the bench at Northeastern.

SCHNEIDER FROM DEEP

Junior guard David Schneider ranks second in the CAA in 3-pointers made per game. On the year, Schneider is connecting on 2.9 3-point field goals per game. He drilled five 3pointers against Old Dominion on Jan. 5 and has connected on five or more triples on four occasions this season. He hit a career-high seven 3-pointers against Navy and at Liberty, while also knocking down five 3-pointers against South Carolina State. For his career, he has six games with five or more trifectas. As of Jan. 8. Schneider ranks 48th nationally in 3-pointers made per game and 92nd in the country in 3-point field goal percentage.

TOUGH CAA START

The schedule markers did not due the Tribe any favors when it came to the start of the CAA portion of the ledger. In its opening three games of the league schedule, W&M played each of the top three teams in the CAA preseason projections by the league's coaches and media. The College met preseason CAA favorite VCU in the opening game of the league schedule in December, before traveling to preseason No. 2 Northeastern on Jan. 3. The Green and Gold wrapped up the portion of the schedule against Old Dominion, who selection No. 3 in the preseason CAA standings.

MOVING UP THE CAREER STANDINGS

vs. James Madison, 1/10/09

With his five 3-point field goals against Old Dominion, junior David Schneider moved into fifth-place on the Tribe's career 3-pointers made list. He currently has 147 for his career and trails Greg Burzell for fourth on the Tribe's career list by only three treys. In just over two and a half season with the Green and Gold, Schneider has averaged two 3-pointers per game, and at his current pace, he will become the most prolific 3-point shooter in school history. His 2.01 3-pointers per game over his career is the third-best in school history.

1. Matt Verkey	218	1993-96
2. Nathan Mann	215	2005-08
Randy Bracy	171	1996-99
4. Greg Burzell	150	1987-89
5. David Schneider	147	2007-P

TRIBE TRENDS

By MONTH In November In December In January In February In March	07-08 1-4 3-3 7-2 3-5 3-2	08-09 3-4 2-2 1-2 0-0 0-0	Shaver Era 13-17 16-16 18-35 11-27 4-6			
RECORD IN Decided by 5 pts or less Decided by 5-10 pts Decided by 11 or more pts At night (After 6 p.m.) During the day Decided in OT Televised	9-2 4-6 4-8 9-12 8-4 1-0 4-4	0-2 0-1 6-5 4-6 2-2 0-2 1-3	18-19 18-39 31-56 45-69 15-29 3-6 6-18			
Scoring Less than 60 points 60-69 points 70-79 points 80-89 points 90-99 points 100 or more points	4-11 5-3 7-1 1-1 0-0 0-0	0-5 1-1 4-1 1-0 0-1 0-0	7-49 16-33 19-14 14-3 5-2 0-0			
ALLOWING Less than 60 points 60-69 points 70-79 points 80-89 points 90-99 points 100 or more points	9-5 6-4 2-5 0-2 0-0 0-0	5-0 1-5 0-1 0-1 0-0 0-1	29-11 23-27 10-34 1-19 0-7 0-3			
RECORD WHEN Leading at the half Trailing at the half Tied at the half Lead with 5 min. left Trailing with 5 min. left Tied with 5 min. left Three in double digits Four in double digits Five in double digits	7-1 9-15 1-0 12-0 4-15 1-1 9-7 4-1 1-0	4-1 2-5 0-2 6-0 0-8 0-0 2-2 1-1 1-0	39-13 19-82 2-5 52-8 6-91 2-2 25-33 16-10 5-0			
SHOOTING FROM THE FIELD 50 percent or better between 40 and 50% Less than 40% Opp. shoots 40-50% Opp. shoots 40-50% Opp. shoots less than 40% Better than opponent Worse than opponent Hits 8 or more 3-pt. FGs More 3-pt. FG than opp. Shoots 50% from 3-pt. FGs	4-0 10-5 3-11 0-5 8-10 9-1 13-2 4-14 9-8 13-5 3-0	3-0 3-2 0-6 0-0 3-8 3-0 4-0 2-8 2-2 4-2 0-0	22-0 31-46 7-55 1-41 31-48 29-12 51-11 9-86 25-23 33-25 9-4			
SHOOTING FROM THE FREE THRO Makes More Than Opp. Makes Less than Opp. Shoots 70% or better Opp. Shoots 70% or better	w Line 12-1 4-14 10-7 9-7	6-3 0-4 4-2 2-4	50-32 9-62 35-45 22-50			
REBOUNDING Outrebounding opp. Outrebounded by opp. Wins Offensive glass Loses Offensive glass Wins Defensive glass Loses Defensive glass	5-5 11-10 3-10 13-5 11-2 6-13	4-2 2-6 3-2 2-4 5-1 1-7	36-37 21-57 22-55 36-41 51-28 10-63			
TURNOVERS Fewer Turnovers than opp. More Turnovers than opp. 10 or fewer turnovers more than 10 turnovers	11-5 5-6 5-4 12-12	3-2 3-5 1-1 5-7	31-26 26-63 9-10 51-91			

'08-09 TRIBE BASKETBALL

SCORING BREAKDOWN

CLASS Freshmen Sophomore Junior Senior	Р тs 154 90 530 154	Рст. 16.6 9.7 57.1 16.6	The or better f when sho Norfolk St Here is a
Scoring Starters Bench	Р т ѕ 661 267	Рст. 71.2 28.8	Date 1/7/09 12/20/08 11/19/08
POINTS IN THE PAINT W&M Opponents	Р т ѕ 364 334	APG 26.0 23.9	2/6/08 1/23/08 1/9/08 12/22/07
Points off Turnovers W&M Opponents	Р тs 222 204	APG 15.9 15.6	2/7/07 1/27/07 12/28/06
Bench Scoring W&M Opponents	Р тs 267 230	APG 19.1 16.4	12/22/06 11/20/06 2/4/06 1/28/06
FT% Last 5 minutes + OT W&M Opponents	FTM-A 83-97 55-81	Рст. .856 .679	12/21/05 11/26/05 1/26/05 12/1/04
FG% Last 5 minutes + OT W&M Opponents	FGM-A 62-136 58-127	Рст. .456 .457	1/28/04 1/26/04 12/30/03 11/23/03
3FG% L ast 5 MINUTES + OT W&M Opponents	3FGM-A 23-57 12-37	Рст. .404 .324	BENCH SC A sig

LEADING SCORERS

8 - Danny Sumner (15 at PSU, 12 at Ohio, 24 vs. NSU, 21 vs. RU, 23 at LU, 18 at LUC, 18 vs. VCU, 14 at NU)

6 - **David Schneider** (31 vs. Navy, 22 vs. SCSU, 23 at LU, 16

vs. Harvard, 17 vs. ODU, 17 at UNCW)

1 - Alex Smith (16 vs. Haverford)

LEADING REBOUNDERS

4 - Chris Darnell (6 vs. NSU, 7 vs. RU, 7 vs. SCSU, 7 at LU) 3 - Danny Sumner (5 at Ohio, 11 vs. Navy, 5 at NU); Quinn McDowell (7 at LU, 8 vs. Haverford, 10 vs. Harvard); Peter Stein (6 vs. NSU, 11 vs. VCU, 4 vs. ODU) 2 - Sean McCurdy (6 at PSU, 4 vs. ODU)

1 - Kendrix Brown (6 at LUC); David Schneider (4 at UNCW)

LEADING ASSISTS

6 - David Schneider (6 vs. NSU, 6 vs. RU, 4 vs. SCSU, 7 at LU, 4 vs. VCU, 2 at NU); Sean McCurdy (7 at PSU, 3 at LUC,

8 vs. Haverford, 2 at NU, 4 vs. ODU, 3 at UNCW) 3 - Kendrix Brown (5 at Ohio, 5 vs. Navy, 4 vs. SCSU); Matt

McFadden (5 vs. Navy, 4 vs. SCSU, 3 at UNCW)

- 2 Peter Stein (3 at LUC, 5 vs. Harvard)
- 1 Chris Darnell (6 vs. NSU); Danny Sumner (3 at LUC)

50 PERCENT EQUALS VICTORIES

The Tribe has been flawless under head coach Tony Shaver when it hits on 50 percent or better from the floor, going a combined 22-0 over his six seasons. W&M is 3-0 in 2008-09 when shooting 50 percent from the floor. The Tribe connected on 53.2 percent in wins over Norfolk State and Haverford, before hitting a season-high 57.4 percent at UNC Wilmington. Here is a look at the Tribe's 50-percent or better shooting from the field under Shaver:

Team at UNCW	Result W, 73-59	Pct. (FGM-FGA) .574 (27-47)
Haverford	W, 83-50	.532 (33-62)
Norfolk State	W, 74-58	.532 (25-47)
Hofstra	W, 74-62	.529 (27-51)
at Drexel	W, 73-72 (OT)	.529 (27-51)
James Madison	W, 69-66	.550 (22-40)
Montreat	W, 87-52	.532 (33-62)
James Madison	W, 71-56	.540 (27-50)
Georgia State	W, 81-65	.609 (28-46)
Hampton	W, 72-67	.512 (21-41)
UMBC	W, 70-58	.500 (21-42)
Wagner	W, 77-53	.500 (32-64)
Georgia State	W, 90-73	.633 (31-49)
James Madison	W, 86-68	.518 (29-56)
UNC Greensboro	W, 83-73	.536 (30-56)
Campbell	W, 93-79	.589 (33-56)
Towson	W, 83-65	.521 (25-48)
Longwood	W, 90-60	.500 (30-60)
at James Madison	W, 99-86	.600 (33-55)
Old Dominion	W, 86-77	.545 (30-55)
Campbell	W, 82-67	.500 (29-58)
Liberty	W, 91-64	.540 (34-63)

BENCH SCORING AND REBOUNDING

A signature of W&M teams under head coach Tony Shaver over the last few seasons has been the College's production off the bench and 2008-09 is no different. The Tribe is outscoring and outrebounding its opponents off the bench this season. W&M is producing 19.1 points and 10.7 rebounds per game off the bench compared to 16.4 points and nine rebounds per game from its opposition. In total, the Green and Gold has outscored its foes in 10 of the College's 14 games, while outrebounding its opponents on 10 occasions.

On nine occasions this season, the College has produced a double-digit scorer off the bench. Freshman Quinn McDowell has been the College's top reserve this season, averaging 8.2 points and 4.2 rebounds per game. He has topped the Tribe in scoring off the bench on nine occasions, including six double-digit scoring performances. He has also topped the W&M bench in rebounding on nine occasions, including each of the last five games and seven of the last eight. Here is the look at the Tribe leading reserve scorers and rebounders by game this season:

DATE	OPPONENT	LEADING BENCH SCORER	LEADING BENCH REBOUNDER
11/14	at Penn State	Quinn McDowell (5)	Marcus Kitts (4)
11/16	at Ohio	Quinn McDowell (11)	Quinn McDowell (4)
			Marcus Kitts (4)
11/19	Norfolk State	Matt McFadden (8)	Matt McFadden (3)
			Marcus Kitts (3)
11/22	Navy	Quinn McDowell (13)	Quinn McDowell (5)
11/25	Radford	Steven Hess (6)	Steven Hess (3)
			Marcus Kitts (3)
11/28	vs. SCSU	Marcus Kitts (11)	Marcus Kitts (4)
11/29	at Liberty	Quinn McDowell (11)	Quinn McDowell (7)
			Chris Darnell (7)
12/2	at Loyola	Quinn McDowell (7)	Quinn McDowell (4)
	-		Marcus Kitts (4)
12/6	VCU	Chris Darnell (8)	Chris Darnell (5)
12/20	Haverford	Alex Smith (16)	Quinn McDowell (8)
12/31	Harvard	Quinn McDowell (13)	Quinn McDowell (10)
1/3	at Northeastern	Quinn McDowell (12)	Quinn McDowell (4)
1/5	Old Dominion	Quinn McDowell (7)	Quinn McDowell (3)
1/7	at UNCW	Quinn McDowell (12)	Quinn McDowell (3)



DEFENSE A KEY TO SUCCESS

One of the biggest keys to success for the College has been its play on the defensive end. W&M is perfect this season with holding opponents under 60 points this season, improving to 5-0 after its 73-59 win at UNCW. Under head coach Tony Shaver, W&M is 29-11 when allowing opponents to score fewer than 60 points in a game over the last six years. When W&M holds opponents to below 40 percent shooting from the floor, the Tribe is 3-0 in 2008-09 and 12-1 over the last two seasons. In Shaver's six years at the helm, the Green and Gold is 29-12 when holding opponents to a shooting percentage below 40 percent.

DISHING IT OUT

W&M not only ranks among the CAA leaders in assists per game, but also among the national leaders in the category. The College is averaging 15.1 assists per game and ranks No. 75 nationally as of Jan. 8 in the statistical category. W&M is third in the CAA in the category. On three occasions, W&M has eclipsed the 20-assist mark. W&M dished out a season-best 23 helpers at Liberty on Nov. 29 and against Haverford on Dec. 20.

An even more impressive stats is W&M's percentage of field goals off assists. According to Kenpom.com (as of Jan. 9), the College ranks 21st nationally in assist percentage at 64.3 percent. That means that nearly 65 percent of the Tribe's field goals made have come as a result of assists from teammates. The percentage is tops among CAA schools. W&M also ranks third in the CAA in assist-to-turnover ratio at 1.03.

SCHNEIDER FROM THE CHARITY STRIPE

Over the last two seasons, junior David Schneider has proven to be one of the best free throw shooters in the CAA. After ranking second in the league in free throw percentage last season at 85.5 percent, Schneider is hitting on a higher percentage this season (89.4 percent) and leads the CAA in the statistical category. As of the latest NCAA rankings released on Jan. 8, Schneider ranks 20th nationally in free throw shooting. His career free throw percentage of 80.7 (197-of-244) currently ranks sixth in W&M history.

TRIUMPHANT RETURN

After missing a total of 38 games over the last two seasons due to injuries, junior forward Alex Smith has made a big return to the W&M lineup in the College's victories over Haverford and Harvard. Smith missed 29 games last season due to injury, including the final 27 of the

STARTERS-BENCH COMPARISON

Opponent	TOTAL POINTS-REBOUNDS	Points Starters-Bench	REBOUNDS STARTERS-BENCH
at Penn State	51-27	40-11	18-6
at Ohio	55-29	33-22	15-11
Norfolk State	74-36	62-12	22-8
Navy	99-40	77-22	31-7
Radford	73-30	61-12	19-9
vs. S. Carolina St.	74-38	50-24	25-10
at Liberty	74-49	55-19	26-15
at Loyola (Chicago)	64-34	43-18	17-12
VCU	50-38	40-10	22-9
Haverford	83-39	49-34	17-20
Harvard	67-50	37-30	28-20
at Northeastern	44-23	27-17	15-6
Old Dominion	50-26	41-9	14-9
at UNCW	73-24	46-27	14-8
James Madison			
George Mason			
at Delaware			
at Hofstra			
at Drexel			
Towson			
Georgia State			
Northeastern			
at VCU			
UNCW			
at James Madison			
at Towson			
ESPN BracketBusters			
at Old Dominion			
Drexel			

W&M OPPONENT RATINGS

GAME NOTES

	•	~
_	COLLEGE	
Теам	RPI.Com *	RATINGS
William & Mary	269	224
Penn State	98	63
Ohio	129	126
Norfolk State	326	330
Navy	130	140
Radford	225	232
South Carolina State	314	306
Liberty	160	161
Loyola (Chicago)	137	168
VCU	88	75
Haverford	-	-
Harvard	261	197
Northeastern	69	90
Old Dominion	208	144
UNC Wilmington	290	327
James Madison	185	128
George Mason	71	74
Delaware	211	213
Hofstra	125	151
Drexel	100	173
Towson	163	217
Georgia State	273	293
	POMERY	08-09
Теам	RATING	Record
William & Mary	238	6-8
Penn State	67	13-3
Ohio	134	7-6
Norfolk State	328	2-10
Navy	176	11-4
Radford	204	6-9
South Carolina State	289	5-6
Liberty	152	10-6
Loyola (Chicago)	213	9-7
VCU	56	10-5
Haverford	-	5-4
Harvard	198	8-6

* as of Jan. 6

Georgia State

Northeastern

Old Dominion

UNC Wilminaton

James Madison

George Mason

Delaware

Hofstra

Drexel

Towson

at of Jan. 9

vs. James Madison, 1/10/09

100

123

322

125

76

210

189

187

262

272

9-5

9-5

3-13

10-6

11-3

7-9

10-5

5-8

7-9

4-11



GENERAL INFO

NAME	The College of William & Mary
LOCATION	Williamsburg, Va.
FOUNDED	1693 (2nd oldest college in U.S.)
ENROLLMENT (INCLUDES	
NICKNAME	Tribe
COLORS	Green, Gold and Silver
ARENA (CAPACITY)	Kaplan Arena
	at William and Mary Hall (8,600)
	NCAA Division I
CONFERENCE	Colonial Athletic Association
PRESIDENT	W. Taylor Reveley
CHANCELLOR	Sandra Day O'Connor
Alma Mater	Stanford, 1950
DIRECTOR OF ATHLETIC	s Terry Driscoll
Alma Mater	Boston College, 1969
TICKET OFFICE PHONE	(757) 221-3340

MEN'S HOOPS INFO

Head Coach	Tony Shaver
Alma Mater	North Carolina, 1976
RECORD AT W&M	61-101 (Sixth Season)
CAREER RECORD	419-222 (23rd Season)
ASSISTANT COACHES	
Ben Wilkins (No	rth Carolina State, 2001)
Jamion Christian	(Mount St. Mary's, 2004)
Jonathan Holme	s (North Carolina, 2003)
DIRECTOR OF BASKETBALL OPER	ATIONS
David Konta	xis (South Florida, 2000)
2007-08 Record	17-16
CONFERENCE RECORD/FINISH	10-8/5th
CAA TOURNAMENT RECORD	3-1 (.750)
	CAA Finalists
STARTERS RETURNING/LOST	3/2
LETTERWINNERS RETURNING/LOS	т 9/5
FIRST YEAR OF BASKETBALL	1905-06
ALL-TIME RECORD	1071-1226 (.466)

W&M INDIVIDUAL SUPERLATIVES

	07-08	08-09	CAREER
DOUBLE-DIGIT SCORING GAMES David Schneider Danny Sumner Peter Stein Alex Smith Chris Darnell Quinn McDowell Sean McCurdy Marcus Kitts	17 20 8 1 5 - 0	10 11 3 2 6 3 1	36 33 18 9 7 6 5 1
20-POINT GAMES David Schneider Danny Sumner Peter Stein	2 0 1	4 5 0	6 5 1
10-REBOUND GAMES Peter Stein Danny Sumner Quinn McDowell	1 0 -	1 1 1	2 1 1
5-Assist GAMES David Schneider Sean McCurdy Kendrix Brown Chris Darnell Matt McFadden Peter Stein	10 - - 0 - 0	4 2 1 1	19 5 2 1 1
DOUBLE-DOUBLES Quinn McDowell Danny Sumner	- 0	1 1	1 1

year after suffering a season-ending injury in December. The injuries carried over to the 2008-09 season, causing him to miss the opening nine games this season, but Smith has averaged 8.6 points and 3.4 rebounds over his first five games with the Tribe. He has started each of the Tribe's last two games against ODU and UNCW. He is only averaging 13.6 minutes per game as he works his way back into playing shape. Smith's numbers projected over 40 minutes of action are impressive. He is averaging 24.7 points and 10.9 rebounds per 40 minutes.

In his first game back from injury vs. Haverford, he equaled a career-high with 16 points on 6-of-6 shooting from the floor. He connected on his only 3-point field goal attempt and finished with four rebounds. Smith tallied 10 points and seven rebounds in W&M's most recent contest against Harvard. The Greenville, S.C., native was 6-of-7 from the free throw line.

Smith was on the brink of a breakout season last year, before receiving a redshirt. During the summer of 2007, Smith competed for the Panamanian National Team at both the Pan American Games as well as the FIBA Americas Championship.

FREE THROWS VALUABLE TO SUCCESS

Free throw shooting has proven to be another key ingredient in the Tribe's winning recipe over the last few seasons. Getting to the foul line has been a valuable commodity for the Green and Gold. Last season, W&M was 12-1 when connecting on more free throws than its opponent, and so far in 2008-09, the Tribe is 6-3.

Over the last four seasons, W&M is 28-12 when shooting 20 or more free throws in a game. Last season, the College was 9-2 when attempting 20 or more freebies in a contest and the Green and Gold is 4-1 this year when pulling the trick. It is just as important for the Tribe to connect on its free throw opportunities. W&M was 9-1 last season when making more than 15 free throws in a game. Over the last three seasons, the College has posted a 17-7 mark when connecting on 15 or more free throws. The Tribe's record jumps to 12-2 over the last four seasons when hitting on 20-plus free throws.

W&M connected on a season-best 28-of-32 from the charity stripe in the victory over Radford. It marked the most free throws made for W&M since Feb. 16, 2005 when it connected on 29 against James Madison.

W&M VS. OPPONENTS

Below is a game-by-game breakdown of how W&M has fared against its opponents in the following categories: Free Throws, Bench Points, Points in the Paint, Second Chance Points and Fast Break Points. W&M stats shown first followed by opponents stats.

	Total	173-137	267-230	364-334	222-204	128-146	70-69
	Drexel						
	at Old Dominion						
	ESPN BracketBusters						
	at Towson						
	at James Madison						
	UNCW						
	at VCU						
1	Northeastern						
	Georgia State						
	Towson						
	at Drexel						
	at Hofstra						
	at Delaware						
	George Mason						
	James Madison						
	at UNCW	14-6	27-19	36-16	20-9	5-10	9-4
	Old Dominion	9-8	9-32	20-18	18-15	<u>9</u> -16	4-0
	at Northeastern	15-11	17-5	14-16	5-12	2-5	4-4
	Harvard	15-5	30-34	32-16	12-19	11-10	2-2
	Haverford	10-1	34-30	44-18	30-14	11-5	12-2
	VCU	10-7	10-18	22-12	10-14	9-3	2-4
	at Loyola (Chicago)	10-10	18-9	28-30	12-8	8-12	8-11
	at Liberty	7-23	19-4	26-34	13-22	16-23	2-6
	vs. S. Carolina St.	12-6	24-13	26-38	11-14	9-8	10-8
	Radford	28-9	12-9	22-18	25-5	9-6	2-0
	Navy	15-20	22-20	24-38	19-21	15-17	0-2
	Norfolk State	14-8	12-7	22-30	12-17	5-10	4-6
	at Ohio	10-12	22-25	22-30	15-15	10-13	4-12
	÷•••=						
	G аме at Penn State	FT 4-11	Велсн 11-5	Р аілт 24-22	О ғғ ТО 20-19	2nd Chance 9-8	FB 7-8

'08-09 TRIBE BASKETBALL

7

vs. James Madison, 1/10/09

GAME NOTES



IMPACT TRANSFER

The College has a strong tradition of impact transfers under the direction of sixth-year head coach Tony Shaver. Hawley Smith served as a two-year captain for the Tribe during the 2005 and 2006 seasons after transferring from Temple, while Adam Payton earned All-CAA honors in 2007 after moving to Williamsburg from Vanderbilt. Payton is currently playing professionally in France. W&M has another impact transferring to the fold this season in junior guard Sean McCurdy, who sat out last season after transferring to the College from Arkansas.

Despite missing part of the season due to various injuries, McCurdy has returned to the lineup and is making his presence felt. In his six starts this season, McCurdy has averaged 8.2 points, 3.2 rebounds and 4.2 assists per game. In three of his six starts, the 6-1 guard has scored in double figures, inlcuding a career-best 13 against Old Dominion on Monday. He also topped the Green and Gold with four rebounds, four assists and two steals against ODU. McCurdy also tallied 10 points in games against Ohio and Haverford. He established career-bests with eight assists and three steals in the win over Haverford as well.

The Jersey City, N.J., native spent his redshirt year and the off season improving his strength and his jump shot. In two seasons at Arkansas, McCurdy appeared in 61 games, while making six starts, in helping the Razorbacks to the NCAA Tournament twice.

MCDOWELL DOUBLE-DOUBLE

Freshman forward Quinn McDowell became the second W&M player this year to register a double-double, finishing with 13 points and 10 rebounds. Both totals were season highs as McDowell became the first Tribe rookie since Corey Cofield in 2004 to register a double-double. Cofield had six double-doubles during his freshman year in 2003-04 on his way to earning CAA Rookie of the Year honors. McDowell was the second and one of only three freshmen in the CAA this season to register a double-double. George Mason's Ryan Pearson recorded the first CAA rookie double-double with 12 points and 13 rebounds against Tulane on Dec. 22, while JMU's Devon Moore tallied the most recent rookie double-double with 13 point and 10 rebounds against Towson on Jan. 3.

STROKING IT FROM DEEP

The 3-point shot has been a vital part of W&M's success in recent years, and the College has continued to shoot it well this season. In four games this season, the Tribe has connected on double digit 3-pointers. The College connected on 10 triples against both Norfolk State and South Carolina State, while knocking down 14 treys against Navy and another 13 at Liberty. The College has connected on double-digit treys 13 times over the last two seasons and 22 times overall under the direction of sixth-year head coach Tony Shaver. The Green and Gold is 14-8 under Shaver when connecting on 10 or more 3-pointers in a game.

DARNELL CHAIRMAN OF THE BOARDS

Senior forward Chris Darnell has made an impact on the glass for the Tribe in 2008-09. He is the College's leading rebounder at 4.9 boards per game and has been the Green and Gold's most consistent force on the glass as well. In eight of his 12 games this season, the Stafford, Va., native pulled down five or more rebounds, and he tallied a season-high seven boards on four different occasions. He pulled down seven rebounds against Radford, South Carolina State, Liberty and Harvard.

SCHNEIDER PROTECTING THE LEATHER

During his career, junior guard David Schneider has gained a reputation for taking care of the basketball and the 2008-09 season has not been any different. He currently leads in the CAA in assist-to-turnover ratio, while ranking 54th nationally (as of Jan. 8) at 2.2. This season, Schneider has a miniscule turnover rate of one turnover for every 23:21 of game action, which is an improvement from his already solid rate of a turnover every 20:21 minutes last season. Schneider currently has the second-best mark career assist-to-turnover ratio in W&M annals at 1.91. He has 237 career assists compared to just 124 turnovers. On the year, Schneider also ranks 13th in the CAA at 3.1 assists per game.

DYNAMIC DUO

The Tribe possesses one of the best 1-2 scoring punches in the CAA in juniors Danny Sumner and David Schneider. The pair currently ranks No. 6 and No. 11, respectively, in the league. W&M is one of three schools in the league with two players among the top 15 in scoring. Sumner is averaging 15.9 points per game, while Schneider is putting in 14.4 points per contest. The duo has accounted for 423 of the Tribe's 928 points this season, which equates to 45.6 percent. Combined, the pair more than five 3-pointers per game, having knocked down 71 on the year. In all but one game this season, either Sumner or Schneider has led the Tribe in scoring with Sumner leading the way on eight occasions and Schneider six times.

On four occasions this season, both Sumner and Schneider scored 20 or more points.

CAA

	CAA		Ove	erall
	W-L	Pct.	W-L	Pct.
George Mason	4-0	1.000	11-3	.786
Northeastern	4-0	1.000	9-5	.643
VCU	3-1	.750	10-5	.667
Georgia State	2-2	.500	4-11	.267
Hofstra	2-2	.500	10-5	.667
James Madison	2-2	.500	10-6	.625
Old Dominion	2-2	.500	9-5	.643
Towson	2-2	.500	7-9	.438
William and Mary	1-3	.250	6-8	.429
Delaware	1-3	.250	7-9	.438
Drexel	1-3	.250	5-8	.385
UNC Wilmington	0-4	.000	3-13	.188

DEC. 31

William & Mary 67, Harvard 54 N.C. State 88, Towson 68 Memphis 80, Northeastern 48 Drexel 64, St. Joseph's 52¹

JAN. 3

Northeastern 60, W&M 44 Drexel 63, Hofstra 56 Delaware 81, VCU 79 Georgia State 55, Old Dominion 54 George Mason 101, UNCW 60 Towson 58, James Madison 57

JAN. 5

George Mason 58, Georgia State 52 Northeastern 73, Hofstra 50 Old Dominion 62, W&M 50 James Madison 66, Drexel 60 Towson 62, Delaware 61 VCU 88, UNCW 59

JAN. 7

Northeastern 68, Georgia State 54 Hofstra 66, Delaware 61 James Madison 70, Old Dominion 62 W&M 73, UNCW 59 George Mason 71, Towson 59

JAN. 8


VCU 75, Drexel 46

JAN. 10

Hofstra at VCU Old Dominion at George Mason Towson at Northeastern Drexel at Georgia State James Madison at W&M Delaware at UNCW	12 PM 2 PM 3 PM 4 PM 7 PM 7 PM
JAN. 13 Georgia State at Old Dominion	9 PM
JAN. 14 UNCW at James Madison George Mason at W&M Hofstra at Drexel VCU at Towson	7 PM 7 PM 7 PM 7 PM
JAN. 15 Northeastern at Delaware	7 PM

1 - at the Palestra (Philadelphia, Pa.)

8



MISCELLANEOUS STATS

W-L RECORDS OF STARTING LINEUPS

1-3 - McCurdy, Schneider, Sumner, Darnell, Stein (Wvs. Haverford; L - at PSU; at Ohio; at NU)

4-3 - Brown, Schneider, Sumner, Darnell, Stein (W - NSU, RU, vs. SCSU, vs. Harvard; L - Navy, at LU, at LUC)

0-1 - Brown, Schneider, Sumner, McDowell, Stein (L - vs. VCU)

1-1 - McCurdy, Schneider, Sumner, Smith, Stein (W - at UNCW; L - vs. ODU)

TOTAL 3-POINT PLAYS

17 - Quinn McDowell (5); Danny Sumner (3); Sean McCurdy (3); David Schneider (3); Peter Stein (1); Marcus Kitts (1); Chris Darnell (1)

TOTAL DUNKS

24 - Danny Sumner (14); Marcus Kitts (5); Chris Darnell (3); Peter Stein (1); Steven Hess (1)

TOTAL CHARGES TAKEN

29 - Peter Stein (15); David Schneider (11); Chris Darnell (1); Sean McCurdy (1); Quinn McDowell (1)

CAREER GAMES

PLAYERS	GP	GS
Peter Stein	102	74
Chris Darnell	94	27
David Schneider	73	70
Sean McCurdy [^]	69	12
Danny Sumner	68	37
Alex Smith	66	10
Steven Hess	60	0
JohnMark Ludwick#	29	5
Marcus Kitts	30	0
Quinn McDowell	14	1
Kendrix Brown	13	8
John Treherne	0	0

^ includes 61 games and 6 starts at Arkansas # includes 29 games and 5 starts at UTSA

In W&M's home-opening win over Norfolk State, the duo both scored 20-plus points, becoming the first W&M pair to pull the trick since 2005. In W&M's 3OT loss to Navy, Schneider and Sumner became only the second set of teammates in W&M history to score 30 or more points in the same game. Both turned in career-best totals as Schneider scored a game-high 31 points and Sumner added 30 points. The feat last occurred during the 1967-68 season.

THIEVES ON THE COURT

In the victory over Haverford, W&M tallied 16 steals, which were the most for the College since the 1991-92 season. The 16 swipes also tied the third-best total for the Tribe since steals became an official statistic during the 1985-86 season. In total, eight of the 10 Tribe players that saw action against the Fords tallied a steal. Senior Peter Stein, junior Sean Mc-Curdy and freshman Quinn McDowell each finished with three steals, while juniors Alex Smith and David Schneider each registered a pair of swipes. It marks the fifth time since the steals became an official NCAA statistic that W&M has tallied 16 or more in a game. Here is a look at the Tribe's single-game top-5 steals list (since 1985-86):

1) 18 vs. Virginia Wesleyan (11/22/91)

2) 17 vs. Marymount (2/4/92)

3) 16 vs. Haverford (12/20/08)

3) 16 at The Citadel (12/2/98)

3) 16 vs. UNC Greensboro (12/4/91)

SCHOOL AND LEAGUE RECORDS FALL

In the Tribe's 80-74 overtime loss at Liberty in the championship game of the Liberty Thanksgiving Classic, W&M set a pair of school and CAA records. The College attempted a program-high 46 3-pointers, bettering the previous mark of 39 set last season in a victory over UNC Wilmington. The total also topped the CAA record of 45 attempted by VCU in 2003 and Navy in 1990. Junior guard David Schneider not only bettered the W&M school record for 3-pointers attempted in a game with 23, but also topped the CAA mark. The previous school mark as well as the CAA record was 16 by W&M's Greg Burzell at Richmond in 1988.

LEAD-DEFICIT COMPARISON

GAME LARGEST LEAD LARGEST DEFICIT FINAL	
at Penn State Never -17 (2nd - 15:59) L, 51-65	
at Ohio 2 (1st - 1:09) -19 (2nd - 1:19) L, 55-74	
Norfolk State 28 (2nd - 13:18) -2 (1st - 14:41) W, 74-58	
Navy 10 (1st - 7:21) -12 (2nd - 8:13) L, 99-102 3OT	
Radford 20 (2nd - 0:41) -6 (1st - 7:11) W, 73-53	
vs. S. Carolina St. 15 (2nd - 1:58) -2 (1st - 18:51) W, 74-63	
at Liberty 3 (1st - 1:36) -11 (2nd - 3:57) L,74-80 2OT	
at Loyola (Chicago) 4 (1st - 9:26) -15 (2nd - 19:44) L, 61-64	
VCU 3 (1st - 15:31) -21 (2nd - 3:29) L, 50-66	
Haverford 35 (2nd - 0:27) -3 (1st - 13:36) W, 83-50	
Harvard 13 (2nd - 1:34) -6 (1st - 6:38) W, 67-54	
at Northeastern 5 (1st - 18:35) -16 (2nd - 2:09) L, 44-60	
Old Dominion 10 (1st - 6:26) -15 (2nd - 3:38) L, 50-62	
at UNCW 16 (2nd - 1:32) -6 (1st - 12:55) W, 73-59	
James Madison	
George Mason	
at Delaware	
at Hofstra	
at Drexel	
Towson	
Georgia State	
Northeastern	
at VCU	
UNCW	
at James Madison	
at Towson	

ESPN BracketBusters at Old Dominion Drexel



DOWN BUT NOT OUT

The Tribe has proven to be a resilient group in the early part of the 2008-09 season. On three different occasions, the College has trailed by double-digits with five minutes remaining only to rally and force overtime or have a chance to tie in the waning seconds.

Against Navy, the College closed regulation on a 14-2 run to erase at 64-52 deficit with 5:13 remaining. Junior Danny Sumner capped the run with a trey from the left wing with 5.9 seconds remaining to tie the game at 66 and force OT. Freshman Quinn McDowell came up with a big shot as well for W&M. The Mason, Ohio native drilled a longball from the right side with just 2.2 seconds left on the clock to push the game to a third overtime session.

In the championship game of the Liberty Thanksgiving Classic, the Tribe trailed 56-45 with 3:57 left, but came back to send the game to extra sessions. W&M scored 15 of the final 19 points in the second half to force OT. Junior David Schneider sent the game to overtime with a 3-pointer from the left side with 22.4 seconds remaining.

During its most recent affair with Loyola (Chicago), W&M trailed 54-42 with 4:41 remaining. The College pulled within three points, 64-61, with 28.1 seconds remaining. The College had a pair of attempts in the final seconds to tie the contest and force overtime, but both chances were off the mark.

AS TOUGH AS NAILS

Junior guard David Schneider is an all-out type of player, who gives it everything he has game after game. That statement was no more evident than in the Tribe's most recent double-overtime game at Liberty. With less than two minutes remaining in the opening half, Schneider dove out of bounds to save the ball that resulted in a fast-break lay-up for the Tribe. On the dive, Schneider hit a guard rail that surrounded the playing floor and separated the fans from the court. He lost a tooth and needed stitches on two facial cuts. The injury did not impact the junior guard's effectiveness as he came out in the second half and went on to finish with a game-high 23 points on seven 3-pointers. One of those treys came with 22.4 seconds remaining in regulation to tie the game at 60 and send it to OT.

OVERTIME

In the championship game of the Liberty Thanksgiving Classic, W&M played its second multiple overtime game of the season. In fact, the Tribe played a triple overtime game against Navy (Nov. 22) and a double overtime contest vs. Liberty (Nov. 29) in a week time frame. It marked the first time in school history that W&M played a triple OT and double OT game in the same season. The only other time W&M played two multiple OT games in a season was during the 1978-79 season when it played two double OT games against East Carolina and Davidson. Those two games came nine days apart on Jan. 30, 1979 and Feb. 8, 1979.

The Tribe's triple overtime setback to Navy on Nov. 22 marked the fifth time in W&M history that the program played three overtime periods. The Green and Gold also played three OTs in 1949 against George Washington in the Southern Conference Tournament, in 1958 against Richmond, in 1961 against Furman in the Southern Conference Tournament and against Virginia Tech in 1981.

SUMNER FIVE STRAIGHT 20-POINT EFFORTS

Junior wing Danny Sumner became the first W&M player in nearly 40 years to score 20-plus points in five straight games from Nov. 19-29. He tallied his fifth straight game with 20 or more points, pouring in a game-high 23 points in the championship game of the Liberty Classic against the host Flames. During the streak, the Fairfax, Va., native added 20 points against South Carolina State (Nov. 28), 24 vs. Norfolk State (Nov. 19), a career-high 30 points against Navy (Nov. 22) and 21 points vs. Radford (Nov. 25). He became the first Tribe player since Bob Sherwood during the 1969-70 season to tally five straight games of 20 or more points. Sherwood had six consecutive games of 20-plus points against Richmond (21), at Duke (22), George Washington (20), Virginia Tech (23), VMI (22) and Virginia (20).

30 AND 10

Junior Danny Sumner was sensational for the Tribe in its tripled overtime loss to Navy, finishing with the program's first double-double in three seasons with 30 points and 11 rebounds. The fact that makes those numbers more impressive is that its the first time a Tribe player has scored 30 or more points and pulled down 10 or more rebounds in a game since 1961. All-American Jeff Cohen pulled the trick with 49 points and 31 rebounds against Richmond during the 1961 campaign.

SUMNER NAMED CAA PLAYER OF THE WEEK

Junior Danny Sumner was named Colonial Athletic Association co-Player of the Week on Nov. 24. The 6-7 wing averaged 27 points and eight rebounds per game in the Tribe's first two home games of the season and shared the honor with Northeastern's Matt Janning.

TRIBE IN THE CAA RANKINGS

as of Jan. 9

as of Jan. 9	
TEAM (TOP 6 ONLY) SCORING DEFENSE T4. W&M	65.0
SCORING MARGIN 5. W&M	+1.3
FREE THROW PERCENTAGE 4. W&M	.695
FIELD GOAL PERCENTAGE 5. W&M	.433
REBOUNDING DEFENSE 4. W&M	33.2
REBOUNDING MARGIN 5. W&M	+1.3
ASSISTS 3. W&M	15.1
ASSIST-TO-TURNOVER RATIO 3. W&M	1.03
3-POINTERS MADE 4. W&M	7.2
INDIVIDUALS SCORING 6. Danny Sumner 11. David Schneider	15.9 14.4
FIELD GOAL PERCENTAGE T11. Danny Sumner	.426
ASSISTS 13. David Schneider	3.1
FREE THROW PERCENTAGE 1. David Schneider	.894
STEALS 15. David Schneider	1.3
3-POINT FIELD GOAL PERCENTAGE 11. Danny Sumner 12. David Schneider	.353 .350
3-POINTERS MADE 2. David Schneider 11. Danny Sumner	2.9 2.1
ASSIST-TO-TURNOVER RATIO 1. David Schneider	2.2
MINUTES PLAYED 5. Danny Sumner	34.7

GAME NOTES

TOP W&M PERFORMANCES

POINTS

- 31 David Schnieder vs. Navy (11/22/08)
- 30 Danny Sumner vs. Navy (11/22/08)
- 24 Danny Sumner vs. Norfolk State (11/19/08)
- 23 David Schneider at Liberty (11/29/08)
- 23 Danny Sumner at Liberty (11/29/08)
- 22 David Schneider vs. S. Carolina St. (11/28/08)
- 21 Danny Sumner vs. Radford (11/25/08)

REBOUNDS

- 11 Peter Stein vs. VCU (12/6/08)
- 11 Danny Sumner vs. Navy (11/22/08)
- 10 Quinn McDowell vs. Harvard (12/31/08)
- 8 Quinn McDowell vs. Haverford (12/20/08)
- 7 Chris Darnell at Liberty (11/29/08)
- 7 Quinn McDowell at Liberty (11/29/08)
- 7 Chris Darnell vs. Radford (11/25/08)
- 7 Chris Darnell vs. S. Carolina St. (11/28/08)

ASSISTS

- 8 Sean McCurdy vs. Haverford (12/20/08)
- 7 Sean McCurdy at Penn State (11/14/08)
- 7 David Schneider at Liberty (11/29/08)
- 6 David Schneider vs. Radford (11/25/08)
- 6 Chris Darnell vs. Norfolk State (11/19/08)
- 6 David Schneider vs. Norfolk State (11/19/08)

STEALS

- 4 David Schneider vs. Radford (11/25/08)
- 3 Sean McCurdy vs. Haverford (12/20/08)
- 3 Peter Stein vs. Haverford (12/20/08)
- 3 Quinn McDowell vs. Haverford (12/20/08)
- 3 David Schneider vs. Navy (11/22/08)
- 3 David Schneider vs. Ohio (11/16/08)

BLOCKED SHOTS

- 2 Chris Darnell vs. Ohio (11/16/08)
- 2 Peter Stein at UNCW (1/7/09)
- 2 Steven Hess at UNCW (1/7/09)

FIELD GOALS MADE

- 11 Danny Sumner vs. Navy (11/22/08)
- 10 Danny Sumner at Liberty (11/29/08)
- 9 David Schnieder vs. Navy (11/22/08)
- 9 Danny Sumner vs. Norfolk State (11/19/08)
- 8 David Schneider vs. S. Carolina St. (11/28/08)

3-POINT FIELD GOALS MADE

- 7 David Schneider vs. Navy (11/22/08)
- 7 David Schneider at Liberty (11/29/08)
- 5 David Schneider vs. Old Dominion (1/5/09)
- 5 David Schneider vs. S. Carolina St. (11/28/08)
- 4 Danny Sumner vs. Navy (11/22/08)
- 4 Danny Sumner at Loyola (Chicago) (12/2/08)

FREE THROWS MADE

- 9 Danny Sumner at Northeastern (1/3/09)
- 8 Chris Darnell vs. Radford (11/25/08)
- 8 David Scheider vs. Radford (11/25/08)
- 6 Alex Smith vs. Harvard (12/31/08)

In the home-opener against Norfolk State, Sumner scored a then-career high 24 points on 9-of-13 shooting from the floor in leading the College to a 74-58 win. The Fairfax, Va., native followed that performance by eclipsing his career mark for the second straight night, scoring 30 points and pulling down 11 rebounds. It was the first W&M double-double in three seasons. Sumner was 11-of-22 from the floor and 4-of-9 from 3-point range against the Midshipmen. With just five seconds remaining in regulation, the Tribe junior knocked down a trey from the left side to cap a 12-point W&M rally and send the game to OT. For the week, Sumner shot 60.6 percent (20-of-35) from the floor and 50 percent (7-of-14) from 3-point range.

SCHNEIDER IN THE RECORD BOOKS

In beginning his junior season with the Green and Gold, David Schneider has already etched his name into the Tribe record books in a number of capacities. He ranks among the W&M career leaders in assist-to-turnover ratio, minutes per game, minutes played, 3-pointers made, 3-pointers attempted, 3-point field goal percentage, 3-pointers made per game, assists per game, assists, steals, steals per game and free throw percentage. Here is a look at where Schneider ranks in each category:

Assist-to-Turnover Ratio: 2nd (1.91) Minutes Per Game: 4th (32.9) Minutes Played: 19th (2403) 3-Pointers Made: 5th (147) 3-Pointers Attempted: 5th (442) 3-Point Percentage: 12th (33.3 percent) 3-Pointers Made Per Game: 3rd (2.01) Assists Per Game: 4th (3.25) Assists: 16th (237) Steals Per Game: 10th (1.34) Steals: 16th (98) Free Throw Percentage: 6th (80.7 percent)

LIKE FATHER, LIKE SON

Six current Tribe players are following in their father's footsteps playing athletics collegiately. Senior Peter Stein, juniors David Schneider and Sean McCurdy, sophomores Marcus Kitts and Matt McFadden as well as freshman Quinn McDowell are second-generation college athletes.

Three fathers played basketball collegiately, while three more were college football players. Schneider's father, Jeff, played basketball at Virginia Tech, before being drafted in the fifth round of the 1982 NBA Draft by the Houston Rockets. McCurdy's father, Bob, was an All-American at the University of Richmond after leading the nation in scoring during the 1975 season. McFadden's father, John, played basketball for four years at Rutgers.

Kitts' father, Jon, played college football at Central Michigan from 1978-81, while Mc-Dowell's father, Dave, graduated from W&M in 1985 and played football for current Tribe head coach Jimmye Laycock. Stein's father, Mike, played football at Princeton from 1973-76.

NEW FACES ON STAFF

While every year bring new faces to collegiate programs in form of players, W&M also added two new assistant coaches and a new director of basketball operations during the offseason. Former assistant coaches Dee Vick and Antwon Jackson left W&M for opportunities as the head coach at Hampden-Sydney College and an assistant coach at UMass, respectively. Those two vacancies paved the way for the hiring of Jamion Christian and Jonathan Holmes as assistant coaches. Both young coaches bring experience as both collegiate players and coaches. Coupled with third-year assistant Ben Wilkins, the Tribe's assistant coaching staff is one of the youngest in the country.

Christian spent the last two seasons on staff at Bucknell University. In Christian's first season with the Bison during the 2006-07 campaign, Bucknell finished with a 22-9 mark and advanced to the Patriot League Championship game before falling to Holy Cross. As a player, Christian was the VHSL Group A State Player of the Year at New Kent, before playing at Mount St. Mary's where he was a three-year captain.

Holmes has enjoyed coaching stops at Montreat College and Francis Marion University. He furthers the Tribe's North Carolina connection, having played four years for the Tar Heels. Holmes was runner-up for Indiana's "Mr. Basketball" as a high school senior, before helping North Carolina to the 2000 Final Four.

The Tribe also added David Kontaxis to the program as the director of basketball operations during the offseason. Kontaxis spent seven seasons as a basketball coach at Central High School in Capitol Heights, Md. Each of the last two years, he was the head coach of the Falcon program after spending five season as an assistant.

'08-09 TRIBE BASKETBALL

 Station (11/25/06)
 Ste

 Tolk State (11/19/08)
 Ste

 Norfolk State (11/19/08)
 Fre



KYLE GAILLARD, MATT RUM SIGN WITH TRIBE

William and Mary head men's basketball coach Tony Shaver announced the signing of Kyle Gaillard (Huntersville, N.C./North Mecklenburg) and Matt Rum (Chapel Hill, N.C./Loyola Blakefield) to National Letters of Intent. Both players will be eligible to compete for the Tribe during the 2009-10 season.

Kyle Gaillard (Huntersville, N.C./North Mecklenburg)

Gaillard is a three-year letterwinner for Duane Lewis at North Mecklenburg, where he helped propel the Vikings to the MECA-7 regular season championship and a North Carolina 4A Sectional Championship as a junior in 2008. The 6-7 lefty averaged 17 points per game for one of the top teams in the state of North Carolina last season, while shooting 43 percent from 3-point range. He was named to the MECA-7 All-Conference team and received all-region honors

Gaillard grew four inches between his sophomore and junior years of high school and is listed as a two-star recruit by Scout.com. He was ranked the 47th best small forward prospect in the class of 2009 by ESPN.com. As one of the top underclassmen in the state of North Carolina, Gaillard was invited to participate in the second annual Carolina Challenge in 2008 by national recruiting analyst Dave Telep. Prior to signing with the Tribe, Gaillard gained recruiting interest from Penn State, Michigan, Davidson and Winthrop. He was recently named a McDonald's All-American nominee.

During his high school career, Gaillard was named North Mecklenburg's Most Improved player in 2007. This coming season, he will serve as the Viking's team captain. Also during his high school career, Gaillard was a two-year letterwinner as a pitcher on the North Mecklenburg varsity baseball team.

During his AAU career, Gaillard was a part of six different teams that won North Carolina State Championships. He played for the Carolina Flight 11U-16U and the Charlotte Royals 17U. He participated in the 2008 Hoops Group Elite Camp and was named to two of their Super Seven lists, while playing in the summer event that included over 3,400 athletes. Hoops Group Elite ranked Gaillard the No. 6 in Best Player from Outside the Northeast list and also ranked him No. 3 in Best Players from North Carolina list.

Kyle is the son of Jill and Ted Gaillard and was born on April 15, 1991 in Naperville, Ill. His father, Ted, played baseball at the University of Delaware from 1977-79. At North Mecklenburg, Kyle was a Junior Marshall for the 2008 Graduating Class and was chosen based on his top 50 academic standing in the junior class of 525 students. As a senior in high school, Kyle was voted homecoming king at North Mecklenburg.

Matt Rum (Chapel Hill, N.C./Loyola Blakefield)

Rum signs with the Tribe as one of the top players in the Baltimore area. As a junior, the 6-3 guard was named to the All MIAA 'A' Conference, All-Baltimore Catholic League and All-Baltimore County. Rum led Loyola Blakefield to the semifinals of the BCL playoffs for the first time since 1998 as he averaged 15.7 points per game, 5.7 rebounds and knocked down 44 3-point field goals. The Baltimore Catholic League is nationally known for its level of play, including producing numerous Division I and NBA players. Rum also was named the MVP of Gilman High School Holiday Tournament as a junior.

During his sophomore year at Loyola, Rum averaged 14.8 points per game, while shooting 40 percent from 3-point range. He highlighted the campaign by knocking down eight 3pointers on his way to a career-high 30 points in a victory over Archbishop Curley. Over his career at Loyola Blakefield, Rum has scored 720 points and knocked down 91 3-point field doals

Rum also received recruiting interest from Towson, Radford and Boston University. He played AAU basketball for Severna Park/Maryland 3D and is listed as a two-star recruit by Scout.com. Rum grew up in Chapel Hill, N.C., prior to moving to Baltimore for high school. He played AAU for the North Carolina Gators out of Greensboro and helped the program to 13U and 14U state champions.

As a youth, Rum was a ball boy at Duke University in 2000 when the Blue Devils had the likes of current and former NBA players Mike Dunleavy, Jr., Carlos Boozer, Shane Battier and Jason Williams. He is one of the first former Duke ball boys to earn a Division I scholarship to play basketball. Rum also had the opportunity to play HORSE against ESPN college basketball guru and Hall of Famer Dick Vitale during his time as a Blue Devil ball boy.

Matt is the son of Steve and Carol Rum and was born Nov. 9, 1989 in Alexandria, Va. His father, Steve, played professional baseball in Italy and Japan and is currently the senior associate vice president for development and alumni relations at Johns Hopkins Medicine. Along with his athletic exploits, Matt has also been involved with numerous community service projects, including Special Olympics and day camps for Eagle Scouts.

NATIONAL POLLS

ESPN/USA TODAY COAC	HES POL	L (JAN. 5)
1. Pittsburgh (30)	14-0	774
2. Duke	12-1	714
3. North Carolina (1)	13-1	707
4. Wake Forest	13-0	687
5. Connecticut	12-1	630
6. Oklahoma	13-1	593
7. Texas	11-2	546
7. UCLA	12-2	546
9. Syracuse	14-1	526
10. Georgetown	10-2	506
11. Clemson	14-0	480
Michigan State	11-2	452
13. Notre Dame	10-3	277
14. Purdue	11-3	261
15. Marquette	13-2	251
16. Arizona State	12-2	238
17. Villanova	12-2	225
18. Xavier	11-2	217
19. Minnesota	13-1	183
20. Butler	12-1	147
21. Louisville	9-3	136
22. West Virginia	11-2	132
23. Baylor	12-2	98
24. Boston College	13-2	90
25. Tennessee	9-3	85

RECEIVING VOTES: Dayton 54, Illinois State 50, Michigan 49, Saint Mary's 43, Ohio State 40, Memphis 37, IIlinois 34, Brigham Young 34, California 31, Davidson 31, Arkansas 27, Gonzaga 27, Wisconsin 26, Texas A&M 22, Missouri 21, Florida 11, UNLV 11, LSU 10, Kansas 7, Stanford 5, Maryland 1, Florida State 1, Utah State 1, Washington 1.

Associated Press Poll (Jan. 5)

ASSOCIATED FRESS FULL	(JAN. J)	
1. Pittsburgh (70)	14-0	1,798
2. Duke	12-1	1,660
North Carolina (2)	13-1	1,651
4. Wake Forest	13-0	1,553
5. Connecticut	12-1	1,474
Oklahoma	13-1	1,358
7. Texas	11-2	1,348
8. Michigan State	11-2	1,269
9. Georgetown	10-2	1,208
10. UCLĂ	12-2	1,162
11. Syracuse	14-1	1,113
12. Clemson	14-0	968
13. Notre Dame	10-3	802
14. Purdue	11-3	774
15. Tennessee	9-3	533
16. Xavier	11-2	483
17. Boston College	13-2	453
18. Marquette	13-2	436
18. Villanova	12-2	436
20. Arizona State	12-2	374
21. Butler	12-1	341
22. Minnesota	13-1	290
23. Baylor	12-2	289
23. Louisville	9-3	289
25. West Virginia	11-2	230

RECEVING VOTES: Michigan 153, California 122, Arkansas 109, Illinois 108, Gonzaga 86, Wisconsin 86, Memphis 67, Davidson 56, Saint Mary's 50, UNLV 43, Illinois State 39, Kansas 37, Ohio State 28, Texas A&M 27, Maryland 25, Dayton 22, Florida 13, Florida State 13, Brigham Young 12, Miami (FL) 8, Missouri 4.

ROSTER

BREAKDOWN

BY CLASS FRESHMEN (4): Kendrix Brown, Quinn McDowell, John Treherne

SOPHOMORES (3): Marcus Kitts, John-Mark Ludwick, Matt McFadden

JUNIORS (5): Steven Hess, Sean McCurdy, David Schneider, Alex Smith, Danny Sumner

SENIORS (2): Chris Darnell, Peter Stein

By Height

6-10: Steven Hess 6-9: Chris Darnell, Marcus Kitts, Peter Stein 6-7: Danny Sumner, JohnMark Ludwick 6-5: Quinn McDowell, Alex Smith 6-4: John Treherne 6-3: Kendrix Brown, David Schneider 6-2: Matt McFadden 6-1: Sean McCurdy

BY STATE

ARIZONA (1): David Schneider New JERSEY (2): Sean McCurdy, Matt McFadden North Carolina (2): Steven Hess, Marcus Kitts Оню (1): Quinn McDowell SOUTH CAROLINA (1): Alex Smith TEXAS (2): JohnMark Ludwick, Peter Stein VIRGINIA (4): Kendrix Brown, Chris

By Position

Darnell, Danny Sumner, John Treherne

GUARDS (8): Kendrix Brown, Sean Mc-Curdy, Quinn McDowell, Matt McFadden, David Schneider, John Treherne

WINGS (2): Quinn McDowell, Danny Sumner

Forwards (7): Steven Hess, Chris Darnell, Marcus Kitts, JohnMark, Ludwick, Alex Smith, Peter Stein, Danny Sumner

NUN	MERICAL					
No.	Name	Pos.	CL./EL.	HT.	WT.	Hometown/High School/Previous School
00	Steven Hess	F	Jr./Jr.	6-10	235	Charlotte, N.C./Gaston Day School
1	Kendrix Brown	G	Fr./Fr.	6-3	205	Norfolk, Va./Norview
2	David Schneider	G	Jr./Jr.	6-3	187	Phoenix, Ariz./Brophy Prep
3	Chris Darnell	F	Sr./Sr.	6-9	230	Stafford, Va./North Stafford
4	Alex Smith	F	Sr./Jr.	6-5	250	Greenville, S.C./Oak Hill Academy (Va.)
12	Matt McFadden	G	Jr./So.	6-2	185	Medford, N.J./Shawnee
15	Peter Stein	F	Sr./Sr.	6-9	240	Houston, Texas/Westbury Christian
20	Quinn McDowell	G/F	Fr./Fr.	6-5	195	Mason, Ohio/Archbishop Moeller
22	Danny Sumner	G/F	Jr./Jr.	6-7	215	Fairfax, Va./Paul VI
24	Sean McCurdy	G	Sr./Jr.	6-1	184	Jersey City, N.J./St. Anthony/Arkansas
25	John Treherne	G	Fr./Fr.	6-4	180	Chesapeake, Va./Norfolk Academy/Fork Union
33	JohnMark Ludwick*	F	So./So.	6-7	210	San Antonio, Texas/Reagan/UT-San Antonio
45	Marcus Kitts	F	So./So.	6-9	225	Holly Springs, N.C./Middle Creek

ALPHABETICAL

No.	Name	Pos.	Сі./Еі.	HT.	WT.	Hometown/High School/Previous School
1	Kendrix Brown	G	Fr./Fr.	6-3	205	Norfolk, Va./Norview
3	Chris Darnell	F	Sr./Sr.	6-9	230	Stafford, Va./North Stafford
00	Steven Hess	F	Jr./Jr.	6-10	235	Charlotte, N.C./Gaston Day School
45	Marcus Kitts	F	So./So.	6-9	225	Holly Springs, N.C./Middle Creek
33	JohnMark Ludwick*	F	So./So.	6-7	210	San Antonio, Texas/Reagan/UT-San Antonio
24	Sean McCurdy	G	Sr./Jr.	6-1	184	Jersey City, N.J./St. Anthony/Arkansas
20	Quinn McDowell	G/F	Fr./Fr.	6-5	195	Mason, Ohio/Archbishop Moeller
12	Matt McFadden	G	Jr./So.	6-2	185	Medford, N.J./Shawnee
2	David Schneider	G	Jr./Jr.	6-3	187	Phoenix, Ariz./Brophy Prep
4	Alex Smith	F	Sr./Jr.	6-5	250	Greenville, S.C./Oak Hill Academy (Va.)
15	Peter Stein	F	Sr./Sr.	6-9	240	Houston, Texas/Westbury Christian
22	Danny Sumner	G/F	Jr./Jr.	6-7	215	Fairfax, Va./Paul VI
25	John Treherne	G	Fr./Fr.	6-4	180	Chesapeake, Va./Norfolk Academy/Fork Union

* must sit out the 2008-09 season as a transfer from Texas-San Antonio

HEAD COACH

Tony Shaver Record at William and Mary Record overall

61-101 (.377)/Sixth season 419-222 (.654)/23rd season

ASSISTANT COACHES

Ben Wilkins (North Carolina State, 2001) - Third Season Jamion Christian (Mt. St. Mary's, 2004) - First season Jonathan Holmes (North Carolina, 2003) - First season

DIRECTOR OF BASKETBALL OPERATIONS

David Kontaxis (South Florida, 2000) - First season

PRONUNCIATION GUIDE

Peter Stein	STYNE
John Treherne	Tree-hern

'08-09 TRIBE BASKETBALL

vs. James Madison, 1/10/09



TEAM

Played AP No. 1 team: at #1 Duke, L - 97-61, 12/30/91 Defeated team ranked 2-10 by AP: vs. #2 North Carolina, 78-75, 12/7/77

Defeated team ranked in the AP Top 25: vs. #2 North Carolina, 78-75, 12/7/77

Defeated A.P. top 25 on the road: at #8 West Virginia, 89-76, 3/3/61

W&M INDIVIDUALS

Had a triple-double: Never

Had a double-double: Quinn McDowell (13 pts., 10 rebs.) vs. Harvard, 12/31/08

Had 30-plus points and 10-plus rebounds: Danny Sumner (30 pts., 11 rebs.) vs. Navy, 11/22/08

Four players in double figures: David Schneider (16), Quinn Mc-Dowell (13), Chris Darnell (11) and Alex Smith (10) vs. Harvard, 12/31/08

Five players in double figures: Alex Smith (16), Danny Sumner (14), David Schneider (11), Sean McCurdy (10) and Peter Stein (10) vs. Haverford, 12/20/08

Six players in double figures: Todd Cauthorn (17), Thomas Roberts (14), Brendan Connor, Matt Verkey (13 each), Sean Duff (12), and David Cully (11) vs. Shenandoah, 12/22/92

Scored 30-39 points: Danny Sumner (30) and David Schneider (31) vs. Navy, 11/22/08

Scored 40-49 points: Jeff Cohen (49) vs. Richmond, 2/25/61 Two or more players score 20-29 points in the same game: David Schneider (23) and Danny Sumner (23) at Liberty, 11/29/08

Two or more players score 30-39 points in the same game: Danny Sumner (30) and David Schneider (31) vs. Navy, 11/22/08

Perfect at FT line (10 att.): Adam Hess (12-12) vs. VCU, 1/18/03 Perfect beyond 3-point line (5 att.): Never

Had 15-19 Rebounds: Adam Hess (15) at VCU, 2/25/02

Had 10 or more assists: Nick D'Antoni (11) at George Mason, 1/31/04

Had 6 or more steals: David Schneider (6) vs. Drexel, 2/20/08 Had 5 or more blocked shots: David Cully (10) vs. George Mason, 2/26/96

OPPONENT INDIVIDUALS

Had a triple-double: Michael Anderson (10 pts., 11 rebs., 10 assts.), Drexel, 11/30/85

Had a double-double: Ben Finney (10 pts, 11 rebounds), vs. Old Dominion, 1/5/09

Four players in double figures: Anthony Smith (22), Seth Curry (21), Kyle Ohman (13) and Jesse Sanders (11) at Liberty, 11/29/08

Five players in double figures: Durell Vinson (27 pts.), Mark Porter (22), Jamal Smith (11), Joey Mundweiler (10) and James Ulrich (1), Wagner, 11/20/07

Six players in double figures: Vic Hamilton (24), Jonathan Kerner (16), Deron Rippey (14), Tim Basham (11), Othello Meadows (11), and Tony Parham (11), East Carolina, 2/14/96

Scored 30-39 points: Michael Deloach (32 pts.), Norfolk State, 11/19/08

Scored 40-49 points: Anton Gill (40 pts.), East Carolina, 1/19/94 Two or more players score 20-29 points in the same game: An-

thony Smith (22) and Seth Curry (21), at Liberty, 11/29/08 Perfect at FT line (10 att.): Bill Mayew (14-14), UNCW, 1/29/97 Had 15-19 Rebounds: Vladimir Kuljanin (19 Rebs.), at UNCW, 2/13/08

Had 10 or more assists: T.J. Carter (10), at UNCW, 2/13/08 Had 6 or more steals: Tramayne Hawthorne (6), Drexel, 1/23/08 Had 5 or more blocked shots: Shawn James (8), Northeastern, 2/2/06

W&M FIELD GOAL SHOOTING

Shot 50 percent or better: .574 at UNCW, 1/7/09 Shot 60 percent or better: .609 vs. Georgia State, 1/27/07 Shot 70 percent or better: .746 vs. Virginia Wesleyan, 2/1/84 Made 30-39 field goals: 33 vs. Haverford, 12/20/08 Made 40-49 field goals: 43 vs. George Mason, 2/27/95 Made 50 or more field goals: not since1986-87 Attempted 60-69 field goals: 62 vs. Haverford, 12/20/08 Attempted 70-79 field goals: 70 at Liberty, 11/29/08 Attempted 80-89 field goals: 84 vs. George Mason, 2/12/05 Attempted 90 or more field goals: not since1986-87

OPPONENT FIELD GOAL SHOOTING

Shot 50 percent or better: .500, at George Mason, 2/27/08 Shot 60 percent or better: .614, Navy, 11/28/06 Shot 70 percent or better: .705, Navy, 3/8/85 Made 30-39 field goals: 34, vs. Navy, 11/22/08 Made 40-49 field goals: 40, George Mason, 2/27/95 Made 50 or more field goals: not since 1986-87 Attempted 60-69 field goals: 60, vs. Harvard, 12/31/08 Attempted 70-79 field goals: 75, vs. Navy, 11/22/08 Attempted 80-89 field goals: 80, Kansas State, 11/11/06 Attempted 90 or more field goals: 94, George Mason, 2/27/95

W&M THREE-POINT SHOOTING

Shot 50 percent or better: .667 (10-15) at James Madison, 1/30/08 Shot 60 percent or better: .667 (10-15) at James Madison, 1/30/08 Shot 70-79 percent: .750 vs. Old Dominion, 2/17/01 Made 10-14 3-point field goals: 13 at Liberty, 11/29/08 Made 15 or more 3-pt. field goals: 16 vs. George Mason, 1/24/96 Attempted 20-29 3-point field goals: 23 at Loyola (Chicago), 12/2/08

Attempted 30-39 3-point field goals: 34 vs. Navy, 11/22/08 Attempted 40-49 3-point field goals: 46 at Liberty, 11/29/08

OPPONENT THREE-POINT SHOOTING

Shot 50 percent or better: .500 (13-26) vs. VCU, 12/6/08 Shot 60 percent or better: .615 (8-13) at Ohio, 11/16/08 Shot 70-79 percent: .750 vs. Richmond, 11/30/88 Shot 80 percent or better: .800 vs. Wake Forest, 2/4/91 Made 10-14 3-point field goals: 11 at UNCW, 1/7/09 Made 15 or more 3-point field goals: 17 at VCU, 2/19/03 Attempted 20-29 3-point field goals: 21 vs. Old Dominion, 1/5/09 Attempted 30-39 3-point field goals: 31 at UNCW, 1/7/09

W&M FREE THROW SHOOTING

Shot 80 percent or better: .875 (14-16) at UNCW, 1/7/09 Shot 90 percent or better: .938 (15-16) vs. HBU, 11/25/07 Shot 100 percent: 1.000 (13-13) at Drexel, 2/7/04

'08-09 TRIBE BASKETBALL

THE LAST TIME

Made 20-29 free throws: 28 vs. Radford, 11/25/08 Made 30-39 free throws: 32 vs. Hartford, 11/19/04 Made 40 or more free throws: not since1964 Attempted 10 or fewer free throws: 9 at Liberty, 11/29/08 Attempted 30-39 free throws: 32 vs. Radford, 11/25/08 Attempted 40-49 free throws: 41 vs. Hartford, 11/19/04 Attempted 50-59 free throws: not since 1986-87 Attempted 60 or more free throws: not since1964

OPPONENT FREE THROW SHOOTING

Shot 80 percent or better: .818 (9-11) vs. Radford, 11/25/08 Shot 90 percent or better: .944 (17-18) vs. Hofstra, 2/6/08 Shot 100 percent: 1.000 (17-17) vs. Old Dominion, 1/26/08 Made 20-29 free throws: 23 at Liberty, 11/29/08 Made 30-39 free throws: 31 vs. VCU, 1/10/07 Made 40 or more free throws: not since1964 Attempted 10 or fewer free throws: 9 vs. Harvard, 12/31/08 Attempted 30-39 free throws: 32 at Liberty, 11/29/08 Attempted 40-49 free throws: 42 at George Mason, 1/3/02 Attempted 50-59 free throws: not since 1986-87 Attempted 60 or more free throws: not since1964

W&M SCORING

Scored 80 or more points: 83 vs. Haverford, 12/20/08 Scored 90 or more points: 99 vs. Navy, 11/22/08 Scored 100 or more points: 101 vs. Elon, 12/22/98 Scored 110 or more points: 116 vs. George Mason, 2/27/94

OPPONENT SCORING

Scored 80 or more points: 90 at Liberty, 11/29/08 Scored 90 or more points: 102 vs. Navy, 11/22/08 Scored 100 or more points: 102 vs. Navy, 11/22/08 Scored 110 or more points: 127 at Virginia Tech, 1/29/73

W&M REBOUNDING

Had 40 or more rebounds: 50 vs. Harvard, 11/31/08 Had 50 or more rebounds: 50 vs. Harvard, 11/31/08 Had 60 or more rebounds: 67 vs. Marymount, 11/29/95

OPPONENT REBOUNDING

Had 40 or more rebounds: 50 vs. Navy, 11/22/08 Had 50 or more rebounds: 50 vs. Navy, 11/22/08 Had 60 or more rebounds: 60 at VMI, 2/10/65

W&M ASSISTS

Had 20 or more assists: 23 vs. Haverford, 12/20/08 Had 30 or more assists: 33 vs. George Mason, 2/27/95

OPPONENT ASSISTS

Had 20 or more assists: 20 at Wagner, 11/20/07 Had 30 or more assists: not since 1964

W&M BLOCKED SHOTS

Had 10 or more blocked shots: 17 vs. George Mason, 2/26/96

OPPONENT BLOCKED SHOTS

Had 10 or more blocked shots: 13 vs. Drexel,1/5/06

W&M STEALS

Had 10 or more steals: 16 vs. Haverford, 12/20/08 Had 15 or more steals: 16 vs. Haverford, 12/20/08

OPPONENT STEALS

Had 10 or more steals: 11 vs. Harvard, 12/31/08 Had 15 or more steals: 15 at Drexel, 1/23/08

MISCELLANEOUS

Two W&M PLAYERS HAD A DOUBLE-DOUBLE IN THE SAME GAME: Adam Hess (23 pts., 10 rebs.) and Zeb Cope (11 pts., 11 rebs.) vs. Towson, 3/5/04

W&M PLAYER LED THE TEAM IN POINTS, REBOUNDS AND ASSISTS IN THE SAME GAME: David Schneider (19 points, 6 rebounds, 5 assists) at George

W&M PLAYED 20T: at Liberty, 11/29/08 (L, 74-80)

W&M PLAYED 3OT: vs. Navy, 11/22/08 (L, 99-102)

W&M PLAYED 4OT: Never

Mason, 2/27/08

W&M SHOT 70 PERCENT FROM THE FLOOR IN A HALF: .727 (2nd Half 16-of-22) at UNCW, 1/7/09

W&M SHOT 60 PERCENT FROM THE FLOOR IN A HALF: .632 (12-of-19) (2nd half) vs. Norfolk State, 11/19/08

W&M SHOT LESS THAN **30** PERCENT FROM THE FLOOR IN A HALF: .276 (8-of-29) (2nd Half) vs. VCU, 12/6/08

W&M Held an Opponent Below 10 percent shooting in a half: .091 (2-of-22) (1st Half) James Madison, 1/24/01

W&M Held an Opponent Below 20 percent shooting for the game: .197 (15-of-76), VMI, 1/17/96

W&M OVERCAME A DEFICIT IN THE FINAL FIVE MINUTES TO WIN A GAME: Overcame 48-41 deficit to win 58-57 (Georgia State, N, 3/7/08)

W&M OVERCAME A HALFTIME DEFICIT IN TWO CONSECUTIVE GAMES: Overcame 26-24 deficit to win 70-67 (James Madison, A, 1/30/08) Overcame 32-30 deficit to win 70-66 (UNCW, H, 2/2/08)

W&M OVERCAME A HALFTIME DEFICIT IN THREE CONSECUTIVE GAMES: Overcame 30-27 deficit to win 69-66 (James Madison, H, 1/9/08) Overcame 35-26 deficit to win 60-58 (Georgia State, A, 1/12/08) Overcame 34-22 deficit to win 55-53 (Northeastern, H, 1/16/08)

'08-09 TRIBE BASKETBALL

HEAD COACH TONY SHAVER

TONYSHAVER Head Coach [,] Sixth Season at W&M

nibe

When Tony Shaver accepted the head coaching position at William and Mary in May of 2003, he set his sights on making the Tribe a winning program. Fast-forward five years and the two-time CAA Coach of the Year and National Mid-Major Coach of the Year finalist has led a revival of the Green and Gold program, and last season, took it to the brink of its first-ever CAA title and NCAA Tournament appearance. Despite all the recent success, Shaver's vision and intensity to win has not wavered.

"I do not want anyone to limit the vision of our program," Shaver said. "We expect our teams to win and the last two seasons have been exceptional steps toward where we know our program can be."

In 2007-08, William and Mary posted its first winning season in a decade finishing with a 17-16 ledger. In fact it was only the sixth time in school history that a Tribe team had won 17 or more contests. W&M also finished fifth in the league on the strength of a 10-8 CAA ledger. It marked only the second time in the Tribe's 23-year history in the CAA that it has won doubledigit games. Over the last two seasons, W&M ranks fifth in the league in conference wins with 18. The stat demonstrates the rising success of the Tribe program, given W&M won only 10 CAA games in Shaver's first three seasons at the helm.

In five seasons at the helm of the William and Mary men's basketball program, Tony Shaver has turned the William and Mary men's basketball program into a winner. Over the last two seasons, the program posted back-to-back 15-plus win seasons for the first time in a quarter of a century. The Tribe also put together consecutive seasons with a .500 or better record for the first time in 23 years.

Shaver was voted the 2008 CAA Coach of the Year by the league's media, coaches and sports information directors. The Shaver-led Tribe punctuated the honor by reeling off three-straight last-second wins on its way to the CAA Championship Game. Included in the run was a 56-54 win over regular season champion and No. 1 seed VCU in the semifinals. W&M won three contests to get to the championship game, matching the program's victory total in the tournament from the previous 22 years. As a result of the title game appearance, W&M had its first-ever national televised game and made its first appearance on ESPN.

The Tribe accomplished numerous other milestones during the historic 2007-08 season. W&M established not only school records, but CAA marks for 3-pointers made (257) and attempted (755) in a season. The Tribe also bettered the school standard for 3-pointers per game (7.79), double-digit 3-point efforts in a season (9) and consecutive double-digit 3-point shooting performances (5). Shaver engineered a quartet of double-digit comebacks for the Tribe in 2008, including three straight in wins over James Madison (1/9), at Georgia State (1/12) and against Northeastern (1/16). It marked the first time in school history W&M overcame two-straight double-digit second-half deficits, let alone three. The Tribe's 16-point second-half comeback at Georgia State was the largest deficit that W&M overcame on the road in 15 years. Shaver also reached a coaching milestone of his own on December 31, 2007, winning his 400th collegiate coaching game as the Tribe defeated Fairfield, 71-50, at Kaplan Arena.

W&M demonstrated its mettle as a winning team with not only its ability to overcame deficits, but also with being able to win close games. The Tribe won more than half its games (nine) when trailing at the half. W&M also won nine games by four or fewer points this season, bettering the total (six) from Shaver's first four seasons at the helm of the program. The Tribe put together a six-game CAA winning streak from Jan. 5 through Jan. 23, which marked only the third such league winning streak in Tribe history. Shaver also guided the Tribe to four straight CAA road wins in 2008. It equaled the program's longest CAA mark and was the second-longest single-season road winning streak in school history.

In 2006-07, Shaver earned CollegeInsider.com Colonial Athletic Association Coach of the Year honors after guiding the Tribe to a 15-15 record. It marked just the second time in the last 20 years W&M had won 15 games.



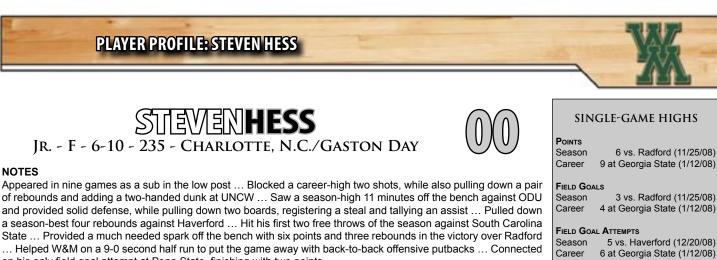
Shaver also led his troops to eight wins during the tough CAA portion; only the third time the Tribe has accomplished that feat. Another telling stat of the progression of the program was the four CAA road victories, highlighted by a 67-63 win over 2006 Final Four participant George Mason. In Shaver's first four seasons, W&M had won only three road affairs.

The 2006-07 season brought about a change in styles for the 31st W&M head coach. After spending much of his career coaching an up-tempo offense, featuring a trapping defense, Shaver switched over to a more perimeter-oriented attack last season. The Tribe offensive scheme now spreads the floor and relies on spacing, effective perimeter shooting and players reading and reacting to teammates' cuts and motion. Defensively, W&M employs a plethora of defensive systems to throw off opposing offenses.

The new style led to the Tribe ranking among the top 50 in the country in 3-point field goal defense as well as holding its opponents to 64.2 points per game, the best mark since the 1997-98 season. The College also established school records for 3-point field goals made and 3-point field goals attempted. The success of the new approach was never more evident than in the Tribe's Feb. 14 victory over eventual National Invitational Tournament participant Drexel, 60-47, in Williamsburg. It was the lowest point production for Drexel in four seasons, and marked the highest ranked team, in terms of RPI, that W&M had defeated since 2001.

There have been individual successes as well for the Green and Gold under Shaver's reign. On five occasions, a W&M player has been named All-CAA under Shaver, while another four have been named to the CAA All-Rookie Team. 2004 graduate Adam Hess, currently playing professionally in France, became the first player in school history to lead the CAA in scoring. An outstanding student and athlete, Hess was named the CAA Male Scholar-Athlete of the Year (for all sports) and was a First-Team Academic All-American and all-conference selection as a senior. Corey Cofield was voted the 2004 CAA Rookie of the Year, leading all freshmen in the league in points, rebounds and field goal percentage. W&M players have also enjoyed success in the classroom under Shaver, as on 10 occasions a Tribe player has been named to the CAA All-Academic team over the last five seasons, including a program-high thee in 2007 and 2008. This past season, junior David Schneider garnered the third CAA Men's Basketball Scholar-Athlete of the Year award under Shaver.

In total, four former W&M athletes who played under Shaver have gone on to or will shortly begin professional careers overseas. Hess is currently playing his second season for Artland in the German Bundesliga. He spent last season in France after earning Second-Team All-Bundesliga honors with Artland in 2007. Fellow 2004 graduate Zeb Cope is in his sixth professional season overseas and third in France. He is playing in the French Pro A League with JDA Dijon Bourgogne. Adam Payton, a 2007 graduate of W&M, completed his first season in 2008 with BC Boncourt in Switzerland and signed with Lille Metropole in the French N1 League. Laimis Kisielius, who graduated last season, will begin his professional career in Europe in the fall.



Career

Season Career

Season

Career

Season Career

FREE THROWS

3-POINT FIELD GOALS

3-POINT FIELD GOAL ATTEMPTS

None

1 vs. Fairfield (12/31/07)

2 vs. SCSU (11/28/08)

1 at N.C. State (11/15/07)

																	Career	2, 6 times, most recently vs. SCSU (11/28/08)
																	FREE THR Season Career	о w Аттемртs 2 vs. SCSU (11/28/08) 5 vs. Montreat (12/22/07)
					HESS' 2008	-09 GAN	E-BY-GAN	NE STATIS									REBOUNDS	
		Min	FG-A	Pct	3FG-A	Pct	FT-A	Pct	O-D	Tot	PF	Α	то	в	s	Pts	Season	4 vs. Haverford (12/20/08)
	at Penn State	5	1-1	1.000	0-0	.000	0-0	.000	0-0	0	1	0	1	0	0	2	Career	6 at Georgia State (1/12/08)
N16 N19	at Ohio Norfolk State	4	0-1	.000	0-0	.000	0-0 DNP	.000	0-0	0	0	0	2	0	0	0		
N22	Navy	4	0-0	.000	0-0	.000	0-0	.000	0-0	0	1	0	0	0	0	0	Assists	
N25	Radford	8	3-3	1.000	0-0	.000	0-0	.000	2-1	3	4	ŏ		ŏ	1	6	Season	1, three times, most recently
N28	vs. S. Carolina St.	3	0-0	.000	0-0	.000	2-2	1.000	0-1	1	Ó	Ō	1 0	Ō	Ó	2		at UNCW (1/7/09)
N29	at Liberty						DNP										Career	2 at Georgia State (1/12/08)
D2	at Loyola (Chicago)	1	0-0	.000	0-0	.000	0-0	.000	0-0	0	0	0	1	1	0	0		3 • • • • • • • • • • • • • • • • • • •
D6	VCU		0.5	000	0.0	000	DNP	000				~	•	~	~	0	STEALS	
D20 D31	Haverford Harvard	4	0-5	.000	0-0	.000	0-0 DNP	.000	3-1	4	1	0	0	0	0	0	Season	1 vs. Old Dominion (1/5/09)
J3	at Northeastern						DNP										Career	2, 5 times, most recently
J5	Old Dominion	11	0-0	.000	0-0	.000	0-0	.000	1-1	2	1	1	0	0	1	0	Ourcer	at George Mason (2/27/08)
J7	at UNCW	6	1-1	1.000	0-0	.000	0-0	.000	1-1	2 2	2	1	1	0 2	ò	2		at George Mason (2/2//00)
J10	James Madison																BLOCKED	0
J14	George Mason																	
J17	at Delaware																Season	2 at UNCW (1/7/09)
J21	at Hofstra																Career	2 at UNCW (1/7/09)
J24 J28	at Drexel Towson																	
J31	Georgia State																MINUTES	
F4	Northeastern																Season	11 vs. Old Dominion (1/5/09)
F7	at VCU																Career 2	1 vs. James Madison (1/9/08)
F11	UNCW																	
F14	at James Madison																	
F18 F21	at Towson ESPN BracketBuste																	
F21 F25	at Old Dominion	15																
F28	Drexel																	
. 20																		

HESS' C	CAREER	STATISTICS	S													
Season	G-GS	Min-Avg	FG-A	Pct	3FG-A	Pct	FT-A	Pct	OR-DR	Reb-Avg	PF-FO	Α	то	Blk	St	Pts-Avg
2006-07	23-0	141-6.1	9-17	.529	0-0	.000	7-16	.438	4-18	22-1.0	28-1	5	11	6	2	25-1.1
2007-08	28-0	246-8.8	23-40	.575	0-3	.000	9-16	.563	15-43	58-2.1	31-1	7	23	5	12	55-2.0
2008-09	9-0	46-5.2	5-11	.455	0-0	.000	2-2	1.000	7-5	12-1.3	8-0	3	6	3	1	12-1.3
Career	60-0	426-7.1	37-68	.544	0-3	.000	18-34	.529	26-66	92-1.5	67-2	15	40	14	15	92-1.5
HESS' C	CAA STAT	LISTICS														
Season	G-GS	Min-Avg	FG-A	Pct	3FG-A	Pct	FT-A	Pct	OR-DR	Reb-Avg	PF-FO	Α	то	Blk	St	Pts-Avg
2006-07	13_0	74-5 7	4-5	800	0-0	000	0-1	000	1-10	11_0.8	16-1	4	6	4	2	8-0.6

Season	G-GS	Min-Avg	FG-A	PCt	3FG-A	PCt	FI-A	PCt	OR-DR	Reb-Avg	PF-FO	A	10	BIK	St	Pts-Avg
2006-07	13-0	74-5.7	4-5	.800	0-0	.000	0-1	.000	1-10	11-0.8	16-1	4	6	4	2	8-0.6
2007-08	14-0	163-11.6	16-24	.667	0-1	.000	3-5	.600	7-28	35-2.5	17-0	4	16	3	11	35-2.5
2008-09	2-0	17-8.5	1-1	1.000	0-0	.000	0-0	.000	2-2	4-2.0	3-0	2	1	2	1	2-1.0
Career	29-0	254-8.8	21-30	.700	0-1	.000	3-6	.500	10-40	50-1.7	36-1	10	23	9	14	45-1.6

'08-09 TRIBE BASKETBALL

on his only field goal attempt at Penn State, finishing with two points.

NOTES

17



SIN	NGLE-GAME HIGHS
Points Season Career	8 vs. Norfolk State (11/19/08) 8 vs. Norfolk State (11/19/08)
FIELD Go Season Career	ALS 3 at Loyola (III.) (12/2/08) 3 vs. Norfolk State (11/19/08) 3 at Loyola (III.) (12/2/08) 3 vs. Norfolk State (11/19/08)
FIELD Go Season Career	AL Аттемртs 6 at Loyola (III.) (12/2/08) 6 at Loyola (III.) (12/2/08)
3-Р оімт Season Career	FIELD GOALS 1, five times, most recently at UNCW (1/7/09) 1, five times, most recently at UNCW (1/7/09)
3-Р омт Season Career	FIELD GOAL ATTEMPTS 2, five times, most recently at Northeastern (1/3/09) 2, five times, most recently at Northeastern (1/3/09)
Free Thi Season Career	rows 4 at UNCW (1/7/09) 4 at UNCW (1/7/09)
FREE THI Season	ROW ATTEMPTS 4, three times, most recently
Career	at UNCW (1/7/09) 4, three, most recently at UNCW (1/7/09)
R евоимс Season Career	s 6 at Loyola (III.) (12/2/08) 6 vs. Navy (11/22/08) 6 at Loyola (III.) (12/2/08) 6 vs. Navy (11/22/08)
Season	6 at Loyola (III.) (12/2/08) 6 vs. Navy (11/22/08) 6 at Loyola (III.) (12/2/08)

KIENDRIXBROWN FR. - G - 6-3 - 205 - NORFOLK. N.C./NORVIEW

NOTES

Started eight games, filling in for an injured Sean McCurdy in the backcourt ... Turned in a solid all-around game at UNCW, finishing with seven points, including a perfect 4-of-4 from the free throw line, while also providing the College with a good defensive effort ... Drew the defensive assignment of All-Ivy League guard Jeremy Lin in W&M's win over Harvard and held him to just nine points on 3-of-12 from the floor and 1-of-4 from 3-point range after Lin entered the game averaging 18.6 points per game and shooting averages of 51.9 percent from the floor and 48.8 percent from 3-point range ... Missed the College's game against Haverford with illness ... Led W&M in rebounding with six all on the defensive glass at Loyola (Chicago) ... Dished out a team-high four assists compared to just one turnover to go along with five rebounds against South Carolina State ... Played 30 minutes and turned in an impressive all-around stat line against the Spartans with eight points, four rebounds, three assists and two steals ... Dished out a team-high five assists and pulled down six rebound with his first collegiate blocked shot against Navy ... Limited NSU's leading scorer Corey Lyons to just seven points on 2-of-11 from the floor and 1-of-7 from 3-point range on the defensive end ... A key reserve coming off the bench in the first two games of the season, averaging 12.5 minutes per game ... Scored his first two collegiate points on a pull jumper in the second half against Penn State ... At Ohio, led W&M with five assists compared to zero turnovers in a career-high 18 minutes of action ... Added three rebounds and a steal against the Bobcats.

Career	4, three,	most recently																		-
	at U	INCW (1/7/09)					BI	ROWN'S 2	008-09 G/	ME-BY-G	AME ST/	ATISTICS								
		. ,	Date	Орр	Min	FG-A	Pct	3FG-A	Pct	FT-A	Pct	O-D	Tot	PF	Α	то	в	S	Pts	
REBOUNDS				at Penn State	7	1-1	1.000	0-0		0-0	.000	0-0	0	2	0	1	0	1	2	
Season		(III.) (12/2/08)		at Ohio	18	0-2	.000	0-0		0-1	.000	2-1	3	1	5	0	0	1	0	
_		avy (11/22/08)		Norfolk State	30	3-5	.600	1-2		1-4	.250	0-4	4	1	3	3	0	2	8	
Career		(III.) (12/2/08)		Navy	29	0-0	.000	0-0		1-2	.500	2-4	6	4	5	5	1	0	1	
	6 vs. Na	avy (11/22/08)		Radford	24	1-4	.250	0-1	.000	0-0	.000	0-4	4	1	1	0	1	1	2	
				3 vs. S. Carolina St. 9 at Liberty	25 23	1-5 0-3	.200 .000	1-2 0-2		0-0 1-2	.000	2-3 0-4	5	2 3	4	1 3	0 0	0 1	3	
Assists	5 NI		• D2	at Loyola (Chicago		3-6	.500	1-2		0-0	.000	0-4	4 6	2	1	0	0	0	7	
Season		avy (11/22/08) hio (11/16/08)	• D6	VCU	23	1-5	.200	0-0		0-0	.000	2-1	3	4	2	3	0	2	2	
Career		avy (11/22/08)	D20	Haverford	20	10	.200	00	.000	DNP	.000		Ũ		-	0	Ŭ	-	-	
Jaieei		hio (11/16/08)		Harvard	21	0-3	.000	0-0	.000	3-4	.750	2-3	5	0	2	2	1	0	3	
	5 41 0	/110 (11/10/00)	J3	at Northeastern	7	1-2	.500	1-2	.500	0-0	.000	0-0	0	1	0	1	0	0	3	
STEALS			J5	Old Dominion	7	0-1	.000	0-0		0-0	.000	1-1	2	1	0	0	1	1	0	
Season	2 vs \	VCU (12/6/08)	J7	at UNCW	19	1-1	1.000	1-1	1.000	4-4	1.000	0-1	1	1	1	1	0	0	7	
	2 vs. Norfolk St		J10	James Madison																
Career		VCU (12/6/08)	J14	George Mason																
	2 vs. Norfolk St	tate (11/19/08)	J17	at Delaware at Hofstra																
		. ,	J21 J24	at Drexel																
BLOCKED	Shots		J24	Towson																
Season	1, four times,	most recently	J31	Georgia State																
	vs. Old Don	ninion (1/5/09)	F4	Northeastern																
Career	1, four times,	most recently	F7	at VCU																
	vs. Old Don	ninion (1/5/09)	F11	UNCW																
			F14	at James Madison																
VINUTES			F18	at Towson																
	30 vs. Norfolk St		F21	ESPN BracketBust	ters															
Career 3	30 vs. Norfolk St	tate (11/19/08)	F25 F28	at Old Dominion Drexel																
			120	Diexei																
BRO	WN'S CARE	ER STATIST	ICS																	
Seaso		Min-Avg	FG-A	Pct 3FG-A	Po	t F	T-A	Pct	OR-DR	Reb-A	va	PF-FO	Α	то	Blk	St	P	۲s-A	/a	
2008-0		252-19.4	12-38	.316 5-12	.41			.588	11-32	43-3.		23-0	25	20	4	9		39-3.	•	
Caree	r 13-8	252-19.4	12-38	.316 5-12	.41			.588	11-32	43-3.		23-0	25	20	4	9		39-3.		
		TATISTICS																		
DRO	WN'S CAA S	IALISTICS																		

BROWN	J'S CAA	STATISTIC	S													
Season	G-GS	Min-Avg	FG-A	Pct	3FG-A	Pct	FT-A	Pct	OR-DR	Reb-Avg	PF-FO	Α	то	Blk	St	Pts-Avg
2008-09	4-1	56-14.0	3-9	.333	2-3	.667	4-4	1.000	3-3	6-1.5	7-0	3	5	1	3	12-3.0
Career	4-1	56-14.0	3-9	.333	2-3	.667	4-4	1.000	3-3	6-1.5	7-0	3	5	1	3	12-3.0

Season

Career

MINUTES

PLAYER PROFILES: DAVID SCHNEIDER

DAMDSCHNEIDER





SINGLE-GAME HIGHS

31 vs. Navy (11/22/08) 31 vs. Navy (11/22/08)

9 vs. Navy (11/22/08)

9 vs. Navy (11/22/08)

23 at Liberty (11/29/08)

23 vs. Navy (11/22/08)

23 at Liberty (11/29/08)

23 vs. Navy (11/22/08)

7 at Liberty (11/29/08)

7 vs. Navy (11/22/08)

7 at Liberty (11/29/08)

7 vs. Navy (11/22/08)

23 at Liberty (11/29/08)

23 at Liberty (11/29/08)

8 vs. Radford (11/25/08)

8 vs. Radford (11/25/08)

10 at Old Dominion (1/5/08)

POINTS

Season

Career

Career

Season

Career

Season

Career

Season

Career

Season

Career

Season

FREE THROWS

FREE THROW ATTEMPTS

FIELD GOALS Season

FIELD GOAL ATTEMPTS

3-POINT FIELD GOALS

3-POINT FIELD GOAL ATTEMPTS

NOTES

Started every game for the Tribe in the backcourt ... Ranks in the top 15 in the CAA at 14.2 points per game ... Leads the CAA in free throw percentage and assist-to-turnover ratio, while ranking second in 3-pointers made per game ... Ranks 20th nationally in free throw percentage, 48th in 3-pointers per game, 54th in assist-to-turnover ratio and 92nd in 3-point field goal percentage (as of Jan. 8) ... Led the Tribe in scoring in each of the last two games, scoring 17 points against both ODU and UNCW ... Knocked down five 3-pointers on four occasions this year, including the most recent contest against ODU ... Earned Liberty Thanksgiving Classic All-Tournament team honors, averaging 22.5 points per game at the event, while connecting on 12 3-pointers over the two games ... Set a W&M record with 23 3-pointers attempted against Liberty and knocked down a career-high tying seven ... Tied a career-high with seven assists vs. Liberty ... Required stitches on two cuts and lost a tooth, diving out of bounds at the end of the first half to save the ball for W&M vs. Liberty, but returned to score a game-high 23 points, including the game-tying 3-pointer with 22.4 seconds remaining in regulation ... Hit on a career-best 8-of-8 from the free throw line against Radford ... Registered a season-high four steals against the Highlanders ... Erupted for a career-best 31 points on 7-of-15 from 3-point range to go along with four assists compared to zero turnovers in 48 minutes against Navy ... His 15 3-pointers attempted were a Kaplan Arena record ... Fouled out of his first career game at Ohio and had a team-best three steals ... Currently has the second-best assists-to-turnover ratio in W&M history at 1.91 (237/124) and the fourth-most minutes per game (32.9) in W&M history ... Ranks fifth in W&M history in both career 3-pointers made (147) and career 3-pointers attempted (442) as well as 12th in career 3-point percentage (33.3 percent) ... Ranks third in career 3-pointers made per game (2.01) ... Holds the fourth-best career assist per game total (3.25) and is 16th in total career assists with 237 ... Holds the 10th-best steals per game mark (1.34) and the 16th highest steals total (98) in school history ... Ranks sixth in W&M career free throw percentage (.807) ... Named CAA Men's Basketball Scholar Athlete of the Year as a sophomore in 2008 and garnered CAA All-Academic First-Team honors and CAA All-Championship accolades as well.

			(CUI	NEIDER'S 2	nno.nn	CAME.DV	CAME CT	ATICTICS								000000	8 vs. Norfolk State (11/19/08)
Date Opp	Min	FG-A	Pct	3FG-A	Pct	FT-A	Pct	O-D	Tot	PF	Α	то	в	s	Pts	Career	12 at Old Dominion (1/5/08)
N14 at Penn State	31	3-12	.250	2-10	.200	1-2	.500	0-0	0	2	1	1	0	ō	9		, , , , , , , , , , , , , , , , , , ,
N16 at Ohio	18	1-4	.250	1-2	.500	2-2	1.000	1-1	2	5	0	2	0	3	5	REBOUND	s
 N19 Norfolk State 	34	5-12	.417	3-7	.429	7-8	.875	0-1	1	4	6	3	1	2	20	Season	5, three times, most recently
 N22 Navy 	48	9-23	.391	7-15	.467	6-6	1.000	0-3	3	4	4	0	0	3	31	00000	vs. Harvard (12/31/08)
N25 Radford	38	3-12	.250	2-8	.250	8-8	1.000	0-0	õ	0	6	0	0	4	16	Career	9 at Kansas State (11/11/06)
N28 vs. S. Carolina St.	35	6-11	.545	5-8 7-23	.625	5-7	.714	0-5	5 5	3 4	4	1	0	1	22 23	Career	9 at Ransas State (11/11/00)
N29 at Liberty	45) 26	7-23 0-7	.304 .000	7-23 0-6	.304 .000	2-2 2-2	1.000 1.000	1-4 0-0	5	4	2	3	0 0	0	23	A	
 D2 at Loyola (Chicago) D6 VCU) 20 34	4-14	.000	2-8	.000	2-2 0-0	.000	2-2	4	0	4	2	0	0	10	Assists	7 - 1 - 1 - 1 - (44 (00 (00)
D20 Haverford	29	4-11	.364	3-9	.333	0-0	.000	0-4	4	ŏ	5	1	õ	2	11	Season	7 at Liberty (11/29/08)
• D31 Harvard	39	6-13	.462	2-5	.400	2-2	1.000	1-4	5	2	3	1	õ	ō	16	Career	7, four times, most recently
 J3 at Northeastern 	29	1-8	.125	0-3	.000	0-0	.000	1-1	2	2	2	2	Ó	2	2		at Liberty (11/29/08)
J5 Old Dominion	32	5-11	.455	5-9	.556	2-3	.667	0-3	3	2	0	2	0	0	17		
J7 at UNCW	29	5-10	.500	2-4	.500	5-5	1.000	0-4	4	3	0	1	0	0	17	STEALS	
J10 James Madison																Season	4 vs. Radford (11/25/08)
J14 George Mason																Career	6 vs. Drexel (2/20/08)
J17 at Delaware J21 at Hofstra																	
J24 at Drexel																BLOCKED	Shots
J28 Towson																Season	1 vs. Norfolk State (11/19/08)
J31 Georgia State																Career	1 vs. Norfolk State (11/19/08)
F4 Northeastern																	1 vs. Loyola (Chicago) (2/23/08)
F7 at VCU																	1 VS. LUYUIA (Chicagu) (2/25/00)
F11 UNCW																	
F14 at James Madison																MINUTES	40 × NI × (44/00/00)
F18 at Towson																Season	48 vs. Navy (11/22/08)
F21 ESPN BracketBust	ers															Career	48 vs. Navy (11/22/08)
F25 at Old Dominion F28 Drexel																	
FZO DIEXEI																	

SCHNEIDER'S CAREER STATISTICS

Season	G-GS	Min-Avg	FG-A	Pct	3FG-A	Pct	FT-A	Pct	OR-DR	Reb-Avg	PF-FO	Α	то	Blk	St	Pts-Avg
2006-07	26-24	786-30.2	60-186	.323	42-141	.298	49-73	.671	22-69	91-3.5	64-0	69	48	0	24	211-8.1
2007-08	33-32	1140-34.5	95-280	.339	64-184	.348	106-124	.855	37-111	148-4.5	77-0	124	56	1	56	360-10.9
2008-09	14-14	468-33.4	59-171	.345	41-117	.350	42-47	.894	6-32	38-2.7	35-1	44	20	1	18	201-14.4
Career	73-70	2403-32.9	214-637	.336	147-442	.333	197-244	.807	65-212	277-3.8	176-1	237	124	2	98	772-10.6
Career	13-10	2403-32.3	214-037	.550	17/-774	.555	137-244	.007	03-212	211-5.0	170-1	231	144	-	- 30	

SCHNEIDER'S CAA STATISTICS

Season	G-GS	Min-Avg	FG-A	Pct	3FG-A	Pct	FT-A	Pct	OR-DR	Reb-Avg	PF-FO	Α	то	Blk	St	Pts-Avg
2006-07	17-15	521-30.6	41-126	.325	27-96	.281	30-45	.667	17-46	63-3.7	41-0	42	27	0	12	139-8.2
2007-08	18-18	627-34.8	51-143	.357	30-94	.319	57-68	.838	18-63	81-4.5	42-0	60	26	0	34	189-10.5
2008-09	4-4	124-31.0	15-43	.349	9-24	.375	7-8	.875	3-10	13-3.3	7-0	6	7	0	2	46-11.5
Career	39-37	1272-32.6	107-312	.343	66-214	.308	94-121	.777	38-119	159-4.1	90-0	108	60	0	48	374-9.6

'08-09 TRIBE BASKETBALL



SINGLE-GAME HIGHS

POINTS	
Season 14 vs. Radford (11/25/08)	
Career 16 vs. Montreat (12/22/07)	
FIELD GOALS	
Season 5 vs. Harvard (12/31/08)	
Career 7 vs. Montreat (12/22/07)	
FIELD GOAL ATTEMPTS	
Season 7 vs. Harvard (12/31/08)	
7 at Penn State (11/14/08)	
Career 11 vs. Montreat (12/22/07)	
11 at Wagner (11/20/07)	
3-POINT FIELD GOALS	
Season 2, three times, most recently	
at Liberty (11/29/08)	
Career 2, five times, most recently	
at Liberty (11/29/08)	
3-POINT FIELD GOAL ATTEMPTS	
Season 6 at Penn State (11/14/08)	
Career 6 at Penn State (11/14/08)	
Free Throws	
Season 8 vs. Radford (11/25/08)	
Career 8 vs. Radford (11/25/08)	
FREE THROW ATTEMPTS	
Season 9 vs. Radford (11/25/08)	
Career 9 vs. Radford (11/25/08)	
_	
REBOUNDS Season 7, four times, most recently	
Season 7, four times, most recently vs. Harvard (12/31/08)	
Career 9 at Hampton (12/29/07)	
9 vs. Houston Baptist (11/25/07)	
Assists	
Season 6 vs. Norfolk State (11/19/08)	
Career 6 vs. Norfolk State (11/19/08)	
· · · · · · · · · · · · · · · · · · ·	
STEALS	
Season 1, four times, most recently vs. Haverford (12/20/08)	
Career 2 vs. VMI (12/20/07)	
BLOCKED SHOTS	
Season 2 at Ohio (11/16/08) Career 2, five times, most recently	
at Ohio (11/16/08)	
MINUTES	

SR. - F - 6-9 - 230 - STAFFORD, VA./NORTH STAFFORD



NOTES

Started 11 of his 12 games played this season, averaging 5.3 points and a team-best 4.9 rebounds ... Missed the Tribe's games against Old Dominion and UNCW due to injury ... Made each of his last nine free throws attempted ... A force on the boards recently, leading the Tribe in rebounding in three straight games against Radford, South Carolina State and Liberty with seven rebounds in each contest ... Has pulled down five or more rebounds in eight games this season, including a season-best seven boards on four occasions ... Was 5-of-7 from the floor, including a pair of dunks in finishing with 11 points and seven rebounds against Harvard ... Turned in a nice all-around game with eight points and five rebounds against VCU ... Knocked down two 3-pointers for the second time in three games against Liberty and finished with eight points and four assists before fouling out ... Turned in his best game of the season in the win over Radford, finishing with 14 points and a game-high seven rebounds ... Was 2-of-3 from 3-point range, tying a career-best for treys made in a game, while establishing career marks connecting on 8-of-9 from the charity stripe ... Totaled five rebounds and knocked down his first two free throws of the season against Navy ... Led W&M in assists (6) and rebounds (6) in the season-opening win over Norfolk State ... His assist total was a careerhigh compared to just two turnovers ... Equaled his career high with two 3-point field goals against Penn State ... Finished with three assists and a steal against the Nittany Lions as well ... Finished with four points, all in the second half, at Ohio ... Tied a career-high with two blocked shots vs. the Bobcats ... Had an impressive follow-up dunk over a pair of Ohio defenders off a missed jumper in the second half.

			DAI	RNELL'S 20	08-09 G/	AME-BY-G	GAME ST	ATISTICS							
Date Opp	Min	FG-A	Pct	3FG-A	Pct	FT-A	Pct	O-D	Tot	PF	Α	то	в	S	Pts
N14 at Penn State	29	2-7	.222	2-6	.333	0-0	.000	1-1	2	3	3	1	0	1	6
 N16 at Ohio 	20	2-3	.667	0-1	.000	0-0	.000	2-1	3	0	0	4	2	0	4
 N19 Norfolk State 	31	1-3	.333	0-2	.000	0-0	.000	1-5	6	3	6	2	0	0	2
N22 Navy	39	1-3	.333	0-1	.000	2-2	1.000	2-3	5	3	1	3	0	0	4
N25 Radford	31	2-5	.400	2-3	.667	8-9	.889	3-4	7	3	3	1	0	1	14
 N28 vs. S. Carolina St. 	24	1-4	.250	1-4	.250	0-0	.000	3-4	7	1	2	1	0	0	3
 N29 at Liberty 	37	2-4	.500	2-4	.500	2-2	1.000	3-4	7	5	4	0	1	1	8
 D2 at Loyola (Chicago) 		0-2	.000	0-2	.000	0-0	.000	1-1	2	1	0	0	0	0	0
D6 VCU	24	3-4	.750	0-1	.000	2-2	1.000	1-4	5	1	2	0	0	0	8
 D20 Haverford 	21	2-5	.400	0-2	.000	0-0	.000	1-4	5	3	4	3	1	1	4
 D31 Harvard 	24	5-7	.714	0-0	.000	1-1	1.000	2-5	7	2	2	3	0	0	11
 J3 at Northeastern 	23	0-3	.000	0-1	.000	0-0	.000	1-2	3	3	0	1	0	0	0
J5 Old Dominion						DNP									
J7 at UNCW						DNP									
J10 James Madison															
J14 George Mason															
J17 at Delaware															
J21 at Hofstra															
J24 at Drexel															
J28 Towson															
J31 Georgia State															
F4 Northeastern															
F7 at VCU															
F11 UNCW															
F14 at James Madison															
F18 at Towson															
F21 ESPN BracketBust	ers														
F25 at Old Dominion															
F28 Drexel															
<u></u>															
ICS	_												_		
FG-A Pct 3FG-A	Pr	+ FT	-Δ	Pct (JB-DB	Roh-A	va	PF-FO	Δ	то	Rik	St	P	Pte_∆\	/ n

DARNELL'S CAREER STATIS Season G-GS Min-Avg FG-A Pct 3FG-A FT-A OR-DR Reb-Avg Pts-Avg Pct Pct PF-FO тс Blk St 2005-06 21-1 237-11.3 23-60 .383 4-18 222 5-8 .625 14-32 46-2.2 5-0 13 13 3 55-2.6 3 28-2 20-52 2006-07 292-10.4 .385 .286 8-18 12-37 49-1.8 31-0 18 20 5 52-1.9 4-14 .444 4 2007-08 33-13 742-22.5 55-138 .399 10-45 222 25-34 .735 36-86 122-3.7 55-1 45 50 12 9 145-4.4 2008-09 12-11 316-26.3 21-50 .420 7-27 .259 15-16 .938 21-38 59-4.9 28-1 27 19 64-5.3 4 4 Career 94-27 1587-16.9 119-300 .397 25-104 .240 53-76 .697 83-193 276-2.9 119-2 103 103 24 19 316-3.4

DARNELL'S CAA STATISTICS

39 vs. Navy (11/22/08) 39 vs. Navy (11/22/08)

Season

Career

Season	G-GS	Min-Avg	FG-A	Pct	3FG-A	Pct	FT-A	Pct	OR-DR	Reb-Avg	PF-FO	Α	то	Blk	St	Pts-Avg
2005-06	15-1	174-11.6	16-47	.340	2-13	.154	5-8	.625	12-23	35-2.3	3-0	9	10	3	3	39-2.6
2006-07	16-0	167-10.4	11-30	.367	2-10	.200	7-13	.538	7-21	28-1.8	19-0	8	6	2	2	31-1.9
2007-08	18-4	396-22.0	18-63	.286	4-24	.167	15-22	.682	13-46	59-3.3	32-0	24	30	5	6	55-3.1
2008-09	2-1	47-23.5	3-7	.429	0-2	.000	2-2	1.000	2-6	8-4.0	4-0	2	1	0	0	8-4.0
Career	51-6	784-15.4	48-147	.327	8-49	.163	29-45	.644	34-96	130-2.5	58-0	43	47	10	11	133-2.6

vs. James Madison, 1/10/09

20

'08-09 TRIBE BASKETBALL

PLAYER PROFILE: ALEX SMITH ALEXSMITH SINGLE-GAME HIGHS JR. - F - 6-5 - 250 - GREENVILLE, S.C./OAK HILL (VA.) POINTS Season 16 vs. Haverford (12/20/08) 16 vs. Haverford (12/20/08) Career NOTES 16 at Delaware (1/13/07) After missing the first nine games of the season, has made a significant impact on the Tribe rotation ... Started each FIELD GOALS of the College's last two games against ODU and UNCW ... Was a perfect 4-of-4 from the floor, including a 3-pointer Season 6 vs. Haverford (12/20/08) in the win over UNCW, finishing with nine points in 13 minutes of action ... In just 12 minutes of action finished with 6 vs. Haverford (12/20/08) Career 10 points and seven rebounds in the win over Harvard ... Connected on a career-best 6-of-7 from the free throw line against the Crimson ... Scored a game-high and career-high tying 16 points in just 16 minutes of action against the FIELD GOAL ATTEMPTS Fords ... Shot a perfect 6-of-6 from the field, including a 3-pointer ... Spent the Summer of 2007 with the Panama-Season 6 vs. Haverford (12/20/08) nian National Team, playing at the Pan American Games as well as the FIBA Americas Championship. Career 10 at Richmond (11/28/07) **3-POINT FIELD GOALS** Season 1 at UNCW (1/7/09) 1 vs. Haverford (12/20/08) Career 1 five times most recently at UNCW (1/7/09) 3-POINT FIELD GOAL ATTEMPTS Season 1, three times, most recently at UNCW (1/7/09) 4 at Georgetown (11/10/07) Career FREE THROWS 6 vs. Harvard (12/31/08) Season 6 vs. Harvard (12/31/08) Career 6 at Delaware (1/13/07) FREE THROW ATTEMPTS 7 vs. Harvard (12/31/08) Season SMITH'S 2008-09 GAME-BY-GAME STATISTICS Career 7 vs. Harvard (12/31/08) PF s Date Opp N14 at Penn State Pct то в Pts Min FG-A 3FG-A Pct FT-A Pct O-D Tot Α DNP REBOUNDS N16 at Ohio Norfolk State Season 7 vs. Harvard (12/31/08) DNF N19 DNP N22 Navy Career 9 at Delaware (1/13/07) N25 Radford DNP N28 vs. S. Carolina St. DNP Assists at Liberty DNP N29 Season 1 at UNCW (1/7/09) at Loyola (Chicago) D2 DNP D6 VCU 1 at Northeastern (1/3/09) DNP D20 Haverford 1.000 1-1 1.000 3-5 2 0 0 2 vs. Old Dominion (2/24/07) 6-6 .600 0 0 16 Career 10 2 6 5-2 1-1 2-5 1-2 .400 .500 6-7 2 1 0 0 D31 Harvard 12 11 0-0 000 857 7 2 2 2 0 1 1 1 J3 at Northeastern 0-0 .000 0-2 .000 STEALS • J5 Old Dominion 16 1-4 250 0-1 .000 4-6 .667 1-1 1 0 0 0 0 2 vs. Haverford (12/20/08) Season .17 at UNCW 13 4-4 1 000 1-1 1 000 0-0 000 1_1 0 0 9 James Madison Career 2, three times, most recently J10 J14 George Mason vs. Haverford (12/20/08) .117 at Delaware J21 at Hofstra BLOCKED SHOTS J24 at Drexel Season .128 Towson Career 3. two times, most recently J31 Georgia State Northeastern at VCU vs. Drexel (2/14/07) F4 F7 UNCW F11 MINUTES F14 at James Madison Season 16 vs. Old Dominion (1/5/09) F18 at Towson 16 vs. Haverford (12/20/08) ESPN BracketBusters F21 Career 24 at Delaware (1/13/07) F25 at Old Dominion F28 Drexel SMITH'S CAREER STATISTICS St Pts-Avg G-GS Min-Avg FG-A Pct 3FG-A Pct FT-A Pct OR-DR Reb-Avg PF-FO то Blk Season Α 23-35 2005-06 27 - 3252-9.3 23-51 451 0-1 000 657 16-40 56-21 25-1 4 21 6 5 69-26 2006-07 30-4 442-14.7 61-116 .526 2-9 222 41-59 .695 48-59 107-3.6 65-1 12 36 8 7 165-5.5 2007-08 4-1 48-12.0 7-22 .318 1-4 .250 3-7 429 7-4 11-2.8 5-0 2 1 18-4.5 .667 13-20 6-0 2008-09 5-2 68-13.6 14-21 2 - 3.667 .650 9-8 17-3.4 2 3 0 2 43-8.6 66-10 80-121 19 16 810-12.3 105-210 .500 5-17 .294 .661 80-111 191-2.9 101-2 61 15 295-4.5 Career SMITH'S CAA STATISTICS G-GS Pct 3FG-A Pct FT-A Pct OR-DR Reb-Avg PF-FO то Blk St Pts-Avg Season Min-Ava FG-A Α 2005-06 17-1 160-9.4 14-29 .483 0-1 .000 13-20 .650 10-27 37-2.2 17-1 2 11 2 3 41-2.4 2006-07 18-2 260-14.4 33-63 .524 2-7 286 29-37 784 35-34 69-3.8 35-0 9 22 97-5.4 3 3 2007-08 1-1 10-10.0 0-3 .000 0-0 .000 1-2 .500 1-1 2-2.0 0-0 1 0 0 0 1-1.0

4-8

47-67

.500

.300

500

.701

21

3-3

49-65

6-2.0

114-2.9

'08-09 TRIBE BASKETBALL

6-10

53-105

.600

.505

1-2

3-10

40-13.3

470-12.1

2008-09

Career

3-2

39-6

vs. James Madison, 1/10/09

6

5

17-5.4

156-4.0

3-0

55-1

2

14

2 0 0

35



SINGLE-GAME HIGHS POINTS Season 8 vs. Norfolk State (11/19/08) Career 8 vs. Norfolk State (11/19/08) FIELD GOALS Season 3, three times, most recently vs. Haverford (12/20/08) Career 3, three times, most recently vs. Haverford (12/20/08) FIELD GOAL ATTEMPTS 7 vs. Navy (11/22/08) Season 7 vs. Navy (11/22/08) Career 3-POINT FIELD GOALS Season 2 vs. Norfolk State (11/19/08) Career 2 vs. Norfolk State (11/19/08) 3-POINT FIELD GOAL ATTEMPTS 4 vs. Navy (11/22/08) 4 vs. Norfolk State (11/19/08) Season 4 vs. Navy (11/22/08) Career 4 vs. Norfolk State (11/19/08) FREE THROWS Season Career FREE THROW ATTEMPTS Season 1 at Ohio (11/16/08) Career 1 at Ohio (11/16/08) REBOUNDS Season 3 3 Career Assists Season Career STEALS Season Career BLOCKED SI Season

MAITIMCFADDEN SO. - G - 6-2 - 185 - MEDFORD, N.J./SHAWNEE



NOTES

Returned to the Tribe after sitting out the last two seasons ... A key reserve for the College at the guard position ... Scored six or more points off the bench in four games this season, including back-to-back seven points efforts against Haverford and Harvard ... Led the Tribe in assists for the third time this season with three at UNCW ... Connected on 3-of-4 from the field, including a 3-pointer in wins over Harvard and Haverford ... Dished out a team-best four assists compared to one turnover in 21 minutes off the bench against South Carolina State ... Topped the Tribe with five assists against Navy ... Had an assist-to-turnover ratio of 5-to-1 in 33 minutes against the Midshipmen to go along with a steal and a blocked shot ... Two of his assists against the Midshipmen came on each of the College's last second game-tying 3-pointers at the end of regulation and in the second OT period ... One of three Tribe players with eight points against Norfolk State ... Drilled a pair of 3-pointers against the Spartans and added three rebounds and his first career blocked shot ... Was the first player off the W&M bench at Penn State and has averaged 13.5 minutes per game off the bench ... Scored six first-half points, including W&M's first four of the game to get the Green and Gold started against Ohio ... Tallied his first collegiate steals in W&M's game at Penn State.

					McF	ADDEN'S 2	008-09 G	AME-BY-G	AME ST	ATISTICS								
3 vs. Norfolk State (11/19/08) 3 vs. Norfolk State (11/19/08)	Date N14 N16 N19	Opp at Penn State at Ohio Norfolk State	Min 10 17 16	FG-A 0-0 3-6 3-5	Pct .000 .500 .600	3FG-A 0-0 0-1 2-4	Pct .000 .000 .500	FT-A 0-0 0-1 0-0	Pct .000 .000 .000	O-D 0-0 0-0 0-3	Tot 0 0 3	PF 1 0 1	A 0 0	TO 1 1 4	B 0 1	S 1 0 0	Pts 0 6 8	
5 vs. Navy (11/22/08) 5 vs. Navy (11/22/08)	N22 N25 N28 N29 D2	Navy Radford vs. S. Carolina St. at Liberty at Loyola (Chicago)	33 18 21 16 12	2-7 0-3 1-6 0-2 1-3	.286 .000 .167 .000 .333	1-4 0-1 0-3 0-2 0-1	.250 .000 .000 .000 .000	0-0 1-2 0-0 0-0 0-0	.000 .500 .000 .000 .000	0-2 0-2 1-1 1-1 0-1	2 2 2 2 1	1 0 1 2 0	5 0 4 2 2	1 1 1 4 1	1 0 0 0	1 0 1 0 1	5 1 2 0 2	
1, seven times, most recently at UNCW (1/7/09) 1, seven times, most recently at UNCW (1/7/09)	D6 D20 D31 J3 J5 J7	VCU Haverford Harvard at Northeastern Old Dominion at UNCW	5 17 19 5 12 11	0-1 3-4 3-4 0-0 1-3 1-1	.000 .750 .750 .000 .333 1.000	0-0 1-2 1-1 0-0 0-1 0-0	.000 .500 1.000 .000 .000 .000	0-0 0-0 0-0 0-0 0-0 0-0	.000 .000 .000 .000 .000 .000	0-0 1-1 0-1 0-0 1-0 0-2	0 2 1 0 1 2	0 1 1 0 0	0 1 0 1 3	2 2 3 0 1	0 0 0 0 0	0 1 0 1 1	0 7 0 2 2	
SHorts 1 vs. Navy (11/22/08) 1 vs. Norfolk State (11/19/08) 1 vs. Navy (11/22/08) 1 vs. Norfolk State (11/19/08)	J10 J14 J17 J21 J24 J28 J31	James Madison George Mason at Delaware at Hofstra at Drexel Towson Georgia State																
33 vs. Navy (11/22/08) 33 vs. Navy (11/22/08)	F4 F7 F11 F14 F18 F21 F25 F28	Northeastern at VCU UNCW at James Madison at Towson ESPN BracketBuste at Old Dominion Drexel	ers															
ADDEN'S CAREER STAT		S Pct 3EG-A	Pc	+ F	Γ-Δ	Pct (NR-NR	Roh-A	/a		۵	то	BIL	< St		Pte-Av	/ 0	

Season	G-GS	Min-Avg	FG-A	Pct	3FG-A	Pct	FT-A	Pct	OR-DR	Reb-Avg	PF-FO	Α	то	Blk	St	Pts-Avg
2008-09	14-0	212-15.1	18-45	.400	5-20	.250	0-1	.000	4-14	18-1.3	8-0	18	22	2	7	42-3.0
Career	14-0	212-15.1	18-45	.400	5-20	.250	0-1	.000	4-14	18-1.3	8-0	18	22	2	7	42-3.0
MCFAD	DEN'S C	CAA STATIS	TICS													
-				Pct	3EG-A	Pct	FT-A	Pct		Reh-Ava	PE-EO	۵	то	Bik	St	Pts-Ava
MCFAD <u>Season</u> 2008-09	DEN'S C <u>G-GS</u> 4-0	CAA STATIS Min-Avg 33-8.3	TICS FG-A 2-5	Pct .400	3FG-A 0-1	Pct	FT-A 0-0	Pct .000	OR-DR 1-2	Reb-Avg 3-0.8	PF-FO 0-0	A	TO	Blk	St 2	Pts-Avg 4-1.0

Career

MINUTES Season Career

MCFAI

PLAYER PROFILE: PETER STEIN

PETERSTEIN

SR. - F - 6-9 - 240 - HOUSTON TEXAS/WESTBURY CHRISTIAN

SINGLE-GAME HIGHS

16 at Loyola (III.) (12/2/08)

23 vs. Delaware (1/2/08)

6 at Loyola (III.) (12/2/08)

9 at Penn State (11/14/08)

1 vs. Norfolk State (11/19/08)

2, four times, most recently

Career 10, three times, most recently

8 vs. Delaware (1/2/08)

vs. Towson (1/19/08)

1 vs. Navy (11/22/08)

at UNCW (2/13/08)

3 vs. Navy (11/22/08)

5 vs. Hofstra (2/6/08)

POINTS Season

Career

Season Career

Season

Season

Career

Season

Career

FIELD GOALS

FIELD GOAL ATTEMPTS

3-POINT FIELD GOALS

3-POINT FIELD GOAL ATTEMPTS

NOTES

Date Opp • N14 at Penn State

N19 Norfolk State

N28 vs. S. Carolina St.

• D2 at Loyola (Chicago) • D6 VCU

J3 at Northeastern

at UNCW

Old Dominion

James Madison

George Mason

at Delaware

Northeastern

at James Madison at Towson ESPN BracketBusters

at Old Dominion Drexel

at Hofstra

at Drexel

Towson Georgia State

at VCU UNCW

N16 at Ohio

N25 Radford

N29 at Liberty

D20 Haverford

D31 Harvard

• J5

• J7

.110 J14

J17

.121

J24

J28

.131 F4

F7 F11

F14

F18 F21 F25

F28

N22 Navv

Started every game this season at forward ... Leads W&M in charges taken at 15 ... Had an impressive defensive performance at UNCW, finishing with three charges taken and a pair of blocked shots ... Dished out a career-high five assists to go along with eight rebounds, all defensive, against Harvard ... Tallied his third double-digit scoring effort with 10 points on 5-of-7 shooting vs. Haverford ... Pulled down a career-high tying 11 rebounds vs. VCU and narrowly missed a double-double with nine points ... Scored a season-high 16 points on 6-of-8 shooting from the floor to go along with a perfect 4-of-4 effort from the free throw line at Loyola (Chicago) ... Added five rebounds and three assists against the Ramblers ... Battled Radford's large front line and finished with eight points and three assists, while also turning in another solid defensive performance ... Was a career-best 6-of-6 from the free throw line against the Highlanders ... Battled foul trouble against Navy and finished with 11 points and four rebounds ... Played a season-high 32 minutes against Norfolk State ... Turned in a solid all-around game vs. NSU with eight points and six rebounds, while drawing two charges ... Hit his first 3-pointer of the season against the Spartans ... Held returning All-Big Ten player Jamelle Cornley to just 4-of-11 shooting from the floor at Penn State ... Finished with eight points, five rebounds and three assists against the Nittany Lions.

	FREE THROWS Season 6 vs. Radford (11/25/08) Career 8 vs. James Madison (1/28/06) FREE THROW ATTEMPTS Season 6 vs. Radford (11/25/08) Career 11 vs. James Madison (1/28/06)	
STEIN'S 2008-09 GAME-BY-GAME STATISTICS	REBOUNDS	
t3FG-APetFT-APetO-DTotPFATOBSPts3 $0-2$ 000 $2-2$ 1000 $1-4$ 5 3340280 $0-1$ 000 $2-2$ 1000 $0-3$ 33111120 $1-1$ 1000 $1-2$ 500 $2-4$ 62110080 $1-3$ 333 $2-4$ 500 $0-4$ 451301113 $0-1$ 000 $6-6$ 1000 $1-1$ 24320180 $0-1$ 000 $6-6$ 1000 $1-1$ 243051000 $0-1$ 000 $0-0$ 000 $3-3$ 34020020 $0-0$ 000 $0-3$ 3 4 0200169 $0-0$ 000 $4-4$ 1000 $3-2$ 52311019 $0-0$ 000 $0-2$ 20 2 1 13 10040 $0-0$ 000 $0-2$ 20 2 1 13 10100 $0-0$ 000 $0-2$ 20 2 1 13 11 2 0 2 0 4	Season 11 vs. VCU (12/6/08) Career 11 vs. VCU (12/6/08) 11 at Northeastern (2/9/08) Assists Season 5 vs. Harvard (12/31/08) Career 5 vs. Harvard (12/31/08) Career 5 vs. Harvard (12/20/08) Career 5 vs. Haverford (12/20/08) Career 5 vs. UNC Wilmington (2/2/08) BLOCKED SHOTS Season Season 2 at UNCW (1/7/09) Career 2, seven times, most recently at UNCW (1/7/09) MINUTES Season 32 vs. Norfolk State (11/19/08) Career 36 at Drexel (1/23/08)	

STEIN'S CAREER STATISTICS

Min

31 17

32 28

20

20 26

24

28 21

24

29

26

FG-A

3-9

0-3 .000

3-6

4-8

1-3 .333

1-2 .500

0-0 .000

6-8 .750

3-7

5-7

2-2 1.000

2-4

1-6

2-5

Pct

.333

.500

.429

.500

.167

.400

Season	G-GS	Min-Avg	FG-A	Pct	3FG-A	Pct	FT-A	Pct	OR-DR	Reb-Avg	PF-FO	Α	то	Blk	St	Pts-Avg
2005-06	25-3	371-14.8	41-71	.577	0-6	.000	19-32	.594	19-30	49-2.0	44-1	18	33	4	9	101-4.0
2006-07	30-26	634-21.1	68-119	.571	9-26	.346	26-45	.578	29-68	97-3.2	83-2	35	49	15	11	171-5.7
2007-08	33-31	813-24.6	106-200	.530	11-32	.344	38-58	.655	63-94	157-4.8	113-7	50	69	12	23	261-7.9
2008-09	14-14	354-25.3	33-70	.471	2-11	.182	22-31	.710	19-44	63-4.5	41-1	24	30	6	9	90-6.4
Career	102-74	2172-21.3	246-456	.539	22-75	.293	105-166	.633	130-236	366-3.6	281-11	126	181	37	51	623-6.1

STEIN'S CAA STATISTICS

Season	G-GS	Min-Avg	FG-A	Pct	3FG-A	Pct	FT-A	Pct	OR-DR	Reb-Avg	PF-FO	Α	то	Blk	St	Pts-Avg
2005-06	17-1	270-15.9	28-51	.549	0-5	.000	18-30	.600	16-19	35-2.1	31-1	13	24	4	6	74-4.4
2006-07	18-17	404-22.4	47-86	.547	8-21	.381	12-19	.632	14-42	56-3.1	53-2	23	27	10	8	114-6.3
2007-08	18-16	468-26.0	63-117	.538	8-24	.333	23-31	.742	29-57	86-4.8	66-3	30	48	8	15	157-8.7
2008-09	4-4	111-27.8	8-22	.364	0-1	.000	5-11	.455	9-12	21-5.3	12-0	5	8	3	1	21-5.3
Career	57-38	1253-22.0	146-276	.529	16-51	.314	58-91	.637	68-130	198-3.5	162-6	71	107	24	29	366-6.4

'08-09 TRIBE BASKETBALL

23



QUINNMcDOWELL



FR. - G/F - 6-5 - 195 - MASON, OHIO/ARCHBISHOP MOELLER

NOTES

Named CAA Rookie of the Week on Jan. 5 ... Led the Tribe bench in scoring and rebounding on nine occasions ... Tallied six double-digit scoring performances off the bench ... Over the last five games, averaging 10.6 points and 5.6 rebounds per game, while shooting 66.7 percent from the floor and 86.7 percent from the free throw line ... Has connected on 13 straight free throws ... Poured in 12 points on 6-of-7 shooting from the floor at UNCW ... Tallied his first career double-double with 13 points and 10 rebounds, both career highs, in the College win over Harvard ... Became the first W&M freshman since Corey Cofield, who won CAA Rookie of the Year, in 2004 to register a double-double ... Led the Tribe with eight rebounds against Haverford to go along with a career-best three steals, while adding nine points, including a 5-of-7 effort from the free throw line ... Earned his first collegiate start vs. VCU

... Turned in a hard-nosed effort against Liberty with 11 points and a career-high seven rebounds to go along with four assists ... Pulled W&M even in the first OT period with a minute remaining on a 3-pointer from the right side vs. the Flames ... Connected on an important 3-pointer from the top of the key to snap a Radford run and start a 9-0 Tribe run that put the game out of reach in the second half against RU ... Scored 13 points on 6-of-9 shooting and added five rebounds in a career-best 30 minutes against Navy ... Knocked down a 3-pointer from the right side with 2.2 seconds remaining to send the Navy game to a third overtime ... Pulled down four rebounds as a reserve at Ohio to go along with his first career double-digit scoring performance of 11 points ... Canned his first career 3-pointer from the right wing to give W&M its first lead late in the first half against the Bobcats.

EMPTS					McD	OWELL'S 2	008-09	GAME-BY-	GAME ST	ATISTICS							
s. Haverford (12/20/08)	Date	Орр	Min	FG-A	Pct	3FG-A	Pct	FT-A	Pct	O-D	Tot	PF	Α	то	в	S	Pts
s. Haverford (12/20/08)	N14	at Penn State	12	2-2	1.000	0-0	.000	1-1	1.000	1-1	2	0	1	0	0	0	5
、	N16	at Ohio	25	4-6	.667	1-2	.500	2-2	1.000	1-3	4	0	0	1	0	1	11
	N19	Norfolk State	16	0-2	.000	0-2	.000	2-2	1.000	0-2	2 5	1	0	2	0	0	2
vs. Harvard (12/31/08)	N22	Navy	30	6-9	.667	1-2	.500	0-0	.000	1-4	5	3	1	1	0	0	13
vs. Harvard (12/31/08)	N25	Radford	12	1-2	.500	1-1	1.000	0-0	.000	0-1	1	2	1	2	0	0	3
vs. Harvaru (12/51/00)	N28	vs. S. Carolina St.	23	4-6	.667	0-1	.000	1-1	1.000	1-2	3	2	0	1	0	1	9
	N29	at Liberty	36	4-9	.444	1-3	.333	2-3	.667	5-2	7	1	4	0	0	0	11
	D2	at Loyola (Chicago)		3-9	.333	1-4	.250	0-0	.000	2-2	4	1	0	0	0	0	7
4 at Liberty (11/29/08)	• D6	VCU	24	0-3	.000	0-1	.000	1-2	.500	1-2	3	0	2 2	0	0	1	1
4 at Liberty (11/29/08)	D20	Haverford	20	2-4	.500	0-1	.000	5-7	.714	4-4	8	0		0	0	3	9
	D31	Harvard	31	5-9	.556	0-2	.000	3-3	1.000	3-7	10	1	1	3	0	0	13
	J3	at Northeastern	27	4-5	.800	0-0	.000	4-4	1.000	1-3	4	0	1	1	0	2	12
s. Haverford (12/20/08)	J5	Old Dominion	33	3-5	.600	0-0	.000	1-1	1.000	2-1	3	1	0	3	0	0	7
s. Haverford (12/20/08)	J7	at UNCW	32	6-7	.857	0-1	.000	0-0	.000	0-3	3	1	1	2	0	1	12
3. Havenora (12/20/00)	J10	James Madison															
	J14	George Mason															
	J17	at Delaware															
	J21	at Hofstra															
	J24	at Drexel															
	J28	Towson															
	J31	Georgia State															
36 at Liberty (11/29/08)	F4 F7	Northeastern at VCU															
36 at Liberty (11/29/08)	F11	UNCW															
, , ,	F14	at James Madison															
	F14	at Towson															
	F21	ESPN BracketBuste	re														
	F25	at Old Dominion	.13														
	F28	Drexel															
	1 20	DIONOI															
LI'S CADEED STAT		'S															

MCDOWELL'S CAREER STATISTICS

Season	G-GS	Min-Avg	FG-A	Pct	3FG-A	Pct	FT-A	Pct	OR-DR	Reb-Avg	PF-FO	Α	то	Blk	St	Pts-Avg
2008-09	14-1	349-24.9	44-78	.564	5-20	.250	22-26	.846	22-37	59-4.2	13-0	14	16	0	9	115-8.2
Career	14-1	349-24.9	44-78	.564	5-20	.250	22-26	.846	22-37	59-4.2	13-0	14	16	0	9	115-8.2
MCDOV	VELL'S C	CAA STATIS	TICS													
-				Pct	3FG-A	Pct	FT-A	Pct	OR-DR	Reb-Ava	PF-FO	Δ	то	Blk	St	Pts-Ava
MCDOV <u>Season</u> 2008-09	VELL'S C G-GS 4-1	CAA STATIS Min-Avg 116-29.0	TICS FG-A 13-20	Pct .650	3FG-A 0-2	Pct	FT-A 6-7	Pct .857	OR-DR 4-9	Reb-Avg 13-3.3	PF-FO 2-0	A 4	TO	Blk 0	St 4	Pts-Avg 32-8.0

POINTS Season 13 vs. Harvard (12/31/08) 13 vs. Navy (11/22/08)

SINGLE-GAME HIGHS

Career	13 vs. Harvard (12/31/08) 13 vs. Navy (11/22/08)
FIELD GOAL	s
Season	6 at UNCW (1/7/09)
	6 vs. Navy (11/22/08)
Career	6 at UNCW (1/7/09)
	6 vs. Navy (11/22/08)
FIELD GOAL	ATTEMPTS
Season	9, four times, most recently vs. Harvard (12/31/08)
Career	9, four times, most recently
	vs. Harvard (12/31/08)
3-POINT FIE	ID GOALS
Season	1, five times, most recently
0000011	at Loyola (III.) (12/2/08)
Career	1, five times, most recently
	at Loyola (III.) (12/2/08)

3-POINT FIELD GOAL ATTEMPTS 4 at Loyola (III.) (12/2/08) Season

Career	4 at Loyola (III.) (12/2/08)
	, , , , , ,
FREE THROWS	3
Season	5 vs. Haverford (12/20/08)

5 vs. Haverford (12/20/08) Career

Free Throw Season Career	Аттемртя 7 vs. Haverford (12/20/08) 7 vs. Haverford (12/20/08)	Da N N
R EBOUNDS Season Career	10 vs. Harvard (12/31/08) 10 vs. Harvard (12/31/08)	N N N
Assists Season Career	4 at Liberty (11/29/08) 4 at Liberty (11/29/08)	N2 D2 • [D2 D2
STEALS Season Career	3 vs. Haverford (12/20/08) 3 vs. Haverford (12/20/08)	J3 J5 J7 J1
В LOCKED S H Season Career	OTS	J1 J1 J2 J2 J2
MINUTES Season Career	36 at Liberty (11/29/08) 36 at Liberty (11/29/08)	J3 F4 F7 F1 F1 F2
		F2 F2

PLAYER PROFILE: DANNY SUMNER





SINGLE-GAME HIGHS

/			
-	POINTS		
	Season	30 vs. Navy (11/22/08)	
	Career	30 vs. Navy (11/22/08)	
ha fraa	E C		
he free	FIELD GO		
points	Season	11 vs. Navy (11/22/08)	
he feat	Career	11 vs. Navy (11/22/08)	
ago)		AL ATTEMPTS	
sgiving	Season	22 at Liberty (11/29/08)	
along	0603011	22 vs. Navy (11/22/08)	
ounds	Career	22 vs. Navy (11/22/08) 22 at Liberty (11/29/08)	
9 from	Caleel	22 vs. Navy (11/22/08)	
		22 VS. INAVY (11/22/00)	
e since	3-DOINT F	IELD GOALS	
against	Season	4 at Loyola (III.) (12/2/08)	
emain-	0603011	4 vs. Navy (11/22/08)	
nigh 24	Career	4, three times, most recently	
s Tribe	Career	at Loyola (III.) (12/2/08)	
nts and		at Loyola (III.) (12/2/00)	
3-of-6	3-POINT F	IELD GOAL ATTEMPTS	
1 3-01-0	Season	12 at Liberty (11/29/08)	
	Career	12 at Liberty (11/29/08)	
	Curcor		
	FREE THR	ows	
	Season	9 at Northeastern (1/3/09)	
	Career	9 at Northeastern (1/3/09)	
		e al liolaicaetoin (110,000)	
	FREE THR	OW ATTEMPTS	
	Season	11 at Northeastern (1/3/09)	
	Career	12 vs. Georgia State (3/7/08)	
Pts			
15	REBOUNDS	3	
12 24	Season	11 vs. Navy (11/22/08)	
30	Career	11 vs. Navy (11/22/08)	
21			
20	Assists		
23	Season	3 at Loyola (III.) (12/2/08)	
18 18		3 at Liberty (11/29/08)	
14	Career	3, five times, most recently	
3		at Loyola (III.) (12/2/08)	
14	_		
3 7	STEALS		
1	Season	2 vs. Navy (11/22/08)	
	Career	2, five time, most recently	
		vs. Navy (11/22/08)	
	-	-	
	BLOCKED		
	Season	1, five times, most recently	
	0	at Northeastern (1/3/09)	
	Career	2 vs. Drexel (2/20/08)	
	Man		
	MINUTES	52 vo. Nove (11/00/00)	
	Season	52 vs. Navy (11/22/08)	
	Career	52 vs. Navy (11/22/08)	

NOTES

Date Opp

N22 Navv

N25 Radford

D6 VCU
 D20 Haverford

D31 Harvard

• J3

• J5

• J7

J10

J14 J17

J21

J24

J28

.131 F4 F7

F11

F14 F18

F21 F25

F28

N14 at Penn State
 N16 at Ohio

N19 Norfolk State

• N28 vs. S. Carolina St.

N29 at LibertyD2 at Loyola (Chicago)

at Northeastern Old Dominion

James Madison

George Mason

at James Madison

at Old Dominion Drexel

at Delaware

at Hofstra

at Drexel

Towson Georgia State Northeastern

at VCU UNCW

at Towson ESPN BracketBusters

at UNCW

Leads the Tribe in scoring (15.9) ... Ranks sixth in the CAA in scoring ... Tallied a career-best 9-of-11 from th throw line in leading the Tribe in scoring with 14 points and five rebounds at Northeastern ... Scored 20-plus in five straight games from Nov. 19-Nov. 29, becoming the first Tribe player in nearly 40 years to accomplish th ... Knocked down a career-high tying four 3-pointers, scoring 18 points, all in the second half, at Loyola (Chica Dished out three assists against the Ramblers for the second straight game ... Named to the Liberty Thanks Classic All-Tournament team, averaging 21.5 points per game at the event ... Tallied a game-high 21 to go with six rebounds against Radford ... Named CAA Player of the Week after averaging 27 points and eight reb against Norfolk State and Navy ... Was outstanding vs. Navy with 30 points on 11-of-22 shooting and 4-of-3-point range ... Became the first Tribe player with 30 or more points and 10 or more rebounds in a game All-American Jeff Cohen in 1961 ... Tallied W&M's first double-double in three seasons adding 11 rebounds a Navy ... Knocked down the game-tying 3-pointer to send the game to OT from the left side with 5.9 seconds re ing ... Turned in an sensational performance in the season-opening win against Norfolk State with a career-h points on 9-of-13 shooting from the floor and 3-of-5 from 3-point range ... Marked the first 20-point game of his career as he also pulled down five rebounds for the third straight game ... Topped the College with 12 point five rebounds at Ohio ... Scored a W&M best 15 points on 6-of-13 shooting at Penn State ... Knocked down from 3-point range against the Nittany Lions.

SUMNER'S 2008-09 GAME-BY-GAME STATISTICS

FT-A

0-0 1-2

3-4

4-6 5-7

1-5

0-0 2-7 4-6

1-4

0-2

9-11

0-0

0-0

Pct

.000 .500

.750

.667 .714

.200

.286

.667 .250

.000

.818

.000

.000

O-D

2-3 1-4

1-4

1-5

1-4

1-5

2-2

0-1 2-1 1-2

0-5

0-1

0-3

1-10

Tot PF

5 5

5

3 3 5 1

1

3 0

11

2 ŏ

1

4

то в s

3 õ

0

0

0 0 2

1 0

0 1

1 1

0

0 0

Ó

0

0

0

3

3 0 3

0

Pct

.444 .400

.429 .250 .571

.222 .250

.333

.200 .250

.250

SUMNER'S CAREER	STATISTICS

Season	G-GS	Min-Avg	FG-A	Pct	3FG-A	Pct	FT-A	Pct	OR-DR	Reb-Avg	PF-FO	Α	то	Blk	St	Pts-Avg
2006-07	21-1	154-7.3	20-54	.370	3-17	.176	4-17	.235	12-7	19-0.9	4-0	6	14	3	6	47-2.2
2007-08	33-22	832-25.2	132-262	.504	30-78	.385	54-85	.635	47-74	121-3.7	46-0	28	53	15	21	348-10.5
2008-09	14-14	487-34.7	81-190	.426	30-85	.353	30-54	.556	13-50	63-4.5	26-0	16	26	5	11	222-15.9
Career	68-37	1473-21.7	233-493	.473	63-182	.346	88-156	.564	72-131	203-3.0	76-0	50	93	23	38	617-9.1
STIMANE	D'S CAA	STATISTIC	2													
SUMNE		STATISTIC														
Season	G-GS	Min-Avg	FG-A	Pct	3FG-A	Pct	FT-A	Pct	OR-DR	Reb-Avg	PF-FO	A	то	Bik	St	Pts-Avg
-				Pct .474	3FG-A 1-5	Pct .200	FT-A 4-10	Pct .400	OR-DR 4-5	Reb-Avg 9-0.8	PF-FO 3-0	A 4	TO 9	Bik	St 3	Pts-Avg 23-1.9
Season	G-GS	Min-Avg	FG-A						-		-		-	Bik 1 10	St 3 12	
Season 2006-07	G-GS 12-0	Min-Avg 67-5.6	FG-A 9-19	.474	1-5	.200	4-10	.400	4-5	9-0.8	3-0	4	9	1	3	23-1.9

FG-A

6-13 5-13

9-13

11-22 7-14

8-15

6-15

6-18

6-10

1-8

2-8

1-9

3-10

10-22

Mir

34 36

33

52 37

33 44

36

33 30

25

35

31

28

Pct

.462

.385

.692

.500 .500

.533 .455

.400

.333 .600 .125

.250

.300

3FG-A

3-6 1-5 .500 .200

3-5 .600

4-9

2-5 3-7

3-12 4-7 2-9 1-4 1-3 1-5

1-4 1-4



SINGLE-GAME HIGHS

POINTS

Season 13 vs. Old Dominion (1/5/09) 13 vs. Old Dominion (1/5/09) Career FIELD GOALS Season 5 vs. Old Dominion (1/5/09) Career 5 vs. Old Dominion (1/5/09)

FIELD GOAL ATTEMPTS

Season 7 vs. Old Dominion (1/5/09) Career 8 vs. Texas-Pan Am. (12/30/05)

3-POINT FIELD GOALS

Season	1, four times, most recently
	vs. Old Dominion (1/5/09)
Career	2, four times, most recent
	at Mississippi St. (2/14/07)

3-POINT FIELD GOAL ATTEMPTS

-	
Season	3 vs. Haverford (12/20/08)
Career	4 at Mississippi St. (2/14/07) 4 vs. Western Illinois (1/1/06)

FREE THROWS

Season	5 at UNCW (1/7/09)
Career	5 at UNCW (1/7/09)

FREE THROW ATTEMPTS

Season	7 at UNCW (1/7/09)
Career	7 at UNCW (1/7/09)

R евоимоз Season Career	6 at Penn State (11/14/08) 6 at Penn State (11/14/08)	1
Assists Season Career	8 vs. Haverford (12/20/08) 8 vs. Haverford (12/20/08)	1 1 1 1
S TEALS Season Career	3 vs. Haverford (12/20/08) 3, three times, most recently vs. Haverford (12/20/08)	1] •]
В LOCKED S Season Career	нотs 1 at Florida (1/9/07)	•
M INUTES Season Career	32 at Penn State (11/14/08) 32 at Penn State (11/14/08)	
		F

JR. - G - 6-1 - 184 - JERSEY CITY, N.J./ST. ANTHONY NOTES

Missed six games, but returned to the starting lineup at Northeastern... Averaging 8.2 points, 3.2 rebounds and 4.2 assists per game as a starter this season ... Led the Tribe in assists in six of his eight games played this season ... Had a career scoring night against Old Dominion, finishing with 13 points on 5-of-7 shooting from the floor, including a 3-pointer ... Led W&M in assists (4), rebounds (4), and steals (2) against ODU ... Turned in an excellent floor game in the win over Haverford with a career-high tying 10 points to go along with eight assists and three steals (also both career-highs) ... Played 23 minutes in a reserve role at Loyola and finished with three points, three rebounds, three assists and two steals ... Suffered an injury prior to the Tribe's game against Norfolk State and missed five games ... Equaled his career-high with 10 points on 4-of-6 shooting from the floor at Ohio ... Added a pair of driving 3-point plays in the first half against the Bobcats ... In the season-opener at Penn State, led W&M in assists (7) and rebounds (6) ... Both totals against the Nittany Lions were career highs ... Sat out the season due to NCAA transfer rules and will have two years of eligibility remaining ... Played first two years at Arkansas, helping the Razorbacks to the NCAA Tournament in both seasons as well as 20-win campaigns.

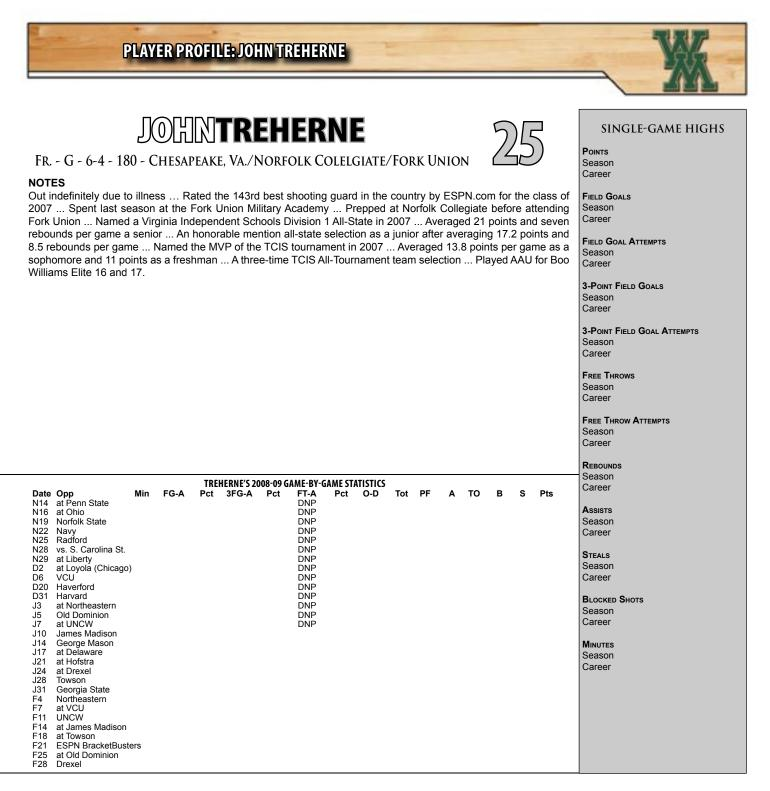
SEAN**McCURDY**

(80	_	_				CURDY'S 2					_				_	_	_
08)		Opp at Penn State	Min 32	FG-A 1-4	Pct .250	3FG-A 0-1	Pct .000	FT-A 0-0	Pct .000	О-D 1-5	Tot	PF 1	A 7 1	TO 5 5	B 0	S 0	Pts
<i>°</i> /		at Ohio	32 28	4-6	.250	0-1	.000	2-3	.000	0-2	6 2	3	1	5	0	1	2 10
	N19	Norfolk State	20	4-0	.007	0-1	.000	DNP	.007	0-2	2	5		5	0		10
2	N22	Navy						DNP									
8)	N25	Radford						DNP									
B)	N28	vs. S. Carolina St.						DNP									
	N29	at Liberty						DNP									
	D2	at Loyola (Chicago)	23	1-2	.500	1-1	1.000	0-0	.000	1-2	3	4	3	1	0	2	3
3)	D6	VCU	17	0-2	.000	0-0	.000	0-0	.000	0-2	3 2 3	4 2 1	3 1 8	2	0	2 1 3	3 0 10
y) Haverford	30	4-6	.667	1-3	.333	1-1	1.000	2-1	3	1	8	3	Ō	3	10
3)	D31	Harvard						DNP									
· /	• J3	at Northeastern	30	2-6	.333	1-2	.500	0-0	.000	0-1	1	4	2	4	0	0	5
	• J5	Old Dominion	29	5-7	.714	1-2	.500	2-2	1.000	0-4	4 3	1	2 4	4	0	2	13
	• J7	at UNCW	28	2-6	.333	0-1	.000	5-7	.714	1-2	3	1	3	1	0	1	9
7)	J10	James Madison															
·)	J14	George Mason															
	J17	at Delaware															
	J21	at Hofstra															
3)	J24	at Drexel															
3)	J28	Towson															
	J31 F4	Georgia State Northeastern															
	F4 F7	at VCU															
	F11	UNCW															
	F14	at James Madison															
	F18	at Towson															
	F21	ESPN BracketBuste	rs														
	F25	at Old Dominion															
	F28	Drexel															

MCCURDY'S CAREEI

Season	G-GS	Min-Avg	FG-A	Pct	3FG-A	Pct	FT-A	Pct	OR-DR	Reb-Avg	PF-FO	Α	то	Blk	St	Pts-Avg
2005-06^	30-0	232-7.7	18-56	.321	11-32	.344	7-10	.700	3-21	24-0.8	22-0	40	18	0	6	54-1.8
2006-07^	31-6	288-9.3	12-41	.293	8-23	.348	22-29	.759	2-29	31-1.0	40-1	40	32	1	12	54-1.7
2007-08					Resl	nirt (Trar	nsfer)									
2008-09	8-6	217-27.1	19-39	.487	4-11	.364	10-13	.769	5-19	24-3.0	17-0	29	25	0	10	52-6.5
Career	69-12	714-10.3	49-136	.360	23-66	.348	39-52	.750	10-69	79-1.1	79-1	109	70	1	28	160-2.3
MCCUR	DY'S CA	A STATIST	ICS													
Season	G-GS	Min-Avg	FG-A	Pct	3FG-A	Pct	FT-A	Pct	OR-DR	Reb-Avg	PF-FO	Α	то	Blk	St	Pts-Avg
2008-09	4-3	104-26.0	9-21	.429	2-5	.400	7-9	.778	1-9	10-2.5	8-0	10	11	0	4	27-6.8
Career	4-3	104-26.0	9-21	.429	2-5	.400	7-9	.778	1-9	10-2.5	8-0	10	11	0	4	27-6.8

^ at Arkansas



TREHERNE'S CAREER STATISTICS

Season	G-GS	Min-Avg	FG-A	Pct	3FG-A	Pct	FT-A	Pct	OR-DR	Reb-Avg	PF-FO	Α	то	Blk	St	Pts-Avg
2008-09	0-0	0-0.0	0-0	.000	0-0	.000	0-0	.000	0-0	0-0.0	0-0	0	0	0	0	0-0.0
Career	0-0	0-0.0	0-0	.000	0-0	.000	0-0	.000	0-0	0-0.0	0-0	0	0	0	0	0-0.0
TRFHFF	NF'S C	4 A STATIST														
		AA STATIST		Det	250 4	Det	ET A	Det		Dah Ava			то	DIL	64	Die Ave
Season	G-GS	Min-Avg	FG-A	Pct	3FG-A	Pct	FT-A	Pct	OR-DR	Reb-Avg	PF-FO	A	то	Bik	St	Pts-Avg
				Pct .000	3FG-A 0-0 0-0	Pct .000	FT-A 0-0	Pct .000	OR-DR 0-0 0-0	Reb-Avg 0-0.0 0-0.0	PF-FO 0-0	A 0	то 0	Blk 0	St 0	Pts-Avg 0-0.0 0-0.0



SINGLE-GAME HIGHS

Points Season -Career 23 vs. Central Arkansas (1/17/08)

FIELD GOALS Season -Caree 6 vs. Central Arkansas (1/17/08)

FIELD GOAL ATTEMPTS Season -Career 11 vs. Northwestern St. (1/19/08)

3-POINT FIELD GOALS Season -Career 6 vs. Central Arkansas (1/17/08)

3-POINT FIELD GOAL ATTEMPTS Season -Career 11 vs. Northwestern St. (1/19/08)

FREE THROWS Season -Career 5 vs. Central Arkansas (1/17/08)

 FREE THROW ATTEMPTS

 Season

 Career
 6 vs. Central Arkansas (1/17/08)

REBOUNDS Season

JOHNMARKLUDWICK



SO. - F - 6-7 - 215 - SAN ANTONIO, TEXAS/REAGAN/UTSA

Must sit out the 2008-09 season due to NCAA transfer rules

AT TEXAS-SAN ANTONIO (2007-08)

Averaged 6.2 points and 2.1 rebounds per game in lone season at UT-San Antonio ... Played in 29 games and started five contests ... Shot a remarkable 41.2 percent (42-of-102) from 3-point range, while connecting on 42 triples ... Led UTSA in 3-point field goal percentage, while ranking second in threes made ... Connected on 45.2 percent (47-of-126) from the floor and 80.6 percent (25-of-31) from the charity stripe ... Averaged 9.1 points per game in Southland Conference contests and shot 42 percentage (34-of-81) from 3-point range ... Finished the year with eight double-digit scoring performances ... Hit for a career-high 23 points on a perfect 6-of-6 from 3-point range in a victory over Central Arkansas (1/17/08) ... Over the last 16 games of the year, he averaged 9.2 points per game ... Had a career-best six rebounds to go along with 17 points at Texas A&M – Corpus Christi (2/2/08).

PREP CAREER

Garnered first-team all-state, all-region, all-city and all-district honors as a senior at Reagan High School in San Antonio's Northeast I.S.D. ... Named District 26-5A co-MVP along with Notre Dame recruit Carleton Scott of Madison ... Averaged 19.0 points and 9.3 rebounds per game for head coach Jimmy Littleton ... Shot 47 percent from behind the 3-point line and 87 percent from the free throw line ... Helped Reagan to a 24-11 overall record, a runner-up finish in the highly-competitive District 26-5A and the area round of the playoffs in 2006-07 ... Ranked as the No. 44 senior prospect in the state by Mike Kundstadt's TexasHoops.com ... Participated in the 42nd Annual Faith 7 Bowl Oklahoma vs. Texas All-Star Game on June 9, 2007, in Norman, Okla., scoring five points and pulling down four rebounds ... Graduated with a 3.5 grade point average.

Career 6 at Texas A&M-	-CC (2/208)					WICK'S 20	00-00 CI	ME-DV-C	A ME CTA	TICTICS							
	Da	te Opp	Min	FG-A	Pct	3FG-A		FT-A	Pct	O-D	Tot	PF	Α	то	в	s	Pts
Assists	N1		IVIIII	FG-A	FUL	JFG-A	FUL	DNP	FUL	0-0	101	FF	~	10	Б	3	FIS
Season	- N1							DNP									
Career 3 vs. UMKC								DNP									
	N2							DNP									
0	N2							DNP									
STEALS	N2		St.					DNP									
Season	- N2							DNP									
Career 2, three time, me	ost recently D2		ao)					DNP									
vs. UT-Arlingto			0-7					DNP									
5	D2							DNP									
BLOCKED SHOTS	D3	1 Harvard						DNP									
Season	J3	at Northeastern						DNP									
	J5	Old Dominion						DNP									
Career 1, six times, mo		at UNCW						DNP									
at Sam Houston Sta																	
	J14																
MINUTES	J1																
Season	_ J2																
Career 36 vs. Northwestern	St (1/19/08) J24																
	J3																
	F4	Northeastern at VCU															
	E1																
	E1		~~														
	F1		UII														
	F1		usters														
	F2																
	F2																
	12	5 DIGKOI															

LUDWIG	CK'S CA	REER STAT	ISTICS													
Season	G-GS	Min-Avg	FG-A	Pct	3FG-A	Pct	FT-A	Pct	OR-DR	Reb-Avg	PF-FO	Α	то	Blk	St	Pts-Avg
2007-08^	29-5	518-17.9	57-126	.452	42-102	.412	25-31	.806	16-46	62-2.1	59-0	13	33	6	10	181-6.2
2008-09						Rec	lshirt (Tra	nsfer)								
Career	29-5	518-17.9	57-126	.452	42-102	.412	25-31	.806	16-46	62-2.1	59-0	13	33	6	10	181-6.2

^ at Texas-San Antonio

PLAYER PROFILE: MARCUS KITTS

SO. - F - 6-9 - 210 - HOLLY SPRINGS. N.C./MIDDLE CREEK



SINGLE-GAME HIGHS

11 vs. SCSU (11/28/08)

11 vs. SCSU (11/28/08)

4 at Liberty (11/29/08)

4 vs. SCSU (11/28/08)

at Liberty (11/29/08)

4, four times, most recently

7 at Loyola (III.) (12/2/08)

9 vs. Montreat (12/22/07)

7 at Liberty (11/29/08)

3 vs. SCSU (11/28/08)

3 vs. SCSU (11/28/08)

5 at Loyola (III.) (12/2/08)

POINTS

Season

Career

Season

Career

Season

Career

Season Career

Season Career FREE THROWS

Season

Career

Season

FIELD GOALS

FIELD GOAL ATTEMPTS

3-POINT FIELD GOALS

FREE THROW ATTEMPTS

3-POINT FIELD GOAL ATTEMPTS

NOTES

Key reserve for the Tribe as the top bigman off the bench ... Led the Tribe bench in rebounding on five occasions ... Scored four points on a pair of dunks to go along with a block and a steal at UNCW ... Registered a career-high three steals at Loyola (Chicago), while also scoring six points and pulling down four rebounds off the bench ... Enjoyed an exceptional two-game showing at the Liberty Thanksgiving Classic ... Scored a career-high 11 points and pulled down four rebounds to go along with three assists against South Carolina State ... Chipped in eight points and gathered six rebounds in a career-high 23 minutes vs. Liberty ... Pulled down four rebounds in each of the first two games of the season at Penn State and Ohio ... Scored a season-best five points, including a fast-break dunk, at Ohio ... Represented the United States playing for Athletes in Action at the 2008 William Jones Cup in Taipei, Taiwan ... Helped AIA to the silver medal at the event, averaging 5.9 points and 3.6 rebounds per game, while shooting 56.8 percent from the floor ... Turned in a trio of double-digit performances during the preliminary rounds, including his best effort of 17 points and eight rebounds against the Korean University Select Team.

KITTS 2008-09 GAME-BY-GAME STATISTICS Career 5 at Loyola (III.) (12/2/08) Date Opp Min FG-A Pct 3FG-A Pct FT-A Pct O-D Tot PF A TO B S Pts S Pts N14 at Penn State 9 1.3 3.33 0.0 0.00 0.2 2.00 2.2 4 0 0 0 0 2 N16 at Ohio 17 2.5 400 0.00 1.2 5.00 4.4 4.2 1 2.0 0.5 5 Season 6 at Liberty (11/28/08) N25 Radford 11 1.1 1.000 0.00 0.2 0.00 2.2 1 3 1 0 4 N28 Radford 11 1.1 0.00 0.2 2.000 2.2 4 3 0 1 4 1 1 1 0 3 6 at Liberty (11/29/08) Career 7 st. Montreat (12/22/07) N28 at Loyola (III.) 12 1.0 0 0 1 1 1 3 3<																			5 vs. SCSU (11/28/08)
Date Opp Min FG-A Pct 3FG-A Pct FT-A Pct O-D Tot PF A TO B S Pts N14 at Penn State 9 1-3 .333 0-0 .000 2-2 .000 2-2 4 0 0 0 0 2 0 0 2 0 0 0 0 0 2 0 0 1 1 0 0 2 0 1 1 0 0 2 2 1 3 0 1 1 0 0 2 2 1 3 0 1 0 0 2 2 1 3 0 1 0 0 2 2 1 3 0 1 0 0 2 2 1 1 0 0 2 2 1 1 1 0 0 2 2 1 3<						(1775' 2008	-09 GAN	F-RY-GAN	ΑΕ STATIS	STICS								Career	5 at Loyola (III.) (12/2/08)
N14 at Penn State 9 1-3 333 0-0 000 0-2 000 0	Date	Opp	Min	FG-A							Tot	PF	Α	то	в	s	Pts		5 vs. SCSU (11/28/08)
N19 Norfolk State 8 1.1 1.000 0-0 0000 1-2 3 0 1 1 0 0 2 N22 Navy 12 2-2 1.000 0-0 0.000 0-2 0.000 2-2 2 1 3 1 0 4 2 N25 Radford 11 1.1 1.000 0-0 0.000 0-2 0.000 0-2 2 1 3 1 0 4 2 2 1 3 1 0 4 4 1 1 0 0 2 2 1 3 1 0 1 4 4 1 1 0 0 2 2 1 0 0 3 6 2 4 0 3 6 0 2 4 0 3 6 0 0 0 0 1 1 0 0 1 2 2 1 1 0 0 0 0 0 0 0 0			9		.333		.000	0-2		2-2	4						2		
N22 Navy 12 2-2 1000 0-0 000 0-2 000 2-0 2 2 1 3 1 0 4 Career 7 vs. Montreat (12/22/07) N25 Radford 11 1-1 1.00 0-0 000 0-3 3 4 0 1 0 0 2 2 1 3 1 0 4 Career 7 vs. Montreat (12/22/07) N28 vs. S. Carolina St. 16 4-5 800 0-0 000 4-2 6 5 2 4 0 1 8 Sists Sasts Sasts Sasts Season 3 vs. SCSU (11/28/08) Career 3 vs.	N16	at Ohio	17	2-5	.400	0-0		1-2	.500		4		1	2	0			REBOUNDS	
N22 Navy 12 2-2 1.00 0-0 0.00 0-2 0.00 2-3 2 1 3 1 0 4 Career 7 vs. Montreat (12/22/07) N28 vs. S. Carolina St. 16 4-5 800 0-0 000 3-5 600 2-2 4 3 3 0 1 0 11 N29 at Liberty 23 4-7 571 0-0 000 0-2 000 4-2 6 5 2 4 0 1 8 Season 3 vs. SCSU (11/28/08) De VCU 12 1-1 1.000 0-0 0.000 1-1 2 0 0 2 1 1 2 2 1 1 2 2 1 1 2 2 1 1 1 0 0 1 2 2 1 1 2 2 2 1 1 1 0 1 3 3 0 1 1 1 0 3 3 1 <td< td=""><td></td><td></td><td></td><td></td><td></td><td></td><td></td><td></td><td></td><td></td><td>3</td><td></td><td>1</td><td>1</td><td>0</td><td></td><td></td><td>Season</td><td>6 at Liberty (11/29/08)</td></td<>											3		1	1	0			Season	6 at Liberty (11/29/08)
N28 vs. Carolina St. 16 11 1-1 1.000 0-0 0.000 0-3 3 4 0 1 0 0 1 1 1 1 1 1 1 1 0 0 0 1 0 0 1 0 0 1 1 0 0 1 1 1 0 0 1 1 1 0 0 1 1 1 0 0 1 1 1 0 0 1 1 1 0 3 6 0 1 1 1 0 3 6 1 1 1 0 3 1 1 1 1 0 1 1 1 1 1 0 1 <th1< th=""> <th1< th=""> 1</th1<></th1<>											2		1	3	1				
N29 at Liberty 23 4-7 5.71 0-0 0.00 0-0 0.00 4-2 6 5 2 4 0 1 8 Assists D2 at Loyola (Chicago) 18 2-7 .286 0-0 .000 2-5 .400 3-1 4 1 1 1 0 3 6 Season 3 vs. SCSU (11/28/08) D20 Haverford 12 1-4 .250 0-0 .000 0-2 .000 1-1 2 1 0 0 0 1 2 J3 th Arotheastern 4 0-0 .000 0-0 .000 0-0 0 <td></td> <td>3</td> <td></td> <td></td> <td>1</td> <td>0</td> <td></td> <td></td> <td>Ourcer</td> <td>7 V3. Montreat (12/22/07)</td>											3			1	0			Ourcer	7 V3. Montreat (12/22/07)
D2 at Loyola (Chicago) 18 2-7 286 0-0 0.000 2-5 400 3-1 4 1 1 1 0 3 6 D6 VCU 12 1-1 1.000 0-0 0.000 1-1 2 0 0 2 1 1 2 2 1 1 2 2 1 1 2 2 1 1 2 2 1 1 2 2 1 1 2 2 1 1 2 2 1 1 2 2 1 1 2 2 1 1 2 2 1 1 2 2 1 1 2 2 1 1 2 2 1<											4			0	1	0		A	
D6 VCU 12 1-1 1.000 0-0 .000 1-1 2 0 0 2 1 1 2 0 0 2 1 1 2 0 0 2 1 1 2 0 0 2 1 1 2 0 0 2 1 1 2 0 0 1 2 1 1 2 0 0 0 1 2 1 1 2 0 0 0 1 2 1 1 2 0											6	5	2	4		1			
D20 Haverford 12 1.4 2.50 0.0 0.2 1.1 2 1 0 0 1 2 1 0 0 1 2 1 0 0 1 2 1 0 0 1 2 1 0 0 1 2 1 0 0 1 2 1 0 0 1 2 1 0 0 1 2 1 0 0 1 2 1 0 0 1 2 1 0 <td></td> <td>4</td> <td>1</td> <td>1</td> <td>1</td> <td>0</td> <td>3</td> <td></td> <td></td> <td></td>											4	1	1	1	0	3			
D31 Harvard 5 0.4 .000 0.0 .000 0.2 .000 2.0 2 0 1 0											2	1			1	1		Career	3 vs. SCSU (11/28/08)
J3 at Northeastern 4 0-0 000 0-0 000 0-0 000 0-0 0 0 0 1 0 0 1 0 0 1 0 0 1 0 0 1 0 0 1 0 0 1 0 0 1 0 0 1 0 0 1 0 0 1 0 0 1 0 0 1 0 <											2	0	1			0			
J5 Old Dominion 3 0-0 .000 0-0 .000 0-1 1 0 0 1 0<			4								0		0		1			STEALS	
J7 at UNCW 6 2-2 1.000 0-0 1.000 0-0 1 1 4 Career 3 at Loyola (III.) (12/2/08) J10 James Madison J14 George Mason George Mason BLockep Shors BLockep Shors J17 at Hofstra J21 at Hofstra J21 at UNCW (1/7/09) Career 2 at UNCW (1/7/09) J28 Towson J31 Georgia State Georgia State Georgia State Minutes F4 Northeastern Northeastern Georgia State Season 23 at Liberty (11/29/08) F11 UNCW Espen BracketBusters Season 23 at Liberty (11/29/08) Career 23 at Liberty (11/29/08)			3								1			1	ò			Season	3 at Loyola (III.) (12/2/08)
J10 James Madison J14 George Mason J17 at Delaware J21 at Hofstra J22 at Drexel J28 Towson J31 Georgia State F4 Northeastern F7 at VCU F11 UNCW F14 at James Madison F14 at James Madison F12 ESPN BracketBusters											ò			ò	ĭ	ĭ		Career	
J17at DelawareDicolar of NTSJ21at HofstraSeason1, five times, most recentlyJ24at Drexelat UNCW (1/7/09)J28TowsonCareer2 at UNCW (2/13/08)J31Georgia StateMinutesF4NortheasternSeason23 at Liberty (11/29/08)F11UNCWSeason23 at Liberty (11/29/08)F18at TowsonCareer23 at Liberty (11/29/08)F21ESPN BracketBustersSeasonSeason			-								-	-	-	-	-		-	00.00	
J17at DelawareDicolar of NTSJ21at HofstraSeason1, five times, most recentlyJ24at Drexelat UNCW (1/7/09)J28TowsonCareer2 at UNCW (2/13/08)J31Georgia StateMinutesF4NortheasternSeason23 at Liberty (11/29/08)F11UNCWSeason23 at Liberty (11/29/08)F18at TowsonCareer23 at Liberty (11/29/08)F21ESPN BracketBustersSeasonSeason	J14	George Mason																BLOOKED S	UCTS
J21at Hotstalat UNCW (1/7/09)J24at DrexelCareer2 at UNCW (2/13/08)J31Georgia StateMinutesF4NortheasternF7F7at VCUSeason23 at Liberty (11/29/08)F11UNCWSeason23 at Liberty (11/29/08)F18at TowsonF21ESPN BracketBusters	J17																		
J28TowsonCareer2 at UNCW (2/13/08)J31Georgia StateIminutesF4NortheasternMinutesF7at VCUSeason23 at Liberty (11/29/08)F11UNCWSeason23 at Liberty (11/29/08)F18at TowsonCareer23 at Liberty (11/29/08)F21ESPN BracketBustersESPN BracketBusters	J21	at Hofstra																Season	
J31 Georgia State F4 Northeastern F7 at VCU F11 UNCW F14 at James Madison F18 at Towson F21 ESPN BracketBusters																		-	· · · · · ·
F4NortheasternMINUTESF7at VCUSeason23 at Liberty (11/29/08)F11UNCWSeason23 at Liberty (11/29/08)F14at James MadisonCareer23 at Liberty (11/29/08)F18at TowsonF21ESPN BracketBusters																		Career	2 at UNCW (2/13/08)
F7at VCUSeason23 at Liberty (11/29/08)F11UNCWSeason23 at Liberty (11/29/08)F14at James MadisonCareer23 at Liberty (11/29/08)F18at TowsonF11ESPN BracketBusters																			
F11UNCWSeason23 at Liberty (11/29/08)F14at James MadisonCareer23 at Liberty (11/29/08)F18at TowsonESPN BracketBustersLiberty (11/29/08)																		MINUTES	
F14 at James Madison F14 at James Madison F18 at Towson F21 ESPN BracketBusters																		Season	23 at Liberty (11/29/08)
F18 at Towson F21 ESPN BracketBusters																		Career	
F21 ESPN BracketBusters																		50.00.	(112010)
			are																
E25 at ()Id Dominion	F21	at Old Dominion	513																
F28 Drexel																			

KITTS' CAREER STATISTICS

0	0														
G-GS	Min-Avg	FG-A	Pct	3FG-A	Pct	FT-A	Pct	OR-DR	Reb-Avg	PF-FO	Α	то	Blk	St	Pts-Avg
16-0	147-9.2	17-29	.586	0-0	.000	5-13	.385	18-18	36-2.3	9-0	7	9	6	0	39-2.4
14-0	156-11.1	21-42	.500	0-0	.000	6-20	.300	18-19	37-2.6	18-1	10	15	5	7	48-3.4
30-0	303-10.1	38-71	.535	0-0	.000	11-33	.333	36-37	73-2.4	27-1	17	24	11	7	87-2.9
	G-GS 16-0 14-0	16-0 147-9.2 14-0 156-11.1	G-GS Min-Avg FG-A 16-0 147-9.2 17-29 14-0 156-11.1 21-42	G-GS Min-Avg FG-A Pct 16-0 147-9.2 17-29 .586 14-0 156-11.1 21-42 .500	G-GS Min-Avg FG-A Pct 3FG-A 16-0 147-9.2 17-29 .586 0-0 14-0 156-11.1 21-42 .500 0-0	G-GS Min-Avg FG-A Pct 3FG-A Pct 16-0 147-9.2 17-29 .586 0-0 .000 14-0 156-11.1 21-42 .500 0-0 .000	G-GS Min-Avg FG-A Pct 3FG-A Pct FT-A 16-0 147-9.2 17-29 .586 0-0 .000 5-13 14-0 156-11.1 21-42 .500 0-0 .000 6-20	G-GS Min-Avg FG-A Pct 3FG-A Pct FT-A Pct 16-0 147-9.2 17-29 .586 0-0 .000 5-13 .385 14-0 156-11.1 21-42 .500 0-0 .000 6-20 .300	G-GS Min-Avg FG-A Pct 3FG-A Pct FT-A Pct OR-DR 16-0 147-9.2 17-29 .586 0-0 .000 5-13 .385 18-18 14-0 156-11.1 21-42 .500 0-0 .000 6-20 .300 18-19	G-GS Min-Avg FG-A Pct 3FG-A Pct FT-A Pct OR-DR Reb-Avg 16-0 147-9.2 17-29 .586 0-0 .000 5-13 .385 18-18 36-2.3 14-0 156-11.1 21-42 .500 0-0 .000 6-20 .300 18-19 37-2.6	G-GS Min-Avg FG-A Pct 3FG-A Pct FT-A Pct OR-DR Reb-Avg PF-FO 16-0 147-9.2 17-29 .586 0-0 .000 5-13 .385 18-18 36-2.3 9-0 14-0 156-11.1 21-42 .500 0-0 .000 6-20 .300 18-19 37-2.6 18-1	G-GS Min-Avg FG-A Pct 3FG-A Pct FT-A Pct OR-DR Reb-Avg PF-FO A 16-0 147-9.2 17-29 .586 0-0 .000 5-13 .385 18-18 36-2.3 9-0 7 14-0 156-11.1 21-42 .500 0-0 .000 6-20 .300 18-19 37-2.6 18-1 10	G-GS Min-Avg FG-A Pct 3FG-A Pct FT-A Pct OR-DR Reb-Avg PF-FO A TO 16-0 147-9.2 17-29 .586 0-0 .000 5-13 .385 18-18 36-2.3 9-0 7 9 14-0 156-11.1 21-42 .500 0-0 .000 6-20 .300 18-19 37-2.6 18-11 10 15	G-GS Min-Avg FG-A Pct 3FG-A Pct FT-A Pct OR-DR Reb-Avg PF-FO A TO Blk 16-0 147-9.2 17-29 .586 0-0 .000 5-13 .385 18-18 36-2.3 9-0 7 9 6 14-0 156-11.1 21-42 .500 0-0 .000 6-20 .300 18-19 37-2.6 18-11 10 15 5	G-GS Min-Avg FG-A Pct 3FG-A Pct FT-A Pct OR-DR Reb-Avg PF-FO A TO Blk St 16-0 147-9.2 17-29 .586 0-0 .000 5-13 .385 18-18 36-2.3 9-0 7 9 6 0 14-0 156-11.1 21-42 .500 0-0 .000 6-20 .300 18-19 37-2.6 18-1 10 15 5 7

KITTS' (CAA STA	TISTICS														
Season	G-GS	Min-Avg	FG-A	Pct	3FG-A	Pct	FT-A	Pct	OR-DR	Reb-Avg	PF-FO	Α	то	Blk	St	Pts-Avg
2007-08	7-0	63-9.0	10-15	.667	0-0	.000	2-4	.500	9-6	15-2.1	4-0	5	1	3	0	22-3.1
2008-09	4-0	25-6.3	3-3	1.000	0-0	.000	0-0	.000	1-2	3-0.8	0-0	0	3	3	2	6-1.5
Career	11-0	88-8.0	13-18	.722	0-0	.000	2-4	.500	10-8	18-1.6	4-0	5	4	6	2	28-2.5

'08-09 TRIBE BASKETBALL

2008-09 William & Mary Men's Basketball William and Mary Season Schedule/Results & Leaders (as of Jan 07, 2009) All games

RECORD:		OVERALL		HC	OME		AWAY	NEUTRAL
ALL GAME	ES	6-8		4	-3		1-5	1-0
CONFEREN	NCE	1-3		C)-2		1-1	0-0
NON-CONF	FERENCE	5-5		4	-1		0-4	1-0
Date	Opponent			Score		Att.	High Points	High Rebounds
11/14/08	at Penn State			51-65	L	8026	(15)Sumner, Danny	(6)McCurdy, Sean
11/16/08	at Ohio University			55-74	L	3846	(12)Sumner, Danny	(5)Sumner, Danny
11/19/08	NORFOLK STATE		W	74-58		2022	(24)Sumner, Danny	(6)Darnell, Chris
							•	(6)Stein, Peter
11/22/08	NAVY			99-102	LOT	1867	(31)Schneider, David	(11)Sumner, Danny
11/25/08	RADFORD		W	73-53		665	(21)Sumner, Danny	(7)Darnell, Chris
11/28/08	^vs South Carolina Stat	te	W	74-63		1064	(22)Schneider, David	(7)Darnell, Chris
11/29/08	^at Liberty			74-80	LOT	934	(23)Sumner, Danny	(7)Darnell, Chris
	•						(23)Schneider, David	(7)McDowell, Quinn
12/02/08	at Loyola			61-64	L	1517	(18)Sumner, Danny	(6)Brown, Kendrix
12/06/08	*VCU			50-66	L	2318	(18)Sumner, Danny	(11)Stein, Peter
12/20/08	HAVERFORD		W	83-50		971	(16)Smith, Alex	(8)McDowell, Quinn
12/31/08	HARVARD		W	67-54		2083	(16)Schneider, David	(10)McDowell, Quint
01/03/09	*at Northeastern			44-60	L	1023	(14)Sumner, Danny	(5)Sumner, Danny
1/5/09	*OLD DOMINION			50-62	L		(17)Schneider, David	(4)Stein, Peter
								(4)McCurdy, Sean
01/07/08	*at UNC Wilmington		W	73-59		3682	(17)Schneider, David	(4)Schneider, David

* = Conference game

^ = Liberty Thanksgiving Classic (Lynchburg, Va.)

Attendance Summary	Games	Attend	Avg/Game
Home	7	12003	1715
Away	6	19028	3171
Neutral	1	1064	1064
Total	14	32095	2292

2008-09 William & Mary Men's Basketball William and Mary Combined Team Statistics (as of Jan 07, 2009) All games

	RECO	RD:		OV	ERAI	LL	Н	OME		А	WAY	•		NEU	ГRA	L	_				
	ALL G	AMES			6-8			4-3			1-5			1	-0						
	CONFI	ERENCE	3		1-3			0-2			1-1			0	-0						
	NON-C	CONFER	ENCE		5-5			4-1			0-4			1	-0						
		1			. 1		. 1														
				Tota		3-Poi		F-Thro			Rebou	unds									
<u>##</u>	Player	gp-gs	min avg	fg-fga	fg%	3fg-fga	3fg%	ft-fta	ft%	off	def	tot	avg	pf	dq	а	to	blk	stl	pts	avg
22	Sumner, Danny	14-14	486 34.7	81-190	.42	30-85	.35	30-54	.55	13	50	63	4.5	26	0	16	26	6	10	222	15.9
02	Schneider, David	14-14	467 33.4	59-171	.34	41-117	.35	42-47	.89	6	32	38	2.7	35	1	44	20	1	18	201	14.4
04	Smith, Alex	5-2	68 13.6	14-21	.66	2-3	.66	13-20	.65	9	8	17	3.4	6	0	2	3	0	2	43	8.6
20	McDowell, Quinn	14-1	350 25.0	44-78	.56	5-20	.25	22-26	.84	22	37	59	4.2	13	0	14	16	0	9	115	8.2
24	McCurdy, Sean	8-6	217 27.1	19-39	.48	4-11	.36	10-13	.76	5	19	24	3.0	17	0	29	25	0	10	52	6.5
15	Stein, Peter	14-14	354 25.3	33-70	.47	2-11	.18	22-31	.71	19	44	63	4.5	41	1	24	30	8	9	90	6.4
03	Darnell, Chris	12-11	316 26.3	21-50	.42	7-27	.25	15-16	.93	21	38	59	4.9	28	1	27	19	4	4	64	5.3
45	Kitts, Marcus	14-0	156 11.1	21-42	.50	0-0	.00	6-20	.30	18	19	37	2.6	18	1	10	15	5	7	48	3.4
01	Brown, Kendrix	13-8	252 19.4	12-38	.31	5-12	.41	10-17	.58	11	32	43	3.3	23	0	25	20	4	9	39	3.0
12	McFadden, Matt	14-0	212 15.1	18-45	.40	5-20	.25	1-3	.33	4	14	18	1.3	8	0	18	22	2	7	42	3.0
00	Hess, Steven	9-0	46 5.1	5-11	.45	0-0	.00	2-2	1.000	7	5	12	1.3	9	0	3	6	3	2	12	1.3
	Team									25	25	50		1			4				
	Total	14	2925	327-755	.43	101-306	.33	173-249	.69	160	323	4833	34.5	225	4	212	206	33	87	928	66.3
	Opponents	14	2925	335-776	.43	101-286	.35	139-208	.66	158	307	4653	33.2	258	7	181	200	491	02	910	65.0

TEAM STATISTICS	W&M	OPP	Date	Opponent
SCORING	928	910	11/14/08	at Penn Sta
Points per game	66.3	65.0	11/16/08	at Ohio Univ
Scoring margin	+1.3	-	11/19/08	NORFOLK
FIELD GOALS-ATT	327-755	335-776	11/22/08 11/25/08	NAVY RADFORD
Field goal pct	.433	.432	^ 11/28/08	-
3 POINT FG-ATT	101-306	101-286	^ 11/29/08	at Liberty
3-point FG pct	.330	.353	12/02/08	at Loyola
3-pt FG made per gam	7.2	7.2	* 12/06/08	VCU
FREE THROWS-ATT	173-249	139-208	12/20/08	
Free throw pct	.695	.668	12/31/08 * 01/03/09	
F-Throws made per ga	12.4	9.9	* 1/5/09	at Northeas OLD DOMI
REBOUNDS	483	465	* 01/07/08	at UNC Will
Rebounds per game	34.5	33.2		
Rebounding margin	+1.3	-	* = Conferer	
ASSISTS	212	181	^ = Liberty T	hanksgiving (
Assists per game	15.1	12.9		
TURNOVERS	206	200		
Turnovers per game	14.7	14.3		
Turnover margin	-0.4	-		
Assist/turnover ratio	1.0	0.9		
STEALS	87	102		
Steals per game	6.2	7.3		
BLOCKS	33	49		
Blocks per game	2.4	3.5		
ATTENDANCE	12003	20092		
Home games-Avg/Gam	7-1715	6-3171		
Neutral site-Avg/Game	-	1-1064		

13

16

928

910

399 482 20 14

403 451 20 20

William and Mary

Opponents

11/14/08	at Penn State	L	51-65	8026
11/16/08	at Ohio University	L	55-74	3846
11/19/08	NORFOLK STATE	W	74-58	2022
11/22/08	NAVY	Lot	99-102	1867
11/25/08	RADFORD	W	73-53	665
11/28/08	vs South Carolina State	W	74-63	1064
11/29/08	at Liberty	Lot	74-80	934
12/02/08	at Loyola	L	61-64	1517
12/06/08	VCU	L	50-66	2318
12/20/08	HAVERFORD	W	83-50	971
12/31/08	HARVARD	W	67-54	2083
01/03/09	at Northeastern	L	44-60	1023
1/5/09	OLD DOMINION	L	50-62	2077
01/07/08	at UNC Wilmington	W	73-59	3682

Att.

Score

Classic (Lynchburg, Va.)

2008-09 William & Mary Men's Basketball William and Mary Team Game-by-Game Comparison (as of Jan 07, 2009) All games

Opponent	1st 2nd	Score	Mar	1st 2nd Score Mar Total FG FG Pct 3-Pointers 3FG Pct Free Throw	FG Pct	3-Pointers	3FG Pct		FT Pct	Rebounds	nds	Assist T/Over Block	F /Over		Steal	Fouls
Penn State	24/35 27/30 51-65		(14)	(14) 20-52/23-49 .385/.469 7-25/8-20 .280/.400 4-7/11-15 .571/.733 27/32	.385/.469	7-25/8-20	.280/.400	4-7/11-15	.571/.733		(5)	15/11	15/13	0/2	6/7	14/13
Ohio University	28/30 27/44 55-74		(19)	(19) 21-49/27-55 .429/.491 3-13/8-13 .231/.615 10-15/12-16	.429/.491	3-13/8-13	.231/.615		.667/.750 29/31		2	8/17	19/13	4/5	7/7	16/19
NORFOLK STATE	31/20 43/38 74-58		+16	+16 25-47/23-61 .532/.377 10-23/4-15	.532/.377	10-23/4-15	.435/.267		.700/.500 36/30	-	+ 6	18/8	18/11	2/2	5/11	13/18
NAVY	32/29 34/37 99-102	99-102	ω	(3) 35-74/34-75 .473/.453 14-34/14-36 .412/.389 15-22/20-29	.473/.453	14-34/14-36	.412/.389		.682/.690 40/50		(10)	20/19	17/18	3/4	7/7	26/21
RADFORD	30/34 43/19 73-53	73-53	+20	+20 19-47/20-48 .404/.417 7-20/4-13 .350/.308 28-32/9-11	.404/.417	7-20/4-13	.350/.308	28-32/9-11	.875/.818	30/31	Ξ	15/10	10/20	1/1	9/2	20/29
South Carolina State	35/27 39/36	74-63	<u>+</u> -	+11 26-54/26-53 .481/.491 10-26/3-12	.481/.491		.385/.250	.385/.250 12-20/8-16	.600/.500	38/29	+ 9	18/15	13/12	2/2	3/8	18/20
Liberty	28/28 32/32	74-80	(6)	(6) 27-70/26-63 .386/.413 13-46/5-30 .283/.167 7-9/23-32	.386/.413	13-46/5-30	.283/.167		.778/.719 49/38		±-	23/9	20/13	2/1	4/8	27/17
Loyola	16/29 45/35	61-64	(3) (3)	(3) 22-59/25-57 .373/.439 7-23/4-16	.373/.439	7-23/4-16	.304/.250	.304/.250 10-18/10-16	.556/.625	34/41	2	15/12	9/13	3/6	8/7	15/18
VCU	27/33 23/33	50-66	(16)	(16) 18-55/23-48 .327/.479 4-19/13-26	.327/.479		.211/.500	.211/.500 10-18/7-11	.556/.636	38/30	₩	13/15	14/13	2/7	6/6	12/20
HAVERFORD	40/27 43/23	83-50	+33	+33 33-62/22-52 .532/.423 7-23/5-16	.532/.423		.304/.313	.304/.313 10-19/1-2	.526/.500	39/25	+14	23/14	12/20	2/1	16/8	9/16
HARVARD	37/28 30/26	67-54	+13	+13 24-55/21-60 .436/.350 4-11/7-23	.436/.350		.364/.304	.364/.304 15-21/5-9	.714/.556	50/26	+24	14/10	19/12	3/7	1/11	13/16
Northeastern	22/30 22/30	44-60	(16)	(16) 13-38/22-47 .342/.468 3-13/5-14	.342/.468		.231/.357	.231/.357 15-19/11-15	.789/.733	23/30	2	8/9	13/9	2/4	4/8	16/18
OLD DOMINION	23/23 27/39	50-62	(12)	(12) 17-46/22-53 .370/.415 7-18/10-21 .389/.476 9-13/8-12	.370/.415	7-18/10-21	.389/.476	9-13/8-12	.692/.667 26/40	-	(14)	8/17	15/15	2/6	6/6	14/15
UNC Wilmington	26/30 47/29 73-59	73-59	+14	+14 27-47/21-55 .574/.382 5-12/11-31 .417/.355 14-16/6-8	.574/.382	5-12/11-31	.417/.355	14-16/6-8	.875/.750 24/32		(8)	14/15	12/18	5/1	5/6	12/18

Note: Game totals are displayed in the format TEAM/OPPONENT for each category

2008-09 William & Mary Men's Basketball William and Mary Season Schedule/Results & Leaders (as of Jan 07, 2009) Conference games

RECORD:		OVERALL	Н	OME	AWAY	NEUTRAL		
ALL GAM	ES	1-3		0-2	1-1	0-0		
CONFERE	NCE	1-3		0-2	1-1	0-0		
NON-CONFERENCE		0-0		0-0	0-0	0-0		
Date	Opponent		Score		Att. High Points	High Rebounds		
12/06/08	*VCU		50-66	L	2318 (18)Sumner, Danny	(11)Stein, Peter		
01/03/09	*at Northeastern		44-60	L	1023 (14)Sumner, Danny	(5)Sumner, Danny		
1/5/09	*OLD DOMINION		50-62	L	2077 (17)Schneider, David	(4)Stein, Peter		
						(4)McCurdy, Sean		
01/07/08	*at UNC Wilmington		W 73-59		3682 (17)Schneider, David	(4)Schneider, David		

* = Conference game

^ = Liberty Thanksgiving Classic (Lynchburg, Va.)

Attendance Summary	Games	Attend	Avg/Game
Home	2	4395	2198
Away	2	4705	2352
Neutral	0	0	0
Total	4	9100	2275

2008-09 William & Mary Men's Basketball William and Mary Combined Team Statistics (as of Jan 07, 2009) **Conference** games

RECORD:			OVERALL			Н	HOME		AWAY				NEUTRAL								
	ALL GAMES				1-3		0-2		1-1				0-0								
	CONFE	ERENCE	2		1-3			0-2			1-1			0	-0						
	NON-C	ONFER	ENCE		0-0			0-0			0-0			0	-0						
		1																			
				Tota	u	3-Poi	int F-Throw		Rebounds												
##	Player	gp-gs	min avg	fg-fga	fg%	3fg-fga	3fg%	ft-fta	ft%	off	def	tot	avg	pf	dq	а	to	blk	stl	pts	avg
02	Schneider, David	4-4	124 31.0	15-43	.34	9-24	.37	7-8	.87	3	10	13	3.3	7	0	6	7	0	2	46	11.5
22	Sumner, Danny	4-4	127 31.8	12-45	.26	5-22	.22	13-17	.76	0	10	10	2.5	8	0	5	5	2	2	42	10.5
20	McDowell, Quinn	4-1	116 29.0	13-20	.65	0-2	.00	6-7	.85	4	9	13	3.3	2	0	4	6	0	4	32	8.0
24	McCurdy, Sean	4-3	104 26.0	9-21	.42	2-5	.40	7-9	.77	1	9	10	2.5	8	0	10	11	0	4	27	6.8
04	Smith, Alex	3-2	40 13.3	6-10	.60	1-2	.50	4-8	.50	3	3	6	2.0	3	0	2	2	0	0	17	5.7
15	Stein, Peter	4-4	111 27.8	8-22	.36	0-1	.00	5-11	.45	9	12	21	5.3	12	0	5	8	3	1	21	5.3
03	Darnell, Chris	2-1	47 23.5	3-7	.42	0-2	.00	2-2	1.000	2	6	8	4.0	4	0	2	1	0	0	8	4.0
01	Brown, Kendrix	4-1	56 14.0	3-9	.33	2-3	.66	4-4	1.000	3	3	6	1.5	7	0	3	5	1	3	12	3.0
45	Kitts, Marcus	4-0	25 6.3	3-3	1.000	0-0	.00	0-0	.00	1	2	3	0.8	0	0	0	3	3	2	6	1.5
00	Hess, Steven	2-0	17 8.5	1-1	1.000	0-0	.00	0-0	.00	2	2	4	2.0	3	0	2	1	2	1	2	1.0
12	McFadden, Matt	4-0	33 8.3	2-5	.40	0-1	.00	0-0	.00	1	2	3	0.8	0	0	4	3	0	2	4	1.0
	Team									5	9	14					2				
	Total	4	800	75-186	.40	19-62	.30	48-66	.72	34	77	1112	27.8	54	0	43	54	11	21	217	54.2
	Opponents	4	800	88-203	.43	39-92	.42	32-46	.69	46	86	1323	33.0	71	2	56	55	18	26	247	61.8

TEAM STATISTICS	W&M	OPP	_	Date	Opponent		Score	Att.
SCORING	217	247	*	12/06/08	VCU	L	50-66	2318
Points per game	54.2	61.8	*	01/03/09	at Northeastern	L	44-60	1023
Scoring margin	-7.5	-	*	1/5/09	OLD DOMINION	L	50-62	2077
FIELD GOALS-ATT	75-186	88-203	*	01/07/08	at UNC Wilmington	W	73-59	3682
Field goal pct	.403	.433	*	= Conferen	ce game			
3 POINT FG-ATT	19-62	39-92		= Liberty TI	g, Va.)			
3-point FG pct	.306	.424		,		, ,		
3-pt FG made per gam	4.8	9.8						
FREE THROWS-ATT	48-66	32-46						
Free throw pct	.727	.696						
F-Throws made per ga	12.0	8.0						
REBOUNDS	111	132						
Rebounds per game	27.8	33.0						
Rebounding margin	-5.2	-						
ASSISTS	43	56						
Assists per game	10.8	14.0						
TURNOVERS	54	55						
Turnovers per game	13.5	13.8						
Turnover margin	+0.3	-						
Assist/turnover ratio	0.8	1.0						
STEALS	21	26						
Steals per game	5.3	6.5						
BLOCKS	11	18						
Blocks per game	2.8	4.5						
ATTENDANCE	4395	4705						
Home games-Avg/Gam	2-2198	2-2352						
Neutral site-Avg/Game	-	0-0						
Score by Periods 1st 2	nd Totals							
William and Mary 98 1								
Opponents 116 1								

2008-09 William & Mary Men's Basketball William and Mary Team Game-by-Game Comparison (as of Jan 07, 2009) Conference games

UNC Wilmington	OLD DOMINION	Northeastern	VCU	Opponent
mington	MINION	stern		Ħ
26,	23	22	27,	
/30 47/29	/23 27/39	/30 22/30	/33 23/33	st 2nd
73-59	50-62	44-60	50-66	Score
+14	(12)	(16)	(16)	Mar
26/30 47/29 73-59 +14 27-47/21-55 .574/.382 5-12/11-31 .417/.355 14-16/6-8 .875/.750 24/32 (8) 14/15 12/18 5/1	23/23 27/39 50-62 (12) 17-46/22-53 .370/.415 7-18/10-21 .389/.476 9-13/8-12 .692/.667 26/40 (14) 8/17 15/15 2/6	22/30 22/30 44-60 (16) 13-38/22-47 .342/.468 3-13/5-14 .231/.357 15-19/11-15 .789/.733 23/30 (7) 8/9 13/9 2/4 4/8 16/18	27/33 23/33 50-66 (16) 18-55/23-48 .327/.479 4-19/13-26 .211/.500 10-18/7-11 .556/.636 38/30 +8 13/15 14/13 2/7	1st 2nd Score Mar Total FG FG Pct 3-Pointers 3FG Pct Free T
.574/.382	.370/.415	.342/.468	.327/.479	FG Pct
5-12/11-31	7-18/10-21	3-13/5-14	4-19/13-26	3-Pointers
.417/.355	.389/.476	.231/.357	.211/.500	3FG Pct
14-16/6-8	9-13/8-12	15-19/11-15	10-18/7-11	Free Throw
.875/.750	.692/.667	.789/.733	.556/.636	Throw FT Pct
24/32	26/40	23/30	38/30	Rebo
(8)	(14)	5	÷ ∞	spur
14/15	8/17	8/9	13/15	Assist
12/18	15/15	13/9	14/13	T/Over
5/1	2/6	2/4	2/7	Rebounds Assist T/Over Block Steal Fouls
5/6	6/6	4/8		Steal
5/6 12/18	14/15	16/18	6/6 12/20	Fouls

Note: Game totals are displayed in the format TEAM/OPPONENT for each category

2008-09 William & Mary Men's Basketball William and Mary Team Game-by-Game (as of Jan 07, 2009) All games

TEAM STATISTICS

				Total		3-Point	ers	Free thr	ows	F	Rebou	unds						
Opponent	Date	Score		fg-fga	pct	3fg-fga	pct	ft-fta	pct	off	def	tot avg	pf	а	t/o	blk	stl	pts avg
at Penn State	11/14/	51-65	L	20-52	.38	7-25	.28	4-7	.57	9	18	27 27.0	14	15	15	0	6	51 51.0
at Ohio University	11/16/	55-74	L	21-49	.42	3-13	.23	10-15	.66	9	20	29 28.0	16	8	19	4	7	55 53.0
NORFOLK STATE	11/19/	74-58	W	25-47	.53	10-23	.43	14-20	.70	7	29	36 30.7	13	18	18	2	5	74 60.0
NAVY	11/22/	99-102	Lot	35-74	.47	14-34	.41	15-22	.68	8	32	40 33.0	26	20	17	3	7	99 69.8
RADFORD	11/25/	73-53	W	19-47	.40	7-20	.35	28-32	.87	8	22	30 32.4	20	15	10	1	9	73 70.4
vs South Carolina Stat	11/28/	74-63	W	26-54	.48	10-26	.38	12-20	.60	13	25	38 33.3	18	18	13	2	3	74 71.0
at Liberty	11/29/	74-80	Lot	27-70	.38	13-46	.28	7-9	.77	23	26	49 35.6	27	23	20	2	4	74 71.4
at Loyola	12/02/	61-64	L	22-59	.37	7-23	.30	10-18	.55	16	18	34 35.4	15	15	9	3	8	61 70.1
VCU	12/06/	50-66	L	18-55	.32	4-19	.21	10-18	.55	17	21	38 35.7	12	13	14	2	6	50 67.9
HAVERFORD	12/20/	83-50	W	33-62	.53	7-23	.30	10-19	.52	16	23	39 36.0	9	23	12	2	16	83 69.4
HARVARD	12/31/	67-54	W	24-55	.43	4-11	.36	15-21	.71	17	33	50 37.3	13	14	19	3	1	67 69.2
at Northeastern	01/03/	44-60	L	13-38	.34	3-13	.23	15-19	.78	5	18	23 36.1	16	8	13	2	4	44 67.1
OLD DOMINION	1/5/09	50-62	L	17-46	.37	7-18	.38	9-13	.69	7	19	26 35.3	14	8	15	2	6	50 65.8
at UNC Wilmington	01/07/	73-59	W	27-47	.57	5-12	.41	14-16	.87	5	19	24 34.5	12	14	12	5	5	73 66.3
William and Mary		928		327-755	.433	101-306	.330	173-249	.695	160	323	483 34.5	225	212	206	33	87	928 66.3
Opponents		910		335-776	.432	101-286	.353	139-208	.668	158	307	465 33.2	258	181	200	49	102	910 65.0

Games played: 14 Points/game: 66.3 FG Pct: 43.3 3FG Pct: 33.0 FT Pct: 69.5 Rebounds/game: 34.5 Assists/game: 15.1 Turnovers/game: 14.7 Assist/turnover ratio: 1.0 Steals/game: 6.2 Blocks/game: 2.4

2008-09 William & Mary Men's Basketball William and Mary Game-by-Game Points-Rebounds-Assists (as of Jan 07, 2009) All games

			00	01	02	03	04	12	15
Opponent	Date	Score	HESS,STEVE	BROWN,KEN	SCHNEIDER,	DARNELL,C	SMITH,ALEX	MCFADDEN,	STEIN,PETE
at Penn State	11/14/08	51-65 i	2-0-0	2-0-0	9-0-1	6-2-3	DNP	0-0-0	8-5-3
at Ohio University	11/16/08	55-74 ı	0-0-0	0-3-5	5-2-0	4-3-0	DNP	6-0-0	2-3-1
NORFOLK STATE	11/19/08	74-58 w	DNP	8-4-3	20-1-6	2-6-6	DNP	8-3-0	8-6-1
NAVY	11/22/08	99-10 LC	0-0-1	1-6-5	31-3-4	4-5-1	DNP	5-2-5	11-4-1
RADFORD	11/25/08	73-53 w	6-3-0	2-4-1	16-0-6	14-7-3	DNP	1-2-0	8-2-3
vs South Carolina State	11/28/08	74-63 w	2-1-0	3-5-4	22-5-4	3-7-2	DNP	2-2-4	2-3-0
at Liberty	11/29/08	74-80 LC	DNP	1-4-1	23-5-7	8-7-4	DNP	0-2-2	0-4-0
at Loyola	12/02/08	61-64 I	0-0-0	7-6-1	2-0-2	0-2-0	DNP	2-1-2	16-5-3
VCU	12/06/08	50-66 I	DNP	2-3-2	10-4-4	8-5-2	DNP	0-0-0	9-11-1
HAVERFORD	12/20/08	83-50 w	0-4-0	DNP	11-4-5	4-5-4	16-4-0	7-2-1	10-2-2
HARVARD	12/31/08	67-54 w	DNP	3-5-2	16-5-3	11-7-2	10-7-0	7-1-0	4-8-5
at Northeastern	01/03/09	44-60 I	DNP	3-0-0	2-2-2	0-3-0	2-2-1	0-0-0	6-4-1
OLD DOMINION	1/5/09	50-62 i	0-2-1	0-2-0	17-3-0	DNP	6-2-0	2-1-1	2-4-1
at UNC Wilmington	01/07/08	73-59 w	2-2-1	7-1-1	17-4-0	DNP	9-2-1	2-2-3	4-2-2

		22	24	31	45
Date	Score	SUMNER,DA	MCCURDY,S	MCDOWELL,	KITTS,MARC
11/14/08	51-65 L	15-5-0	2-6-7	5-2-1	2-4-0
11/16/08	55-74 L	12-5-0	10-2-1	11-4-0	5-4-1
11/19/08	74-58 w	24-5-1	DNP	2-2-0	2-3-1
11/22/08	99-10 LO	30-11-1	DNP	13-5-1	4-2-1
11/25/08	73-53 w	21-6-1	DNP	3-1-1	2-3-0
11/28/08	74-63 w	20-5-1	DNP	9-3-0	11-4-3
11/29/08	74-80 LO	23-6-3	DNP	11-7-4	8-6-2
12/02/08	61-64 L	18-4-3	3-3-3	7-4-0	6-4-1
12/06/08	50-66 L	18-1-1	0-2-1	1-3-2	2-2-0
12/20/08	83-50 w	14-3-1	10-3-8	9-8-2	2-2-0
12/31/08	67-54 w	3-3-0	DNP	13-10-1	0-2-1
01/03/09	44-60 L	14-5-1	5-1-2	12-4-1	0-0-0
1/5/09	50-62 L	3-1-1	13-4-4	7-3-0	0-1-0
01/07/08	73-59 w	7-3-2	9-3-3	12-3-1	4-0-0
	11/14/08 11/16/08 11/19/08 11/22/08 11/25/08 11/28/08 11/29/08 12/02/08 12/06/08 12/20/08 12/20/08 12/31/08 01/03/09 1/5/09	11/14/08 51-65 L 11/16/08 55-74 L 11/19/08 74-58 W 11/22/08 99-10 LO 11/25/08 73-53 W 11/25/08 73-53 W 11/25/08 74-63 W 11/29/08 74-63 LO 12/02/08 61-64 L 12/06/08 50-66 L 12/20/08 83-50 W 12/31/08 67-54 W 01/03/09 44-60 L 1/5/09 50-62 L	Date Score SUMNER, DA 11/14/08 51-65 L 15-5-0 11/16/08 55-74 L 12-5-0 11/19/08 74-58 W 24-5-1 11/22/08 99-10 LO 30-11-1 11/25/08 73-53 W 21-6-1 11/28/08 74-63 W 20-5-1 11/29/08 74-80 LO 23-6-3 12/02/08 61-64 L 18-4-3 12/06/08 50-66 L 18-1-1 12/20/08 83-50 W 14-3-1 12/31/08 67-54 W 3-3-0 01/03/09 44-60 L 14-5-1 15/09 50-62 L 3-1-1	Date Score SUMNER,DA MCCURDY,S 11/14/08 51-65 L 15-5-0 2-6-7 11/16/08 55-74 L 12-5-0 10-2-1 11/16/08 55-74 L 12-5-0 10-2-1 11/19/08 74-58 W 24-5-1 DNP 11/22/08 99-10 LO 30-11-1 DNP 11/25/08 73-53 W 21-6-1 DNP 11/28/08 74-63 W 20-5-1 DNP 11/29/08 61-64 L 18-4-3 3-3-3 12/02/08 61-64 L 18-1-1 0-2-1 12/20/08 83-50 W 14-3-1 10-3-8 12/31/08 67-54 W 3-3-0 DNP 01/03/09 44-60 L	Date Score SUMNER, DA MCCURDY, S MCDOWELL, 11/14/08 51-65 L 15-5-0 2-6-7 5-2-1 11/16/08 55-74 L 12-5-0 10-2-1 11-4-0 11/19/08 74-58 W 24-5-1 DNP 2-2-0 11/22/08 99-10 LO 30-11-1 DNP 13-5-1 11/25/08 73-53 W 21-6-1 DNP 3-1-1 11/28/08 74-63 W 20-5-1 DNP 9-3-0 11/29/08 74-63 W 20-5-1 DNP 9-3-0 11/29/08 74-63 W 20-5-1 DNP 9-3-0 11/29/08 74-63 W 20-5-1 DNP 1-1-74 12/02/08 61-64 L 18-4-3 3-3-3 7-4-0 12/06/08 50-66 L 18-1-1 0-2-1 1-3-2 12/20/08 83-50 W 14-3-1 10-3-8 9-8-2 12/31/08 67-54 </td

2008-09 William & Mary Men's Basketball William and Mary Season Box - Average per 40 Minutes (as of Jan 07, 2009) All games

##	Player	min	fgm	fga	pct	3fgm	3fga	pct	ftm	fta	pct	oreb	dreb	treb	pf	а	to	blk	stl	pts
01	Brown, Kendrix	40	1.9	6.0	.316	0.8	1.9	.417	1.6	2.7	.588	1.7	5.1	6.8	3.7	4.0	3.2	0.6	1.4	6.2
03	Darnell, Chris	40	2.7	6.3	.420	0.9	3.4	.259	1.9	2.0	.938	2.7	4.8	7.5	3.5	3.4	2.4	0.5	0.5	8.1
00	Hess, Steven	40	4.3	9.6	.455	0.0	0.0	.000	1.7	1.7	1.00	6.1	4.3	10.4	7.8	2.6	5.2	2.6	1.7	10.4
45	Kitts, Marcus	40	5.4	10.8	.500	0.0	0.0	.000	1.5	5.1	.300	4.6	4.9	9.5	4.6	2.6	3.8	1.3	1.8	12.3
24	McCurdy, Sean	40	3.5	7.2	.487	0.7	2.0	.364	1.8	2.4	.769	0.9	3.5	4.4	3.1	5.3	4.6	0.0	1.8	9.6
20	McDowell, Quinn	40	5.0	8.9	.564	0.6	2.3	.250	2.5	3.0	.846	2.5	4.2	6.7	1.5	1.6	1.8	0.0	1.0	13.1
12	McFadden, Matt	40	3.4	8.5	.400	0.9	3.8	.250	0.2	0.6	.333	0.8	2.6	3.4	1.5	3.4	4.2	0.4	1.3	7.9
02	Schneider, David	40	5.1	14.6	.345	3.5	10.0	.350	3.6	4.0	.894	0.5	2.7	3.3	3.0	3.8	1.7	0.1	1.5	17.2
04	Smith, Alex	40	8.2	12.4	.667	1.2	1.8	.667	7.6	11.8	.650	5.3	4.7	10.0	3.5	1.2	1.8	0.0	1.2	25.3
15	Stein, Peter	40	3.7	7.9	.471	0.2	1.2	.182	2.5	3.5	.710	2.1	5.0	7.1	4.6	2.7	3.4	0.9	1.0	10.2
22	Sumner, Danny	40	6.7	15.6	.426	2.5	7.0	.353	2.5	4.4	.556	1.1	4.1	5.2	2.1	1.3	2.1	0.5	0.8	18.3
	Total	40	22.4	51.6	.433	6.9	20.9	.330	11.8	17.0	.695	10.9	22.1	33.0	15.4	14.	14.	2.3	5.9	63.5
	Opponents	40	22.9	53.1	.432	6.9	19.6	.353	9.5	14.2	.668	10.8	21.0	31.8	17.6	12.	13.	3.4	7.0	62.2

Note: All statistics are pro-rated based on an average per 40-minute game.

2008-09 William & Mary Men's Basketball William and Mary Combined Team Statistics (as of Jan 07, 2009) Home games

RECO	RD:		OV	ERAI	LL	Н	OME		A	WAY			NEU	TRA	L	_				
ALL G	AMES			4-3			4-3			0-0			0	-0						
CONF	ERENCE	Ξ		0-2			0-2			0-0			0	-0						
NON-O	CONFER	RENCE		4-1			4-1			0-0			0	-0						
			Tota		3-Po	int	F-Thr	ow	F	Rebou	unds									
## Player	gp-gs	min avg	fg-fga	fg%	3fg-fga	3fg%	ft-fta	ft%	off	def	tot	avg	pf	dq	а	to	blk	stl	pts	avg
02 Schneider, David	7-7	254 36.3	36-96	.37	24-61	.39	25-27	.92	3	17	20	2.9	12	0	28	9	1	11	121	17.3
22 Sumner, Danny	7-7	240 34.3	41-94	.43	14-39	.35	17-29	.58	6	24	30	4.3	16	0	6	11	2	6	113	16.1
04 Smith, Alex	3-1	44 14.7	9-15	.60	1-2	.50	13-18	.72	7	6	13	4.3	4	0	0	1	0	2	32	10.7
24 McCurdy, Sean	3-2	76 25.3	9-15	.60	2-5	.40	3-3	1.000	2	7	9	3.0	4	0	13	9	0	6	23	7.7
15 Stein, Peter	7-7	179 25.6	19-39	.48	2-7	.28	12-21	.57	10	27	37	5.3	19	1	14	15	3	6	52	7.4
03 Darnell, Chris	6-5	170 28.3	14-27	.51	2-9	.22	13-14	.92	10	25	35	5.8	15	0	18	12	1	2	43	7.2
20 McDowell, Quinn	7-1	167 23.9	17-34	.50	2-9	.22	12-15	.80	11	21	32	4.6	8	0	7	11	0	4	48	6.9
12 McFadden, Matt	7-0	120 17.1	12-27	.44	5-13	.38	1-2	.50	2	9	11	1.6	4	0	7	13	2	3	30	4.3
01 Brown, Kendrix	6-5	134 22.3	5-18	.27	1-3	.33	5-10	.50	7	17	24	4.0	11	0	13	13	4	6	16	2.7
45 Kitts, Marcus	7-0	63 9.0	6-13	.46	0-0	.00	0-6	.00	7	8	15	2.1	7	0	3	8	2	2	12	1.7
00 Hess, Steven	4-0	27 6.8	3-8	.37	0-0	.00	0-0	.00	6	3	9	2.3	6	0	2	1	0	2	6	1.5
Team									9	15	24		1			2				
Total	7	1475	171-386	.44	53-148	.35	101-145	.69	80	179	2593	37.0	107	1	111	105	15	50	496	70.9
Opponents	7	1475	165-397	.41	57-150	.38	58-90	.64	75	157	2323	3.1	135	3	93	109	28	51	445	63.6

*

*

496

445

TEAM STATISTICS W&M OPP												
SCORING	496	445										
Points per game	70.9	63.6										
Scoring margin	+7.3	-										
FIELD GOALS-ATT	171-386	165-397										
Field goal pct	.443	.416										
3 POINT FG-ATT	53-148	57-150										
3-point FG pct	.358	.380										
3-pt FG made per gam	7.6	8.1										
FREE THROWS-ATT	101-145	58-90										
Free throw pct	.697	.644										
F-Throws made per ga	14.4	8.3										
REBOUNDS	259	232										
Rebounds per game	37.0	33.1										
Rebounding margin	+3.9	-										
ASSISTS	111	93										
Assists per game	15.9	13.3										
TURNOVERS	105	109										
Turnovers per game	15.0	15.6										
Turnover margin	+0.6	-										
Assist/turnover ratio	1.1	0.9										
STEALS	50	51										
Steals per game	7.1	7.3										
BLOCKS	15	28										
Blocks per game	2.1	4.0										
ATTENDANCE	12003	0										
Home games-Avg/Gam	7-1715	0-0										
Neutral site-Avg/Game	-	0-0										
Score by Periods 1st 2		2 OT3 Totals										

William and Mary 220 243 9 11 13

194 215 9 11 16

Opponents

Date	Opponent		Score	Att.
11/19/08	NORFOLK STATE	w	74-58	2022
11/22/08	NAVY	Lot	99-102	1867
11/25/08	RADFORD	W	73-53	665
12/06/08	VCU	L	50-66	2318
12/20/08	HAVERFORD	W	83-50	971
12/31/08	HARVARD	W	67-54	2083
1/5/09	OLD DOMINION	L	50-62	2077

2008-09 William & Mary Men's Basketball William and Mary Combined Team Statistics (as of Jan 07, 2009) Away games

	RECO	RD:		OV	ERAI	LL	Н	OME		A	WAY		NEU	TRA	L	_				
	ALL G	AMES			1-5			0-0			1-5		C	0-0						
		ERENCE			1-1			0-0			1-1		C	0-0						
	NON-C	CONFER	ENCE		0-4			0-0			0-4		C	0-0						
		1		Total		3-Poi	nt	F-Thr	ow	F	Rebou	inds								
##	Player	gp-gs	min avg		fa%	3fg-fga	-	ft-fta	ft%	off	def	tot avo	pf	dq	а	to	blk	stl	pts	avg
	Sumner, Danny	<u> </u>	213 35.5		.39			12-20	.60	6	22	28 4.7		0	9	9	3	4	89	14.8
02	Schneider, David	6-6	178 29.7		.26		.25		.92	3	10	13 2.2		1	12	10	0	6	58	9.7
20	McDowell, Quinn	6-0	160 26.7	23-38	.60	3-10	.30	9-10	.90	10	14	24 4.0) 3	0	7	4	0	4	58	9.7
15	Stein, Peter	6-6	155 25.8	13-29	.44	0-3	.00	10-10	1.000	9	14	23 3.8	3 18	0	10	13	5	3	36	6.0
24	McCurdy, Sean	5-4	141 28.2	10-24	.41	2-6	.33	7-10	.70	3	12	15 3.0) 13	0	16	16	0	4	29	5.8
04	Smith, Alex	2-1	24 12.0	5-6	.83	1-1	1.000	0-2	.00	2	2	4 2.0) 2	0	2	2	0	0	11	5.5
45	Kitts, Marcus	6-0	77 12.8	11-24	.45	0-0	.00	3-9	.33	9	9	18 3.0) 8	1	4	7	2	5	25	4.2
03	Darnell, Chris	5-5	122 24.4	6-19	.31	4-14	.28	2-2	1.000	8	9	17 3.4	12	1	7	6	3	2	18	3.6
01	Brown, Kendrix	6-2	93 15.5	6-15	.40	3-7	.42	5-7	.71	2	12	14 2.3	3 10	0	8	6	0	3	20	3.3
12	McFadden, Matt	6-0	71 11.8	5-12	.41	0-4	.00	0-1	.00	1	4	5 0.8	3 3	0	7	8	0	3	10	1.7
00	Hess, Steven	4-0	16 4.0	2-3	.66	0-0	.00	0-0	.00	1	1	2 0.5	53	0	1	5	3	0	4	1.0
	Team									13	10	23				2				
	Total	6	1250	130-315	.41	38-132	.28	60-84	.71	67	119	18631.0	100 (3	83	88	16	34	358	59.7
	Opponents	6	1250	144-326	.44	41-124	.33	73-102	.71	75	129	204 34.0	103	3	73	79	19	43	402	67.0

TEAM STATISTIC	s	W&M	OPP
SCORING	•	358	402
Points per game		59.7	67.0
Scoring margin		-7.3	-
FIELD GOALS-AT	Г	130-315	144-326
Field goal pct		.413	.442
3 POINT FG-ATT		38-132	41-124
3-point FG pct		.288	.331
3-pt FG made per	r gam	6.3	6.8
FREE THROWS-A	TT	60-84	73-102
Free throw pct		.714	.716
F-Throws made p	er ga	10.0	12.2
REBOUNDS		186	204
Rebounds per ga	me	31.0	34.0
Rebounding marg	jin	-3.0	-
ASSISTS		83	73
Assists per game		13.8	12.2
TURNOVERS		88	79
Turnovers per ga	me	14.7	13.2
Turnover margin		-1.5	-
Assist/turnover ra	tio	0.9	0.9
STEALS		34	43
Steals per game		5.7	7.2
BLOCKS		16	19
Blocks per game		2.7	3.2
ATTENDANCE		0	19028
Home games-Avg	-	0-0	6-3171
Neutral site-Avg/0	Game	-	0-0
Score by Periods	1st 2	nd OT O	T2 Totals
William and Mary	144 2	00 11	3 358
Onenante	100 0	00 44	0 400

182 200 11 9 402

Opponents

_	Date	Opponent		Score	Att.
	11/14/08	at Penn State	L	51-65	8026
	11/16/08	at Ohio University	L	55-74	3846
^	11/29/08	at Liberty	Lot	74-80	934
	12/02/08	at Loyola	L	61-64	1517
*	01/03/09	at Northeastern	L	44-60	1023
*	01/07/08	at UNC Wilmington	W	73-59	3682

2008-09 William & Mary Men's Basketball William and Mary Combined Team Statistics (as of Jan 07, 2009) Games won

	RECO	RD:		ov	ERAI	LL	Н	OME		A	WAY			NEUI	ГRA	L	_				
	ALL G	AMES			6-0			4-0			1-0			1.	-0						
		ERENCE			1-0			0-0			1-0			0-	-0						
	NON-C	CONFER	ENCE		5-0			4-0			0-0			1-	-0						
				Total		3-Poi	int	F-Thr	ow	F	Rebou	unds									
##	Player	gp-gs	min avg			3fg-fga	3fg%		ft%	off	def		avg	pf	dq	а	to	blk	stl	pts	avg
02	Schneider, David	6-6	204 34.0	29-69	.42	17-41	.41	27-30	.90	1	18	19	3.2	12	0	24	7	1	9	102	17.0
22	Sumner, Danny	6-6	185 30.8	34-70	.48	11-28	.39	10-22	.45	6	19	25	4.2	7	0	6	18	2	4	89	14.8
04	Smith, Alex	3-1	41 13.7	12-15	.80	2-2	1.000	9-12	.75	7	6	13	4.3	4	0	1	2	0	2	35	11.7
24	McCurdy, Sean	2-2	58 29.0	6-12	.50	1-4	.25	6-8	.75	3	3	6	3.0	2	0	11	4	0	4	19	9.5
20	McDowell, Quinn	6-0	135 22.5	18-30	.60	1-8	.12	11-13	.84	8	19	27	4.5	7	0	5	10	0	5	48	8.0
03	Darnell, Chris	5-5	131 26.2	11-24	.45	3-11	.27	9-10	.90	10	22	32	6.4	12	0	17	10	1	2	34	6.8
15	Stein, Peter	6-6	145 24.2	14-25	.56	1-4	.25	7-8	.87	4	19	23	3.8	16	0	13	8	4	4	36	6.0
01	Brown, Kendrix	5-4	11923.8	6-18	.33	3-6	.50	8-12	.66	4	15	19	3.8	5	0	11	7	2	3	23	4.6
12	McFadden, Matt	6-0	102 17.0	11-23	.47	4-11	.36	1-2	.50	2	10	12	2.0	4	0	8	12	1	3	27	4.5
45	Kitts, Marcus	6-0	58 9.7	9-17	.52	0-0	.00	3-9	.33	6	8	14	2.3	8	0	5	2	2	2	21	3.5
00	Hess, Steven	4-0	21 5.3	4-9	.44	0-0	.00	2-2	1.000	6	4	10	2.5	7	0	1	2	2	1	10	2.5
	Team									9	8	17		1			2				
	Total	6	1200	154-312	.49	43-115	.37	93-128	.72	66	151	217	36.2	85	0	102	84	15	39	444	74.0
	Opponents	6	1200	133-329	.40	34-110	.30	37-62	.59	60	113	173	28.8	117	4	72	93	14	46	337	56.2

TEAM STATISTICS	W&M	OPP
SCORING	444	337
Points per game	74.0	56.2
Scoring margin	+17.8	-
FIELD GOALS-ATT	154-312	133-329
Field goal pct	.494	.404
3 POINT FG-ATT	43-115	34-110
3-point FG pct	.374	.309
3-pt FG made per gam	7.2	5.7
FREE THROWS-ATT	93-128	37-62
Free throw pct	.727	.597
F-Throws made per ga	15.5	6.2
REBOUNDS	217	173
Rebounds per game	36.2	28.8
Rebounding margin	+7.3	-
ASSISTS	102	72
Assists per game	17.0	12.0
TURNOVERS	84	93
Turnovers per game	14.0	15.5
Turnover margin	+1.5	-
Assist/turnover ratio	1.2	0.8
STEALS	39	46
Steals per game	6.5	7.7
BLOCKS	15	14
Blocks per game	2.5	2.3
ATTENDANCE	5741	4746
Home games-Avg/Gam	4-1435	1-3682
Neutral site-Avg/Game	-	1-1064

_	Date	Opponent		Score	Att.
	11/19/08	NORFOLK STATE	W	74-58	2022
	11/25/08	RADFORD	W	73-53	665
۸	11/28/08	vs South Carolina State	W	74-63	1064
	12/20/08	HAVERFORD	W	83-50	971
	12/31/08	HARVARD	W	67-54	2083
*	01/07/08	at UNC Wilmington	W	73-59	3682

Score by Periods	1st	2nd	Totals
William and Mary	199	245	444
Opponents	166	171	337

2008-09 William & Mary Men's Basketball William and Mary Combined Team Statistics (as of Jan 07, 2009) Games lost

	RECORD:			OVERALL H			OME	ME AWAY					_								
	ALL G	AMES			0-8			0-3			0-5			0	-0						
	CONFI	ERENCE	3		0-3			0-2			0-1			0-0							
	NON-C	CONFER	ENCE		0-5			0-1			0-4			0	-0						
				Tota		3-Po	int	F-Thr	ow	F	Rebo	unds									
##	Player	gp-gs	min avg	fg-fga	fg%	3fg-fga	3fg%	ft-fta	ft%	off	def	tot	avg	pf	dq	а	to	blk	stl	pts	avg
22	Sumner, Danny	8-8	301 37.6	47-120	.39	19-57	.33	20-32	.62	7	31	38	4.8	19	0	10	8	4	6	133	16.6
02	Schneider, David	8-8	263 32.9	30-102	.29	24-76	.31	15-17	.88	5	14	19	2.4	23	1	20	13	0	9	99	12.4
20	McDowell, Quinn	8-1	215 26.9	26-48	.54	4-12	.33	11-13	.84	14	18	32	4.0	6	0	9	6	0	4	67	8.4
15	Stein, Peter	8-8	209 26.1	19-45	.42	1-7	.14	15-23	.65	15	25	40	5.0	25	1	11	22	4	5	54	6.8
24	McCurdy, Sean	6-4	159 26.5	13-27	.48	3-7	.42	4-5	.80	2	16	18	3.0	15	0	18	21	0	6	33	5.5
03	Darnell, Chris	7-6	185 26.4	10-26	.38	4-16	.25	6-6	1.000	11	16	27	3.9	16	1	10	9	3	2	30	4.3
04	Smith, Alex	2-1	27 13.5	2-6	.33	0-1	.00	4-8	.50	2	2	4	2.0	2	0	1	1	0	0	8	4.0
45	Kitts, Marcus	8-0	98 12.3	12-25	.48	0-0	.00	3-11	.27	12	11	23	2.9	10	1	5	13	3	5	27	3.4
01	Brown, Kendrix	8-4	133 16.6	6-20	.30	2-6	.33	2-5	.40	7	17	24	3.0	18	0	14	13	2	6	16	2.0
12	McFadden, Matt	8-0	110 13.8	7-22	.31	1-9	.11	0-1	.00	2	4	6	0.8	4	0	10	10	1	4	15	1.9
00	Hess, Steven	5-0	25 5.0	1-2	.50	0-0	.00	0-0	.00	1	1	2	0.4	2	0	2	4	1	1	2	0.4
	Team									16	17	33					2				
	Total	8	1725	173-443	.39	58-191	.30	80-121	.66	94	172	266	33.2	140	4	110	122	18	48	484	60.5
	Opponents	8	1725	202-447	.45	67-176	.38	102-146	.69	98	194	292	36.5	141	3	109	107	35	56	573	71.6

٨ * * *

TEAM STATISTICS W&M OF												
SCORING	484	573										
Points per game	60.5	71.6										
Scoring margin	-11.1	-										
FIELD GOALS-ATT	173-443	202-447										
Field goal pct	.391	.452										
3 POINT FG-ATT	58-191	67-176										
3-point FG pct	.304	.381										
3-pt FG made per gam	7.3	8.4										
FREE THROWS-ATT	80-121	102-146										
Free throw pct	.661	.699										
F-Throws made per ga	10.0	12.8										
REBOUNDS	266	292										
Rebounds per game	33.2	36.5										
Rebounding margin	-3.2	-										
ASSISTS	110	109										
Assists per game	13.8	13.6										
TURNOVERS	122	107										
Turnovers per game	15.3	13.4										
Turnover margin	-1.9	-										
Assist/turnover ratio	0.9	1.0										
STEALS	48	56										
Steals per game	6.0	7.0										
BLOCKS	18	35										
Blocks per game	2.3	4.4										
ATTENDANCE	6262	15346										
Home games-Avg/Gam	3-2087	5-3069										
Neutral site-Avg/Game	-	0-0										
Score by Periods 1st 2	nd OT OT	2 OT3 Total										

20 14 13

237 280 20 20 16

484

573

William and Mary 200 237

Opponents

Date	Opponent		Score	Att.
11/14/08	at Penn State	L	51-65	8026
11/16/08	at Ohio University	L	55-74	3846
11/22/08	NAVY	Lot	99-102	1867
11/29/08	at Liberty	Lot	74-80	934
12/02/08	at Loyola	L	61-64	1517
12/06/08	VCU	L	50-66	2318
01/03/09	at Northeastern	L	44-60	1023
1/5/09	OLD DOMINION	L	50-62	2077

2008-09 William & Mary Men's Basketball William and Mary Combined Team Statistics (as of Jan 07, 2009) Last Three Games

	RECORD:				VERAI	LL	Н	OME		A	WAY		NEU	TRA	L	_				
	ALL G	AMES			1-2			0-1		1-1		0-0								
	CONFE	ERENCE	2		1-2			0-1		1-1		0-0								
	NON-C	CONFER	ENCE	0-0				0-0			0-0		0	-0						
		[Tota		3-Poi	int	F-Thr	·0₩		ebou	unde								
	Diavar	~~ ~~	min over				-							al a.	_	40	6 11/	~	-	
<u>##</u>	Player	gp-gs	min avg		<u> </u>	3fg-fga		ft-fta	ft%	off	def	tot avg		dq	<u>a</u>		blk	su	pts	avg
02	Schneider, David	3-3	90 30.0	-	.37	-	.43	7-8	.87	1	8	9 3.0	1	0	2	5	0	2	36	12.0
20	McDowell, Quinn	3-0	92 30.7	13-17	.76	0-1	.00	5-5	1.000	3	7	10 3.3	2	0	2	6	0	3	31	10.3
24	McCurdy, Sean	3-3	87 29.0	9-19	.47	2-5	.40	7-9	.77	1	7	8 2.7	6	0	9	9	0	3	27	9.0
22	Sumner, Danny	3-3	9431.3	6-27	.22	3-13	.23	9-11	.81	0	9	9 3.0	5	0	4	5	1	1	24	8.0
04	Smith, Alex	3-2	40 13.3	6-10	.60	1-2	.50	4-8	.50	3	3	6 2.0	3	0	2	2	0	0	17	5.7
15	Stein, Peter	3-3	83 27.7	5-15	.33	0-1	.00	2-3	.66	3	7	10 3.3	10	0	4	5	3	1	12	4.0
01	Brown, Kendrix	3-0	33 11.0	2-4	.50	2-3	.66	4-4	1.000	1	2	3 1.0	3	0	1	2	1	1	10	3.3
12	McFadden, Matt	3-0	28 9.3	2-4	.50	0-1	.00	0-0	.00	1	2	3 1.0	0	0	4	1	0	2	4	1.3
45	Kitts, Marcus	3-0	13 4.3	2-2	1.000	0-0	.00	0-0	.00	0	1	1 0.3	0	0	0	1	2	1	4	1.3
00	Hess, Steven	2-0	17 8.5	1-1	1.000	0-0	.00	0-0	.00	2	2	4 2.0	3	0	2	1	2	1	2	1.0
03	Darnell, Chris	1-1	23 23.0	0-3	.00	0-1	.00	0-0	.00	1	2	3 3.0	3	0	0	1	0	0	0	0.0
	Team									1	6	7				2				
	Total	3	600	57-131	.43	15-43	.34	38-48	.79	17	56	73 24.3	42	0	30	40	9	15	167	55.7
	Opponents	3	600	65-155	.41	26-66	.39	25-35	.71	39	63	10234.0	51	2	41	42	11	20	181	60.3

TEAM STATISTICS	W&M	OPP	Date	Opponent		Score	Att.
SCORING	167	181	* 01/03/0	9 at Northeastern	L	44-60	1023
Points per game	55.7	60.3	* 1/5/09	OLD DOMINION	L	50-62	2077
Scoring margin	-4.7	-	* 01/07/0	8 at UNC Wilmington	W	73-59	3682
FIELD GOALS-ATT	57-131	65-155	* Confor	ence game			
Field goal pct	.435	.419		Thanksgiving Classic (Lynch	burg Va)		
3 POINT FG-ATT	15-43	26-66	= 2.6011		baig, taij		
3-point FG pct	.349	.394					
3-pt FG made per gam	5.0	8.7					
FREE THROWS-ATT	38-48	25-35					
Free throw pct	.792	.714					
F-Throws made per ga	12.7	8.3					
REBOUNDS	73	102					
Rebounds per game	24.3	34.0					
Rebounding margin	-9.7	-					
ASSISTS	30	41					
Assists per game	10.0	13.7					
TURNOVERS	40	42					
Turnovers per game	13.3	14.0					
Turnover margin	+0.7	-					
Assist/turnover ratio	0.8	1.0					
STEALS	15	20					
Steals per game	5.0	6.7					
BLOCKS	9	11					
Blocks per game	3.0	3.7					
ATTENDANCE	2077	4705					
Home games-Avg/Gam	1-2077	2-2352					
Neutral site-Avg/Game	-	0-0					
Score by Periods 1st	2nd Totals						
William and Mary 71	96 167						
Opponents 83	98 181						

2008-09 William & Mary Men's Basketball William and Mary Combined Team Statistics (as of Jan 07, 2009) Last Six Games

	RECORD:			OV	ERA	LL	Н	OME		A	WAY		NEU	JTRA	L					
	ALL G	AMES			3-3			2-2		1-1			0-0							
		ERENCE			1-3			0-2		1-1			0-0							
	NON-C	CONFER	RENCE		2-0			2-0			0-0			0-0						
				Total		3-Poi	nt	F-Thr	ow	F	Rebou	unds								
##	Player	gp-gs	min avg			3fg-fga	3fg%	ft-fta	ft%	off	def	tot av	g pf	dq	а	to	blk	stl	pts	avg
02	Schneider, David	6-6	192 32.0	25-67	.37	14-38	.36	9-10	.90	4	18	22 3.	79	0	14	9	0	4	73	12.2
22	Sumner, Danny	6-6	182 30.3	19-63	.30	7-29	.24	14-23	.60	3	13	16 2.	7 10	0	6	10	3	3	59	9.8
20	McDowell, Quinn	6-1	167 27.8	20-33	.60	0-5	.00	14-17	.82	11	20	31 5.	23	0	7	9	0	7	54	9.0
04	Smith, Alex	5-2	68 13.6	14-21	.66	2-3	.66	13-20	.65	9	8	17 3.	46	0	2	3	0	2	43	8.6
24	McCurdy, Sean	5-4	134 26.8	13-27	.48	3-8	.37	8-10	.80	3	10	13 2.	69	0	18	14	0	7	37	7.4
15	Stein, Peter	6-6	156 26.0	15-31	.48	0-2	.00	5-11	.45	9	22	31 5.	2 15	0	12	11	5	4	35	5.8
03	Darnell, Chris	4-3	92 23.0	10-19	.52	0-4	.00	3-3	1.000	5	15	20 5.	09	0	8	7	1	1	23	5.8
12	McFadden, Matt	6-0	69 11.5	8-13	.61	2-4	.50	0-0	.00	2	4	61.	0 2	0	5	8	0	3	18	3.0
01	Brown, Kendrix	5-2	77 15.4	3-12	.25	2-3	.66	7-8	.87	5	6	11 2.	27	0	5	7	2	3	15	3.0
45	Kitts, Marcus	6-0	42 7.0	4-11	.36	0-0	.00	0-4	.00	4	3	71.	21	0	1	3	3	3	8	1.3
00	Hess, Steven	3-0	21 7.0	1-6	.16	0-0	.00	0-0	.00	5	3	8 2.	74	0	2	1	2	1	2	0.7
	Team									7	11	18	1			3				
	Total	6	1200	132-303	.43	30-96	.31	73-106	.68	67	133	200 33.	3 76	0	80	85	16	38	367	61.2
	Opponents	6	1200	131-315	.41	51-131	.38	38-57	.66	61	122	183 30.	5 103	2	80	87	26	45	351	58.5

TEAM STATISTICS	W&M	OPP								
SCORING	367	351								
Points per game	61.2	58.5								
Scoring margin	+2.7	-								
FIELD GOALS-ATT	132-303	131-315								
Field goal pct	.436	.416								
3 POINT FG-ATT	30-96	51-131								
3-point FG pct	.313	.389								
3-pt FG made per gam	5.0	8.5								
FREE THROWS-ATT	73-106	38-57								
Free throw pct	.689	.667								
F-Throws made per ga	12.2	6.3								
REBOUNDS	200	183								
Rebounds per game	33.3	30.5								
Rebounding margin	+2.8	-								
ASSISTS	80	80								
Assists per game	13.3	13.3								
TURNOVERS	85	87								
Turnovers per game	14.2	14.5								
Turnover margin	+0.3	-								
Assist/turnover ratio	0.9	0.9								
STEALS	38	45								
Steals per game	6.3	7.5								
BLOCKS	16	26								
Blocks per game	2.7	4.3								
ATTENDANCE	7449	4705								
Home games-Avg/Gam	4-1862	2-2352								
Neutral site-Avg/Game	-	0-0								
Score by Periods 1st 2nd Totals										

171 180

367

351

William and Mary 175 192

Opponents

_	Date	Opponent		Score	Att.
*	12/06/08	VCU	L	50-66	2318
	12/20/08	HAVERFORD	W	83-50	971
	12/31/08	HARVARD	W	67-54	2083
*	01/03/09	at Northeastern	L	44-60	1023
*	1/5/09	OLD DOMINION	L	50-62	2077
*	01/07/08	at UNC Wilmington	W	73-59	3682

2008-09 William & Mary Men's Basketball William and Mary Combined Team Statistics (as of Jan 07, 2009) Last Nine Games

	RECO	RD:		OV	ERAI	LL	Н	OME		А	WAY			NEUI	ГRA	L	_				
	ALL G	AMES			4-5			2-2			1-3			1.	-0						
		ERENCE			1-3			0-2		1-1			0-0								
	NON-C	CONFER	ENCE		3-2			2-0			0-2			1-	-0						
				Total		3-Poi	-	F-Thr			Rebou										
<u>##</u>	Player	gp-gs	min avg	fg-fga	fg%	3fg-fga	3fg%	ft-fta	ft%	off	def	tot	avg	pf	dq	а	to	blk	stl	pts	avg
22	Sumner, Danny	9-9	295 32.8	43-115	.37	17-55	.30	17-35	.48	7	24	31	3.4	16	0	13	19	5	5	120	13.3
02	Schneider, David	9-9	298 33.1	38-108	.35	26-75	.34	18-21	.85	5	27	32	3.6	20	0	27	14	0	6	120	13.3
20	McDowell, Quinn	9-1	254 28.2	31-57	.54	2-13	.15	17-21	.81	19	26	45	5.0	7	0	11	10	0	8	81	9.0
04	Smith, Alex	5-2	68 13.6	14-21	.66	2-3	.66	13-20	.65	9	8	17	3.4	6	0	2	3	0	2	43	8.6
24	McCurdy, Sean	6-4	157 26.2	14-29	.48	4-9	.44	8-10	.80	4	12	16	2.7	13	0	21	15	0	9	40	6.7
15	Stein, Peter	9-9	226 25.1	22-41	.53	0-3	.00	9-15	.60	15	28	43	4.8	24	0	15	19	7	4	53	5.9
03	Darnell, Chris	7-6	166 23.7	13-29	.44	3-14	.21	5-5	1.000	12	24	36	5.1	16	1	14	8	2	2	34	4.9
45	Kitts, Marcus	9-0	99 11.0	14-30	.46	0-0	.00	5-14	.35	13	8	21	2.3	10	1	7	8	4	7	33	3.7
01	Brown, Kendrix	8-5	144 18.0	7-26	.26	4-9	.44	8-10	.80	7	19	26	3.3	14	0	11	11	2	4	26	3.3
12	McFadden, Matt	9-0	118 13.1	10-24	.41	2-10	.20	0-0	.00	4	7	11	1.2	5	0	13	14	0	5	22	2.4
00	Hess, Steven	5-0	25 5.0	1-6	.16	0-0	.00	2-2	1.000	5	4	9	1.8	4	0	2	2	3	1	4	0.8
	Team									19	15	34		1			4				
	Total	9	1850	207-486	.42	60-191	.31	102-153	.66	119	202	321	35.7	136	2	136	127	23	53	576	64.0
	Opponents	9	1850	208-488	.42	63-189	.33	79-121	.65	101	190	291	32.3	158	4	116	125	35	68	558	62.0

TEAM STATISTICS	W&M	OPP
SCORING	576	558
Points per game	64.0	62.0
Scoring margin	+2.0	-
FIELD GOALS-ATT	207-486	208-488
Field goal pct	.426	.426
3 POINT FG-ATT	60-191	63-189
3-point FG pct	.314	.333
3-pt FG made per gam	6.7	7.0
FREE THROWS-ATT	102-153	79-121
Free throw pct	.667	.653
F-Throws made per ga	11.3	8.8
REBOUNDS	321	291
Rebounds per game	35.7	32.3
Rebounding margin	+3.3	-
ASSISTS	136	116
Assists per game	15.1	12.9
TURNOVERS	127	125
Turnovers per game	14.1	13.9
Turnover margin	-0.2	-
Assist/turnover ratio	1.1	0.9
STEALS	53	68
Steals per game	5.9	7.6
BLOCKS	23	35
Blocks per game	2.6	3.9
ATTENDANCE	7449	8220
Home games-Avg/Gam	1 4-1862	4-1789
Neutral site-Avg/Game	-	1-1064
Score by Periods 1st	2nd OT O	T2 Totals
William and Mary 254	308 11	3 576

255 283 11 9

558

Opponents

_	Date	Opponent		Score	Att.
٨	11/28/08	vs South Carolina State	W	74-63	1064
۸	11/29/08	at Liberty	Lot	74-80	934
	12/02/08	at Loyola	L	61-64	1517
*	12/06/08	VCU	L	50-66	2318
	12/20/08	HAVERFORD	W	83-50	971
	12/31/08	HARVARD	W	67-54	2083
*	01/03/09	at Northeastern	L	44-60	1023
*	1/5/09	OLD DOMINION	L	50-62	2077
*	01/07/08	at UNC Wilmington	W	73-59	3682

2008-09 William & Mary Men's Basketball William and Mary Team High/Low Analysis (as of Jan 07, 2009) All games

William and Mary - TEAM GAME HIGHS

POINTS	99		NAVY (11/22/08)
	83		HAVERFORD (12/20/08)
	74		at Liberty (11/29/08)
	74		vs South Carolina State (11/28/08)
	74		NORFOLK STATE (11/19/08)
FIELD GOALS MADE	35		NAVY (11/22/08)
	33		HAVERFORD (12/20/08)
FIELD GOAL ATTEMPTS	74		NAVY (11/22/08)
	70		at Liberty (11/29/08)
FIELD GOAL PERCENTAGE	.574	(27-47)	at UNC Wilmington (01/07/08)
	.532	(33-62)	HAVERFORD (12/20/08)
3 PT FIELD GOALS MADE	14		NAVY (11/22/08)
	13		at Liberty (11/29/08)
3 PT FG ATTEMPTS	46		at Liberty (11/29/08)
	34		NAVY (11/22/08)
3 PT FG PERCENTAGE	.435	(10-23)	NORFOLK STATE (11/19/08)
	.417	(5-12)	at UNC Wilmington (01/07/08)
FREE THROWS MADE	28		RADFORD (11/25/08)
	15		at Northeastern (01/03/09)
	15		HARVARD (12/31/08)
	15		NAVY (11/22/08)
FREE THROW ATTEMPTS	32		RADFORD (11/25/08)
	22		NAVY (11/22/08)
FREE THROW PERCENTAGE	.875	(28-32)	RADFORD (11/25/08)
	.875	(14-16)	at UNC Wilmington (01/07/08)
REBOUNDS	50		HARVARD (12/31/08)
	49		at Liberty (11/29/08)
ASSISTS	23		HAVERFORD (12/20/08)
	23		at Liberty (11/29/08)
STEALS	16		HAVERFORD (12/20/08)
	9		RADFORD (11/25/08)
BLOCKED SHOTS	5		at UNC Wilmington (01/07/08)
	4		at Ohio University (11/16/08)
TURNOVERS	20		at Liberty (11/29/08)
	19		HARVARD (12/31/08)
	19		at Ohio University (11/16/08)
FOULS	27		at Liberty (11/29/08)
	26		NAVY (11/22/08)

2008-09 William & Mary Men's Basketball William and Mary High/Low Analysis (as of Jan 07, 2009) All games

Opponent - GAME HIGHS

POINTS	102		NAVY (11/22/08)
	80		at Liberty (11/29/08)
	74		at Ohio University (11/16/08)
	66		VCU (12/06/08)
	65		at Penn State (11/14/08)
FIELD GOALS MADE	34		NAVY (11/22/08)
	27		at Ohio University (11/16/08)
FIELD GOAL ATTEMPTS	75		NAVY (11/22/08)
	63		at Liberty (11/29/08)
FIELD GOAL PERCENTAGE	.491	(27-55)	at Ohio University (11/16/08)
	.491	(26-53)	vs South Carolina State (11/28/08)
3 PT FIELD GOALS MADE	14		NAVY (11/22/08)
	13		VCU (12/06/08)
3 PT FG ATTEMPTS	36		NAVY (11/22/08)
	31		at UNC Wilmington (01/07/08)
3 PT FG PERCENTAGE	.615	(8-13)	at Ohio University (11/16/08)
	.500	(13-26)	VCU (12/06/08)
FREE THROWS MADE	23		at Liberty (11/29/08)
	20		NAVY (11/22/08)
FREE THROW ATTEMPTS	32		at Liberty (11/29/08)
	29		NAVY (11/22/08)
FREE THROW PERCENTAGE	.818	(9-11)	RADFORD (11/25/08)
	.750	(12-16)	at Ohio University (11/16/08)
	.750	(6-8)	at UNC Wilmington (01/07/08)
REBOUNDS	50		NAVY (11/22/08)
	41		at Loyola (12/02/08)
ASSISTS	19		NAVY (11/22/08)
	17		OLD DOMINION (1/5/09)
	17		at Ohio University (11/16/08)
STEALS	11		HARVARD (12/31/08)
	11		NORFOLK STATE (11/19/08)
BLOCKED SHOTS	7		HARVARD (12/31/08)
	7		VCU (12/06/08)
TURNOVERS	20		HAVERFORD (12/20/08)
	20		RADFORD (11/25/08)
FOULS	29		RADFORD (11/25/08)
	21		NAVY (11/22/08)

2008-09 William & Mary Men's Basketball William and Mary High/Low Analysis (as of Jan 07, 2009) All games

William and Mary - GAME LOWS

POINTS	44		at Northeastern (01/03/09)
FOINTS	50		VCU (12/06/08)
	50		OLD DOMINION (1/5/09)
	51		at Penn State (11/14/08)
	55		
			at Ohio University (11/16/08)
FIELD GOALS MADE	13		at Northeastern (01/03/09)
	17		OLD DOMINION (1/5/09)
FIELD GOAL ATTEMPTS	38		at Northeastern (01/03/09)
	46	(10.55)	OLD DOMINION (1/5/09)
FIELD GOAL PERCENTAGE	.327	(18-55)	VCU (12/06/08)
	.342	(13-38)	at Northeastern (01/03/09)
3 PT FIELD GOALS MADE	3		at Ohio University (11/16/08)
	3		at Northeastern (01/03/09)
3 PT FG ATTEMPTS	11		HARVARD (12/31/08)
	12		at UNC Wilmington (01/07/08)
3 PT FG PERCENTAGE	.211	(4-19)	VCU (12/06/08)
	.231	(3-13)	at Ohio University (11/16/08)
	.231	(3-13)	at Northeastern (01/03/09)
FREE THROWS MADE	4		at Penn State (11/14/08)
	7		at Liberty (11/29/08)
FREE THROW ATTEMPTS	7		at Penn State (11/14/08)
	9		at Liberty (11/29/08)
FREE THROW PERCENTAGE	.526	(10-19)	HAVERFORD (12/20/08)
	.556	(10-18)	at Loyola (12/02/08)
	.556	(10-18)	VCU (12/06/08)
REBOUNDS	23		at Northeastern (01/03/09)
	24		at UNC Wilmington (01/07/08)
ASSISTS	8		at Ohio University (11/16/08)
	8		at Northeastern (01/03/09)
	8		OLD DOMINION (1/5/09)
STEALS	1		HARVARD (12/31/08)
	3		vs South Carolina State (11/28/08)
BLOCKED SHOTS	0		at Penn State (11/14/08)
	1		RADFORD (11/25/08)
TURNOVERS	9		at Loyola (12/02/08)
	10		RADFORD (11/25/08)
FOULS	9		HAVERFORD (12/20/08)
	12		VCU (12/06/08)
	12		at UNC Wilmington (01/07/08)
	12		

2008-09 William & Mary Men's Basketball William and Mary High/Low Analysis (as of Jan 07, 2009) All games

Opponent - GAME LOWS

POINTS	50		HAVERFORD (12/20/08)
101115	53		RADFORD (11/25/08)
	54		HARVARD (12/31/08)
	58		NORFOLK STATE (11/19/08)
	59		at UNC Wilmington (01/07/08)
FIELD GOALS MADE	20		RADFORD (11/25/08)
	20		HARVARD (12/31/08)
	21		at UNC Wilmington (01/07/08)
FIELD GOAL ATTEMPTS	47		at Northeastern (01/03/09)
	48		RADFORD (11/25/08)
	48		VCU (12/06/08)
FIELD GOAL PERCENTAGE	.350	(21-60)	HARVARD (12/31/08)
	.377	(23-61)	NORFOLK STATE (11/19/08)
3 PT FIELD GOALS MADE	3		vs South Carolina State (11/28/08)
	4		NORFOLK STATE (11/19/08)
	4		RADFORD (11/25/08)
	4		at Loyola (12/02/08)
3 PT FG ATTEMPTS	12		vs South Carolina State (11/28/08)
	13		at Ohio University (11/16/08)
	13		RADFORD (11/25/08)
3 PT FG PERCENTAGE	.167	(5-30)	at Liberty (11/29/08)
	.250	(3-12)	vs South Carolina State (11/28/08)
	.250	(4-16)	at Loyola (12/02/08)
FREE THROWS MADE	1		HAVERFORD (12/20/08)
	5		HARVARD (12/31/08)
FREE THROW ATTEMPTS	2		HAVERFORD (12/20/08)
	8		at UNC Wilmington (01/07/08)
FREE THROW PERCENTAGE	.500	(1-2)	HAVERFORD (12/20/08)
	.500	(8-16)	NORFOLK STATE (11/19/08)
	.500	(8-16)	vs South Carolina State (11/28/08)
REBOUNDS	25		HAVERFORD (12/20/08)
	26		HARVARD (12/31/08)
ASSISTS	8		NORFOLK STATE (11/19/08)
	9		at Liberty (11/29/08)
	9		at Northeastern (01/03/09)
STEALS	2		RADFORD (11/25/08)
	6		VCU (12/06/08)
	6		OLD DOMINION (1/5/09)
	6		at UNC Wilmington (01/07/08)
BLOCKED SHOTS	1		RADFORD (11/25/08)
	1		at Liberty (11/29/08)
	1		HAVERFORD (12/20/08)
	1		at UNC Wilmington (01/07/08)
TURNOVERS	9		at Northeastern (01/03/09)
	11		NORFOLK STATE (11/19/08)
FOULS	13		at Penn State (11/14/08)
	15		OLD DOMINION (1/5/09)

2008-09 William & Mary Men's Basketball William and Mary Player High/Low Analysis (as of Jan 07, 2009) All games

William and Mary - INDIVIDUAL GAME HIGHS

Points	31		Schneider, David vs Navy (11/22/08)
	30		Sumner, Danny vs Navy (11/22/08)
	24		Sumner, Danny vs Norfolk State (11/19/08)
	23		Schneider, David at Liberty (11/29/08)
	23		Sumner, Danny at Liberty (11/29/08)
Field Goals Made	11		Sumner, Danny vs Navy (11/22/08)
	10		Sumner, Danny at Liberty (11/29/08)
Field Goal Att.	23		Schneider, David at Liberty (11/29/08)
	23		Schneider, David vs Navy (11/22/08)
FG Pct (min 5 made)	1.000	(6-6)	Smith, Alex vs Haverford (12/20/08)
	.857	(6-7)	McDowell, Quinn at UNC Wilmington (01/07/08)
3-Point FG Made	7	(0 /)	Schneider, David at Liberty (11/29/08)
5 Tome To Mude	7		Schneider, David us Navy (11/22/08)
3-Point FG Att.	23		Schneider, David at Liberty (11/29/08)
5 Folint FO Ant.	15		Schneider, David us Navy (11/22/08)
3-Pt FG Pct (min 2 made)	.667	(2-3)	Darnell, Chris vs Radford (11/25/08)
3-1 (1 G I et (IIIII 2 IIIade)	.625	(5-8)	Schneider, David vs South Carolina State (11/28/08)
Free Throws Made	.025	(5-8)	Sumner, Danny at Northeastern (01/03/09)
The Throws Made	8		Darnell, Chris vs Radford (11/25/08)
	8		Schneider, David vs Radford (11/25/08)
Free Throw Att.	11		Summer, Danny at Northeastern (01/03/09)
File Throw Att.	9		
FT Pct (min 3 made)		(0,0)	Darnell, Chris vs Radford (11/25/08)
F1 Pct (min 3 made)	1.000	(8-8)	Schneider, David vs Radford (11/25/08)
	1.000	(6-6)	Stein, Peter vs Radford (11/25/08)
	1.000	(6-6)	Schneider, David vs Navy (11/22/08)
	1.000	(5-5)	Schneider, David at UNC Wilmington (01/07/08)
	1.000	(4-4)	Brown, Kendrix at UNC Wilmington (01/07/08)
	1.000	(4-4)	McDowell, Quinn at Northeastern (01/03/09)
	1.000	(4-4)	Stein, Peter at Loyola (12/02/08)
	1.000	(3-3)	McDowell, Quinn vs Harvard (12/31/08)
Rebounds	11		Stein, Peter vs VCU (12/06/08)
	11		Sumner, Danny vs Navy (11/22/08)
Assists	8		McCurdy, Sean vs Haverford (12/20/08)
	7		Schneider, David at Liberty (11/29/08)
a 1	7		McCurdy, Sean at Penn State (11/14/08)
Steals	4		Schneider, David vs Radford (11/25/08)
	3		McCurdy, Sean vs Haverford (12/20/08)
	3		McDowell, Quinn vs Haverford (12/20/08)
	3		Stein, Peter vs Haverford (12/20/08)
	3		Kitts, Marcus at Loyola (12/02/08)
	3		Schneider, David vs Navy (11/22/08)
	3		Schneider, David at Ohio University (11/16/08)
Blocked Shots	2		Stein, Peter at UNC Wilmington (01/07/08)
	2		Hess, Steven at UNC Wilmington (01/07/08)
-	2		Darnell, Chris at Ohio University (11/16/08)
Turnovers	6		Sumner, Danny vs South Carolina State (11/28/08)
	5		Stein, Peter at Liberty (11/29/08)
	5		Brown, Kendrix vs Navy (11/22/08)
	5		McCurdy, Sean at Ohio University (11/16/08)
	5		McCurdy, Sean at Penn State (11/14/08)
Fouls	5		Darnell, Chris at Liberty (11/29/08)
	5		Kitts, Marcus at Liberty (11/29/08)
	5		Stein, Peter vs Navy (11/22/08)

5

2008-09 William & Mary Men's Basketball William and Mary Opponent High/Low Analysis (as of Jan 07, 2009) All games

OPPONENT INDIVIDUAL GAME HIGHS

Points	32		DELOACH, Michael vs Norfolk State (11/19/08)
	26		Kina, Kaleo vs Navy (11/22/08)
	26		Harris, Chris vs Navy (11/22/08)
	22		Janning, Matt at Northeastern (01/03/09)
	22		SMITH, Anthony at Liberty (11/29/08)
Field Goals Made	12		DELOACH, Michael vs Norfolk State (11/19/08)
	9		CERASOLI, Justin at Loyola (12/02/08)
	9		CURRY, Seth at Liberty (11/29/08)
	9		FLAGLER, Jason vs South Carolina State (11/28/08)
Field Goal Att.	23		DELOACH, Michael vs Norfolk State (11/19/08)
	19		CURRY, Seth at Liberty (11/29/08)
FG Pct (min 5 made)	1.000	(5-5)	Veazey, Mark vs Navy (11/22/08)
	.778	(7-9)	Janning, Matt at Northeastern (01/03/09)
	.778	(7-9)	Rodriguez, Joey vs VCU (12/06/08)
3-Point FG Made	6		Rodriguez, Joey vs VCU (12/06/08)
	6		Harris, Chris vs Navy (11/22/08)
	6		Teague, Adam vs Navy (11/22/08)
3-Point FG Att.	14		Harris, Chris vs Navy (11/22/08)
	12		Tomko, Chad at UNC Wilmington (01/07/08)
	12		Teague, Adam vs Navy (11/22/08)
3-Pt FG Pct (min 2 made)	1.000	(2-2)	ORR, Justin at Ohio University (11/16/08)
	.857	(6-7)	Rodriguez, Joey vs VCU (12/06/08)
Free Throws Made	9	(0 /)	SMITH, Anthony at Liberty (11/29/08)
	9		Kina, Kaleo vs Navy (11/22/08)
Free Throw Att.	13		SMITH, Anthony at Liberty (11/29/08)
	10		Harris, Chris vs Navy (11/22/08)
	10		Kina, Kaleo vs Navy (11/22/08)
FT Pct (min 3 made)	1.000	(6-6)	PARAKHOUSKI, Artsiom vs Radford (11/25/08)
	1.000	(5-5)	SANDERS, Jesse at Liberty (11/29/08)
	1.000	(4-4)	Battle, Talor at Penn State (11/14/08)
	1.000	(3-3)	Janning, Matt at Northeastern (01/03/09)
	1.000	(3-3)	ALLEN, Michael at Ohio University (11/16/08)
Rebounds	12	(0,0)	Cornley, Jamelle at Penn State (11/14/08)
	11		Finney, Ben vs Old Dominion (1/5/09)
	11		POLKA, Andy at Loyola (12/02/08)
Assists	7		Greg Rosnick vs Haverford (12/20/08)
1 1001010	6		Lin, Jeremy vs Harvard (12/31/08)
	6		Maynor, Eric vs VCU (12/06/08)
Steals	5		WORSLEY, Kevin vs Norfolk State (11/19/08)
	4		Kenyi, Max vs Harvard (12/31/08)
	4		SANDERS, Jesse at Liberty (11/29/08)
Blocked Shots	3		Adako, Manny at Northeastern (01/03/09)
Biothed Biots	3		Kenyi, Max vs Harvard (12/31/08)
	3		Lin, Jeremy vs Harvard (12/31/08)
	3		Sanders, Larry vs VCU (12/06/08)
	3		Pishchalnikov, K. vs VCU (12/06/08)
	3		CERASOLI, Justin at Loyola (12/02/08)
Turnovers	7		Teague, Adam vs Navy (11/22/08)
Turno voro	6		Tomko, Chad at UNC Wilmington (01/07/08)
Fouls	5		Tomko, Chad at UNC Wilmington (01/07/08)
1 0010	5		Alvarez, Chris at Northeastern (01/03/09)
	5		SMITH, Anthony at Liberty (11/29/08)
	5		WILLIAMS, Jimmy vs South Carolina State (11/28/08)
	5		(11/20/00)

5	THOMAS, Kenny vs Radford (11/25/08)
5	LYNCH-FLOHR, Joey vs Radford (11/25/08)
5	Avworo, O.J. vs Navy (11/22/08)