# K E T B

CHRIS DA

# MBB CONTACT/ASSOCIATE SID: KRIS SEARS

# PHONE: 757-221-3368

Game #16

W, 83-50

W, 67-54

# 2008-09 W&M Men's Basketball Schedule

Overall: 6-9 Home: 4-4 Away: 1-5 Conference: 1-4

NOV	EMBER	
14	at Penn State TV: BTN	L, 51-65
16	at Ohio	L, 55-74
<b>19</b>	NORFOLK STATE	<b>W, 74-58</b>
22	NAVY	<b>L, 99-102 3 OT</b>
25	RADFORD	<b>W, 73-53</b>
28	vs. South Carolina State ^	W, 74-63
29	at Liberty ^	L, 74-80 2OT
<b>DEC</b> 2	EMBER at Loyola (Chicago) TV: ESPN Full	

# IANIIADV

20

31

HAVERFORD

HARVARD

JANU	JAKI	
3	at Northeastern *	L, 44-60
5	OLD DOMINION *	L, 50-62
7	at UNCW * TV: ESPN Regional/MASN	W, 73-59
10	JAMES MADISON *	L, 65-74
14	GEORGE MASON *	7 PM
17	at Delaware * TV: CSN-MA, CSN-P, CSS	12 PM
21	at Hofstra *	7 PM
24	at Drexel *	4 PM
28	TOWSON *	7 PM
31	GEORGIA STATE * TV: CSS, WSKY	5 PM

# **FEBRUARY**

4	NORTHEASTERN * TV: CSN-NE, WSKY	7 PM
7	at VCU *	7:30 PM
11	UNCW *	7 PM
14	at James Madison *	7 PM
18	at Towson *	7 PM
21	ESPNU BRACKETBUSTER	
25	at Old Dominion *	7 PM
28	DREXEL *	7 PM

# MARCH

CAA Tournament First Round (Richmond, Va.) 6

- CAA Tournament Quarterfinals (Richmond, Va.) 7
- 8 CAA Tournament Semifinals (Richmond, Va.)
- 9 CAA Tournament Final (Richmond, Va.)

^ Liberty Thanksgiving Tournament (Lynchburg, Va.)

- \* Colonial Athletic Association game
- BTN Big Ten Network
- CSN-MA Comcast SportsNet Mid-Atlantic CSN-P - Comcast SportsNet Philadelphia
- CSN-NE Comcast SportsNet New England
- MASN Mid-Atlantic Sports Network
- CSS Comcast/Charter Sports Southeast
- WSKY WSKY-TV (Hampton Roads) Channel 4
- Home Games are in BOLD CAPS and played at Kaplan Arena

# WILLIAM AND MARY TRIBE (6-9, 1-4 CAA) vs. GEORGE MASON PATRIOTS (12-3, 5-0 CAA)

Williamsburg, Va. |

STEIN

EMAIL: KASEAR@WM.EDU

Kaplan Arena

Wednesday Т January 14, 2009 Т 7 PM

# W&M HOSTS CAA LEADING GEORGE MASON IN TITLE GAME REMATCH

Fax: 757-221-3412

The William and Mary men's basketball team will wrap up a brief two-game homestand against CAA leading George Mason on Wednesday, Jan. 14. Tip-off is slated for 7 p.m. at Kaplan Arena. The midweek tilt will be a rematch of last season's CAA Championship game and the only meeting between the two Virginia schools during the regular season.

W&M is coming off a 74-65 loss to James Madison on Jan. 10. The Green and Gold jumped out to a 14-point first-half lead, but the Dukes shot 64.3 percent from the floor in the second half and connected on 27-of-30 from the foul line to overcome the deficit. Junior Danny Sumner led the College with 16 points and eight rebounds, while connecting on a trio of 3-pointers. Junior David Schneider and freshman Kendrix Brown rounded out the double-digit scorers for the Tribe at 11 and 10 points, respectively. Mason improved to 5-0 in CAA play with a 61-53 win over Old Dominion on Jan. 10. Three Patriot players scored in double figures led by the double-double of CAA Player of the Week Darryl Monroe, who had 14 points and 14 rebounds.

Fans can catch all the action on the Tribe Radio Network with Jay Colley, Bill McDonald and Charlie Woollum on the call. The broadcast can also be heard live over the Internet at TribeAthletics.com. Live stats will be available at the home for Tribe Sports.

# STORY LINES

- Over the last seven games, the Tribe is holding opponents to just 16.3 points per game in the paint, while scoring 27.4 per contest on the offensive end. W&M has not allowed an opponent to scored more than 18 points in the paint over the last seven games, including all five CAA affairs.

- The game against Mason will be W&M's last before a three-game CAA road trip. W&M is the only school in the league to have a pair of three-game league road trips this season.

# **PROBABLE STARTING LINEUPS**

# WILLIAM AND MARY TRIBE

Pos.	No.	Name	Ht.	Wt.	CI./EI.	PPG	APG	RPG Other
G	24	Sean McCurdy	6-1	184	Sr./Jr.	6.1	3.7	2.7
G	2	David Schneider	6-3	187	Jr./Jr.	14.1	3.1	2.7 .885 FT%
G	22	Danny Sumner	6-7	215	Jr./Jr.	15.9	1.1	4.7 .355 3FG%
F	4	Alex Smith	6-5	250	Sr./Jr.	8.2	0.3	4.0
F	15	Peter Stein	6-9	240	Sr./Sr.	6.5	1.7	4.5
GEOR	GE M/	ason <b>P</b> atriots						
Pos.	No.	Name	Ht.	Wt.	CI./EI.	PPG	APG	RPG Other
F	32	Darryl Monroe	6-7	275	5th/Sr.	10.6	2.1	8.9 .646 FG%
F	33	Louis Birdsong	6-6	230	Jr./Jr.	7.7	0.4	3.4 1.2 BPG
G	1	Dre Smith	6-0	185	Sr./Sr.	8.3	1.4	3.3
G	20	Cam Long	6-4	187	So./So.	11.7	4.3	3.5
G	23	John Vaughan	6-3	179	5th/Sr.	11.1	2.1	3.9 .406 3FG%



#### **SCOUTING GEORGE MASON**

George Mason enters the game with the Tribe at a perfect 5-0 in CAA action and 12-3 overall. It marks the second time in school history that Mason is 5-0 in league play, and it also is the best overall start for the Patriots since the 1983-84 season. Most recently, Mason defeated Old Dominion, 61-53, at home after a 71-59 win at Towson and a 58-52 victory over Georgia State last week.

While the Patriots average 69.2 points per game, their calling card in 2008-09 has been defense. Mason leads the CAA and ranks 28th nationally, allowing opponents to score only 59.9 points per game. The Patriots also rank second in the league in field goal (.399) and 3-point percentage defense (.309). Mason's field goal percentage defense is the 56th best in the country. Offensively, Mason ranks third in the CAA in 3-point field goal percentage and overall field goal percentage. In league game's alone, the Patriots lead the league in field goal percentage, shooting nearly 50 percent from the floor.

Sophomore guard Cam Long tops the Patriots in scoring at 11.7 per game, leading a balanced attack. In total, Mason has seven players averaging nearly seven points per game. Along with his scoring abilities, Long leads the Patriots in assists per game at 3.5 and steals (16), while ranking second in rebounding at 4.3 per contest. Senior guard John Vaughan is second on the squad at 11.1 points per game and connects on 40.6 percent of his 3-point attempts. Reigning CAA Player of the Week Darryl Monroe averages nearly a double-double at 10.6 points and 8.9 rebounds per game. He is shooting a CAA-leading 64.6 percent from the floor. Last week in the three Patriot wins, Monroe registered three double-doubles, averaging 15 points and 11.7 rebounds per game.

The midweek meeting will be the first and only between W&M and Mason this season. Last season, the Patriots won both meetings between the squads, including the CAA Championship game, 68-59, last March in Richmond. During the regular season affair, the Patriots notched a 60-54 win at home.

# **TRIBE CAREER VS. GEORGE MASON**

CHRIS D	ARNEL	L												
Date	Starts	Min	FG-A	Pct	3FG-A	Pct	FT-A	Pct	O-D	Tot	Α	то	в	S Pts
1/12/06		18	1-2	.500	0-1	.000	0-0	.000	0-0	0	1	1	0	0 2
1/26/06		7	0-1	.000	0-0	.000	0-0	.000	1-0	1	0	0	0	0 0
1/3/07		11	1-5	.200	0-3	.000	0-0	.000	1-3	4	1	0	0	0 2
1/16/07		1	0-0	.000	0-0	.000	0-0	.000	0-0	0	0	0	0	0 0
2/27/08		21	0-1	.000	0-0	.000	0-0	.000	1-5	6	0	2	1	1 0
3/10/08		16	1-2	.500	0-1	.000	0-0	.000	0-3	3	0	0	0	0 2
Totals	6-0	74-12.3	3-11	.273	0-5	.000	0-0	.000	3-11	14-2.3	2	3	1	1 6-1.0
STEVEN	нсее													
Date	Starts	Min	FG-A	Pct	3FG-A	Pct	FT-A	Pct	O-D	Tot	Α	то	в	S Pts
2/27/08	Starts	5	1-1	1.000	0-0	.000	0-0	.000	0-0	0	õ	1	0	2 2
3/10/08		3	0-0	.000	0-0	.000	2-2	1.000	0-0 0-1	1	0	0	0	2 2
	2-0	8-4.0	1-1	1.000	0-0	.000	2-2	1.000	0-1 0-1	1-0.5	0	1	0	2 4-2.0
Totals	2-0	0-4.0	1-1	1.000	0-0	.000	2-2	1.000	0-1	1-0.5	U	1	U	2 4-2.0
MARCUS	s кіттs													
Date	Starts	Min	FG-A	Pct	3FG-A	Pct	FT-A	Pct	O-D	Tot	Α	то	в	S Pts
3/10/08		10	0-0	.000	0-0	.000	0-1	.000	1-1	2	0	0	0	0 0
Totals	1-0	10-10.0	0-0	.000	0-0	.000	0-1	.000	1-1	2-2.0	0	0	0	0 0-0.0
DAVID S	CHNEID	FR												
Date	Starts	Min	FG-A	Pct	3FG-A	Pct	FT-A	Pct	O-D	Tot	Α	то	в	S Pts
1/3/07	*	36	3-8	.375	2-6	.333		1.000	1-1	2	4	3	0	1 10
1/16/07	*	35	3-7	.429	2-5	.400	3-3	1.000	1-6	7	2	2	õ	0 11
2/27/08	*	35	7-14	.500	5-9	.556	0-0	.000	2-4	6	5	1	õ	1 19
3/10/08	*	37	2-9	.222	2-6	.333	6-7	.857	0-1	1	4	ò	õ	1 12
Totals	4-4	143-35.8	15-38	.395	11-26	.423	11-12		4-12	16-4.0	15	6	ŏ	3 52-13.0
ALEX SI													_	
Date	Starts	Min	FG-A	Pct	3FG-A	Pct	FT-A	Pct	O-D	Tot	Α	то	В	S Pts
1/12/06		11	1-1	1.000	0-0	.000	0-0	.000	0-0	0	0	0	1	0 2
1/26/06		9	1-2	.500	0-0	.000	0-0	.000	0-0	0	0	2	0	0 2
1/3/07		14	4-5	.800	0-0	.000	3-3	1.000	1-3	4	1	1	0	0 11
1/16/07		2	0-0	.000	0-0	.000	0-0	.000	0-0	0	0	1	0	0 0
Totals	4-0	36-9.0	6-8	.750	0-0	.000	3-3	1.000	1-3	4-1.0	1	4	1	0 15-3.8
PETER S	STEIN													
Date	Starts	Min	FG-A	Pct	3FG-A	Pct	FT-A	Pct	O-D	Tot	Α	то	в	S Pts
1/12/06		12	0-3	.000	0-1	.000	0-0	.000	0-1	1	1	1	0	0 0
1/26/06		17	2-5	.400	0-1	.000	0-0	.000	0-1	1	0	2	0	0 4
1/3/07	*	26	2-3	.667	0-0	.000	0-0	.000	1-2	3	1	0	0	0 4
1/16/07	*	28	4-8	.500	0-1	.000	0-0	.000	1-1	2	0	2	0	0 8
2/27/08	*	34	4-9	.444	0-2	.000	0-0	.000	0-1	1	2	3	0	0 8
3/10/08	*	17	2-6	.333	0-0	.000	0-0	.000	1-2	3	0	2	0	1 4
Totals	6-4	134-22.3	14-34	.412	0-5	.000	0-0	.000	3-8	11-1.8	4	10	0	0 28-4.7
DANNY	SUMNE	P												
Date	Starts	Min	FG-A	Pct	3FG-A	Pct	FT-A	Pct	O-D	Tot	Α	то	в	S Pts
2/27/08	*	28	3-5	.600	1-2	.500	3-4	.750	2-1	3	2	5	0	0 10
3/10/08	*	37	4-8	.500	2-4	.500	0-0	.000	4-3	7	0	4	õ	0 10
Totals	2-2	65-32.5	7-13	.538	3-6	.500	3-4	.750	6-4	10-5.0	2	9	ŏ	0 20-10.0

# **MEDIA INFORMATION**

# WILLIAM AND MARY SPORTS INFORMATION

Kris Sears, Assoc. Director (MBB Contact) Office: (757) 221-3368 Cell: (765) 860-1205 E-mail: kasear@wm.edu Fax: (757) 221-3412 Website: www.TribeAthletics.com

#### CAA TELEPHONIC PRESS CONFERENCES

Members of the media are invited to participate in the CAA weekly telephonic press conference series. The first call will occur on January 5 and run each Monday morning through March 2. CAA coaches will be available to answer questions beginning at 10:00 a.m. The phone number to take part in the call is 866-809-6768. Members of the media should contact Rob Washburn (804-754-1616 x19) at the CAA office with any questions. Comments from the call will also be available on the web at www.caasports.com on Monday afternoons.

10:00am	Tom Pecora, Hofstra
10:10am	Bill Coen, Northeastern
10:20am	Anthony Grant, VCU
10:30am	Blaine Taylor, ODU
10:40am	Tony Shaver, W&M
10:50am	Benny Moss, UNCW
11:00am	Matt Brady, JMU
11:10am	Jim Larranaga, MASON
11:20am	Pat Kennedy, Towson
11:30am	Monte' Ross, Delaware
11:40am	Bruiser Flint, Drexel
11:50am	Rod Barnes, Georgia State

#### WILLIAM AND MARY RADIO NETWORK

Teaming up once again to call all the action of Tribe basketball over the airwaves will be **Jay Colley**, **Charlie Woollum** and **Bill McDonald**. It is the 20th season for Colley and McDonald on the air together, while Woollum joins the crew for the fifth season.

The flagship stations for the radio network are WYTD, 92.3 FM, and WBACH, 107.9 FM. W&M games can be heard on all of the following stations:

WYTD (92.3 FM)	Williamsburg
WBACH (107.9 FM)	Williamsburg
WCLM (1450 AM)	Richmond
WBRG (1050 AM)	Lynchburg

Tribe basketball games can also be heard live via the Internet. Go to the W&M website: **www.TribeAthletics.com** and click on the "Live Audio" link for more information.

#### **ON THE INTERNET**

For complete coverage of all 23 of William and Mary's teams on the Internet, go to www.TribeAthletics. com. The official site of Tribe athletics features the most recent press releases, statistics and schedule information, as well as the latest basketball game notes and season updates.

#### VIA CELL PHONE

Fans can have final scores for all W&M sports sent as a text message to a cell phone. "eSCORES" is a free service available from Stretch Internet, the Tribe's Internet broadcast partner. To sign up for this service, go to the W&M web site: **www.TribeAthletics.com** and click on the "eSCORES" link at the top of the page.

# **TALE OF THE TAPE**

OveralL Stats	<b>W&amp;M</b>	Mason
Points Per Game	66.2	69.2
Opp. Points Per Game	65.6	59.9
Scoring Differential	+0.6	+9.3
Field Goal Percentage	.424	.456
Opp. Field Goal Percentage	.434	.399
3-Point Percentage	.318	.345
Opp. 3-Point Percentage	.355	.309
Free Throw Percentage	.702	.675
Opp. Free Throw Percentage	.697	.649
Rebounds Per Game	34.8	37.2
Off. Rebounds Per Game	11.9	12.1
Def. Rebounds Per Game	22.9	25.1
Opp. Reb. Per Game	33.1	33.3
Opp. Off. Reb. Per Game	10.9	12.1
Opp. Def. Reb. Per Game	22.2	21.2
Rebound Differential	+1.7	+3.9
Assists Per Game	14.9	13.5
Opp. Assists Per Game	13.1	12.4
Turnovers per game	14.7	12.5
Opp. Turnovers per game	14.7	13.6
Block Shots Per Game	2.3	3.7
Opp. Block Shots Per Game	3.5	5.9
Steals Per Game	6.5	5.7
Opp. Steals Per Game	7.0	2.7
CONFERENCE STATS	<b>W&amp;M</b>	Mason
Points Per Game	56.4	69.4
Opp. Points Per Game	64.2	55.8
Scoring Differential	-7.8	+13.6
Points Per Game	56.4	69.4
Opp. Points Per Game	64.2	55.8
Points Per Game	56.4	69.4
Opp. Points Per Game	64.2	55.8
Scoring Differential	-7.8	+13.6
Field Goal Percentage	.382	.496
Opp. Field Goal Percentage	.441	.374
3-Point Percentage	.270	.405
Points Per Game Opp. Points Per Game Scoring Differential Field Goal Percentage Opp. Field Goal Percentage 3-Point Percentage Opp. 3-Point Percentage Free Throw Percentage	56.4 64.2 -7.8 .382 .441 .270 .418 .742	69.4 55.8 +13.6 .374 .405 .275 .640
Points Per Game Opp. Points Per Game Scoring Differential Field Goal Percentage Opp. Field Goal Percentage 3-Point Percentage Opp. 3-Point Percentage Free Throw Percentage Opp. Free Throw Percentage Rebounds Per Game Off. Rebounds Per Game Opf. Reb. Per Game Opp. Off. Reb. Per Game Opp. Def. Reb. Per Game	56.4 64.2 -7.8 .382 .441 .270 .418 .742 .776 30.0 10.6 19.4 32.8 10.2 22.6	69.4 55.8 +13.6 .496 .374 .405 .275 .640 .700 35.6 12.0 23.6 31.4 12.6 18.8
Points Per Game	56.4	69.4
Opp. Points Per Game	64.2	55.8
Scoring Differential	-7.8	+13.6
Field Goal Percentage	.382	.496
Opp. Field Goal Percentage	.441	.374
3-Point Percentage	.270	.405
Opp. 3-Point Percentage	.418	.275
Pree Throw Percentage	.742	.640
Opp. Free Throw Percentage	.776	.700
Rebounds Per Game	30.0	35.6
Off. Rebounds Per Game	10.6	12.0
Opp. Reb. Per Game	19.4	23.6
Opp. Off. Reb. Per Game	32.8	31.4
Opp. Off. Reb. Per Game	10.2	12.6
Opp. Def. Reb. Per Game	22.6	18.8
Rebound Differential	-2.8	+4.2
Assists Per Game	10.8	15.2
Points Per Game Opp. Points Per Game Scoring Differential Field Goal Percentage Opp. Field Goal Percentage J-Point Percentage Opp. 3-Point Percentage Opp. 3-Point Percentage Opp. Free Throw Percentage Opp. Free Throw Percentage Off. Rebounds Per Game Off. Rebounds Per Game Opp. Reb. Per Game Opp. Off. Reb. Per Game Opp. Def. Reb. Per Game Rebound Differential Assists Per Game Opp. Assists Per Game	56.4 64.2 -7.8 .382 .441 .270 .418 .742 .776 30.0 10.6 19.4 32.8 10.2 22.6 -2.8 10.8 14.2 13.8	69.4 55.8 +13.6 .496 .374 .405 .275 .640 .700 35.6 12.0 23.6 31.4 12.6 18.8 +4.2 15.2 12.4 11.0

# **TRIBE OWNING THE PAINT**

Over the last seven games, the Tribe has owned the paint. The Green and Gold has done the job on both the offensive and defensive ends when it comes to points in the paint. W&M has outscored six of its last seven opponents in points in the paint and in the process, has not allowed a single opponent to score more than 18 points in the paint. Over the seven-game stretch, the Tribe is outscoring its opponents by more than 11 points in the paint per game. The College is averaging 27.4 points per game in the paint over the last seven games and 26 per game on the year. Over the last seven contests, W&M opponents have only scored an average of 16.3 points per game in the paint.

# **ON THE OFFENSIVE GLASS**

The Tribe has seen a significant increase in offensive rebounding recently. Through the opening five games of the season, W&M averaged just 8.2 offensive rebounds per game, but over the last 10 contests, the Green and Gold has upped that number to 13.8 per contest. In six of the Tribe's last nine games, W&M pulled down 16 or more offensive rebounds. Over the previous two seasons combined, W&M only had four games with at least 16 offensive rebounds. In the Tribe's most recent contest against James Madison, W&M pulled down 19 offensive rebounds, leading to a 20-4 advantage in second chance points.

# WHAT CAN BROWN DO FOR YOU?

Freshman guard Kendrix Brown enjoyed a career night in the Tribe's 74-65 setback to James Madison on Jan. 10. The Norfolk, Va., native tallied his first career double-digit scoring performance with 10 points on 4-of-7 from the floor. He also added a career best six rebounds to go along with a team-high two steals. Brown has made an impact during his rookie season primarily on the defensive end of the floor, but over the last two games, he is averaging 8.5 points per game off the bench.

# **STEIN IN CHARGE**

Over the last two seasons, senior forward Peter Stein has been regarded as the Tribe's top defender, doing numerous things that do not translate over to the box score. Last season, Stein led the Tribe with 20 charges taken and in rebounding at 4.8 per game. He is well on his way to bettering the charge total during his senior season as he once again tops the team with 16 charges taken, an average of more than one per game. In the College's victory at UNCW, Stein turned in a stout defensive effort with three charges taken and a career-best two blocked shots. It was the seventh time in his career that he has blocked a pair of shots in a game.

# **CLUTCH FREE THROWS**

While the Tribe is shooting 70.2 percent from the charity stripe, which ranks fourth in the CAA, on the season, W&M has seen its free throw percent increase dramatically over the final five minutes of regulation and in overtime. The Green and Gold connects on free throws at an 85.3 percent clip during that time frame. Junior guard David Schneider, who leads the CAA at 88.5 percent from the foul line, is a near perfect 29-of-30 from the free throw line in the final five minutes and overtime. Here is a look at how the Tribe has fared from the free throw line over the final five minutes of regulation and in overtime:

Chris Darnell	6-of-6 (1.000)
Alex Smith	3-of-3 (1.000)
David Schneider	29-of-30 (.967)
Quinn McDowell	14-of-15 (.933)
Peter Stein	10-of-11 (.909)
Sean McCurdy	6-of-8 (.750)
Danny Sumner	16-of-22 (.727)
Kendrix Brown	8-of-12 (.667)
Marcus Kitts	1-of-2 (.500)
Total	93-of-109 (.853)

# **MIGHTY QUINN**

Over the last six games, freshman Quinn McDowell has developed into a consistent scoring option for the Tribe. He is averaging 10.2 points and 5.5 rebounds per game, while shooting 53.8 percent from the floor. In three of his last five games, McDowell has scored double-digits, including a 12-point effort in the win at UNCW.

McDowell has made an impact on the Tribe lineup throughout his rookie season. Appearing in all 15 games with one start, the Mason, Ohio native ranks third on the team in scoring at 8.2 points per game. He has led the Tribe bench in scoring on nine occasions



this season, including six double-digit showings against Ohio (11 points), Navy (13 points), Liberty (11 points), Harvard (13 points), Northeastern (12) and UNCW (12). He tallied his first career double-double against Harvard on Dec. 31. Along with his stellar scoring and rebound averages, McDowell tops W&M in field goal percentage at 51.7 percent and is shooting 82.4 percent from the foul line.

# McCURDY PRODUCING AS A STARTER

Despite missing six games this season due to injury, junior guard Sean McCurdy has returned to the lineup and put up solid numbers in his six games as a starter. He is averaging 7.4 points, 2.7 rebounds and 4.3 assists per game as a starter, which is an increase in every category from his season averages of 6.1 points, 2.7 rebounds and 3.7 assists per game. In three of his seven starts this season, McCurdy has scored in double figures. He tallied a career-best 13 points against Old Dominion after scoring 10 points at Ohio and against Haverford. In seven of his nine games this season, McCurdy has led the Tribe in assists, including a trio of five or more assist games.

# **70 PERCENT SHOOTING HALVES**

W&M overcame a four-point halftime deficit by shooting 72.7 percent (16-of-22) from the floor in knocking off UNC Wilmington, 73-59, on Jan. 7. It marked the third time under head coach Tony Shaver that the College has shot 70-plus percent from the floor in a half. W&M also pulled the trick in wins at James Madison in 2007 and in the CAA guarterfinals against Old Dominion last season. It marked the 12th time since 1990 that W&M has shot 70-plus percent from the floor in a half. The Green and Gold is 9-3 in those contests. The 70-plus percent second half by the Tribe also was the fifth time it has happened on the road since 1990. Here is a look at W&M 70-plus percent shooting halves since 1990:

- .810 (17-21) vs. JMU (1st half) on 3/3/90 in a 93-83 loss\*
- .731 (19-26) vs. ODU (2nd half) on 2/29/92 in a 94-85 loss
- .750 (15-20) at GMU (2nd half) on 2/10/93 in an 82-78 win
- .700 (14-20) vs. Richmond (2nd half) on 2/3/96 in an 81-64 win
- .704 (19-27) at JMU (2nd half) on 1/6/96 in a 96-71 win
- .714 (15-21) vs. Richmond (2nd half) on 12/5/98 in a 56-55 win
- .727 (16-22) vs. UNCW (2nd half) on 12/6/00 in a 75-54 win
- .720 (18-25) vs. High Point (2nd half) on 11/17/00 in an 87-62 win
- .733 (11-15) at ODU (1st half) on 1/10/01 in a 74-54 loss
- .762 (16-21) at JMU (2nd half) on 2/7/07 in a 71-56 win
- .737 (14-19) vs. Old Dominion (2nd half) on 3/8/08 in a 63-60 win\*
- .727 (16-22) at UNCW (2nd half) on 1/7/09 in a 73-59 win

\*CAA Tournament

# PERFECTION

Junior forward Alex Smith was perfect from the floor for the second time this season in the win at UNCW. The 6-5 forward was 4-of-4 from the field, including a 3-pointer, to finish with nine points in 13 minutes of action. Smith, who started his second straight game against the Seahawks, was also perfect from the field in the Tribe's win over Haverford. In his first game back from injury after missing the opening nine games of the season. Smith was 6-of-6 from the field, including a 3-pointer, to finish with a game-high 16 points against the Fords.

### **MCDOWELL NAMED CAA ROOKIE OF THE WEEK**

Freshman forward Quinn McDowell was named CAA Rookie of the Week on Jan. 5. The 6-5, 195-pounder led W&M in scoring (12.5 ppg) and rebounding (7 rpg) in the Tribe's split against Harvard and Northeastern. He also shot 64.2 percent from the floor and was a perfect 7-of-7 from the free throw line. In the victory over Harvard, McDowell turned in his first collegiate double-double with career marks in points (13) and rebounds (10). He followed that up with 12 points and four rebounds off the bench at Northeastern.

# SCHNEIDER FROM DEEP

Junior guard David Schneider ranks second in the CAA in 3-pointers made per game. On the year, Schneider is connecting on 2.8 3-point field goals per game. He drilled five 3pointers against Old Dominion on Jan. 5 and has connected on five or more triples on four occasions this season. He hit a career-high seven 3-pointers against Navy and at Liberty, while also knocking down five 3-pointers against South Carolina State. For his career, he has six games with five or more trifectas. As of Jan. 8, Schneider ranks 62nd nationally in 3-pointers made per game.

# **TRIBE TRENDS**

		-	
By MONTH In November In December In January In February In March	<b>07-08</b> 1-4 3-3 7-2 3-5 3-2	<b>08-09</b> 3-4 2-2 1-3 0-0 0-0	Shaver Era 13-17 16-16 18-36 11-27 4-6
RECORD IN Decided by 5 pts or less Decided by 5-10 pts Decided by 11 or more pts At night (After 6 p.m.) During the day Decided in OT Televised	9-2 4-6 4-8 9-12 8-4 1-0 4-4	0-2 0-2 6-5 4-7 2-2 0-2 1-3	18-19 18-40 31-56 45-70 15-29 3-6 6-18
<b>S</b> CORING Less than 60 points 60-69 points 70-79 points 80-89 points 90-99 points 100 or more points	4-11 5-3 7-1 1-1 0-0 0-0	0-5 1-2 4-1 1-0 0-1 0-0	7-49 16-34 19-14 14-3 5-2 0-0
ALLOWING Less than 60 points 60-69 points 70-79 points 80-89 points 90-99 points 100 or more points	9-5 6-4 2-5 0-2 0-0 0-0	5-0 1-5 0-2 0-1 0-0 0-1	29-11 23-27 10-35 1-19 0-7 0-3
RECORD WHEN Leading at the half Trailing at the half Tied at the half Lead with 5 min. left Trailing with 5 min. left Tied with 5 min. left Three in double digits Four in double digits Five in double digits	7-1 9-15 1-0 12-0 4-15 1-1 9-7 4-1 1-0	4-1 2-5 0-3 6-0 0-9 0-0 2-3 1-1 1-0	39-13 19-82 2-6 52-8 6-92 2-2 25-34 16-10 5-0
SHOOTING FROM THE FIELD 50 percent or better between 40 and 50% Less than 40% Opp. shooting 50% Opp. shoots 40-50% Opp. shoots less than 40% Better than opponent Worse than opponent Hits 8 or more 3-pt. FGs More 3-pt. FG than opp. Shoots 50% from 3-pt. FGs	4-0 10-5 3-11 0-5 8-10 9-1 13-2 4-14 9-8 13-5 3-0	3-0 3-2 0-7 0-0 3-9 3-0 4-0 2-9 2-2 4-2 0-0	22-0 31-46 7-56 1-41 31-49 29-12 51-11 9-87 25-23 33-25 9-4
SHOOTING FROM THE FREE THRO Makes More Than Opp. Makes Less than Opp. Shoots 70% or better Opp. Shoots 70% or better	w <b>L</b> іле 12-1 4-14 10-7 9-7	6-3 0-5 4-3 2-5	50-32 9-63 35-46 22-51
REBOUNDING Outrebounding opp. Outrebounded by opp. Wins Offensive glass Loses Offensive glass Wins Defensive glass Loses Defensive glass	5-5 11-10 3-10 13-5 11-2 6-13	4-3 2-6 3-3 2-4 5-1 1-8	36-38 21-57 22-56 36-41 51-28 10-64
<b>TURNOVERS</b> Fewer Turnovers than opp. More Turnovers than opp. 10 or fewer turnovers more than 10 turnovers	11-5 5-6 5-4 12-12	3-3 3-5 1-1 5-8	31-27 26-63 9-10 51-92

# vs. George Mason, 1/14/09

# '08-09 TRIBE BASKETBALL

# **SCORING BREAKDOWN**

CLASS	<b>Ртs</b>	Рст.
Freshmen	172	17.3
Sophomore	92	9.3
Junior	568	57.2
Senior	161	16.2
Scoring	<b>Р</b> тs	<b>Рст.</b>
Starters	704	70.9
Bench	289	29.1
POINTS IN THE PAINT	<b>Ртs</b>	<b>APG</b>
W&M	390	26.0
Opponents	352	23.5
Points off Turnovers	<b>Ртs</b>	<b>APG</b>
W&M	245	16.3
Opponents	218	14.5
<b>Велсн Scoring</b>	<b>Ртs</b>	<b>APG</b>
W&M	289	19.3
Opponents	259	17.3
FT% Last 5 minutes + OT	<b>FTM-A</b>	Рст.
W&M	93-109	.853
Opponents	70-97	.722
FG% Last 5 minutes + OT	<b>FGM-A</b>	<b>Р</b> ст.
W&M	67-152	.441
Opponents	61-130	.469
<b>3FG% Last 5 мінитеs + OT</b>	<b>3FGM-A</b>	Рст.
W&M	23-60	.383
Opponents	13-38	.342

#### LEADING SCORERS

9 - **Danny Sumner** (15 at PSU, 12 at Ohio, 24 vs. NSU, 21 vs. RU, 23 at LU, 18 at LUC, 18 vs. VCU, 14 at NU, 16 vs. JMU) 6 - **David Schneider** (31 vs. Navy, 22 vs. SCSU, 23 at LU, 16 vs. Harvard, 17 vs. ODU, 17 at UNCW)

1 - Alex Smith (16 vs. Haverford)

#### LEADING REBOUNDERS

4 - Chris Darnell (6 vs. NSU, 7 vs. RU, 7 vs. SCSU, 7 at LU);
Danny Sumner (5 at Ohio, 11 vs. Navy, 5 at NU, 8 vs. JMU)
3 - Quinn McDowell (7 at LU, 8 vs. Haverford, 10 vs. Harvard);
Peter Stein (6 vs. NSU, 11 vs. VCU, 4 vs. ODU)
2 - Sean McCurdy (6 at PSU, 4 vs. ODU)

1 - Kendrix Brown (6 at LUC); David Schneider (4 at UNCW)

### LEADING ASSISTS

7 - Sean McCurdy (7 at PSU, 3 at LUC, 8 vs. Haverford, 2 at NU, 4 vs. ODU, 3 at UNCW, 5 vs. JMU)

6 - David Schneider (6 vs. NSU, 6 vs. RU, 4 vs. SCSU, 7 at LU, 4 vs. VCU, 2 at NU)

3 - Kendrix Brown (5 at Ohio, 5 vs. Navy, 4 vs. SCSU); Matt

McFadden (5 vs. Navy, 4 vs. SCSU, 3 at UNCW)

2 - Peter Stein (3 at LUC, 5 vs. Harvard)

1 - Chris Darnell (6 vs. NSU); Danny Sumner (3 at LUC)

# **MOVING UP THE CAREER STANDINGS**

With his five 3-point field goals against Old Dominion, junior David Schneider moved into fifth-place on the Tribe's career 3-pointers made list. He currently has 148 for his career and trails Greg Burzell for fourth on the Tribe's career list by only two treys. In just over two and a half season with the Green and Gold, Schneider has averaged two 3-pointers per game, and at his current pace, he will become the most prolific 3-point shooter in school history. His two 3-pointers per game over his career is the third-best in school history.

1. Matt Verkey	218	1993-96
2. Nathan Mann	215	2005-08
3. Randy Bracy	171	1996-99
<ol> <li>Greg Burzell</li> </ol>	150	1987-89
5. David Schneider	148	2007-P

# **BENCH SCORING AND REBOUNDING**

A signature of W&M teams under head coach Tony Shaver over the last few seasons has been the College's production off the bench and 2008-09 is no different. The Tribe is outscoring and outrebounding its opponents off the bench this season. W&M is producing 19.3 points and 10.8 rebounds per game off the bench compared to 17.3 points and 9.5 rebounds per game from its opposition. In total, the Green and Gold has outscored its foes in 10 of the College's 15 games, while outrebounding its opponents on 10 occasions.

On 10 occasions this season, the College has produced a double-digit scorer off the bench. Freshman Quinn McDowell has been the College's top reserve this season, averaging 8.2 points and 4.3 rebounds per game. He has topped the Tribe in scoring off the bench on nine occasions, including six double-digit scoring performances. He has also topped the W&M bench in rebounding on nine occasions, including each of the last five games and seven of the last eight. Here is the look at the Tribe leading reserve scorers and rebounders by game this season:

<b>D</b> ате 11/14	<b>О</b> рромемт at Penn State	Leading Bench Scorer Quinn McDowell (5)	LEADING BENCH REBOUNDER Marcus Kitts (4)
11/16	at Ohio	Quinn McDowell (11)	Quinn McDowell (4) Marcus Kitts (4)
11/19	Norfolk State	Matt McFadden (8)	Matt McFadden (3) Marcus Kitts (3)
11/22	Navy	Quinn McDowell (13)	Quinn McDowell (5)
11/25	Radford	Steven Hess (6)	Steven Hess (3)
			Marcus Kitts (3)
11/28	vs. SCSU	Marcus Kitts (11)	Marcus Kitts (4)
11/29	at Liberty	Quinn McDowell (11)	Quinn McDowell (7)
			Chris Darnell (7)
12/2	at Loyola	Quinn McDowell (7)	Quinn McDowell (4)
			Marcus Kitts (4)
12/6	VCU	Chris Darnell (8)	Chris Darnell (5)
12/20	Haverford	Alex Smith (16)	Quinn McDowell (8)
12/31	Harvard	Quinn McDowell (13)	Quinn McDowell (10)
1/3	at Northeastern	Quinn McDowell (12)	Quinn McDowell (4)
1/5	Old Dominion	Quinn McDowell (7)	Quinn McDowell (3)
1/7	at UNCW	Quinn McDowell (12)	Quinn McDowell (3)
1/10	James Madison	Kendrix Brown (10)	Kendris Brown (6)

# **DISHING IT OUT**

W&M not only ranks among the CAA leaders in assists per game, but also among the national leaders in the category. The College is averaging 14.9 assists per game and ranks No. 84 nationally as of Jan. 12 in the statistical category. W&M is third in the CAA in the category. On three occasions, W&M has eclipsed the 20-assist mark. W&M dished out a season-best 23 helpers at Liberty on Nov. 29 and against Haverford on Dec. 20. The College's assist per game average ranks sixth in school history and the best since 2004.

An even more impressive stats is W&M's percentage of field goals off assists. According to Kenpom.com (as of Jan. 12), the College ranks 24th nationally in assist percentage at 63.5percent. That means that nearly 65 percent of the Tribe's field goals made have come as a result of assists from teammates. The percentage is tops among CAA schools. W&M also ranks third in the CAA in assist-to-turnover ratio at 1.01.



# DEFENSE A KEY TO SUCCESS

One of the biggest keys to success for the College has been its play on the defensive end. W&M is perfect this season with holding opponents under 60 points this season, improving to 5-0 after its 73-59 win at UNCW. Under head coach Tony Shaver, W&M is 29-11 when allowing opponents to score fewer than 60 points in a game over the last six years. When W&M holds opponents to below 40 percent shooting from the floor, the Tribe is 3-0 in 2008-09 and 12-1 over the last two seasons. In Shaver's six years at the helm, the Green and Gold is 29-12 when holding opponents to a shooting percentage below 40 percent.

# SCHNEIDER FROM THE CHARITY STRIPE

Over the last two seasons, junior David Schneider has proven to be one of the best free throw shooters in the CAA. After ranking second in the league in free throw percentage last season at 85.5 percent, Schneider is hitting on a higher percentage this season (88.5 percent) and leads the CAA in the statistical category. As of the latest NCAA rankings released on Jan. 12, Schneider ranks 22nd nationally in free throw shooting. His career free throw percentage of 80.7 (197-of-244) currently ranks sixth in W&M history.

# **TRIUMPHANT RETURN**

After missing a total of 38 games over the last two seasons due to injuries, junior forward Alex Smith has made a big return to the W&M lineup in the College's victories over Haverford and Harvard. Smith missed 29 games last season due to injury, including the final 27 of the year after suffering a season-ending injury in December. The injuries carried over to the 2008-09 season, causing him to miss the opening nine games this season, but Smith returned to the Tribe lineup, playing the College's last six games, while starting each of the last three.

For the season, Smith is averaging 8.2 points and 4.0 rebounds per game. Smith is only averaging 14.8 minutes per game as he works his way back into playing shape, but appeared in a season-best 21 minutes vs. Old Dominion. Smith's numbers projected over 40 minutes of action are impressive. He is averaging 22 points and 10.8 rebounds per 40 minutes.

In his first game back from injury vs. Haverford, he equaled a career-high with 16 points on 6-of-6 shooting from the floor. He connected on his only 3-point field goal attempt and finished with four rebounds. Smith tallied 10 points and seven rebounds in W&M's most recent contest against Harvard. The Greenville, S.C., native was 6-of-7 from the free throw line.

STAKTERS-BENCH COMPARISON			
Opponent	TOTAL POINTS-REBOUNDS	POINTS Starters-Bench	REBOUNDS STARTERS-BENCH
at Penn State	51-27	40-11	18-6
at Ohio	55-29	33-22	15-11
Norfolk State	74-36	62-12	22-8
Navy	99-40	77-22	31-7
Radford	73-30	61-12	19-9
vs. S. Carolina St.	74-38	50-24	25-10
at Liberty	74-49	55-19	26-15
at Loyola (Chicago)	64-34	43-18	17-12
VCU	50-38	40-10	22-9
Haverford	83-39	49-34	17-20
Harvard	67-50	37-30	28-20
at Northeastern	44-23	27-17	15-6
Old Dominion	50-26	41-9	14-9
at UNCW	73-24	46-27	14-8
James Madison	65-39	43-22	22-12
George Mason			
at Delaware			
at Hofstra			
at Drexel			
Towson			
Georgia State			
Northeastern			
at VCU			
UNCW			
at James Madison			
at Towson			
ESPN BracketBusters			
at Old Dominion			
Drexel			

# STARTERS-BENCH COMPARISON

# **W&M OPPONENT RATINGS**

GAME NOTES

<b>TEAM</b> William & Mary Penn State Ohio Norfolk State Navy Radford South Carolina State Liberty Loyola (Chicago) VCU Haverford Harvard Northeastern Old Dominion UNC Wilmington James Madison George Mason Delaware Hofstra Drexel Towson Georgia State	College RPI.Com 237 83 102 321 122 215 295 173 144 69 - 209 67 213 297 139 56 229 119 108 180 287	SAGARIN RATINGS 236 66 122 314 141 207 304 160 153 76 - 205 88 143 320 128 77 227 150 172 222 291
<b>TEAM</b> William & Mary Penn State Ohio Norfolk State Navy Radford South Carolina State Liberty Loyola (Chicago) VCU Haverford Harvard Northeastern Old Dominion UNC Wilmington James Madison George Mason Delaware Hofstra Drexel Towson Georgia State	Ромеку <b>Rating</b> 222 78 131 314 186 180 273 149 192 59 - 215 98 128 317 124 76 216 176 185 265 271	08-09 Record 6-9 13-4 8-6 3-11 12-4 8-9 6-7 12-6 10-7 11-5 5-4 9-6 10-5 9-6 4-13 11-6 12-3 7-10 10-6 6-8 7-10 4-12

at of Jan. 13



# **GENERAL INFO**

The College of William & Mary
Williamsburg, Va.
1693 (2nd oldest college in U.S.)
GRADUATE) 7,625
Tribe
Green, Gold and Silver
Kaplan Arena
at William and Mary Hall (8,600)
NCAA Division I
Colonial Athletic Association
W. Taylor Reveley
Sandra Day O'Connor
Stanford, 1950
s Terry Driscoll
Boston College, 1969
(757) 221-3340

# **MEN'S HOOPS INFO**

Head Coach	Tony Shaver
Alma Mater	North Carolina, 1976
RECORD AT W&M	61-102 (Sixth Season)
CAREER RECORD	419-223 (23rd Season)
ASSISTANT COACHES	. ,
Ben Wilkins (Nor	th Carolina State, 2001)
Jamion Christian (	Mount St. Mary's, 2004)
Jonathan Holme	s (North Carolina, 2003)
DIRECTOR OF BASKETBALL OPER	ATIONS
David Kontax	kis (South Florida, 2000)
2007-08 Record	17-16
CONFERENCE RECORD/FINISH	10-8/5th
CAA TOURNAMENT RECORD	3-1 (.750)
	CAA Finalists
STARTERS RETURNING/LOST	3/2
LETTERWINNERS RETURNING/LOST	9/5
FIRST YEAR OF BASKETBALL	1905-06
ALL-TIME RECORD	1071-1227 (.466)

# **W&M INDIVIDUAL SUPERLATIVES**

	07-08	08-09	CAREER
DOUBLE-DIGIT SCORING GAMES			
David Schneider	17	11	37
Danny Sumner	20	12	34
Peter Stein	8	3	18
Alex Smith	1	2	9
Chris Darnell	5	2	7
Quinn McDowell	-	0	6 5
Sean McCurdy Marcus Kitts	-0	3 2 6 3 1	э 1
Kendrix Brown	0	1	1
Renaliz Blowin	-	1	,
20-POINT GAMES			
David Schneider	2	4	6
Danny Sumner	0	5	5
Peter Stein	1	0	1
10-REBOUND GAMES			•
Peter Stein	1	1	2 1
Danny Sumner Quinn McDowell	0	1 1	1
	-	1	1
5-Assist Games			
David Schneider	10	4	19
Sean McCurdy	-	3	
Kendrix Brown	-	3 2 1 1	6 2 1
Chris Darnell	0	1	
Matt McFadden	-		1
Peter Stein	0	1	1
B			
Double-Doubles Quinn McDowell		1	1
Danny Sumner	-0	1 1	1 1
Danny Sunnel	U	1	I

Smith was on the brink of a breakout season last year, before receiving a redshirt. During the summer of 2007, Smith competed for the Panamanian National Team at both the Pan American Games as well as the FIBA Americas Championship.

### SCHNEIDER PROTECTING THE LEATHER

During his career, junior guard David Schneider has gained a reputation for taking care of the basketball and the 2008-09 season has not been any different. He currently leads in the CAA in assist-to-turnover ratio, while ranking 49th nationally (as of Jan. 12) at 2.3. This season. Schneider has a miniscule turnover rate of one turnover for every 25:06 of game action, which is an improvement from his already solid rate of a turnover every 20:21 minutes last season. Schneider currently has the second-best mark career assist-to-turnover ratio in W&M annals at 1.93. He has 239 career assists compared to just 124 turnovers. On the year. Schneider also ranks 13th in the CAA at 3.1 assists per game.

### DYNAMIC DUO

The Tribe possesses one of the best 1-2 scoring punches in the CAA in juniors Danny Sumner and David Schneider. The pair currently ranks No. 5 and No. 11, respectively, in the league. W&M is one of three schools in the league with two players among the top 15 in scoring. Sumner is averaging 15.9 points per game, while Schneider is putting in 14.1 points per contest. The duo has accounted for 450 of the Tribe's 993 points this season, which equates to 45.3 percent. Combined, the pair connects five 3-pointers per game, having knocked down 75 on the year. In all but one game this season, either Sumner or Schneider has led the Tribe in scoring with Sumner leading the way on nine occasions and Schneider six times.

On four occasions this season, both Sumner and Schneider scored 20 or more points. In W&M's home-opening win over Norfolk State, the duo both scored 20-plus points, becoming the first W&M pair to pull the trick since 2005. In W&M's 3OT loss to Navy, Schneider and Sumner became only the second set of teammates in W&M history to score 30 or more points in the same game. Both turned in career-best totals as Schneider scored a game-high 31 points and Sumner added 30 points. The feat last occurred during the 1967-68 season.

# **W&M VS. OPPONENTS**

Below is a game-by-game breakdown of how W&M has fared against its opponents in the following categories: Free Throws, Bench Points, Points in the Paint, Second Chance Points and Fast Break Points. W&M stats shown first followed by opponents stats.

Game	FT	BENCH	PAINT	OFF TO	2ND CHANCE	FB
at Penn State	4-11	11-5	24-22	20-19	9-8	7-8
at Ohio	10-12	22-25	22-30	15-15	10-13	4-12
Norfolk State	14-8	12-7	24-28	12-17	5-10	4-6
Na∨y	15-20	22-20	24-38	19-21	15-17	0-2
Radford	28-9	12-9	22-18	25-5	9-6	2-0
vs. S. Carolina St.	12-6	24-13	26-38	11-14	9-8	10-8
at Liberty	7-23	19-4	26-34	13-22	16-23	2-6
at Loyola (Chicago)	10-10	18-9	28-30	12-8	8-12	8-11
VCU	10-7	10-18	22-12	10-14	9-3	2-4
Haverford	10-1	34-30	44-18	30-14	11-5	12-2
Harvard	15-5	30-34	32-16	12-19	11-10	2-2
at Northeastern	15-11	17-5	14-16	5-12	2-5	4-4
Old Dominion	9-8	9-32	20-18	18-15	9-16	4-0
at UNCW	14-6	27-19	36-16	20-9	5-10	9-4
James Madison	18-27	22-29	26-18	23-14	20-4	6-4
George Mason						
at Delaware						
at Hofstra						
at Drexel						
Towson						
Georgia State						
Northeastern						
at VCU						
UNCW						
at James Madison						
at Towson						
ESPN BracketBusters						
at Old Dominion						
Drexel						
TOTAL	191-164	289-259	390-352	245-218	148-150	76-73
7 vs. George Mason, 1/			1/14/09			

# '08-09 TRIBE BASKETBALL





# FREE THROWS VALUABLE TO SUCCESS

Free throw shooting has proven to be another key ingredient in the Tribe's winning recipe over the last few seasons. Getting to the foul line has been a valuable commodity for the Green and Gold. Last season, W&M was 12-1 when connecting on more free throws than its opponent, and so far in 2008-09, the Tribe is 6-3.

Over the last four seasons, W&M is 28-13 when shooting 20 or more free throws in a game. Last season, the College was 9-2 when attempting 20 or more freebies in a contest and the Green and Gold is 4-2 this year when pulling the trick. It is just as important for the Tribe to connect on its free throw opportunities. W&M was 9-1 last season when making more than 15 free throws in a game. Over the last three seasons, the College has posted a 17-8 mark when connecting on 15 or more free throws. The Tribe's record jumps to 12-2 over the last four seasons when hitting on 20-plus free throws.

# **IMPACT TRANSFER**

The College has a strong tradition of impact transfers under the direction of sixth-year head coach Tony Shaver. Hawley Smith served as a two-year captain for the Tribe during the 2005 and 2006 seasons after transferring from Temple, while Adam Payton earned All-CAA honors in 2007 after moving to Williamsburg from Vanderbilt. Payton is currently playing professionally in France. W&M has another impact transferring to the fold this season in junior guard Sean McCurdy, who sat out last season after transferring to the College from Arkansas.

Despite missing part of the season due to various injuries, McCurdy has started seven of his nine games this season and is averaging 6.1 points, 2.7 rebounds and a team-best 3.7 assists per game. The Jersey City, N.J., native spent his redshirt year and the off season improving his strength and his jump shot. In two seasons at Arkansas, McCurdy appeared in 61 games, while making six starts, in helping the Razorbacks to the NCAA Tournament twice.

# **50 PERCENT EQUALS VICTORIES**

The Tribe has been flawless under head coach Tony Shaver when it hits on 50 percent or better from the floor, going a combined 22-0 over his six seasons. W&M is 3-0 in 2008-09 when shooting 50 percent from the floor. The Tribe connected on 53.2 percent in wins over Norfolk State and Haverford, before hitting a season-high 57.4 percent at UNC Wilmington. Here is a look at the Tribe's 50-percent or better shooting from the field under Shaver:

Date	Team	Result	Pct. (FGM-FGA)
1/7/09	at UNCW	W, 73-59	.574 (27-47)
12/20/08	Haverford	W, 83-50	.532 (33-62)
11/19/08	Norfolk State	W, 74-58	.532 (25-47)
2/6/08	Hofstra	W, 74-62	.529 (27-51)
1/23/08	at Drexel	W, 73-72 (OT)	.529 (27-51)
1/9/08	James Madison	W, 69-66	.550 (22-40)
12/22/07	Montreat	W, 87-52	.532 (33-62)
2/7/07	James Madison	W, 71-56	.540 (27-50)
1/27/07	Georgia State	W, 81-65	.609 (28-46)
12/28/06	Hampton	W, 72-67	.512 (21-41)
12/22/06	UMBC	W, 70-58	.500 (21-42)
11/20/06	Wagner	W, 77-53	.500 (32-64)
2/4/06	Georgia State	W, 90-73	.633 (31-49)
1/28/06	James Madison	W, 86-68	.518 (29-56)
12/21/05	UNC Greensboro	W, 83-73	.536 (30-56)
11/26/05	Campbell	W, 93-79	.589 (33-56)
1/26/05	Towson	W, 83-65	.521 (25-48)
12/1/04	Longwood	W, 90-60	.500 (30-60)
1/28/04	at James Madison	W, 99-86	.600 (33-55)
1/26/04	Old Dominion	W, 86-77	.545 (30-55)
12/30/03	Campbell	W, 82-67	.500 (29-58)
11/23/03	Liberty	W, 91-64	.540 (34-63)

#### **MCDOWELL DOUBLE-DOUBLE**

Freshman forward Quinn McDowell became the second W&M player this year to register a double-double, finishing with 13 points and 10 rebounds. Both totals were season highs as McDowell became the first Tribe rookie since Corey Cofield in 2004 to register a doubledouble. Cofield had six double-doubles during his freshman year in 2003-04 on his way to earning CAA Rookie of the Year honors. McDowell was the second and one of only three freshmen in the CAA this season to register a double-double. George Mason's Ryan Pearson and JMU's Devon Moore are the other CAA rookies with double-doubles on the year.

# CAA

	CAA		Ove	erall
	W-L	Pct.	W-L	Pct.
George Mason	5-0	1.000	12-3	.800
Northeastern	5-0	1.000	10-5	.667
VCU	4-1	.800	11-5	.688
James Madison	3-2	.600	11-6	.647
Drexel	2-3	.400	6-8	.429
Georgia State	2-3	.400	4-12	.250
Hofstra	2-3	.400	10-6	.625
Old Dominion	2-2	.400	9-6	.600
Towson	2-3	.400	7-10	.412
William and Mary	1-4	.200	6-9	.400
Delaware	1-4	.200	7-10	.412
UNC Wilmington	1-4	.200	4-13	.235

# JAN. 7

Northeastern 68, Georgia State 54 Hofstra 66, Delaware 61 James Madison 70, Old Dominion 62 W&M 73, UNCW 59 George Mason 71, Towson 59

# **JAN.** 8

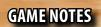
VCU 75, Drexel 46

# JAN. 10

VCU 68, Hofstra 60 George Mason 61, Old Dominion 53 Northeastern 68, Towson 53 Drexel 63, Georgia State 60 James Madison 74, W&M 65 UNCW 75, Delaware 72

#### JAN. 13

Georgia State at Old Dominion	9 PM
JAN. 14 UNCW at James Madison George Mason at W&M Hofstra at Drexel VCU at Towson	7 PM 7 PM 7 PM 7 PM
JAN. 15 Northeastern at Delaware	7 PM
JAN. 17 W&M at Delaware Northeastern at Hofstra James Madison at George Mason Towson at Georgia State Old Dominion at VCU Drexel at UNCW	12 PM 12 PM 2 PM 4 PM 4 PM 7 PM
JAN. 20 Delaware at Drexel	7 PM
JAN. 21 VCU at Georgia State UNCW at Old Dominion W&M at Hofstra George Mason at Northeastern Towson at James Madison	7 PM 7 PM 7 PM 7 PM 7 PM





#### W-L RECORDS OF STARTING LINEUPS

1-3 - McCurdy, Schneider, Sumner, Darnell, Stein (Wvs. Haverford; L - at PSU; at Ohio; at NU) 4-3 - Brown, Schneider, Sumner, Darnell, Stein (W

- NSU, RU, vs. SCSU, vs. Harvard; L - Navy, at LU, at LUC)

0-1 - Brown, Schneider, Sumner, McDowell, Stein (L - vs. VCU)

1-2 - McCurdy, Schneider, Sumner, Smith, Stein (W - at UNCW; L - vs. ODU, vs. JMU)

# TOTAL 3-POINT PLAYS

20 - Quinn McDowell (5); Danny Sumner (4); Sean McCurdy (3); David Schneider (3); Alex Smtih (2); Peter Stein (1); Marcus Kitts (1); Chris Darnell (1)

#### TOTAL DUNKS

24 - Danny Sumner (14); Marcus Kitts (5); Chris Darnell (3); Peter Stein (1); Steven Hess (1)

#### TOTAL CHARGES TAKEN

32 - Peter Stein (16); David Schneider (13); Chris Darnell (1); Sean McCurdy (1); Quinn McDowell (1)

# **CAREER GAMES**

PLAYERS	GP	GS
Peter Stein	103	75
Chris Darnell	94	27
David Schneider	74	71
Sean McCurdy <sup>^</sup>	70	13
Danny Sumner	69	38
Alex Smith	67	11
Steven Hess	61	0
JohnMark Ludwick#	29	5
Marcus Kitts	31	0
Quinn McDowell	15	1
Kendrix Brown	14	8
John Treherne	0	0

^ includes 61 games and 6 starts at Arkansas # includes 29 games and 5 starts at UTSA

# **DARNELL CHAIRMAN OF THE BOARDS**

Senior forward Chris Darnell has made an impact on the glass for the Tribe in 2008-09. He is the College's leading rebounder at 4.9 boards per game and has been the Green and Gold's most consistent force on the glass as well. In eight of his 12 games this season, the Stafford, Va., native pulled down five or more rebounds, and he tallied a season-high seven boards on four different occasions. He pulled down seven rebounds against Radford, South Carolina State, Liberty and Harvard.

#### THIEVES ON THE COURT

In the victory over Haverford, W&M tallied 16 steals, which were the most for the College since the 1991-92 season. The 16 swipes also tied the third-best total for the Tribe since steals became an official statistic during the 1985-86 season. In total, eight of the 10 Tribe players that saw action against the Fords tallied a steal. Senior Peter Stein, junior Sean Mc-Curdy and freshman Quinn McDowell each finished with three steals, while juniors Alex Smith and David Schneider each registered a pair of swipes. It marks the fifth time since the steals became an official NCAA statistic that W&M has tallied 16 or more in a game. Here is a look at the Tribe's single-game top-5 steals list (since 1985-86):

1) 18 vs. Virginia Wesleyan (11/22/91)

- 2) 17 vs. Marymount (2/4/92)
- 3) 16 vs. Haverford (12/20/08)
- 3) 16 at The Citadel (12/2/98)
- 3) 16 vs. UNC Greensboro (12/4/91)

# SCHOOL AND LEAGUE RECORDS FALL

In the Tribe's 80-74 overtime loss at Liberty in the championship game of the Liberty Thanksgiving Classic, W&M set a pair of school and CAA records. The College attempted a program-high 46 3-pointers, bettering the previous mark of 39 set last season in a victory over UNC Wilmington. The total also topped the CAA record of 45 attempted by VCU in 2003 and Navy in 1990. Junior guard David Schneider not only bettered the W&M school record for 3-pointers attempted in a game with 23, but also topped the CAA mark. The previous school mark as well as the CAA record was 16 by W&M's Greg Burzell at Richmond in 1988.

# LEAD-DEFICIT COMPARISON

Game	LARGEST LEAD	LARGEST DEFICIT	FINAL	
at Penn State	Never	-17 (2nd - 15:59)	L, 51-65	
at Ohio	2 (1st - 1:09)	-19 (2nd - 1:19)	L, 55-74	
Norfolk State	28 (2nd - 13:18)	-2 (1st - 14:41)	W, 74-58	
Navy	10 (1st - 7:21)	-12 (2nd - 8:13)	L, 99-102 3OT	
Radford	20 (2nd - 0:41)	-6 (1st - 7:11)	W, 73-53	
vs. S. Carolina St.	15 (2nd - 1:58)	-2 (1st - 18:51)	W, 74-63	
at Liberty	3 (1st - 1:36)	-11 (2nd - 3:57)	L,74-80 2OT	
at Loyola (Chicago)	4 (1st - 9:26)	-15 (2nd - 19:44)	L, 61-64	
VCU	3 (1st - 15:31)	-21 (2nd - 3:29)	L, 50-66	
Haverford	35 (2nd - 0:27)	-3 (1st - 13:36)	W, 83-50	
Harvard	13 (2nd - 1:34)	-6 (1st - 6:38)	W, 67-54	
at Northeastern	5 (1st - 18:35)	-16 (2nd - 2:09)	L, 44-60	
Old Dominion	10 (1st - 6:26)	-15 (2nd - 3:38)	L, 50-62	
at UNCW	16 (2nd - 1:32)	-6 (1st - 12:55)	W, 73-59	
James Madison	14 (1st - 8:59)	-11 (2nd - 1:47)	L, 65-74	
George Mason		· · · · ·		
at Delaware				
at Hofstra				
at Drexel				
Towson				
Georgia State				
Northeastern				
at VCU				
UNCW				
011011				

at James Madison

- at Towson
- ESPN BracketBusters
- at Old Dominion Drexel



### **DOWN BUT NOT OUT**

The Tribe has proven to be a resilient group in the early part of the 2008-09 season. On three different occasions, the College has trailed by double-digits with five minutes remaining only to rally and force overtime or have a chance to tie in the waning seconds.

Against Navy, the College closed regulation on a 14-2 run to erase at 64-52 deficit with 5:13 remaining. Junior Danny Sumner capped the run with a trey from the left wing with 5.9 seconds remaining to tie the game at 66 and force OT. Freshman Quinn McDowell came up with a big shot as well for W&M. The Mason, Ohio native drilled a longball from the right side with just 2.2 seconds left on the clock to push the game to a third overtime session.

In the championship game of the Liberty Thanksgiving Classic, the Tribe trailed 56-45 with 3:57 left, but came back to send the game to extra sessions. W&M scored 15 of the final 19 points in the second half to force OT. Junior David Schneider sent the game to overtime with a 3-pointer from the left side with 22.4 seconds remaining.

During its most recent affair with Loyola (Chicago), W&M trailed 54-42 with 4:41 remaining. The College pulled within three points, 64-61, with 28.1 seconds remaining. The College had a pair of attempts in the final seconds to tie the contest and force overtime, but both chances were off the mark.

# **AS TOUGH AS NAILS**

Junior guard David Schneider is an all-out type of player, who gives it everything he has game after game. That statement was no more evident than in the Tribe's most recent double-overtime game at Liberty. With less than two minutes remaining in the opening half, Schneider dove out of bounds to save the ball that resulted in a fast-break lay-up for the Tribe. On the dive, Schneider hit a guard rail that surrounded the playing floor and separated the fans from the court. He lost a tooth and needed stitches on two facial cuts. The injury did not impact the junior guard's effectiveness as he came out in the second half and went on to finish with a game-high 23 points on seven 3-pointers. One of those treys came with 22.4 seconds remaining in regulation to tie the game at 60 and send it to OT.

#### **OVERTIME**

In the championship game of the Liberty Thanksgiving Classic, W&M played its second multiple overtime game of the season. In fact, the Tribe played a triple overtime game against Navy (Nov. 22) and a double overtime contest vs. Liberty (Nov. 29) in a week time frame. It marked the first time in school history that W&M played a triple OT and double OT game in the same season. The only other time W&M played two multiple OT games in a season was during the 1978-79 season when it played two double OT games against East Carolina and Davidson. Those two games came nine days apart on Jan. 30, 1979 and Feb. 8, 1979.

The Tribe's triple overtime setback to Navy on Nov. 22 marked the fifth time in W&M history that the program played three overtime periods. The Green and Gold also played three OTs in 1949 against George Washington in the Southern Conference Tournament, in 1958 against Richmond, in 1961 against Furman in the Southern Conference Tournament and against Virginia Tech in 1981.

# **SUMNER FIVE STRAIGHT 20-POINT EFFORTS**

Junior wing Danny Sumner became the first W&M player in nearly 40 years to score 20-plus points in five straight games from Nov. 19-29. He tallied his fifth straight game with 20 or more points, pouring in a game-high 23 points in the championship game of the Liberty Classic against the host Flames. During the streak, the Fairfax, Va., native added 20 points against South Carolina State (Nov. 28), 24 vs. Norfolk State (Nov. 19), a career-high 30 points against Navy (Nov. 22) and 21 points vs. Radford (Nov. 25). He became the first Tribe player since Bob Sherwood during the 1969-70 season to tally five straight games of 20 or more points. Sherwood had six consecutive games of 20-plus points against Richmond (21), at Duke (22), George Washington (20), Virginia Tech (23), VMI (22) and Virginia (20).

#### 30 AND 10

Junior Danny Sumner was sensational for the Tribe in its tripled overtime loss to Navy, finishing with the program's first double-double in three seasons with 30 points and 11 rebounds. The fact that makes those numbers more impressive is that its the first time a Tribe player has scored 30 or more points and pulled down 10 or more rebounds in a game since 1961. All-American Jeff Cohen pulled the trick with 49 points and 31 rebounds against Richmond during the 1961 campaign.

#### SUMNER NAMED CAA PLAYER OF THE WEEK

Junior Danny Sumner was named Colonial Athletic Association co-Player of the Week on Nov. 24. The 6-7 wing averaged 27 points and eight rebounds per game in the Tribe's first two home games of the season and shared the honor with Northeastern's Matt Janning.

# **TRIBE IN THE CAA RANKINGS**

as of Jan. 12

TEAM (TOP 6 ONLY) SCORING DEFENSE 6. W&M	65.6
SCORING MARGIN 6. W&M	+0.6
FREE THROW PERCENTAGE 4. W&M	.702
REBOUNDING OFFENSE 6. W&M	34.8
REBOUNDING DEFENSE 4. W&M	33.1
REBOUNDING MARGIN 5. W&M	+1.7
ASSISTS 3. W&M	14.9
ASSIST-TO-TURNOVER RATIO 3. W&M	1.01
<b>3-POINTERS MADE</b> 5. W&M	7.1
INDIVIDUALS SCORING 5. Danny Sumner 11. David Schneider	15.9 14.1
FIELD GOAL PERCENTAGE 10. Danny Sumner	.420
ASSISTS 13. David Schneider	3.1
FREE THROW PERCENTAGE 1. David Schneider	.885
STEALS 12. David Schneider	1.3
<b>3-POINT FIELD GOAL PERCENTAGE</b> 10. Danny Sumner T14. David Schneider	.355 .326
<b>3-POINTERS MADE</b> 2. David Schneider 9. Danny Sumner	2.8 2.2
ASSIST-TO-TURNOVER RATIO 1. David Schneider	2.3
DEFENSIVE REBOUNDS 13. Danny Sumner	3.7
MINUTES PLAYED 5. Danny Sumner	34.5

# **GAME NOTES**

# **TOP W&M PERFORMANCES**

# POINTS

- 31 David Schnieder vs. Navy (11/22/08)
- 30 Danny Sumner vs. Navy (11/22/08)
- 24 Danny Sumner vs. Norfolk State (11/19/08)
- 23 David Schneider at Liberty (11/29/08)
- 23 Danny Sumner at Liberty (11/29/08)
- 22 David Schneider vs. S. Carolina St. (11/28/08)
- 21 Danny Sumner vs. Radford (11/25/08)

# REBOUNDS

- 11 Peter Stein vs. VCU (12/6/08)
- 11 Danny Sumner vs. Navy (11/22/08)
- 10 Quinn McDowell vs. Harvard (12/31/08)
- 8 Danny Sumner vs. James Madison (1/10/09)
- 8 Quinn McDowell vs. Haverford (12/20/08)

# ASSISTS

- 8 Sean McCurdy vs. Haverford (12/20/08)
- 7 Sean McCurdy at Penn State (11/14/08)
- 7 David Schneider at Liberty (11/29/08)
- 6 David Schneider vs. Radford (11/25/08)
- 6 Chris Darnell vs. Norfolk State (11/19/08)
- 6 David Schneider vs. Norfolk State (11/19/08)

# STEALS

- 4 David Schneider vs. Radford (11/25/08)
- 3 Sean McCurdy vs. Haverford (12/20/08)
- 3 Peter Stein vs. Haverford (12/20/08)
- 3 Quinn McDowell vs. Haverford (12/20/08)
- 3 David Schneider vs. Navy (11/22/08)
- 3 David Schneider vs. Ohio (11/16/08)

# **BLOCKED SHOTS**

- 2 Chris Darnell vs. Ohio (11/16/08)
- 2 Peter Stein at UNCW (1/7/09)
- 2 Steven Hess at UNCW (1/7/09)

# FIELD GOALS MADE

- 11 Danny Sumner vs. Navy (11/22/08)
- 10 Danny Sumner at Liberty (11/29/08)
- 9 David Schnieder vs. Navy (11/22/08)
- 9 Danny Sumner vs. Norfolk State (11/19/08)
- 8 David Schneider vs. S. Carolina St. (11/28/08)

# **3-POINT FIELD GOALS MADE**

- 7 David Schneider vs. Navy (11/22/08)
- 7 David Schneider at Liberty (11/29/08)
- 5 David Schneider vs. Old Dominion (1/5/09)
- 5 David Schneider vs. S. Carolina St. (11/28/08)
- 4 Danny Sumner vs. Navy (11/22/08)
- 4 Danny Sumner at Loyola (Chicago) (12/2/08)

# FREE THROWS MADE

- 9 Danny Sumner at Northeastern (1/3/09)
- 8 Chris Darnell vs. Radford (11/25/08)
- 8 David Scheider vs. Radford (11/25/08)
- 6 Quinn McDowell vs. James Madison (1/10/09)
- 6 Alex Smith vs. Harvard (12/31/08)

In the home-opener against Norfolk State, Sumner scored a then-career high 24 points on 9-of-13 shooting from the floor in leading the College to a 74-58 win. The Fairfax, Va., native followed that performance by eclipsing his career mark for the second straight night, scoring 30 points and pulling down 11 rebounds. It was the first W&M double-double in three seasons. Sumner was 11-of-22 from the floor and 4-of-9 from 3-point range against the Midshipmen. With just five seconds remaining in regulation, the Tribe junior knocked down a trey from the left side to cap a 12-point W&M rally and send the game to OT. For the week, Sumner shot 60.6 percent (20-of-35) from the floor and 50 percent (7-of-14) from 3-point range.

# SCHNEIDER IN THE RECORD BOOKS

Junior David Schneider has already etched his name into the Tribe record books in a number of capacities. He ranks among the W&M career leaders in assist-to-turnover ratio, minutes per game, minutes played, 3-pointers made, 3-pointers attempted, 3-point field goal percentage, 3-pointers made per game, assists per game, assists, steals, steals per game and free throw percentage. Here is a look at where Schneider ranks in each category:

Assist-to-Turnover Ratio: 2nd (1.93) Minutes Per Game: 4th (32.9) Minutes Played: 18th (2438) 3-Pointers Made: 5th (148) 3-Pointers Made: 5th (148) 3-Pointers Attempted: 4th (454) 3-Point Percentage: 12th (32.6 percent) 3-Pointers Made Per Game: 3rd (2.00) Assists Per Game: 4th (3.23) Assists: 16th (239) Steals Per Game: 10th (1.35) Steals: 15th (100) Free Throw Percentage: 6th (80.7 percent)

# LIKE FATHER, LIKE SON

Six current Tribe players are following in their father's footsteps playing athletics collegiately. Senior Peter Stein, juniors David Schneider and Sean McCurdy, sophomores Marcus Kitts and Matt McFadden as well as freshman Quinn McDowell are second-generation college athletes.

Three fathers played basketball collegiately, while three more were college football players. Schneider's father, Jeff, played basketball at Virginia Tech, before being drafted in the fifth round of the 1982 NBA Draft by the Houston Rockets. McCurdy's father, Bob, was an All-American at the University of Richmond after leading the nation in scoring during the 1975 season. McFadden's father, John, played basketball for four years at Rutgers.

Kitts' father, Jon, played college football at Central Michigan from 1978-81, while Mc-Dowell's father, Dave, graduated from W&M in 1985 and played football for current Tribe head coach Jimmye Laycock. Stein's father, Mike, played football at Princeton from 1973-76.

# **NEW FACES ON STAFF**

While every year bring new faces to collegiate programs in form of players, W&M also added two new assistant coaches and a new director of basketball operations during the off-season. Former assistant coaches Dee Vick and Antwon Jackson left W&M for opportunities as the head coach at Hampden-Sydney College and an assistant coach at UMass, respectively. Those two vacancies paved the way for the hiring of Jamion Christian and Jonathan Holmes as assistant coaches. Both young coaches bring experience as both collegiate players and coaches. Coupled with third-year assistant Ben Wilkins, the Tribe's assistant coaching staff is one of the youngest in the country.

Christian spent the last two seasons on staff at Bucknell University. In Christian's first season with the Bison during the 2006-07 campaign, Bucknell finished with a 22-9 mark and advanced to the Patriot League Championship game before falling to Holy Cross. As a player, Christian was the VHSL Group A State Player of the Year at New Kent, before playing at Mount St. Mary's where he was a three-year captain.

Holmes has enjoyed coaching stops at Montreat College and Francis Marion University. He furthers the Tribe's North Carolina connection, having played four years for the Tar Heels. Holmes was runner-up for Indiana's "Mr. Basketball" as a high school senior, before helping North Carolina to the 2000 Final Four.

The Tribe also added David Kontaxis to the program as the director of basketball operations during the offseason. Kontaxis spent seven seasons as a basketball coach at Central High School in Capitol Heights, Md. Each of the last two years, he was the head coach of the Falcon program after spending five season as an assistant.





# **KYLE GAILLARD, MATT RUM SIGN WITH TRIBE**

William and Mary head men's basketball coach Tony Shaver announced the signing of Kyle Gaillard (Huntersville, N.C./North Mecklenburg) and Matt Rum (Chapel Hill, N.C./Loyola Blakefield) to National Letters of Intent. Both players will be eligible to compete for the Tribe during the 2009-10 season.

# Kyle Gaillard (Huntersville, N.C./North Mecklenburg)

Gaillard is a three-year letterwinner for Duane Lewis at North Mecklenburg, where he helped propel the Vikings to the MECA-7 regular season championship and a North Carolina 4A Sectional Championship as a junior in 2008. The 6-7 lefty averaged 17 points per game for one of the top teams in the state of North Carolina last season, while shooting 43 percent from 3-point range. He was named to the MECA-7 All-Conference team and received all-region honors.

Gaillard grew four inches between his sophomore and junior years of high school and is listed as a two-star recruit by Scout.com. He was ranked the 47th best small forward prospect in the class of 2009 by ESPN.com. As one of the top underclassmen in the state of North Carolina, Gaillard was invited to participate in the second annual Carolina Challenge in 2008 by national recruiting analyst Dave Telep. Prior to signing with the Tribe, Gaillard gained recruiting interest from Penn State, Michigan, Davidson and Winthrop. He was recently named a McDonald's All-American nominee.

During his high school career, Gaillard was named North Mecklenburg's Most Improved player in 2007. This coming season, he will serve as the Viking's team captain. Also during his high school career, Gaillard was a two-year letterwinner as a pitcher on the North Mecklenburg varsity baseball team.

During his AAU career, Gaillard was a part of six different teams that won North Carolina State Championships. He played for the Carolina Flight 11U-16U and the Charlotte Royals 17U. He participated in the 2008 Hoops Group Elite Camp and was named to two of their Super Seven lists, while playing in the summer event that included over 3,400 athletes. Hoops Group Elite ranked Gaillard the No. 6 in Best Player from Outside the Northeast list and also ranked him No. 3 in Best Players from North Carolina list.

Kyle is the son of Jill and Ted Gaillard and was born on April 15, 1991 in Naperville, III. His father, Ted, played baseball at the University of Delaware from 1977-79. At North Mecklenburg, Kyle was a Junior Marshall for the 2008 Graduating Class and was chosen based on his top 50 academic standing in the junior class of 525 students. As a senior in high school, Kyle was voted homecoming king at North Mecklenburg.

# Matt Rum (Chapel Hill, N.C./Loyola Blakefield)

Rum signs with the Tribe as one of the top players in the Baltimore area. As a junior, the 6-3 guard was named to the All MIAA 'A' Conference, All-Baltimore Catholic League and All-Baltimore County. Rum led Loyola Blakefield to the semifinals of the BCL playoffs for the first time since 1998 as he averaged 15.7 points per game, 5.7 rebounds and knocked down 44 3-point field goals. The Baltimore Catholic League is nationally known for its level of play, including producing numerous Division I and NBA players. Rum also was named the MVP of Gilman High School Holiday Tournament as a junior.

During his sophomore year at Loyola, Rum averaged 14.8 points per game, while shooting 40 percent from 3-point range. He highlighted the campaign by knocking down eight 3pointers on his way to a career-high 30 points in a victory over Archbishop Curley. Over his career at Loyola Blakefield, Rum has scored 720 points and knocked down 91 3-point field goals.

Rum also received recruiting interest from Towson, Radford and Boston University. He played AAU basketball for Severna Park/Maryland 3D and is listed as a two-star recruit by Scout.com. Rum grew up in Chapel Hill, N.C., prior to moving to Baltimore for high school. He played AAU for the North Carolina Gators out of Greensboro and helped the program to 13U and 14U state champions.

As a youth, Rum was a ball boy at Duke University in 2000 when the Blue Devils had the likes of current and former NBA players Mike Dunleavy, Jr., Carlos Boozer, Shane Battier and Jason Williams. He is one of the first former Duke ball boys to earn a Division I scholarship to play basketball. Rum also had the opportunity to play HORSE against ESPN college basketball guru and Hall of Famer Dick Vitale during his time as a Blue Devil ball boy.

Matt is the son of Steve and Carol Rum and was born Nov. 9, 1989 in Alexandria, Va. His father, Steve, played professional baseball in Italy and Japan and is currently the senior associate vice president for development and alumni relations at Johns Hopkins Medicine. Along with his athletic exploits, Matt has also been involved with numerous community service projects, including Special Olympics and day camps for Eagle Scouts.

# NATIONAL POLLS

# ESPN/USA TODAY COACHES POLL (JAN. 12)

ESPN/USA TODAY CO	ACHES POLI	_ (JAN. 12
1. Pittsburgh (29)	15-0	773
2. Duke	14-1	729
<ol><li>Wake Forest (2)</li></ol>	14-0	725
<ol><li>Connecticut</li></ol>	14-1	660
<ol><li>Oklahoma</li></ol>	15-1	617
<ol><li>North Carolina</li></ol>	14-2	611
7. UCLA	13-2	576
<ol><li>Syracuse</li></ol>	16-1	560
9. Clemson	16-0	528
<ol><li>Michigan State</li></ol>	13-2	503
11. Texas	12-3	421
<ol><li>Georgetown</li></ol>	11-3	365
<ol><li>Notre Dame</li></ol>	12-3	363
<ol><li>Marquette</li></ol>	15-2	353
<ol><li>Arizona State</li></ol>	14-2	328
16. Xavier	13-2	279
17. Minnesota	15-1	262
18. Butler	14-1	256
19. Purdue	12-4	182
20. Louisville	11-3	173
21. Baylor	13-2	159
22. Villanova	13-3	110
<ol><li>California</li></ol>	15-2	109
24. Michigan	13-3	78
25. Saint Mary's	15-1	62

**RECEIVING VOTES:** Arkansas 51, Illinois 47, Memphis 42, Brigham Young 37, Gonzaga 17, Dayton 14, Tennessee 11, Utah State 11, Wisconsin 10, Florida 9, Illinois State 9, West Virginia 7, Davidson 6, Boston College 6, Ohio State 5, Miami (FL) 4, Washington 3, Missouri 2, Texas A&M 1, UNLV 1.

### Associated Press Poll (Jan. 12)

ASSOCIATED PRESS POLL	(JAN. 1Z)	
1. Pittsburgh (70)	15-0	1,798
2. Wake Forest (2)	14-0	1,686
3. Duke	14-1	1,678
<ol> <li>Connecticut</li> </ol>	14-1	1,549
<ol><li>North Carolina</li></ol>	14-2	1,461
<ol><li>Oklahoma</li></ol>	15-1	1,440
<ol><li>Michigan State</li></ol>	13-2	1,356
8. Syracuse	16-1	1,232
9. UCLA	13-2	1,222
10. Clemson	16-0	1,153
11. Texas	12-3	1,009
12. Notre Dame	12-3	1,008
13. Georgetown	11-3	908
14. Marquette	15-2	752
15. Xavier	13-2	710
16. Arizona State	14-2	573
17. Butler	14-1	521
18. Minnesota	15-1	508
19. Purdue	12-4	490
20. Louisville	11-3	433
21. Baylor	13-2	364
22. California	15-2	299
23. Villanova	13-3	229
24. Tennessee	10-4	198
25. Michigan	13-3	153

**RECEVING VOTES:** Gonzaga 137, Arkansas 132, Illinois 115, Memphis 86, Saint Mary's 50, Miami (FL) 25, Florida 25, Wisconsin 24, Brigham Young 18, Davidson 12, West Virginia 12, Boston College 11, Kansas 6, Florida State 5, South Carolina 3, George Mason 2, Oklahoma State 2, Harvard 1, TCU 1, Texas A&M 1, Virginia Military 1, Missouri 1.

# ROSTER

# BREAKDOWN

# N

BY CLASS FRESHMEN (4): Kendrix Brown, Quinn McDowell, John Treherne

SOPHOMORES (3): Marcus Kitts, John-Mark Ludwick, Matt McFadden

JUNIORS (5): Steven Hess, Sean McCurdy, David Schneider, Alex Smith, Danny Sumner

SENIORS (2): Chris Darnell, Peter Stein

# BY HEIGHT

6-10: Steven Hess 6-9: Chris Darnell, Marcus Kitts, Peter Stein 6-7: Danny Sumner, JohnMark Ludwick 6-5: Quinn McDowell, Alex Smith 6-4: John Treherne 6-3: Kendrix Brown, David Schneider 6-2: Matt McFadden 6-1: Sean McCurdy

# **ByState**

Arizona (1): David Schneider New JERSEY (2): Sean McCurdy, Matt McFadden North Carolina (2): Steven Hess, Marcus Kitts Оню (1): Quinn McDowell SOUTH CAROLINA (1): Alex Smith TEXAS (2): JohnMark Ludwick, Peter Stein VIRGINIA (4): Kendrix Brown, Chris Darnell, Danny Sumner, John Treherne

# By Position

GUARDS (8): Kendrix Brown, Sean Mc-Curdy, Quinn McDowell, Matt McFadden, David Schneider, John Treherne

WINGS (2): Quinn McDowell, Danny Sumner

Forwards (7): Steven Hess, Chris Darnell, Marcus Kitts, JohnMark, Ludwick, Alex Smith, Peter Stein, Danny Sumner

NU	MERICAL					
No.	Name	Pos.	<b>CL./EL.</b>	HT.	WT.	Hometown/High School/Previous School
00	Steven Hess	F	Jr./Jr.	6-10	235	Charlotte, N.C./Gaston Day School
1	Kendrix Brown	G	Fr./Fr.	6-3	205	Norfolk, Va./Norview
2	David Schneider	G	Jr./Jr.	6-3	187	Phoenix, Ariz./Brophy Prep
3	Chris Darnell	F	Sr./Sr.	6-9	230	Stafford, Va./North Stafford
4	Alex Smith	F	Sr./Jr.	6-5	250	Greenville, S.C./Oak Hill Academy (Va.)
12	Matt McFadden	G	Jr./So.	6-2	185	Medford, N.J./Shawnee
15	Peter Stein	F	Sr./Sr.	6-9	240	Houston, Texas/Westbury Christian
20	Quinn McDowell	G/F	Fr./Fr.	6-5	195	Mason, Ohio/Archbishop Moeller
22	Danny Sumner	G/F	Jr./Jr.	6-7	215	Fairfax, Va./Paul VI
24	Sean McCurdy	G	Sr./Jr.	6-1	184	Jersey City, N.J./St. Anthony/Arkansas
25	John Treherne	G	Fr./Fr.	6-4	180	Chesapeake, Va./Norfolk Academy/Fork Union
33	JohnMark Ludwick*	F	So./So.	6-7	210	San Antonio, Texas/Reagan/UT-San Antonio
45	Marcus Kitts	F	So./So.	6-9	225	Holly Springs, N.C./Middle Creek

# **ALPHABETICAL**

No.	Name	Pos.	<b>CL./EL.</b>	HT.	WT.	Hometown/High School/Previous School
1	Kendrix Brown	G	Fr./Fr.	6-3	205	Norfolk, Va./Norview
3	Chris Darnell	F	Sr./Sr.	6-9	230	Stafford, Va./North Stafford
00	Steven Hess	F	Jr./Jr.	6-10	235	Charlotte, N.C./Gaston Day School
45	Marcus Kitts	F	So./So.	6-9	225	Holly Springs, N.C./Middle Creek
33	JohnMark Ludwick*	F	So./So.	6-7	210	San Antonio, Texas/Reagan/UT-San Antonio
24	Sean McCurdy	G	Sr./Jr.	6-1	184	Jersey City, N.J./St. Anthony/Arkansas
20	Quinn McDowell	G/F	Fr./Fr.	6-5	195	Mason, Ohio/Archbishop Moeller
12	Matt McFadden	G	Jr./So.	6-2	185	Medford, N.J./Shawnee
2	David Schneider	G	Jr./Jr.	6-3	187	Phoenix, Ariz./Brophy Prep
4	Alex Smith	F	Sr./Jr.	6-5	250	Greenville, S.C./Oak Hill Academy (Va.)
15	Peter Stein	F	Sr./Sr.	6-9	240	Houston, Texas/Westbury Christian
22	Danny Sumner	G/F	Jr./Jr.	6-7	215	Fairfax, Va./Paul VI
25	John Treherne	G	Fr./Fr.	6-4	180	Chesapeake, Va./Norfolk Academy/Fork Union

\* must sit out the 2008-09 season as a transfer from Texas-San Antonio

# **HEAD COACH**

**Tony Shaver** Record at William and Mary Record overall

61-102 (.374)/Sixth season 419-223 (.653)/23rd season

# **ASSISTANT COACHES**

Ben Wilkins (North Carolina State, 2001) - Third Season Jamion Christian (Mt. St. Mary's, 2004) - First season Jonathan Holmes (North Carolina, 2003) - First season

# **DIRECTOR OF BASKETBALL OPERATIONS**

David Kontaxis (South Florida, 2000) - First season

# **PRONUNCIATION GUIDE**

Peter Stein	STYNE
John Treherne	Tree-hern

'08-09 TRIBE BASKETBALL

vs. George Mason, 1/14/09



# TEAM

Played AP No. 1 team: at #1 Duke, L - 97-61, 12/30/91 Defeated team ranked 2-10 by AP: vs. #2 North Carolina, 78-75, 12/7/77

Defeated team ranked in the AP Top 25: vs. #2 North Carolina, 78-75, 12/7/77

Defeated A.P. top 25 on the road: at #8 West Virginia, 89-76, 3/3/61

# W&M INDIVIDUALS

Had a triple-double: Never

Had a double-double: Quinn McDowell (13 pts., 10 rebs.) vs. Harvard, 12/31/08

Had 30-plus points and 10-plus rebounds: Danny Sumner (30 pts., 11 rebs.) vs. Navy, 11/22/08

Four players in double figures: David Schneider (16), Quinn Mc-Dowell (13), Chris Darnell (11) and Alex Smith (10) vs. Harvard, 12/31/08

Five players in double figures: Alex Smith (16), Danny Sumner (14), David Schneider (11), Sean McCurdy (10) and Peter Stein (10) vs. Haverford, 12/20/08

Six players in double figures: Todd Cauthorn (17), Thomas Roberts (14), Brendan Connor, Matt Verkey (13 each), Sean Duff (12), and David Cully (11) vs. Shenandoah, 12/22/92

Scored 30-39 points: Danny Sumner (30) and David Schneider (31) vs. Navy, 11/22/08

Scored 40-49 points: Jeff Cohen (49) vs. Richmond, 2/25/61 Two or more players score 20-29 points in the same game: David Schneider (23) and Danny Sumner (23) at Liberty, 11/29/08

Two or more players score 30-39 points in the same game: Danny Sumner (30) and David Schneider (31) vs. Navy, 11/22/08

Perfect at FT line (10 att.): Adam Hess (12-12) vs. VCU, 1/18/03 Perfect beyond 3-point line (5 att.): Never

Had 15-19 Rebounds: Adam Hess (15) at VCU, 2/25/02

Had 10 or more assists: Nick D'Antoni (11) at George Mason, 1/31/04

Had 6 or more steals: David Schneider (6) vs. Drexel, 2/20/08 Had 5 or more blocked shots: David Cully (10) vs. George Mason, 2/26/96

# **OPPONENT INDIVIDUALS**

Had a triple-double: Michael Anderson (10 pts., 11 rebs., 10 assts.), Drexel, 11/30/85

Had a double-double: Ben Finney (10 pts, 11 rebounds), vs. Old Dominion, 1/5/09

Four players in double figures: Anthony Smith (22), Seth Curry (21), Kyle Ohman (13) and Jesse Sanders (11) at Liberty, 11/29/08

Five players in double figures: Durell Vinson (27 pts.), Mark Porter (22), Jamal Smith (11), Joey Mundweiler (10) and James Ulrich (1), Wagner, 11/20/07

Six players in double figures: Vic Hamilton (24), Jonathan Kerner (16), Deron Rippey (14), Tim Basham (11), Othello Meadows (11), and Tony Parham (11), East Carolina, 2/14/96

Scored 30-39 points: Michael Deloach (32 pts.), Norfolk State, 11/19/08

Scored 40-49 points: Anton Gill (40 pts.), East Carolina, 1/19/94 Two or more players score 20-29 points in the same game: An-

thony Smith (22) and Seth Curry (21), at Liberty, 11/29/08 Perfect at FT line (10 att.): Bill Mayew (14-14), UNCW, 1/29/97 Had 15-19 Rebounds: Vladimir Kuljanin (19 Rebs.), at UNCW, 2/13/08

Had 10 or more assists: T.J. Carter (10), at UNCW, 2/13/08 Had 6 or more steals: Tramayne Hawthorne (6), Drexel, 1/23/08 Had 5 or more blocked shots: Shawn James (8), Northeastern, 2/2/06

# **W&M FIELD GOAL SHOOTING**

Shot 50 percent or better: .574 at UNCW, 1/7/09 Shot 60 percent or better: .609 vs. Georgia State, 1/27/07 Shot 70 percent or better: .746 vs. Virginia Wesleyan, 2/1/84 Made 30-39 field goals: 33 vs. Haverford, 12/20/08 Made 40-49 field goals: 43 vs. George Mason, 2/27/95 Made 50 or more field goals: not since1986-87 Attempted 60-69 field goals: 65 vs. James Madison, 1/10/09 Attempted 70-79 field goals: 70 at Liberty, 11/29/08 Attempted 80-89 field goals: 84 vs. George Mason, 2/12/05 Attempted 90 or more field goals: not since1986-87

# **OPPONENT FIELD GOAL SHOOTING**

Shot 50 percent or better: .500, at George Mason, 2/27/08 Shot 60 percent or better: .614, Navy, 11/28/06 Shot 70 percent or better: .705, Navy, 3/8/85 Made 30-39 field goals: 34, vs. Navy, 11/22/08 Made 40-49 field goals: 40, George Mason, 2/27/95 Made 50 or more field goals: not since 1986-87 Attempted 60-69 field goals: 60, vs. Harvard, 12/31/08 Attempted 70-79 field goals: 75, vs. Navy, 11/22/08 Attempted 80-89 field goals: 80, Kansas State, 11/11/06 Attempted 90 or more field goals: 94, George Mason, 2/27/95

# **W&M THREE-POINT SHOOTING**

Shot 50 percent or better: .667 (10-15) at James Madison, 1/30/08 Shot 60 percent or better: .667 (10-15) at James Madison, 1/30/08 Shot 70-79 percent: .750 vs. Old Dominion, 2/17/01 Made 10-14 3-point field goals: 13 at Liberty, 11/29/08 Made 15 or more 3-pt. field goals: 16 vs. George Mason, 1/24/96 Attempted 20-29 3-point field goals: 27 vs. James Madison, 1/10/09

Attempted 30-39 3-point field goals: 34 vs. Navy, 11/22/08 Attempted 40-49 3-point field goals: 46 at Liberty, 11/29/08

# **OPPONENT THREE-POINT SHOOTING**

Shot 50 percent or better: .500 (13-26) vs. VCU, 12/6/08 Shot 60 percent or better: .615 (8-13) at Ohio, 11/16/08 Shot 70-79 percent: .750 vs. Richmond, 11/30/88 Shot 80 percent or better: .800 vs. Wake Forest, 2/4/91 Made 10-14 3-point field goals: 11 at UNCW, 1/7/09 Made 15 or more 3-point field goals: 17 at VCU, 2/19/03 Attempted 20-29 3-point field goals: 21 vs. Old Dominion, 1/5/09 Attempted 30-39 3-point field goals: 31 at UNCW, 1/7/09

# **W&M FREE THROW SHOOTING**

Shot 80 percent or better: .875 (14-16) at UNCW, 1/7/09 Shot 90 percent or better: .938 (15-16) vs. HBU, 11/25/07 Shot 100 percent: 1.000 (13-13) at Drexel, 2/7/04



Made 20-29 free throws: 28 vs. Radford, 11/25/08 Made 30-39 free throws: 32 vs. Hartford, 11/19/04 Made 40 or more free throws: not since1964 Attempted 10 or fewer free throws: 9 at Liberty, 11/29/08 Attempted 30-39 free throws: 32 vs. Radford, 11/25/08 Attempted 40-49 free throws: 41 vs. Hartford, 11/19/04 Attempted 50-59 free throws: not since 1986-87 Attempted 60 or more free throws: not since1964

# **OPPONENT FREE THROW SHOOTING**

Shot 80 percent or better: .900 (27-30) vs. James Madison, 1/10/09

Shot 90 percent or better: .900 (27-30) vs. James Madison,  $1/10/09\,$ 

Shot 100 percent: 1.000 (17-17) vs. Old Dominion, 1/26/08 Made 20-29 free throws: 27 vs. James Madison, 1/10/09 Made 30-39 free throws: 31 vs. VCU, 1/10/07 Made 40 or more free throws: not since1964 Attempted 10 or fewer free throws: 9 vs. Harvard, 12/31/08 Attempted 30-39 free throws: 30 vs. James Madison, 1/10/09 Attempted 40-49 free throws: 42 at George Mason, 1/3/02 Attempted 50-59 free throws: not since 1986-87 Attempted 60 or more free throws: not since1964

# **W&M SCORING**

Scored 80 or more points: 83 vs. Haverford, 12/20/08 Scored 90 or more points: 99 vs. Navy, 11/22/08 Scored 100 or more points: 101 vs. Elon, 12/22/98 Scored 110 or more points: 116 vs. George Mason, 2/27/94

### **OPPONENT SCORING**

Scored 80 or more points: 90 at Liberty, 11/29/08 Scored 90 or more points: 102 vs. Navy, 11/22/08 Scored 100 or more points: 102 vs. Navy, 11/22/08 Scored 110 or more points: 127 at Virginia Tech, 1/29/73

# **W&M REBOUNDING**

Had 40 or more rebounds: 50 vs. Harvard, 11/31/08 Had 50 or more rebounds: 50 vs. Harvard, 11/31/08 Had 60 or more rebounds: 67 vs. Marymount, 11/29/95

# **OPPONENT REBOUNDING**

Had 40 or more rebounds: 50 vs. Navy, 11/22/08 Had 50 or more rebounds: 50 vs. Navy, 11/22/08 Had 60 or more rebounds: 60 at VMI, 2/10/65

# **W&M ASSISTS**

Had 20 or more assists: 23 vs. Haverford, 12/20/08 Had 30 or more assists: 33 vs. George Mason, 2/27/95

# **OPPONENT ASSISTS**

Had 20 or more assists: 20 at Wagner, 11/20/07 Had 30 or more assists: not since 1964

# W&M BLOCKED SHOTS

Had 10 or more blocked shots: 17 vs. George Mason, 2/26/96

OPPONENT BLOCKED SHOTS Had 10 or more blocked shots: 13 vs. Drexel,1/5/06

# W&M STEALS

Had 10 or more steals: 10 vs. James Madison, 1/10/09 Had 15 or more steals: 16 vs. Haverford, 12/20/08

# **OPPONENT STEALS**

Had 10 or more steals: 11 vs. Harvard, 12/31/08 Had 15 or more steals: 15 at Drexel, 1/23/08

# MISCELLANEOUS

Two W&M PLAYERS HAD A DOUBLE-DOUBLE IN THE SAME GAME: Adam Hess (23 pts., 10 rebs.) and Zeb Cope (11 pts., 11 rebs.) vs. Towson, 3/5/04

W&M PLAYER LED THE TEAM IN POINTS, REBOUNDS AND ASSISTS IN THE SAME GAME: David Schneider (19 points, 6 rebounds, 5 assists) at George Mason, 2/27/08

# W&M PLAYED 20T:

at Liberty, 11/29/08 (L, 74-80)

W&M PLAYED 3OT: vs. Navy, 11/22/08 (L, 99-102)

W&M PLAYED 4OT: Never

W&M SHOT 70 PERCENT FROM THE FLOOR IN A HALF: .727 (2nd Half 16-of-22) at UNCW, 1/7/09

W&M SHOT 60 PERCENT FROM THE FLOOR IN A HALF: .632 (12-of-19) (2nd half) vs. Norfolk State, 11/19/08

W&M SHOT LESS THAN **30** PERCENT FROM THE FLOOR IN A HALF: .256 (10-of-39) (2nd Half) vs. James Madison, 1/10/09

**W&M** Held an Opponent Below 10 percent shooting in a half: .091 (2-of-22) (1st Half) James Madison, 1/24/01

W&M Held an Opponent Below 20 percent shooting for the game: .197 (15-of-76), VMI, 1/17/96

**W&M** OVERCAME A DEFICIT IN THE FINAL FIVE MINUTES TO WIN A GAME: Overcame 48-41 deficit to win 58-57 (Georgia State, N, 3/7/08)

W&M OVERCAME A HALFTIME DEFICIT IN TWO CONSECUTIVE GAMES: Overcame 26-24 deficit to win 70-67 (James Madison, A, 1/30/08) Overcame 32-30 deficit to win 70-66 (UNCW, H, 2/2/08)

**W&M** OVERCAME A HALFTIME DEFICIT IN THREE CONSECUTIVE GAMES: Overcame 30-27 deficit to win 69-66 (James Madison, H, 1/9/08) Overcame 35-26 deficit to win 60-58 (Georgia State, A, 1/12/08) Overcame 34-22 deficit to win 55-53 (Northeastern, H, 1/16/08)

# '08-09 TRIBE BASKETBALL

# HEAD COACH TONY SHAVER

# TONYSHAVER Head Coach <sup>,</sup> Sixth Season at W&M

nibe

When Tony Shaver accepted the head coaching position at William and Mary in May of 2003, he set his sights on making the Tribe a winning program. Fast-forward five years and the two-time CAA Coach of the Year and National Mid-Major Coach of the Year finalist has led a revival of the Green and Gold program, and last season, took it to the brink of its first-ever CAA title and NCAA Tournament appearance. Despite all the recent success, Shaver's vision and intensity to win has not wavered.

"I do not want anyone to limit the vision of our program," Shaver said. "We expect our teams to win and the last two seasons have been exceptional steps toward where we know our program can be."

In 2007-08, William and Mary posted its first winning season in a decade finishing with a 17-16 ledger. In fact it was only the sixth time in school history that a Tribe team had won 17 or more contests. W&M also finished fifth in the league on the strength of a 10-8 CAA ledger. It marked only the second time in the Tribe's 23-year history in the CAA that it has won doubledigit games. Over the last two seasons, W&M ranks fifth in the league in conference wins with 18. The stat demonstrates the rising success of the Tribe program, given W&M won only 10 CAA games in Shaver's first three seasons at the helm.

In five seasons at the helm of the William and Mary men's basketball program, Tony Shaver has turned the William and Mary men's basketball program into a winner. Over the last two seasons, the program posted back-to-back 15-plus win seasons for the first time in a quarter of a century. The Tribe also put together consecutive seasons with a .500 or better record for the first time in 23 years.

Shaver was voted the 2008 CAA Coach of the Year by the league's media, coaches and sports information directors. The Shaver-led Tribe punctuated the honor by reeling off three-straight last-second wins on its way to the CAA Championship Game. Included in the run was a 56-54 win over regular season champion and No. 1 seed VCU in the semifinals. W&M won three contests to get to the championship game, matching the program's victory total in the tournament from the previous 22 years. As a result of the title game appearance, W&M had its first-ever national televised game and made its first appearance on ESPN.

The Tribe accomplished numerous other milestones during the historic 2007-08 season. W&M established not only school records, but CAA marks for 3-pointers made (257) and attempted (755) in a season. The Tribe also bettered the school standard for 3-pointers per game (7.79), double-digit 3-point efforts in a season (9) and consecutive double-digit 3-point shooting performances (5). Shaver engineered a quartet of double-digit comebacks for the Tribe in 2008, including three straight in wins over James Madison (1/9), at Georgia State (1/12) and against Northeastern (1/16). It marked the first time in school history W&M overcame two-straight double-digit second-half deficits, let alone three. The Tribe's 16-point second-half comeback at Georgia State was the largest deficit that W&M overcame on the road in 15 years. Shaver also reached a coaching milestone of his own on December 31, 2007, winning his 400th collegiate coaching game as the Tribe defeated Fairfield, 71-50, at Kaplan Arena.

W&M demonstrated its mettle as a winning team with not only its ability to overcame deficits, but also with being able to win close games. The Tribe won more than half its games (nine) when trailing at the half. W&M also won nine games by four or fewer points this season, bettering the total (six) from Shaver's first four seasons at the helm of the program. The Tribe put together a six-game CAA winning streak from Jan. 5 through Jan. 23, which marked only the third such league winning streak in Tribe history. Shaver also guided the Tribe to four straight CAA road wins in 2008. It equaled the program's longest CAA mark and was the second-longest single-season road winning streak in school history.

In 2006-07, Shaver earned CollegeInsider.com Colonial Athletic Association Coach of the Year honors after guiding the Tribe to a 15-15 record. It marked just the second time in the last 20 years W&M had won 15 games.




Shaver also led his troops to eight wins during the tough CAA portion; only the third time the Tribe has accomplished that feat. Another telling stat of the progression of the program was the four CAA road victories, highlighted by a 67-63 win over 2006 Final Four participant George Mason. In Shaver's first four seasons, W&M had won only three road affairs.

The 2006-07 season brought about a change in styles for the 31st W&M head coach. After spending much of his career coaching an up-tempo offense, featuring a trapping defense, Shaver switched over to a more perimeter-oriented attack last season. The Tribe offensive scheme now spreads the floor and relies on spacing, effective perimeter shooting and players reading and reacting to teammates' cuts and motion. Defensively, W&M employs a plethora of defensive systems to throw off opposing offenses.

The new style led to the Tribe ranking among the top 50 in the country in 3-point field goal defense as well as holding its opponents to 64.2 points per game, the best mark since the 1997-98 season. The College also established school records for 3-point field goals made and 3-point field goals attempted. The success of the new approach was never more evident than in the Tribe's Feb. 14 victory over eventual National Invitational Tournament participant Drexel, 60-47, in Williamsburg. It was the lowest point production for Drexel in four seasons, and marked the highest ranked team, in terms of RPI, that W&M had defeated since 2001.

There have been individual successes as well for the Green and Gold under Shaver's reign. On five occasions, a W&M player has been named All-CAA under Shaver, while another four have been named to the CAA All-Rookie Team. 2004 graduate Adam Hess, currently playing professionally in France, became the first player in school history to lead the CAA in scoring. An outstanding student and athlete, Hess was named the CAA Male Scholar-Athlete of the Year (for all sports) and was a First-Team Academic All-American and all-conference selection as a senior. Corey Cofield was voted the 2004 CAA Rookie of the Year, leading all freshmen in the league in points, rebounds and field goal percentage. W&M players have also enjoyed success in the classroom under Shaver, as on 10 occasions a Tribe player has been named to the CAA All-Academic team over the last five seasons, including a program-high thee in 2007 and 2008. This past season, junior David Schneider garnered the third CAA Men's Basketball Scholar-Athlete of the Year award under Shaver.

In total, four former W&M athletes who played under Shaver have gone on to or will shortly begin professional careers overseas. Hess is currently playing his second season for Artland in the German Bundesliga. He spent last season in France after earning Second-Team All-Bundesliga honors with Artland in 2007. Fellow 2004 graduate Zeb Cope is in his sixth professional season overseas and third in France. He is playing in the French Pro A League with JDA Dijon Bourgogne. Adam Payton, a 2007 graduate of W&M, completed his first season in 2008 with BC Boncourt in Switzerland and signed with Lille Metropole in the French N1 League. Laimis Kisielius, who graduated last season, will begin his professional career in Europe in the fall.



# NOTES

Date Opp

at Penn State

Norfolk State

vs. S. Carolina St.

at Loyola (Chicago)

at Northeastern

James Madison

George Mason

Georgia State Northeastern at VCU

at James Madison

at Old Dominion

HESS' CAREER STATISTICS

at Delaware

at Hofstra

at Drexel

Towson

UNCW

Drexel

at Towson ESPN BracketBusters

Old Dominion

at Ohio

Radford

at Liberty

Haverford

at UNCW

Harvard

VCU

N14

N16

N19

N22 Navy

N25

N28

N29

D2

D6

D20

D31

J3

J5

J7

J10

.114

J17

J21

.124

J28

J31 F4

F7 F11

F14

F18

F21 F25

F28

Appeared in 10 games as a sub in the low post ... Blocked a career-high two shots, while also pulling down a pair of rebounds and adding a two-handed dunk at UNCW ... Saw a season-high 11 minutes off the bench against ODU and provided solid defense, while pulling down two boards, registering a steal and tallying an assist ... Pulled down a season-best four rebounds against Haverford ... Hit his first two free throws of the season against Sout State ... Provided a much needed spark off the bench with six points and three rebounds in the victory ov ... Helped W&M on a 9-0 second half run to put the game away with back-to-back offensive putbacks ... on his only field goal attempt at Penn State, finishing with two points.

HESS' 2008-09 GAME-BY-GAME STATISTICS

FT-A

0-0

0-0

0-0

0-0

2-2

0-0

DNP

DNP

DNP

DNP

0-0 0-0

0-0

0-0

DNP

Pct

.000

O-D

0-0

0-0

0-0

2-1

0-1

0-0

3-1

1-1

1-1 0-0

Tot PF

0 0

0 1 0 0 0

3 1 4 0 1

0 0 0

4 1 0

2 2 0 1

1

0

0 Õ 0 Õ

2 1

то в

1

2

1 1

0

0 0

0

0

0

0

1 0 1 0 2

Pct

.000

.000

000

.000

.000

.000

000

.000

.000

1.000

Pct

.000

000

.000

000

.500

3FG-A

0-0 .000

0-0 .000

0-0 .000

0-0 .000

0-0 .000

0-0 .000

0-0 .000

0-0 000

0-0

0-0 .000

Min

5

4

4

8

3

1

4

11

6 9

FG-A

1-1 1.000

0-1

0-0

3-3 1.000

0-0 .000

0-0

0-5 .000

0-0

1-1 1.000

1-2

·		Corolino	
AL ATTEMPTS 5 vs. Haverford (12/20/08) 6 at Georgia State (1/12/08)	FIELD GOA Season Career	Carolina Radford nnected	/er F
IELD GOALS	<b>3-Point F</b> Season Career		
None	Caleel		
IELD GOAL ATTEMPTS	3-POINT F Season		
1 vs. Fairfield (12/31/07) 1 at N.C. State (11/15/07)	Career		
ows	FREE THR		
2 vs. SCSU (11/28/08) 2, 6 times, most recently vs. SCSU (11/28/08)	Season Career		
OW ATTEMPTS	FREE THR		
2 vs. SCSU (11/28/08)	Season		
5 vs. Montreat (12/22/07)	Career		
	REBOUNDS		
4 vs. Haverford (12/20/08)	Season	Pts 2	<b>S</b> 0
6 at Georgia State (1/12/08)	Career	ō	Ö
	Assists	0	0
1, three times, most recently at UNCW (1/7/09)	Season	6 2	1 0
2 at Georgia State (1/12/08)	Career	_	-
	0	0	0
1 vs. Old Dominion (1/5/09)	Season	0	0
2, 5 times, most recently	Career		
at George Mason (2/27/08)		0 2	1 0
Shots	BLOCKED	2	1
2 at UNCW (1/7/09)	Season		
2 at UNCW (1/7/09)	Career		
11 vs. Old Dominion (1/5/09) 1 vs. James Madison (1/9/08)			
Blk St Pts-Ava	а то	PF-FO	F

Career

Season

Career

FIELD GOALS

9 at Georgia State (1/12/08)

4 at Georgia State (1/12/08)

3 vs. Radford (11/25/08)

Season	G-GS	Min-Avg	FG-A	Pct	3FG-A	Pct	FT-A	Pct	OR-DR	Reb-Avg	PF-FO	Α	то	Blk	St	Pts-Avg
2006-07	23-0	141-6.1	9-17	.529	0-0	.000	7-16	.438	4-18	22-1.0	28-1	5	11	6	2	25-1.1
2007-08	28-0	246-8.8	23-40	.575	0-3	.000	9-16	.563	15-43	58-2.1	31-1	7	23	5	12	55-2.0
2008-09	10-0	55-5.5	6-13	.462	0-0	.000	2-2	1.000	7-5	12-1.2	9-0	3	6	3	2	14-1.4
Career	61-0	435-7.1	38-70	.543	0-3	.000	18-34	.529	26-66	92-1.5	68-2	15	40	14	16	94-1.5
HESS' C	CAA STAT	TISTICS										_				
HESS' C Season	CAA STAT G-GS	TISTICS Min-Avg	FG-A	Pct	3FG-A	Pct	FT-A	Pct	OR-DR	Reb-Avg	PF-FO	A	TO	Blk	St	Pts-Avg
HESS' C Season	CAA STAT	TISTICS				Pct	<b>FT-A</b> 0-1	<b>Pct</b> .000	<b>OR-DR</b> 1-10	<b>Reb-Avg</b> 11-0.8	<b>PF-FO</b> 16-1	<b>A</b> 4	<b>TO</b> 6	Blk 4	<b>St</b> 2	Pts-Avg 8-0.6
HESS' C Season 2006-07	CAA STAT G-GS	TISTICS Min-Avg	FG-A	Pct	3FG-A						_					<b>J</b>
HESS' C	CAA STAT G-GS 13-0	TISTICS Min-Avg 74-5.7	<b>FG-A</b> 4-5	Pct .800	<b>3FG-A</b> 0-0	.000	0-1	.000	1-10	11-0.8	16-1	4	6	4	2	8-0.6

# '08-09 TRIBE BASKETBALL

17



# SINGLE-GAME HIGHS

POINTS	
Season	10 vs. JMU (1/10/09) 10 vs. JMU (1/10/09)
Career	10 vs. JMO (1/10/09)
FIELD GOA	
Season	4 vs. JMU (1/10/09) 4 vs. JMU (1/10/09)
Career	4 vs. JMU (1/10/09)
FIELD GOA	L ATTEMPTS
Season	7 vs. JMU (1/10/09)
Career	7 vs. JMU (1/10/09) eld <b>G</b> oals
Season	1, five times, most recently
	at UNCW (1/7/09)
Career	1, five times, most recently
	at UNCW (1/7/09)
3-POINT F	ELD GOAL ATTEMPTS
Season	2, five times, most recently
	at Northeastern (1/3/09)
Career	2, five times, most recently at Northeastern (1/3/09)
	at Northeastern (1/3/09)
FREE THRO	ows
Season	4 at UNCW (1/7/09)
Career	4 at UNCW (1/7/09)
FREE THRO	OW ATTEMPTS
Season	4, three times, most recently
	at UNCW (1/7/09) 4, three, most recently
Career	4, three, most recently
	at UNCW (1/7/09)
REBOUNDS	-
Season	6, three times, most recently
Coroor	vs. JMU (1/10/09) 6, three times, most recently
Career	vs. JMU (1/10/09)
Assists	5 . N. (11/00/00)
Season	5 vs. Navy (11/22/08) 5 at Ohio (11/16/08)
Career	5 vs. Navy (11/22/08)
	5 vs. Navy (11/22/08) 5 at Ohio (11/16/08)
STEALS	
	2, three times, most recently
	vs. JMU (1/10/09)
Career	2, three times, most recently
	vs. JMU (1/10/09)
BLOCKED S	
Season	1, four times, most recently
Caroor	vs. Old Dominion (1/5/09)
Career	1, four times, most recently vs. Old Dominion (1/5/09)
	vs. old Dominion (1/5/09)
Season 3	0 vs. Norfolk State (11/19/08) 0 vs. Norfolk State (11/19/08)
Career 3	0 vs. NUTION State (11/19/08)

# FR. - G - 6-3 - 205 - Norfolk, N.C./Norview

# NOTES

Scored a career-high 10 points with six rebounds against James Madison ... Led the Tribe with two steals against the Dukes ... Turned in a solid all-around game at UNCW, finishing with seven points, including a perfect 4-of-4 from the free throw line, while also providing the College with a good defensive effort ... Drew the defensive assignment of All-Ivy League guard Jeremy Lin in W&M's win over Harvard and held him to just nine points on 3-of-12 from the floor and 1-of-4 from 3-point range after Lin entered the game averaging 18.6 points per game and shooting averages of 51.9 percent from the floor and 48.8 percent from 3-point range ... Missed the College's game against Haverford with illness ... Led W&M in rebounding with six all on the defensive glass at Loyola (Chicago) ... Dished out a team-high four assists compared to just one turnover to go along with five rebounds against South Carolina State ... Played 30 minutes and turned in an impressive all-around stat line against the Spartans with eight points, four rebounds, three assists and two steals ... Dished out a team-high five assists and two steals ... Dished out a team-high five assists and pulled down six rebound with his first collegiate blocked shot against Navy ... Limited NSU's leading scorer Corey Lyons to just seven points on 2-of-11 from the floor and 1-of-7 from 3-point range on the defensive end .... A key reserve coming off the bench in the first two games of the season, averaging 12.5 minutes per game .... Scored his first two collegiate points on a pull jumper in the second half against Penn State .... At Ohio, led W&M with five assists compared to zero turnovers in a career-high 18 minutes of action .... Added three rebounds and a steal against the Bobcats.

tlv					BR	OWN'S 20	08-09 GA	MF-BY-G	AMF STA	TISTICS								
tly 9)	Date	Орр	Min	FG-A	Pct	3FG-A	Pct	FT-A	Pct	O-D	Tot	PF	Α	то	в	S	Pts	
tly	N14	at Penn State	7	1-1	1.000	0-0	.000	0-0	.000	0-0	0	2	0	1	0	1	2	
9)	N16	at Ohio	18	0-2	.000	0-0	.000	0-1	.000	2-1	3	1	5	0	0	1	0	
		Norfolk State	30	3-5	.600	1-2	.500	1-4	.250	0-4	4	1	3	3	0	2	8	
~		Navy	29	0-0	.000	0-0	.000	1-2	.500	2-4	6	4	5	5	1	0	1	
8)		Radford	24	1-4	.250	0-1	.000	0-0	.000	0-4	4	1	1	0 1	1	1	2 3	
8)		vs. S. Carolina St.	25 23	1-5 0-3	.200 .000	1-2 0-2	.500 .000	0-0 1-2	.000 .500	2-3 0-4	5 4	2 3	4 1	3	0 0	0 1	3 1	
8)		at Liberty at Loyola (Chicago)		0-3 3-6	.000	1-2	.000	0-0	.500	0-4 0-6	4	3	1	0	0	0	7	
8)	• D2	VCU	23	1-5	.200	0-0	.000	0-0	.000	2-1	3	4	2	3	ő	2	2	
	D20	Haverford	20	1-5	.200	0-0	.000	DNP	.000	2-1	0	-	2	0	0	2	2	
41.7		Harvard	21	0-3	.000	0-0	.000	3-4	.750	2-3	5	0	2	2	1	0	3	
tly 9)	J3	at Northeastern	7	1-2	.500	1-2	.500	0-0	.000	0-0	ō	1	0	1	Ó	Ō	3	
tly	J5	Old Dominion	7	0-1	.000	0-0	.000	0-0	.000	1-1	2	1	0	0	1	1	0	
9)	J7	at UNCW	19	1-1	1.000	1-1	1.000	4-4	1.000	0-1	1	1	1	1	0	0	7	
<i>S</i> )	J10	James Madison	22	4-7	.571	0-1	.000	2-2	1.000	3-3	6	2	0	1	0	2	10	
	J14	George Mason																
tly	J17	at Delaware																
9)	J21	at Hofstra																
tly	J24 J28	at Drexel Towson																
9)	J20 J31	Georgia State																
3)	F4	Northeastern																
	F7	at VCU																
8)	F11	UNCW																
8)	F14	at James Madison																
~/	F18	at Towson																
	F21	ESPN BracketBuste	ers															
	F25	at Old Dominion																
	F28	Drexel																
сті	CS																	
STI			_	_														
	FG-A	Pct 3FG-A	Pct	F F	T-A	Pct (	OR-DR	Reb-A	va	PF-FO	Α	то	Blk	St		Pts-Av	a	

Season	G-GS	Min-Avg	FG-A	Pct	3FG-A	Pct	FT-A	Pct	OR-DR	Reb-Avg	PF-FO	Α	то	Blk	St	Pts-Avg
2008-09	14-8	274-19.6	16-45	.356	5-13	.385	12-19	.633	14-35	49-3.5	25-0	25	21	4	11	49-3.5
Career	14-8	274-19.6	16-45	.356	5-13	.385	12-19	.633	14-35	49-3.5	25-0	25	21	4	11	49-3.5
BROWN	I'S CAA	STATISTIC	S													
BROWN Season	I'S CAA : G-GS	STATISTIC: Min-Avg	S FG-A	Pct	3FG-A	Pct	FT-A	Pct	OR-DR	Reb-Avg	PF-FO	А	то	Bik	St	Pts-Avg
			-	<b>Pct</b> .438	<b>3FG-A</b> 2-4	Pct .500	<b>FT-A</b> 6-6	<b>Pct</b> 1.000	<b>OR-DR</b> 6-6	<b>Reb-Avg</b> 12-2.4	<b>PF-FO</b> 9-0	<b>A</b> 3	<b>TO</b> 6	Blk 1	St 5	<b>Pts-Avg</b> 22-4.4

**BROWN'S CAREER STATIS** 

**PLAYER PROFILES: DAVID SCHNEIDER** 

DAVIDSCHNEIDER





# SINGLE-GAME HIGHS

)		
_	POINTS	
	Season	31 vs. Navy (11/22/08)
	Career	31 vs. Navy (11/22/08)
Leads	FIELD GO	
er game	Season	9 vs. Navy (11/22/08)
Led the	Career	9 vs. Navy (11/22/08)
ions this		_
ent team		
en team es Set	Season	23 at Liberty (11/29/08)
		23 vs. Navy (11/22/08)
Tied a	Career	23 at Liberty (11/29/08)
ounds at		23 vs. Navy (11/22/08)
including	0 D	<b>0</b>
ee throw		ELD GOALS
eer-best	Season	7 at Liberty (11/29/08)
minutes	Caraar	7 vs. Navy (11/22/08)
game at	Career	7 at Liberty (11/29/08)
		7 vs. Navy (11/22/08)
nistory at	2 Down	ILL COM ATTENDED
y in both		TIELD GOAL ATTEMPTS
rcentage	Season Career	23 at Liberty (11/29/08)
ssist per	Career	23 at Liberty (11/29/08)
.35) and	FREE THR	OWE
(.807)	Season	8 vs. Radford (11/25/08)
cademic	Career	10 at Old Dominion (1/5/08)
caucinic	Caleel	To at Old Dominion (175/08)
	FREE THR	OW ATTEMPTS
	Season	8 vs. Radford (11/25/08)
	ocuson	8 vs. Norfolk State (11/19/08)
Pts	Career	12 at Old Dominion (1/5/08)
9	ourcer	
5	REBOUNDS	3
20	Season	5, three times, most recently
31		vs. Harvard (12/31/08)
16 22	Career	9 at Kansas State (11/11/06)
22		
2	Assists	
10	Season	7 at Liberty (11/29/08)
11	Career	7, four times, most recently
16		at Liberty (11/29/08)
2 17		
17	STEALS	
11	Season	4 vs. Radford (11/25/08)
	Career	6 vs. Drexel (2/20/08)
	BLOCKED	SHOTS
	Season	1 vs. JMU (1/10/09)
		1 vs. Norfolk State (11/19/08)
	Career	1, three times, most recently
		vs. JMU (1/10/09)
		. ,
	MINUTES	
	Season	48 vs. Navy (11/22/08)
		48 vs. Navy (11/22/08) 48 vs. Navy (11/22/08)

# NOTES

Started every game for the Tribe in the backcourt ... Ranks in the top 12 in the CAA at 14.1 points per game . the CAA in free throw percentage and assist-to-turnover ratio, while ranking second in 3-pointers made pe ... Ranks 22nd nationally in free throw percentage and 49th in assist-to-turnover ratio (as of Jan. 12) ... Tribe in scoring with 17 points against both ODU and UNCW ... Knocked down five 3-pointers on four occasi year, including the most recent contest against ODU ... Earned Liberty Thanksgiving Classic All-Tourname honors, averaging 22.5 points per game at the event, while connecting on 12 3-pointers over the two games a W&M record with 23 3-pointers attempted against Liberty and knocked down a career-high tying seven ... career-high with seven assists vs. Liberty ... Required stitches on two cuts and lost a tooth, diving out of bo the end of the first half to save the ball for W&M vs. Liberty, but returned to score a game-high 23 points, in the game-tying 3-pointer with 22.4 seconds remaining in regulation ... Hit on a career-best 8-of-8 from the fre line against Radford ... Registered a season-high four steals against the Highlanders ... Erupted for a care 31 points on 7-of-15 from 3-point range to go along with four assists compared to zero turnovers in 48 against Navy ... His 15 3-pointers attempted were a Kaplan Arena record ... Fouled out of his first career Ohio and had a team-best three steals ... Currently has the second-best assists-to-turnover ratio in W&M h 1.93 (239/124) and the fourth-most minutes per game (32.9) in W&M history ... Ranks fifth in W&M history career 3-pointers made (148) and career 3-pointers attempted (454) as well as 12th in career 3-point per (32.2 percent) ... Ranks third in career 3-pointers made per game (2.00) ... Holds the fourth-best career as game total (3.23) and is 16th in total career assists with 239 ... Holds the 10th-best steals per game mark (1. the 16th highest steals total (100) in school history ... Ranks sixth in W&M career free throw percentage (. Named CAA Men's Basketball Scholar Athlete of the Year as a sophomore in 2008 and garnered CAA All-Ad First-Team honors and CAA All-Championship accolades as well.

																ocuson	0 13. 1441014 (11/20/0
			SCH	NEIDER'S 2	008-09	GAME-BY	-GAME ST	TATISTICS									8 vs. Norfolk State (11/19/0
Date Opp	Min	FG-A	Pct	3FG-A	Pct	FT-A	Pct	O-D	Tot	PF	Α	то	в	S	Pts	Career	12 at Old Dominion (1/5/0
N14 at Penn State	31	3-12	.250	2-10	.200	1-2	.500	0-0	0	2	1	1	0	0	9		
<ul> <li>N16 at Ohio</li> </ul>	18	1-4	.250	1-2	.500	2-2	1.000	1-1	2	5	0	2 3	0	3	5	REBOUNDS	1
<ul> <li>N19 Norfolk State</li> </ul>	34	5-12	.417	3-7	.429	7-8	.875	0-1	1	4	6		1	2	20	Season	5, three times, most recent
<ul> <li>N22 Navy</li> </ul>	48	9-23	.391	7-15	.467	6-6	1.000	0-3	3	4	4	0	0	3	31	ocuson	vs. Harvard (12/31/0
<ul> <li>N25 Radford</li> </ul>	38	3-12	.250	2-8	.250	8-8	1.000	0-0	0	0	6	0	0	4	16	0	
<ul> <li>N28 vs. S. Carolina St</li> </ul>		6-11	.545	5-8	.625	5-7	.714	0-5	5	3	4	1	0	1	22	Career	9 at Kansas State (11/11/0
<ul> <li>N29 at Liberty</li> </ul>	45	7-23	.304	7-23	.304	2-2	1.000	1-4	5	4	7	1	0	0	23		
<ul> <li>D2 at Loyola (Chicag</li> </ul>		0-7	.000	0-6	.000	2-2	1.000	0-0	0	4	2	3	0	1	2	Assists	
• D6 VCU	34	4-14	.286	2-8	.250	0-0	.000	2-2	4	0	4	2	0	0	10	Season	7 at Liberty (11/29/0
D20 Haverford	29	4-11	.364	3-9	.333	0-0	.000	0-4	4	0	5	1	0	2	11	Career	7, four times, most recent
D31 Harvard	39	6-13	.462	2-5	.400	2-2	1.000	1-4	5	2	3	1	0	0	16		at Liberty (11/29/0
J3 at Northeastern	29	1-8	.125	0-3	.000	0-0	.000	1-1	2	2	2	2 2	0	2	2		at Liberty (11/20/0
J5 Old Dominion	32	5-11	.455	5-9	.556	2-3	.667	0-3	3	2	0	2	0 0	0	17 17	8	
<ul> <li>J7 at UNCW</li> <li>J10 James Madison</li> </ul>	29 35	5-10 3-16	.500 .188	2-4 1-12	.500 .083	5-5 4-5	1.000 .800	0-4 2-1	4 3	3 3	2	0	1	0 2	11	STEALS	
J14 George Mason	35	3-10	.100	1-12	.005	4-5	.000	2-1	3	3	2	0		2	11	Season	4 vs. Radford (11/25/0
J17 at Delaware																Career	6 vs. Drexel (2/20/0
J21 at Hofstra																	
J24 at Drexel																BLOCKED	Shots
J28 Towson																Season	1 vs. JMU (1/10/0
J31 Georgia State																Coucon	1 vs. Norfolk State (11/19/0
F4 Northeastern																Coroor	•
F7 at VCU																Career	1, three times, most recent
F11 UNCW																	vs. JMU (1/10/0
F14 at James Madiso	n																
F18 at Towson																MINUTES	
F21 ESPN BracketBu	sters															Season	48 vs. Navy (11/22/0
F25 at Old Dominion																Career	48 vs. Navy (11/22/0
F28 Drexel																	is is havy (in 22)

# SCHNEIDER'S CAREER STATISTICS

Season	G-GS	Min-Avg	FG-A	Pct	3FG-A	Pct	FT-A	Pct	OR-DR	Reb-Avg	PF-FO	Α	то	Blk	St	Pts-Avg
2006-07	26-24	786-30.2	60-186	.323	42-141	.298	49-73	.671	22-69	91-3.5	64-0	69	48	0	24	211-8.1
2007-08	33-32	1140-34.5	95-280	.339	64-184	.348	106-124	.855	37-111	148-4.5	77-0	124	56	1	56	360-10.9
2008-09	15-15	503-33.5	62-187	.332	42-129	.326	46-52	.885	8-33	41-2.7	38-1	46	20	2	20	212-14.1
Career	74-71	2438-32.9	217-653	.332	148-459	.322	201-249	.807	67-213	280-3.8	179-1	239	124	3	100	783-10.6
						-								-		

# SCHNEIDER'S CAA STATISTICS

0011112																
Season	G-GS	Min-Avg	FG-A	Pct	3FG-A	Pct	FT-A	Pct	OR-DR	Reb-Avg	PF-FO	Α	то	Blk	St	Pts-Avg
2006-07	17-15	521-30.6	41-126	.325	27-96	.281	30-45	.667	17-46	63-3.7	41-0	42	27	0	12	139-8.2
2007-08	18-18	627-34.8	51-143	.357	30-94	.319	57-68	.838	18-63	81-4.5	42-0	60	26	0	34	189-10.5
2008-09	5-5	159-31.8	18-59	.305	10-36	.278	11-13	.846	5-11	16-3.2	10-0	8	7	1	4	57-11.4
Career	40-38	1307-32.7	110-328	.335	67-226	.296	98-126	.778	40-120	160-4.0	93-0	110	60	1	50	385-9.6

# '08-09 TRIBE BASKETBALL



# SINGLE-GAME HIGHS

SHIGEL GAME HIGHS	
POINTS           Season         14 vs. Radford (11/25/08)           Career         16 vs. Montreat (12/22/07)	
FIELD GOALSSeason5 vs. Harvard (12/31/08)Career7 vs. Montreat (12/22/07)	
FIELD GOAL ATTEMPTS           Season         7 vs. Harvard (12/31/08)           7 at Penn State (11/14/08)           Career         11 vs. Montreat (12/22/07)           11 at Wagner (11/20/07)	
3-POINT FIELD GOALS Season 2, three times, most recently at Liberty (11/29/08) Career 2, five times, most recently at Liberty (11/29/08)	
3-POINT FIELD GOAL ATTEMPTS           Season         6 at Penn State (11/14/08)           Career         6 at Penn State (11/14/08)	
FREE THROWSSeason8 vs. Radford (11/25/08)Career8 vs. Radford (11/25/08)	
FREE THROW ATTEMPTSSeason9 vs. Radford (11/25/08)Career9 vs. Radford (11/25/08)	
REBOUNDS         Season       7, four times, most recently vs. Harvard (12/31/08)         Career       9 at Hampton (12/29/07)         9 vs. Houston Baptist (11/25/07)	
Assists Season 6 vs. Norfolk State (11/19/08) Career 6 vs. Norfolk State (11/19/08)	
STEALS           Season         1, four times, most recently vs. Haverford (12/20/08)           Career         2 vs. VMI (12/20/07)	
BLOCKED SHOTS Season 2 at Ohio (11/16/08) Career 2, five times, most recently at Ohio (11/16/08)	
Minutes	

# **CHRISDARNELL** Sr. - F - 6-9 - 230 - Stafford, VA./North Stafford



#### NOTES

Started 11 of his 12 games played this season, averaging 5.3 points and a team-best 4.9 rebounds ... Missed the Tribe's games against Old Dominion, UNCW and James Madison due to injury ... Made each of his last nine free throws attempted ... A force on the boards recently, leading the Tribe in rebounding in three straight games against Radford, South Carolina State and Liberty with seven rebounds in each contest ... Has pulled down five or more rebounds in eight games this season, including a season-best seven boards on four occasions ... Was 5-of-7 from the floor, including a pair of dunks in finishing with 11 points and seven rebounds against Harvard ... Turned in a nice all-around game with eight points and five rebounds against VCU ... Knocked down two 3-pointers for the second time in three games against Liberty and finished with eight points and four assists before fouling out ... Turned in his best game of the season in the win over Radford, finishing with 14 points and a game-high seven rebounds ... Was 2-of-3 from 3-point range, tying a career-best for treys made in a game, while establishing career marks connecting on 8-of-9 from the charity stripe ... Totaled five rebounds and knocked down his first two free throws of the season against Navy ... Led W&M in assists (6) and rebounds (6) in the season-opening win over Norfolk State ... His assist total was a career-high compared to just two turnovers ... Equaled his career high with two 3-point field goals against Penn State ... Finished with three assists and a steal against the Nittany Lions as well ... Finished with four points, all in the second half, at Ohio ... Tied a career-high with two blocked shots vs. the Bobcats ... Had an impressive follow-up dunk over a pair of Ohio defenders off a missed jumper in the second half.

3 vs. Raulolu (11/25/00)																	-
9 vs. Radford (11/25/08)				DAI	RNELL'S 20	08-09 G	AMF-BY-C	GAME STA	TISTICS								
	Date Opp	Min	FG-A	Pct	3FG-A	Pct	FT-A	Pct	O-D	Tot	PF	Α	то	в	s	Pts	
	N14 at Penn State	29	2-7	.222	2-6	.333	0-0	.000	1-1	2	3	3	1	0	1	6	
four times, most recently	<ul> <li>N16 at Ohio</li> </ul>	20	2-3	.667	0-1	.000	0-0	.000	2-1	3	0	0	4	2	0	4	
vs. Harvard (12/31/08)	<ul> <li>N19 Norfolk State</li> </ul>	31	1-3	.333	0-2	.000	0-0	.000	1-5	6 5	3	6	2	0	0	2	
9 at Hampton (12/29/07)	<ul> <li>N22 Navy</li> </ul>	39	1-3	.333	0-1	.000	2-2	1.000	2-3	5	3	1	3	0	0	4	
ouston Baptist (11/25/07)	<ul> <li>N25 Radford</li> </ul>	31	2-5	.400	2-3	.667	8-9	.889	3-4	7	3	3	1	0	1	14	
	<ul> <li>N28 vs. S. Carolina St.</li> </ul>	24	1-4	.250	1-4	.250	0-0	.000	3-4	7	1	2 4	1	0	0	3	
	N29 at Liberty	37	2-4	.500	2-4	.500	2-2	1.000	3-4	7	5	4	0	1	1	8	
	D2 at Loyola (Chicago)	13	0-2	.000	0-2	.000	0-0	.000	1-1	2	1	0	0	0	0	0	
Norfolk State (11/19/08)	D6 VCU	24	3-4	.750	0-1	.000	2-2	1.000	1-4	5 5	1	2 4	0	0	0	8	
Norfolk State (11/19/08)	D20 Haverford	21	2-5	.400	0-2	.000	0-0	.000	1-4	5	3	4	3	1	1	4	
. ,	D31 Harvard	24	5-7	.714	0-0	.000	1-1	1.000	2-5	7 3	2	2 0	3	0	0	11	
	J3 at Northeastern     J5 Old Dominion	23	0-3	.000	0-1	.000	0-0 DNP	.000	1-2	3	3	0	1	0	0	0	
four times, most recently	J5 Old Dominion J7 at UNCW						DNP										
· · · · · ·	J10 James Madison						DNP										
vs. Haverford (12/20/08)	J14 George Mason						DINF										
2 vs. VMI (12/20/07)	J17 at Delaware																
	J21 at Hofstra																
3	J24 at Drexel																
2 at Ohio (11/16/08)	J28 Towson																
five times, most recently	J31 Georgia State																
at Ohio (11/16/08)	F4 Northeastern																
	F7 at VCU																
	F11 UNCW																
	F14 at James Madison																
39 vs. Navy (11/22/08)	F18 at Towson																
39 vs. Navy (11/22/08)	F21 ESPN BracketBuster	rs															
	F25 at Old Dominion																
	F28 Drexel																
L'S CAREER STATIS	TICS																
0.00	FO 4		. <b>Г</b> Т				D 1 4							-			

Season	G-GS	Min-Ava	FG-A	Pct	3FG-A	Pct	FT-A	Pct	OR-DR	Reb-Avg	PF-FO	Α	то	Blk	St	Pts-Avg
2005-06	21-1	237-11.3	23-60	.383	4-18	.222	5-8	.625	14-32	46-2.2	5-0	13	13	3	3	55-2.6
2006-07	28-2	292-10.4	20-52	.385	4-14	.286	8-18	.444	12-37	49-1.8	31-0	18	20	5	4	52-1.9
2007-08	33-13	742-22.5	55-138	.399	10-45	.222	25-34	.735	36-86	122-3.7	55-1	45	50	12	9	145-4.4
2008-09	12-11	316-26.3	21-50	.420	7-27	.259	15-16	.938	21-38	59-4.9	28-1	27	19	4	4	64-5.3
Career	94-27	1587-16.9	119-300	.397	25-104	.240	53-76	.697	83-193	276-2.9	119-2	103	103	24	19	316-3.4

# DARNELL'S CAA STATISTICS

DARNELL'S CAREER STATI

Season

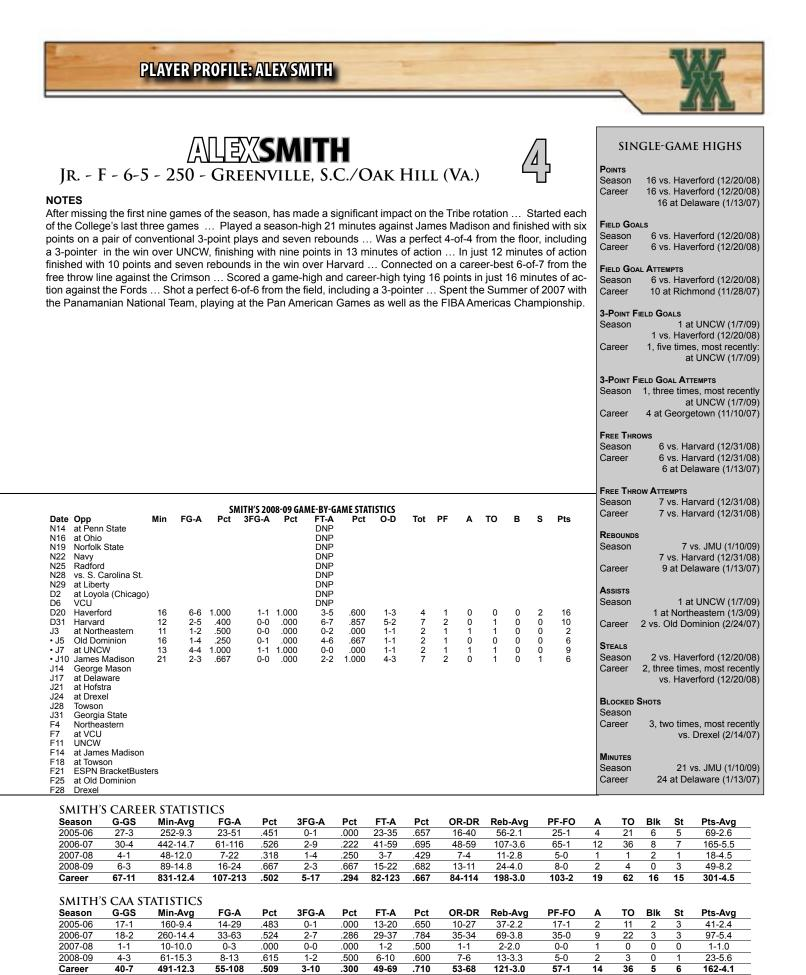
Career

Season	G-GS	Min-Avg	FG-A	Pct	3FG-A	Pct	FT-A	Pct	OR-DR	Reb-Avg	PF-FO	Α	то	Blk	St	Pts-Avg
2005-06	15-1	174-11.6	16-47	.340	2-13	.154	5-8	.625	12-23	35-2.3	3-0	9	10	3	3	39-2.6
2006-07	16-0	167-10.4	11-30	.367	2-10	.200	7-13	.538	7-21	28-1.8	19-0	8	6	2	2	31-1.9
2007-08	18-4	396-22.0	18-63	.286	4-24	.167	15-22	.682	13-46	59-3.3	32-0	24	30	5	6	55-3.1
2008-09	2-1	47-23.5	3-7	.429	0-2	.000	2-2	1.000	2-6	8-4.0	4-0	2	1	0	0	8-4.0
Career	51-6	784-15.4	48-147	.327	8-49	.163	29-45	.644	34-96	130-2.5	58-0	43	47	10	11	133-2.6

# vs. George Mason, 1/14/09

20

# '08-09 TRIBE BASKETBALL



# '08-09 TRIBE BASKETBALL

vs. George Mason, 1/14/09



#### SINGLE-GAME HIGHS POINTS Season 8 vs. Norfolk State (11/19/08) Career 8 vs. Norfolk State (11/19/08) FIELD GOALS Season 3, three times, most recently vs. Haverford (12/20/08) Career 3, three times, most recently vs. Haverford (12/20/08) FIELD GOAL ATTEMPTS 7 vs. Navy (11/22/08) Season 7 vs. Navy (11/22/08) Career 3-POINT FIELD GOALS Season 2 vs. Norfolk State (11/19/08) Career 2 vs. Norfolk State (11/19/08) 3-POINT FIELD GOAL ATTEMPTS 4 vs. Navy (11/22/08) 4 vs. Norfolk State (11/19/08) Season 4 vs. Navy (11/22/08) Career 4 vs. Norfolk State (11/19/08) FREE THROWS Season Career FREE THROW ATTEMPTS Season 1 at Ohio (11/16/08) Career 1 at Ohio (11/16/08) REBOUN Seasor Career Assists Seasor Career STEALS Seasor Career BLOCKE Seasor

# MAITIMCFADDEN SO. - G - 6-2 - 185 - MEDFORD, N.J./SHAWNEE



# NOTES

Returned to the Tribe after sitting out the last two seasons ... A key reserve for the College at the guard position ... Scored six or more points off the bench in four games this season, including back-to-back seven points efforts against Haverford and Harvard ... Led the Tribe in assists for the third time this season with three at UNCW ... Connected on 3-of-4 from the field, including a 3-pointer in wins over Harvard and Haverford ... Dished out a team-best four assists compared to one turnover in 21 minutes off the bench against South Carolina State ... Topped the Tribe with five assists against Navy ... Had an assist-to-turnover ratio of 5-to-1 in 33 minutes against the Midshipmen to go along with a steal and a blocked shot ... Two of his assists against the Midshipmen came on each of the College's last second game-tying 3-pointers at the end of regulation and in the second OT period ... One of three Tribe players with eight points against Norfolk State ... Drilled a pair of 3-pointers against the Spartans and added three rebounds and his first career blocked shot ... Was the first player off the W&M bench at Penn State and has averaged 13.5 minutes per game off the bench ... Scored six first-half points, including W&M's first four of the game to get the Green and Gold started against Ohio ... Tallied his first collegiate steals in W&M's game at Penn State.

Career	5-0	37-7.4	2-5	.400	0-1	.000	0-0	.000	1-2	3-06	0-0	4	3	0	2	4-0.8
2008-09	5-0	37-7.4	2-5	.400	0-1	.000	0-0	.000	1-2	3-0.6	0-0	4	3	0	2	4-0.8
Season	G-GS	Min-Avg	FG-A	Pct	3FG-A	Pct	FT-A	Pct	OR-DR	Reb-Avg	PF-FO	Α	то	Blk	St	Pts-Avg
MCFADI	den's c	AA STATIS	TICS													
Career	15-0	216-14.4	18-45	.400	5-20	.250	0-1	.000	4-14	18-1.2	8-0	18	22	2	7	42-2.8
2008-09	15-0	216-14.4	18-45	.400	5-20	.250	0-1	.000	4-14	18-1.2	8-0	18	22	2	7	42-2.8
Season	G-GS	Min-Avg	FG-A	Pct	3FG-A	Pct	FT-A	Pct	OR-DR	Reb-Avg	PF-FO	Α	то	Blk	St	Pts-Avg

Career

MINUTES Seasor Caree

11-

**PLAYER PROFILE: PETER STEIN** 

PETERSTEIN

SR. - F - 6-9 - 240 - HOUSTON TEXAS/WESTBURY CHRISTIAN

# NOTES

Date Opp • N14 at Penn State

N19 Norfolk State

N28 vs. S. Carolina St.

• D2 at Loyola (Chicago) • D6 VCU

• J3 at Northeastern • J5 Old Dominion

at UNCW

• J10 James Madison

at Delaware

Northeastern

at James Madison at Towson ESPN BracketBusters

at Old Dominion Drexel

at Hofstra

at Drexel

Towson Georgia State

at VCU UNCW

George Mason

N16 at Ohio

N25 Radford

N29 at Liberty

D20 Haverford

D31 Harvard

• J7

J14

J17

.121

J24

J28

.131 F4

F7 F11

F14

F18 F21 F25

F28

N22 Navv

Min

31 17

32 28 20

20 26

24

28 21

24

29

26

28

19

FG-A

3-9

0-3 .000

3-6

4-8

1-3

1-2

0-0

6-8 .750

3-7 5-7

2-2 1.000

2-4

1-6

2-5

3-5 600

Pct

.333

.500

.333

.500

.429

.500

.167

.400

Started every game this season at forward ... Leads W&M in charges taken at 16 ... Had an impressive defensi performance at UNCW, finishing with three charges taken and a pair of blocked shots ... Dished out a career-hig five assists to go along with eight rebounds, all defensive, against Harvard ... Tallied his third double-digit scori effort with 10 points on 5-of-7 shooting vs. Haverford ... Pulled down a career-high tying 11 rebounds vs. VCU a narrowly missed a double-double with nine points ... Scored a season-high 16 points on 6-of-8 shooting from the floor to go along with a perfect 4-of-4 effort from the free throw line at Loyola (Chicago) ... Added five rebound and three assists against the Ramblers ... Battled Radford's large front line and finished with eight points and three assists, while also turning in another solid defensive performance ... Was a career-best 6-of-6 from the free thro line against the Highlanders ... Battled foul trouble against Navy and finished with 11 points and four rebounds Played a season-high 32 minutes against Norfolk State ... Turned in a solid all-around game vs. NSU with eig points and six rebounds, while drawing two charges ... Hit his first 3-pointer of the season against the Spartans Held returning All-Big Ten player Jamelle Cornley to just 4-of-11 shooting from the floor at Penn State ... Finishe with eight points, five rebounds and three assists against the Nittany Lions.

STEIN'S 2008-09 GAME-BY-GAME STATISTICS

FT-A

2-2 2-2

1-2

2-4

6-6

0-0

0-0

4-4

3-8

0-0

0-0 2-2 0-1

0-0

0-0

Pct 1.000

1.000

.500

1.000

.000

.000

1.000

.375

.000

.000

.000

.000

000

1.000

O-D

1-4

0-3

2-4

2-4 0-4 1-1

0-3 3-1 3-2

6-5

0-2

0-8

1-3 1-3

1-1

2-2

Tot PF

5 3

11 2 8

4 4

2

Δ

3 3

2544322034335

то в s Pts

Δ

3 1 4 1

1

1

2 0 200 0

0 1 2 1

0

1 3

0 0

1 1

0

1

0 0

Ō

0

Ō

8 2

8

Pct .000

.000

.000

.000

3FG-A

0-2

0-1 .000

1-1 1.000

1-3 .333

0-1

0-1

0-0

0-0 .000

0-0 .000

0-1

0-0 .000

0-0 000

0-1 .000

0-0 .000

1-1 1.000 SINGLE-GAME HIGHS

	Роілтя	
	Season         16 at Loyola (III.) (12/2/08)           Career         23 vs. Delaware (1/2/08)	
ive igh ing	FIELD GOALSSeason6 at Loyola (III.) (12/2/08)Career8 vs. Delaware (1/2/08)	
ind the ids ree ow	FIELD GOAL ATTEMPTS Season 9 at Penn State (11/14/08) Career 10, three times, most recently vs. Towson (1/19/08)	
 ght	3-POINT FIELD GOALS Season 1, three times, most recently vs. JMU (1/10/09)	
ied	Career 2, four times, most recently at UNCW (2/13/08)	
	Season         3 vs. Navy (11/22/08)           Career         5 vs. Hofstra (2/6/08)	
	FREE THROWSSeason6 vs. Radford (11/25/08)Career 8 vs. James Madison (1/28/06)	
	FREE THROW ATTEMPTS           Season         6 vs. Radford (11/25/08)           Career         11 vs. James Madison (1/28/06)	
	Rевоимов           Season         11 vs. VCU (12/6/08)           Career         11 vs. VCU (12/6/08)           11 at Northeastern (2/9/08)	
	Assists Season 5 vs. Harvard (12/31/08) Career 5 vs. Harvard (12/31/08)	
	STEALS Season 3 vs. Haverford (12/20/08) Career 5 vs. UNC Wilmington (2/2/08)	
	BLOCKED SHOTS Season 2 at UNCW (1/7/09) Career 2, seven times, most recently at UNCW (1/7/09)	
	MINUTES Season 32 vs. Norfolk State (11/19/08) Career 36 at Drexel (1/23/08)	

STEIN'S	CAREEL	R STATISTI	CS													
Season	G-GS	Min-Avg	FG-A	Pct	3FG-A	Pct	FT-A	Pct	OR-DR	Reb-Avg	PF-FO	Α	то	Blk	St	Pts-Avg
2005-06	25-3	371-14.8	41-71	.577	0-6	.000	19-32	.594	19-30	49-2.0	44-1	18	33	4	9	101-4.0
2006-07	30-26	634-21.1	68-119	.571	9-26	.346	26-45	.578	29-68	97-3.2	83-2	35	49	15	11	171-5.7
2007-08	33-31	813-24.6	106-200	.530	11-32	.344	38-58	.655	63-94	157-4.8	113-7	50	69	12	23	261-7.9
2008-09	15-15	373-24.9	36-75	.480	3-12	.250	22-31	.710	21-46	67-4.5	46-2	26	34	6	10	97-6.5
Career	103-75	2191-21.3	249-461	.540	23-76	.303	105-166	.633	132-238	370-3.6	286-12	128	185	37	52	630-6.1

# STEIN'S CAA STATISTICS

Season	G-GS	Min-Avg	FG-A	Pct	3FG-A	Pct	FT-A	Pct	OR-DR	Reb-Avg	PF-FO	Α	то	Blk	St	Pts-Avg
2005-06	17-1	270-15.9	28-51	.549	0-5	.000	18-30	.600	16-19	35-2.1	31-1	13	24	4	6	74-4.4
2006-07	18-17	404-22.4	47-86	.547	8-21	.381	12-19	.632	14-42	56-3.1	53-2	23	27	10	8	114-6.3
2007-08	18-16	468-26.0	63-117	.538	8-24	.333	23-31	.742	29-57	86-4.8	66-3	30	48	8	15	157-8.7
2008-09	5-5	130-26.0	11-27	.407	1-2	.500	5-11	.455	11-14	25-5.0	17-1	7	12	3	2	28-5.6
Career	58-39	1272-21.9	149-281	.530	17-52	.327	58-91	.637	70-132	202-3.5	167-7	73	111	24	30	373-6.4

# '08-09 TRIBE BASKETBALL



SINGLE-GAME HIGHS

13 vs. Harvard (12/31/08)

13 vs. Harvard (12/31/08)

13 vs. Navy (11/22/08)

13 vs. Navy (11/22/08)

6 at UNCW (1/7/09)

6 at UNCW (1/7/09)

vs. JMU (1/10/09)

vs. JMU (1/10/09)

6 vs. Navy (11/22/08)

6 vs. Navy (11/22/08)

9, five times, most recently

9, five times, most recently

1, five times, most recently

1, five times, most recently

at Loyola (III.) (12/2/08)

at Loyola (III.) (12/2/08)

4 at Loyola (III.) (12/2/08)

4 vs. JMU (1/10/09) 4 at Loyola (III.) (12/2/08) 4 vs. JMU (1/10/09)

POINTS Season

Career

FIELD GOALS

FIELD GOAL ATTEMPTS

3-POINT FIELD GOALS

**3-POINT FIELD GOAL ATTEMPTS** 

10

10

3 vs

3 vs

Season

Career

Season

Career

Season

Career

Season

Career

Career

Assists Season Career

STEALS Season

Career

**BLOCKED SHOTS** Season Career MINUTES Season Career

FREE THROWS Season Career

FREE THROW ATT Season Career REBOUNDS Season

# QUINNMcDOWELL



# FR. - G/F - 6-5 - 195 - MASON, OHIO/ARCHBISHOP MOELLER

#### NOTES

Named CAA Rookie of the Week on Jan. 5 ... Led the Tribe bench in scoring and rebounding on nine occasions ... Tallied six double-digit scoring performances off the bench ... Over the last five games, averaging 10.2 points and a team-best 5.5 rebounds per game, while shooting 53.8 percent from the floor and 82.6 percent from the free throw line ... Poured in 12 points on 6-of-7 shooting from the floor at UNCW ... Tallied his first career double-double with 13 points and 10 rebounds, both career highs, in the College win over Harvard ... Became the first W&M freshman since Corey Cofield, who won CAA Rookie of the Year, in 2004 to register a double-double ... Led the Tribe with eight rebounds against Haverford to go along with a career-best three steals, while adding nine points, including a 5-of-7 effort from the free throw line ... Earned his first collegiate start vs. VCU ... Turned in a hard-nosed effort against Liberty with 11 points and a career-high seven rebounds to go along with four assists ... Pulled W&M even in the first OT period with a minute remainng on a 3-pointer from the right side vs. the Flames ... Connected on an important 3-pointer from the top of the key to snap a Radford run and start a 9-0 Tribe run that put the game out of reach in the second half against RU ... Scored 13 points on 6-of-9 shooting and added five rebounds in a career-best 30 minutes against Navy ... Knocked down a 3-pointer from the right side with 2.2 seconds remaining to send the Navy game to a third overtime ... Pulled down four rebounds as a reserve at Ohio to go along with his first career double-digit scoring performance of 11 points ... Canned his first career 3-pointer from the right wing to give W&M its first lead late in the first half against the Bobcats.

6 vs. JMU (1/10/09)					MaD	OWELL/C 3	000-00/	AME DV	CAMECT	TICTICC								
6 vs. JMU (1/10/09)	Data	Орр	Min	FG-A	Pct	0WELL'S 2 3FG-A	Pct	JAME-BY	Pct	O-D	Tot	PF	Α	то	в	s	Pts	
	N14	at Penn State	12	2-2	1.000	0-0	.000	1-1	1.000	1-1		0	1	0	0	0	5	
TEMPTS	N16	at Ohio	25	4-6	.667	1-2	.500	2-2	1.000	1-3	2 4	ŏ	ò	1	ŏ	1	11	
8 vs. JMU (1/10/09)	N19	Norfolk State	16	0-2	.000	0-2	.000	2-2	1.000	0-2		1	Õ	2	Õ	Ö	2	
8 vs. JMU (1/10/09)	N22	Navy	30	6-9	.667	1-2	.500	0-0	.000	1-4	2 5	3	1	1	Ō	Ō	13	
	N25	Radford	12	1-2	.500	1-1	1.000	0-0	.000	0-1	1	2	1	2	Ō	Ō	3	
	N28	vs. S. Carolina St.	23	4-6	.667	0-1	.000	1-1	1.000	1-2	3	2	0	1	0	1	9	
0 vs. Harvard (12/31/08)	N29	at Liberty	36	4-9	.444	1-3	.333	2-3	.667	5-2	7	1	4	0	0	0	11	
) vs. Harvard (12/31/08)	D2	at Loyola (Chicago)	28	3-9	.333	1-4	.250	0-0	.000	2-2	4	1	0	0	0	0	7	
	• D6	VCU	24	0-3	.000	0-1	.000	1-2	.500	1-2	3	0	2 2	0	0	1	1	
	D20	Haverford	20	2-4	.500	0-1	.000	5-7	.714	4-4	8	0	2	0	0	3	9	
4 at Liberty (11/29/08)	D31	Harvard	31	5-9	.556	0-2	.000	3-3	1.000	3-7	10	1	1	3	0	0	13	
4 at Liberty (11/29/08)	J3	at Northeastern	27	4-5	.800	0-0	.000	4-4	1.000	1-3	4	0	1	1	0	2	12	
	J5	Old Dominion	33	3-5	.600	0-0	.000	1-1	1.000	2-1	3	1	0	3 2	0	0	7	
	J7	at UNCW	32	6-7	.857	0-1	.000	0-0	.000	0-3	3 5	1	1	2	0	1	12	
(2, Ha)(arford (12/20/08))	J10 J14	James Madison	32	1-9	.111	0-4	.000	6-8	.750	3-2	5	3	1	1	0	1	8	
vs. Haverford (12/20/08)	J14 J17	George Mason at Delaware																
vs. Haverford (12/20/08)	J21	at Hofstra																
	J21	at Drexel																
	J24	Towson																
	J31	Georgia State																
	F4	Northeastern																
	 F7	at VCU																
	F11	UNCW																
36 at Liberty (11/29/08)	F14	at James Madison																
36 at Liberty (11/29/08)	F18	at Towson																
	F21	ESPN BracketBuste	ers															
	F25	at Old Dominion																
	F28	Drexel																

# MCDOWELL'S CAREER STATISTICS

Season	G-GS	Min-Avg	FG-A	Pct	3FG-A	Pct	FT-A	Pct	OR-DR	Reb-Avg	PF-FO	Α	то	Blk	St	Pts-Avg
2008-09	15-1	381-25.4	45-87	.517	5-24	.208	28-34	.824	25-39	64-4.3	16-0	16	17	0	10	123-8.2
Career	15-1	381-25.4	45-87	.517	5-24	.208	28-34	.824	25-39	64-4.3	16-0	16	17	0	10	123-8.2
McDOV	VELL'S C	CAA STATIS	TICS													
MCDOV Season	VELL'S C G-GS	CAA STATIS Min-Avg	TICS FG-A	Pct	3FG-A	Pct	FT-A	Pct	OR-DR	Reb-Avg	PF-FO	А	то	Blk	St	Pts-Avq
_				Pct .483	<b>3FG-A</b> 0-6	Pct .000	<b>FT-A</b> 12-15	Pct .800	<b>OR-DR</b> 7-11	<b>Reb-Avg</b> 18-3.6	<b>PF-FO</b> 5-0	<b>A</b> 5	<b>TO</b>	<b>Bik</b> 0	<b>St</b>	Pts-Avg 40-8.0

**PLAYER PROFILE: DANNY SUMNER** 





# SINGLE-GAME HIGHS

'/		
4	POINTS	
	Season	30 vs. Navy (11/22/08)
	Career	30 vs. Navy (11/22/08)
casions,	FIELD GO	M S
,	Season	11 vs. Navy (11/22/08)
ding the	Career	11 vs. Navy (11/22/08)
t games	Career	11 VS. Navy (11/22/00)
down a		AL ATTEMPTS
out three	Season	22 at Liberty (11/29/08)
-Tourna-	0003011	22 vs. Navy (11/22/08)
ebounds	Career	22 vs. Navy (11/22/00) 22 at Liberty (11/29/08)
Norfolk	Career	22 vs. Navy (11/22/08)
		22 V3. Navy (11/22/00)
ange	3-POINT F	IELD GOALS
can Jeff	Season	4 at Loyola (III.) (12/2/08)
Knocked	0603011	4 vs. Navy (11/22/08)
urned in	Career	4, three times, most recently
9-of-13	Career	at Loyola (III.) (12/2/08)
er as he		at Loyola (III.) (12/2/00)
ebounds	3-POINT F	IELD GOAL ATTEMPTS
	Season	12 at Liberty (11/29/08)
n 3-point	Career	12 at Liberty (11/29/08)
	Ourcer	
	FREE THR	ows
	Season	9 at Northeastern (1/3/09)
	Career	
	Curcor	
	FREE THR	OW ATTEMPTS
	Season	11 at Northeastern (1/3/09)
	Career	12 vs. Georgia State (3/7/08)
Pts		<b>3</b> ( )
15	REBOUNDS	3
12	Season	11 vs. Navy (11/22/08)
24 30	Career	11 vs. Navy (11/22/08)
21		, , , , , , , , , , , , , , , , , , ,
20	Assists	
23	Season	3 at Loyola (III.) (12/2/08)
18		3 at Liberty (11/29/08)
18	Career	3, five times, most recently
14 3		at Loyola (III.) (12/2/08)
14		, , , , , ,
3 7	STEALS	
	Season	2 vs. Navy (11/22/08)
16	Career	2, five time, most recently
		vs. Navy (11/22/08)
	BLOCKED	SHOTS
	Season	1, six times, most recently
		vs. JMU (1/10/09)
	Career	2 vs. Drexel (2/20/08)
	MINUTES	
	Season	52 vs. Navy (11/22/08)
	Career	52 vs. Navy (11/22/08)

# NOTES

Date Opp

N22 Navv

N25 Radford

D6 VCU
 D20 Haverford

D31 Harvard

• J7

J14 J17

J21

J24

J28

.131 F4 F7

F11

F14 F18

F21 F25

F28

N14 at Penn State
 N16 at Ohio

N19 Norfolk State

N28 vs. S. Carolina St.

N29 at LibertyD2 at Loyola (Chicago)

J3 at NortheasternJ5 Old Dominion

at UNCW

J10 James Madison

at Hofstra

at Drexel

Towson Georgia State Northeastern

at VCU UNCW

at Towson ESPN BracketBusters

George Mason at Delaware

at James Madison

at Old Dominion Drexel

Leads the Tribe in scoring (15.9) ... Ranks fifth in the CAA in scoring ... Lead W&M in scoring on nine occ including 16 points against James Madison ... Tallied a career-best 9-of-11 from the free throw line in lead Tribe in scoring with 14 points and five rebounds at Northeastern ... Scored 20-plus points in five straight from Nov. 19-Nov. 29, becoming the first Tribe player in nearly 40 years to accomplish the feat ... Knocked career-high tying four 3-pointers, scoring 18 points, all in the second half, at Loyola (Chicago) ... Dished or assists against the Ramblers for the second straight game ... Named to the Liberty Thanksgiving Classic Allment team, averaging 21.5 points per game at the event ... Tallied a game-high 21 to go along with six re against Radford ... Named CAA Player of the Week after averaging 27 points and eight rebounds against State and Navy ... Was outstanding vs. Navy with 30 points on 11-of-22 shooting and 4-of-9 from 3-point ra Became the first Tribe player with 30 or more points and 10 or more rebounds in a game since All-Americ Cohen in 1961 ... Tallied W&M's first double-double in three seasons adding 11 rebounds against Navy ... K down the game-tying 3-pointer to send the game to OT from the left side with 5.9 seconds remaining ... Tu an sensational performance in the season-opening win against Norfolk State with a career-high 24 points on shooting from the floor and 3-of-5 from 3-point range ... Marked the first 20-point game of his Tribe caree also pulled down five rebounds for the third straight game ... Topped the College with 12 points and five re at Ohio ... Scored a W&M best 15 points on 6-of-13 shooting at Penn State ... Knocked down 3-of-6 from range against the Nittany Lions.

SUMNER'S 2008-09 GAME-BY-GAME STATISTICS

FT-A

0-0 1-2

3-4

4-6 5-7

1-5

0-0 2-7

4-6

1-4

0-2

9-11 0-0

0-0

1-2

O-D

2-3 1-4

1-4

1-5

1-4

1-5

2-2

0-1 2-1 1-2

0-5

0-1

0-3

2-6

1-10

Tot PF

5 5

5

1

3 02

8

11

2 ŏ

0 3

1

4

то в s

1

3 Õ

3 1 0

0

0

0 0 2

0 1

1 1

0

0 0

Ó

0

0

0

0

3 3

0

Pct

.000

.750

.667 .714

.200

.000

.286

.667 .250

.000

.818

.000

500

Pct

.444 .400

.429

.250

.571

.222 .250 .333

.200 .250

.250

SUMNER'S CAREE	R STATISTICS

Season	G-GS	Min-Avg	FG-A	Pct	3FG-A	Pct	FT-A	Pct	OR-DR	Reb-Avg	PF-FO	Α	то	Blk	St	Pts-Avg
2006-07	21-1	154-7.3	20-54	.370	3-17	.176	4-17	.235	12-7	19-0.9	4-0	6	14	3	6	47-2.2
2007-08	33-22	832-25.2	132-262	.504	30-78	.385	54-85	.635	47-74	121-3.7	46-0	28	53	15	21	348-10.5
2008-09	15-15	518-34.5	87-207	.420	33-93	.355	31-56	.554	15-56	71-4.7	28-0	17	29	6	11	238-15.9
Career	69-38	1504-21.8	239-510	.469	66-190	.347	89-158	.563	74-137	211-3.1	78-0	51	96	24	38	633-9.2
SUMNE	R'S CAA	STATISTIC	<b>`</b> \$													
		STATISTIC		5.4		<b>D</b> .1					<b>DE E0</b>				<b>.</b> .	
Season	G-GS	Min-Avg	FG-A	Pct	3FG-A	Pct	<b>FT-A</b>	Pct	OR-DR	Reb-Avg	PF-FO	A	то	Bik	St	Pts-Avg
Season				<b>Pct</b> .474	<b>3FG-A</b> 1-5	Pct .200	<b>FT-A</b> 4-10	<b>Pct</b> .400	<b>OR-DR</b> 4-5	<b>Reb-Avg</b> 9-0.8	<b>PF-FO</b> 3-0	<b>A</b> 4	<b>TO</b> 9	<b>Bik</b>	<b>St</b> 3	<b>Pts-Avg</b> 23-1.9
<b>Season</b> 2006-07	G-GS	Min-Avg	FG-A						-		-			<b>Bik</b> 1 10	<b>St</b> 3 12	
	<b>G-GS</b> 12-0	Min-Avg 67-5.6	<b>FG-A</b> 9-19	.474	1-5	.200	4-10	.400	4-5	9-0.8	3-0	4	9	1	3	23-1.9

FG-A

6-13 5-13

9-13

11-22 7-14

8-15

6-15

6-18

6-10

1-8

2-8 1-9

3-10

6-17

10-22

Min

34 36

33

52 37

33 44

36

33 30

25

35 31

28

31

Pct

.462

.385

.692

.500 .500

.533 .455

.400

.333 .600 .125

.250

.300

353

3FG-A

3-6 1-5 .500 .200

3-5 .600

4-9

2-5 3-7

3-12

4-7 2-9 1-4 1-3 1-5 1-4 1-4

3-8 .375



# SINGLE-GAME HIGHS

#### POINTS

Season 13 vs. Old Dominion (1/5/09) Career 13 vs. Old Dominion (1/5/09) FIELD GOALS Season 5 vs. Old Dominion (1/5/09) Career 5 vs. Old Dominion (1/5/09) FIELD GOAL ATTEMPTS

Season 7 vs. Old Dominion (1/5/09) Career 8 vs. Texas-Pan Am. (12/30/05) 3-POINT FIELD GOALS Season 1, four times, most recently vs. Old Dominion (1/5/09) Career 2, four times, most recent

# at Mississippi St. (2/14/07) **3-POINT FIELD GOAL ATTEMPTS** Season 3 vs. Haverford (12/20/08) Career 4 at Mississippi St. (2/14/07)

4 vs. Western Illinois (1/1/06) FREE THROWS Season 5 at UNCW (1/7/09) Career 5 at UNCW (1/7/09)

#### FREE THROW ATTEMPTS

Season

Career

 Season
 7 at UNCW (1/7/09)

 Career
 7 at UNCW (1/7/09)

REBOUNDS Season Career	6 at Penn State (11/14/08) 6 at Penn State (11/14/08)
Assists Season Career	8 vs. Haverford (12/20/08) 8 vs. Haverford (12/20/08)
<b>S</b> teals Season Career	3 vs. Haverford (12/20/08) 3, three times, most recently vs. Haverford (12/20/08)
<b>В</b> ьоскер <b>S</b> н Season Career	нотs 1 at Florida (1/9/07)
MINUTES	

32 at Penn Sta 32 at Penn Sta

# JR. - G - 6-1 - 184 - JERSEY CITY, N.J./ST. ANTHONY



#### NOTES

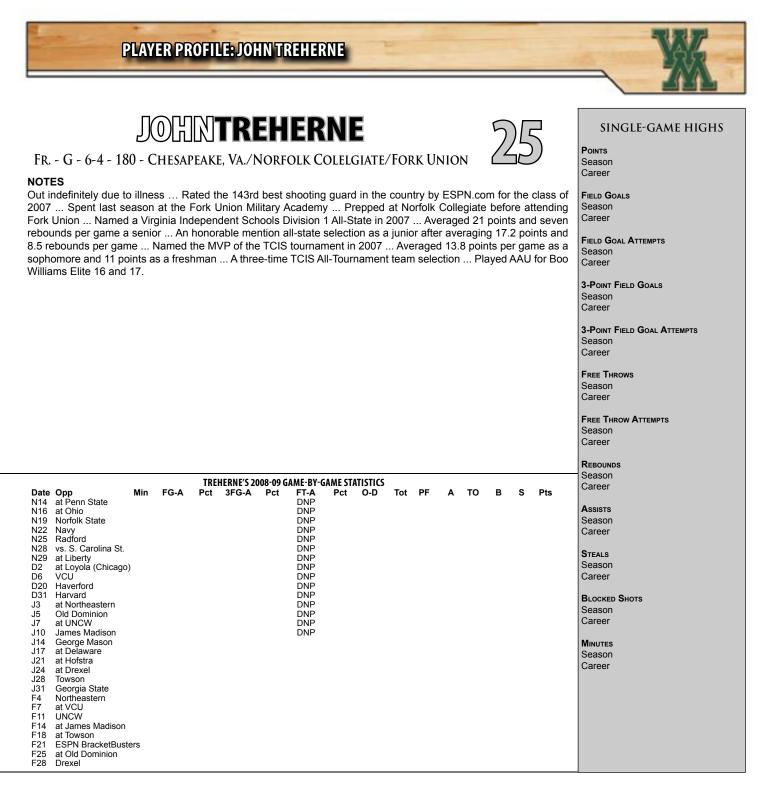
Missed six games, but returned to the starting lineup at Northeastern... Averaging 7.4 points, 2.7 rebounds and 4.3 assists per game as a starter this season ... Led the Tribe in assists in seven of his nine games played this season, including three games of five or more assists ... Had a career scoring night against Old Dominion, finishing with 13 points on 5-of-7 shooting from the floor, including a 3-pointer ... Led W&M in assists (4), rebounds (4), and steals (2) against ODU ... Turned in an excellent floor game in the win over Haverford with a career-high tying 10 points to go along with eight assists and three steals (also both career-highs) ... Played 23 minutes in a reserve role at Loyola and finished with three points, three rebounds, three assists and two steals ... Suffered an injury prior to the Tribe's game against Norfolk State and missed five games ... Equaled his career-high with 10 points on 4-of-6 shooting from the floor at Ohio ... Added a pair of driving 3-point plays in the first half against the Bobcats ... In the season-opener at Penn State, led W&M in assists (7) and rebounds (6) ... Both totals against the Nittany Lions were career highs ... Sat out the season due to NCAA transfer rules and will have two years of eligibility remaining ... Played first two years at Arkansas, helping the Razorbacks to the NCAA Tournament in both seasons as well as 20-win campaigns.

Let a let																	
toto (11/11/00)				Mc	URDY'S 2	008-09 G		GAME STA	TISTICS								
tate (11/14/08) tate (11/14/08)	Date Opp	Min	FG-A	Pct	3FG-A	Pct	FT-A	Pct	O-D	Tot	PF	Ą	то	<b>B</b> 0	<b>S</b> 0	Pts	
	N14 at Penn State     N16 at Ohio	32 28	1-4 4-6	.250 .667	0-1 0-1	.000. 000.	0-0 2-3	.000 .667	1-5 0-2	6 2	1 3	7 1	5 5	0	1	2 10	
	N19 Norfolk State	20	4-0	.007	0-1	.000	DNP	.007	0-2	2	5	'	5	0	'	10	
ord (12/20/08)	N22 Navy						DNP										
ford (12/20/08)	N25 Radford						DNP										
0.0 (12/20/00)	N28 vs. S. Carolina St.						DNP										
	N29 at Liberty			=		4 0 0 0	DNP					•		•	~	•	
ord (12/20/08)	D2 at Loyola (Chicago) D6 VCU		1-2 0-2	.500 .000	1-1	1.000	0-0	.000	1-2 0-2	3 2 3	4 2 1	3 1 8	1	0 0 0	2 1 3	3 0 10	
s, most recently	Do VCO     D20 Haverford	17 30	0-2 4-6	.000	0-0 1-3	.000 .333	0-0 1-1	.000 1.000	0-2 2-1	23	2	1 8	2 3	0	ן א	10	
ford (12/20/08)	D31 Harvard	50	4-0	.007	1-0	.000	DNP	1.000	2-1	0		0	0	0	0	10	
0.0 (12/20/00)	J3 at Northeastern	30	2-6	.333	1-2	.500	0-0	.000	0-1	1	4	2	4	0	0	5	
	J5 Old Dominion	29	5-7	.714	1-2	.500	2-2	1.000	0-4	4 3	1	4	4	0	0 2 1	13	
	J7 at UNCW	28	2-6	.333	0-1	.000	5-7	.714	1-2	3	1	2 4 3 5	1	0 0 0	1	9 3	
lorida (1/9/07)	J10 James Madison	23	0-2	.000	0-1	.000	3-4	.750	0-0	0	5	5	4	0	2	3	
	J14 George Mason J17 at Delaware																
	J21 at Hofstra																
tate (11/14/08)	J24 at Drexel																
tate (11/14/08)	J28 Towson																
	J31 Georgia State																
	F4 Northeastern																
	F7 at VCU F11 UNCW																
	F14 at James Madison																
	F18 at Towson																
	F21 ESPN BracketBuste	ers															
	F25 at Old Dominion																
	F28 Drexel																
REER STATI	STICS																
REER STALL	31103																

#### MCCURDY'S CAREER STATISTICS

Season	G-GS	Min-Avg	FG-A	Pct	3FG-A	Pct	FT-A	Pct	OR-DR	Reb-Avg	PF-FO	Α	то	Blk	St	Pts-Avg
2005-06^	30-0	232-7.7	18-56	.321	11-32	.344	7-10	.700	3-21	24-0.8	22-0	40	18	0	6	54-1.8
2006-07^	31-6	288-9.3	12-41	.293	8-23	.348	22-29	.759	2-29	31-1.0	40-1	40	32	1	12	54-1.7
2007-08					Rest	nirt (Trar	nsfer)									
2008-09	9-7	240-26.7	19-41	.463	4-12	.333	13-17	.765	5-19	24-2.7	22-1	34	29	0	12	55-6.1
Career	70-13	760-10.9	49-138	.355	23-67	.343	42-56	.750	10-69	79-1.1	84-2	114	74	1	30	163-2.3
Macun		A CTATICT														
MCCUK	DYSCA	A STATIST	ICS													
Season	G-GS	Min-Avg	FG-A	Pct	3FG-A	Pct	FT-A	Pct	OR-DR	Reb-Avg	PF-FO	Α	то	Blk	St	Pts-Avg
2008-09	5-4	127-25.4	9-23	.391	2-6	.333	10-13	.769	1-9	10-2.0	13-1	15	15	0	6	30-6.0
Career	5-4	127-25.4	9-23	.391	2-6	.333	10-13	.769	1-9	10-2.0	13-1	15	15	0	6	30-6.0

^ at Arkansas



# TREHERNE'S CAREER STATISTICS

Season	G-GS	Min-Avg	FG-A	Pct	3FG-A	Pct	FT-A	Pct	OR-DR	Reb-Avg	PF-FO	Α	то	Blk	St	Pts-Avg
2008-09	0-0	0-0.0	0-0	.000	0-0	.000	0-0	.000	0-0	0-0.0	0-0	0	0	0	0	0-0.0
Career	0-0	0-0.0	0-0	.000	0-0	.000	0-0	.000	0-0	0-0.0	0-0	0	0	0	0	0-0.0
TRFHFF	NF'S C	<b>4 A STATIST</b>														
TREHEF Season	RNE'S CA <b>g-gs</b>	AA STATIST Min-Avg	TICS FG-A	Pct	3FG-A	Pct	FT-A	Pct	OR-DR	Reb-Avg	PF-FO	А	то	Blk	St	Pts-Avg
				Pct .000	<b>3FG-A</b> 0-0	Pct .000	<b>FT-A</b> 0-0	Pct .000	<b>OR-DR</b> 0-0	Reb-Avg 0-0.0	<b>PF-FO</b> 0-0	<b>A</b> 0	<b>TO</b>	<b>Bik</b> 0	<b>St</b> 0	Pts-Avg 0-0.0



# SINGLE-GAME HIGHS

Points Season – Career 23 vs. Central Arkansas (1/17/08)

FIELD GOALS Season -Caree 6 vs. Central Arkansas (1/17/08)

FIELD GOAL ATTEMPTS Season -Career 11 vs. Northwestern St. (1/19/08)

3-POINT FIELD GOALS Season -Career 6 vs. Central Arkansas (1/17/08)

3-POINT FIELD GOAL ATTEMPTS Season -Career 11 vs. Northwestern St. (1/19/08)

FREE THROWS Season -Career 5 vs. Central Arkansas (1/17/08)

 FREE THROW ATTEMPTS

 Season

 Career
 6 vs. Central Arkansas (1/17/08)

REBOUNDS Season

# JOHNMARKLUDWICK



SO. - F - 6-7 - 215 - SAN ANTONIO, TEXAS/REAGAN/UTSA

Must sit out the 2008-09 season due to NCAA transfer rules

# AT TEXAS-SAN ANTONIO (2007-08)

Averaged 6.2 points and 2.1 rebounds per game in lone season at UT-San Antonio ... Played in 29 games and started five contests ... Shot a remarkable 41.2 percent (42-of-102) from 3-point range, while connecting on 42 triples ... Led UTSA in 3-point field goal percentage, while ranking second in threes made ... Connected on 45.2 percent (47-of-126) from the floor and 80.6 percent (25-of-31) from the charity stripe ... Averaged 9.1 points per game in Southland Conference contests and shot 42 percentage (34-of-81) from 3-point range ... Finished the year with eight double-digit scoring performances ... Hit for a career-high 23 points on a perfect 6-of-6 from 3-point range in a victory over Central Arkansas (1/17/08) ... Over the last 16 games of the year, he averaged 9.2 points per game ... Had a career-best six rebounds to go along with 17 points at Texas A&M – Corpus Christi (2/2/08).

# PREP CAREER

Garnered first-team all-state, all-region, all-city and all-district honors as a senior at Reagan High School in San Antonio's Northeast I.S.D. ... Named District 26-5A co-MVP along with Notre Dame recruit Carleton Scott of Madison ... Averaged 19.0 points and 9.3 rebounds per game for head coach Jimmy Littleton ... Shot 47 percent from behind the 3-point line and 87 percent from the free throw line ... Helped Reagan to a 24-11 overall record, a runner-up finish in the highly-competitive District 26-5A and the area round of the playoffs in 2006-07 ... Ranked as the No. 44 senior prospect in the state by Mike Kundstadt's TexasHoops.com ... Participated in the 42nd Annual Faith 7 Bowl Oklahoma vs. Texas All-Star Game on June 9, 2007, in Norman, Okla., scoring five points and pulling down four rebounds ... Graduated with a 3.5 grade point average.

Career	6 at Texas A&M-CC (2/208)						WICK'S 20	00-00 C	AME.DV.C	A ME CTA	тістісс							
		Data	Орр	Min	FG-A	Pct	3FG-A	Pct	FT-A	Pct	O-D	Tot	PF	Α	то	в	s	Pts
Assists			at Penn State	IVIIII	FG-A	FUI	3F.G-A	FUL	DNP	FUL	0-0	101	FF	~	10	Б	3	FIS
Season	-	N16	at Ohio						DNP									
Career	3 vs. UMKC (11/29/07)	N19	Norfolk State						DNP									
Ourcer	0 13. 011100 (11/20/01)	N22	Navy						DNP									
0		N25	Radford						DNP									
STEALS		N28	vs. S. Carolina St.						DNP									
Season	-	N29	at Liberty						DNP									
Career	2, three time, most recently	D2	at Loyola (Chicago	)					DNP									
	vs. UT-Arlington (2/20/08)	D6	VCU	<i>,</i>					DNP									
	<b>č</b> ( , ,	D20	Haverford						DNP									
BLOCKED	SHOTS	D31	Harvard						DNP									
Season	-	J3	at Northeastern						DNP									
	1 aiv times most recently	J5	Old Dominion						DNP									
Career	1, six times, most recently	J7	at UNCW						DNP									
a	at Sam Houston State (3/5/08)	J10	James Madison						DNP									
		J14	George Mason															
MINUTES		J17	at Delaware															
Season	-	J21	at Hofstra															
Career 3	36 vs. Northwestern St. (1/19/08)	J24 J28	at Drexel Towson															
		J20 J31	Georgia State															
		F4	Northeastern															
		F7	at VCU															
		F11	UNCW															
		F14	at James Madison															
		F18	at Towson															
		F21	ESPN BracketBust	ers														
		F25	at Old Dominion															
		F28	Drexel															

LUDWIG	CK'S CA	REER STAT	ISTICS													
Season	G-GS	Min-Avg	FG-A	Pct	3FG-A	Pct	FT-A	Pct	OR-DR	Reb-Avg	PF-FO	Α	то	Blk	St	Pts-Avg
2007-08^	29-5	518-17.9	57-126	.452	42-102	.412	25-31	.806	16-46	62-2.1	59-0	13	33	6	10	181-6.2
2008-09						Rec	lshirt (Tra	nsfer)								
Career	29-5	518-17.9	57-126	.452	42-102	.412	25-31	.806	16-46	62-2.1	59-0	13	33	6	10	181-6.2

^ at Texas-San Antonio

**PLAYER PROFILE: MARCUS KITTS** 

# SO. - F - 6-9 - 210 - HOLLY SPRINGS. N.C./MIDDLE CREEK



SINGLE-GAME HIGHS

11 vs. SCSU (11/28/08)

11 vs. SCSU (11/28/08)

4 at Liberty (11/29/08)

4 vs. SCSU (11/28/08)

at Liberty (11/29/08)

4, four times, most recently

7 at Loyola (III.) (12/2/08)

9 vs. Montreat (12/22/07)

7 at Liberty (11/29/08)

3 vs. SCSU (11/28/08)

3 vs. SCSU (11/28/08)

5 at Loyola (III.) (12/2/08)

POINTS

Season

Career

Season

Career

Season

Career

Season Career

Season Career FREE THROWS

Season Career

Season

FIELD GOALS

FIELD GOAL ATTEMPTS

3-POINT FIELD GOALS

FREE THROW ATTEMPTS

**3-POINT FIELD GOAL ATTEMPTS** 

# NOTES

Played in every game as a reserve bigman off the bench ... Led the Tribe bench in rebounding on five occasions ... Scored four points on a pair of dunks to go along with a block and a steal at UNCW ... Registered a career-high three steals at Loyola (Chicago), while also scoring six points and pulling down four rebounds off the bench ... Enjoyed an exceptional two-game showing at the Liberty Thanksgiving Classic ... Scored a career-high 11 points and pulled down four rebounds to go along with three assists against South Carolina State ... Chipped in eight points and gathered six rebounds in a career-high 23 minutes vs. Liberty ... Pulled down four rebounds in each of the first two games of the season at Penn State and Ohio ... Scored a season-best five points, including a fast-break dunk, at Ohio ... Represented the United States playing for Athletes in Action at the 2008 William Jones Cup in Taipei, Taiwan ... Helped AIA to the silver medal at the event, averaging 5.9 points and 3.6 rebounds per game, while shooting 56.8 percent from the floor ... Turned in a trio of double-digit performances during the preliminary rounds, including his best effort of 17 points and eight rebounds against the Korean University Select Team.

KITTS 2008-UBL-BY-GAME-BY-GAME STATISTIC       Career       5 at Loyola (III.) (12/2/08)         Date       Opp       Min       FG-A       Pct       SFG-A       Pct       O-D       Tot       PF       A       TO       B       S       Pts         N14       at Penn State       9       1-3       .333       0-0       .000       1-2       .500       0-4       4       2       1       2       0       0       0       0       0       2       Career       5 at Loyola (III.) (12/2/08)       5 vs. SCSU (11/28/08)         N19       Norfolk State       8       1-1       1.000       0-0       .000       1-2       3       0       1       1       0       0       2         N25       Radford       11       1       1.000       0-0       .000       3-3       4       0       1       0       0       2       2       1       3       1       4       1/1/129/08)       Career       7 vs. Montreat (12/22/07)         N28       vs. S. Carolina St.       16       4-5       800       0-0       .000       2-2       4       3       3       0       1       0       3       6
Date         Opp         Min         FG-A         Pct         3FG-A         Pct         O-D         Tot         PF         A         TO         B         S         Pts         5 vs. SCSU (11/28/08)           N14         at Penn State         9         1-3         .333         0-0         .000         -2         .000         2-2         4         0         0         0         0         0         2         2         1         2         0         0         5         Season         6 at Liberty (11/28/08)           N19         Norfolk State         8         1-1         1.000         0-0         .000         1-2         3         0         1         1         0         0         2         Season         6 at Liberty (11/28/08)           N25         Radford         11         1         1         1000         0-0         .000         -2         2         1         3         1         0         4         2         2         1         3         1         0         4         2         2         1         3         1         0         0         2         2         1         1         0         0         2         2
N14       at Penn State       9       1-3       333       0-0       000       0-2       000       2-2       4       0 <t< td=""></t<>
N16       at Ohio       17       2-5       400       0-0       .000       1-2       .500       0-4       4       2       1       2       0       0       5       REBOUNDS         N19       Norfolk State       8       1-1       1.00       0-0       .000       1-2       3       0       1       1       0       0       2       Season       6 at Liberty (11/29/08)       Career       7 vs. Montreat (12/22/07)         N28       Ns. S. Carolina St.       16       4-5       800       0-0       .000       2-2       4       3       3       0       1       0       0       2       Career       7 vs. Montreat (12/22/07)         N28       vs. S. Carolina St.       16       4-5       .800       0-0       .000       2-2       4       3       0       1       0       1       8       Season       3 vs. SCSU (11/28/08)       Career       7 vs. Montreat (12/22/07)       Assists         D2       at Loyola (Chicago)       18       2-7       .286       0-0       .000       1-1       2       0       0       2       1       1       2       5       Season       3 vs. SCSU (11/28/08)       Career       3 vs. SCSU
N22       Navy       12       2-2       1.000       0-0       .000       0-2       .000       2-0       2       2       1       3       1       0       4       Generation       Career       7 vs. Montreat (12/22/07)         N25       Radford       11       1-1       1.000       0-0       .000       0-3       3       4       0       1       0       0       2         N28       vs. S. Carolina St.       16       4-5       .800       0-0       .000       4-2       6       5       2       4       0       1       0       0       2       Arr       5.7571       0-0       .000       0-0       .000       4-2       6       5       2       4       0       1       8       Ssists       Season       3 vs. SCSU (11/28/08)       Career       3 vs. SCSU (11/28/08)
N22       Navy       12       2-2       1.000       0-0       .000       2-2       .000       2-0       2       2       1       3       1       0       4       Career       7 vs. Montreat (12/22/07)         N25       Radford       11       1-1       1.000       0-0       .000       0-3       3       4       0       1       0       2       2       1       3       1       0       4       Career       7 vs. Montreat (12/22/07)         N28       vs. S. Carolina St.       16       4-5       .800       0-0       .000       4-2       6       5       2       4       0       1       8       Assists         D2       at Loyola (Chicago)       18       2-7       .280       0-0       .000       1-1       2       0       0       2       1       1       2       6       5       2       4       0       1       8       Season       3 vs. SCSU (11/28/08)       Career       3 vs.
N25       Redultion       11       1-1       1.00       0-0       0.00       0-3       3       4       0       1       0       0       2         N28       vs. S. Carolina St.       16       4-5       800       0-0       0.000       3-5       600       2-2       4       3       3       0       1       0       0       2         N29       at Liberty       23       4-7       .571       0-0       0.00       2-5       .400       3-1       4       1       1       1       0       3       6       Season       3 vs. SCSU (11/28/08)         D2       at Loyola (Chicago)       18       2-7       .286       0-0       .000       2-5       .400       3-1       4       1       1       1       0       3       6       Season       3 vs. SCSU (11/28/08)       Career       3 vs. SCSU (11/28/08)       Stalo       Stalo       Stalo       Stalo       Stalo <t< td=""></t<>
N29       at Liberty       23       4-7       .571       0-0       .000       4-2       6       5       2       4       0       1       8       Assists         D2       at Loyola (Chicago)       18       2-7       .286       0-0       .000       2-5       .400       3-1       4       1       1       1       0       3       6       Season       3 vs. SCSU (11/28/08)         D6       VCU       12       1-1       1.000       0-0       .000       1-1       2       0       0       2       1       1       2       2       1       1       2       2       3       6       Season       3 vs. SCSU (11/28/08)       Career       3 vs. SCSU (11/28/08)       Satson       Satson       3 vs. SCSU (11/28/08)       Career       3 vs. SCSU (11/28/08)       Satson       Satson       3 vs. SCSU (11/28/08)       Career       3 vs. SCSU (11/28/08)       Satson       Satson       3 vs. SCSU (11/28/08)       Satson       Satson       Satson       Satson       Satson       3 vs. SCSU (11/28/08)       Satson       Satson
D2       at Loyola (Chicago) 18       2-7       .286       0-0       .000       2-5       .400       3-1       4       1       1       0       3       6       Season       3 vs. SCSU (11/28/08)         D6       VCU       12       1-1       1.000       0-0       .000       0-2       .000       1-1       2       0       0       2       1       1       2       Career       3 vs. SCSU (11/28/08)         D20       Haverford       12       1-4       .250       0-0       .000       1-1       2       0       0       1       2       Career       3 vs. SCSU (11/28/08)       Career<
D6       VCU       12       1-1       1.000       0-0       1.000       1-1       2       0       0       2       1       1       2       0       0       2       1       1       2       0       0       2       1       1       2       0       0       2       1       1       2       0       0       2       1       1       2       0       0       2       1       1       2       0       0       1       1       2       0       0       0       1       2       0       1       1       2       0       0       0       1       2       0       1       1       1       0       0       0       1       2       0       1       0       0       0       1       1       0       0       1       1       0
D20       Haverford       12       1-4       .250       0-0       .000       0-2       .000       1-1       2       1       0       0       0       1       2       1       0       0       0       1       2       1       0       0       0       1       2       1       0       0       0       1       2       1       0       0       0       1       2       1       0       0       0       1       2       1       0       0       0       1       2       1       0       0       1       2       1       0 <t< td=""></t<>
D31       Harvard       5       0-4       .000       0-0       .000       0-2       .000       2-0       2       0       1       0
J3       at Northeastern       4       0-0       .000       0-0       .000       0-0       0       0       0       1       0       0       1       0       0       1       0       0       1       0       0       1       0       0       1       0       0       0       0       0       0       1       0       0       1       0 <th< td=""></th<>
J5       Old Dominion       3       0-0       000       0-0       000       0-1       1       0       0       1       0
J7       at UNCW       6       2-2       1.000       0-0       .000       0-0       0       0       0       1       1       4         J10       James Madison       4       1-3       .333       0-0       .000       1-0       1       2       0       1       0       2         J14       George Mason       117       at Delaware       Blocked Shots       BLOCKED Shots
J10 James Madison 4 1-3 .333 0-0 .000 0-0 .000 1-0 1 2 0 1 0 0 2 J14 George Mason J17 at Delaware
J14 George Mason J17 at Delaware
117 at Delaware
J21 at Hofstra Season 1, five times, most recently
124 at Uncw (1/7/09)
J28 Towson Career 2 at UNCW (2/13/08)
J31 Georgia State
F4 Northeastern Minutes
F7 at VCU Season 23 at Liberty (11/29/08)
F14 at James Madison F18 at Towson
F10 al lowson F21 ESPN BracketBusters
F21 ESFN Didokelousels
F28 Drexel

#### KITTS' CAREER STATISTICS

Season	G-GS	Min-Avg	FG-A	Pct	3FG-A	Pct	FT-A	Pct	OR-DR	Reb-Avg	PF-FO	Α	то	Blk	St	Pts-Avg
2007-08	16-0	147-9.2	17-29	.586	0-0	.000	5-13	.385	18-18	36-2.3	9-0	7	9	6	0	39-2.4
2008-09	15-0	160-10.7	22-45	.489	0-0	.000	6-20	.300	19-19	38-2.5	20-1	10	15	5	7	50-3.3
Career	31-0	307-9.9	39-74	.527	0-0	.000	11-33	.333	37-37	74-2.4	29-1	17	25	11	7	89-2.9

KITTS' CAA STATISTICS G-GS Pct 3FG-A OR-DR Reb-Avg PF-FO Pts-Avg Season Min-Avg FG-A Pct FT-A Pct то Blk St 2007-08 7-0 63-9.0 10-15 .667 0-0 .000 2-4 .500 9-6 15-2.1 4-0 5 1 3 0 22-3.1 5-0 4-6 2-2 2-0 2008-09 667 0-0 .000 0-0 .000 4-0.8 0 4 3 8-1.6 29-5.8 2 Career 12-0 92-7.7 14-21 .667 0-0 .000 2-4 .500 11-8 19-1.6 6-0 5 5 6 2 30-2.5

# '08-09 TRIBE BASKETBALL

# 2008-09 William & Mary Men's Basketball William and Mary Season Schedule/Results & Leaders (as of Jan 10, 2009) All games

<b>RECORD:</b>		OVERALL		но	ME		AWAY	NEUTRAL
ALL GAMES	5	6-9		4	-4		1-5	1-0
CONFEREN	ICE	1-4		0	-3		1-1	0-0
NON-CONF	ERENCE	5-5		4	-1		0-4	1-0
Date	Opponent			Score		Att.	High Points	High Rebounds
11/14/08	at Penn State			51-65	L	8026	(15)Sumner, Danny	(6)McCurdy, Sean
11/16/08	at Ohio Univers	ity		55-74	L	3846	(12)Sumner, Danny	(5)Sumner, Danny
11/19/08	NORFOLK STAT	Ē	W	74-58		2022	(24)Sumner, Danny	(6)Darnell, Chris
								(6)Stein, Peter
11/22/08	NAVY			99-102	LOT	1867	(31)Schneider, David	(11)Sumner, Danny
11/25/08	RADFORD		W	73-53		665	(21)Sumner, Danny	(7)Darnell, Chris
11/28/08	^vs South Caroli	na State	W	74-63		1064	(22)Schneider, David	(7)Darnell, Chris
11/29/08	^at Liberty			74-80	LOT	934	(23)Sumner, Danny	(7)Darnell, Chris
							(23)Schneider, David	(7)McDowell, Quinn
12/02/08	at Loyola			61-64	L	1517	(18)Sumner, Danny	(6)Brown, Kendrix
12/06/08	*VCU			50-66	L	2318	(18)Sumner, Danny	(11)Stein, Peter
12/20/08	HAVERFORD		W	83-50		971	(16)Smith, Alex	(8)McDowell, Quinn
12/31/08	HARVARD		W	67-54		2083	(16)Schneider, David	(10)McDowell, Quinn
01/03/09	*at Northeasterr	1 IIIII		44-60	L	1023	(14)Sumner, Danny	(5)Sumner, Danny
1/5/09	*OLD DOMINION	J		50-62	L	2077	(17)Schneider, David	(4)Stein, Peter
								(4)McCurdy, Sean
01/07/08	*at UNC Wilming	iton	W	73-59		3682	(17)Schneider, David	(4)Schneider, David
1/10/09	*JAMES MADISO	N		65-74	L	2437	(16)Sumner, Danny	(8)Sumner, Danny

\* = Conference game

^ = Liberty Thanksgiving Classic (Lynchburg, Va.)

Attendance Summary	Games	Attend	Avg/Game
Home	8	14440	1805
Away	6	19028	3171
Neutral	1	1064	1064
Total	15	34532	2302

# 2008-09 William & Mary Men's Basketball William and Mary Combined Team Statistics (as of Jan 10, 2009) All games

RECORD:	OVERALL	HOME	AWAY	NEUTRAL
ALL GAMES	6-9	4-4	1-5	1-0
CONFERENCE	1-4	0-3	1-1	0-0
NON-CONFERENCE	5-5	4-1	0-4	1-0

		ſ		1																	
				Tota	1	3-Poi	nt	F-Thre	w	F	Rebou	unds									
<u>##</u>	Player	gp-gs	min avg	fg-fga	fg%	3fg-fga	3fg%	ft-fta	ft%	off	def	tot	avg	pf	dq	а	to	blk	stl	pts	avg
22	Sumner, Danny	15-15	517 34.5	5 87-207	.42	33-93	.35	31-56	.55	15	56	71	4.7	28	0	17	29	7	10	238	15.9
02	Schneider, David	15-15	502 33.5	5 62-187	.33	42-129	.32	46-52	.88	8	33	41	2.7	38	1	46	20	2	20	212	14.1
20	McDowell, Quinn	15-1	382 25.5	5 45-87	.51	5-24	.20	28-34	.82	25	39	64	4.3	16	0	15	17	0	10	123	8.2
04	Smith, Alex	6-3	89 14.8	3 16-24	.66	2-3	.66	15-22	.68	13	11	24	4.0	8	0	2	4	0	3	49	8.2
15	Stein, Peter	15-15	373 24.9	9 36-75	.48	3-12	.25	22-31	.71	21	46	67	4.5	46	2	26	34	8	10	97	6.5
24	McCurdy, Sean	9-7	240 26.7	7 19-41	.46	4-12	.33	13-17	.76	5	19	24	2.7	22	1	34	29	0	12	55	6.1
03	Darnell, Chris	12-11	316 26.3	3 21-50	.42	7-27	.25	15-16	.93	21	38	59	4.9	28	1	27	19	4	4	64	5.3
01	Brown, Kendrix	14-8	274 19.6	6 16-45	.35	5-13	.38	12-19	.63	14	35	49	3.5	25	0	25	21	4	11	49	3.5
45	Kitts, Marcus	15-0	160 10.7	7 22-45	.48	0-0	.00	6-20	.30	19	19	38	2.5	20	1	10	16	5	7	50	3.3
12	McFadden, Matt	15-0	216 14.4	18-46	.39	5-20	.25	1-3	.33	4	14	18	1.2	8	0	18	22	2	7	42	2.8
00	Hess, Steven	10-0	55 5.5	5 6-13	.46	0-0	.00	2-2	1.000	7	5	12	1.2	10	0	3	6	3	3	14	1.4
	Team									27	28	55		1			4				
	Total	15	3125	348-820	.42	106-333	.31	191-272	.70	179	343	522	34.8	250	6	223	221	35	97	993	66.2
	Opponents	15	3125	355-818	.43	108-304	.35	166-238	.69	163	334	497	33.1	281	7	196	220	53	105	984	65.6

W&M	OPP	_	Date	Opponent		Score	Att.
993	984	_	11/14/08	at Penn State	L	51-65	8026
66.2	65.6		11/16/08	at Ohio University	L	55-74	3846
+0.6	-				W		2022
348-820	355-818						1867 665
.424	.434	^					1064
106-333	108-304						934
.318	.355		12/02/08	at Loyola	L	61-64	1517
7.1	7.2	*	12/06/08	VCU	L	50-66	2318
191-272	166-238		12/20/08	-	W		971
.702	.697						2083
12.7	11.1	*					1023 2077
522	497	*					3682
34.8	33.1	*	1/10/09	JAMES MADISON	L	65-74	2437
+1.7	-						
223	196						
14.9	13.1	Х	= Liberty II	hanksgiving Classic (Lynchburg	g, va.)		
221	220						
14.7	14.7						
-0.1	-						
1.0	0.9						
97	105						
6.5	7.0						
35	53						
2.3	3.5						
14440	20092						
8-1805	6-3171						
-	1-1064						
	993 66.2 +0.6 348-820 .424 106-333 .318 7.1 191-272 .702 12.7 522 34.8 +1.7 223 14.9 221 14.7 -0.1 1.0 97 6.5 35 2.3 14440 8-1805	99398466.265.6+0.6-348-820355-818.424.434106-333108-304.318.3557.17.2191-272166-238.702.69712.711.152249734.833.1+1.7-22319614.913.122122014.714.7-0.1-1.00.9971056.57.035532.33.514440200928-18056-3171	993       984         66.2       65.6         +0.6       -         348-820       355-818         .424       .434         106-333       108-304         .318       .355         7.1       7.2         191-272       166-238         .702       .697         12.7       11.1         522       497         34.8       33.1         +1.7       -         223       196         14.9       13.1         221       220         14.7       14.7         1.0       0.9         97       105         6.5       7.0         35       53         2.3       3.5         14440       20092         8-1805       6-3171	993984 $11/14/08$ 66.265.6 $11/16/08$ $+0.6$ $ 11/12/08$ $348-820$ $355-818$ $11/22/08$ $.424$ $.434$ $^{\wedge}$ $106-333$ $108-304$ $^{\wedge}$ $.318$ $.355$ $12/02/08$ $7.1$ $7.2$ $^{+}$ $191-272$ $166-238$ $12/20/08$ $.702$ $.697$ $^{+}$ $.717$ $.72$ $.72$ $.722$ $.97$ $.70/708$ $.731$ $.722$ $.726$ $.735$ $.732$ $.735$ $.73$	993       984         66.2       65.6         +0.6       -         348-820       355-818         .424       .434         106-333       108-304         .11/28/08       RADFORD         318       .355         7.1       7.2         191-272       166-238         .702       .697         12.7       11.1         12.7       11.1         1522       497         .01/03/09       at Northeastern         12.7       11.1         1522       497         .01/07/08       at UNC Wilmington         44.8       33.1         +1.7       -         223       196         +1.7       -         14.7       14.7         14.9       13.1         221       220         14.7       14.7         1.0       0.9         97       105         6.5       7.0         35       53         2.3       3.5         14440       20092         8-1805       6-3171           14440 <td>993       984         66.2       65.6         +0.6       -         348-820       355-818         .424       .434         .424       .434         .66.3       11/19/08         NAVY       Lot         11/12/08       RADFORD         .424       .434         .424       .434         .66.3       11/28/08         .318       .355         .318       .355         .12/02/08       at Liberty         Lot       L         191-272       166-238         .7.1       7.2         .702       .697         .702       .697         .702       .697         .702       .697         .703       .697         .704       .01/03/09       at Northeastern         L       1/5/09       OLD DOMINION         12.7       11.1       * 1/5/09       OLD DOMINION         .41.7       -       -         .223       196       * EConference game         ^* = Conference game       ^&lt; = Liberty Thanksgiving Classic (Lynchburg, Va.)</td> .23       .35	993       984         66.2       65.6         +0.6       -         348-820       355-818         .424       .434         .424       .434         .66.3       11/19/08         NAVY       Lot         11/12/08       RADFORD         .424       .434         .424       .434         .66.3       11/28/08         .318       .355         .318       .355         .12/02/08       at Liberty         Lot       L         191-272       166-238         .7.1       7.2         .702       .697         .702       .697         .702       .697         .702       .697         .703       .697         .704       .01/03/09       at Northeastern         L       1/5/09       OLD DOMINION         12.7       11.1       * 1/5/09       OLD DOMINION         .41.7       -       -         .223       196       * EConference game         ^* = Conference game       ^< = Liberty Thanksgiving Classic (Lynchburg, Va.)	993       984         66.2       65.6         +0.6       -         348.820       355-818         .424       .434         .424       .434         .424       .434         .11/2/08       RADFORD       w         .318       .355         .11/2/08       RADFORD       w         .11/2/08       RADFORD       w         .318       .355       .11/20/08       at Liberty       Lot         .11/2/08       KUU       L       50-66         .11/20/08       ALUPOID       w       73-53         .11/20/08       at Liberty       Lot       74-63         .11/20/08       at Loyola       L       61-64         .11/20/08       at Loyola       L       61-64         .11/20/08       HAVERFORD       w       83-50         .12/20/08       HAVERFORD       w       83-50         .12/2       166-238       .12/20/08       HAVERFORD       w       83-50         .12/3       .0697       .01/03/09       at UNC Wilmington       w       73-59         .34.8       .33.1       .1/10/09       JAMES MADISON       L       6

Score by Periods	1st 2nd	OT (	OT2	ОТЗ	Totals
William and Mary	428 518	20	14	13	993
Opponents	432 496	20	20	16	984

# 2008-09 William & Mary Men's Basketball William and Mary Team Game-by-Game Comparison (as of Jan 10, 2009) All games

Opponent	1st 2nd	Score	Mar Total F	1st 2nd Score Mar Total FG FG Pct 3-Pointers 3FG Pct Free Throw	3-Pointers	3FG Pct	Free Throw	FT Pct Rebounds Assist T/Over Block	Reboun	ids As	sist T/	Over B		Steal	Fouls
Penn State	24/35 27/30 51-65		(14) 20-52/23	(14) 20-52/23-49 .385/.469	7-25/8-20	.280/.400	.280/.400 4-7/11-15	.571/.733	27/32 (	(5) 15	15/11 1	15/13	0/2	6/7	14/13
Ohio University	28/30 27/44 55-74		(19) 21-49/27	(19) 21-49/27-55 .429/.491 3-13/8-13	3-13/8-13	.231/.615	.231/.615 10-15/12-16	.667/.750 29/31		(2) 8	8/17 1	19/13	4/5	7/7	16/19
NORFOLK STATE	31/20 43/38 74-58	74-58	+16 25-47/23	+16 25-47/23-61 .532/.377 10-23/4-15 .435/.267 14-20/8-16	10-23/4-15	.435/.267		.700/.500 36/30		+6 1	18/8 1	18/11	2/2	5/11	13/18
NAVY	32/29 34/37 99-102	99-102	(3) 35-74/34	(3) 35-74/34-75 .473/.453 14-34/14-36 .412/.389 15-22/20-29	14-34/14-36	.412/.389	15-22/20-29	.682/.690	40/50 (-	(10) 20	20/19 1	17/18	3/4	7/7	26/21
RADFORD	30/34 43/19	73-53	+20 19-47/20	+20 19-47/20-48 .404/.417 7-20/4-13		.350/.308	.350/.308 28-32/9-11	.875/.818	30/31 (	(1) 15	15/10 1	10/20	1/1	9/2	20/29
South Carolina State	35/27 39/36	74-63	+11 26-54/26-53	6-53 .481/.491	.481/.491 10-26/3-12	.385/.250	.385/.250 12-20/8-16	.600/.500	38/29 +		18/15 1	13/12	2/2	3/8	18/20
Liberty	28/28 32/32	74-80	(6) 27-70/26	(6) 27-70/26-63 .386/.413 13-46/5-30		.283/.167	.283/.167 7-9/23-32	.778/.719	49/38 +	+11 2	23/9 2	20/13	2/1		27/17
Loyola	16/29 45/35 61-64	61-64	(3) 22-59/25	(3) 22-59/25-57 .373/.439 7-23/4-16		.304/.250	.304/.250 10-18/10-16	.556/.625	34/41 (	(7) 15	15/12 9		3/6		15/18
VCU	27/33 23/33 50-66	50-66	(16) 18-55/23	(16) 18-55/23-48 .327/.479 4-19/13-26		.211/.500	.211/.500 10-18/7-11	.556/.636			13/15 1	14/13	2/7	6/6	12/20
HAVERFORD	40/27 43/23	83-50	+33 33-62/22-52	2-52 .532/.423	7-23/5-16	.304/.313	.304/.313 10-19/1-2	.526/.500	39/25 +	+14 23	23/14 1	12/20	2/1	16/8	9/16
HARVARD	37/28 30/26	67-54	+13 24-55/21-60	1-60 .436/.350	4-11/7-23	.364/.304	.364/.304 15-21/5-9	.714/.556	50/26 +	+24 14	14/10 1	19/12	3/7	1/11	13/16
Northeastern	22/30 22/30 44-60	44-60	(16) 13-38/22	(16) 13-38/22-47 .342/.468 3-13/5-14		.231/.357	.231/.357 15-19/11-15	.789/.733	23/30 (	(7)	. 6/8	13/9	2/4	4/8	16/18
OLD DOMINION	23/23 27/39 50-62	50-62	(12) 17-46/22	(12) 17-46/22-53 .370/.415 7-18/10-21	7-18/10-21	.389/.476	.389/.476 9-13/8-12	.692/.667 26/40	Ŭ	(14) 8	8/17 1	15/15	2/6	6/6	14/15
UNC Wilmington	26/30 47/29 73-59	73-59	+14 27-47/21	+14 27-47/21-55 .574/.382 5-12/11-31 .417/.355 14	5-12/11-31	.417/.355	14-16/6-8	.875/.750 24/32		(8) 12	14/15 1	12/18	5/1	5/6	12/18
JAMES MADISON	29/29 36/45 65-74	65-74	(9) 21-65/20	(9) 21-65/20-42 .323/.476 5-27/7-18		.185/.389 18-2:	18-23/27-30	3/27-30 .783/.900 39/32		+7   11/15		15/20	2/4	10/3	25/23

Note: Game totals are displayed in the format TEAM/OPPONENT for each category

# 2008-09 William & Mary Men's Basketball William and Mary Season Schedule/Results & Leaders (as of Jan 10, 2009) Conference games

<b>RECORD:</b>		OVERALL	ŀ	IOME	AWAY	NEUTRAL
ALL GAMES	5	1-4		0-3	1-1	0-0
CONFEREN	ICE	1-4		0-3	1-1	0-0
NON-CONF	ERENCE	0-0		0-0	0-0	0-0
Date	Opponent		Scor	e	Att. High Points	High Rebounds
12/06/08	*VCU		50-6	6 L	2318 (18)Sumner, Danny	(11)Stein, Peter
01/03/09	*at Northeastern		44-6	0 L	1023 (14)Sumner, Danny	(5)Sumner, Danny
1/5/09	*OLD DOMINION		50-6	2 L	2077 (17)Schneider, Dav	id (4)Stein, Peter
						(4)McCurdy, Sean
01/07/08	*at UNC Wilmington	า	w 73-5	9	3682 (17)Schneider, Dav	id (4)Schneider, David
1/10/09	*JAMES MADISON		65-7	4 L	2437 (16)Sumner, Danny	(8)Sumner, Danny

\* = Conference game

^ = Liberty Thanksgiving Classic (Lynchburg, Va.)

Attendance Summary	Games	Attend	Avg/Game
Home	3	6832	2277
Away	2	4705	2352
Neutral	0	0	0
Total	5	11537	2307

# 2008-09 William & Mary Men's Basketball William and Mary Combined Team Statistics (as of Jan 10, 2009) Conference games

RECORD:	OVERALL	HOME	AWAY	NEUTRAL
ALL GAMES	1-4	0-3	1-1	0-0
CONFERENCE	1-4	0-3	1-1	0-0
NON-CONFERENCE	0-0	0-0	0-0	0-0

	1																			
			То	tal	3-Po	int	F-Thr	ow	F	Rebou	unds									
Player	gp-gs	min av	/g fg-fga	fg%	3fg-fga	3fg%	ft-fta	ft%	off	def	tot	avg	pf	dq	а	to	blk	stl	pts	avg
Sumner, Danny	5-5	158 31	.6 18-62	.29	8-30	.26	14-19	.73	2	16	18	3.6	10	0	6	8	3	2	58	11.6
Schneider, David	5-5	15931	.8 18-59	.30	10-36	.27	11-13	.84	5	11	16	3.2	10	0	8	7	1	4	57	11.4
McDowell, Quinn	5-1	148 29	.6 14-29	.48	0-6	.00	12-15	.80	7	11	18	3.6	5	0	5	7	0	5	40	8.0
McCurdy, Sean	5-4	127 25	.4 9-23	.39	2-6	.33	10-13	.76	1	9	10	2.0	13	1	15	15	0	6	30	6.0
Smith, Alex	4-3	61 15	.3 8-13	.61	1-2	.50	6-10	.60	7	6	13	3.3	5	0	2	3	0	1	23	5.8
Stein, Peter	5-5	130 26	.0 11-27	<b>'</b> .40	1-2	.50	5-11	.45	11	14	25	5.0	17	1	7	12	3	2	28	5.6
Brown, Kendrix	5-1	78 15	.6 7-16	.43	2-4	.50	6-6	1.000	6	6	12	2.4	9	0	3	6	1	5	22	4.4
Darnell, Chris	2-1	47 23	.5 3-7	.42	0-2	.00	2-2	1.000	2	6	8	4.0	4	0	2	1	0	0	8	4.0
Kitts, Marcus	5-0	29 5	.8 4-6	.66	0-0	.00	0-0	.00	2	2	4	0.8	2	0	0	4	3	2	8	1.6
Hess, Steven	3-0	26 8	.7 2-3	.66	0-0	.00	0-0	.00	2	2	4	1.3	4	0	2	1	2	2	4	1.3
McFadden, Matt	5-0	37 7	.4 2-6	.33	0-1	.00	0-0	.00	1	2	3	0.6	0	0	4	3	0	2	4	0.8
Team									7	12	19					2				
Total	5	1000	96-25	1.38	24-89	.27	66-89	.74	53	97	1503	30.0	79	2	54	69	13	31	282	56.4
Opponents	5	1000	108-24	5.44	46-110	.41	59-76	.77	51	113	1643	32.8	94	2	71	75	22	29	321	64.2
	Sumner, Danny Schneider, David McDowell, Quinn McCurdy, Sean Smith, Alex Stein, Peter Brown, Kendrix Darnell, Chris Kitts, Marcus Hess, Steven McFadden, Matt Feam Total	Sumner, Danny 5-5 Schneider, David 5-5 McDowell, Quinn 5-1 McCurdy, Sean 5-4 Smith, Alex 4-3 Stein, Peter 5-5 Brown, Kendrix 5-1 Darnell, Chris 2-1 Kitts, Marcus 5-0 Hess, Steven 3-0 McFadden, Matt 5-0 Feam 5	Sumner, Danny         5-5         158 31           Schneider, David         5-5         159 31           McDowell, Quinn         5-1         148 29           McCurdy, Sean         5-4         127 25           Smith, Alex         4-3         61 15           Stein, Peter         5-5         130 26           Brown, Kendrix         5-1         78 15           Darnell, Chris         2-1         47 23           Kitts, Marcus         5-0         29 5           Hess, Steven         3-0         26 8           McFadden, Matt         5-0         37 7           Feam         5         1000	gp-gs         min         avg         fg-fga           Sumner, Danny         5-5         158 31.6         18-62           Schneider, David         5-5         159 31.8         18-59           McDowell, Quinn         5-1         148 29.6         14-29           McCurdy, Sean         5-4         127 25.4         9-23           Smith, Alex         4-3         61 15.3         8-13           Stein, Peter         5-5         130 26.0         11-27           Brown, Kendrix         5-1         78 15.6         7-16           Darnell, Chris         2-1         47 23.5         3-7           Kitts, Marcus         5-0         29         5.8         4-6           Hess, Steven         3-0         26         8.7         2-3           McFadden, Matt         5-0         37         7.4         2-6           Feam         5-0         37         7.4         2-6	Sumner, Danny         5-5         158 31.6         18-62         .29           Schneider, David         5-5         159 31.8         18-59         .30           McDowell, Quinn         5-1         148 29.6         14-29         .48           McCurdy, Sean         5-4         127 25.4         9-23         .39           Smith, Alex         4-3         61 15.3         8-13         .61           Stein, Peter         5-5         130 26.0         11-27         .40           Brown, Kendrix         5-1         78 15.6         7-16         .43           Darnell, Chris         2-1         47 23.5         3-7         .42           Kitts, Marcus         5-0         29         5.8         4-6         .66           Hess, Steven         3-0         26         8.7         2-3         .66           McFadden, Matt         5-0         37         7.4         2-6         .33           Feam         5         1000         96-251         .38	Player         gp-gs         min         avg         fg-fga         fg%         3fg-fga           Sumner, Danny         5-5         158 31.6         18-62         .29         8-30           Schneider, David         5-5         159 31.8         18-59         .30         10-36           McDowell, Quinn         5-1         148 29.6         14-29         .48         0-6           McCurdy, Sean         5-4         127 25.4         9-23         .39         2-6           Smith, Alex         4-3         61 15.3         8-13         .61         1-2           Stein, Peter         5-5         130 26.0         11-27         .40         1-2           Brown, Kendrix         5-1         78 15.6         7-16         .43         2-4           Darnell, Chris         2-1         47 23.5         3-7         .42         0-2           Kitts, Marcus         5-0         29         5.8         4-6         .66         0-0           Hess, Steven         3-0         26         8.7         2-3         .66         0-0           McFadden, Matt         5-0         37         7.4         2-6         .33         0-1           Feam	Player         gp-gs         min         avg         fg-fga         fg%         3fg-fga         3fg-fga         3fg/%           Sumner, Danny         5-5         158 31.6         18-62         .29         8-30         .26           Schneider, David         5-5         159 31.8         18-59         .30         10-36         .27           McDowell, Quinn         5-1         148 29.6         14-29         .48         0-6         .00           McCurdy, Sean         5-4         127 25.4         9-23         .39         2-6         .33           Smith, Alex         4-3         61 15.3         8-13         .61         1-2         .50           Stein, Peter         5-5         130 26.0         11-27         .40         1-2         .50           Brown, Kendrix         5-1         78 15.6         7-16         .43         2-4         .50           Darnell, Chris         2-1         47 23.5         3-7         .42         0-2         .00           Kitts, Marcus         5-0         29         5.8         4-6         .66         0-0         .00           Hess, Steven         3-0         26         8.7         2-3         .66         0-0<	Playergp-gsminavgfg-fgafg%3fg-fga3fg%ft-ftaSumner, Danny5-5158 31.618-62.298-30.2614-19Schneider, David5-5159 31.818-59.3010-36.2711-13McDowell, Quinn5-1148 29.614-29.480-6.0012-15McCurdy, Sean5-4127 25.49-23.392-6.3310-13Smith, Alex4-361 15.38-13.611-2.506-10Stein, Peter5-5130 26.011-27.401-2.505-11Brown, Kendrix5-178 15.67-16.432-4.506-6Darnell, Chris2-147 23.53-7.420-2.002-2Kitts, Marcus5-0295.84-6.660-0.000-0Hess, Steven3-026 8.72-3.660-0.000-0McFadden, Matt5-0377.42-6.330-1.000-0	Playergp-gsminavgfg-fgafg%3fg-fga3fg%ft-ftaft%Sumner, Danny5-5158 31.618-62.298-30.2614-19.73Schneider, David5-5159 31.818-59.3010-36.2711-13.84McDowell, Quinn5-1148 29.614-29.480-6.0012-15.80McCurdy, Sean5-4127 25.49-23.392-6.3310-13.76Smith, Alex4-361 15.38-13.611-2.506-10.60Stein, Peter5-5130 26.011-27.401-2.506-61.000Darnell, Chris2-147 23.53-7.420-2.002-21.000Kitts, Marcus5-0295.84-6.660-0.000-0.00Hess, Steven3-0268.72-3.660-0.000-0.00Feam5-0377.42-6.330-1.000-0.00	Player         gp-gs         min         avg         fg-fga         fg%         3fg-fga         3fg%         ft-fta         ft%         off           Sumner, Danny         5-5         158 31.6         18-62         .29         8-30         .26         14-19         .73         2           Schneider, David         5-5         159 31.8         18-59         .30         10-36         .27         11-13         .84         5           McDowell, Quinn         5-1         148 29.6         14-29         .48         0-6         .00         12-15         .80         7           McCurdy, Sean         5-4         127 25.4         9-23         .39         2-6         .33         10-13         .76         1           Smith, Alex         4-3         61 15.3         8-13         .61         1-2         .50         6-10         .60         7           Stein, Peter         5-5         130 26.0         11-27         .40         1-2         .50         6-6         1.000         6           Darnell, Chris         2-1         47 23.5         3-7         .42         0-2         .00         2-2         1.000         2           Kitts, Marcus         5-0 </td <td>Player         gp-gs         min         avg         fg-fga         fg%         3fg-fga         3fg%         ft-fta         ft%         off         def           Sumner, Danny         5-5         158 31.6         18-62         .29         8-30         .26         14-19         .73         2         16           Schneider, David         5-5         159 31.8         18-59         .30         10-36         .27         11-13         .84         5         11           McDowell, Quinn         5-1         148 29.6         14-29         .48         0-6         .00         12-15         .80         7         11           McCurdy, Sean         5-4         127 25.4         9-23         .39         2-6         .33         10-13         .76         1         9           Smith, Alex         4-3         61 15.3         8-13         .61         1-2         .50         6-10         .60         7         6           Stein, Peter         5-5         130 26.0         11-27         .40         1-2         .50         6-6         1.000         6         6           Darnell, Chris         2-1         47 23.5         3-7         .42         0-2         .</td> <td>Player         gp-gs         min         avg         fg-fga         fg%         3fg-fga         3fg%         ft-fta         ft%         off         def         tot           Sumner, Danny         5-5         158 31.6         18-62         .29         8-30         .26         14-19         .73         2         16         18           Schneider, David         5-5         159 31.8         18-59         .30         10-36         .27         11-13         .84         5         11         16           McDowell, Quinn         5-1         148 29.6         14-29         .48         0-6         .00         12-15         .80         7         11         18           McCurdy, Sean         5-4         127 25.4         9-23         .39         2-6         .33         10-13         .76         1         9         10           Smith, Alex         4-3         61 15.3         8-13         .61         1-2         .50         6-10         .60         7         6         13           Stein, Peter         5-5         130 26.0         11-27         .40         1-2         .50         6-6         1.000         6         6         12           D</td> <td>Playergp-gsminavgfg-fgafg%3fg-fga3fg%ft-ftaft%offdeftotavgSumner, Danny5-51581581.618-62.298-30.2614-19.73216183.6Schneider, David5-515931.818-59.3010-36.2711-13.84511163.2McDowell, Quinn5-114829.614-29.480-6.0012-15.80711183.6McCurdy, Sean5-412725.49-23.392-6.3310-13.7619102.0Smith, Alex4-36115.38-13.611-2.506-10.6076133.3Stein, Peter5-513026.011-27.401-2.506-61.00066122.4Darnell, Chris2-14723.53-7.420-2.002-21.0002240.8Hess, Steven3-0268.72-3.660-0.000-0.002241.3McFadden, Matt5-0377.42-6.330-1.000-0.001230.6Feam5100096-251.3824-89.2766-89.7453971503.0<td>Player         gp-gs         min         avg         fg-fga         fg%         3fg-fga         3fg%         ft-fta         ft%         off         def         tot         avg         pf           Sumner, Danny         5-5         158 31.6         18-62         .29         8-30         .26         14-19         .73         2         16         18         3.6         10           Schneider, David         5-5         159 31.8         18-59         .30         10-36         .27         11-13         .84         5         11         16         3.2         10           McDowell, Quinn         5-1         148 29.6         14-29         .48         0-6         .00         12-15         .80         7         11         18         3.6         5           McCurdy, Sean         5-4         127 25.4         9-23         .39         2-6         .33         10-13         .60         7         6         13         3.3         5           Smith, Alex         4-3         61 15.3         8-13         .61         1-2         .50         5-11         .45         11         14         25         5.0         17           Brown, Kendrix         5-1<td>Player         gp-gs         min         avg         fg-fga         fg%         3fg-fga         3fg%         ft-fta         ft%         off         def         tot         avg         pf         dq           Sumner, Danny         5-5         158 31.6         18-62         .29         8-30         .26         14-19         .73         2         16         18         3.6         10         0           Schneider, David         5-5         159 31.8         18-59         .30         10-36         .27         11-13         .84         5         11         16         3.2         10         0           McDowell, Quinn         5-1         148 29.6         14-29         .48         0-6         .00         12-15         .80         7         11         18         3.6         5         0           McCurdy, Sean         5-4         127 25.4         9-23         .39         2-6         .33         10-13         .60         7         1         19         10         2.0         13         1           Smith, Alex         4-3         61 15.3         8-13         .61         1-2         .50         6-10         .60         7         6         13<!--</td--><td>Player         gp-gs         min         avg         fg-fga         fg%         3fg-fga         3fg%         ft-fta         ft%         off         def         tot         avg         pf         dq         a           Sumner, Danny         5-5         158&lt;1.6</td>         18-62         .29         8-30         .26         14-19         .73         2         16         18         3.6         10         0         6           Schneider, David         5-5         159&lt;31.8</td>         18-59         .30         10-36         .27         11-13         .84         5         11         16         3.2         10         0         8           McDowell, Quinn         5-1         148&lt;29.6</td>         14-29         .48         0-6         .00         12-15         .80         7         11         18         3.6         5         0         5           McCurdy, Sean         5-4         127         5.4         9-23         .39         2-6         .33         10-13         .61         13         .36         7         16         13         .33         .5         0         2           Smith, Alex         4-3         61         15.2         .40</td> <td>Player         gp-gs         min         avg         fg-fga         fg%         3fg-fga         3fg%         ft-fta         ft%         off         def         tot         avg         pf         dq         a         tot           Sumner, Danny         5-5         158 31.6         18-62         .29         8-30         .26         14-19         .73         2         16         18         3.6         10         0         6         8           Schneider, David         5-5         158 31.6         18-62         .29         8-30         .26         14-19         .73         2         16         18         3.6         10         0         6         8           Schneider, David         5-5         159 31.8         18-59         .30         10-36         .27         11-13         .84         5         11         16         3.2         10         0         8         7           McCurdy, Sean         5-4         127 25.4         9-23         .39         2-6         .33         10-13         .60         7         6         13         3.3         5         0         2         3           Stein, Peter         5-5         130 26.0</td> <td>Player         gp-gs         min         avg         fg-fg         fg/g         3fg-fg         3fg-fg         3fg-fg         3fg-fg         3fg-fg         ft-ft         ft<ft>ft         ft<ft>ft         ft<ft-ft< th=""></ft-ft<></ft></ft></td> <td>Player         gp-gs         min         avg         fg-fga         fg-fga         3fg-fga         3fg%         ft-fta         ft%         off         def         tot         avg         pf         dq         a         to blk         stl           Sumner, Danny         5-5         158 31.6         18-62         .29         8-30         .26         14-19         .73         2         16         18         3.6         10         0         6         8         3         2           Schneider, David         5-5         159 31.8         18-59         .30         10-36         .27         11-13         .84         5         11         16         3.2         10         0         8         7         1         4           McDowell, Quinn         5-1         148 29.6         14-29         .48         0-6         .00         12-15         .80         7         11         18         3.6         5         0         5         7         0         5           McCurdy, Sean         5-4         127 25.4         9-23         .39         2-6         .33         10-13         .61         1.4         5         11         14         25         5.0<td>Player         gp-gs         min         avg         fg-fga         fg-/sa         stg-fga         stg-fga</td></td>	Player         gp-gs         min         avg         fg-fga         fg%         3fg-fga         3fg%         ft-fta         ft%         off         def           Sumner, Danny         5-5         158 31.6         18-62         .29         8-30         .26         14-19         .73         2         16           Schneider, David         5-5         159 31.8         18-59         .30         10-36         .27         11-13         .84         5         11           McDowell, Quinn         5-1         148 29.6         14-29         .48         0-6         .00         12-15         .80         7         11           McCurdy, Sean         5-4         127 25.4         9-23         .39         2-6         .33         10-13         .76         1         9           Smith, Alex         4-3         61 15.3         8-13         .61         1-2         .50         6-10         .60         7         6           Stein, Peter         5-5         130 26.0         11-27         .40         1-2         .50         6-6         1.000         6         6           Darnell, Chris         2-1         47 23.5         3-7         .42         0-2         .	Player         gp-gs         min         avg         fg-fga         fg%         3fg-fga         3fg%         ft-fta         ft%         off         def         tot           Sumner, Danny         5-5         158 31.6         18-62         .29         8-30         .26         14-19         .73         2         16         18           Schneider, David         5-5         159 31.8         18-59         .30         10-36         .27         11-13         .84         5         11         16           McDowell, Quinn         5-1         148 29.6         14-29         .48         0-6         .00         12-15         .80         7         11         18           McCurdy, Sean         5-4         127 25.4         9-23         .39         2-6         .33         10-13         .76         1         9         10           Smith, Alex         4-3         61 15.3         8-13         .61         1-2         .50         6-10         .60         7         6         13           Stein, Peter         5-5         130 26.0         11-27         .40         1-2         .50         6-6         1.000         6         6         12           D	Playergp-gsminavgfg-fgafg%3fg-fga3fg%ft-ftaft%offdeftotavgSumner, Danny5-51581581.618-62.298-30.2614-19.73216183.6Schneider, David5-515931.818-59.3010-36.2711-13.84511163.2McDowell, Quinn5-114829.614-29.480-6.0012-15.80711183.6McCurdy, Sean5-412725.49-23.392-6.3310-13.7619102.0Smith, Alex4-36115.38-13.611-2.506-10.6076133.3Stein, Peter5-513026.011-27.401-2.506-61.00066122.4Darnell, Chris2-14723.53-7.420-2.002-21.0002240.8Hess, Steven3-0268.72-3.660-0.000-0.002241.3McFadden, Matt5-0377.42-6.330-1.000-0.001230.6Feam5100096-251.3824-89.2766-89.7453971503.0 <td>Player         gp-gs         min         avg         fg-fga         fg%         3fg-fga         3fg%         ft-fta         ft%         off         def         tot         avg         pf           Sumner, Danny         5-5         158 31.6         18-62         .29         8-30         .26         14-19         .73         2         16         18         3.6         10           Schneider, David         5-5         159 31.8         18-59         .30         10-36         .27         11-13         .84         5         11         16         3.2         10           McDowell, Quinn         5-1         148 29.6         14-29         .48         0-6         .00         12-15         .80         7         11         18         3.6         5           McCurdy, Sean         5-4         127 25.4         9-23         .39         2-6         .33         10-13         .60         7         6         13         3.3         5           Smith, Alex         4-3         61 15.3         8-13         .61         1-2         .50         5-11         .45         11         14         25         5.0         17           Brown, Kendrix         5-1<td>Player         gp-gs         min         avg         fg-fga         fg%         3fg-fga         3fg%         ft-fta         ft%         off         def         tot         avg         pf         dq           Sumner, Danny         5-5         158 31.6         18-62         .29         8-30         .26         14-19         .73         2         16         18         3.6         10         0           Schneider, David         5-5         159 31.8         18-59         .30         10-36         .27         11-13         .84         5         11         16         3.2         10         0           McDowell, Quinn         5-1         148 29.6         14-29         .48         0-6         .00         12-15         .80         7         11         18         3.6         5         0           McCurdy, Sean         5-4         127 25.4         9-23         .39         2-6         .33         10-13         .60         7         1         19         10         2.0         13         1           Smith, Alex         4-3         61 15.3         8-13         .61         1-2         .50         6-10         .60         7         6         13<!--</td--><td>Player         gp-gs         min         avg         fg-fga         fg%         3fg-fga         3fg%         ft-fta         ft%         off         def         tot         avg         pf         dq         a           Sumner, Danny         5-5         158&lt;1.6</td>         18-62         .29         8-30         .26         14-19         .73         2         16         18         3.6         10         0         6           Schneider, David         5-5         159&lt;31.8</td>         18-59         .30         10-36         .27         11-13         .84         5         11         16         3.2         10         0         8           McDowell, Quinn         5-1         148&lt;29.6</td> 14-29         .48         0-6         .00         12-15         .80         7         11         18         3.6         5         0         5           McCurdy, Sean         5-4         127         5.4         9-23         .39         2-6         .33         10-13         .61         13         .36         7         16         13         .33         .5         0         2           Smith, Alex         4-3         61         15.2         .40	Player         gp-gs         min         avg         fg-fga         fg%         3fg-fga         3fg%         ft-fta         ft%         off         def         tot         avg         pf           Sumner, Danny         5-5         158 31.6         18-62         .29         8-30         .26         14-19         .73         2         16         18         3.6         10           Schneider, David         5-5         159 31.8         18-59         .30         10-36         .27         11-13         .84         5         11         16         3.2         10           McDowell, Quinn         5-1         148 29.6         14-29         .48         0-6         .00         12-15         .80         7         11         18         3.6         5           McCurdy, Sean         5-4         127 25.4         9-23         .39         2-6         .33         10-13         .60         7         6         13         3.3         5           Smith, Alex         4-3         61 15.3         8-13         .61         1-2         .50         5-11         .45         11         14         25         5.0         17           Brown, Kendrix         5-1 <td>Player         gp-gs         min         avg         fg-fga         fg%         3fg-fga         3fg%         ft-fta         ft%         off         def         tot         avg         pf         dq           Sumner, Danny         5-5         158 31.6         18-62         .29         8-30         .26         14-19         .73         2         16         18         3.6         10         0           Schneider, David         5-5         159 31.8         18-59         .30         10-36         .27         11-13         .84         5         11         16         3.2         10         0           McDowell, Quinn         5-1         148 29.6         14-29         .48         0-6         .00         12-15         .80         7         11         18         3.6         5         0           McCurdy, Sean         5-4         127 25.4         9-23         .39         2-6         .33         10-13         .60         7         1         19         10         2.0         13         1           Smith, Alex         4-3         61 15.3         8-13         .61         1-2         .50         6-10         .60         7         6         13<!--</td--><td>Player         gp-gs         min         avg         fg-fga         fg%         3fg-fga         3fg%         ft-fta         ft%         off         def         tot         avg         pf         dq         a           Sumner, Danny         5-5         158&lt;1.6</td>         18-62         .29         8-30         .26         14-19         .73         2         16         18         3.6         10         0         6           Schneider, David         5-5         159&lt;31.8</td> 18-59         .30         10-36         .27         11-13         .84         5         11         16         3.2         10         0         8           McDowell, Quinn         5-1         148<29.6	Player         gp-gs         min         avg         fg-fga         fg%         3fg-fga         3fg%         ft-fta         ft%         off         def         tot         avg         pf         dq           Sumner, Danny         5-5         158 31.6         18-62         .29         8-30         .26         14-19         .73         2         16         18         3.6         10         0           Schneider, David         5-5         159 31.8         18-59         .30         10-36         .27         11-13         .84         5         11         16         3.2         10         0           McDowell, Quinn         5-1         148 29.6         14-29         .48         0-6         .00         12-15         .80         7         11         18         3.6         5         0           McCurdy, Sean         5-4         127 25.4         9-23         .39         2-6         .33         10-13         .60         7         1         19         10         2.0         13         1           Smith, Alex         4-3         61 15.3         8-13         .61         1-2         .50         6-10         .60         7         6         13 </td <td>Player         gp-gs         min         avg         fg-fga         fg%         3fg-fga         3fg%         ft-fta         ft%         off         def         tot         avg         pf         dq         a           Sumner, Danny         5-5         158&lt;1.6</td> 18-62         .29         8-30         .26         14-19         .73         2         16         18         3.6         10         0         6           Schneider, David         5-5         159<31.8	Player         gp-gs         min         avg         fg-fga         fg%         3fg-fga         3fg%         ft-fta         ft%         off         def         tot         avg         pf         dq         a           Sumner, Danny         5-5         158<1.6	Player         gp-gs         min         avg         fg-fga         fg%         3fg-fga         3fg%         ft-fta         ft%         off         def         tot         avg         pf         dq         a         tot           Sumner, Danny         5-5         158 31.6         18-62         .29         8-30         .26         14-19         .73         2         16         18         3.6         10         0         6         8           Schneider, David         5-5         158 31.6         18-62         .29         8-30         .26         14-19         .73         2         16         18         3.6         10         0         6         8           Schneider, David         5-5         159 31.8         18-59         .30         10-36         .27         11-13         .84         5         11         16         3.2         10         0         8         7           McCurdy, Sean         5-4         127 25.4         9-23         .39         2-6         .33         10-13         .60         7         6         13         3.3         5         0         2         3           Stein, Peter         5-5         130 26.0	Player         gp-gs         min         avg         fg-fg         fg/g         3fg-fg         3fg-fg         3fg-fg         3fg-fg         3fg-fg         ft-ft         ft <ft>ft         ft<ft>ft         ft<ft-ft< th=""></ft-ft<></ft></ft>	Player         gp-gs         min         avg         fg-fga         fg-fga         3fg-fga         3fg%         ft-fta         ft%         off         def         tot         avg         pf         dq         a         to blk         stl           Sumner, Danny         5-5         158 31.6         18-62         .29         8-30         .26         14-19         .73         2         16         18         3.6         10         0         6         8         3         2           Schneider, David         5-5         159 31.8         18-59         .30         10-36         .27         11-13         .84         5         11         16         3.2         10         0         8         7         1         4           McDowell, Quinn         5-1         148 29.6         14-29         .48         0-6         .00         12-15         .80         7         11         18         3.6         5         0         5         7         0         5           McCurdy, Sean         5-4         127 25.4         9-23         .39         2-6         .33         10-13         .61         1.4         5         11         14         25         5.0 <td>Player         gp-gs         min         avg         fg-fga         fg-/sa         stg-fga         stg-fga</td>	Player         gp-gs         min         avg         fg-fga         fg-/sa         stg-fga         stg-fga

Att.

2318

1023

2077

3682

2437

TEAM STATISTICS	W&M	OPP	_	Date	Opponent	
CORING	282	321	*	12/06/08	VCU	I
Points per game	56.4	64.2	*	01/03/09	at Northeastern	L
Scoring margin	-7.8	-	*	1/5/09	OLD DOMINION	L
FIELD GOALS-ATT	96-251	108-245	*	01/07/08	at UNC Wilmington JAMES MADISON	v
Field goal pct	.382	.441		1/10/09	JAMES MADISON	L
3 POINT FG-ATT	24-89	46-110	*	= Conferen	ce game	
3-point FG pct	.270	.418			nanksgiving Classic (Lynchb	urg, Va
3-pt FG made per gam	4.8	9.2				
FREE THROWS-ATT	66-89	59-76				
Free throw pct	.742	.776				
F-Throws made per ga	13.2	11.8				
REBOUNDS	150	164				
Rebounds per game	30.0	32.8				
Rebounding margin	-2.8	-				
ASSISTS	54	71				
Assists per game	10.8	14.2				
TURNOVERS	69	75				
Turnovers per game	13.8	15.0				
Turnover margin	+1.2	-				
Assist/turnover ratio	0.8	0.9				
STEALS	31	29				
Steals per game	6.2	5.8				
BLOCKS	13	22				
Blocks per game	2.6	4.4				
ATTENDANCE	6832	4705				
Home games-Avg/Gam	3-2277	2-2352				
Neutral site-Avg/Game	-	0-0				

Opponents

145 176 321

# 2008-09 William & Mary Men's Basketball William and Mary Team Game-by-Game Comparison (as of Jan 10, 2009) Conference games

Note: Game totals are displayed in the format TEAM/OPPONENT for each category

# 2008-09 William & Mary Men's Basketball William and Mary Team Game-by-Game (as of Jan 10, 2009) All games

# TEAM STATISTICS

				Tota	ı	3-Point	ers	Free thr	ows	I	Rebou	unds						
Opponent	Date	Score		fg-fga	pct	3fg-fga	pct	ft-fta	pct	off	def	tot avg	pf	а	t/o	blk	stl	pts avg
at Penn State	11/14/	51-65	L	20-52	.38	7-25	.28	4-7	.57	9	18	27 27.0	14	15	15	0	6	51 51.0
at Ohio University	11/16/	55-74	L	21-49	.42	3-13	.23	10-15	.66	9	20	29 28.0	16	8	19	4	7	55 53.0
NORFOLK STATE	11/19/	74-58	W	25-47	.53	10-23	.43	14-20	.70	7	29	36 30.7	13	18	18	2	5	74 60.0
NAVY	11/22/	99-102	Lot	35-74	.47	14-34	.41	15-22	.68	8	32	40 33.0	26	20	17	3	7	99 69.8
RADFORD	11/25/	73-53	W	19-47	.40	7-20	.35	28-32	.87	8	22	30 32.4	20	15	10	1	9	73 70.4
vs South Carolina Stat	11/28/	74-63	W	26-54	.48	10-26	.38	12-20	.60	13	25	38 33.3	18	18	13	2	3	74 71.0
at Liberty	11/29/	74-80	Lot	27-70	.38	13-46	.28	7-9	.77	23	26	49 35.6	27	23	20	2	4	74 71.4
at Loyola	12/02/	61-64	L	22-59	.37	7-23	.30	10-18	.55	16	18	34 35.4	15	15	9	3	8	61 70.1
VCU	12/06/	50-66	L	18-55	.32	4-19	.21	10-18	.55	17	21	38 35.7	12	13	14	2	6	50 67.9
HAVERFORD	12/20/	83-50	W	33-62	.53	7-23	.30	10-19	.52	16	23	39 36.0	9	23	12	2	16	83 69.4
HARVARD	12/31/	67-54	W	24-55	.43	4-11	.36	15-21	.71	17	33	50 37.3	13	14	19	3	1	67 69.2
at Northeastern	01/03/	44-60	L	13-38	.34	3-13	.23	15-19	.78	5	18	23 36.1	16	8	13	2	4	44 67.1
OLD DOMINION	1/5/09	50-62	L	17-46	.37	7-18	.38	9-13	.69	7	19	26 35.3	14	8	15	2	6	50 65.8
at UNC Wilmington	01/07/	73-59	W	27-47	.57	5-12	.41	14-16	.87	5	19	24 34.5	12	14	12	5	5	73 66.3
JAMES MADISON	1/10/0	65-74	L	21-65	.32	5-27	.18	18-23	.78	19	20	39 34.8	25	11	15	2	10	65 66.2
William and Mary		993		348-820	.424	106-333	.318	191-272	.702	179	343	522 34.8	250	223	221	35	97	993 66.2
Opponents		984		355-818	.434	108-304	.355	166-238	.697	163	334	497 33.1	281	196	220	53	105	984 65.6

Games played: 15 Points/game: 66.2 FG Pct: 42.4 3FG Pct: 31.8 FT Pct: 70.2 Rebounds/game: 34.8 Assists/game: 14.9 Turnovers/game: 14.7 Assist/turnover ratio: 1.0 Steals/game: 6.5 Blocks/game: 2.3

# 2008-09 William & Mary Men's Basketball William and Mary Game-by-Game Points-Rebounds-Assists (as of Jan 10, 2009) All games

			00	01	02	03	04	12	15
Opponent	Date	Score	HESS,STEV	E BROWN, KEN S	CHNEIDER,	DARNELL,C	SMITH, ALEX	MCFADDEN,	STEIN,PETE
at Penn State	11/14/08	51-65	L 2-0-0	2-0-0	9-0-1	6-2-3	DNP	0-0-0	8-5-3
at Ohio University	11/16/08	55-74	L 0-0-0	0-3-5	5-2-0	4-3-0	DNP	6-0-0	2-3-1
NORFOLK STATE	11/19/08	74-58 v	v DNP	8-4-3	20-1-6	2-6-6	DNP	8-3-0	8-6-1
NAVY	11/22/08	99-10 Lo	o 0-0-1	1-6-5	31-3-4	4-5-1	DNP	5-2-5	11-4-1
RADFORD	11/25/08	73-53 v	v 6-3-0	2-4-1	16-0-6	14-7-3	DNP	1-2-0	8-2-3
vs South Carolina State	11/28/08	74-63 v	v 2-1-0	3-5-4	22-5-4	3-7-2	DNP	2-2-4	2-3-0
at Liberty	11/29/08	74-80 Lo	DNP	1-4-1	23-5-7	8-7-4	DNP	0-2-2	0-4-0
at Loyola	12/02/08	61-64	L 0-0-0	7-6-1	2-0-2	0-2-0	DNP	2-1-2	16-5-3
VCU	12/06/08	50-66	L DNP	2-3-2	10-4-4	8-5-2	DNP	0-0-0	9-11-1
HAVERFORD	12/20/08	83-50 v	v 0-4-0	DNP	11-4-5	4-5-4	16-4-0	7-2-1	10-2-2
HARVARD	12/31/08	67-54 v	v DNP	3-5-2	16-5-3	11-7-2	10-7-0	7-1-0	4-8-5
at Northeastern	01/03/09	44-60	L DNP	3-0-0	2-2-2	0-3-0	2-2-1	0-0-0	6-4-1
OLD DOMINION	1/5/09	50-62	∟ 0-2-1	0-2-0	17-3-0	DNP	6-2-0	2-1-1	2-4-1
at UNC Wilmington	01/07/08	73-59 v	v 2-2-1	7-1-1	17-4-0	DNP	9-2-1	2-2-3	4-2-2
JAMES MADISON	1/10/09	65-74	L 2-0-0	10-6-0	11-3-2	DNP	6-7-0	0-0-0	7-4-2

			20	22	24	45
Opponent	Date	Score N	ICDOWELL,	, SUMNER,DA I	MCCURDY,S	KITTS,MARC
at Penn State	11/14/08	51-65 ∟	5-2-1	15-5-0	2-6-7	2-4-0
at Ohio University	11/16/08	55-74 L	11-4-0	12-5-0	10-2-1	5-4-1
NORFOLK STATE	11/19/08	74-58 w	2-2-0	24-5-1	DNP	2-3-1
NAVY	11/22/08	<b>99-10</b> LO	13-5-1	30-11-1	DNP	4-2-1
RADFORD	11/25/08	73-53 w	3-1-1	21-6-1	DNP	2-3-0
vs South Carolina State	11/28/08	74-63 w	9-3-0	20-5-1	DNP	11-4-3
at Liberty	11/29/08	74-80 lo	11-7-4	23-6-3	DNP	8-6-2
at Loyola	12/02/08	61-64 L	7-4-0	18-4-3	3-3-3	6-4-1
VCU	12/06/08	50-66 L	1-3-2	18-1-1	0-2-1	2-2-0
HAVERFORD	12/20/08	83-50 w	9-8-2	14-3-1	10-3-8	2-2-0
HARVARD	12/31/08	67-54 w	13-10-1	3-3-0	DNP	0-2-1
at Northeastern	01/03/09	44-60 L	12-4-1	14-5-1	5-1-2	0-0-0
OLD DOMINION	1/5/09	50-62 L	7-3-0	3-1-1	13-4-4	0-1-0
at UNC Wilmington	01/07/08	73-59 w	12-3-1	7-3-2	9-3-3	4-0-0
JAMES MADISON	1/10/09	65-74 L	8-5-1	16-8-1	3-0-5	2-1-0

#### 2008-09 William & Mary Men's Basketball William and Mary Season Box - Average per 40 Minutes (as of Jan 10, 2009) All games

##	Player	min	fgm	fga	pct	3fgm	3fga	pct	ftm	fta	pct	oreb	dreb	treb	pf	а	to	blk	stl	pts
01	Brown, Kendrix	40	2.3	6.6	.356	0.7	1.9	.385	1.8	2.8	.632	2.0	5.1	7.2	3.6	3.6	3.1	0.6	1.6	7.2
03	Darnell, Chris	40	2.7	6.3	.420	0.9	3.4	.259	1.9	2.0	.938	2.7	4.8	7.5	3.5	3.4	2.4	0.5	0.5	8.1
00	Hess, Steven	40	4.4	9.5	.462	0.0	0.0	.000	1.5	1.5	1.00	5.1	3.6	8.7	7.3	2.2	4.4	2.2	2.2	10.2
45	Kitts, Marcus	40	5.5	11.2	.489	0.0	0.0	.000	1.5	5.0	.300	4.8	4.8	9.5	5.0	2.5	4.0	1.2	1.8	12.5
24	McCurdy, Sean	40	3.2	6.8	.463	0.7	2.0	.333	2.2	2.8	.765	0.8	3.2	4.0	3.7	5.7	4.8	0.0	2.0	9.2
20	McDowell, Quinn	40	4.7	9.1	.517	0.5	2.5	.208	2.9	3.6	.824	2.6	4.1	6.7	1.7	1.6	1.8	0.0	1.0	12.9
12	McFadden, Matt	40	3.3	8.5	.391	0.9	3.7	.250	0.2	0.6	.333	0.7	2.6	3.3	1.5	3.3	4.1	0.4	1.3	7.8
02	Schneider, David	40	4.9	14.9	.332	3.3	10.3	.326	3.7	4.1	.885	0.6	2.6	3.3	3.0	3.7	1.6	0.2	1.6	16.9
04	Smith, Alex	40	7.2	10.8	.667	0.9	1.3	.667	6.7	9.9	.682	5.8	4.9	10.8	3.6	0.9	1.8	0.0	1.3	22.0
15	Stein, Peter	40	3.9	8.0	.480	0.3	1.3	.250	2.4	3.3	.710	2.3	4.9	7.2	4.9	2.8	3.6	0.9	1.1	10.4
22	Sumner, Danny	40	6.7	16.0	.420	2.6	7.2	.355	2.4	4.3	.554	1.2	4.3	5.5	2.2	1.3	2.2	0.5	0.8	18.4
	Total	40	22.3	52.5	.424	6.8	21.3	.318	12.2	17.4	.702	11.5	22.0	33.4	16.0	14.	14.	2.2	6.2	63.6
	Opponents	40	22.7	52.4	.434	6.9	19.5	.355	10.6	15.2	.697	10.4	21.4	31.8	18.0	12.	14.	3.4	6.7	63.0

Note: All statistics are pro-rated based on an average per 40-minute game.

#### 2008-09 William & Mary Men's Basketball William and Mary Combined Team Statistics (as of Jan 10, 2009) Home games

RECORD:	OVERALL	HOME	AWAY	NEUTRAL
ALL GAMES	4-4	4-4	0-0	0-0
CONFERENCE	0-3	0-3	0-0	0-0
NON-CONFERENCE	4-1	4-1	0-0	0-0

		1		Tota		3-Po	int	F-Thro			Rebou	undo									
	Diama						-			-						_			- 11		
##	Player	gp-gs	min av	g fg-fga	īg%	3fg-fga	31 <b>g%</b>	ft-fta	ft%	off	def	τοτ	avg	pr	dq	а	το	blk	Sti	pts	avg
02	Schneider, David	8-8	289 36.	1 39-112	.34	25-73	.34	29-32	.90	5	18	23	2.9	15	0	30	9	2	13	132	16.5
22	Sumner, Danny	8-8	271 33.	9 47-111	.42	17-47	.36	18-31	.58	8	30	38	4.8	18	0	7	14	3	6	129	16.1
04	Smith, Alex	4-2	65 16.	3 11-18	.61	1-2	.50	15-20	.75	11	9	20	5.0	6	0	0	2	0	3	38	9.5
15	Stein, Peter	8-8	198 24.	8 22-44	.50	3-8	.37	12-21	.57	12	29	41	5.1	24	2	16	19	3	7	59	7.4
03	Darnell, Chris	6-5	170 28.	3 14-27	.51	2-9	.22	13-14	.92	10	25	35	5.8	15	0	18	12	1	2	43	7.2
20	McDowell, Quinn	8-1	19924.	9 18-43	.41	2-13	.15	18-23	.78	14	23	37	4.6	11	0	8	12	0	5	56	7.0
24	McCurdy, Sean	4-3	9924.	8 9-17	.52	2-6	.33	6-7	.85	2	7	9	2.3	9	1	18	13	0	8	26	6.5
12	McFadden, Matt	8-0	124 15.	5 12-28	.42	5-13	.38	1-2	.50	2	9	11	1.4	4	0	7	13	2	3	30	3.8
01	Brown, Kendrix	7-5	156 22.	3 9-25	.36	1-4	.25	7-12	.58	10	20	30	4.3	13	0	13	14	4	8	26	3.7
45	Kitts, Marcus	8-0	67 8.	4 7-16	.43	0-0	.00	0-6	.00	8	8	16	2.0	9	0	3	9	2	2	14	1.8
00	Hess, Steven	5-0	36 7.	2 4-10	.40	0-0	.00	0-0	.00	6	3	9	1.8	7	0	2	1	0	3	8	1.6
	Team									11	18	29		1			2				
	Total	8	1675	192-451	.42	58-175	.33	119-168	.70	99	199	298	37.2	132	3	122	120	17	60	561	70.1
	Opponents	8	1675	185-439	.42	64-168	.38	85-120	.70	80	184	264	33.0	158	3	108	129	32	54	519	64.9

561

TEAM STATISTICS	W&M	OPP
SCORING	561	519
Points per game	70.1	64.9
Scoring margin	+5.3	-
FIELD GOALS-ATT	192-451	185-439
Field goal pct	.426	.421
3 POINT FG-ATT	58-175	64-168
3-point FG pct	.331	.381
3-pt FG made per gam	7.3	8.0
FREE THROWS-ATT	119-168	85-120
Free throw pct	.708	.708
F-Throws made per ga	14.9	10.6
REBOUNDS	298	264
Rebounds per game	37.2	33.0
Rebounding margin	+4.3	-
ASSISTS	122	108
Assists per game	15.3	13.5
TURNOVERS	120	129
Turnovers per game	15.0	16.1
Turnover margin	+1.1	-
Assist/turnover ratio	1.0	0.8
STEALS	60	54
Steals per game	7.5	6.8
BLOCKS	17	32
Blocks per game	2.1	4.0
ATTENDANCE	14440	0
Home games-Avg/Gam	8-1805	0-0
Neutral site-Avg/Game	-	0-0
Score by Periods 1st 2		2 OT3 Tota
Score by Ferrous 1st 2		2013 100

William and Mary 249 279 9 11 13

Opponents 223 260 9 11 16 519

_	Date	Opponent		Score	Att.
	11/19/08	NORFOLK STATE	W	74-58	2022
	11/22/08	NAVY	Lot	99-102	1867
	11/25/08	RADFORD	W	73-53	665
*	12/06/08	VCU	L	50-66	2318
	12/20/08	HAVERFORD	W	83-50	971
	12/31/08	HARVARD	W	67-54	2083
*	1/5/09	OLD DOMINION	L	50-62	2077
*	1/10/09	JAMES MADISON	L	65-74	2437

\* = Conference game

^ = Liberty Thanksgiving Classic (Lynchburg, Va.)

#### 2008-09 William & Mary Men's Basketball William and Mary Combined Team Statistics (as of Jan 10, 2009) Away games

RECORD:	OVERALL	HOME	AWAY	NEUTRAL
ALL GAMES	1-5	0-0	1-5	0-0
CONFERENCE	1-1	0-0	1-1	0-0
NON-CONFERENCE	0-4	0-0	0-4	0-0

		1																			
				Tota		3-Poi	nt	F-Thr	ow	F	Rebou	inds									
##	Player	gp-gs	min avg	fg-fga	fg%	3fg-fga	3fg%	ft-fta	ft%	off	def	tot	avg	pf	dq	а	to	blk	stl	pts	avg
22	Sumner, Danny	6-6	213 35.5	32-81	.39	13-39	.33	12-20	.60	6	22	28	4.7	8	0	9	9	3	4	89	14.8
02	Schneider, David	6-6	178 29.7	17-64	.26	12-48	.25	12-13	.92	3	10	13	2.2	20	1	12	10	0	6	58	9.7
20	McDowell, Quinn	6-0	160 26.7	23-38	.60	3-10	.30	9-10	.90	10	14	24	4.0	3	0	7	4	0	4	58	9.7
15	Stein, Peter	6-6	155 25.8	13-29	.44	0-3	.00	10-10	1.000	9	14	23	3.8	18	0	10	13	5	3	36	6.0
24	McCurdy, Sean	5-4	141 28.2	10-24	.41	2-6	.33	7-10	.70	3	12	15	3.0	13	0	16	16	0	4	29	5.8
04	Smith, Alex	2-1	24 12.0	5-6	.83	1-1	1.000	0-2	.00	2	2	4	2.0	2	0	2	2	0	0	11	5.5
45	Kitts, Marcus	6-0	77 12.8	11-24	.45	0-0	.00	3-9	.33	9	9	18	3.0	8	1	4	7	2	5	25	4.2
03	Darnell, Chris	5-5	122 24.4	6-19	.31	4-14	.28	2-2	1.000	8	9	17	3.4	12	1	7	6	3	2	18	3.6
01	Brown, Kendrix	6-2	93 15.5	6-15	.40	3-7	.42	5-7	.71	2	12	14	2.3	10	0	8	6	0	3	20	3.3
12	McFadden, Matt	6-0	71 11.8	5-12	.41	0-4	.00	0-1	.00	1	4	5	0.8	3	0	7	8	0	3	10	1.7
00	Hess, Steven	4-0	16 4.0	2-3	.66	0-0	.00	0-0	.00	1	1	2	0.5	3	0	1	5	3	0	4	1.0
	Team									13	10	23					2				
	Total	6	1250	130-315	.41	38-132	.28	60-84	.71	67	119	1863	31.0	100	3	83	88	16	34	358	59.7
	Opponents	6	1250	144-326	.44	41-124	.33	73-102	.71	75	129	204	34.0	103	3	73	79	19	43	402	67.0
	-	Ū					-			• ·					-			-	-		

TEAM STATISTICS	W&M	OPP
SCORING	358	402
Points per game	59.7	67.0
Scoring margin	-7.3	-
FIELD GOALS-ATT	130-315	144-326
Field goal pct	.413	.442
3 POINT FG-ATT	38-132	41-124
3-point FG pct	.288	.331
3-pt FG made per gam	n 6.3	6.8
FREE THROWS-ATT	60-84	73-102
Free throw pct	.714	.716
F-Throws made per ga	a 10.0	12.2
REBOUNDS	186	204
Rebounds per game	31.0	34.0
Rebounding margin	-3.0	-
ASSISTS	83	73
Assists per game	13.8	12.2
TURNOVERS	88	79
Turnovers per game	14.7	13.2
Turnover margin	-1.5	-
Assist/turnover ratio	0.9	0.9
STEALS	34	43
Steals per game	5.7	7.2
BLOCKS	16	19
Blocks per game	2.7	3.2
ATTENDANCE	0	19028
Home games-Avg/Gar		6-3171
Neutral site-Avg/Game	) -	0-0
Score by Periods 1st	t 2nd OT O	T2 Totals
William and Mary 144	200 11	3 358

182 200 11 9

402

Opponents

_	Date	Opponent		Score	Att.
	11/14/08	at Penn State	L	51-65	8026
	11/16/08	at Ohio University	L	55-74	3846
۸	11/29/08	at Liberty	Lot	74-80	934
	12/02/08	at Loyola	L	61-64	1517
*	01/03/09	at Northeastern	L	44-60	1023
*	01/07/08	at UNC Wilmington	W	73-59	3682

# 2008-09 William & Mary Men's Basketball William and Mary Combined Team Statistics (as of Jan 10, 2009) Games won

RECORD:	OVERALL	HOME	AWAY	NEUTRAL
ALL GAMES	6-0	4-0	1-0	1-0
CONFERENCE	1-0	0-0	1-0	0-0
NON-CONFERENCE	5-0	4-0	0-0	1-0

		г																			
				Tota	1	3-Poi	int	F-Thr	ow	F	lepor	unds									
##	Player	gp-gs	min avg	fg-fga	fg%	3fg-fga	3fg%	ft-fta	ft%	off	def	tot	avg	pf	dq	а	to	blk	stl	pts	avg
02	Schneider, David	6-6	204 34.0	29-69	.42	17-41	.41	27-30	.90	1	18	19	3.2	12	0	24	7	1	9	102	17.0
22	Sumner, Danny	6-6	185 30.8	3 34-70	.48	11-28	.39	10-22	.45	6	19	25	4.2	7	0	6	18	2	4	89	14.8
04	Smith, Alex	3-1	41 13.7	′ 12-15	.80	2-2	1.000	9-12	.75	7	6	13	4.3	4	0	1	2	0	2	35	11.7
24	McCurdy, Sean	2-2	58 29.0	) 6-12	.50	1-4	.25	6-8	.75	3	3	6	3.0	2	0	11	4	0	4	19	9.5
20	McDowell, Quinn	6-0	135 22.5	5 18-30	.60	1-8	.12	11-13	.84	8	19	27	4.5	7	0	5	10	0	5	48	8.0
03	Darnell, Chris	5-5	131 26.2	2 11-24	.45	3-11	.27	9-10	.90	10	22	32	6.4	12	0	17	10	1	2	34	6.8
15	Stein, Peter	6-6	145 24.2	2 14-25	.56	1-4	.25	7-8	.87	4	19	23	3.8	16	0	13	8	4	4	36	6.0
01	Brown, Kendrix	5-4	11923.8	3 6-18	.33	3-6	.50	8-12	.66	4	15	19	3.8	5	0	11	7	2	3	23	4.6
12	McFadden, Matt	6-0	102 17.0	) 11-23	.47	4-11	.36	1-2	.50	2	10	12	2.0	4	0	8	12	1	3	27	4.5
45	Kitts, Marcus	6-0	58 9.7	9-17	.52	0-0	.00	3-9	.33	6	8	14	2.3	8	0	5	2	2	2	21	3.5
00	Hess, Steven	4-0	21 5.3	3 4-9	.44	0-0	.00	2-2	1.000	6	4	10	2.5	7	0	1	2	2	1	10	2.5
	Team									9	8	17		1			2				
	Total	6	1200	154-312	.49	43-115	.37	93-128	.72	66	151	2173	36.2	85	0	102	84	15	39	444	74.0
	Opponents	6	1200	133-329	.40	34-110	.30	37-62	.59	60	113	1732	28.8	117	4	72	93	14	46	337	56.2

TEAM STATISTICS	W&M	OPP
SCORING	444	337
Points per game	74.0	56.2
Scoring margin	+17.8	-
FIELD GOALS-ATT	154-312	133-329
Field goal pct	.494	.404
3 POINT FG-ATT	43-115	34-110
3-point FG pct	.374	.309
3-pt FG made per gam	7.2	5.7
FREE THROWS-ATT	93-128	37-62
Free throw pct	.727	.597
F-Throws made per ga	15.5	6.2
REBOUNDS	217	173
Rebounds per game	36.2	28.8
Rebounding margin	+7.3	-
ASSISTS	102	72
Assists per game	17.0	12.0
TURNOVERS	84	93
Turnovers per game	14.0	15.5
Turnover margin	+1.5	-
Assist/turnover ratio	1.2	0.8
STEALS	39	46
Steals per game	6.5	7.7
BLOCKS	15	14
Blocks per game	2.5	2.3
ATTENDANCE	5741	4746
Home games-Avg/Gam	4-1435	1-3682
Neutral site-Avg/Game	-	1-1064

_	Date	Opponent		Score	Att.
	11/19/08	NORFOLK STATE	W	74-58	2022
	11/25/08	RADFORD	W	73-53	665
۸	11/28/08	vs South Carolina State	W	74-63	1064
	12/20/08	HAVERFORD	W	83-50	971
	12/31/08	HARVARD	W	67-54	2083
*	01/07/08	at UNC Wilmington	W	73-59	3682

Score by Periods	1st	2nd	<b>Totals</b>
William and Mary	199	245	444
Opponents	166	171	337

#### 2008-09 William & Mary Men's Basketball William and Mary Combined Team Statistics (as of Jan 10, 2009) Games lost

RECORD:	OVERALL	HOME	AWAY	NEUTRAL
ALL GAMES	0-9	0-4	0-5	0-0
CONFERENCE	0-4	0-3	0-1	0-0
NON-CONFERENCE	0-5	0-1	0-4	0-0

		I																			
				Tota		3-Po	int	F-Thr	ow	F	Rebou	unds									
##	Player	gp-gs	min avg	fg-fga	fg%	3fg-fga	3fg%	ft-fta	ft%	off	def	tot	avg	pf	dq	а	to	blk	stl	pts	avg
22	Sumner, Danny	9-9	332 36.9	53-137	.38	22-65	.33	21-34	.61	9	37	46	5.1	21	0	11	11	5	6	149	16.6
02	Schneider, David	9-9	298 33.1	33-118	.28	25-88	.28	19-22	.86	7	15	22	2.4	26	1	22	13	1	11	110	12.2
20	McDowell, Quinn	9-1	247 27.4	27-57	.47	4-16	.25	17-21	.81	17	20	37	4.1	9	0	10	7	0	5	75	8.3
15	Stein, Peter	9-9	228 25.3	22-50	.44	2-8	.25	15-23	.65	17	27	44	4.9	30	2	13	26	4	6	61	6.8
24	McCurdy, Sean	7-5	182 26.0	13-29	.44	3-8	.37	7-9	.77	2	16	18	2.6	20	1	23	25	0	8	36	5.1
04	Smith, Alex	3-2	48 16.0	4-9	.44	0-1	.00	6-10	.60	6	5	11	3.7	4	0	1	2	0	1	14	4.7
03	Darnell, Chris	7-6	185 26.4	10-26	.38	4-16	.25	6-6	1.000	11	16	27	3.9	16	1	10	9	3	2	30	4.3
45	Kitts, Marcus	9-0	102 11.3	13-28	.46	0-0	.00	3-11	.27	13	11	24	2.7	12	1	5	14	3	5	29	3.2
01	Brown, Kendrix	9-4	155 17.2	10-27	.37	2-7	.28	4-7	.57	10	20	30	3.3	20	0	14	14	2	8	26	2.9
12	McFadden, Matt	9-0	114 12.7	7-23	.30	1-9	.11	0-1	.00	2	4	6	0.7	4	0	10	10	1	4	15	1.7
00	Hess, Steven	6-0	34 5.7	2-4	.50	0-0	.00	0-0	.00	1	1	2	0.3	3	0	2	4	1	2	4	0.7
	Team									18	20	38					2				
	Total	9	1925	194-508	.38	63-218	.28	98-144	.68	113	192	305	33.9	165	6	121	137	20	58	549	61.0
	Opponents	9	1925	222-489	.45	74-194	.38	129-176	5 .73	103	221	324	36.0	164	3	124	127	39	59	647	71.9

TEAM STATISTICS	OPP							
SCORING	549	647						
Points per game	61.0	71.9						
Scoring margin	-10.9	-						
FIELD GOALS-ATT	194-508	222-489						
Field goal pct	.382	.454						
3 POINT FG-ATT	63-218	74-194						
3-point FG pct	.289	.381						
3-pt FG made per gam	7.0	8.2						
FREE THROWS-ATT	98-144	129-176						
Free throw pct	.681	.733						
F-Throws made per ga	10.9	14.3						
REBOUNDS	305	324						
Rebounds per game	33.9	36.0						
Rebounding margin	-2.1	-						
ASSISTS	121	124						
Assists per game	13.4	13.8						
TURNOVERS	137	127						
Turnovers per game	15.2	14.1						
Turnover margin	-1.1	-						
Assist/turnover ratio	0.9	1.0						
STEALS	58	59						
Steals per game	6.4	6.6						
BLOCKS	20	39						
Blocks per game	2.2	4.3						
ATTENDANCE	8699	15346						
Home games-Avg/Gam	4-2175	5-3069						
Neutral site-Avg/Game	-	0-0						
Score by Periods 1st 2nd OT OT2 OT3 Totals								

	Date	Opponent		Score	Att.
	11/14/08	at Penn State	L	51-65	8026
	11/16/08	at Ohio University	L	55-74	3846
	11/22/08	NAVY	Lot	99-102	1867
۸	11/29/08	at Liberty	Lot	74-80	934
	12/02/08	at Loyola	L	61-64	1517
*	12/06/08	VCU	L	50-66	2318
*	01/03/09	at Northeastern	L	44-60	1023
*	1/5/09	OLD DOMINION	L	50-62	2077
*	1/10/09	JAMES MADISON	L	65-74	2437

\* = Conference game

^ = Liberty Thanksgiving Classic (Lynchburg, Va.)

Coold by I chicao	TOU LING	01012	0.0	Iotaio
William and Mary	229 273	20 14	13	549
Opponents	266 325	20 20	16	647

#### 2008-09 William & Mary Men's Basketball William and Mary Combined Team Statistics (as of Jan 10, 2009) Last Three Games

RECORD:	OVERALL	HOME	AWAY	NEUTRAL
ALL GAMES	1-2	0-2	1-0	0-0
CONFERENCE	1-2	0-2	1-0	0-0
NON-CONFERENCE	0-0	0-0	0-0	0-0

		]		Tota	1	3-Poi	int	F-Thr	ow	Rebounds											
##	Player	gp-gs	min avg			3fg-fga	-	ft-fta	ft%	off	def	tot a	avg	pf	dq	а	to	blk	stl	pts	avg
02	Schneider, David	3-3	96 32.0	13-37	.35	8-25	.32	11-13	.84	2	8	10	3.3	8	0	2	3	1	2	45	15.0
20	McDowell, Quinn	3-0	97 32.3	10-21	.47	0-5	.00	7-9	.77	5	6	11 🗧	3.7	5	0	2	6	0	2	27	9.0
22	Sumner, Danny	3-3	90 30.0	10-36	.27	5-16	.31	1-2	.50	2	10	12	4.0	6	0	4	7	1	1	26	8.7
24	McCurdy, Sean	3-3	80 26.7	7-15	.46	1-4	.25	10-13	.76	1	6	7	2.3	7	1	12	9	0	5	25	8.3
04	Smith, Alex	3-3	50 16.7	7-11	.63	1-2	.50	6-8	.75	6	5	11 🗧	3.7	4	0	1	2	0	1	21	7.0
01	Brown, Kendrix	3-0	48 16.0	5-9	.55	1-2	.50	6-6	1.000	4	5	9	3.0	4	0	1	2	1	3	17	5.7
15	Stein, Peter	3-3	7324.3	6-16	.37	1-2	.50	0-1	.00	4	6	10	3.3	11	1	5	7	3	2	13	4.3
45	Kitts, Marcus	3-0	13 4.3	3-5	.60	0-0	.00	0-0	.00	1	1	2	0.7	2	0	0	2	1	1	6	2.0
12	McFadden, Matt	3-0	27 9.0	2-5	.40	0-1	.00	0-0	.00	1	2	3	1.0	0	0	4	1	0	2	4	1.3
00	Hess, Steven	3-0	26 8.7	2-3	.66	0-0	.00	0-0	.00	2	2	4	1.3	4	0	2	1	2	2	4	1.3
	Team									3	7	10					2				
	Total	3	600	65-158	.41	17-57	.29	41-52	.78	31	58	892	9.7	51	2	33	42	9	21	188	62.7
	Opponents	3	600	63-150	.42	28-70	.40	41-50	.82	36	68	1043	4.7	56	1	47	53	11	15	195	65.0

TEAM STATISTICS	W&M	OPP
SCORING	188	195
Points per game	62.7	65.0
Scoring margin	-2.3	-
FIELD GOALS-ATT	65-158	63-150
Field goal pct	.411	.420
3 POINT FG-ATT	17-57	28-70
3-point FG pct	.298	.400
3-pt FG made per gam	5.7	9.3
FREE THROWS-ATT	41-52	41-50
Free throw pct	.788	.820
F-Throws made per ga	13.7	13.7
REBOUNDS	89	104
Rebounds per game	29.7	34.7
Rebounding margin	-5.0	-
ASSISTS	33	47
Assists per game	11.0	15.7
TURNOVERS	42	53
Turnovers per game	14.0	17.7
Turnover margin	+3.7	-
Assist/turnover ratio	0.8	0.9
STEALS	21	15
Steals per game	7.0	5.0
BLOCKS	9	11
Blocks per game	3.0	3.7
ATTENDANCE	4514	3682
Home games-Avg/Gam	2-2257	1-3682
Neutral site-Avg/Game	-	0-0
Score by Periods 1st 2		

	Date	Opponent		Score	Att.
*	1/5/09	OLD DOMINION	L	50-62	2077
*	01/07/08	at UNC Wilmington	W	73-59	3682
*	1/10/09	JAMES MADISON	L	65-74	2437

\* = Conference game

^ = Liberty Thanksgiving Classic (Lynchburg, Va.)

Score by Periods	1st	2nd	Totals
William and Mary	78	110	188
Opponents	82	113	195

#### 2008-09 William & Mary Men's Basketball William and Mary Combined Team Statistics (as of Jan 10, 2009) Last Six Games

RECORD:	OVERALL	HOME	AWAY	NEUTRAL
ALL GAMES	3-3	2-2	1-1	0-0
CONFERENCE	1-3	0-2	1-1	0-0
NON-CONFERENCE	2-0	2-0	0-0	0-0

				Tota		3-Poi	nt	F-Thr	<b>0</b> W	F	Rebou	inde									
##	Player	gp-gs	min avç			3fg-fga	-	ft-fta	ft%	off	def		avg	pf	dq	а	to	blk	stl	pts	avg
02		6-6	193 32.2	24-69	.34	13-42	.31	13-15	.86	4	17	21	3.5	12	0	12	7	1	6	74	12.3
20	McDowell, Quinn	6-0	175 29.2	21-39	.53	0-8	.00	19-23	.82	13	20	33	5.5	6	0	6	10	0	7	61	10.2
22	Sumner, Danny	6-6	180 30.0	19-62	.30	8-28	.28	11-19	.57	5	18	23	3.8	9	0	6	13	3	2	57	9.5
04	Smith, Alex	6-3	89 14.8	16-24	.66	2-3	.66	15-22	.68	13	11	24	4.0	8	0	2	4	0	3	49	8.2
24	McCurdy, Sean	5-5	140 28.0	13-27	.48	3-9	.33	11-14	.78	3	8	11	2.2	12	1	22	16	0	8	40	8.0
15	Stein, Peter	6-6	147 24.5	15-29	.51	1-3	.33	2-3	.66	5	19	24	4.0	18	1	13	12	5	5	33	5.5
03	Darnell, Chris	3-3	68 22.7	7-15	.46	0-3	.00	1-1	1.000	4	11	15	5.0	8	0	6	7	1	1	15	5.0
01	Brown, Kendrix	5-1	76 15.2	6-14	.42	2-4	.50	9-10	.90	6	8	14	2.8	5	0	3	5	2	3	23	4.6
12	McFadden, Matt	6-0	68 11.3	8-13	.61	2-4	.50	0-0	.00	2	4	6	1.0	2	0	5	6	0	3	18	3.0
45	Kitts, Marcus	6-0	34 5.7	4-13	.30	0-0	.00	0-4	.00	4	2	6	1.0	3	0	1	2	2	2	8	1.3
00	Hess, Steven	4-0	30 7.5	2-8	.25	0-0	.00	0-0	.00	5	3	8	2.0	5	0	2	1	2	2	4	1.0
	Team									5	11	16		1			3				
	Total	6	1200	135-313	.43	31-104	.29	81-111	.73	69	132	201	33.5	89	2	78	86	16	42	382	63.7
	Opponents	6	1200	128-309	.41	45-123	.36	58-76	.76	59	126	185	30.8	106	2	80	94	23	42	359	59.8
	Opponents	6	1200	128-309	.41	45-123	.36	58-76	.76	59	126	185	30.8	106	2	80	94	23	42	359	59.8

TEAM STATISTICS	W&M	OPP
SCORING	382	359
Points per game	63.7	59.8
Scoring margin	+3.8	-
FIELD GOALS-ATT	135-313	128-309
Field goal pct	.431	.414
3 POINT FG-ATT	31-104	45-123
3-point FG pct	.298	.366
3-pt FG made per gam	5.2	7.5
FREE THROWS-ATT	81-111	58-76
Free throw pct	.730	.763
F-Throws made per ga	13.5	9.7
REBOUNDS	201	185
Rebounds per game	33.5	30.8
Rebounding margin	+2.7	-
ASSISTS	78	80
Assists per game	13.0	13.3
TURNOVERS	86	94
Turnovers per game	14.3	15.7
Turnover margin	+1.3	-
Assist/turnover ratio	0.9	0.9
STEALS	42	42
Steals per game	7.0	7.0
BLOCKS	16	23
Blocks per game	2.7	3.8
ATTENDANCE	7568	4705
Home games-Avg/Gam	4-1892	2-2352
Neutral site-Avg/Game	-	0-0
Score by Periods 1st 2	nd Totals	

382

359

William and Mary 177 205

167 192

Opponents

	Date	Opponent		Score	Att.
	12/20/08	HAVERFORD	W	83-50	971
	12/31/08	HARVARD	W	67-54	2083
*	01/03/09	at Northeastern	L	44-60	1023
*	1/5/09	OLD DOMINION	L	50-62	2077
*	01/07/08	at UNC Wilmington	W	73-59	3682
*	1/10/09	JAMES MADISON	L	65-74	2437

# 2008-09 William & Mary Men's Basketball William and Mary Combined Team Statistics (as of Jan 10, 2009) Last Nine Games

RECORD:	OVERALL	HOME	AWAY	NEUTRAL
ALL GAMES	3-6	2-3	1-3	0-0
CONFERENCE	1-4	0-3	1-1	0-0
NON-CONFERENCE	2-2	2-0	0-2	0-0

		1																			
				Tota		3-Po	int	F-Thr	ow	F	Rebou	unds									
##	Player	gp-gs	min avg	fg-fga	fg%	3fg-fga	3fg%	ft-fta	ft%	off	def	tot	avg	pf	dq	а	to	blk	stl	pts	avg
22	Sumner, Danny	9-9	293 32.6	6 41-117	.35	17-56	.30	17-32	.53	8	26	34	3.8	16	0	13	16	5	5	116	12.9
02	Schneider, David	9-9	298 33.1	35-113	.31	22-79	.27	17-19	.89	7	23	30	3.3	20	0	25	13	1	7	109	12.1
20	McDowell, Quinn	9-1	263 29.2	28-60	.46	2-16	.12	22-28	.78	21	26	47	5.2	8	0	12	10	0	8	80	8.9
04	Smith, Alex	6-3	89 14.8	8 16-24	.66	2-3	.66	15-22	.68	13	11	24	4.0	8	0	2	4	0	3	49	8.2
15	Stein, Peter	9-9	225 25.0	) 24-44	.54	1-3	.33	9-15	.60	17	27	44	4.9	25	1	17	21	7	5	58	6.4
24	McCurdy, Sean	7-5	180 25.7	' 14-31	.45	4-10	.40	11-14	.78	4	12	16	2.3	18	1	26	19	0	11	43	6.1
03	Darnell, Chris	6-5	142 23.7	' 12-25	.48	2-10	.20	5-5	1.000	9	20	29	4.8	15	1	12	7	2	2	31	5.2
01	Brown, Kendrix	8-4	141 17.6	6 10-28	.35	3-8	.37	10-12	.83	8	19	27	3.4	14	0	7	11	2	6	33	4.1
45	Kitts, Marcus	9-0	87 9.7	'11-28	.39	0-0	.00	2-9	.22	12	6	18	2.0	9	1	4	9	3	7	24	2.7
12	McFadden, Matt	9-0	101 11.2	9-19	.47	2-7	.28	0-0	.00	3	6	9	1.0	4	0	9	13	0	4	20	2.2
00	Hess, Steven	5-0	31 6.2	2 2-8	.25	0-0	.00	0-0	.00	5	3	8	1.6	5	0	2	2	3	2	4	0.8
	Team									18	18	36		1			4				
	Total	9	1850	202-497	.40	55-192	.28	108-156	.69	125	197	322	35.8	143	4	129	129	23	60	567	63.0
	Opponents	9	1850	202-477	.42	67-195	.34	98-135	.72	98	196	294	32.7	161	3	116	133	37	63	569	63.2

TEAM STATISTICS	W&M	OPP
SCORING	567	569
Points per game	63.0	63.2
Scoring margin	-0.2	-
FIELD GOALS-ATT	202-497	202-477
Field goal pct	.406	.423
3 POINT FG-ATT	55-192	67-195
3-point FG pct	.286	.344
3-pt FG made per gam	6.1	7.4
FREE THROWS-ATT	108-156	98-135
Free throw pct	.692	.726
F-Throws made per ga	12.0	10.9
REBOUNDS	322	294
Rebounds per game	35.8	32.7
Rebounding margin	+3.1	-
ASSISTS	129	116
Assists per game	14.3	12.9
TURNOVERS	129	133
Turnovers per game	14.3	14.8
Turnover margin	+0.4	-
Assist/turnover ratio	1.0	0.9
STEALS	60	63
Steals per game	6.7	7.0
BLOCKS	23	37
Blocks per game	2.6	4.1
ATTENDANCE	9886	7156
Home games-Avg/Gam	5-1977	4-1789
Neutral site-Avg/Game	-	0-0
Score by Periods 1st	2nd OT OT	T2 Totals
William and Mary 248	305 11	3 567

257 292 11 9

569

Opponents

_	Date	Opponent		Score	Att.
٨	11/29/08	at Liberty	Lot	74-80	934
	12/02/08	at Loyola	L	61-64	1517
*	12/06/08	VCU	L	50-66	2318
	12/20/08	HAVERFORD	W	83-50	971
	12/31/08	HARVARD	W	67-54	2083
*	01/03/09	at Northeastern	L	44-60	1023
*	1/5/09	OLD DOMINION	L	50-62	2077
*	01/07/08	at UNC Wilmington	W	73-59	3682
*	1/10/09	JAMES MADISON	L	65-74	2437

#### 2008-09 William & Mary Men's Basketball William and Mary Team High/Low Analysis (as of Jan 10, 2009) All games

# William and Mary - TEAM GAME HIGHS

POINTS	99		NAVY (11/22/08)
	83		HAVERFORD (12/20/08)
	74		at Liberty (11/29/08)
	74		vs South Carolina State (11/28/08)
	74		NORFOLK STATE (11/19/08)
FIELD GOALS MADE	35		NAVY (11/22/08)
	33		HAVERFORD (12/20/08)
FIELD GOAL ATTEMPTS	74		NAVY (11/22/08)
	70		at Liberty (11/29/08)
FIELD GOAL PERCENTAGE	.574	(27-47)	at UNC Wilmington (01/07/08)
	.532	(33-62)	HAVERFORD (12/20/08)
3 PT FIELD GOALS MADE	14	. ,	NAVY (11/22/08)
	13		at Liberty (11/29/08)
3 PT FG ATTEMPTS	46		at Liberty (11/29/08)
	34		NAVY (11/22/08)
3 PT FG PERCENTAGE	.435	(10-23)	NORFOLK STATE (11/19/08)
	.417	(5-12)	at UNC Wilmington (01/07/08)
FREE THROWS MADE	28		RADFORD (11/25/08)
	18		JAMES MADISON (1/10/09)
FREE THROW ATTEMPTS	32		RADFORD (11/25/08)
	23		JAMES MADISON (1/10/09)
FREE THROW PERCENTAGE	.875	(28-32)	RADFORD (11/25/08)
	.875	(14-16)	at UNC Wilmington (01/07/08)
REBOUNDS	50		HARVARD (12/31/08)
	49		at Liberty (11/29/08)
ASSISTS	23		HAVERFORD (12/20/08)
	23		at Liberty (11/29/08)
STEALS	16		HAVERFORD (12/20/08)
	10		JAMES MADISON (1/10/09)
BLOCKED SHOTS	5		at UNC Wilmington (01/07/08)
	4		at Ohio University (11/16/08)
TURNOVERS	20		at Liberty (11/29/08)
	19		HARVARD (12/31/08)
	19		at Ohio University (11/16/08)
FOULS	27		at Liberty (11/29/08)
	26		NAVY (11/22/08)

# 2008-09 William & Mary Men's Basketball William and Mary High/Low Analysis (as of Jan 10, 2009) All games

# **Opponent - GAME HIGHS**

80         at Liberty (11/29/08)           74         JAMES MADISON (1/10/09)           74         at Ohio University (11/16/08)           66         VCU (12/06/08)           FIELD GOALS MADE         34           27         at Ohio University (11/16/08)           74         at Ohio University (11/16/08)           75         NAVY (11/22/08)           76         at Liberty (11/29/08)           77         at Ohio University (11/16/08)           78         at Uberty (11/29/08)           79         at Ohio University (11/16/08)           79         at Ohio University (11/16/08)           79         at Ohio University (11/16/08)           79         FIELD GOAL PERCENTAGE         .491           79         73         at Ohio University (11/16/08)           3 PT FG ATTEMPTS         36         NAVY (11/22/08)           3 PT FG PERCENTAGE         .615         (8-13)           3 PT FG PERCENTAGE         .615         (8-13)           3 D T FG PERCENTAGE         .615         (8-13)           3 T FG PERCENTAGE         .615         (11/129/08)           6         VCU (12/06/08)         1           FREE THROW ATTEMPTS         32         at Liberty (11/29/08) <th>POINTS</th> <th>102</th> <th></th> <th>NAVY (11/22/08)</th>	POINTS	102		NAVY (11/22/08)
74         JAMES MADISON (1/10/09)           74         at Ohio University (11/26/08)           66         VCU (12/06/08)           FIELD GOALS MADE         34         NAVY (11/22/08)           7         at Ohio University (11/16/08)           75         NAVY (11/22/08)           63         at Liberty (11/29/08)           FIELD GOAL ATTEMPTS         75         at Ohio University (11/16/08)           63         at Liberty (11/29/08)         116           74         (26-53)         vs South Carolina State (11/28/08)           3 PT FIELD GOALS MADE         14         NAVY (11/22/08)           3 PT FG ATTEMPTS         36         NAVY (11/22/08)           3 PT FG ATTEMPTS         36         NAVY (11/22/08)           3 PT FG ATTEMPTS         36         NAVY (11/22/08)           3 PT FG ATTEMPTS         31         at UNC Wilmington (01/07/08)           3 PT FG PERCENTAGE         .615         (8-13)           .500         (13-26)         VCU (12/06/08)           FREE THROW SMADE         27         JAMES MADISON (1/10/09)           FREE THROW ATTEMPTS         32         at Liberty (11/29/08)           REBOUNDS         50         NAVY (11/22/08)           ASISTS         19		80		
74         at Ohio University (11/16/08)           66         VCU (12/06/08)           FIELD GOALS MADE         34         NAVY (11/22/08)           7         at Ohio University (11/16/08)           FIELD GOAL ATTEMPTS         75         NAVY (11/22/08)           63         at Liberty (11/29/08)           FIELD GOAL PERCENTAGE         .491         (27-55)           .491         (26-53)         vs South Carolina State (11/28/08)           3 PT FIELD GOALS MADE         14         NAVY (11/22/08)           3 PT FG ATTEMPTS         36         NAVY (11/22/08)           3 PT FG ATTEMPTS         36         NAVY (11/22/08)           3 PT FG PERCENTAGE         .615         (8-13)         at Ohio University (11/16/08)           3 PT FG PERCENTAGE         .615         (8-13)         at Ohio University (11/129/08)           FREE THROWS MADE         27         JAMES MADISON (1/10/09)           23         at Liberty (11/29/08)         JAMES MADISON (1/10/09)           FREE THROW ATTEMPTS         32         at Liberty (11/29/08)           6         0         27-30         JAMES MADISON (1/10/09)           FREE THROW PERCENTAGE         .900         (27-30)         JAMES MADISON (1/10/09)           ASISTS         19 <td></td> <td>74</td> <td></td> <td></td>		74		
66         VCU (12/06/08)           FIELD GOALS MADE         34         NAVY (11/22/08)           7         at Ohio University (11/16/08)           FIELD GOAL ATTEMPTS         75         NAVY (11/22/08)           63         at Liberty (11/29/08)           FIELD GOAL PERCENTAGE         .491 (27-55)         at Ohio University (11/16/08)           .491         (26-53)         vs South Carolina State (11/28/08)           3 PT FIELD GOALS MADE         14         NAVY (11/22/08)           3 PT FG ATTEMPTS         36         NAVY (11/22/08)           3 PT FG ATTEMPTS         36         NAVY (11/22/08)           3 PT FG PERCENTAGE         .615         (8-13)           .500         (13-26)         VCU (12/06/08)           FREE THROWS MADE         27         JAMES MADISON (1/10/09)           .500         (13-26)         VCU (12/06/08)           FREE THROW ATTEMPTS         32         at Liberty (11/29/08)           FREE THROW PERCENTAGE         .900         (27-30)           .818         (9-11)         RADFORD (11/10/09)           .818         (9-11)         RADFORD (11/25/08)           REBOUNDS         50         NAVY (11/22/08)           .41         at Loyoia (12/02/08)		74		
FIELD GOALS MADE       34       NAVY (11/22/08)         27       at Ohio University (11/16/08)         FIELD GOAL ATTEMPTS       75       NAVY (11/22/08)         63       at Liberty (11/29/08)         FIELD GOAL PERCENTAGE       491       (27-55)         3 PT FIELD GOALS MADE       14       NAVY (11/22/08)         3 PT FIELD GOALS MADE       14       NAVY (11/22/08)         3 PT FG ATTEMPTS       36       NAVY (11/22/08)         3 PT FG ATTEMPTS       36       NAVY (11/22/08)         3 PT FG PERCENTAGE       .615       (8-13)       at Ohio University (11/16/08)         .500       (13-26)       VCU (12/06/08)       14         FREE THROWS MADE       27       JAMES MADISON (1/10/09)         FREE THROW ATTEMPTS       32       at Liberty (11/29/08)         FREE THROW ATTEMPTS       30       JAMES MADISON (1/10/09)         FREE THROW PERCENTAGE       .900       (27-30)       JAMES MADISON (1/10/09)         ASISITS				
27         at Ohio University (11/16/08)           FIELD GOAL ATTEMPTS         75         NAVY (11/22/08)           FIELD GOAL PERCENTAGE         .491         (27-55)         at Ohio University (11/16/08)           .491         (26-53)         vs South Carolina State (11/28/08)           3 PT FIELD GOALS MADE         14         NAVY (11/22/08)           3 PT FG ATTEMPTS         36         NAVY (11/22/08)           3 PT FG ATTEMPTS         36         NAVY (11/22/08)           3 PT FG PERCENTAGE         .615         (8-13)         at Ohio University (11/16/08)           .500         (13-26)         VCU (12/06/08)	FIELD GOALS MADE			
FIELD GOAL ATTEMPTS       75       NAVY (11/22/08)         63       at Liberty (11/29/08)         FIELD GOAL PERCENTAGE       .491 (27-55)       at Ohio University (11/16/08)         .491 (26-53)       vs South Carolina State (11/28/08)         3 PT FIELD GOALS MADE       14       NAVY (11/22/08)         3 PT FG ATTEMPTS       36       NAVY (11/22/08)         3 PT FG ATTEMPTS       36       NAVY (11/22/08)         3 PT FG PERCENTAGE       .615 (8-13)       at UNC Wilmington (01/07/08)         3 PT FG PERCENTAGE       .615 (8-13)       at Ohio University (11/16/08)         FREE THROWS MADE       27       JAMES MADISON (1/10/09)         23       at Liberty (11/29/08)       23         FREE THROW ATTEMPTS       32       at Liberty (11/29/08)         FREE THROW PERCENTAGE       .900       (27-30)       JAMES MADISON (1/10/09)         FREE THROW PERCENTAGE       .900       (27-30)       JAMES MADISON (1/10/09)         REBOUNDS       50       NAVY (11/22/08)       11         ASSISTS       19       NAVY (11/22/08)       11         ASSISTS       19       NAVY (11/22/08)       11         STEALS       11       HARVARD (12/31/08)       11         NORFOLK STATE (11/19/08)				
63         at Liberty (11/29/08)           FIELD GOAL PERCENTAGE         .491         (27-55)         at Ohio University (11/16/08)           .491         (26-53)         vs South Carolina State (11/28/08)           3 PT FIELD GOALS MADE         14         NAVY (11/22/08)           3 PT FG ATTEMPTS         36         NAVY (11/22/08)           3 PT FG ATTEMPTS         36         NAVY (11/22/08)           3 PT FG PERCENTAGE         .615         (8-13)           .500         (13-26)         VCU (12/06/08)           FREE THROWS MADE         27         JAMES MADISON (1/10/09)           .23         at Liberty (11/29/08)         1           FREE THROW ATTEMPTS         32         at Liberty (11/29/08)           FREE THROW ATTEMPTS         32         at Liberty (11/29/08)           FREE THROW PERCENTAGE         .900         (27-30)           .818         (9-11)         RADFORD (11/25/08)           REBOUNDS         50         NAVY (11/22/08)           AT         at Loyola (12/02/08)           ASISTS         19         NAVY (11/22/08)           ASISTS         19         NAVY (11/22/08)           ASISTS         11         HARVARD (12/31/08)           ASISTS         11	FIELD GOAL ATTEMPTS			
FIELD GOAL PERCENTAGE       .491       (27-55)       at Ohio University (11/16/08)         .491       (26-53)       vs South Carolina State (11/28/08)         3 PT FIELD GOALS MADE       14       NAVY (11/22/08)         13       VCU (12/06/08)         3 PT FG ATTEMPTS       36       NAVY (11/22/08)         3 PT FG PERCENTAGE       .615       (8-13)       at Ohio University (11/16/08)         .500       (13-26)       VCU (12/06/08)       (11/07/08)         FREE THROWS MADE       27       JAMES MADISON (1/10/09)         .500       (13-26)       VCU (12/06/08)         FREE THROW ATTEMPTS       32       at Liberty (11/29/08)         FREE THROW ATTEMPTS       32       at Liberty (11/29/08)         FREE THROW PERCENTAGE       .900       (27-30)         .818       (9-11)       RADFORD (11/25/08)         REBOUNDS       50       NAVY (11/22/08)         .818       (9-11)       RADFORD (11/25/08)         ASSISTS       19       NAVY (11/22/08)         .810       17       OLD DOMINION (1/5/09)         .811       HARVARD (12/21/08)         STEALS       11       HARVARD (12/31/08)         STEALS       11       NORFOLK STATE (11/19/08)				
.491       (26-53)       vs South Carolina Štate (11/28/08)         3 PT FIELD GOALS MADE       14       NAVY (11/22/08)         3 PT FG ATTEMPTS       36       NAVY (11/22/08)         3 PT FG ATTEMPTS       36       NAVY (11/22/08)         3 PT FG PERCENTAGE       .615       (8-13)         .500       (13-26)       VCU (12/06/08)         FREE THROWS MADE       27       JAMES MADISON (1/10/09)         .500       (13-26)       VCU (12/06/08)         FREE THROW ATTEMPTS       32       at Liberty (11/29/08)         .500       (27-30)       JAMES MADISON (1/10/09)         .501       (27-30)       JAMES MADISON (1/10/09)         .502       (27-30)       JAMES MADISON (1/10/09)         .503       (27-30)       JAMES MADISON (1/10/09)         .504       .30       JAMES MADISON (1/10/09)         .505       NAVY (11/22/08)	FIELD GOAL PERCENTAGE		(27-55)	
3 PT FIELD GOALS MADE       14       NAVY (11/22/08)         13       VCU (12/06/08)         3 PT FG ATTEMPTS       36       NAVY (11/22/08)         3 PT FG PERCENTAGE       .615       (8-13)       at UNC Wilmington (01/07/08)         3 PT FG PERCENTAGE       .615       (8-13)       at Ohio University (11/16/08)         .500       (13-26)       VCU (12/06/08)         FREE THROWS MADE       27       JAMES MADISON (1/10/09)         .615       (23)       at Liberty (11/29/08)         FREE THROW ATTEMPTS       32       at Liberty (11/29/08)         .700       JAMES MADISON (1/10/09)         FREE THROW PERCENTAGE       .900       (27-30)         .818       (9-11)       RADFORD (11/25/08)         REBOUNDS       50       NAVY (11/22/08)         .818       (9-11)       RADFORD (11/25/08)         ASSISTS       19       NAVY (11/22/08)         .77       OLD DOMINION (1/5/09)         .77       at Ohio University (11/16/08)         STEALS       11       HARVARD (12/31/08)         .77       VCU (12/06/08)         TURNOVERS       20       JAMES MADISON (1/10/09)         .70       UCU (12/06/08)       11         TUR				
13       VCU (12/06/08)         3 PT FG ATTEMPTS       36       NAVY (11/22/08)         31       at UNC Wilmington (01/07/08)         3 PT FG PERCENTAGE       .615       (8-13)         .500       (13-26)       VCU (12/06/08)         FREE THROWS MADE       27       JAMES MADISON (1/10/09)         23       at Liberty (11/29/08)         FREE THROW ATTEMPTS       32       at Liberty (11/29/08)         30       JAMES MADISON (1/10/09)         FREE THROW PERCENTAGE       .900       (27-30)         .818       (9-11)       RADFORD (11/25/08)         REBOUNDS       50       NAVY (11/22/08)         REBOUNDS       50       NAVY (11/22/08)         ASSISTS       19       NAVY (11/22/08)         ASSISTS       19       NAVY (11/22/08)         ASSISTS       19       NAVY (11/22/08)         ASSISTS       11       HARVARD (12/31/08)         BLOCKED SHOTS       7       HARVARD (12/31/08)         TURNOVERS       20       JAMES MADISON (1/10/09)         20       HAVERFORD (12/20/08)       11         TURNOVERS       20       JAMES MADISON (1/10/09)         20       RADFORD (11/25/08)       20 <t< td=""><td>3 PT FIELD GOALS MADE</td><td></td><td>(,</td><td></td></t<>	3 PT FIELD GOALS MADE		(,	
3 PT FG ATTEMPTS       36       NAVY (11/22/08)         31       at UNC Wilmington (01/07/08)         3 PT FG PERCENTAGE       .615       (8-13)         .500       (13-26)       VCU (12/06/08)         FREE THROWS MADE       27       JAMES MADISON (1/10/09)         23       at Liberty (11/29/08)         FREE THROW ATTEMPTS       32       at Liberty (11/29/08)         FREE THROW ATTEMPTS       32       at Liberty (11/29/08)         FREE THROW PERCENTAGE       .900       (27-30)       JAMES MADISON (1/10/09)         FREE THROW PERCENTAGE       .900       (27-30)       JAMES MADISON (1/10/09)         FREE THROW PERCENTAGE       .900       (27-30)       JAMES MADISON (1/10/09)         REBOUNDS       50       NAVY (11/22/08)       11         REBOUNDS       50       NAVY (11/22/08)       11         ASSISTS       19       NAVY (11/22/08)       11         ASSISTS       19       NAVY (11/22/08)       11         STEALS       11       HARVARD (12/31/08)       11         STEALS       11       HARVARD (12/31/08)       11         BLOCKED SHOTS       7       HARVARD (12/31/08)       11         TURNOVERS       20       JAMES MADISON		13		
31         at UNC Wilmington (01/07/08)           3 PT FG PERCENTAGE         .615         (8-13)         at Ohio University (11/16/08)           .500         (13-26)         VCU (12/06/08)           FREE THROWS MADE         27         JAMES MADISON (1/10/09)           23         at Liberty (11/29/08)           FREE THROW ATTEMPTS         32         at Liberty (11/29/08)           FREE THROW PERCENTAGE         .900         (27-30)         JAMES MADISON (1/10/09)           FREE THROW PERCENTAGE         .900         (27-30)         JAMES MADISON (1/10/09)           FREE THROW PERCENTAGE         .900         (27-30)         JAMES MADISON (1/10/09)           REBOUNDS         .50         NAVY (11/22/08)           .818         (9-11)         RADFORD (11/25/08)           REBOUNDS         .50         NAVY (11/22/08)           .7         OLD DOMINION (1/5/09)           .7         OLD DOMINION (1/5/09)           .7         .7         OLD DOMINION (1/5/08)           STEALS         .11         HARVARD (12/31/08)           .11         NORFOLK STATE (11/19/08)           BLOCKED SHOTS         .7         HARVARD (12/31/08)           .7         .7         .7           .7         .7	3 PT FG ATTEMPTS			
3 PT FG PERCENTAGE       .615       (8-13)       at Ohio University (11/16/08)         .500       (13-26)       VCU (12/06/08)         FREE THROWS MADE       27       JAMES MADISON (1/10/09)         23       at Liberty (11/29/08)         FREE THROW ATTEMPTS       32       at Liberty (11/29/08)         FREE THROW PERCENTAGE       .900       (27-30)       JAMES MADISON (1/10/09)         FREE THROW PERCENTAGE       .900       (27-30)       JAMES MADISON (1/10/09)         .818       (9-11)       RADFORD (11/25/08)				
.500       (13-26)       VCU (12/06/08)         FREE THROWS MADE       27       JAMES MADISON (1/10/09)         23       at Liberty (11/29/08)         FREE THROW ATTEMPTS       32       at Liberty (11/29/08)         G       JAMES MADISON (1/10/09)         FREE THROW PERCENTAGE       .900       (27-30)         JAMES MADISON (1/10/09)       .818       (9-11)         REBOUNDS       50       NAVY (11/22/08)         ASSISTS       19       NAVY (11/22/08)         ASSISTS       19       NAVY (11/22/08)         ASSISTS       19       NAVY (11/22/08)         STEALS       11       HARVARD (12/31/08)         BLOCKED SHOTS       7       VCU (12/06/08)         TURNOVERS       20       JAMES MADISON (1/10/09)         20       HAVERFORD (12/20/08)         20       RADFORD (11/25/08)         FOULS       29       RADFORD (11/25/08)	3 PT FG PERCENTAGE		(8-13)	
FREE THROWS MADE       27       JAMES MADISON (1/10/09)         23       at Liberty (11/29/08)         FREE THROW ATTEMPTS       32       at Liberty (11/29/08)         30       JAMES MADISON (1/10/09)         FREE THROW PERCENTAGE       .900 (27-30)       JAMES MADISON (1/10/09)         .818       (9-11)       RADFORD (11/25/08)         REBOUNDS       50       NAVY (11/22/08)         ASSISTS       19       NAVY (11/22/08)         ASSISTS       19       NAVY (11/22/08)         STEALS       11       HARVARD (12/31/08)         STEALS       11       HARVARD (12/31/08)         BLOCKED SHOTS       7       HARVARD (12/31/08)         TURNOVERS       20       JAMES MADISON (1/10/09)         20       RADFORD (11/25/08)       11         FOULS       29       RADFORD (11/25/08)			• •	
23       at Liberty (11/29/08)         FREE THROW ATTEMPTS       32       at Liberty (11/29/08)         30       JAMES MADISON (1/10/09)         FREE THROW PERCENTAGE       .900       (27-30)         818       (9-11)       RADFORD (11/25/08)         REBOUNDS       50       NAVY (11/22/08)         41       at Loyola (12/02/08)         ASSISTS       19       NAVY (11/22/08)         17       OLD DOMINION (1/5/09)         17       at Ohio University (11/16/08)         STEALS       11       HARVARD (12/31/08)         BLOCKED SHOTS       7       HARVARD (12/31/08)         TURNOVERS       20       JAMES MADISON (1/10/09)         20       HAVERFORD (12/20/08)         FOULS       29       RADFORD (11/25/08)	FREE THROWS MADE		, ,	
FREE THROW ATTEMPTS       32       at Liberty (11/29/08)         30       JAMES MADISON (1/10/09)         FREE THROW PERCENTAGE       .900       (27-30)         818       (9-11)       RADFORD (11/25/08)         REBOUNDS       50       NAVY (11/22/08)         ASSISTS       19       NAVY (11/22/08)         ASSISTS       19       NAVY (11/22/08)         T7       OLD DOMINION (1/5/09)         STEALS       11       HARVARD (12/31/08)         SUCKED SHOTS       7       HARVARD (12/31/08)         BLOCKED SHOTS       7       HARVARD (12/31/08)         TURNOVERS       20       JAMES MADISON (1/10/09)         20       RADFORD (11/25/08)         FOULS       29       RADFORD (11/25/08)		23		
FREE THROW PERCENTAGE       .900       (27-30)       JAMES MADISON (1/10/09)         .818       (9-11)       RADFORD (11/25/08)         REBOUNDS       50       NAVY (11/22/08)         ASSISTS       19       NAVY (11/22/08)         ASSISTS       19       NAVY (11/22/08)         T7       OLD DOMINION (1/5/09)         STEALS       11       HARVARD (12/31/08)         STEALS       11       NORFOLK STATE (11/19/08)         BLOCKED SHOTS       7       HARVARD (12/31/08)         TURNOVERS       20       JAMES MADISON (1/10/09)         20       HAVERFORD (12/20/08)         20       RADFORD (11/25/08)         FOULS       29       RADFORD (11/25/08)	FREE THROW ATTEMPTS	32		
FREE THROW PERCENTAGE       .900       (27-30)       JAMES MADISON (1/10/09)         .818       (9-11)       RADFORD (11/25/08)         REBOUNDS       50       NAVY (11/22/08)         ASSISTS       19       NAVY (11/22/08)         ASSISTS       19       NAVY (11/22/08)         T7       OLD DOMINION (1/5/09)         T7       at Ohio University (11/16/08)         STEALS       11       HARVARD (12/31/08)         BLOCKED SHOTS       7       HARVARD (12/31/08)         TURNOVERS       20       JAMES MADISON (1/10/09)         20       HAVERFORD (12/20/08)         20       RADFORD (11/25/08)         FOULS       29       RADFORD (11/25/08)		30		JAMES MADISON (1/10/09)
REBOUNDS       50       NAVY (11/22/08)         41       at Loyola (12/02/08)         ASSISTS       19       NAVY (11/22/08)         17       OLD DOMINION (1/5/09)         17       at Ohio University (11/16/08)         STEALS       11       HARVARD (12/31/08)         BLOCKED SHOTS       7       HARVARD (12/31/08)         TURNOVERS       20       JAMES MADISON (1/10/09)         TURNOVERS       20       HAVERFORD (12/20/08)         FOULS       29       RADFORD (11/25/08)	FREE THROW PERCENTAGE	.900	(27-30)	JAMES MADISON (1/10/09)
REBOUNDS         50         NAVY (11/22/08)           41         at Loyola (12/02/08)           ASSISTS         19         NAVY (11/22/08)           17         OLD DOMINION (1/5/09)           17         at Ohio University (11/16/08)           STEALS         11         HARVARD (12/31/08)           BLOCKED SHOTS         7         HARVARD (12/31/08)           TURNOVERS         20         JAMES MADISON (1/10/09)           TURNOVERS         20         HAVERFORD (12/20/08)           20         RADFORD (11/25/08)           FOULS         29         RADFORD (11/25/08)		.818	(9-11)	RADFORD (11/25/08)
ASSISTS       19       NAVY (11/22/08)         17       OLD DOMINION (1/5/09)         17       at Ohio University (11/16/08)         STEALS       11       HARVARD (12/31/08)         BLOCKED SHOTS       7       HARVARD (12/31/08)         TURNOVERS       20       JAMES MADISON (1/10/09)         20       HAVERFORD (12/20/08)         20       RADFORD (11/25/08)         FOULS       29       RADFORD (11/25/08)	REBOUNDS	50	. ,	NAVY (11/22/08)
17       OLD DOMINION (1/5/09)         17       at Ohio University (11/16/08)         STEALS       11         HARVARD (12/31/08)         11       NORFOLK STATE (11/19/08)         BLOCKED SHOTS       7         7       VCU (12/31/08)         TURNOVERS       20         20       JAMES MADISON (1/10/09)         20       RADFORD (12/20/08)         20       RADFORD (11/25/08)         FOULS       29       RADFORD (11/25/08)		41		at Loyola (12/02/08)
17       at Ohio University (11/16/08)         STEALS       11       HARVARD (12/31/08)         11       NORFOLK STATE (11/19/08)         BLOCKED SHOTS       7       HARVARD (12/31/08)         7       VCU (12/06/08)         TURNOVERS       20       JAMES MADISON (1/10/09)         20       HAVERFORD (12/20/08)         20       RADFORD (11/25/08)         FOULS       29       RADFORD (11/25/08)	ASSISTS	19		NAVY (11/22/08)
STEALS       11       HARVARD (12/31/08)         11       NORFOLK STATE (11/19/08)         BLOCKED SHOTS       7       HARVARD (12/31/08)         7       VCU (12/06/08)         TURNOVERS       20       JAMES MADISON (1/10/09)         20       HAVERFORD (12/20/08)         20       RADFORD (11/25/08)         FOULS       29       RADFORD (11/25/08)		17		OLD DOMINION (1/5/09)
11       NORFOLK STATE (11/19/08)         BLOCKED SHOTS       7         7       VCU (12/31/08)         7       VCU (12/06/08)         TURNOVERS       20         20       HAVERFORD (12/20/08)         20       RADFORD (11/25/08)         FOULS       29		17		at Ohio University (11/16/08)
BLOCKED SHOTS         7         HARVARD (12/31/08)           7         VCU (12/06/08)           TURNOVERS         20         JAMES MADISON (1/10/09)           20         HAVERFORD (12/20/08)           20         RADFORD (11/25/08)           FOULS         29         RADFORD (11/25/08)	STEALS	11		HARVARD (12/31/08)
7         VCU (12/06/08)           TURNOVERS         20         JAMES MADISON (1/10/09)           20         HAVERFORD (12/20/08)           20         RADFORD (11/25/08)           FOULS         29         RADFORD (11/25/08)		11		NORFOLK STATE (11/19/08)
TURNOVERS         20         JAMES MADISON (1/10/09)           20         HAVERFORD (12/20/08)           20         RADFORD (11/25/08)           FOULS         29         RADFORD (11/25/08)	BLOCKED SHOTS	7		HARVARD (12/31/08)
20         HAVERFORD (12/20/08)           20         RADFORD (11/25/08)           FOULS         29         RADFORD (11/25/08)		7		VCU (12/06/08)
20         RADFORD (11/25/08)           FOULS         29         RADFORD (11/25/08)	TURNOVERS	20		JAMES MADISON (1/10/09)
FOULS 29 RADFORD (11/25/08)		20		HAVERFORD (12/20/08)
		20		RADFORD (11/25/08)
23 JAMES MADISON (1/10/09)	FOULS	29		RADFORD (11/25/08)
		23		JAMES MADISON (1/10/09)

# 2008-09 William & Mary Men's Basketball William and Mary High/Low Analysis (as of Jan 10, 2009) All games

# William and Mary - GAME LOWS

POINTS	44		at Northeastern (01/03/09)
	50		VCU (12/06/08)
	50		OLD DOMINION (1/5/09)
	51		at Penn State (11/14/08)
	55		at Ohio University (11/16/08)
FIELD GOALS MADE	13		at Northeastern (01/03/09)
TILLE GOALS MADE	17		OLD DOMINION (1/5/09)
FIELD GOAL ATTEMPTS	38		at Northeastern (01/03/09)
TIELD GOAL ATTEMPTS	46		OLD DOMINION (1/5/09)
FIELD GOAL PERCENTAGE	.323	(21-65)	JAMES MADISON (1/10/09)
TILLD GOAL PERCENTAGE	.323	(21-05) (18-55)	VCU (12/06/08)
3 PT FIELD GOALS MADE	.527	(10-33)	at Ohio University (11/16/08)
5 PT FIELD GOALS MADE	3		
2 DT FC ATTEMPTS	11		at Northeastern (01/03/09)
3 PT FG ATTEMPTS			HARVARD (12/31/08)
	12	(5.27)	at UNC Wilmington (01/07/08)
3 PT FG PERCENTAGE	.185	(5-27)	JAMES MADISON (1/10/09)
	.211	(4-19)	VCU (12/06/08)
FREE THROWS MADE	4		at Penn State (11/14/08)
	7		at Liberty (11/29/08)
FREE THROW ATTEMPTS	7		at Penn State (11/14/08)
	9		at Liberty (11/29/08)
FREE THROW PERCENTAGE	.526	(10-19)	HAVERFORD (12/20/08)
	.556	(10-18)	at Loyola (12/02/08)
	.556	(10-18)	VCU (12/06/08)
REBOUNDS	23		at Northeastern (01/03/09)
	24		at UNC Wilmington (01/07/08)
ASSISTS	8		at Ohio University (11/16/08)
	8		at Northeastern (01/03/09)
	8		OLD DOMINION (1/5/09)
STEALS	1		HARVARD (12/31/08)
	3		vs South Carolina State (11/28/08)
BLOCKED SHOTS	0		at Penn State (11/14/08)
	1		RADFORD (11/25/08)
TURNOVERS	9		at Loyola (12/02/08)
	10		RADFORD (11/25/08)
FOULS	9		HAVERFORD (12/20/08)
	12		VCU (12/06/08)
	12		at UNC Wilmington (01/07/08)
			5 ( , , - )

# 2008-09 William & Mary Men's Basketball William and Mary High/Low Analysis (as of Jan 10, 2009) All games

# **Opponent - GAME LOWS**

POINTS	50		HAVERFORD (12/20/08)
	53		RADFORD (11/25/08)
	54		HARVARD (12/31/08)
	58		NORFOLK STATE (11/19/08)
	59		at UNC Wilmington (01/07/08)
FIELD GOALS MADE	20		RADFORD (11/25/08)
	20		JAMES MADISON (1/10/09)
FIELD GOAL ATTEMPTS	42		JAMES MADISON (1/10/09)
	47		at Northeastern (01/03/09)
FIELD GOAL PERCENTAGE	.350	(21-60)	
	.377	• • •	( $,$ $,$ $)$
3 PT FIELD GOALS MADE	3	, ,	vs South Carolina State (11/28/08)
	4		NORFOLK STATE (11/19/08)
	4		RADFORD (11/25/08)
	4		at Loyola (12/02/08)
3 PT FG ATTEMPTS	12		vs South Carolina State (11/28/08)
	13		at Ohio University (11/16/08)
	13		RADFORD (11/25/08)
3 PT FG PERCENTAGE	.167	(5-30)	at Liberty (11/29/08)
	.250	(3-12)	vs South Carolina State (11/28/08)
	.250	(4-16)	at Loyola (12/02/08)
FREE THROWS MADE	1	. ,	HAVERFORD (12/20/08)
	5		HARVARD (12/31/08)
FREE THROW ATTEMPTS	2		HAVERFORD (12/20/08)
	8		at UNC Wilmington (01/07/08)
FREE THROW PERCENTAGE	.500	(1-2)	HAVERFORD (12/20/08)
	.500	(8-16)	NORFOLK STATE (11/19/08)
	.500	(8-16)	vs South Carolina State (11/28/08)
REBOUNDS	25		HAVERFORD (12/20/08)
	26		HARVARD (12/31/08)
ASSISTS	8		NORFOLK STATE (11/19/08)
	9		at Liberty (11/29/08)
	9		at Northeastern (01/03/09)
STEALS	2		RADFORD (11/25/08)
	3		JAMES MADISON (1/10/09)
BLOCKED SHOTS	1		RADFORD (11/25/08)
	1		at Liberty (11/29/08)
	1		HAVERFORD (12/20/08)
	1		at UNC Wilmington (01/07/08)
TURNOVERS	9		at Northeastern (01/03/09)
	11		NORFOLK STATE (11/19/08)
FOULS	13		at Penn State (11/14/08)
	15		OLD DOMINION (1/5/09)

#### 2008-09 William & Mary Men's Basketball William and Mary Player High/Low Analysis (as of Jan 10, 2009) All games

# William and Mary - INDIVIDUAL GAME HIGHS

Points	31		Schneider, David vs Navy (11/22/08)
	30		Sumner, Danny vs Navy (11/22/08)
	24		Sumner, Danny vs Norfolk State (11/19/08)
	23		Sumner, Danny at Liberty (11/29/08)
	23		Schneider, David at Liberty (11/29/08)
Field Goals Made	11		Sumner, Danny vs Navy (11/22/08)
	10		Sumner, Danny at Liberty (11/29/08)
Field Goal Att.	23		Schneider, David at Liberty (11/29/08)
	23		Schneider, David vs Navy (11/22/08)
FG Pct (min 5 made)	1.000	(6-6)	Smith, Alex vs Haverford (12/20/08)
	.857	(6-7)	McDowell, Quinn at UNC Wilmington (01/07/08)
3-Point FG Made	7	(07)	Schneider, David at Liberty (11/29/08)
	7		Schneider, David vs Navy (11/22/08)
3-Point FG Att.	23		Schneider, David at Liberty (11/29/08)
	15		Schneider, David vs Navy (11/22/08)
3-Pt FG Pct (min 2 made)	.667	(2-3)	Darnell, Chris vs Radford (11/25/08)
	.625	(5-8)	Schneider, David vs South Carolina State (11/28/08)
Free Throws Made	9	(5 0)	Sumner, Danny at Northeastern (01/03/09)
	8		Schneider, David vs Radford (11/25/08)
	8		Darnell, Chris vs Radford (11/25/08)
Free Throw Att.	11		Sumner, Danny at Northeastern (01/03/09)
	9		Darnell, Chris vs Radford (11/25/08)
FT Pct (min 3 made)	1.000	(8-8)	Schneider, David vs Radford (11/25/08)
	1.000	(6-6)	Stein, Peter vs Radford (11/25/08)
	1.000	(6-6)	Schneider, David vs Navy (11/22/08)
	1.000	(5-5)	Schneider, David at UNC Wilmington (01/07/08)
	1.000	(4-4)	Brown, Kendrix at UNC Wilmington (01/07/08)
	1.000	(4-4)	McDowell, Quinn at Northeastern (01/03/09)
	1.000	(4-4)	Stein, Peter at Loyola (12/02/08)
	1.000	(3-3)	McDowell, Quinn vs Harvard (12/31/08)
Rebounds	11	(3.5)	Stein, Peter vs VCU (12/06/08)
	11		Sumner, Danny vs Navy (11/22/08)
Assists	8		McCurdy, Sean vs Haverford (12/20/08)
	7		Schneider, David at Liberty (11/29/08)
	7		McCurdy, Sean at Penn State (11/14/08)
Steals	4		Schneider, David vs Radford (11/25/08)
	3		Stein, Peter vs Haverford (12/20/08)
	3		McCurdy, Sean vs Haverford (12/20/08)
	3		McDowell, Quinn vs Haverford (12/20/08)
	3		Kitts, Marcus at Loyola (12/02/08)
	3		Schneider, David vs Navy (11/22/08)
	3		Schneider, David at Ohio University (11/16/08)
Blocked Shots	2		Stein, Peter at UNC Wilmington (01/07/08)
	2		Hess, Steven at UNC Wilmington (01/07/08)
	2		Darnell, Chris at Ohio University (11/16/08)
Turnovers	6		Sumner, Danny vs South Carolina State (11/28/08)
	5		Stein, Peter at Liberty (11/29/08)
	5		Brown, Kendrix vs Navy (11/22/08)
	5		McCurdy, Sean at Ohio University (11/16/08)
	5		McCurdy, Sean at Penn State (11/14/08)
Fouls	5		Stein, Peter vs James Madison (1/10/09)
	5		McCurdy, Sean vs James Madison (1/10/09)
	5		Darnell, Chris at Liberty (11/29/08)
			,

5	Kitts, Marcus at Liberty (11/29/08)
5	Stein, Peter vs Navy (11/22/08)
5	Schneider, David at Ohio University (11/16/08)

# 2008-09 William & Mary Men's Basketball William and Mary Opponent High/Low Analysis (as of Jan 10, 2009) All games

# **OPPONENT INDIVIDUAL GAME HIGHS**

Forms         22         Decoder, Find State (11, 12/08)           26         Harris, Chris vs Navy (11/22/08)           21         Janning, Matt at Northeasterm (01/03/09)           22         SMITH, Anthony at Liberty (11/29/08)           23         SMITH, Anthony at Liberty (11/29/08)           24         SMITH, Anthony at Liberty (11/29/08)           25         MITH, Anthony at Liberty (11/29/08)           26         CURRY, Seth at Liberty (11/29/08)           9         CURRY, Seth at Liberty (11/29/08)           9         CURRY, Seth at Liberty (11/29/08)           9         CURRY, Seth at Liberty (11/29/08)           78         (7-9) Janning, Matt at Northeasterm (01/03/09)           778         (7-9) Janning, Matt at Northeasterm (01/03/08)           6         Faegue, Adam vs Navy (11/22/08)           79         FC PC t (min 2 made)         0           10         C2         ORR, Justin at Ohio University (11/16/08)           12         Tomko, Chad et UNC Willmington (01/07/08)           12         Tomko, Chad et UNC Willmington (01/07/08)           12         Tomko, Chad et UNC Willmington (01/07/08)           13         SMITH, Anthony at Liberty (11/29/08)           14         Harris, Chris vs Navy (11/22/08)           15	Points	32		DELOACH, Michael vs Norfolk State (11/19/08)
26         Kina, Kaleo vs. Navy (11/22/08)           22         Janning, Mat at Northeastern (01/03/09)           22         SMITH, Anthony at Liberty (11/29/08)           7         DELOACH, Michael vs. Norfok State (11/19/08)           9         CERASOLI, Justin at Loyola (12/02/08)           9         CERASOLI, Justin at Loyola (12/02/08)           9         FLAGLER, Jason vs. South Carolina State (11/28/08)           9         CURRY, Seth at Liberty (11/29/08)           6         DELOACH, Michael vs. Norfok State (11/19/08)           7         100         (5-5)           9         CURRY, Seth at Liberty (11/22/08)           6         Rodriguez, Joey vs. VCU (12/06/08)           3-Point FG Made         6           6         Teague, Adam vs. Navy (11/22/08)           7         Tomko, Chad at UNC Wilmington (01/07/08)           7         Teague, Adam vs. Navy (11/22/08)           3-Point FG Att.         14         Harris, Chris vs. Navy (11/22/08)           3-Point FG Att.         12         Tomko, Chad at UNC Wilmington (01/07/08)           7         Redriguez, Joey vs. VCU (12/06/08)         SMITH, Anthony at Liberty (11/29/08)           6         Teague, Adam vs. Navy (11/22/08)         SMITH, Anthony at Liberty (11/29/08)           7         Rod	Fornes			· · · ·
22         Janning, Matt at Northeastern (01/03/09)           22         SMTTH, Anthony at Liberty (11/29/08)           9         CERASOLI, Justin at Loyola (12/02/08)           9         CURRY, Seth at Liberty (11/29/08)           9         FLAGLER, Jason vs South Carolina State (11/18/08)           19         CURRY, Seth at Liberty (11/29/08)           Field Goal Att.         23           19         CURRY, Seth at Liberty (11/29/08)           6         Flaguez, Jeey vs VCU (12/06/08)           778         (7-9)           778         (7-9)           778         (7-9)           778         (7-9)           778         (7-9)           778         (7-9)           778         (7-9)           778         (7-9)           778         (7-9)           778         (7-9)           778         (7-9)           778         (7-9)           778         (7-9)           779         Rodriguez, Jeey vs VCU (12/06/08)           7         Teague, Adam vs Navy (11/22/08)           3-Point FG Mat         14           4         Harris, Chris vs Navy (11/22/08)           7         Teague, Adam vs Navy (11/22/08)<				
22         SMTr1, Anthony at Liberty (11/29/08)           Field Goals Made         12         DELOACH, Michael vs Norfolk State (11/19/08)           9         CERASOLT, Justin at Loyola (12/02/08)           9         CLRRY, Seth at Liberty (11/29/08)           9         FLAGLER, Jason vs South Carolina State (11/19/08)           19         CURRY, Seth at Liberty (11/29/08)           FG Pct (min 5 made)         1.000         (5-5)           778         (7-9)         Janning, Matt at Northeastern (01/03/09)           3-Point FG Made         6         Rodriguez, Joey vs VCU (12/06/08)           3-Point FG Made         6         Rodriguez, Joey vs VCU (12/06/08)           3-Point FG Att.         14         Harris, Chris vs Navy (11/22/08)           12         Tomko, Chad at UNC Wilmington (01/07/08)           13         SMTHT, Anthony at Liberty (11/29/08)           14         Harris, Chris vs Navy (11/22/08)           15         SMTH Anthony at Liberty (11/29/08)     <				
Field Goals Made         12         DELOACH, Michael vs Norfoki State (11/19/08)           9         CERASOLI, Justin at Loyola (12/02/08)           9         CURRY, Seth at Liberty (11/29/08)           19         CURRY, Seth at Liberty (11/29/08)           6         PELOACH, Michael vs Norfoki State (11/19/08)           778         (7-9)           778         (7-9)           778         (7-9)           8-Point FG Made         6           6         Teague, Adam vs Navy (11/22/08)           3-Point FG Att.         14           12         Tomko, Chad at UNC Wilmington (01/07/08)           7         Rodriguez, Joey vs VCU (12/06/08)           3-Pt FG Pct (min 2 made)         0           100         (2-2)         ORR, Justin at Ohio University (11/27/08)           Free Throw Made         9         SMITH, Anthony at Liberty (11/29/08)           Free Throw Att.         13         SMITH, Anthony at Liberty (11/29/08)           100         (6-5)         Swanston, Kyle vs James Madison (1/10/09)           100         Kina, Kaleo vs Navy (11/22/08)				
9         CERASOLI, Justin at Loyola (12/02/08)           9         CURRY, Seth at Liberty (11/29/08)           9         FLAGLER, Jason vs South Carolina State (11/28/08)           19         CURRY, Seth at Liberty (11/29/08)           FG Pet (min 5 made)         1.000         (5-5)           778         (7-9)         Janning, Matt at Northeastern (01/03/09)           3-Point FG Made         6         Rodriguez, Joey vs VCU (12/06/08)           3-Point FG Att.         14         Harris, Chris vs Navy (11/22/08)           3-Point FG Att.         14         Harris, Chris vs Navy (11/22/08)           3-Point FG Att.         14         Harris, Chris vs Navy (11/22/08)           3-Point FG Att.         12         Teague, Adam vs Navy (11/22/08)           3-Point FG Att.         14         Harris, Chris vs Navy (11/22/08)           3-Point FG Att.         12         Teague, Adam vs Navy (11/22/08)           3-Point FG Att.         13         SMITH, Anthony at Uberty (11/29/08)           10         Karsin Kaleo vs Navy (11/22/08)           11         Freague, Nather	Field Goals Made			
9         CURRY, Seth at Liberty (11/29/08)           9         FLAGLER, Jason vs South Carolina State (11/28/08)           10         CURRY, Seth at Liberty (11/29/08)           6         CURRY, Seth at Liberty (11/29/08)           778         (7-9)           3-Point FG Made         6           6         Rodriguez, Joey vs VCU (12/06/08)           3-Point FG Made         6           6         Teague, Adam vs Navy (11/22/08)           3-Point FG Att.         14           12         Tomko, Chad at UNC Wilmington (01/07/08)           13         PHTH, Anthony at Liberty (11/29/08)           14         Harris, Chris vs Navy (11/22/08)           15         SMITH, Anthony at Liberty (11/29/08)           16         Kina, Kaleo vs Navy (11/22/08)           17         PH Colored         9           10         Kina, Kaleo vs Navy (11/22/08)      <				
Field Goal Att.         23         DELGACH,Michael vs Norfolk State (11/12/08)           Field Goal Att.         19         CURRY, Seth at Liberty (11/22/08)           FG Pct (min 5 made)         1.000         (5-5)         Veazey, Mark vs Navy (11/22/08)           3-Point FG Made         6         Rodriguez, Jeey vs VCU (12/06/08)           3-Point FG Made         6         Harris, Chris vs Navy (11/22/08)           3-Point FG Att.         14         Harris, Chris vs Navy (11/22/08)           3-Point FG Att.         14         Harris, Chris vs Navy (11/22/08)           3-Point FG Att.         14         Harris, Chris vs Navy (11/22/08)           3-Point FG Att.         14         Harris, Chris vs Navy (11/22/08)           3-Point FG Att.         14         Harris, Chris vs Navy (11/22/08)           3-Point FG Att.         14         Harris, Chris vs Navy (11/22/08)           3-Point FG Att.         13         SofffH, Anthony at Liberty (11/29/08)           5         Soff G-7)         Rodriguez, Joey vs VCU (12/06/08)           6         SmTH, Anthony at Liberty (11/29/08)           6         SmTH, Anthony at Liberty (11/29/08)           7         Swanton, Kyle vs James Madford (11/25/08)           7         Swanton, Kyle vs James Madford (11/25/08)           1000				
Field Goal Att.         23         DELOACH, Michael vs Norfolk State (11/19/08)           FG Pct (min 5 made)         1.000         (5-5)         Veazey, Mark vs Navy (11/22/08)           FG Pct (min 5 made)         1.000         (5-5)         Veazey, Mark vs Navy (11/22/08)           3-Point FG Made         6         Rodriguez, Joey vs VCU (12/06/08)           3-Point FG Att.         14         Harris, Chris vs Navy (11/22/08)           3-Point FG Att.         14         Harris, Chris vs Navy (11/22/08)           3-Point FG Att.         14         Harris, Chris vs Navy (11/22/08)           3-Pt FG Pct (min 2 made)         1.000         (2-2)         ORR, Justin at Ohio University (11/16/08)           3-Pt FG Pct (min 2 made)         1.000         (2-2)         ORR, Justin at Ohio University (11/29/08)           Free Throws Made         9         SMITH, Anthony at Liberty (11/29/08)           Free Throw Att.         13         SMITH, Anthony at Liberty (11/29/08)           Ino         Kina, Kaleo vs Navy (11/22/08)         SMITH, Anthony at Liberty (11/29/08)           FT Pct (min 3 made)         1.000         (6-5)         Swanton, Kyle vs James Madison (11/0/09)           1000         (5-5)         SANDERS, Jesse at Liberty (11/29/08)         SANDERS, Jesse at Liberty (11/29/08)           1000         (5-5)		_		
FG Pct (min 5 made)         1.000         (5-5)         Veazey, Mark vs Navy (11/22/08)           .778         (7-9)         Janning, Matt at Northeastern (01/03/09)           .778         (7-9)         Rodriguez, Joey vs VCU (12/06/08)           3-Point FG Made         6         Rodriguez, Joey vs VCU (12/06/08)           .778         (7-9)         Rodriguez, Joey vs VCU (12/06/08)           .778         (7-9)         Rodriguez, Joey vs VCU (12/06/08)           .778         .778         King, Chris vs Navy (11/22/08)           .778         .778         Rodriguez, Joey vs VCU (12/07/08)           .778         .778         Rodriguez, Joey vs VCU (12/07/08)           .778         .778         Rodriguez, Joey vs VCU (12/07/08)           .778         .778         Rodriguez, Joey vs VCU (12/06/08)           .778         .700	Field Goal Att.			
FG Pct (min 5 made)         1.000         (5-5)         Veazey, Mark vs Navy (11/22/08)           3-Point FG Made         6         Rodriguez, Joey vs VCU (12/06/08)           3-Point FG Made         6         Rodriguez, Joey vs VCU (12/06/08)           3-Point FG Att.         14         Harris, Chris vs Navy (11/22/08)           3-Point FG Att.         14         Harris, Chris vs Navy (11/22/08)           3-Point FG Att.         14         Harris, Chris vs Navy (11/22/08)           3-Pt FG Pct (min 2 made)         1.000         (2-2)           0.78         (5-7)         Rodriguez, Joey vs VCU (12/06/08)           5-Pt FG Pct (min 2 made)         1.000         (2-2)           0.857         (6-7)         Rodriguez, Joey vs VCU (12/06/08)           Free Throws Made         9         SMITH, Anthony at Liberty (11/29/08)           Free Throw Att.         13         SMITH, Anthony at Liberty (11/29/08)           Free Throw Att.         13         SMITH, Anthony at Liberty (11/29/08)           Free Throw Att.         13         SMITH, Anthony at Liberty (11/29/08)           10         Kina, Kaleo vs Navy (11/22/08)         (11/25/08)           100         (5-5)         Swanston, Kyle vs James Madison (11/09)           1.000         (5-5)         Swanston, Kyle vs James Madison				
.778       (7-9)       Janning, Matt at Northeastern (01/03/09)         3-Point FG Made       6       Rodriguez, Joey vs VCU (12/06/08)         3-Point FG Made       6       Rodriguez, Joey vs VCU (12/06/08)         3-Point FG Att.       14       Harris, Chris vs Navy (11/22/08)         3-Point FG Att.       14       Harris, Chris vs Navy (11/22/08)         3-Point FG Att.       14       Harris, Chris vs Navy (11/22/08)         3-Pt FG Pct (min 2 made)       1.000       (2-2)       ORR, Justin at Ohio University (11/16/08)         3-Pt FG Pct (min 2 made)       1.000       (2-2)       ORR, Justin at Ohio University (11/16/08)         Free Throws Made       9       SMITH, Anthony at Liberty (11/29/08)         Free Throw Att.       13       SMITH, Anthony at Liberty (11/29/08)         Free Throw Att.       13       SMITH, Anthony at Liberty (11/29/08)         Free Throw Made       9       Kina, Kaleo vs Navy (11/22/08)         Free Throw Att.       13       SMITH, Anthony at Liberty (11/29/08)         10       Kina, Kaleo vs Navy (11/22/08)       Kina, Kaleo vs Navy (11/22/08)         Free Throw Att.       13       SMITH, Anthony at Liberty (11/29/08)         1.000       (5-5)       Swanston, Kyle vs James Madison (1/10/09)         1.000       (5-5)       S	FG Pct (min 5 made)		(5-5)	
3-Point FG Made       (7-9)       Rodriguez, Joey vs VCU (12/06/08)         3-Point FG Made       6       Rodriguez, Joey vs VCU (12/06/08)         3-Point FG Att.       14       Harris, Chris vs Navy (11/22/08)         3-Point FG Att.       14       Harris, Chris vs Navy (11/22/08)         3-Point FG Att.       14       Harris, Chris vs Navy (11/22/08)         3-Pt FG Pct (min 2 made)       1.000       (2-2)         3-Pt FG Pct (min 2 made)       1.000       (2-2)         9       Klina, Kaleo vs Navy (11/22/08)         Free Throws Made       9       SMITH, Anthony at Liberty (11/29/08)         9       Klina, Kaleo vs Navy (11/22/08)         9       Klina, Kaleo vs Navy (11/22/08)         9       Klina, Kaleo vs Navy (11/22/08)         10       Harris, Chris vs Navy (11/22/08)         10       Klina, Kaleo vs Navy (11/22/08)         11       Klina, Kaleo vs Navy (11/22/08)         11000 <td< td=""><td></td><td></td><td>. ,</td><td></td></td<>			. ,	
3-Point FG Made         6         Rodriguez, Joey vs VCU (12/06/08)           6         Harris, Chris vs Navy (11/22/08)           3-Point FG Att.         14         Harris, Chris vs Navy (11/22/08)           3-Point FG Att.         14         Harris, Chris vs Navy (11/22/08)           3-Pt FG Pct (min 2 made)         1.000         (2-2)         ORR, Justin at Ohio University (11/16/08)           3-Pt FG Pct (min 2 made)         1.000         (2-2)         ORR, Justin at Ohio University (11/29/08)           Free Throws Made         9         SMITH, Anthony at Liberty (11/29/08)           Free Throw Att.         13         SMITH, Anthony at Liberty (11/29/08)           10         Harris, Chris vs Navy (11/22/08)           Free Throw Att.         13         SMITH, Anthony at Liberty (11/29/08)           10         Harris, Chris vs Navy (11/22/08)           Free Throw Att.         13         SMITH, Anthony at Liberty (11/29/08)           10         Kina, Kaleo vs Navy (11/22/08)           Free Throw Att.         13         SMITH, Anthony at Liberty (11/29/08)           1000         (5-5)         Svanbetts, Vie vs James Madison (1/10/09)           1000         (5-5)         Svanbetts, Vie vs James Madison (1/10/09)           1000         (3-3)         ALLEN, Michael at Ohio University (11/29/08)				
6         Harris, Chris vs Navy (11/22/08)           3-Point FG Att.         14         Harris, Chris vs Navy (11/22/08)           12         Tomko, Chad at UNC Wilmington (01/07/08)           12         Tomko, Chad at UNC Wilmington (01/07/08)           3-Pt FG Pct (min 2 made)         1.000         (2-2)           7         Redguez, Joey vs VCU (12/06/08)           8-Pt FG Pct (min 2 made)         0.00         (2-2)           7         Rodriguez, Joey vs VCU (12/06/08)           9         Kina, Kaleo vs Navy (11/22/08)           9         Kina, Kaleo vs Navy (11/22/08)           9         Kina, Kaleo vs Navy (11/22/08)           10         Harris, Chris vs Navy (11/22/08)           10         Kina, Kaleo vs Navy (11/22/08)           10         Gersp Rosina vs Radiford (11/25/08)           10         Gersp Rosina vs Rave ford (11/25/08)           10.00         (5-5)         SANDERS, Jesse at Liberty (11/29/08)	3-Point FG Made		(, ,	
6         Teague, Adam vs Navy (11/22/08)           3-Point FG Att.         14         Harris, Chris vs Navy (11/22/08)           3-Pt FG Pct (min 2 made)         1.000         (2-2)         ORR, Justin at Ohio University (11/16/08)           3-Pt FG Pct (min 2 made)         1.000         (2-2)         ORR, Justin at Ohio University (11/22/08)           Free Throws Made         9         SMITH, Anthony at Liberty (11/29/08)           Free Throw Att.         13         SMITH, Anthony at Liberty (11/29/08)           Free Throw Att.         13         SMITH, Anthony at Liberty (11/29/08)           Free Throw Att.         13         SMITH, Anthony at Liberty (11/29/08)           Free Throw Att.         13         SMITH, Anthony at Liberty (11/29/08)           Free Throw Att.         13         SMITH, Anthony at Liberty (11/29/08)           10         Harris, Chris vs Navy (11/22/08)         (11/25/08)           Free Throw Att.         13         SANDERS, Jesse at Liberty (11/29/08)           1000         (6-5)         SANDERS, Jesse at Liberty (11/29/08)           11000         (5-5)         Swanston, Kyle vs James Madison (1/10/09)           12000         (3-3)         Janning, Matt at Northeastern (01/03/09)           13000         (3-4)         Battle, Talor at Penn State (11/14/08)           <				
3-Point FG Att.         14         Harris, Chris vs Navy (1/22/08)           12         Tomko, Chad at UNC Wilmington (01/07/08)           12         Teague, Adam vs Navy (11/22/08)           3-Pt FG Pct (min 2 made)         1.000         (2-2)         ORR, Justin at Ohio University (11/16/08)           Free Throws Made         9         SMITH, Anthony at Liberty (11/22/08)           Free Throw Att.         13         SMITH, Anthony at Liberty (11/22/08)           Free Throw Att.         13         SMITH, Anthony at Liberty (11/22/08)           Free Throw Att.         13         SMITH, Anthony at Liberty (11/22/08)           Free Throw Att.         13         SMITH, Anthony at Liberty (11/22/08)           Free Throw Att.         13         SMITH, Anthony at Liberty (11/22/08)           Free Throw Att.         13         SMITH, Anthony at Liberty (11/22/08)           Free Throw Att.         13         SMITH, Anthony at Liberty (11/22/08)           Free Throw Att.         10         Harris, Chris vs Navy (11/22/08)           Free Throw Att         1000         (5-5)           Swanston, Kyle vs James Madison (11/079)         1.000           1.000         (5-5)         SANDERS, Jesse at Liberty (11/29/08)           Rebounds         12         Cornley, Jamelle at Penn State (11/14/08)				
12         Tomko, Chad at UNC Wilmington (01/07/08)           12         Teague, Adam vs Navy (11/22/08)           3-Pt FG Pct (min 2 made)         1.000         (2-2)           0         (6-7)         Rodriguez, Joey vs VCU (12/06/08)           Free Throws Made         9         SMITH, Anthony at Liberty (11/29/08)           Free Throw Att.         13         SMITH, Anthony at Liberty (11/29/08)           Free Throw Att.         13         SMITH, Anthony at Liberty (11/29/08)           FT Pct (min 3 made)         1.000         (6-6)         PARAKHOUSKI, Artsiom vs Radford (11/25/08)           FT Pct (min 3 made)         1.000         (5-5)         Swanston, Kyle vs James Madison (1/10/09)           1.000         (5-5)         SANDERS, Jesse at Liberty (11/29/08)         10           1.000         (5-5)         Swanston, Kyle vs James Madison (1/10/09)         10           1.000         (5-5)         Swanston, Kyle vs James Madison (1/10/09)         10           1.000         (5-5)         Swanston, Kyle vs James Madison (1/10/09)         10           1.000         (5-5)         Swanston, Kyle vs James Madison (1/10/08)         11           Fine prove Base vs Did Dominion (1/5/09)         11         Fine prove State (11/14/08)           1.000         (3-3)         ALLEN, Michael	3-Point FG Att.			
12         Teague, Adam vs Navy (11/22/08)           3-Pt FG Pct (min 2 made)         1.000         (2-2)         ORR, Justin at Ohio University (11/16/08)           857         (6-7)         Rodriguez, Joey vs VCU (12/06/08)           Free Throws Made         9         SMITH, Anthony at Liberty (11/29/08)           Free Throw Att.         13         SMITH, Anthony at Liberty (11/29/08)           Free Throw Att.         13         SMITH, Anthony at Liberty (11/29/08)           FT Pct (min 3 made)         10         Harris, Chris vs Navy (11/22/08)           FT Pct (min 3 made)         1.000         (5-5)         SANDERS, Jesse at Liberty (11/29/08)           1.000         (5-5)         SANDERS, Jesse at Liberty (11/29/08)         10           1.000         (5-5)         SANDERS, Jesse at Liberty (11/29/08)         10           1.000         (5-5)         SANDERS, Jesse at Liberty (11/29/08)         11           1.000         (5-3)         Janning, Matt at Northeastern (01/03/09)         11           1.000         (3-3)         Janning, Matt at Northeastern (01/03/09)         11           Piney, Bar vs Old Dominion (1/5/09)         11         POLKA, Andy at Loyola (12/02/08)           Assists         7         Greg Rosnick vs Haverford (12/20/08)           Assists         3				
3-Pt FG Pct (min 2 made)         1.000         (2-2)         ORR, Justin at Ohio University (11/16/08)           .857         (6-7)         Rodriguez, Joey vs VCU (12/06/08)           Free Throws Made         9         SMITH, Anthony at Liberty (11/29/08)           Free Throw Att.         13         SMITH, Anthony at Liberty (11/29/08)           Free Throw Att.         13         SMITH, Anthony at Liberty (11/29/08)           FT Pct (min 3 made)         1.000         (6-6)         PARAKHOUSKI, Artsiom vs Radford (11/25/08)           FT Pct (min 3 made)         1.000         (6-6)         PARAKHOUSKI, Artsiom vs Radford (11/09)           1.000         (5-5)         Swanston, Kyle vs James Madison (1/10/09)         SMITH, Anthony at Liberty (11/29/08)           1.000         (5-5)         SANDERS, Jesse at Liberty (11/16/08)         SMITH, Anthony at Lorety (11/29/08)           1.000         (5-5)         SANDERS, Jesse at Liberty (11/16/08)         SMITH, Anthony at Lorety (11/14/08)           1.000         (3-3)         Janning, Matt at Northeastern (01/03/09)         Intervestity (11/29/08)           Rebounds         12         Cornley, Jamelle at Penn State (11/14/08)         Intervestity (11/29/08)           Assists         7         Greg Rosnick vs Haverford (12/20/08)         Intervestity (11/29/08)           Assists         7				
.857         (6-7)         Rodriguez, Joey vs VCU (12/06/08)           Free Throws Made         9         SMITH, Anthony at Liberty (11/22/08)           Free Throw Att.         13         SMITH, Anthony at Liberty (11/22/08)           Free Throw Att.         13         SMITH, Anthony at Liberty (11/22/08)           Free Throw Att.         13         SMITH, Anthony at Liberty (11/22/08)           FT Pct (min 3 made)         1.000         (6-6)         PARAKHOUSKI, Artsiom vs Radford (11/25/08)           FT Pct (min 3 made)         1.000         (5-5)         Swanston, Kyle vs James Madison (1/10/09)           1.000         (5-5)         Swanston, Kyle vs James Madison (1/10/09)         (1/10/09)           1.000         (5-5)         Swanston, Kyle vs James Madison (1/10/09)         (1/10/09)           1.000         (5-3)         Janning, Matt at Northeastern (01/03/09)         (1/10/08)           Rebounds         11         Finney, Ben vs Old Dominion (1/5/09)         (1/10/08)           Assists         7         Greg Rosnick vs Haverford (12/20/08)         (1/10/08)           Assists         7         Greg Rosnick vs Havard (12/31/08)         (1/10/10/10/10/10/10/10/10/10/10/10/10/10	3-Pt FG Pct (min 2 made)		(2-2)	
Free Throws Made         9         SMITH, Anthony at Liberty (11/29/08)           9         Kina, Kaleo vs Navy (11/22/08)           Free Throw Att.         13         SMITH, Anthony at Liberty (11/29/08)           10         Harris, Chris vs Navy (11/22/08)           10         Kina, Kaleo vs Navy (11/22/08)           FT Pct (min 3 made)         1.000         (6-6)           1000         (5-5)         Swanston, Kyle vs James Madison (1/10/09)           1000         (5-5)         Svanston, Kyle vs James Madison (1/10/09)           1.000         (5-5)         Svanston, Kyle vs James Madison (1/10/09)           1.000         (5-5)         Svanston, Kyle vs James Madison (1/10/09)           1.000         (5-3)         Janning, Matt at Northeastern (01/03/09)           1.000         (3-3)         Janning, Matt at Northeastern (01/03/09)           1.000         (3-3)         ALLEN, Michael at Ohio University (11/16/08)           Rebounds         12         Cornley, Jamelle at Penn State (11/14/08)           11         Finney, Ben vs Old Dominion (1/5/09)           Assists         7         Greg Rosnick vs Haverford (12/20/08)           Assists         7         Greg Rosnick vs Haverford (12/20/08)           Steals         5         WORSLEY, Kevin vs Norfolk State (11/19/08) <td></td> <td></td> <td>. ,</td> <td></td>			. ,	
9         Kina, kaleo vs Navy (11/22/08)           Free Throw Att.         13         SMITH, Anthony at Liberty (11/29/08)           10         Harris, Chris vs Navy (11/22/08)           FT Pct (min 3 made)         1.000         (6-6)           1.000         (5-5)         Swanston, Kyle vs James Madison (1/10/09)           1.000         (5-5)         SANDERS, Jesse at Liberty (11/29/08)           1.000         (5-4)         Battle, Talor at Penn State (11/14/08)           1.000         (3-3)         Janning, Matt at Northeastern (01/03/09)           Rebounds         12         Cornley, Jamelle at Penn State (11/14/08)           11         POLKA, Andy at Loyola (12/02/08)         Assists           6         Lin, Jeremy vs Harvard (12/31/08)           6         Maynor, Eric vs VCU (12/06/08)           5         WORSLEY, Kevin vs Norfolk State (11/19/08)           4	Free Throws Made		( )	
Free Throw Att.         13         SMITH, Anthony at Liberty (11/29/08)           10         Harris, Chris vs Navy (11/22/08)           10         Kina, Kaleo vs Navy (11/22/08)           10         Kina, Kaleo vs Navy (11/22/08)           FT Pct (min 3 made)         1.000         (6-6)         PARAKHOUSKI, Artsiom vs Radford (11/25/08)           1.000         (5-5)         Swanston, Kyle vs James Madison (1/10/09)         Swanston (1/10/09)           1.000         (5-5)         SANDERS, Jesse at Liberty (11/29/08)         Swanston (1/10/09)           1.000         (5-5)         SANDERS, Jesse at Liberty (11/29/08)         Swanston (1/10/09)           1.000         (4-4)         Battle, Talor at Penn State (11/14/08)         Swanston (1/10/09)           1.000         (3-3)         Janning, Matt at Northeastern (01/03/09)         Swanston (1/20/08)           Rebounds         12         Cornley, Jamelle at Penn State (11/14/08)         Swanston (1/20/08)           Assists         7         Greg Rosnick vs Haverford (12/20/08)         Swanston (1/20/08)           Assists         7         Greg Rosnick vs Haverford (12/20/08)         Swanston (1/10/20)           Steals         5         WORSLEY,Kevin vs Norfolk State (11/19/08)         Swanston (1/20/08)           Blocked Shots         3         Adako, Manny				
10         Harris, Chris vs Navy (11/22/08)           10         Kina, Kaleo vs Navy (11/22/08)           FT Pct (min 3 made)         1.000         (6-6)           1000         (5-5)         Sanston, Kyle vs James Madison (1/10/09)           1.000         (5-5)         SANDERS, Jesse at Liberty (11/29/08)           1.000         (5-5)         SANDERS, Jesse at Liberty (11/29/08)           1.000         (4-4)         Battle, Talor at Penn State (11/14/08)           1.000         (3-3)         Janning, Matt at Northeastern (01/03/09)           1.000         (3-3)         Janning, Matt at Northeastern (01/03/09)           1.000         (3-3)         ALLEN, Michael at Ohio University (11/4/08)           Rebounds         12         Cornley, Jamelle at Penn State (11/14/08)           11         Finney, Ben vs Old Dominion (1/5/09)           11         POLKA, Andy at Loyola (12/02/08)           Assists         7         Greg Rosnick vs Haverof (12/20/08)           6         Lin, Jeremy vs Harvard (12/31/08)           5         WORSLEY, Kevin vs Norfolk State (11/19/08)           4         SANDERS, Jesse at Liberty (11/29/08)           8locked Shots         3         Adako, Manny at Northeastern (01/03/09)           3         Lin, Jeremy vs Harvard (12/31/08)	Free Throw Att.	13		
10         Kina, Kaleo vs Navy (11/22/08)           FT Pct (min 3 made)         1.000         (6-6)         PARAKHOUSKI, Artsiom vs Radford (11/25/08)           1.000         (5-5)         Swanston, Kyle vs James Madison (11/09)           1.000         (5-5)         SWADERS, Jesse at Liberty (11/29/08)           1.000         (4-4)         Battle, Talor at Penn State (11/14/08)           1.000         (3-3)         Janning, Matt at Northeastern (01/03/09)           1.000         (3-3)         ALLEN, Michael at Ohio University (11/16/08)           Rebounds         12         Cornley, Jamelle at Penn State (11/14/08)           11         Finney, Ben vs Old Dominion (1/5/09)           11         POLKA, Andy at Loyola (12/02/08)           Assists         7         Greg Rosnick vs Haverford (12/20/08)           Assists         7         Greg Rosnick vs Haverford (12/20/08)           Steals         5         WORSLEY,Kevin vs Norfolk State (11/19/08)           4         Kenyi, Max vs Harvard (12/31/08)           5         WORSLEY,Kevin vs Norfolk State (11/19/08)           6         Maynor, Eric vs VCU (12/06/08)           6         Maynor, Max vs Harvard (12/31/08)           7         Adako, Manny at Northeastern (01/03/09)           8         Adako, Manny at Northeaster				
FT Pct (min 3 made)       1.000       (6-6)       PARAKHOUSKI, Artsiom vs Radford (11/25/08)         1.000       (5-5)       Swanston, Kyle vs James Madison (1/10/09)         1.000       (5-5)       SANDERS, Jesse at Liberty (11/29/08)         1.000       (3-3)       Janning, Matt at Northeastern (01/03/09)         1.000       (3-3)       Janning, Matt at Northeastern (01/03/09)         1.000       (3-3)       ALLEN, Michael at Ohio University (11/16/08)         Rebounds       12       Cornley, Jamelle at Penn State (11/14/08)         11       Finney, Ben vs Old Dominion (1/5/09)         11       POLKA, Andy at Loyola (12/02/08)         Assists       7       Greg Rosnick vs Haverford (12/20/08)         6       Lin, Jeremy vs Harvard (12/31/08)         6       Maynor, Eric vs VCU (12/06/08)         5       WORSLEY, Kevin vs Norfolk State (11/19/08)         6       Maynor, Eric vs VCU (12/01/08)         6       Maynor, Eric vs VCU (12/06/08)         7       Greg Rosnick vs Haverd (12/31/08)         8       4       Kenyi, Max vs Harvard (12/31/08)         9       3       Adako, Manny at Northeastern (01/03/09)         8       3       Adako, Manny at Northeastern (01/03/09)         9       3       Lin, Jeremy				
1.000         (5-5)         Swanston, Kyle vs James Madison (1/10/09)           1.000         (5-5)         SANDERS, Jesse at Liberty (11/29/08)           1.000         (4-4)         Battle, Talor at Penn State (11/14/08)           1.000         (3-3)         Janning, Matt at Northeastern (01/03/09)           1.000         (3-3)         ALLEN, Michael at Ohio University (11/16/08)           Rebounds         12         Cornley, Jamelle at Penn State (11/14/08)           11         Finney, Ben vs Old Dominion (1/5/09)           11         POLKA, Andy at Loyola (12/02/08)           Assists         7         Greg Rosnick vs Haverford (12/20/08)           6         Lin, Jeremy vs Harvard (12/31/08)           6         Lin, Jeremy vs Harvard (12/31/08)           7         Greg Rosnick vs Havard (12/31/08)           8         5         WORSLEY,Kevin vs Norfolk State (11/19/08)           8         4         Kenyi, Max vs Harvard (12/31/08)           8         3         Adako, Manny at Northeastern (01/03/09)           8         3         Adako, Manny at Northeastern (01/03/09)           3         Lin, Jeremy vs Harvard (12/31/08)           8         Sanders, Larry vs VCU (12/06/08)           3         Sanders, Larry vs VCU (12/06/08)           3 </td <td>FT Pct (min 3 made)</td> <td></td> <td>(6-6)</td> <td></td>	FT Pct (min 3 made)		(6-6)	
1.000         (5-5)         SANDERS, Jesse at Liberty (11/29/08)           1.000         (4-4)         Battle, Talor at Penn State (11/14/08)           1.000         (3-3)         Janning, Matt at Northeastern (01/03/09)           1.000         (3-3)         ALLEN, Michael at Ohio University (11/16/08)           Rebounds         12         Cornley, Jamelle at Penn State (11/14/08)           11         Finney, Ben vs Old Dominion (1/5/09)         11           11         POLKA, Andy at Loyola (12/02/08)           Assists         7         Greg Rosnick vs Haverford (12/20/08)           Assists         7         Greg Rosnick vs Haverford (12/20/08)           6         Lin, Jeremy vs Harvard (12/31/08)           6         Maynor, Eric vs VCU (12/06/08)           5         WORSLEY, Kevin vs Norfolk State (11/19/08)           4         Kenyi, Max vs Harvard (12/31/08)           8         4         Kenyi, Max vs Harvard (12/31/08)           9         4         SANDERS, Jesse at Liberty (11/29/08)           8         3         Adako, Manny at Northeastern (01/03/09)           3         Lin, Jeremy vs Harvard (12/31/08)           9         Sanders, Larry vs VCU (12/06/08)           3         Lin, Jeremy vs Harvard (12/31/08)           3	, , ,		. ,	
1.000(4-4)Battle, Talor at Penn State (11/14/08)1.000(3-3)Janning, Matt at Northeastern (01/03/09)1.000(3-3)ALLEN, Michael at Ohio University (11/16/08)Rebounds12Cornley, Jamelle at Penn State (11/14/08)11Finney, Ben vs Old Dominion (1/5/09)11POLKA, Andy at Loyola (12/02/08)Assists7Greg Rosnick vs Haverford (12/20/08)6Lin, Jeremy vs Harvard (12/31/08)6Maynor, Eric vs VCU (12/06/08)5WORSLEY,Kevin vs Norfolk State (11/19/08)4Kenyi, Max vs Harvard (12/31/08)4SANDERS, Jesse at Liberty (11/29/08)Blocked Shots33Lin, Jeremy vs Harvard (12/31/08)3Lin, Jeremy vs Harvard (12/31/08)4SANDERS, Jesse at Liberty (11/29/08)Blocked Shots33CERASOLI, Justin at Loyola (12/06/08)3Sanders, Larry vs VCU (12/06/08)4CERASOLI, Justin at Loyola (12/20/08)5Tornko, Chad at UNC Wilmington (01/07/08)				
1.000(3-3)Janning, Matt at Northeastern (01/03/09)1.000(3-3)ALLEN, Michael at Ohio University (11/16/08)Rebounds12Cornley, Jamelle at Penn State (11/14/08)11Finney, Ben vs Old Dominion (1/5/09)11POLKA, Andy at Loyola (12/02/08)Assists7Greg Rosnick vs Haverford (12/20/08)6Lin, Jeremy vs Harvard (12/31/08)6Maynor, Eric vs VCU (12/06/08)5WORSLEY,Kevin vs Norfolk State (11/19/08)4Kenyi, Max vs Harvard (12/31/08)6Adako, Manny at Northeastern (01/03/09)8310Adako, Manny at Northeastern (01/03/09)839Steals3Lin, Jeremy vs Harvard (12/31/08)1049Steals11Pishchalnikov, K. vs VCU (12/06/08)11311Pishchalnikov, K. vs VCU (12/06/08)3Greg Rosnick vs Havard (12/31/08)3CERASOLI, Justin at Loyola (12/02/08)11Gewells, Julius vs James Madison (1/10/9)11Finologian vs Navy (11/22/08)12Greg Rosnick vs VCU (12/06/08)3CERASOLI, Justin at Loyola (12/02/08)14Fouls14Sanders, Larry vs VCU (12/06/08)15Tomko, Chad at UNC Wilmington (01/07/08)14Fouls14Sanders, Larry vs VCU (12/06/08)15Tomko, Chad at UNC Wilmington (01/07/08)				
1.000(3-3)ALLEN, Michael at Ohio University (11/16/08)Rebounds12Cornley, Jamelle at Penn State (11/14/08)11Finney, Ben vs Old Dominion (1/5/09)11POLKA, Andy at Loyola (12/02/08)Assists7Greg Rosnick vs Haverford (12/20/08)Assists6Lin, Jeremy vs Harvard (12/31/08)6Maynor, Eric vs VCU (12/06/08)5WORSLEY,Kevin vs Norfolk State (11/19/08)6Kenyi, Max vs Harvard (12/31/08)83Adako, Manny at Northeastern (01/03/09)83Kenyi, Max vs Harvard (12/31/08)93Lin, Jeremy vs Harvard (12/31/08)93Sanders, Larry vs VCU (12/06/08)93Sanders, Larry vs VCU (12/06/08)93CERASOLI, Justin at Loyola (12/02/08)103CERASOLI, Justin at Loyola (12/02/08)11Turnovers7Teague, Adam vs Navy (11/22/08)96Wells, Julius vs James Madison (1/10/09)96Tomko, Chad at UNC Wilmington (01/07/08)				
Rebounds12Cornley, Jamelle at Penn State (11/14/08)11Finney, Ben vs Old Dominion (1/5/09)11POLKA, Andy at Loyola (12/02/08)Assists76Lin, Jeremy vs Harvard (12/31/08)6Maynor, Eric vs VCU (12/06/08)Steals59WORSLEY,Kevin vs Norfolk State (11/19/08)4Kenyi, Max vs Harvard (12/31/08)4SANDERS, Jesse at Liberty (11/29/08)83Adako, Manny at Northeastern (01/03/09)3Kenyi, Max vs Harvard (12/31/08)4SANDERS, Jesse at Liberty (11/29/08)8310Jin Jeremy vs Harvard (12/31/08)3Lin, Jeremy vs Harvard (12/31/08)3Sanders, Larry vs VCU (12/06/08)3Sanders, Larry vs VCU (12/06/08)4Sanders, Larry vs VCU (12/06/08)5Tomko, Chad at UNC Wilmington (01/07/08)				
11Finney, Ben vs Old Dominion (1/5/09)11POLKA, Andy at Loyola (12/02/08)Assists76Lin, Jeremy vs Harvard (12/20/08)6Lin, Jeremy vs Harvard (12/31/08)6Maynor, Eric vs VCU (12/06/08)Steals54Kenyi, Max vs Harvard (12/31/08)4Kenyi, Max vs Harvard (12/31/08)834SANDERS, Jesse at Liberty (11/29/08)839Adako, Manny at Northeastern (01/03/09)10311Jinchalnikov, K. vs VCU (12/06/08)3Sanders, Larry vs VCU (12/06/08)3CERASOLI, Justin at Loyola (12/02/08)1Turnovers7Teague, Adam vs Navy (11/22/08)6Wells, Julius vs James Madison (1/10/09)6Tomko, Chad at UNC Wilmington (01/07/08)	Rebounds	12	. ,	
11POLKA, Andy at Loyola (12/02/08)Assists7Greg Rosnick vs Haverford (12/20/08)6Lin, Jeremy vs Harvard (12/31/08)6Maynor, Eric vs VCU (12/06/08)Steals5WORSLEY,Kevin vs Norfolk State (11/19/08)4Kenyi, Max vs Harvard (12/31/08)4SANDERS, Jesse at Liberty (11/29/08)Blocked Shots3Adako, Manny at Northeastern (01/03/09)3Kenyi, Max vs Harvard (12/31/08)3Lin, Jeremy vs Harvard (12/31/08)3Sanders, Larry vs VCU (12/06/08)3Sanders, Larry vs VCU (12/06/08)4SANDI, Justin at Loyola (12/02/08)7Teague, Adam vs Navy (11/22/08)6Wells, Julius vs James Madison (1/10/09)6Tomko, Chad at UNC Wilmington (01/07/08)		11		
6Lin, Jeremy vs Harvard (12/31/08)6Maynor, Eric vs VCU (12/06/08)Steals5WORSLEY,Kevin vs Norfolk State (11/19/08)4Kenyi, Max vs Harvard (12/31/08)4SANDERS, Jesse at Liberty (11/29/08)Blocked Shots33Adako, Manny at Northeastern (01/03/09)3Kenyi, Max vs Harvard (12/31/08)3Lin, Jeremy vs Harvard (12/31/08)4SANDERS, Jesse at Liberty (11/29/08)3CERASOLI, Jeremy vs Harvard (12/31/08)4Sanders, Larry vs VCU (12/06/08)3CERASOLI, Justin at Loyola (12/02/08)7Teague, Adam vs Navy (11/22/08)6Wells, Julius vs James Madison (1/10/09)6Tomko, Chad at UNC Wilmington (01/07/08)Fouls5Tomko, Chad at UNC Wilmington (01/07/08)		11		POLKA, Andy at Loyola (12/02/08)
6Maynor, Eric vs VCU (12/06/08)Steals5WORSLEY,Kevin vs Norfolk State (11/19/08)4Kenyi, Max vs Harvard (12/31/08)4SANDERS, Jesse at Liberty (11/29/08)Blocked Shots33Adako, Manny at Northeastern (01/03/09)3Kenyi, Max vs Harvard (12/31/08)3Lin, Jeremy vs Harvard (12/31/08)4Sanders, Larry vs VCU (12/06/08)3Sanders, Larry vs VCU (12/06/08)4Senders, Larry vs VCU (12/06/08)5Tomko, Chad at UNC Wilmington (01/07/08)	Assists	7		
Steals5WORSLEY,Kevin vs Norfolk State (11/19/08)4Kenyi, Max vs Harvard (12/31/08)4SANDERS, Jesse at Liberty (11/29/08)Blocked Shots33Adako, Manny at Northeastern (01/03/09)3Kenyi, Max vs Harvard (12/31/08)3Lin, Jeremy vs Harvard (12/31/08)4Sanders, Larry vs VCU (12/06/08)3CERASOLI, Justin at Loyola (12/02/08)4CERASOLI, Justin at Loyola (12/02/08)5Tomko, Chad at UNC Wilmington (01/07/08)		6		Lin, Jeremy vs Harvard (12/31/08)
4Kenyi, Max vs Harvard (12/31/08)4SANDERS, Jesse at Liberty (11/29/08)Blocked Shots3Adako, Manny at Northeastern (01/03/09)3Kenyi, Max vs Harvard (12/31/08)3Lin, Jeremy vs Harvard (12/31/08)3Pishchalnikov, K. vs VCU (12/06/08)3Sanders, Larry vs VCU (12/06/08)4CERASOLI, Justin at Loyola (12/02/08)7Teague, Adam vs Navy (11/22/08)6Wells, Julius vs James Madison (1/10/09)6Tomko, Chad at UNC Wilmington (01/07/08)Fouls5Tomko, Chad at UNC Wilmington (01/07/08)		6		Maynor, Eric vs VCU (12/06/08)
4SANDERS, Jesse at Liberty (11/29/08)Blocked Shots33Adako, Manny at Northeastern (01/03/09)3Kenyi, Max vs Harvard (12/31/08)3Lin, Jeremy vs Harvard (12/31/08)3Pishchalnikov, K. vs VCU (12/06/08)3Sanders, Larry vs VCU (12/06/08)3CERASOLI, Justin at Loyola (12/02/08)Turnovers76Wells, Julius vs James Madison (1/10/09)6Tomko, Chad at UNC Wilmington (01/07/08)Fouls55Tomko, Chad at UNC Wilmington (01/07/08)	Steals	5		WORSLEY,Kevin vs Norfolk State (11/19/08)
Blocked Shots3Adako, Manny at Northeastern (01/03/09)3Kenyi, Max vs Harvard (12/31/08)3Lin, Jeremy vs Harvard (12/31/08)3Pishchalnikov, K. vs VCU (12/06/08)3Sanders, Larry vs VCU (12/06/08)3CERASOLI, Justin at Loyola (12/02/08)Turnovers76Wells, Julius vs James Madison (1/10/09)6Tomko, Chad at UNC Wilmington (01/07/08)Fouls5Tomko, Chad at UNC Wilmington (01/07/08)		4		Kenyi, Max vs Harvard (12/31/08)
3Kenyi, Max vs Harvard (12/31/08)3Lin, Jeremy vs Harvard (12/31/08)3Pishchalnikov, K. vs VCU (12/06/08)3Sanders, Larry vs VCU (12/06/08)3CERASOLI, Justin at Loyola (12/02/08)Turnovers76Wells, Julius vs James Madison (1/10/09)6Tomko, Chad at UNC Wilmington (01/07/08)Fouls5		4		SANDERS, Jesse at Liberty (11/29/08)
3Lin, Jeremy vs Harvard (12/31/08)3Pishchalnikov, K. vs VCU (12/06/08)3Sanders, Larry vs VCU (12/06/08)3CERASOLI, Justin at Loyola (12/02/08)Turnovers77Teague, Adam vs Navy (11/22/08)6Wells, Julius vs James Madison (1/10/09)6Tomko, Chad at UNC Wilmington (01/07/08)Fouls55Tomko, Chad at UNC Wilmington (01/07/08)	Blocked Shots	3		Adako, Manny at Northeastern (01/03/09)
3Pishchalnikov, K. vs VCU (12/06/08)3Sanders, Larry vs VCU (12/06/08)3CERASOLI, Justin at Loyola (12/02/08)Turnovers77Teague, Adam vs Navy (11/22/08)6Wells, Julius vs James Madison (1/10/09)6Tomko, Chad at UNC Wilmington (01/07/08)Fouls55Tomko, Chad at UNC Wilmington (01/07/08)		3		Kenyi, Max vs Harvard (12/31/08)
3       Sanders, Larry vs VCU (12/06/08)         3       CERASOLI, Justin at Loyola (12/02/08)         Turnovers       7       Teague, Adam vs Navy (11/22/08)         6       Wells, Julius vs James Madison (1/10/09)         6       Tomko, Chad at UNC Wilmington (01/07/08)         Fouls       5       Tomko, Chad at UNC Wilmington (01/07/08)		3		Lin, Jeremy vs Harvard (12/31/08)
3CERASOLI, Justin at Loyola (12/02/08)Turnovers77Teague, Adam vs Navy (11/22/08)6Wells, Julius vs James Madison (1/10/09)6Tomko, Chad at UNC Wilmington (01/07/08)Fouls55Tomko, Chad at UNC Wilmington (01/07/08)		3		Pishchalnikov, K. vs VCU (12/06/08)
Turnovers7Teague, Adam vs Navy (11/22/08)6Wells, Julius vs James Madison (1/10/09)6Tomko, Chad at UNC Wilmington (01/07/08)Fouls5Tomko, Chad at UNC Wilmington (01/07/08)		3		Sanders, Larry vs VCU (12/06/08)
6Wells, Julius vs James Madison (1/10/09)6Tomko, Chad at UNC Wilmington (01/07/08)Fouls5Tomko, Chad at UNC Wilmington (01/07/08)		3		CERASOLI, Justin at Loyola (12/02/08)
6Tomko, Chad at UNC Wilmington (01/07/08)Fouls5Tomko, Chad at UNC Wilmington (01/07/08)	Turnovers	7		
Fouls 5 Tomko, Chad at UNC Wilmington (01/07/08)		6		Wells, Julius vs James Madison (1/10/09)
		6		
5 Alvarez, Chris at Northeastern (01/03/09)	Fouls	5		
		5		Alvarez, Chris at Northeastern (01/03/09)

5	SMITH, Anthony at Liberty (11/29/08)
5	WILLIAMS, Jimmy vs South Carolina State (11/28/08)
5	LYNCH-FLOHR, Joey vs Radford (11/25/08)
5	THOMAS, Kenny vs Radford (11/25/08)
5	Avworo, O.J. vs Navy (11/22/08)