KETBAL

CHRIS DARNE

MBB CONTACT/ASSOCIATE SID: KRIS SEARS

2009 00 W/2M Men/c Decirement Coursing

L, 50-66

M 02 EA

PHONE: 757-221-3368 FAX: 757-221-3412

Game #22 Williamsburg, Va.

EMAIL: KASEAR@WM.EDU Kaplan Arena

er Stein Forward

| 2008-09 W @WI MEN'S B ASKETBALL S CHEDULE | | | | | | | | |
|--|-------------------|----------------|------------------|------------------|--|--|--|--|
| Ove | rall: 6-15 | Home: 4-7 | Away: 1-8 | Conference: 1-10 | | | | |
| NOVI | EMBER | | | | | | | |
| 14 | at Penn | State TV: BTN | l | L, 51-65 | | | | |
| 16 | at Ohio | L, 55-74 | | | | | | |
| 19 | NORFO | LK STATE | | W, 74-58 | | | | |
| 22 | NAVY | | | L, 99-102 3 OT | | | | |
| 25 | RADFO | RD | | W, 73-53 | | | | |
| 28 | vs. South | n Carolina Sta | te ^ | W, 74-63 | | | | |
| 29 | at Liberty | L, 74-80 2OT | | | | | | |

at Loyola (Chicago) TV: ESPN Full Court/ESPN360 L, 61-64 2 VCU³ 6 20

| | ADV | |
|----|-----------|-----------|
| 31 | HARVARD | W, 67-54 |
| 20 | HAVERFORD | vv, 03-30 |

JANUARY

| 3 | at Northeastern * | L, 44-60 |
|----|---------------------------------------|------------|
| 5 | OLD DOMINION * | L, 50-62 |
| 7 | at UNCW * TV: ESPN Regional/MASN | W, 73-59 |
| 10 | JAMES MADISON * | L, 65-74 |
| 14 | GEORGE MASON * | L, 57-61 |
| 17 | at Delaware * TV: CSN-MA, CSN-P, CSS | L, 62-71 |
| 21 | at Hofstra * | L, 44-54 |
| 24 | at Drexel * | L, 49-62 |
| 28 | TOWSON * | L, 56-69 |
| 31 | GEORGIA STATE * TV: CSS, WSKY, ESPN36 | 0 L, 51-58 |
| | | |

FEBRUARY

| 4 | NORTHEASTERN * TV: CSN-NE, WSKY | (, ESPN360 7 PM |
|----|---------------------------------|-----------------|
| 7 | at VCU * | 7:30 PM |
| 11 | UNCW * | 7 PM |
| 14 | at James Madison * | 7 PM |
| 18 | at Towson * | 7 PM |
| 21 | ESPNU BRACKETBUSTER | |
| 25 | at Old Dominion * | 7 PM |
| 28 | DREXEL * | 7 PM |
| | | |
| | | |

MARCH

CAA Tournament First Round (Richmond, Va.) 6

- CAA Tournament Quarterfinals (Richmond, Va.) 7
- CAA Tournament Semifinals (Richmond, Va.) 8
- 9 CAA Tournament Final (Richmond, Va.)

^ Liberty Thanksgiving Tournament (Lynchburg, Va.)

- * Colonial Athletic Association game
- BTN Big Ten Network
- CSN-MA Comcast SportsNet Mid-Atlantic
- CSN-P Comcast SportsNet Philadelphia CSN-NE - Comcast SportsNet New England
- MASN Mid-Atlantic Sports Network
- CSS Comcast/Charter Sports Southeast
- WSKY WSKY-TV (Hampton Roads) Channel 4

Home Games are in BOLD CAPS and played at Kaplan Arena

WILLIAM AND MARY TRIBE (6-15, 1-10 CAA) VS.

Northeastern Huskies (15-6, 10-1 CAA)

Wednesday February 4, 2009 Т L 7 PM

TRIBE HOSTS CAA-LEADING NORTHEASTERN

The William and Mary men's basketball team will wrap up a three-game homestand with the CAA-leading Northeastern Huskies on Wednesday, Feb. 4. Tip-off is slated for 7 p.m. at Kaplan Arena. The contest will be televised on WSKY Channel 4 and Comcast SportsNet New England. The Tribe-Huskies tilt will also be available over the Web at ESPN360.com.

W&M fell to Georgia State, 58-51, in the second of its three straight home games. The Panthers shot 60.9 percent in the second half and held a 19-2 advantage in points off turnovers to outdistance the Green and Gold. Sophomore forward Marcus Kitts led the Tribe with nine points and five rebounds in his first collegiate start. Juniors David Schneider and Danny Sumner along with sophomore Matt McFadden each scored eight points in the setback. Freshman Quinn McDowell led the Tribe with nine rebounds. NU has won four straight and nine of its last 10 games, following a 73-59 win over Delaware on Jan. 31. Matt Janning led three Huskies players in double figures with 19, while Manny Adako added 17.

Fans can catch the action on the Tribe Radio Network with Jay Colley and Bill McDonald on the call. The broadcast can be heard live over the Internet at TribeAthletics.com. Live stats can also be found on the W&M Web site.

STORY LINES

- W&M has won both meetings between the Tribe and Huskies in Williamsburg, including a 55-53 come-from-behind victory last season. W&M overcame a 12point halftime deficit by shooting 50 percent from the floor and holding NU scoreless for the final 4:43 of the contest.

- In starting the last five games, freshman Quinn McDowell is averaging 10.8 points and 6.2 rebounds per game, while shooting 60.6 percent from the floor and 69.2 percent from 3-point range.

PROBABLE STARTING LINEUPS

WILLIAM AND MARY TRIBE

| Pos. G G F F | No. 1 22 2 20 45 | Name Kendrix Brown Danny Sumner David Schneider Quinn McDowell Marcus Kitts | Ht. 6-3 6-7 6-3 6-5 6-9 | Wt. 205 215 187 195 225 | CI./EI. Fr./Fr. Jr./Jr. Jr./Jr. Fr./Fr. So./So. | PPG 3.6 14.3 13.8 8.8 3.4 | APG 2.1 1.3 2.6 1.0 0.6 | RPG Other 3.3 4.4 .339 3FG% 3.1 .873 FT% 4.7 .540 FG% 2.5 |
|--------------------------|---------------------------------|--|--|--|--|--|--|--|
| Nort | HEASTI | ern Huskies | | | | | | |
| Pos. | No. | Name | Ht. | Wt. | CI./EI. | PPG | APG | RPG Other |
| F | 24 | Eugene Spates | 6-8 | 220 | Sr./Sr. | 7.2 | 0.9 | 2.6 .385 3FG% |
| F | 32 | Manny Adako | 6-8 | 235 | Jr./Jr. | 11.7 | 0.6 | 4.5 .583 FG% |
| С | 54 | Nkem Ojougboh | 6-9 | 222 | Sr./Jr. | 7.4 | 1.2 | 4.8 |
| G | 3 | Chaisson Allen | 6-4 | 190 | So./So. | 9.4 | 3.2 | 5.1 1.8 SPG |
| G | 23 | Matt Janning | 6-4 | 195 | Jr./Jr. | 15.6 | 2.8 | 4.5 .747 FT% |



SCOUTING NORTHEASTERN

The Huskies enter the game with the Tribe alone in first place in the CAA. Following its 68-63 win at VCU on Jan. 27, NU took over sole possession of the top spot and own a twogame advantage over VCU due to holding the tiebreaker. Northeastern is 15-6 overall and 10-1 in CAA play. The Huskies are coming off a 73-59 win over Delaware on Jan. 31.

NU is one of the top defensive teams in the nation, holding opponents to just 59.4 points per game. That statistic not only leads the CAA, but ranks 19th in the country. The Huskies also rank second in the CAA in free throw percentage (73.0), 3-point field goal percentage (35.9), steals per game (7.7) and turnover margin (+1.48). The free throw percentage number also ranks 43rd nationally.

Junior guard Matt Janning leads the way for NU, averaging 15.6 points per game. His ppg ranks fourth in the CAA, and he has proven to be a versatile player with the ability to shoot the 3-point shot and drive. He ranks among the league leaders in 3-point field goal percentage (36.4) and free throw percentage (74.7). Junior Manny Adako is the Huskies' second leading scorer at 11.7 points per game. He has upped his average to 13.3 per contest in league games and ranks second in the CAA in field goal percentage. He is shooting 58.3 percent from the floor, which also ranks 28th nationally.

Sophomore guard Chaisson Allen averages 9.4 points per game, while leading the Huskies in rebounds (5.1), assists (3.2) and steals (1.8). His steals per game average ranks third in the CAA. Senior Eugene Spates ranks fourth in the CAA in 3-point shooting at 38.5 percent on the season.

Following its 60-44 win over the Tribe in early January, Northeastern took a 3-2 advantage in the all-time series with the College. W&M won the only two meetings between the teams in Williamsburg, including a 55-53 win last season. The College overcame a 12-point halftime deficit to knock off the Huskies at Kaplan Arena last season

TRIBE CAREER VS. NORTHEASTERN

| SEAN M | ICCURD | Y | | | | | | | | | | | | | |
|------------------------|----------------|-------------------|--------------------|---------------|---------------------|------------------------|--------------------|------------------------|-------------------|-------------------|---------------|-----------|---------------|---------------|------------------|
| D ате 1/3/09 | STARTS | М ім 7 | FG-A 1-2 | Рст .500 | 3FG-A 1-2 | Рст .500 | FT-A 0-0 | Р ст .000 | О-D 0-0 | R ев 0 | A 0 | TO | B 0 | S 0 | Р тs 3 |
| TOTALS | 1/0 | 7-7.0 | 1-2 | .500 | 1-2 | .500 | 0-0 | .000 | 0-0 | 0-0.0 | 0-0.0 | 1 | Ō | Ō | 3-3.0 |
| CHRIS I | DARNEL | L | | | | | | | | | | | | | |
| DATE | STARTS | | FG-A | Рст | 3FG-A | Рст | FT-A | Рст | O-D | REB | Α | то | в | S | PTS |
| 2/2/06 | | 6 | 1-3 | .333 | 0-0 | .000 | 0-0 | .000 | 1-0 | 1 | 1 | 0 | 0 | 0 | 2 |
| 1/6/07 | | 10 | 1-3 | .333 | 0-1 | .000 | 0-0 | .000 | 2-1 | 3 | 0 | 1 | 0 | 0 1 | 2 |
| 1/16/08 2/9/08 | | 24 15 | 5-8 0-2 | .625 .000 | 1-1 0-1 | 1.000 .000 | 1-3 1-2 | .333 .500 | 1-2 0-3 | 3 3 | 1 0 | 2 1 | 0 0 | 0 | 12 1 |
| 2/9/08 | * | 23 | 0-2 | .000 | 0-1 | .000 | 0-0 | .000 | 0-3 1-2 | 3 | 0 | 1 | 0 | 0 | 0 |
| TOTALS | 5/1 | 23 78-15.6 | 7-19 | .368 | 1-4 | .250 | 2-5 | .000 .400 | 5-8 | 3 13-2.6 | 2-0.4 | 5 | 0 | 1 | 17-3.4 |
| STEVEN | HESS | | | | | | | | | | | | | | |
| DATE | STARTS | MIN | FG-A | Рст | 3FG-A | Рст | FT-A | Рст | O-D | Reb | А | то | в | s | PTS |
| 1/16/08 | | 11 | 0-0 | .000 | 0-0 | .000 | 0-0 | .000 | 0-2 | 2 | 0 | 1 | 1 | 0 | 0 |
| 2/9/08 | | 5 | 0-0 | .000 | 0-0 | .000 | 0-0 | .000 | 1-0 | 1 | 0 | 3 | 0 | 0 | 0 |
| TOTALS | 2/0 | 16-8.0 | 0-0 | .000 | 0-0 | .000 | 0-0 | .000 | 1-2 | 3-1.5 | 0-0.0 | 4 | 1 | 0 | 0 |
| MARCU | s кіттs | | | | | | | | | | | | | | |
| DATE | STARTS | Min | FG-A | Рст | 3FG-A | Рст | FT-A | Рст | O-D | Reb | Α | то | в | s | PTS |
| 2/9/08 | | 4 | 1-2 | .500 | 0-0 | .000 | 0-0 | .000 | 1-0 | 1 | 0 | 0 | 0 | 0 | 2 |
| 1/3/09 | | 4 | 0-0 | .000 | 0-0 | .000 | 0-0 | .000 | 0-0 | 0 | 0 | 0 | 1 | 0 | 0 |
| TOTALS | 2/0 | 8-4.0 | 1-2 | .500 | 0-0 | .000 | 0-0 | .000 | 1-0 | 1-0.5 | 0-0.0 | 0 | 1 | 0 | 2-1.0 |
| SEAN M | ICCURD | Y | | | | | | | | | | | | | |
| DATE | STARTS | | FG-A | Рст | 3FG-A | Рст | FT-A | Рст | O-D | Reb | Α | то | в | s | Pts |
| 1/3/09 | * | 30 | 2-6 | .333 | 1-2 | .500 | 0-0 | .000 | 0-1 | 1 | 2 | 4 | 0 | 0 | 5 |
| TOTALS | 1/1 | 30-30.0 | 2-6 | .333 | 1-2 | .500 | 0-0 | .000 | 0-1 | 1-1.0 | 2-2.0 | 4 | 0 | 0 | 5-2.5 |
| | MCDOW | | | | | | | | | | | | | | |
| DATE | S TARTS | Min | FG-A | Рст | 3FG-A | Рст | FT-A | Рст | O-D | REB | Α | | В | S | PTS |
| 1/3/09 | 4/0 | 27 | 4-5 | .800 | 0-0 | .000 | 4-4 | 1.000 | 1-3 | 4 | 1 | 1 | 0 | 2 | 12 |
| TOTALS | 1/0 | 27-27.0 | 4-5 | .800 | 0-0 | .000 | 4-4 | 1.000 | 1-3 | 4-4.0 | 1-1.0 | 1 | 0 | 2 | 12-12.0 |
| | ICFADDE | | | - | | _ | / | _ | | _ | | | _ | ~ | - |
| DATE | S TARTS | MIN | FG-A | Рст | 3FG-A | Рст | FT-A | Рст | O-D | Reb | Α | то | В | S | PTS |
| 1/3/09 | 4/0 | 5 5-5.0 | 0-0 0-0 | .000. .000 | 0-0 | .000. .000 . | 0-0 | .000. .000 . | 0-0 0-0 | 0 0-0.0 | 0 | 0 0 | 0 | 0 | 0 |
| TOTALS | 1/0 | 5-5.0 | 0-0 | .000 | 0-0 | .000 | 0-0 | .000 | 0-0 | 0-0.0 | 0-0.0 | U | U | U | 0-0.0 |
| | SCHNEID | | | _ | | _ | | _ | | _ | | | _ | _ | _ |
| DATE | STARTS | Min | FG-A | Рст | 3FG-A | Рст | FT-A | Рст | O-D | Reb | Α | то | B | S | PTS |
| 1/6/07 | * | 31 | 4-9 | .444 | 4-8 | .500 | 1-2 | .500 | 3-5 | 8 | 2 | 0 | 0 | 1 | 13 |
| 1/16/08 | * | 35 | 2-6 | .333 | 2-6 | .333 | 4-4 | 1.000 | 1-2 | 3 | 1 | 3 | 0 | 2 | 10 |
| 2/9/08 1/3/09 | * | 34 29 | 2-8 | .250 .125 | 1-6 0-3 | .167 | 2-2 | 1.000 | 2-1 | 3 2 | 3 2 | 3 2 | 0 0 | 3 2 | 7 2 |
| TOTALS | 4/4 | 29 128-32.0 | 1-8 9-31 | .125 .290 | 0-3 7-23 | .000 .304 | 0-0 7-8 | .000 .875 | 1-1 7-9 | ∠ 16-4.0 | ∠ 8-2.0 | 28 | 0 | 2 | ∠ 32-8.0 |
| IUIALS | 4/4 | 120-32.0 | 3-31 | .290 | 1-23 | .304 | 1-0 | .013 | 1-9 | 10-4.0 | 0-2.0 | 0 | U | 0 | 52-0.0 |

MEDIA INFORMATION

WILLIAM AND MARY SPORTS INFORMATION

Kris Sears, Assoc. Director (MBB Contact) Office: (757) 221-3368 Cell: (765) 860-1205 E-mail: kasear@wm.edu Fax: (757) 221-3412 Website: www.TribeAthletics.com

CAA TELEPHONIC PRESS CONFERENCES

Members of the media are invited to participate in the CAA weekly telephonic press conference series. The first call will occur on January 5 and run each Monday morning through March 2. CAA coaches will be available to answer questions beginning at 10:00 a.m. The phone number to take part in the call is 866-809-6768. Members of the media should contact Rob Washburn (804-754-1616 x19) at the CAA office with any questions. Comments from the call will also be available on the web at www.caasports.com on Monday afternoons.

| 10:00am 10:10am | Tom Pecora, Hofstra Bill Coen, Northeastern |
|--------------------|--|
| 10:20am | Anthony Grant, VCU |
| 10:30am | Blaine Taylor, ODU |
| 10:40am | Tony Shaver, W&M |
| 10:50am | Benny Moss, UNCW |
| 11:00am | Matt Brady, JMU |
| 11:10am | Jim Larranaga, MASON |
| 11:20am | Pat Kennedy, Towson |
| 11:30am | Monte' Ross, Delaware |
| 11:40am | Bruiser Flint, Drexel |
| 11:50am | Rod Barnes, Georgia State |

WILLIAM AND MARY RADIO NETWORK

Teaming up once again to call all the action of Tribe basketball over the airwaves will be **Jay Colley**, **Charlie Woollum** and **Bill McDonald**. It is the 20th season for Colley and McDonald on the air together, while Woollum joins the crew for the fifth season.

The flagship stations for the radio network are WYTD, 92.3 FM, and WBACH, 107.9 FM. W&M games can be heard on all of the following stations:

| WYTD (92.3 FM) | Williamsburg |
|------------------|--------------|
| WBACH (107.9 FM) | Williamsburg |
| WCLM (1450 AM) | Richmond |
| WBRG (1050 AM) | Lynchburg |

Tribe basketball games can also be heard live via the Internet. Go to the W&M website: **www.TribeAthletics.com** and click on the "Live Audio" link for more information.

ON THE INTERNET

For complete coverage of all 23 of William and Mary's teams on the Internet, go to **www.TribeAthletics. com**. The official site of Tribe athletics features the most recent press releases, statistics and schedule information, as well as the latest basketball game notes and season updates.

VIA CELL PHONE

Fans can have final scores for all W&M sports sent as a text message to a cell phone. "eSCORES" is a free service available from Stretch Internet, the Tribe's Internet broadcast partner. To sign up for this service, go to the W&M web site: **www.TribeAthletics.com** and click on the "eSCORES" link at the top of the page.

TALE OF THE TAPE

| Series History Last Meeting | | |
|--------------------------------|----------------|-------|
| Overall Stats | W&M | NU |
| Points Per Game | 62.5 | 63.2 |
| Opp. Points Per Game | 64.7 | 59.4 |
| Scoring Differential | -2.2 | +3.8 |
| Field Goal Percentage | .409 | .440 |
| Opp. Field Goal Percentage | .433 | .416 |
| 3-Point Percentage | .314 | .359 |
| Opp. 3-Point Percentage | .354 | .327 |
| Free Throw Percentage | .666 | .730 |
| Opp. Free Throw Percentage | .688 | .721 |
| Rebounds Per Game | 34.4 | 31.2 |
| Off. Rebounds Per Game | 11.7 | 10.2 |
| Def. Rebounds Per Game | 22.7 | 21.0 |
| Opp. Reb. Per Game | 34.0 | 30.8 |
| Opp. Off. Reb. Per Game | 10.8 | 10.7 |
| Opp. Def. Reb. Per Game | 23.2 | 20.1 |
| Rebound Differential | +0.3 | +0.4 |
| Assists Per Game | 13.6 | 11.9 |
| Opp. Assists Per Game | 13.1 | 9.9 |
| Turnovers per game | 14.5 | 13.2 |
| Opp. Turnovers per game | 13.9 | 14.7 |
| Block Shots Per Game | 2.3 | 2.7 |
| Opp. Block Shots Per Game | 3.9 | 3.1 |
| Steals Per Game | 6.2 | 7.7 |
| Opp. Steals Per Game | 7.8 | 6.8 |
| CONFERENCE STATS | W&M | NU |
| Points Per Game | 54.6 | 64.1 |
| Opp. Points Per Game | 63.3 | 52.8 |
| Scoring Differential | -8.6 | +11.3 |
| Field Goal Percentage | .375 | .474 |
| Opp. Field Goal Percentage | .435 | .372 |
| 3-Point Percentage | .288 | .389 |
| Opp. 3-Point Percentage | .384 | .324 |
| Free Throw Percentage | .648 | .722 |
| Opp. Free Throw Percentage | .713 | .691 |
| Rebounds Per Game | 31.8 | 32.5 |
| Off. Rebounds Per Game | 10.9 | 9.0 |
| Def. Rebounds Per Game | 20.9 | 23.5 |
| Opp. Reb. Per Game | 34.7 | 28.3 |
| Opp. Off. Reb. Per Game | 10.5 | 10.3 |
| Opp. Def. Reb. Per Game | 24.2 | 18.0 |
| Rebound Differential | -2.9 | +4.2 |
| Assists Per Game | 10.6 | 12.7 |
| Opp. Assists Per Game | 13.6 | 8.6 |
| Turnovers per game | 13.9 | 12.9 |
| Opp. Turnovers per game | 13.4 | 13.1 |
| Block Shots Per Game | 2.4 | 2.6 |
| Opp. Block Shots Per Game | 4.5 | 2.5 |
| Steals Per Game | 5.9 | 7.3 |
| Opp. Steals Per Game | 7.9 | 6.5 |

| ALEX S Date 2/2/06 1/6/07 1/3/09 Totals | MITH Starts 3/0 | M IN 5 15 11 31-10.3 | FG-A 1-1 1-2 1-2 3-5 | Рст 1.000 .500 .000 .600 | 3FG-A 0-0 0-0 0-0 0-0 | Рст .000 .000 .000 .000 | FT-A 0-1 2-2 0-2 2-5 | Рст .000 1.000 .000 .400 | O-D 0-0 0-1 1-1 1-2 | R ев 0 1 2 3-1.0 | A 0 1 2-0.7 | TO 1 1 1 3 | B 0 0 0 0 | S 0 0 0 0 | Ртs 2 4 2 8-2.7 |
|--|-----------------------|--|----------------------------------|--------------------------------------|---|-------------------------------------|--|--------------------------------------|---|--|-----------------------------|--------------------------------------|-------------------------------------|-------------------------------------|-----------------------------|
| PETER STEIN | | | | | | | | | | | | | | | |
| DATE | STARTS | MIN | FG-A | Рст | 3FG-A | Рст | FT-A | Рст | O-D | Reb | Α | то | в | s | PTS |
| 2/2/06 | | 15 | 2-3 | .667 | 0-0 | .000 | 0-0 | .000 | 1-0 | 1 | 0 | 0 | 0 | 0 | 4 |
| 1/6/07 | * | 24 | 4-7 | .571 | 1-1 | 1.000 | 0-0 | .000 | 0-3 | 3 | 0 | 2 | 0 | 1 | 9 |
| 1/16/08 | * | 21 | 4-6 | .667 | 0-0 | .000 | 2-2 | 1.000 | 1-2 | 3 | 2 | 2 | 1 | 1 | 10 |
| 2/9/08 | * | 30 | 3-5 | .600 | 0-0 | .000 | 0-0 | .000 | 3-8 | 11 | 0 | 5 | 0 | 2 | 6 |
| 1/3/09 | * | 29 | 2-4 | .500 | 0-0 | .000 | 2-2 | 1.000 | 1-3 | 4 | 1 | 2 | 0 | 0 | 6 |
| TOTALS | 5/4 | 119-23.8 | 15-25 | .600 | 1-1 | 1.000 | 4-4 | 1.000 | 6-16 | 22-4.4 | 3-0.6 | 11 | 1 | 4 | 35-7.0 |
| DANNY | SUMNE | R | | | | | | | | | | | | | |
| DATE | S TARTS | Min | FG-A | Рст | 3FG-A | Рст | FT-A | Рст | O-D | Reb | Α | то | в | s | PTS |
| 1/16/08 | * | 23 | 1-4 | .250 | 1-3 | .333 | 0-0 | .000 | 0-1 | 1 | 0 | 0 | 1 | 0 | 3 |
| 2/9/08 | * | 23 | 3-7 | .429 | 1-3 | .333 | 2-2 | 1.000 | 1-3 | 4 | 0 | 1 | 0 | 0 | 9 |
| 1/3/09 | * | 35 | 2-8 | .250 | 1-5 | .200 | 9-11 | .818 | 0-5 | 5 | 1 | 1 | 1 | 0 | 14 |
| TOTALS | 3/3 | 81-27.0 | 6-19 | .316 | 3-11 | .272 | 11-13 | .846 | 1-9 | 9-3.0 | 1 | 2 | 2 | 0 | 26-8.7 |

A HAPPY BIRTHDAY

Sophomore forward Marcus Kitts celebrated his 20th birthday on Jan. 31, the same night as the Tribe's game against Georgia State, and the 6-9 forward earned his first collegiate start. Kitts turned in a solid performance in the post, finishing with a team-high nine points on 4-of-4 from the field to go along with five rebounds.

MCFADDEN PRODUCING OFF THE BENCH

Sophomore guard Matt McFadden has been a pleasant surprise off the bench for the Tribe this season. After missing each of the last two years due to personal reasons and rejoining the program as a walk-on for the 2008-09 campaign, the Medford, N.J., native has appeared in 20 games, averaging 3.3 points per contest. In each of the Tribe's last two games, he has led the W&M bench in scoring, including a career-high tying eight points against Georgia State. He was 2-of-3 from 3-point range against the panthers. On seven occasions this season, McFadden has scored six or more points off the bench for the Green and Gold.

TRIBE DRAWS MANHATTAN FOR BRACKETBUSTERS

The Tribe received word on its ESPNU BracketBusters opponent, and the College will host Manhattan College of the Mid-Atlantic Athletic Conference (MAAC) on Saturday, Feb. 21. Tip-off for the contest is still to be announced. It marks the third straight season in which the College has competed in the event, and the Jaspers will be the second MAAC opponent that W&M has faced.

Manhattan currently owns a record of 11-10 overall and 5-6 in the MAAC. The Jaspers, who are led by third-year head coach Barry Rohrssen, are coming off a 68-49 loss to Niagara on Jan. 31. The Tribe and Jaspers have one common opponent in Hofstra. W&M fell its CAA counterpart, 54-44, on the road on Jan. 21, while Manhattan dropped a 65-61 decision to Hofstra at home on Nov. 29. Last season, the Jaspers finished with a 12-19 record. W&M and Manhattan have met on two occasions with each team tallying a home victory. The squads last met during the 1990-91 season with the Jaspers tallying a 73-59 win. W&M defeated Manhattan, 71-53, in Williamsburg during the 1988-89 campaign.

During the 2007 BracketBusters event, the College fell on the road at Fairfield, 61-45. Fairfield, liked Manhattan, is a part of the MAAC. Last season, W&M dropped a home game in the event to Loyola (Chicago), 71-66.

McDOWELL SHOOTING THE LONGBALL

Over the last six games, freshman forward Quinn McDowell has developed into a 3-point option for the Green and Gold. Following an 0-of-4 effort from 3-point range in the Tribe's loss to James Madison on Jan. 10, McDowell was only shooting 20.8 percent from 3-point range. He was 5-of-24 from deep through the opening 15 games and had missed each of its last nine attempts from 3-point range. The Green and Gold rookie spent a little extra time in the gym, which has paid dividends. Over the last six games, McDowell is shooting 67.7 percent (10-of-15) from 3-point range. His 10 longball over the stretch double the five he made in the first 15 games. McDowell connected on multiple triples in three of the six contests, including a career-high 3-of-3 from long range against Towson.

SCHNEIDER FOR 3

Junior guard David Schneider ranks third in the CAA and 81st nationally (as of Feb. 1) in 3-pointers made per game. He is connecting on 2.55 treys per contest. Over the College's 20 games this season, Schneider has drilled 51 longballs. At his current 3-pointers made per game pace this season, the 6-3 guard would rank second in school history just behind the record mark of 2.59 triples per contest held by Greg Burzell during the 1987-88 campaign.



McDOWELL AMONG CAA'S TOP ROOKIES

Freshman forward Quinn McDowell has proven his worth during his first campaign in the Green and Gold, and his numbers place him among the top rookies in the CAA. The Mason, Ohio native ranks among the top 5 in minutes per game, rebounds per game, field goal percentage and free throw percentage among CAA freshmen. In fact, his field goal percentage of 54 percent not only leads the Tribe, but is the best among CAA rookies. Here is a look at how McDowell ranks among the top CAA rookies (as of Feb. 1):

| Minutes per game 1. Devon Moore (JMU) 2. Troy Franklin (Towson) 3. Bradford Burgess (VCU) 4. Julius Wells (JMU) | 33.0 30.1 28.3 27.7 |
|--|---------------------------------|
| 5. Quinn McDowell (W&M) | 26.5 |
| Rebounds Per Game 1. Samme Givens (Drexel) 2. Jerel Stephenson (UNCW) 2. Julius Wells (JMU) 4. Quinn McDowell (W&M) 4. Andrey Semenov (JMU) | 6.7 5.2 5.2 4.7 4.5 |
| Field Goal Percentage | |
| 1. Quinn McDowell (W&M) | .540 (68-126) |
| 3. Ryan Pearson (Mason) | .509 (59-116) |
| 2. Andrey Semenov (JMU) | .493 (68-138) |
| 5. Devon Moore (JMU) | .484 (74-153) |
| 3. Samme Givens (Drexel) | .482 (40-83) |
| Free Throw Percentage | |

| i i oo i iii on i oi oo iitago | |
|--------------------------------|--------------|
| 1. Andrey Semenov (JMU) | .852 (52-61) |
| 2. Devon Moore (JMU) | .848 (67-79) |
| 3. Quinn McDowell (W&M) | .773 (34-44) |
| 4. Troy Franklin (Towson) | .716 (48-67) |

ROOKIE STARTERS

5. Bradford Burgess (VCU)

In each of the Tribe's last five contests, W&M head coach Tony Shaver has gone with different looks in the starting lineup, but on every occasion the first five on the court included a pair of freshmen in Kendrix Brown and Quinn McDowell. The pair has put up impressive numbers as starters in those contests. McDowell led the Tribe with 15 points and nine rebounds at Delaware, and vs. Towson, he scored a career-high 16 points. Over the fourgame stretch, McDowell is second on the team at 10.8 points per game to go along with a team-best 6.2 rebounds per game. He is also shooting 60.6 percent from the floor and 69.2 percent from 3-point range. Brown, on the other hand, has been more of a floor general. He has led the squad in assists in four of the five games. He registered three assists compared to just one turnover in both games at Delaware and Hofstra, before handing out four assists at Drexel. Brown dished out a career-high tying five helpers vs. Towson. He also pulled down a career-best nine rebounds at Delaware on Jan. 17.

.667 (28-42)

WHAT CAN BROWN DO FOR YOU?

After starting six games earlier this season with various players battling injury, freshman guard Kendrix Brown earned his way back into the first five and does not appear to be willing to part with his spot. The Norfolk, Va., native has started each of the College's last five games and led the Green and Gold in assists in four of those contests. Against Towson on Jan. 28, Brown dished out a career-high tying five assists. Over the five-game stretch, Brown is averaging 3.2 assists per game. He also turned in a career-best nine rebounds in the College's road game at Delaware on Jan. 17.

Known for his athleticism and ability on the defensive end through the opening half of the season, the Tribe rookie has started to show his skill on the offensive end of the court as well. Brown enjoyed a career night in the Tribe's 74-65 setback to James Madison on Jan. 10 as he tallied his first career double-digit scoring performance with 10 points on 4-of-7 from the floor. The 6-3 guard followed that performance with seven-point outings against both UNC Wilmington and George Mason.

TRIBE TRENDS

| By MONTH In November In December In January In February In March | 07-08 1-4 3-3 7-2 3-5 3-2 | 08-09 3-4 2-2 1-9 0-0 0-0 | Shaver Era 13-17 16-16 18-42 11-27 4-6 | | |
|---|---|--|---|--|--|
| RECORD IN Decided by 5 pts or less Decided by 5-10 pts Decided by 11 or more pts At night (After 6 p.m.) During the day Decided in OT Televised | 9-2 4-6 4-8 9-12 8-4 1-0 4-4 | 0-3 0-5 6-7 4-10 2-5 0-2 1-5 | 18-20 18-43 31-58 45-73 15-32 3-6 6-20 | | |
| S CORING Less than 60 points 60-69 points 70-79 points 80-89 points 90-99 points 100 or more points | 4-11 5-3 7-1 1-1 0-0 0-0 | 0-10 1-3 4-1 1-0 0-1 0-0 | 7-54 16-35 19-14 14-3 5-2 0-0 | | |
| ALLOWING Less than 60 points 60-69 points 70-79 points 80-89 points 90-99 points 100 or more points | 9-5 6-4 2-5 0-2 0-0 0-0 | 5-2 1-8 0-3 0-1 0-0 0-1 | 29-13 23-30 10-36 1-19 0-7 0-3 | | |
| RECORD WHEN Leading at the half Trailing at the half Tied at the half Lead with 5 min. left Trailing with 5 min. left Tied with 5 min. left Three in double digits Four in double digits Five in double digits | 7-1 9-15 1-0 12-0 4-15 1-1 9-7 4-1 1-0 | 4-2 2-10 0-3 6-0 0-15 0-0 2-4 1-1 1-0 | 39-14 19-87 2-6 52-8 6-98 2-2 25-35 16-10 5-0 | | |
| SHOOTING FROM THE FIELD 50 percent or better between 40 and 50% Less than 40% Opp. shooting 50% Opp. shoots 40-50% Opp. shoots less than 40% Better than opponent Worse than opponent Hits 8 or more 3-pt. FGs More 3-pt. FG than opp. Shoots 50% from 3-pt. FGs | 4-0 10-5 3-11 0-5 8-10 9-1 13-2 4-14 9-8 13-5 3-0 | 3-0 3-3 0-12 0-0 3-14 3-1 4-1 2-14 2-3 4-3 0-0 | 22-0 31-47 7-61 1-41 31-54 29-13 51-12 9-92 25-24 33-26 9-4 | | |
| SHOOTING FROM THE FREE THRO Makes More Than Opp. Makes Less than Opp. Shoots 70% or better Opp. Shoots 70% or better | W LINE 12-1 4-14 10-7 9-7 | 6-5 0-7 4-3 2-7 | 50-34 9-65 35-46 22-53 | | |
| REBOUNDING Outrebounding opp. Outrebounded by opp. Wins Offensive glass Loses Offensive glass Wins Defensive glass Loses Defensive glass | 5-5 11-10 3-10 13-5 11-2 6-13 | 4-6 2-8 3-7 2-6 5-4 1-11 | 36-41 21-59 22-60 36-43 51-31 10-67 | | |
| TURNOVERS Fewer Turnovers than opp. More Turnovers than opp. 10 or fewer turnovers more than 10 turnovers | 11-5 5-6 5-4 12-12 | 3-6 3-8 1-2 5-13 | 31-30 26-66 9-11 51-97 | | |

SCORING BREAKDOWN

| CLASS | Р тs | Рст. | |
|---------------------------------|---------------------|----------------------|--|
| Freshmen | 256 | 19.5 | |
| Sophomore | 133 | 10.1 | |
| Junior | 724 | 55.2 | |
| Senior | 199 | 15.2 | |
| Scoring | Р тs | Рст. | |
| Starters | 930 | 70.9 | |
| Bench | 392 | 29.1 | |
| POINTS IN THE PAINT | Р т ѕ | APG | |
| W&M | 516 | 24.6 | |
| Opponents | 494 | 23.5 | |
| Points off Turnovers | Ртs | APG | |
| W&M | 302 | 14.4 | |
| Opponents | 315 | 15.0 | |
| Вексн Scoring | Р тs | APG | |
| W&M | 392 | 18.7 | |
| Opponents | 369 | 17.6 | |
| FT% Last 5 minutes + OT | FTM-A | Рст. | |
| W&M | 105-127 | .827 | |
| Opponents | 102-146 | .699 | |
| FG% Last 5 minutes + OT | FGM-A | Р ст . | |
| W&M | 86-204 | .422 | |
| Opponents | 76-157 | .484 | |
| 3FG% Last 5 мілитеs + OT | 3FGM-A | Рст. | |
| W&M | 28-85 | .329 | |
| Opponents | 16-42 | .381 | |

LEADING SCORERS

11 - Danny Sumner (15 at PSU, 12 at Ohio, 24 vs. NSU, 21 vs. RU, 23 at LU, 18 at LUC, 18 vs. VCU, 14 at NU, 16 vs. JMU, 17 vs. Mason, 19 vs. Towson)

8 - David Schneider (31 vs. Navy, 22 vs. SCSU, 23 at LU, 16 vs. Harvard, 17 vs. ODU, 17 at UNCW, 18 at Hofstra, 17 at Drexel)

1 - Alex Smith (16 vs. Haverford); Quinn McDowell (15 at Delaware); Marcus Kitts (9 vs. Ga. State)

LEADING REBOUNDERS

6 - Quinn McDowell (7 at LU, 8 vs. Haverford, 10 vs. Harvard, 9 at Delaware, 5 at Drexel, 9 vs. Ga. State) 4 - Chris Darnell (6 vs. NSU, 7 vs. RU, 7 vs. SCSU, 7 at LU); Danny Sumner (5 at Ohio, 11 vs. Navy, 5 at NU, 8

vs. JMU) 3 - Peter Stein (6 vs. NSU, 11 vs. VCU, 4 vs. ODU); Sean

McCurdy (6 at PSU, 4 vs. ODU, 7 vs. Towson) 2 - David Schneider (4 at UNCW, 11 vs. Mason); Kend-

rix Brown (6 at LUC, 9 at Delaware)

LEADING ASSISTS

8 - Sean McCurdy (7 at PSU, 3 at LUC, 8 vs. Haverford, 2 at NU, 4 vs. ODU, 3 at UNCW, 5 vs. JMU, 3 at Hofstra) 7 - Kendrix Brown (5 at Ohio, 5 vs. Navy, 4 vs. SCSU, 3 at Delaware, 3 at Hofstra, 4 at Drexel, 5 vs. Towson) 6 - David Schneider (6 vs. NSU, 6 vs. RU, 4 vs. SCSU, 7 at LU, 4 vs. VCU, 2 at NU) 3 - Matt McFadden (5 vs. Navy, 4 vs. SCSU, 3 at UNCW);

Peter Stein (3 at LUC, 5 vs. Harvard, 4 vs.Mason); Danny Sumner (3 at LUC, 3 at Delaware, 3 vs. Ga. State) 1 - Chris Darnell (6 vs. NSU); Quinn McDowell (3 at Hofstra)

MIGHTY QUINN

Over the last 12 games, freshman Quinn McDowell has developed into a consistent scoring option for the Tribe. He is averaging 10.3 points and a team-best 5.6 rebounds per game, while shooting 56.4 percent from the floor, 41.7 percent from 3-point range and 75 percent from the free throw line. In six of his last 12 games, McDowell has scored double-digits, including a career-high 16 points against Towson. He has also been a consistent scoring option, having scored fewer than seven points in only one game during the stretch.

McDowell has made an impact on the Tribe lineup throughout his rookie season. Appearing in all 21 games with six starts, the Mason, Ohio native ranks third on the team in scoring at 8.8 points per game and leads the team at 4.7 rebounds per game. Prior to starting each of the last six games for W&M, he led the Tribe bench in scoring on 10 occasions this season, including six double-digit showings.

SCHNEIDER FROM THE CHARITY STRIPE

Over the last two seasons, junior David Schneider has proven to be one of the best free throw shooters in the CAA. After ranking second in the league in free throw percentage last season at 85.5 percent, Schneider is hitting on a higher percentage this season (87.3 percent) and leads the CAA in the statistical category. As of the latest NCAA rankings released on Feb. 1, Schneider ranks 24th nationally in free throw shooting. His career free throw percentage of 80.8 (210-of-260) currently ranks sixth in W&M history.

BENCH SCORING AND REBOUNDING

A signature of W&M teams under head coach Tony Shaver over the last few seasons has been the College's production off the bench and 2008-09 is no different. The Tribe is outscoring and outrebounding its opponents off the bench this season. W&M is producing 18.7 points and 10.7 rebounds per game off the bench compared to 17.6 points and 10.1 rebounds per game from its opposition. In total, the Green and Gold has outscored its foes in 12 of the College's 21 games, while outrebounding its opponents on 13 occasions.

On 12 occasions this season, the College has produced a double-digit scorer off the bench. Freshman Quinn McDowell has topped the Tribe in scoring off the bench on 10 occasions, including six double-digit scoring performances. He has also topped the W&M bench in rebounding on 10 occasions. Here is the look at the Tribe leading reserve scorers and rebounders by game this season:

| D ате 11/14 11/16 | О рромемт at Penn State at Ohio | Leading Bench Scorer Quinn McDowell (5) Quinn McDowell (11) | LEADING BENCH REBOUNDER Marcus Kitts (4) Quinn McDowell (4) Marcus Kitts (4) |
|--------------------------------|--|---|---|
| 11/19 | Norfolk State | Matt McFadden (8) | Matt McFadden (3) Marcus Kitts (3) |
| 11/22 | Navy | Quinn McDowell (13) | Quinn McDowell (5) |
| 11/25 | Radford | Steven Hess (6) | Steven Hess (3) Marcus Kitts (3) |
| 11/28 | vs. SCSU | Marcus Kitts (11) | Marcus Kitts (4) |
| 11/29 | at Liberty | Quinn McDowell (11) | Quinn McDowell (7) Chris Darnell (7) |
| 12/2 | at Loyola | Quinn McDowell (7) | Quinn McDowell (4) Marcus Kitts (4) |
| 12/6 | VCU | Chris Darnell (8) | Chris Darnell (5) |
| 12/20 | Haverford | Alex Smith (16) | Quinn McDowell (8) |
| 12/31 | Harvard | Quinn McDowell (13) | Quinn McDowell (10) |
| 1/3 | at Northeastern | Quinn McDowell (12) | Quinn McDowell (4) |
| 1/5 | Old Dominion | Quinn McDowell (7) | Quinn McDowell (3) |
| 1/7 | at UNCW | Quinn McDowell (12) | Quinn McDowell (3) |
| 1/10 | James Madison | Kendrix Brown (10) | Kendrix Brown (6) |
| 1/14 | George Mason | Quinn McDowell (8) | Quinn McDowell (3) Kendrix Brown (3) |
| 1/17 | at Delaware | Chris Darnell (10) | Chris Darnell (6) |
| 1/21 | at Hofstra | David Schneider (18) | Alex Smith (3) |
| 1/24 | at Drexel | Steven Hess (4) | Chris Darnell (3) |
| 1/28 | Towson | Matt McFadden (6) | Marcus Kitts (2) Alex Smith (2) |
| 1/31 | Georgia State | Matt McFadden (8) | Chris Darnell (8) |



MOVING UP THE CAREER STANDINGS

With his four 3-point field goals at Hofstra, junior David Schneider moved into fourthplace on the Tribe's career 3-pointers made list. He currently has 156 for his career and passed Greg Burzell for fourth on the Tribe's career list. In just over two and a half season with the Green and Gold, Schneider has averaged two 3-pointers per game, and at his current pace, he will become the most prolific 3-point shooter in school history. His two 3-pointers per game over his career is the third-best in school history.

| 1. Matt Verkey | 218 | 1993-96 |
|--------------------|-----|---------|
| 2. Nathan Mann | 215 | 2005-08 |
| 3. Randy Bracy | 171 | 1996-99 |
| 4. David Schneider | 157 | 2007-P |
| 5. Greg Burzell | 150 | 1987-89 |

DISHING IT OUT

W&M ranks fourth in the CAA in assists per game at 13.6. The average is the best for the College since 2004, and at its current pace, the Tribe's assist total for the season would ranks among the top 10 in the program's history. On three occasions, W&M has eclipsed the 20-assist mark. W&M dished out a season-best 23 helpers at Liberty on Nov. 29 and against Haverford on Dec. 20.

An even more impressive stats is W&M's percentage of field goals off assists. According to Kenpom.com (as of Feb. 1), the College ranks 42nd nationally in assist percentage at 61 percent. That means that more than 60 percent of the Tribe's field goals made have come as a result of assists from teammates. The percentage is second among CAA schools.

DEFENSE A KEY TO SUCCESS

One of the biggest keys to success for the College has been its play on the defensive end. W&M is 5-2 this season when holding opponents under 60 points this season. Under head coach Tony Shaver, W&M is 29-13 when allowing opponents to score fewer than 60 points in a game over the last six years. When W&M holds opponents to below 40 percent shooting from the floor, the Tribe is 3-1 in 2008-09 and 12-2 over the last two seasons. In Shaver's six years at the helm, the Green and Gold is 29-13 when holding opponents to a shooting percentage below 40 percent.

STARTERS-BENCH COMPARISON TOTAL POINTS REBOUNDS **O**PPONENT POINTS-REBOUNDS STARTERS-BENCH STARTERS-BENCH at Penn State 51-27 40-11 18-6 at Ohio 15-11 55-29 33-22 22-8 Norfolk State 74-36 62-12 31-7 99-40 77-22 Navy Radford 73-30 61-12 19-9 vs. S. Carolina St. 74-38 50-24 25-10 at Liberty 74-49 55-19 26-15 at Loyola (Chicago) 64-34 43-18 17-12 VCU 50-38 40-10 22-9 Haverford 83-39 49-34 17-20 Harvard 67-50 37-30 28-20 at Northeastern 15-6 44-23 27-17 Old Dominion 50-26 41-9 14-9 at UNCW 73-24 46-27 14-8 22-12 James Madison 65-39 43-22 George Mason 23-11 57-36 36-21 at Delaware 62-44 49-23 30-12 at Hofstra 44-26 14-6 23-21 at Drexel 13-9 49-34 36-13 Towson 56-30 46-10 23-5 Georgia State 51-38 36-15 22-13 Northeastern at VCU UNCW at James Madison at Towson ESPN BracketBusters at Old Dominion Drexel

W&M OPPONENT RATINGS

| - | | |
|----------------------|-----------|---------|
| Теам | RPI.Com * | RATINGS |
| William & Mary | 274 | 271 |
| Penn State | 66 | 49 |
| Ohio | 137 | 135 |
| Norfolk State | 278 | 303 |
| Navy | 131 | 179 |
| Radford | 187 | 189 |
| South Carolina State | 317 | 319 |
| Liberty | 181 | 164 |
| Loyola (Chicago) | 149 | 158 |
| VCU | 61 | 72 |
| Haverford | - | - |
| Harvard | 270 | 230 |
| Northeastern | 57 | 76 |
| Old Dominion | 182 | 140 |
| UNC Wilmington | 276 | 313 |
| James Madison | 141 | 150 |
| George Mason | 60 | 84 |
| Delaware | 230 | 221 |
| Hofstra | 99 | 146 |
| Drexel | 100 | 125 |
| Towson | 228 | 248 |
| Georgia State | 269 | 270 |

~~ ~~

| | POMERY | 08-09 |
|----------------------|--------|--------|
| Теам | RATING | Record |
| William & Mary | 263 | 6-15 |
| Penn State | 57 | 17-5 |
| Ohio | 142 | 10-10 |
| Norfolk State | 299 | 8-12 |
| Navy | 192 | 15-7 |
| Radford | 164 | 12-10 |
| South Carolina State | 284 | 9-11 |
| Liberty | 166 | 16-7 |
| Loyola (Chicago) | 209 | 12-11 |
| VCU | 59 | 16-6 |
| Haverford | - | 9-9 |
| Harvard | 259 | 9-9 |
| Northeastern | 75 | 15-6 |
| Old Dominion | 132 | 13-8 |
| UNC Wilmington | 314 | 5-18 |
| James Madison | 146 | 14-9 |
| George Mason | 74 | 15-6 |
| Delaware | 213 | 9-14 |
| Hofstra | 169 | 14-8 |
| Drexel | 128 | 12-8 |
| Towson | 265 | 8-15 |
| Georgia State | 260 | 6-16 |
| * as of Feb. 1 | | |

at of Feb. 2

vs. Northeastern, 2/4/09



GENERAL INFO

| NAME | The College of William & Mary |
|----------------------|-----------------------------------|
| LOCATION | Williamsburg, Va. |
| FOUNDED | 1693 (2nd oldest college in U.S.) |
| ENROLLMENT (INCLUDES | GRADUATE) 7,625 |
| NICKNAME | Tribe |
| COLORS | Green, Gold and Silver |
| ARENA (CAPACITY) | Kaplan Arena |
| | at William and Mary Hall (8,600) |
| AFFILIATION | NČAA Division I |
| CONFERENCE | Colonial Athletic Association |
| PRESIDENT | W. Taylor Reveley |
| CHANCELLOR | Sandra Day O'Connor |
| Alma Mater | Stanford, 1950 |
| DIRECTOR OF ATHLETIC | s Terry Driscoll |
| Alma Mater | Boston College, 1969 |
| TICKET OFFICE PHONE | (757) 221-3340 |
| | |

MEN'S HOOPS INFO

| Head Coach | Tony Shaver |
|------------------------------|---------------------------|
| Alma Mater | North Carolina, 1976 |
| RECORD AT W&M | 61-108 (Sixth Season) |
| CAREER RECORD | 419-229 (23rd Season) |
| ASSISTANT COACHES | . , |
| Ben Wilkins (Nor | th Carolina State, 2001) |
| Jamion Christian (| Mount St. Mary's, 2004) |
| Jonathan Holme | s (North Carolina, 2003) |
| DIRECTOR OF BASKETBALL OPER | ATIONS |
| David Kontax | kis (South Florida, 2000) |
| 2007-08 Record | 17-16 |
| CONFERENCE RECORD/FINISH | 10-8/5th |
| CAA TOURNAMENT RECORD | 3-1 (.750) |
| | CAA Finalists |
| STARTERS RETURNING/LOST | 3/2 |
| LETTERWINNERS RETURNING/LOST | |
| FIRST YEAR OF BASKETBALL | 1905-06 |
| ALL-TIME RECORD | 1071-1233 (.466) |
| | |

W&M INDIVIDUAL SUPERLATIVES

| $W\alpha W INDIVIDUAL SUPERLATIVES 07-08 08-09 Career$ | | | | | |
|--|---|---|--|--|--|
| DOUBLE-DIGIT SCORING GAMES David Schneider Danny Sumner Peter Stein Alex Smith Quinn McDowell Chris Darnell Sean McCurdy Marcus Kitts Kendrix Brown | 17 20 8 1 - 5 - 0 - | 14 15 3 2 9 3 3 1 1 | 40 37 18 9 9 8 5 1 1 | | |
| 20-POINT GAMES David Schneider Danny Sumner Peter Stein | 2 0 1 | 4 5 0 | 6 5 1 | | |
| 10-REBOUND GAMES Peter Stein Danny Sumner Quinn McDowell David Schneider | 1 0 - 0 | 1 1 1 1 | 2 1 1 1 | | |
| 5-Assist GAMES David Schneider Sean McCurdy Kendrix Brown Chris Darnell Matt McFadden Peter Stein | 10 - - 0 - 0 | 4 3 1 1 | 19 6 3 1 1 | | |
| DOUBLE-DOUBLES Quinn McDowell Danny Sumner David Schneider | - 0 0 | 1 1 1 | 1 1 1 | | |

CLUTCH FREE THROWS

While the Tribe is shooting 66.6 percent from the charity stripe on the season, W&M has seen its free throw percent increase dramatically over the final five minutes of regulation and in overtime. The Green and Gold connects on free throws at an 82.7 percent clip during that time frame. Junior guard David Schneider, who leads the CAA at 87.1 percent from the foul line, is a near perfect 31-of-32 from the free throw line in the final five minutes and overtime. Here is a look at how the Tribe has fared from the free throw line over the final five minutes of regulation and in overtime:

| Chris Darnell | 8-of-8 (1.000) |
|-----------------|-------------------|
| Alex Smith | 3-of-3 (1.000) |
| Steven Hess | 2-of-2 (1.000) |
| David Schneider | 31-of-32 (.969) |
| Quinn McDowell | 14-of-16 (.875) |
| Peter Stein | 10-of-12 (.833) |
| Sean McCurdy | 6-of-8 (.750) |
| Danny Sumner | 16-of-22 (.727) |
| Kendrix Brown | 12-of-17 (.706) |
| Matt McFadden | 1-of-2 (.500) |
| Marcus Kitts | 2-of-5 (.400) |
| Total | 105-of-127 (.827) |
| | |

STEIN IN CHARGE

7

Over the last two seasons, senior forward Peter Stein has been regarded as the Tribe's top defender, doing numerous things that do not translate over to the box score. Last season, Stein led the Tribe with 20 charges taken and in rebounding at 4.8 per game. He is well on his way to bettering the charge total during his senior season, and he once again tops the team charges taken with 20.

W&M VS. OPPONENTS

Below is a game-by-game breakdown of how W&M has fared against its opponents in the following categories: Free Throws, Bench Points, Points in the Paint, Second Chance Points and Fast Break Points. W&M stats shown first followed by opponents stats.

| Game | FT | BENCH | Ραιντ | OFF TO | 2ND CHANCE | FB |
|---------------------|---------|---------|---------|---------|-------------------|---------|
| at Penn State | 4-11 | 11-5 | 24-22 | 20-19 | 2ND CHANCE 9-8 | 7-8 |
| at Ohio | 10-12 | 22-25 | 22-30 | 15-15 | 10-13 | 4-12 |
| Norfolk State | 14-8 | 12-7 | 24-28 | 12-17 | 5-10 | 4-6 |
| Navy | 15-20 | 22-20 | 24-20 | 19-21 | 15-17 | 0-2 |
| Radford | 28-9 | 12-9 | 22-18 | 25-5 | 9-6 | 2-0 |
| vs. S. Carolina St. | 12-6 | 24-13 | 26-38 | 11-14 | 9-8 | 10-8 |
| at Liberty | 7-23 | 19-4 | 26-34 | 13-22 | 16-23 | 2-6 |
| at Loyola (Chicago) | 10-10 | 18-9 | 28-30 | 12-8 | 8-12 | 8-11 |
| VCU | 10-7 | 10-18 | 22-12 | 10-14 | 9-3 | 2-4 |
| Haverford | 10-1 | 34-30 | 44-18 | 30-14 | 11-5 | 12-2 |
| Harvard | 15-5 | 30-34 | 32-16 | 12-19 | 11-10 | 2-2 |
| at Northeastern | 15-11 | 17-5 | 14-16 | 5-12 | 2-5 | 4-4 |
| Old Dominion | 9-8 | 9-32 | 20-18 | 18-15 | 9-16 | 4-0 |
| at UNCW | 14-6 | 27-19 | 36-16 | 20-9 | 5-10 | 9-4 |
| James Madison | 18-27 | 22-29 | 26-18 | 23-14 | 20-4 | 6-4 |
| George Mason | 7-9 | 21-9 | 24-370 | 21-19 | 18-6 | 6-8 |
| at Delaware | 16-15 | 23-8 | 26-20 | 6-11 | 18-10 | 9-9 |
| at Hofstra | 9-8 | 21-31 | 12-14 | 16-19 | 7-12 | 2-2 |
| at Drexel | 4-11 | 13-22 | 16-22 | 5-7 | 4-8 | 10-10 |
| Towson | 8-15 | 10-16 | 20-34 | 7-22 | 4-15 | 0-4 |
| Georgia State | 6-10 | 15-24 | 28-22 | 2-19 | 7-4 | 4-4 |
| Northeastern | 0.0 | | | | | • • |
| at VCU | | | | | | |
| UNCW | | | | | | |
| at James Madison | | | | | | |
| at Towson | | | | | | |
| ESPN BracketBusters | | | | | | |
| at Old Dominion | | | | | | |
| Drexel | | | | | | |
| TOTAL | 241-232 | 392-369 | 516-494 | 302-315 | 206-205 | 107-110 |
| - | | | | | | |

'08-09 TRIBE BASKETBALL

vs. Northeastern, 2/4/09





DOUBLE-DOUBLES AROUND

Junior guard David Schneider became the third Tribe player this season to register a double-double, finishing with 15 points and 11 rebounds against George Mason on Jan. 14. Fellow classmate Danny Sumner had a double-double earlier this season against Navy, while freshman Quinn McDowell notched a double-double at home in the Tribe's win over Harvard. It marks the first time since the 2003-04 season that three different Tribe players registered a double-double during the season. Going into this season, no Tribe player had accomplished the feat in three seasons. During the 2003-04 season, four different W&M players registered double-doubles. Nick D'Antoni, Zeb Cope, Adam Hess and Corey Cofield each had double-doubles during that campaign.

DYNAMIC DUO

The Tribe possesses one of the best 1-2 scoring punches in the CAA in juniors Danny Sumner and David Schneider. The pair currently ranks No. 10 and No. 11, respectively, in the league. W&M is one of three schools in the league with two players among the top 12 in scoring. Sumner is averaging 14.3 points per game, while Schneider is putting in 13.8 points per contest. The duo has accounted for 574 of the Tribe's 1312 points this season, which equates to 43.8 percent. Combined, the pair connects on nealry five 3-pointers per game, having knocked down 93 on the year. In all but three games this season, either Sumner or Schneider has led the Tribe in scoring with Sumner leading the way on 11 occasions and Schneider eight times.

On four occasions this season, both Sumner and Schneider scored 20 or more points. In W&M's home-opening win over Norfolk State, the duo both scored 20-plus points, becoming the first W&M pair to pull the trick since 2005. In W&M's 3OT loss to Navy, Schneider and Sumner became only the second set of teammates in W&M history to score 30 or more points in the same game. Both turned in career-best totals as Schneider scored a game-high 31 points and Sumner added 30 points. The feat last occurred during the 1967-68 season.

MCDOWELL NAMED CAA ROOKIE OF THE WEEK

Freshman forward Quinn McDowell was named CAA Rookie of the Week on Jan. 5. The 6-5, 195-pounder led W&M in scoring (12.5 ppg) and rebounding (7 rpg) in the Tribe's split against Harvard and Northeastern. He also shot 64.2 percent from the floor and was a perfect 7-of-7 from the free throw line. In the victory over Harvard, McDowell turned in his first collegiate double-double with career marks in points (13) and rebounds (10). He followed that up with 12 points and four rebounds off the bench at Northeastern.

50 PERCENT EQUALS VICTORIES

The Tribe has been flawless under head coach Tony Shaver when it hits on 50 percent or better from the floor, going a combined 22-0 over his six seasons. W&M is 3-0 in 2008-09 when shooting 50 percent from the floor. The Tribe connected on 53.2 percent in wins over Norfolk State and Haverford, before hitting a season-high 57.4 percent at UNC Wilmington. Here is a look at the Tribe's 50-percent or better shooting from the field under Shaver:

| Date 1/7/09 12/20/08 11/19/08 2/6/08 1/23/08 1/9/08 12/22/07 2/7/07 1/27/07 1/27/07 1/27/07 1/27/06 12/22/06 11/20/06 2/4/06 1/28/06 12/21/05 11/26/05 1/26/05 12/1/04 1/28/04 1/28/04 | Team at UNCW Haverford Norfolk State Hofstra at Drexel James Madison Montreat James Madison Georgia State Hampton UMBC Wagner Georgia State James Madison UNC Greensboro Campbell Towson Longwood at James Madison Old Dominion | Result W, 73-59 W, 83-50 W, 74-58 W, 74-62 W, 73-72 (OT) W, 69-66 W, 87-52 W, 71-56 W, 81-65 W, 72-67 W, 70-58 W, 77-53 W, 90-73 W, 86-68 W, 83-73 W, 93-79 W, 83-65 W, 90-60 W, 99-86 W, 82-67 | Pct. (FGM-FGA) .574 (27-47) .532 (33-62) .532 (25-47) .529 (27-51) .529 (27-51) .550 (22-40) .532 (33-62) .540 (27-50) .609 (28-46) .512 (21-41) .500 (21-42) .500 (32-64) .533 (31-49) .518 (29-56) .536 (30-56) .589 (33-56) .521 (25-48) .500 (30-60) .600 (33-55) .545 (30-55) .545 (30-55) |
|--|---|---|--|
| | | , | () |
| | | | |

CAA

| | CA | A | Ove | erall |
|------------------|------|------|------|-------|
| | W-L | Pct. | W-L | Pct. |
| Northeastern | 10-1 | .909 | 15-6 | .714 |
| VCU | 9-2 | .818 | 16-6 | .727 |
| George Mason | 8-3 | .727 | 15-6 | .714 |
| Drexel | 8-3 | .727 | 11-8 | .579 |
| Hofstra | 6-5 | .545 | 14-8 | .636 |
| Old Dominion | 6-5 | .545 | 13-8 | .619 |
| James Madison | 6-5 | .545 | 14-9 | .609 |
| Georgia State | 4-7 | .364 | 6-16 | .273 |
| Delaware | 3-8 | .273 | 9-14 | .391 |
| Towson | 3-8 | .273 | 8-15 | .381 |
| UNC Wilmington | 2-9 | .182 | 5-18 | .217 |
| William and Mary | 1-10 | .091 | 6-15 | .286 |

JAN. 24

Delaware 60, Georgia State 48 Drexel 62, W&M 49 VCU 76, George Mason 71 UNCW 103, Towson 98 2OT Hofstra 69, James Madison 68 Northeastern 58, Old Dominion 42

JAN. 27

George Mason 78, Delaware 55 Northeastern 68, VCU 63

JAN. 28

Drexel 64, Georgia State 47 Old Dominion 80, James Madison 74 Hofstra 80, UNC Wilmington 78 Towson 69, William & Mary 56

JAN. 31

VCU 66, Hofstra 62 Northeastern 73, Delaware 59 Drexel 60, Towson 53 Georgia State 58, W&M 51 Old Dominion 73, George Mason 71 James Madison 79, UNCW 73

FEB. 3

| Hofstra at George Mason Towson at Old Dominion | 7 PM 7 PM |
|---|--|
| FEB. 4 Northeastern at W&M VCU at UNC Wilmington James Madison at Georgia State Drexel at Delaware | 7 PM 7 PM 7:30 PM 8 PM |
| FEB. 7 Towson at Hofstra UNCW at Northeastern George Mason at James Madison Delaware at Georgia State W&M at VCU Old Dominion at Drexel | 12 PM 1 PM 2 PM 4 PM 7:30 PM 7 PM |
| FEB. 10 Old Dominion at Hofstra | 7 PM |
| FEB. 11 Georiga State at Towson James Madison at VCU Drexel at Northeastern UNCW at W&M | 7 PM 7:30 PM 7 PM 7 PM |
| FEB. 12 George Mason at Delaware | 7 PM |





W-L RECORDS OF STARTING LINEUPS

4-3 - Brown, Schneider, Sumner, Darnell, Stein (W - NSU, RU, vs. SCSU, vs. Harvard; L - Navy, at LU, at LUC)

1-3 - McCurdy, Schneider, Sumner, Darnell, Stein (W-vs. Haverford; L - at PSU; at Ohio; at NU)

1-3 - McCurdy, Schneider, Sumner, Smith, Stein (W

- at UNCW; L - vs. ODU, vs. JMU, vs. Mason)

0-2 - Brown, Schneider, Sumner, McDowell, Stein (L - vs. VCU, at Delaware)

Hofstra)

0-1 - Brown, Schneider, McCurdy, McDowell, Stein (L - at Drexel)

0-1 - Brown, McCurdy, Sumner, McDowell, Stein (L - vs. Towson)

0-1 - Brown, Schneider, Sumner, McDowell, Kitts (L - vs. Ga. State)

TOTAL 3-POINT PLAYS

23 - Quinn McDowell (7); Danny Sumner (4); David Schneider (4); Sean McCurdy (3); Alex Smtih (2); Peter Stein (1); Marcus Kitts (1); Chris Darnell (1)

TOTAL DUNKS

33 - Danny Sumner (19); Marcus Kitts (7); Chris Darnell (4); Peter Stein (2); Steven Hess (1)

TOTAL CHARGES TAKEN

40 - Peter Stein (20); David Schneider (15); Quinn McDowell (2); Chris Darnell (1); Sean McCurdy (1); Steven Hess (1)

CAREER GAMES

| PLAYERS Peter Stein Chris Darnell David Schneider Sean McCurdy^ Danny Sumner Alex Smith Steven Hess Marcus Kitts | GP 109 100 79 76 75 73 67 36 | GS 80 28 75 16 43 12 0 1 |
|--|--|---|
| Sean McCurdy [^] | 76 | 16 |
| Danny Sumner | 75 | 43 |
| Alex Smith | 73 | 12 |
| Steven Hess | 67 | 0 |
| Marcus Kitts | 36 | 1 |
| JohnMark Ludwick# | 29 | 5 |
| Quinn McDowell | 21 | 6 |
| Kendrix Brown | 20 | 13 |
| Matt McFadden | 20 | 0 |
| John Treherne | 0 | 0 |

^ includes 61 games and 6 starts at Arkansas # includes 29 games and 5 starts at UTSA

FREE THROWS VALUABLE TO SUCCESS

Free throw shooting has proven to be another key ingredient in the Tribe's winning recipe over the last few seasons. Getting to the foul line has been a valuable commodity for the Green and Gold. Last season, W&M was 12-1 when connecting on more free throws than its opponent, and so far in 2008-09, the Tribe is 6-5.

Over the last four seasons, W&M is 28-15 when shooting 20 or more free throws in a game. Last season, the College was 9-2 when attempting 20 or more freebies in a contest and the Green and Gold is 4-4 this year when pulling the trick. It is just as important for the Tribe to connect on its free throw opportunities. W&M was 9-1 last season when making more than 15 free throws in a game. Over the last three seasons, the College has posted a 17-9 mark when connecting on 15 or more free throws. The Tribe's record jumps to 12-2 over the last four seasons when hitting on 20-plus free throws.

MCDOWELL DOUBLE-DOUBLE

Freshman forward Quinn McDowell became the second W&M player this year to register a double-double, finishing with 13 points and 10 rebounds. Both totals were season highs as McDowell became the first Tribe rookie since Corey Cofield in 2004 to register a double-double. Cofield had six double-doubles during his freshman year in 2003-04 on his way to earning CAA Rookie of the Year honors. McDowell was the second and one of only four freshmen in the CAA this season to register a double-double.

TRIUMPHANT RETURN

After missing a total of 38 games over the last two seasons due to injuries, junior forward Alex Smith has made a big return to the W&M lineup in the College's victories over Haverford and Harvard. Smith missed 29 games last season due to injury, including the final 27 of the year after suffering a season-ending injury in December. The injuries carried over to the 2008-09 season, causing him to miss the opening nine games this season. In his first game back from injury vs. Haverford, he equaled a career-high with 16 points on 6-of-6 shooting from the floor. He connected on his only 3-point field goal attempt and finished with four rebounds. Smith tallied 10 points and seven rebounds in W&M's most recent contest against Harvard. The Greenville, S.C., native was 6-of-7 from the free throw line.

LEAD-DEFICIT COMPARISON

| Game | LARGEST LEAD | LARGEST DEFICIT | FINAL | |
|---------------------|------------------|-------------------|---------------|--|
| at Penn State | Never | -17 (2nd - 15:59) | L, 51-65 | |
| at Ohio | 2 (1st - 1:09) | -19 (2nd - 1:19) | L, 55-74 | |
| Norfolk State | 28 (2nd - 13:18) | -2 (1st - 14:41) | W, 74-58 | |
| Navy | 10 (1st - 7:21) | -12 (2nd - 8:13) | L, 99-102 3OT | |
| Radford | 20 (2nd - 0:41) | -6 (1st - 7:11) | W, 73-53 | |
| vs. S. Carolina St. | 15 (2nd - 1:58) | -2 (1st - 18:51) | W, 74-63 | |
| at Liberty | 3 (1st - 1:36) | -11 (2nd - 3:57) | L,74-80 2OT | |
| at Loyola (Chicago) | 4 (1st - 9:26) | -15 (2nd - 19:44) | L, 61-64 | |
| VCU | 3 (1st - 15:31) | -21 (2nd - 3:29) | L, 50-66 | |
| Haverford | 35 (2nd - 0:27) | -3 (1st - 13:36) | W, 83-50 | |
| Harvard | 13 (2nd - 1:34) | -6 (1st - 6:38) | W, 67-54 | |
| at Northeastern | 5 (1st - 18:35) | -16 (2nd - 2:09) | L, 44-60 | |
| Old Dominion | 10 (1st - 6:26) | -15 (2nd - 3:38) | L, 50-62 | |
| at UNCW | 16 (2nd - 1:32) | -6 (1st - 12:55) | W, 73-59 | |
| James Madison | 14 (1st - 8:59) | -11 (2nd - 1:47) | L, 65-74 | |
| George Mason | 3 (1st - 11:51) | -12 (2nd - 15:29) | L, 57-61 | |
| at Delaware | 2 (1st - 17:54) | -12 (2nd - 2:29) | L, 62-71 | |
| at Hofstra | 6 (1st - 4:37) | -14 (2nd - 2:40) | L, 44-54 | |
| at Drexel | 6 (1st - 14:22) | -13 (2nd - 0:21) | L, 49-62 | |
| Towson | 8 (1st - 15:27) | -13 (2nd - 0:14) | L, 56-69 | |
| Georgia State | 3 (1st - 13:00) | -13 (2nd - 5:43) | L, 51-58 | |
| Northeastern | · · · · · · | · · · · · · | , | |
| at VCU | | | | |
| UNCW | | | | |
| at James Madison | | | | |
| at Towson | | | | |
| ESPN BracketBusters | | | | |
| at Old Dominion | | | | |
| Drexel | | | | |
| | | | | |



THIEVES ON THE COURT

In the victory over Haverford, W&M tallied 16 steals, which were the most for the College since the 1991-92 season. The 16 swipes also tied the third-best total for the Tribe since steals became an official statistic during the 1985-86 season. In total, eight of the 10 Tribe players that saw action against the Fords tallied a steal. Senior Peter Stein, junior Sean Mc-Curdy and freshman Quinn McDowell each finished with three steals, while juniors Alex Smith and David Schneider each registered a pair of swipes. It marks the fifth time since the steals became an official NCAA statistic that W&M has tallied 16 or more in a game. Here is a look at the Tribe's single-game top-5 steals list (since 1985-86):

1) 18 vs. Virginia Wesleyan (11/22/91)

- 2) 17 vs. Marymount (2/4/92)
- 3) 16 vs. Haverford (12/20/08)
- 3) 16 at The Citadel (12/2/98)
- 3) 16 vs. UNC Greensboro (12/4/91)

SCHOOL AND LEAGUE RECORDS FALL

In the Tribe's 80-74 overtime loss at Liberty in the championship game of the Liberty Thanksgiving Classic, W&M set a pair of school and CAA records. The College attempted a program-high 46 3-pointers, bettering the previous mark of 39 set last season in a victory over UNC Wilmington. The total also topped the CAA record of 45 attempted by VCU in 2003 and Navy in 1990. Junior guard David Schneider not only bettered the W&M school record for 3-pointers attempted in a game with 23, but also topped the CAA mark. The previous school mark as well as the CAA record was 16 by W&M's Greg Burzell at Richmond in 1988.

AS TOUGH AS NAILS

Junior guard David Schneider is an all-out type of player, who gives it everything he has game after game. That statement was no more evident than in the Tribe's most recent double-overtime game at Liberty. With less than two minutes remaining in the opening half, Schneider dove out of bounds to save the ball that resulted in a fast-break lay-up for the Tribe. On the dive, Schneider hit a guard rail that surrounded the playing floor and separated the fans from the court. He lost a tooth and needed stitches on two facial cuts. The injury did not impact the junior guard's effectiveness as he came out in the second half and went on to finish with a game-high 23 points on seven 3-pointers. One of those treys came with 22.4 seconds remaining in regulation to tie the game at 60 and send it to OT.

OVERTIME

In the championship game of the Liberty Thanksgiving Classic, W&M played its second multiple overtime game of the season. In fact, the Tribe played a triple overtime game against Navy (Nov. 22) and a double overtime contest vs. Liberty (Nov. 29) in a week time frame. It marked the first time in school history that W&M played a triple OT and double OT game in the same season. The only other time W&M played two multiple OT games in a season was during the 1978-79 season when it played two double OT games against East Carolina and Davidson. Those two games came nine days apart on Jan. 30, 1979 and Feb. 8, 1979.

The Tribe's triple overtime setback to Navy on Nov. 22 marked the fifth time in W&M history that the program played three overtime periods. The Green and Gold also played three OTs in 1949 against George Washington in the Southern Conference Tournament, in 1958 against Richmond, in 1961 against Furman in the Southern Conference Tournament and against Virginia Tech in 1981.

SUMNER FIVE STRAIGHT 20-POINT EFFORTS

Junior wing Danny Sumner became the first W&M player in nearly 40 years to score 20-plus points in five straight games from Nov. 19-29. He tallied his fifth straight game with 20 or more points, pouring in a game-high 23 points in the championship game of the Liberty Classic against the host Flames. During the streak, the Fairfax, Va., native added 20 points against South Carolina State (Nov. 28), 24 vs. Norfolk State (Nov. 19), a career-high 30 points against Navy (Nov. 22) and 21 points vs. Radford (Nov. 25). He became the first Tribe player since Bob Sherwood during the 1969-70 season to tally five straight games of 20 or more points. Sherwood had six consecutive games of 20-plus points against Richmond (21), at Duke (22), George Washington (20), Virginia Tech (23), VMI (22) and Virginia (20).

30 AND 10

Junior Danny Sumner was sensational for the Tribe in its tripled overtime loss to Navy, finishing with the program's first double-double in three seasons with 30 points and 11 rebounds. The fact that makes those numbers more impressive is that its the first time a Tribe player has scored 30 or more points and pulled down 10 or more rebounds in a game since 1961. All-American Jeff Cohen pulled the trick with 49 points and 31 rebounds against Richmond during the 1961 campaign.

TRIBE IN THE CAA RANKINGS

as of Feb. 2

| TEAM (TOP 6 ONLY) SCORING DEFENSE 6. W&M | 64.7 |
|---|--------------|
| REBOUNDING DEFENSE 5. W&M | 34.0 |
| ASSISTS 4. W&M | 13.6 |
| ASSIST-TO-TURNOVER RATIO 6. W&M | 0.9 |
| OFFENSIVE REBOUNDS 6. W&M | 11.7 |
| 3-POINTERS MADE 4. W&M | 6.8 |
| INDIVIDUALS | |
| SCORING | |
| 10. Danny Sumner | 14.3 |
| 11. David Schneider | 13.8 |
| FIELD GOAL PERCENTAGE 12. Danny Sumner | .398 |
| FREE THROW PERCENTAGE 1. David Schneider | .873 |
| STEALS 8. David Schneider | 1.5 |
| 3-POINT FIELD GOAL PERCENTAGE 13. Danny Sumner 15. David Schneider | .339 .307 |
| 3-POINTERS MADE | |
| 3. David Schneider | 2.6 |
| T8. Danny Sumner | 2.0 |
| MINUTES PLAYED 10. David Schneider | 33.1 |

vs. Northeastern, 2/4/09

GAME NOTES



TOP W&M PERFORMANCES

POINTS

- 31 David Schnieder vs. Navy (11/22/08)
- 30 Danny Sumner vs. Navy (11/22/08)
- 24 Danny Sumner vs. Norfolk State (11/19/08)
- 23 David Schneider at Liberty (11/29/08)
- 23 Danny Sumner at Liberty (11/29/08)
- 22 David Schneider vs. S. Carolina St. (11/28/08)
- 21 Danny Sumner vs. Radford (11/25/08)

REBOUNDS

- 11 Peter Stein vs. VCU (12/6/08)
- 11 Danny Sumner vs. Navy (11/22/08)
- 11 David Schneider vs. George Mason (1/14/09)
- 10 Quinn McDowell vs. Harvard (12/31/08)
- 9 Quinn McDowell at Delaware (1/17/09)
- 9 Kendrix Brown at Delaware (1/17/09)

ASSISTS

- 8 Sean McCurdy vs. Haverford (12/20/08)
- 7 Sean McCurdy at Penn State (11/14/08)
- 7 David Schneider at Liberty (11/29/08)
- 6 David Schneider vs. Radford (11/25/08)
- 6 Chris Darnell vs. Norfolk State (11/19/08)
- 6 David Schneider vs. Norfolk State (11/19/08)

STEALS

- 4 David Schneider vs. Radford (11/25/08)
- 4 David Schneider vs. George Mason (1/14/09)
- 3 Sean McCurdy at Hofstra (1/21/09)
- 3 Sean McCurdy vs. Haverford (12/20/08)
- 3 Peter Stein vs. Haverford (12/20/08)
- 3 Quinn McDowell vs. Haverford (12/20/08)
- 3 David Schneider vs. Navy (11/22/08)
- 3 David Schneider at Ohio (11/16/08)

BLOCKED SHOTS

- 2 Danny Sunner vs. Towson (1/28/09)
- 2 Steven Hess at Drexel (1/24/09)
- 2 Danny Sumner at Hofstra (1/21/09)
- 2 Chris Darnell at Ohio (11/16/08)
- 2 Peter Stein at UNCW (1/7/09)
- 2 Steven Hess at UNCW (1/7/09)

FIELD GOALS MADE

- 11 Danny Sumner vs. Navy (11/22/08)
- 10 Danny Sumner at Liberty (11/29/08)
- 9 David Schnieder vs. Navy (11/22/08)
- 9 Danny Sumner vs. Norfolk State (11/19/08)
- 8 David Schneider vs. S. Carolina St. (11/28/08)

3-POINT FIELD GOALS MADE

- 7 David Schneider vs. Navy (11/22/08)
- 7 David Schneider at Liberty (11/29/08)
- 5 David Schneider vs. Old Dominion (1/5/09)
- 5 David Schneider vs. S. Carolina St. (11/28/08)

FREE THROWS MADE

6

- 9 Danny Sumner at Northeastern (1/3/09)
- 8 Chris Darnell vs. Radford (11/25/08)
- 8 David Scheider vs. Radford (11/25/08)
- 6 David Schneider at Hofstra (1/21/09)
- 6 Quinn McDowell vs. James Madison (1/10/09)
 - Alex Smith vs. Harvard (12/31/08)

SUMNER NAMED CAA PLAYER OF THE WEEK

Junior Danny Sumner was named Colonial Athletic Association co-Player of the Week on Nov. 24. The 6-7 wing averaged 27 points and eight rebounds per game in the Tribe's first two home games of the season and shared the honor with Northeastern's Matt Janning.

In the home-opener against Norfolk State, Sumner scored a then-career high 24 points on 9-of-13 shooting from the floor in leading the College to a 74-58 win. The Fairfax, Va., native followed that performance by eclipsing his career mark for the second straight night, scoring 30 points and pulling down 11 rebounds. It was the first W&M double-double in three seasons. Sumner was 11-of-22 from the floor and 4-of-9 from 3-point range against the Midshipmen. With just five seconds remaining in regulation, the Tribe junior knocked down a trey from the left side to cap a 12-point W&M rally and send the game to OT. For the week, Sumner shot 60.6 percent (20-of-35) from the floor and 50 percent (7-of-14) from 3-point range.

SCHNEIDER IN THE RECORD BOOKS

Junior David Schneider has already etched his name into the Tribe record books in a number of capacities. He ranks among the W&M career leaders in assist-to-turnover ratio, minutes per game, minutes played, 3-pointers made, 3-pointers attempted, 3-pointers made per game, assists per game, assists, steals, steals per game and free throw percentage. Here is a look at where Schneider ranks in each category:

Assist-to-Turnover Ratio: 2nd (1.91) Minutes Per Game: 4th (32.7) Minutes Played: 15th (2598) 3-Pointers Made: 4th (157) 3-Pointers Attempted: 4th (491) 3-Pointers Made Per Game: 3rd (1.99) Assists Per Game: 9th (3.10) Assists: 15th (245) Steals Per Game: 9th (1.38) Steals: 13th (109) Free Throw Percentage: 6th (80.8 percent)

LIKE FATHER, LIKE SON

Six current Tribe players are following in their father's footsteps playing athletics collegiately. Senior Peter Stein, juniors David Schneider and Sean McCurdy, sophomores Marcus Kitts and Matt McFadden as well as freshman Quinn McDowell are second-generation college athletes.

Three fathers played basketball collegiately, while three more were college football players. Schneider's father, Jeff, played basketball at Virginia Tech, before being drafted in the fifth round of the 1982 NBA Draft by the Houston Rockets. McCurdy's father, Bob, was an All-American at the University of Richmond after leading the nation in scoring during the 1975 season. McFadden's father, John, played basketball for four years at Rutgers.

Kitts' father, Jon, played college football at Central Michigan from 1978-81, while Mc-Dowell's father, Dave, graduated from W&M in 1985 and played football for current Tribe head coach Jimmye Laycock. Stein's father, Mike, played football at Princeton from 1973-76.

NEW FACES ON STAFF

While every year bring new faces to collegiate programs in form of players, W&M also added two new assistant coaches and a new director of basketball operations during the off-season. Former assistant coaches Dee Vick and Antwon Jackson left W&M for opportunities as the head coach at Hampden-Sydney College and an assistant coach at UMass, respectively. Those two vacancies paved the way for the hiring of Jamion Christian and Jonathan Holmes as assistant coaches. Both young coaches bring experience as both collegiate players and coaches. Coupled with third-year assistant Ben Wilkins, the Tribe's assistant coach-ing staff is one of the youngest in the country.

Christian spent the last two seasons on staff at Bucknell University. In Christian's first season with the Bison during the 2006-07 campaign, Bucknell finished with a 22-9 mark and advanced to the Patriot League Championship game before falling to Holy Cross. As a player, Christian was the VHSL Group A State Player of the Year at New Kent, before playing at Mount St. Mary's where he was a three-year captain.

Holmes has enjoyed coaching stops at Montreat College and Francis Marion University. He furthers the Tribe's North Carolina connection, having played four years for the Tar Heels. Holmes was runner-up for Indiana's "Mr. Basketball" as a high school senior, before helping North Carolina to the 2000 Final Four.

The Tribe also added David Kontaxis to the program as the director of basketball operations during the offseason. Kontaxis spent seven seasons as a basketball coach at Central High School in Capitol Heights, Md. Each of the last two years, he was the head coach of the Falcon program after spending five season as an assistant.



KYLE GAILLARD, MATT RUM SIGN WITH TRIBE

William and Mary head men's basketball coach Tony Shaver announced the signing of Kyle Gaillard (Huntersville, N.C./North Mecklenburg) and Matt Rum (Chapel Hill, N.C./Loyola Blakefield) to National Letters of Intent. Both players will be eligible to compete for the Tribe during the 2009-10 season.

Kyle Gaillard (Huntersville, N.C./North Mecklenburg)

Gaillard is a three-year letterwinner for Duane Lewis at North Mecklenburg, where he helped propel the Vikings to the MECA-7 regular season championship and a North Carolina 4A Sectional Championship as a junior in 2008. The 6-7 lefty averaged 17 points per game for one of the top teams in the state of North Carolina last season, while shooting 43 percent from 3-point range. He was named to the MECA-7 All-Conference team and received all-region honors.

Gaillard grew four inches between his sophomore and junior years of high school and is listed as a two-star recruit by Scout.com. He was ranked the 47th best small forward prospect in the class of 2009 by ESPN.com. As one of the top underclassmen in the state of North Carolina, Gaillard was invited to participate in the second annual Carolina Challenge in 2008 by national recruiting analyst Dave Telep. Prior to signing with the Tribe, Gaillard gained recruiting interest from Penn State, Michigan, Davidson and Winthrop. He was recently named a McDonald's All-American nominee.

During his high school career, Gaillard was named North Mecklenburg's Most Improved player in 2007. This coming season, he will serve as the Viking's team captain. Also during his high school career, Gaillard was a two-year letterwinner as a pitcher on the North Mecklenburg varsity baseball team.

During his AAU career, Gaillard was a part of six different teams that won North Carolina State Championships. He played for the Carolina Flight 11U-16U and the Charlotte Royals 17U. He participated in the 2008 Hoops Group Elite Camp and was named to two of their Super Seven lists, while playing in the summer event that included over 3,400 athletes. Hoops Group Elite ranked Gaillard the No. 6 in Best Player from Outside the Northeast list and also ranked him No. 3 in Best Players from North Carolina list.

Kyle is the son of Jill and Ted Gaillard and was born on April 15, 1991 in Naperville, III. His father, Ted, played baseball at the University of Delaware from 1977-79. At North Mecklenburg, Kyle was a Junior Marshall for the 2008 Graduating Class and was chosen based on his top 50 academic standing in the junior class of 525 students. As a senior in high school, Kyle was voted homecoming king at North Mecklenburg.

Matt Rum (Chapel Hill, N.C./Loyola Blakefield)

Rum signs with the Tribe as one of the top players in the Baltimore area. As a junior, the 6-3 guard was named to the All MIAA 'A' Conference, All-Baltimore Catholic League and All-Baltimore County. Rum led Loyola Blakefield to the semifinals of the BCL playoffs for the first time since 1998 as he averaged 15.7 points per game, 5.7 rebounds and knocked down 44 3-point field goals. The Baltimore Catholic League is nationally known for its level of play, including producing numerous Division I and NBA players. Rum also was named the MVP of Gilman High School Holiday Tournament as a junior.

During his sophomore year at Loyola, Rum averaged 14.8 points per game, while shooting 40 percent from 3-point range. He highlighted the campaign by knocking down eight 3pointers on his way to a career-high 30 points in a victory over Archbishop Curley. Over his career at Loyola Blakefield, Rum has scored 720 points and knocked down 91 3-point field goals.

Rum also received recruiting interest from Towson, Radford and Boston University. He played AAU basketball for Severna Park/Maryland 3D and is listed as a two-star recruit by Scout.com. Rum grew up in Chapel Hill, N.C., prior to moving to Baltimore for high school. He played AAU for the North Carolina Gators out of Greensboro and helped the program to 13U and 14U state champions.

As a youth, Rum was a ball boy at Duke University in 2000 when the Blue Devils had the likes of current and former NBA players Mike Dunleavy, Jr., Carlos Boozer, Shane Battier and Jason Williams. He is one of the first former Duke ball boys to earn a Division I scholarship to play basketball. Rum also had the opportunity to play HORSE against ESPN college basketball guru and Hall of Famer Dick Vitale during his time as a Blue Devil ball boy.

Matt is the son of Steve and Carol Rum and was born Nov. 9, 1989 in Alexandria, Va. His father, Steve, played professional baseball in Italy and Japan and is currently the senior associate vice president for development and alumni relations at Johns Hopkins Medicine. Along with his athletic exploits, Matt has also been involved with numerous community service projects, including Special Olympics and day camps for Eagle Scouts.

NATIONAL POLLS

ESPN/USA TODAY COACHES POLL (FEB. 2)

| ESPIN/USA TODAY COA | CHES POL | L (ГЕВ. 4 |
|------------------------------------|----------|-----------|
| 1. Connecticut (28) | 20-1 | 772 |
| 2. Oklahoma (3) | 21-1 | 729 |
| 3. Duke | 19-2 | 682 |
| North Carolina | 19-2 | 670 |
| Pittsburgh | 19-2 | 633 |
| Wake Forest | 17-2 | 609 |
| Louisville | 17-3 | 604 |
| 8. Marquette | 19-2 | 586 |
| 9. Xavier | 19-2 | 529 |
| 10. Clemson | 18-2 | 487 |
| 11. Butler | 19-1 | 456 |
| 12. UCLA | 17-4 | 400 |
| 13. Purdue | 17-4 | 369 |
| 14. Michigan State | 17-4 | 356 |
| 15. Memphis | 18-3 | 309 |
| 16. Villanova | 17-4 | 298 |
| 17. Texas | 15-5 | 274 |
| 18. Gonzaga | 16-4 | 201 |
| 19. Minnesota | 18-3 | 197 |
| 20. Syracuse | 17-5 | 162 |
| 21. Illinois | 18-4 | 126 |
| 22. Utah State | 21-1 | 106 |
| 23. Arizona State | 16-5 | 104 |
| 24. Kansas | 17-4 | 100 |
| 25. Washington | 16-5 | 78 |
| | | |

RECEIVING VOTES: Dayton 69, Missouri 30, Davidson 27, UNLV 19, Saint Mary's 18, USC 15, Penn State 13, LSU 10, South Carolina 8, Florida 6, West Virginia 5, Notre Dame 4, Georgetown 3, Kentucky 3, Baylor 3, Brigham Young 2, Utah 2, Boston College 1.

ASSOCIATED PRESS POLL (FEB. 2)

| ASSOCIATED I RESS I OLL | 1 CD. 2) | |
|--------------------------------------|------------------|-------|
| 1. Connecticut (64) | 20-1 | 1,792 |
| 2. Oklahoma (5) | 21-1 | 1,691 |
| North Carolina (3) | 19-2 | 1,639 |
| 4. Duke | 19-2 | 1,563 |
| 5. Louisville | 17-3 | 1,464 |
| Pittsburgh | 19-2 | 1,427 |
| Wake Forest | 17-2 | 1,409 |
| 8. Marquette | 19-2 | 1,358 |
| 9. Xavier | 19-2 | 1,176 |
| 10. Clemson | 18-2 | 1,077 |
| 11. Butler | 19-1 | 1,051 |
| 12. Purdue | 17-4 | 961 |
| 13. Michigan State | 17-4 | 876 |
| 14. Memphis | 18-3 | 798 |
| 15. UCLA | 17-4 | 787 |
| 16. Texas | 15-5 | 724 |
| 17. Villanova | 17-4 | 698 |
| 18. Gonzaga | 16-4 | 632 |
| 19. Minnesota | 18-3 | 426 |
| 20. Syracuse | 17-5 | 415 |
| 21. Kansas | 17-4 | 316 |
| 22. Washington | 16-5 | 216 |
| 23. Illinois | 18-4 | 198 |
| 24. Arizona State | 16-5 | 146 |
| 25. Utah State | 21-1 | 99 |
| | | |

RECEVING VOTES: Dayton 95, Davidson 85, Missouri 39, Penn State 37, LSU 36, West Virginia 33, South Carolina 33, UNLV 29, Florida 24, Providence 14, USC 8, Notre Dame 7, Siena 4, Kansas State 4, Northeastern 3, Ohio State 3, Kentucky 2, Arizona 2, Florida State 1, Northern Iowa 1, Virginia Military 1.

12

ROSTER

BREAKDOWN

BY CLASS FRESHMEN (4): Kendrix Brown, Quinn McDowell, John Treherne

SOPHOMORES (3): Marcus Kitts, John-Mark Ludwick, Matt McFadden

JUNIORS (5): Steven Hess, Sean McCurdy, David Schneider, Alex Smith, Danny Sumner

SENIORS (2): Chris Darnell, Peter Stein

By Height

6-10: Steven Hess 6-9: Chris Darnell, Marcus Kitts, Peter Stein 6-7: Danny Sumner, JohnMark Ludwick 6-5: Quinn McDowell, Alex Smith 6-4: John Treherne 6-3: Kendrix Brown, David Schneider 6-2: Matt McFadden 6-1: Sean McCurdy

BY STATE

ARIZONA (1): David Schneider New JERSEY (2): Sean McCurdy, Matt McFadden North Carolina (2): Steven Hess, Marcus Kitts Оню (1): Quinn McDowell SOUTH CAROLINA (1): Alex Smith TEXAS (2): JohnMark Ludwick, Peter Stein VIRGINIA (4): Kendrix Brown, Chris

By Position

Darnell, Danny Sumner, John Treherne

GUARDS (8): Kendrix Brown, Sean Mc-Curdy, Quinn McDowell, Matt McFadden, David Schneider, John Treherne

WINGS (2): Quinn McDowell, Danny Sumner

Forwards (7): Steven Hess, Chris Darnell, Marcus Kitts, JohnMark, Ludwick, Alex Smith, Peter Stein, Danny Sumner

| NU | MERICAL | | | | | |
|-----|-------------------|------|--------------------------|------|-----|--|
| No. | Name | Pos. | C L./ E L. | HT. | WT. | HOMETOWN/HIGH SCHOOL/PREVIOUS SCHOOL |
| 00 | Steven Hess | F | Jr./Jr. | 6-10 | 235 | Charlotte, N.C./Gaston Day School |
| 1 | Kendrix Brown | G | Fr./Fr. | 6-3 | 205 | Norfolk, Va./Norview |
| 2 | David Schneider | G | Jr./Jr. | 6-3 | 187 | Phoenix, Ariz./Brophy Prep |
| 3 | Chris Darnell | F | Sr./Sr. | 6-9 | 230 | Stafford, Va./North Stafford |
| 4 | Alex Smith | F | Sr./Jr. | 6-5 | 250 | Greenville, S.C./Oak Hill Academy (Va.) |
| 12 | Matt McFadden | G | Jr./So. | 6-2 | 185 | Medford, N.J./Shawnee |
| 15 | Peter Stein | F | Sr./Sr. | 6-9 | 240 | Houston, Texas/Westbury Christian |
| 20 | Quinn McDowell | G/F | Fr./Fr. | 6-5 | 195 | Mason, Ohio/Archbishop Moeller |
| 22 | Danny Sumner | G/F | Jr./Jr. | 6-7 | 215 | Fairfax, Va./Paul VI |
| 24 | Sean McCurdy | G | Sr./Jr. | 6-1 | 184 | Jersey City, N.J./St. Anthony/Arkansas |
| 25 | John Treherne | G | Fr./Fr. | 6-4 | 180 | Chesapeake, Va./Norfolk Academy/Fork Union |
| 33 | JohnMark Ludwick* | F | So./So. | 6-7 | 210 | San Antonio, Texas/Reagan/UT-San Antonio |
| 45 | Marcus Kitts | F | So./So. | 6-9 | 225 | Holly Springs, N.C./Middle Creek |
| | | | | | | |

ALPHABETICAL

| NI. | N | Dee | C. /F. | 11- | W- | Haussen /Haus Causas /Damagua Causas |
|-----|-------------------|------|---------|------|-----|--|
| No. | Name | Pos. | Сі./Еі. | HT. | WT. | Hometown/High School/Previous School |
| 1 | Kendrix Brown | G | Fr./Fr. | 6-3 | 205 | Norfolk, Va./Norview |
| 3 | Chris Darnell | F | Sr./Sr. | 6-9 | 230 | Stafford, Va./North Stafford |
| 00 | Steven Hess | F | Jr./Jr. | 6-10 | 235 | Charlotte, N.C./Gaston Day School |
| 45 | Marcus Kitts | F | So./So. | 6-9 | 225 | Holly Springs, N.C./Middle Creek |
| 33 | JohnMark Ludwick* | F | So./So. | 6-7 | 210 | San Antonio, Texas/Reagan/UT-San Antonio |
| 24 | Sean McCurdy | G | Sr./Jr. | 6-1 | 184 | Jersey City, N.J./St. Anthony/Arkansas |
| 20 | Quinn McDowell | G/F | Fr./Fr. | 6-5 | 195 | Mason, Ohio/Archbishop Moeller |
| 12 | Matt McFadden | G | Jr./So. | 6-2 | 185 | Medford, N.J./Shawnee |
| 2 | David Schneider | G | Jr./Jr. | 6-3 | 187 | Phoenix, Ariz./Brophy Prep |
| 4 | Alex Smith | F | Sr./Jr. | 6-5 | 250 | Greenville, S.C./Oak Hill Academy (Va.) |
| 15 | Peter Stein | F | Sr./Sr. | 6-9 | 240 | Houston, Texas/Westbury Christian |
| 22 | Danny Sumner | G/F | Jr./Jr. | 6-7 | 215 | Fairfax, Va./Paul VI |
| 25 | John Treherne | G | Fr./Fr. | 6-4 | 180 | Chesapeake, Va./Norfolk Academy/Fork Union |
| | | | | | | |

* must sit out the 2008-09 season as a transfer from Texas-San Antonio

HEAD COACH

Tony Shaver Record at William and Mary Record overall

61-108 (.361)/Sixth season 419-229 (.647)/23rd season

ASSISTANT COACHES

Ben Wilkins (North Carolina State, 2001) - Third Season Jamion Christian (Mt. St. Mary's, 2004) - First season Jonathan Holmes (North Carolina, 2003) - First season

DIRECTOR OF BASKETBALL OPERATIONS

David Kontaxis (South Florida, 2000) - First season

PRONUNCIATION GUIDE

| Peter Stein | STYNE |
|---------------|-----------|
| John Treherne | Tree-hern |

'08-09 TRIBE BASKETBALL

vs. Northeastern, 2/4/09



TEAM

Played AP No. 1 team: at #1 Duke, L - 97-61, 12/30/91 Defeated team ranked 2-10 by AP: vs. #2 North Carolina, 78-75, 12/7/77

Defeated team ranked in the AP Top 25: vs. #2 North Carolina, 78-75, 12/7/77

Defeated A.P. top 25 on the road: at #8 West Virginia, 89-76, 3/3/61

W&M INDIVIDUALS

Had a triple-double: Never

Had a double-double: David Schneider (15 pts., 11 rebs.) vs. George Mason, 1/14/09

Had 30-plus points and 10-plus rebounds: Danny Sumner (30 pts., 11 rebs.) vs. Navy, 11/22/08

Four players in double figures: David Schneider (16), Quinn Mc-Dowell (13), Chris Darnell (11) and Alex Smith (10) vs. Harvard, 12/31/08

Five players in double figures: Alex Smith (16), Danny Sumner (14), David Schneider (11), Sean McCurdy (10) and Peter Stein (10) vs. Haverford, 12/20/08

Six players in double figures: Todd Cauthorn (17), Thomas Roberts (14), Brendan Connor, Matt Verkey (13 each), Sean Duff (12), and David Cully (11) vs. Shenandoah, 12/22/92

Scored 30-39 points: Danny Sumner (30) and David Schneider (31) vs. Navy, 11/22/08

Scored 40-49 points: Jeff Cohen (49) vs. Richmond, 2/25/61 Two or more players score 20-29 points in the same game: David Schneider (23) and Danny Sumner (23) at Liberty, 11/29/08

Two or more players score 30-39 points in the same game: Danny Sumner (30) and David Schneider (31) vs. Navy, 11/22/08

Perfect at FT line (10 att.): Adam Hess (12-12) vs. VCU, 1/18/03 Perfect beyond 3-point line (5 att.): Never

Had 15-19 Rebounds: Adam Hess (15) at VCU, 2/25/02

Had 10 or more assists: Nick D'Antoni (11) at George Mason, 1/31/04

Had 6 or more steals: David Schneider (6) vs. Drexel, 2/20/08 Had 5 or more blocked shots: David Cully (10) vs. George Mason, 2/26/96

OPPONENT INDIVIDUALS

Had a triple-double: Michael Anderson (10 pts., 11 rebs., 10 assts.), Drexel, 11/30/85

Had a double-double: Ben Finney (10 pts, 11 rebounds), vs. Old Dominion, 1/5/09

Four players in double figures: Anthony Smith (22), Seth Curry (21), Kyle Ohman (13) and Jesse Sanders (11) at Liberty, 11/29/08

Five players in double figures: Durell Vinson (27 pts.), Mark Porter (22), Jamal Smith (11), Joey Mundweiler (10) and James Ulrich (1), Wagner, 11/20/07

Six players in double figures: Vic Hamilton (24), Jonathan Kerner (16), Deron Rippey (14), Tim Basham (11), Othello Meadows (11), and Tony Parham (11), East Carolina, 2/14/96

Scored 30-39 points: Michael Deloach (32 pts.), Norfolk State, 11/19/08

Scored 40-49 points: Anton Gill (40 pts.), East Carolina, 1/19/94 Two or more players score 20-29 points in the same game: An-

thony Smith (22) and Seth Curry (21), at Liberty, 11/29/08 Perfect at FT line (10 att.): Bill Mayew (14-14), UNCW, 1/29/97 Had 15-19 Rebounds: Vladimir Kuljanin (19 Rebs.), at UNCW, 2/13/08

Had 10 or more assists: T.J. Carter (10), at UNCW, 2/13/08 Had 6 or more steals: Tramayne Hawthorne (6), Drexel, 1/23/08 Had 5 or more blocked shots: Greg Washington (7), at Hofstra 1/21/09

W&M FIELD GOAL SHOOTING

Shot 50 percent or better: .574 at UNCW, 1/7/09 Shot 60 percent or better: .609 vs. Georgia State, 1/27/07 Shot 70 percent or better: .746 vs. Virginia Wesleyan, 2/1/84 Made 30-39 field goals: 33 vs. Haverford, 12/20/08 Made 40-49 field goals: 43 vs. George Mason, 2/27/95 Made 50 or more field goals: not since1986-87 Attempted 60-69 field goals: 60 vs. George Mason, 1/14/09 Attempted 70-79 field goals: 70 at Liberty, 11/29/08 Attempted 80-89 field goals: 84 vs. George Mason, 2/12/05 Attempted 90 or more field goals: not since1986-87

OPPONENT FIELD GOAL SHOOTING

Shot 50 percent or better: .500, at George Mason, 2/27/08 Shot 60 percent or better: .614, Navy, 11/28/06 Shot 70 percent or better: .705, Navy, 3/8/85 Made 30-39 field goals: 34, vs. Navy, 11/22/08 Made 40-49 field goals: 40, George Mason, 2/27/95 Made 50 or more field goals: not since 1986-87 Attempted 60-69 field goals: 63, vs. Towson, 1/28/09 Attempted 70-79 field goals: 75, vs. Navy, 11/22/08 Attempted 80-89 field goals: 80, Kansas State, 11/11/06 Attempted 90 or more field goals: 94, George Mason, 2/27/95

W&M THREE-POINT SHOOTING

Shot 50 percent or better: .667 (10-15) at James Madison, 1/30/08 Shot 60 percent or better: .667 (10-15) at James Madison, 1/30/08 Shot 70-79 percent: .750 vs. Old Dominion, 2/17/01 Made 10-14 3-point field goals: 13 at Liberty, 11/29/08 Made 15 or more 3-pt. field goals: 16 vs. George Mason, 1/24/96 Attempted 20-29 3-point field goals: 21 at Delaware, 1/17/09 Attempted 30-39 3-point field goals: 34 vs. Navy, 11/22/08 Attempted 40-49 3-point field goals: 46 at Liberty, 11/29/08

OPPONENT THREE-POINT SHOOTING

Shot 50 percent or better: .500 (13-26) vs. VCU, 12/6/08 Shot 60 percent or better: .615 (8-13) at Ohio, 11/16/08 Shot 70-79 percent: .750 vs. Richmond, 11/30/88 Shot 80 percent or better: .800 vs. Wake Forest, 2/4/91 Made 10-14 3-point field goals: 11 at UNCW, 1/7/09 Made 15 or more 3-point field goals: 17 at VCU, 2/19/03 Attempted 20-29 3-point field goals: 24 at Delaware, 1/17/09 Attempted 30-39 3-point field goals: 31 at UNCW, 1/7/09

W&M FREE THROW SHOOTING

Shot 80 percent or better: .875 (14-16) at UNCW, 1/7/09 Shot 90 percent or better: .938 (15-16) vs. HBU, 11/25/07 Shot 100 percent: 1.000 (13-13) at Drexel, 2/7/04 Made 20-29 free throws: 28 vs. Radford, 11/25/08



Made 30-39 free throws: 32 vs. Hartford, 11/19/04 Made 40 or more free throws: not since1964 Attempted 10 or fewer free throws: 9 at Drexel, 1/24/09 Attempted 30-39 free throws: 32 vs. Radford, 11/25/08 Attempted 40-49 free throws: 41 vs. Hartford, 11/19/04 Attempted 50-59 free throws: not since 1986-87 Attempted 60 or more free throws: not since1964

OPPONENT FREE THROW SHOOTING

Shot 80 percent or better: .900 (27-30) vs. James Madison, 1/10/09

Shot 90 percent or better: .900 (27-30) vs. James Madison, 1/10/09

Shot 100 percent: 1.000 (17-17) vs. Old Dominion, 1/26/08 Made 20-29 free throws: 27 vs. James Madison, 1/10/09 Made 30-39 free throws: 31 vs. VCU, 1/10/07 Made 40 or more free throws: not since1964 Attempted 10 or fewer free throws: 9 vs. Harvard, 12/31/08 Attempted 30-39 free throws: 30 vs. James Madison, 1/10/09 Attempted 40-49 free throws: 42 at George Mason, 1/3/02 Attempted 50-59 free throws: not since 1986-87 Attempted 60 or more free throws: not since1964

W&M SCORING

Scored 80 or more points: 83 vs. Haverford, 12/20/08 Scored 90 or more points: 99 vs. Navy, 11/22/08 Scored 100 or more points: 101 vs. Elon, 12/22/98 Scored 110 or more points: 116 vs. George Mason, 2/27/94

OPPONENT SCORING

Scored 80 or more points: 90 at Liberty, 11/29/08 Scored 90 or more points: 102 vs. Navy, 11/22/08 Scored 100 or more points: 102 vs. Navy, 11/22/08 Scored 110 or more points: 127 at Virginia Tech, 1/29/73

W&M REBOUNDING

Had 40 or more rebounds: 44 at Delaware, 1/17/09 Had 50 or more rebounds: 50 vs. Harvard, 11/31/08 Had 60 or more rebounds: 67 vs. Marymount, 11/29/95

OPPONENT REBOUNDING

Had 40 or more rebounds: 42 at Hofstra, 1/21/09 Had 50 or more rebounds: 50 vs. Navy, 11/22/08 Had 60 or more rebounds: 60 at VMI, 2/10/65

W&M ASSISTS

Had 20 or more assists: 23 vs. Haverford, 12/20/08 Had 30 or more assists: 33 vs. George Mason, 2/27/95

OPPONENT ASSISTS

Had 20 or more assists: 20 at Wagner, 11/20/07 Had 30 or more assists: not since 1964

W&M BLOCKED SHOTS

Had 10 or more blocked shots: 17 vs. George Mason, 2/26/96

OPPONENT BLOCKED SHOTS

Had 10 or more blocked shots: 13 vs. Drexel, 1/5/06

W&M STEALS

Had 10 or more steals: 10 vs. James Madison, 1/10/09 Had 15 or more steals: 16 vs. Haverford, 12/20/08

OPPONENT STEALS

Had 10 or more steals: 12 vs. Georgia State, 1/31/09 Had 15 or more steals: 15 vs. Towson, 1/28/09

MISCELLANEOUS

Two W&M PLAYERS HAD A DOUBLE-DOUBLE IN THE SAME GAME: Adam Hess (23 pts., 10 rebs.) and Zeb Cope (11 pts., 11 rebs.) vs. Towson, 3/5/04

W&M PLAYER LED THE TEAM IN POINTS, REBOUNDS AND ASSISTS IN THE SAME GAME: David Schneider (19 points, 6 rebounds, 5 assists) at George Mason, 2/27/08

W&M PLAYED 2OT: at Liberty, 11/29/08 (L, 74-80)

W&M PLAYED 3OT: vs. Navy, 11/22/08 (L, 99-102)

W&M PLAYED 4OT: Never

W&M SHOT 70 PERCENT FROM THE FLOOR IN A HALF: .727 (2nd Half 16-of-22) at UNCW, 1/7/09

W&M Shot 60 Percent from the floor in a half: .632 (12-of-19) (2nd half) vs. Norfolk State, 11/19/08

W&M SHOT LESS THAN **30** PERCENT FROM THE FLOOR IN A HALF: .251 (6-of-23) (1st Half) at Hofstra, 1/21/09

W&M Held an Opponent Below 10 percent shooting in a half: .091 (2-of-22) (1st Half) James Madison, 1/24/01

W&M Held an Opponent Below 20 percent shooting for the game: .197 (15-of-76), VMI, 1/17/96

W&M OVERCAME A DEFICIT IN THE FINAL FIVE MINUTES TO WIN A GAME: Overcame 48-41 deficit to win 58-57 (Georgia State, N, 3/7/08)

W&M OVERCAME A HALFTIME DEFICIT IN TWO CONSECUTIVE GAMES: Overcame 26-24 deficit to win 70-67 (James Madison, A, 1/30/08) Overcame 32-30 deficit to win 70-66 (UNCW, H, 2/2/08)

W&M OVERCAME A HALFTIME DEFICIT IN THREE CONSECUTIVE GAMES: Overcame 30-27 deficit to win 69-66 (James Madison, H, 1/9/08) Overcame 35-26 deficit to win 60-58 (Georgia State, A, 1/12/08) Overcame 34-22 deficit to win 55-53 (Northeastern, H, 1/16/08)



TONY**SHAVER** Head Coach [,] Sixth Season at W&M

When Tony Shaver accepted the head coaching position at William and Mary in May of 2003, he set his sights on making the Tribe a winning program. Fast-forward five years and the two-time CAA Coach of the Year and National Mid-Major Coach of the Year finalist has led a revival of the Green and Gold program, and last season, took it to the brink of its first-ever CAA title and NCAA Tournament appearance. Despite all the recent success, Shaver's vision and intensity to win has not wavered.

"I do not want anyone to limit the vision of our program," Shaver said. "We expect our teams to win and the last two seasons have been exceptional steps toward where we know our program can be."

In 2007-08, William and Mary posted its first winning season in a decade finishing with a 17-16 ledger. In fact it was only the sixth time in school history that a Tribe team had won 17 or more contests. W&M also finished fifth in the league on the strength of a 10-8 CAA ledger. It marked only the second time in the Tribe's 23-year history in the CAA that it has won doubledigit games. Over the last two seasons, W&M ranks fifth in the league in conference wins with 18. The stat demonstrates the rising success of the Tribe program, given W&M won only 10 CAA games in Shaver's first three seasons at the helm.

In five seasons at the helm of the William and Mary men's basketball program, Tony Shaver has turned the William and Mary men's basketball program into a winner. Over the last two seasons, the program posted back-to-back 15-plus win seasons for the first time in a quarter of a century. The Tribe also put together consecutive seasons with a .500 or better record for the first time in 23 years.

Shaver was voted the 2008 CAA Coach of the Year by the league's media, coaches and sports information directors. The Shaver-led Tribe punctuated the honor by reeling off three-straight last-second wins on its way to the CAA Championship Game. Included in the run was a 56-54 win over regular season champion and No. 1 seed VCU in the semifinals. W&M won three contests to get to the championship game, matching the program's victory total in the tournament from the previous 22 years. As a result of the title game appearance, W&M had its first-ever national televised game and made its first appearance on ESPN.

The Tribe accomplished numerous other milestones during the historic 2007-08 season. W&M established not only school records, but CAA marks for 3-pointers made (257) and attempted (755) in a season. The Tribe also bettered the school standard for 3-pointers per game (7.79), double-digit 3-point efforts in a season (9) and consecutive double-digit 3-point shooting performances (5). Shaver engineered a quartet of double-digit comebacks for the Tribe in 2008, including three straight in wins over James Madison (1/9), at Georgia State (1/12) and against Northeastern (1/16). It marked the first time in school history W&M overcame two-straight double-digit second-half deficits, let alone three. The Tribe's 16-point second-half comeback at Georgia State was the largest deficit that W&M overcame on the road in 15 years. Shaver also reached a coaching milestone of his own on December 31, 2007, winning his 400th collegiate coaching game as the Tribe defeated Fairfield, 71-50, at Kaplan Arena.

W&M demonstrated its mettle as a winning team with not only its ability to overcame deficits, but also with being able to win close games. The Tribe won more than half its games (nine) when trailing at the half. W&M also won nine games by four or fewer points this season, bettering the total (six) from Shaver's first four seasons at the helm of the program. The Tribe put together a six-game CAA winning streak from Jan. 5 through Jan. 23, which marked only the third such league winning streak in Tribe history. Shaver also guided the Tribe to four straight CAA road wins in 2008. It equaled the program's longest CAA mark and was the second-longest single-season road winning streak in school history.

In 2006-07, Shaver earned CollegeInsider.com Colonial Athletic Association Coach of the Year honors after guiding the Tribe to a 15-15 record. It marked just the second time in the last 20 years W&M had won 15 games.



Shaver also led his troops to eight wins during the tough CAA portion; only the third time the Tribe has accomplished that feat. Another telling stat of the progression of the program was the four CAA road victories, highlighted by a 67-63 win over 2006 Final Four participant George Mason. In Shaver's first four seasons, W&M had won only three road affairs.

The 2006-07 season brought about a change in styles for the 31st W&M head coach. After spending much of his career coaching an up-tempo offense, featuring a trapping defense, Shaver switched over to a more perimeter-oriented attack last season. The Tribe offensive scheme now spreads the floor and relies on spacing, effective perimeter shooting and players reading and reacting to teammates' cuts and motion. Defensively, W&M employs a plethora of defensive systems to throw off opposing offenses.

The new style led to the Tribe ranking among the top 50 in the country in 3-point field goal defense as well as holding its opponents to 64.2 points per game, the best mark since the 1997-98 season. The College also established school records for 3-point field goals made and 3-point field goals attempted. The success of the new approach was never more evident than in the Tribe's Feb. 14 victory over eventual National Invitational Tournament participant Drexel, 60-47, in Williamsburg. It was the lowest point production for Drexel in four seasons, and marked the highest ranked team, in terms of RPI, that W&M had defeated since 2001.

There have been individual successes as well for the Green and Gold under Shaver's reign. On five occasions, a W&M player has been named All-CAA under Shaver, while another four have been named to the CAA All-Rookie Team. 2004 graduate Adam Hess, currently playing professionally in France, became the first player in school history to lead the CAA in scoring. An outstanding student and athlete, Hess was named the CAA Male Scholar-Athlete of the Year (for all sports) and was a First-Team Academic All-American and all-conference selection as a senior. Corey Cofield was voted the 2004 CAA Rookie of the Year, leading all freshmen in the league in points, rebounds and field goal percentage. W&M players have also enjoyed success in the classroom under Shaver, as on 10 occasions a Tribe player has been named to the CAA All-Academic team over the last five seasons, including a program-high thee in 2007 and 2008. This past season, junior David Schneider garnered the third CAA Men's Basketball Scholar-Athlete of the Year award under Shaver.

In total, four former W&M athletes who played under Shaver have gone on to or will shortly begin professional careers overseas. Hess is currently playing his second season for Artland in the German Bundesliga. He spent last season in France after earning Second-Team All-Bundesliga honors with Artland in 2007. Fellow 2004 graduate Zeb Cope is in his sixth professional season overseas and third in France. He is playing in the French Pro A League with JDA Dijon Bourgogne. Adam Payton, a 2007 graduate of W&M, completed his first season in 2008 with BC Boncourt in Switzerland and signed with Lille Metropole in the French N1 League. Laimis Kisielius, who graduated last season, will begin his professional career in Europe in the fall. **PLAYER PROFILE: STEVEN HESS**



6 vs. Radford (11/25/08)

3 vs. Radford (11/25/08)

9 at Georgia State (1/12/08)

4 at Georgia State (1/12/08)

5 vs. Haverford (12/20/08)

6 at Georgia State (1/12/08)

1 vs. Fairfield (12/31/07)

at Drexel (1/24/09)

2, 8 times, most recently at Drexel (1/24/09)

1 at N.C. State (11/15/07)

Season 2. three times, most recently

None

SINGLE-GAME HIGHS

POINTS

Season Career

Season

Career

Season

Career

Season Career

Season

FREE THROWS

FREE THROW ATTEMPTS

Career

Career

FIELD GOALS

FIELD GOAL ATTEMPTS

3-POINT FIELD GOALS

3-POINT FIELD GOAL ATTEMPTS

JR. - F - 6-10 - 235 - CHARLOTTE, N.C./GASTON DAY



NOTES

Appeared in 16 games as a sub in the low post ... Has connected on all six of his free throw attempts this season ... Played a season-high 16 minutes at Drexel and finished with four points and a career-high tying two blocked shots ... Turned in a solid all-around game with four points and a season-high four rebounds in only eight minutes of action at Delaware ... Blocked a career-high two shots, while also pulling down a pair of rebounds and adding a two-handed dunk at UNCW ... Saw a season-high 11 minutes off the bench against ODU and provided solid defense, while pulling down two boards, registering a steal and tallying an assist ... Pulled down a season-best four rebounds against Haverford ... Hit his first two free throws of the season against South Carolina State ... Provided a much needed spark off the bench with six points and three rebounds in the victory over Radford ... Helped W&M on a 9-0 second half run to put the game away with back-to-back offensive putbacks ... Connected on his only field goal attempt at Penn State, finishing with two points.

| | | | | | | | | | | | | | | | | | Season | 2, three times, most recently |
|----------|----------------------------|-----|------|-------|------------|---------|------------|-----------|-------|--------|--------|---|----|---|---|--------|-----------|-------------------------------|
| | | | | | | | | | | | | | | | | | _ | at Drexel (1/24/09) |
| | | | | 1 | HESS' 2008 | -09 GAM | E-BY-GAI | AE STATIS | STICS | | | | | | | | Career | 5 vs. Montreat (12/22/07) |
| Date | Орр | Min | FG-A | Pct | 3FG-A | Pct | FT-A | Pct | O-D | Tot | PF | Α | то | в | s | Pts | | 、 |
| N14 | at Penn State | 5 | 1-1 | 1.000 | 0-0 | .000 | 0-0 | .000 | 0-0 | 0 | 1 | 0 | 1 | 0 | 0 | 2 | REBOUNDS | |
| N16 | at Ohio | 4 | 0-1 | .000 | 0-0 | .000 | 0-0 | .000 | 0-0 | 0 | 0 | 0 | 2 | 0 | 0 | 0 | Season | 4 at Delaware (1/17/09) |
| N19 | Norfolk State | | | | | | DNP | | | | | | | | | | 000001 | |
| N22 | Navy | 4 | 0-0 | .000 | 0-0 | .000 | 0-0 | .000 | 0-0 | 0 | 1 | 0 | 0 | 0 | 0 | 0 | | 4 vs. Haverford (12/20/08) |
| N25 | Radford | 8 | 3-3 | 1.000 | 0-0 | .000 | 0-0 | .000 | 2-1 | 3 | 4 | 0 | 1 | 0 | 1 | 6 | Career | 6 at Georgia State (1/12/08) |
| N28 | vs. S. Carolina St. | 3 | 0-0 | .000 | 0-0 | .000 | 2-2 | 1.000 | 0-1 | 1 | 0 | 0 | 0 | 0 | 0 | 2 | | |
| N29 | at Liberty | | | | | | DNP | | | | | | | | | | Assists | |
| D2 | at Loyola (Chicago) | 1 | 0-0 | .000 | 0-0 | .000 | 0-0 | .000 | 0-0 | 0 | 0 | 0 | 1 | 1 | 0 | 0 | Season | 1, three times, most recently |
| D6 | VCU | | | | | | DNP | | | | | ~ | • | • | • | • | | at UNCW (1/7/09) |
| D20 | Haverford | 4 | 0-5 | .000 | 0-0 | .000 | 0-0 | .000 | 3-1 | 4 | 1 | 0 | 0 | 0 | 0 | 0 | Career | 2 at Georgia State (1/12/08) |
| D31 | Harvard at Northeastern | | | | | | DNP DNP | | | | | | | | | | Career | 2 at Georgia State (1/12/00) |
| J3 J5 | Old Dominion | 11 | 0-0 | .000 | 0-0 | .000 | 0-0 | .000 | 1-1 | 2 | 1 | 1 | 0 | 0 | 4 | 0 | | |
| J5 J7 | at UNCW | 6 | 1-1 | 1.000 | 0-0 | .000 | 0-0 | .000 | 1-1 | 2 2 | 2 | 1 | 1 | 2 | 0 | | STEALS | |
| J10 | James Madison | 9 | 1-1 | .500 | 0-0 | .000 | 0-0 | .000 | 0-0 | 0 | 2 1 | Ó | 0 | 0 | 1 | 2 2 | Season | 1 vs. Old Dominion (1/5/09) |
| J14 | George Mason | 5 | 0-0 | .000 | 0-0 | .000 | 0-0 | .000 | 0-0 | Ő | Ó | ŏ | ŏ | ŏ | ò | 0 | Career | 2, 5 times, most recently |
| J17 | at Delaware | 8 | 1-1 | 1.000 | 0-0 | .000 | 2-2 | 1.000 | 1-3 | 4 | ŏ | ŏ | ŏ | ŏ | ŏ | 4 | | at George Mason (2/27/08) |
| J21 | at Hofstra | 2 | 0-0 | .000 | 0-0 | .000 | 0-0 | .000 | 0-0 | ò | ŏ | ŏ | 1 | ŏ | ŏ | ò | | o () |
| J24 | at Drexel | 16 | 1-1 | 1.000 | 0-0 | .000 | 2-2 | 1.000 | 0-0 | Ō | Ō | Õ | 1 | 2 | Ō | 4 | BLOCKED S | SHOTS |
| J28 | Towson | 2 | 0-0 | .000 | 0-0 | .000 | 0-0 | .000 | 0-0 | 0 | 1 | 0 | 0 | 0 | 0 | 0 | Season | 2 at Drexel (1/24/09) |
| J31 | Georgia State | 7 | 1-2 | .500 | 0-0 | .000 | 0-0 | .000 | 0-0 | 0 | 0 | 1 | 1 | 1 | 0 | 2 | Season | |
| F4 | Northeastern | | | | | | | | | | | | | | | | | 2 at UNCW (1/7/09) |
| F7 | at VCU | | | | | | | | | | | | | | | | Career | 2 at Drexel (1/24/09) |
| F11 | UNCW | | | | | | | | | | | | | | | | | 2 at UNCW (1/7/09) |
| F14 | at James Madison | | | | | | | | | | | | | | | | | |
| F18 | at Towson | | | | | | | | | | | | | | | | MINUTES | |
| F21 | ESPN BracketBuste | rs | | | | | | | | | | | | | | | Season | 16 at Drexel (1/24/09) |
| F25 | at Old Dominion | | | | | | | | | | | | | | | | | 1 vs. James Madison (1/9/08) |
| F28 | Drexel | | | | | | | | | | | | | | | | Caleer 2 | 1 vs. James Maulson (1/9/06) |
| | | | | | | | | | | | | | | | | | | |

HESS' CAREER STATISTICS

| Season | G-GS | Min-Avg | FG-A | Pct | 3FG-A | Pct | FT-A | Pct | OR-DR | Reb-Avg | PF-FO | Α | то | Blk | St | Pts-Avg |
|---------|------|---------|-------|------|-------|------|-------|-------|-------|---------|-------|----|----|-----|----|---------|
| 2006-07 | 23-0 | 141-6.1 | 9-17 | .529 | 0-0 | .000 | 7-16 | .438 | 4-18 | 22-1.0 | 28-1 | 5 | 11 | 6 | 2 | 25-1.1 |
| 2007-08 | 28-0 | 246-8.8 | 23-40 | .575 | 0-3 | .000 | 9-16 | .563 | 15-43 | 58-2.1 | 31-1 | 7 | 23 | 5 | 12 | 55-2.0 |
| 2008-09 | 16-0 | 95-5.9 | 9-17 | .529 | 0-0 | .000 | 6-6 | 1.000 | 8-8 | 16-1.0 | 10-0 | 4 | 8 | 6 | 2 | 24-1.5 |
| Career | 67-0 | 475-7.1 | 41-74 | .554 | 0-3 | .000 | 22-38 | .579 | 27-69 | 96-1.4 | 69-2 | 16 | 42 | 17 | 16 | 104-1.6 |

| HESS' C | AA STAT | ISTICS | | | | | | | | | | | | | | |
|---------|---------|----------|-------|------|-------|------|------|-------|-------|---------|-------|----|----|-----|----|---------|
| Season | G-GS | Min-Avg | FG-A | Pct | 3FG-A | Pct | FT-A | Pct | OR-DR | Reb-Avg | PF-FO | Α | то | Blk | St | Pts-Avg |
| 2006-07 | 13-0 | 74-5.7 | 4-5 | .800 | 0-0 | .000 | 0-1 | .000 | 1-10 | 11-0.8 | 16-1 | 4 | 6 | 4 | 2 | 8-0.6 |
| 2007-08 | 14-0 | 163-11.6 | 16-24 | .667 | 0-1 | .000 | 3-5 | .600 | 7-28 | 35-2.5 | 17-0 | 4 | 16 | 3 | 11 | 35-2.5 |
| 2008-09 | 9-0 | 66-7.3 | 5-7 | .714 | 0-0 | .000 | 4-4 | 1.000 | 3-5 | 8-0.9 | 5-0 | 3 | 3 | 5 | 2 | 14-1.6 |
| Career | 36-0 | 294-8.2 | 25-36 | .694 | 0-1 | .000 | 7-10 | .700 | 11-43 | 54-1.5 | 38-1 | 11 | 25 | 12 | 15 | 57-1.6 |



SINGLE-GAME HIGHS

| 511 | IGLE-GAME HIGHS |
|------------------------------------|---|
| Р оімтs Season Career | 10 vs. JMU (1/10/09) 10 vs. JMU (1/10/09) |
| FIELD GO Season Career | als 4 vs. JMU (1/10/09) 4 vs. JMU (1/10/09) |
| Season | AL A TTEMPTS 7 vs. Mason (1/14/09) 7 vs. JMU (1/10/09) |
| Career | 7 vs. Mason (1/14/09) 7 vs. JMU (1/10/09) |
| 3-Р оімт І Season | |
| Career | vs. Georgia State(1/31/09) 1, seven times, most recently vs. Georgia State(1/31/09) |
| | FIELD GOAL ATTEMPTS |
| Season | 2, 9 times, most recently vs. Georgia State(1/31/09) |
| Career | 2, 9 times, most recently vs. Georgia State(1/31/09) |
| FREE THE | |
| Season Career | 4 at UNCW (1/7/09) 4 at UNCW (1/7/09) |
| FREE THE Season | оw Аттемртs 4, three times, most recently |
| Career | at UNCW (1/7/09) 4, three, most recently at UNCW (1/7/09) |
| REBOUND | \$ |
| Season | 9 at Delaware (1/17/09) |
| Career | 9 at Delaware (1/17/09) |
| Assists Season | 5, three times, most recently vs. Towson (1/28/09) |
| Career | 5, three times, most recently vs. Towson (1/28/09) |
| STEALS Season | 2, four times, most recently at Drexel (1/24/09) |
| Career | 2, four times, most recently at Drexel (1/24/09) |
| BLOCKED Season | Sнотs 1, five times, most recently vs. Towson (1/28/09) |
| Career | 1, five times, most recently vs. Towson (1/28/09) |
| MINUTES | |
| Season Career | 31 vs. Towson (1/28/09) 31 vs. Towson (1/28/09) |

KIENDRIX**BROWN** FR. - G - 6-3 - 205 - NORFOLK. N.C./NORVIEW

NOTES

Started each of the Tribe's last five games, leading W&M in assists in four of those contests ... Had three assists against both Delaware and Hofstra, before tallying four at Drexel ... Pulled down a career-best nine rebounds at Delaware ... Equalled a career high with five assists ... Finished with seven points, including a 3-point field goal, against Mason ... Scored a career-high 10 points with six rebounds against James Madison ... Led the Tribe with two steals against the Dukes ... Turned in a solid all-around game at UNCW, finishing with seven points, including a perfect 4-of-4 from the free throw line, while also providing the College with a good defensive effort ... Drew the defensive assignment of All-Ivy League guard Jeremy Lin in W&M's win over Harvard and held him to just nine points on 3-of-12 from the floor and 1-of-4 from 3-point range after Lin entered the game averaging 18.6 points per game and shooting averages of 51.9 percent from the floor and 48.8 percent from 3-point range ... Missed the College's game against Haverford with illness ... Led W&M in rebounding with six all on the defensive glass at Loyola (Chicago) ... Dished out a team-high four assists compared to just one turnover to go along with five rebounds against South Carolina State ... Played 30 minutes and turned in an impressive all-around stat line against the Spartans with eight points, four rebounds, three assists and two steals ... Dished out a team-high five assists and pulled down six rebound with his first collegiate blocked shot against Navy ... Limited NSU's leading scorer Corey Lyons to just seven points on 2-of-11 from the floor and 1-of-7 from 3-point range on the defensive end ... A key reserve coming off the bench in the first two games of the season, averaging 12.5 minutes per game ... Scored his first two collegiate points on a pull jumper in the second half against Penn State ... At Ohio, led W&M with five assists compared to zero turnovers in a career-high 18 minutes of action ... Added three rebounds and a steal against the Bobcats.

| Jareer | | , most recently | | | | | | | | | | | | | | | | | | |
|-----------|---------------|-----------------|-------|-----------------------|-------|------|-------|-----------|-------|-------|-------|-------|-----|----|-----|----|---|--------|-----|--|
| | at l | JNCW (1/7/09) | | | | | | ROWN'S 20 | | | | | | | | | | | | |
| _ | | | | Орр | Min | FG-A | Pct | 3FG-A | Pct | FT-A | Pct | O-D | Tot | PF | | то | в | S | Pts | |
| REBOUNDS | | | N14 | | 7 | 1-1 | 1.000 | 0-0 | .000 | 0-0 | .000 | 0-0 | 0 | 2 | 0 | 1 | 0 | 1 | 2 | |
| Season | 9 at Dela | ware (1/17/09) | N16 | at Ohio | 18 | 0-2 | .000 | 0-0 | .000 | 0-1 | .000 | 2-1 | 3 | 1 | 5 | 0 | 0 | 1 | 0 | |
| Career | 9 at Dela | ware (1/17/09) | | Norfolk State | 30 | 3-5 | .600 | 1-2 | .500 | 1-4 | .250 | 0-4 | 4 | 1 | 3 | 3 | 0 | 2 | 8 | |
| | | | | 2 Navy | 29 | 0-0 | .000 | 0-0 | .000 | 1-2 | .500 | 2-4 | 6 | 4 | 5 | 5 | 1 | 0 | 1 | |
| Assists | | | | 5 Radford | 24 | 1-4 | .250 | 0-1 | .000 | 0-0 | .000 | 0-4 | 4 | 1 | 1 | 0 | 1 | 1 | 2 | |
| Season | 5 three times | , most recently | | 3 vs. S. Carolina St. | | 1-5 | .200 | 1-2 | .500 | 0-0 | .000 | 2-3 | 5 | 2 | 4 | 1 | 0 | 0 | 3 | |
| | | wson (1/28/09) | | at Liberty | 23 | 0-3 | .000 | 0-2 | .000 | 1-2 | .500 | 0-4 | 4 | 3 | 1 | 3 | 0 | 1 | 1 | |
| Career | | , most recently | • D2 | | | 3-6 | .500 | 1-2 | .500 | 0-0 | .000 | 0-6 | 6 | 2 | 1 | 0 | 0 | 0 | 7 | |
| 541001 | | wson (1/28/09) | • D6 | VCU | 23 | 1-5 | .200 | 0-0 | .000 | 0-0 | .000 | 2-1 | 3 | 4 | 2 | 3 | 0 | 2 | 2 | |
| | v3. 10 | wson (1/20/00) | D20 | Haverford | | | | | | DNP | | | | | | | | | | |
| STEALS | | | | I Harvard | 21 | 0-3 | .000 | 0-0 | .000 | 3-4 | .750 | 2-3 | 5 | 0 | 2 | 2 | 1 | 0 | 3 | |
| Season | 2 four times | , most recently | J3 | at Northeastern | 7 | 1-2 | .500 | 1-2 | .500 | 0-0 | .000 | 0-0 | 0 | 1 | 0 | 1 | 0 | 0 | 3 | |
| Season | | rexel (1/24/09) | J5 | Old Dominion | 7 | 0-1 | .000 | 0-0 | .000 | 0-0 | .000 | 1-1 | 2 | 1 | 0 | 0 | 1 | 1 | 0 | |
| Career | | | J7 | at UNCW | 19 | 1-1 | 1.000 | 1-1 | 1.000 | 4-4 | 1.000 | 0-1 | 1 | 1 | 1 | 1 | 0 | 0 | 7 | |
| Jareer | | , most recently | J10 | James Madison | 22 | 4-7 | .571 | 0-1 | .000 | 2-2 | 1.000 | 3-3 | 6 | 2 | 0 | 1 | 0 | 2 | 10 | |
| | at D | rexel (1/24/09) | J14 | George Mason | 22 | 3-7 | .429 | 1-2 | .500 | 0-0 | .000 | 1-2 | 3 | 2 | 0 | 1 | 0 | 1 | 7 | |
| | | | | at Delaware | 27 | 1-3 | .333 | 0-1 | .000 | 2-2 | 1.000 | 3-6 | 9 | 3 | 3 | 1 | 0 | 1 | 4 | |
| BLOCKED S | | | • J21 | | 21 | 1-1 | .500 | 0-0 | .000 | 0-0 | .000 | 0-0 | 0 | 3 | 3 | 1 | 0 | 0 | 2 | |
| Season | , | , most recently | • J24 | | 21 | 1-3 | .333 | 0-2 | .000 | 0-0 | .000 | 0-2 | 2 | 2 | 4 | 3 | 0 | 2 | 2 | |
| | | wson (1/28/09) | • J28 | | 31 | 0-3 | .000 | 0-2 | .000 | 1-2 | .500 | 0-1 | 1 | 3 | 5 | 5 | 1 | 0 | 1 | |
| Career | | , most recently | | Georgia State | 28 | 2-5 | .400 | 1-2 | .500 | 1-1 | 1.000 | 0-1 | 1 | 2 | 1 | 0 | 0 | 0 | 6 | |
| | vs. To | wson (1/28/09) | F4 | Northeastern | | | | | | | | | | | | | | | | |
| | | | F7 | at VCU | | | | | | | | | | | | | | | | |
| VINUTES | | | F11 | UNCW | | | | | | | | | | | | | | | | |
| Season | 31 vs. To | wson (1/28/09) | F14 | at James Madisor | า | | | | | | | | | | | | | | | |
| Career | 31 vs. To | wson (1/28/09) | F18 | at Towson | | | | | | | | | | | | | | | | |
| | | | F21 | ESPN BracketBus | sters | | | | | | | | | | | | | | | |
| | | | F25 | at Old Dominion | | | | | | | | | | | | | | | | |
| | | | F28 | Drexel | | | | | | | | | | | | | | | | |
| | | | | | | | | | | | | | | | | | | | | |
| BROV | NN'S CARE | ER STATIST | ICS | | | | | | | | | | | | | | | | | |
| Seasor | n G-GS | Min-Avg | FG-A | Pct 3FG- | A Pct | F - | Г-А | Pct | OR-DR | Reb-A | lvg | PF-FO | Α | то | Blk | St | P | ts-Av | g | |
| 2008-0 | 9 20-13 | 424-21.2 | 24-67 | .358 7-22 | .318 | 3 16 | -24 | .667 | 18-47 | 65-3. | .3 | 40-0 | 41 | 32 | 5 | 15 | | 71-3.6 | 6 | |
| | | | | | | | | | | | | | | | | | | | | |

| Career | 20-13 | 424-21.2 | 24-67 | .358 | 7-22 | .318 | 16-24 | .667 | 18-47 | 65-3.3 | 40-0 | 41 | 32 | 5 | 15 | 71-3.6 |
|---------|-----------|------------|-------|------|-------|------|-------|------|-------|---------|-------|----|----|-----|----|---------|
| | | | | | | | | | | | | | | | | |
| BROWN | N'S CAA I | STATISTICS | 5 | | | | | | | | | | | | | |
| Season | G-GS | Min-Avg | FG-A | Pct | 3FG-A | Pct | FT-A | Pct | OR-DR | Reb-Avg | PF-FO | Α | то | Blk | St | Pts-Avg |
| 2008-09 | 11-6 | 228-20.7 | 15-38 | .395 | 4-13 | .308 | 10-11 | .909 | 10-18 | 28-2.5 | 24-0 | 19 | 17 | 2 | 9 | 44-4.0 |
| Career | 11-6 | 228-20.7 | 15-38 | .395 | 4-13 | .308 | 10-11 | .909 | 10-18 | 28-2.5 | 24-0 | 19 | 47 | 2 | 9 | 44-4.0 |

PLAYER PROFILES: DAVID SCHNEIDER

DAMD**SCHNEIDER** IR. - G - 6-3 - 187 - PHOENIX. ARIZ./BROPHY PREP



SINGLE-GAME HIGHS

31 vs. Navy (11/22/08)

31 vs. Navy (11/22/08)

9 vs. Navy (11/22/08)

9 vs. Navy (11/22/08)

23 at Liberty (11/29/08)

23 vs. Navy (11/22/08)

23 at Liberty (11/29/08) 23 vs. Navy (11/22/08)

7 at Liberty (11/29/08)

7 vs. Navy (11/22/08)

7 at Liberty (11/29/08)

7 vs. Navy (11/22/08)

23 at Liberty (11/29/08)

23 at Liberty (11/29/08)

8 vs. Radford (11/25/08)

10 at Old Dominion (1/5/08)

Season 8, three times, most recently + 1 1 - 4

POINTS

Career

Season

Season

Career

Season

Career

Season

Career

Season

FREE THROWS

FREE THROW ATTEMPTS

Career

Season

Career

FIELD GOALS

FIELD GOAL ATTEMPTS

3-POINT FIELD GOALS

3-POINT FIELD GOAL ATTEMPTS

NOTES

Ranks in the top 12 in the CAA at 13.8 points per game ... Leads the CAA in free throw percentage, while ranking third in 3-pointers made per game ... Ranks 24th nationally in free throw percentage and 81st in 3-pointers made per game (as of Feb. 1) ... Led W&M in scoring on eight occasions ... Moved into fourth on the W&M career 3-pointers made list against Hofstra ... Recorded his first career double-double with 15 points and 11 rebounds against George Mason ... Knocked down five 3-pointers on four occasions this year, including the most recent contest against ODU ... Earned Liberty Thanksgiving Classic All-Tournament team honors, averaging 22.5 points per game at the event, while connecting on 12 3-pointers over the two games ... Set a W&M record with 23 3-pointers attempted against Liberty and knocked down a career-high tying seven ... Tied a career-high with seven assists vs. Liberty ... Required stitches on two cuts and lost a tooth, diving out of bounds at the end of the first half to save the ball for W&M vs. Liberty, but returned to score a game-high 23 points, including the game-tying 3-pointer with 22.4 seconds remaining in regulation ... Hit on a career-best 8-of-8 from the free throw line against Radford ... Registered a season-high four steals against the Highlanders ... Erupted for a career-best 31 points on 7-of-15 from 3-point range to go along with four assists compared to zero turnovers in 48 minutes against Navy ... His 15 3-pointers attempted were a Kaplan Arena record ... Fouled out of his first career game at Ohio and had a team-best three steals ... Currently has the second-best assists-to-turnover ratio in W&M history at 1.91 (245/128) and the fourth-most minutes per game (32.7) in W&M history ... Ranks fourth in W&M history in career 3-pointers made (157) and career 3-pointers attempted (491) ... Ranks third in career 3-pointers made per game (1.99) ... Holds the ninth-best career assist per game total (3.10) and is 15th in total career assists with 245 ... Holds the ninth-best steals per game mark (1.38) and the 15th highest steals total (109) in school history ... Ranks sixth in W&M career free throw percentage (.808) ... Named CAA Men's Basketball Scholar Athlete of the Year as a sophomore in 2008 and garnered CAA All-Academic First-Team honors and CAA All-Championship accolades as well.

| | | | | | | | | | | | | | | | | | - | at Hofstra (1/21/09) | |
|-----|-------------------------|-----|------|------|-------------------|------|------|-------|-----|-----|--------|---|----|---|---|-----|----------|--------------------------------|--|
| | | | | | | | | | | | | | | | | | Career | 12 at Old Dominion (1/5/08) | |
| _ | _ | | | | NEIDER'S 2 | | | | | | | | | _ | - | | | ``` | |
| | te Opp | Min | FG-A | Pct | 3FG-A | Pct | FT-A | Pct | O-D | Tot | PF | A | то | в | S | Pts | REBOUNDS | | |
| | 114 at Penn State | 31 | 3-12 | .250 | 2-10 | .200 | 1-2 | .500 | 0-0 | 0 | 2 | 1 | 1 | 0 | 0 | 9 | | | |
| | I16 at Ohio | 18 | 1-4 | .250 | 1-2 | .500 | 2-2 | 1.000 | 1-1 | 2 | 5 | 0 | 2 | 0 | 3 | 5 | | 11 vs. George Mason (1/14/09) | |
| | 119 Norfolk State | 34 | 5-12 | .417 | 3-7 | .429 | 7-8 | .875 | 0-1 | 1 | 4 | 6 | 3 | 1 | 2 | 20 | Career | 11 vs. George Mason (1/14/09) | |
| | I22 Navy | 48 | 9-23 | .391 | 7-15 | .467 | 6-6 | 1.000 | 0-3 | 3 | 4 | 4 | 0 | 0 | 3 | 31 | | | |
| | I25 Radford | 38 | 3-12 | .250 | 2-8 | .250 | 8-8 | 1.000 | 0-0 | 0 | 0 | 6 | 0 | 0 | 4 | 16 | Assists | | |
| | 128 vs. S. Carolina St. | 35 | 6-11 | .545 | 5-8 | .625 | 5-7 | .714 | 0-5 | 5 | 3 | 4 | 1 | 0 | 1 | 22 | Season | 7 at Liberty (11/29/08) | |
| | I29 at Liberty | 45 | 7-23 | .304 | 7-23 | .304 | 2-2 | 1.000 | 1-4 | 5 | 4 | 7 | 1 | 0 | 0 | 23 | Career | 7, four times, most recently | |
| | 02 at Loyola (Chicago) | | 0-7 | .000 | 0-6 | .000 | 2-2 | 1.000 | 0-0 | 0 | 4 | 2 | 3 | 0 | 1 | 2 | Ourcer | at Liberty (11/29/08) | |
| | 06 VCU | 34 | 4-14 | .286 | 2-8 | .250 | 0-0 | .000 | 2-2 | 4 | 0 | 4 | 2 | 0 | 0 | 10 | | at Liberty (11/29/00) | |
| | 020 Haverford | 29 | 4-11 | .364 | 3-9 | .333 | 0-0 | .000 | 0-4 | 4 | 0 | 5 | 1 | 0 | 2 | 11 | | | |
| | 031 Harvard | 39 | 6-13 | .462 | 2-5 | .400 | 2-2 | 1.000 | 1-4 | 5 | 2 | 3 | 1 | 0 | 0 | 16 | STEALS | | |
| • J | | 29 | 1-8 | .125 | 0-3 | .000 | 0-0 | .000 | 1-1 | 2 | 2 2 | 2 | 2 | 0 | 2 | 2 | Season | 4 vs. Mason (1/14/09) | |
| • J | | 32 | 5-11 | .455 | 5-9 | .556 | 2-3 | .667 | 0-3 | 3 | | 0 | 2 | 0 | 0 | 17 | | 4 vs. Radford (11/25/08) | |
| • J | | 29 | 5-10 | .500 | 2-4 | .500 | 5-5 | 1.000 | 0-4 | 4 | 3 | 0 | 1 | 0 | 0 | 17 | Career | 6 vs. Drexel (2/20/08) | |
| | 10 James Madison | 35 | 3-16 | .188 | 1-12 | .083 | 4-5 | .800 | 2-1 | 3 | 3 | 2 | 0 | 1 | 2 | 11 | | | |
| | 14 George Mason | 34 | 6-15 | .400 | 1-9 | .111 | 2-2 | 1.000 | 3-8 | 11 | 4 | 2 | 2 | 0 | 4 | 15 | BLOCKED | Sucto | |
| | 17 at Delaware | 34 | 3-14 | .214 | 0-7 | .000 | 0-0 | .000 | 0-4 | 4 | 4 | 1 | 2 | 0 | 1 | 6 | | | |
| J2 | | 28 | 4-11 | .364 | 4-8 | .500 | 6-8 | .750 | 0-2 | 2 | 5 | 0 | 0 | 0 | 2 | 18 | Season | 1 vs. JMU (1/10/09) | |
| • J | | 38 | 7-14 | .500 | 3-5 | .600 | 0-0 | .000 | 1-1 | 2 | 2 | 2 | 0 | 0 | 1 | 17 | | 1 vs. Norfolk State (11/19/08) | |
| J2 | | | | | | | DNP | | | | | | | | | | Career | 1, three times, most recently | |
| • J | | 26 | 3-12 | .250 | 1-8 | .125 | 1-1 | 1.000 | 0-2 | 2 | 4 | 1 | 0 | 0 | 1 | 8 | | vs. JMU (1/10/09) | |
| F4 | | | | | | | | | | | | | | | | | | · · · · · · | |
| F7 | at VCU | | | | | | | | | | | | | | | | MINUTES | | |
| F1 | | | | | | | | | | | | | | | | | Season | 48 vs. Navy (11/22/08) | |
| F1 | | | | | | | | | | | | | | | | | | | |
| F1 | | | | | | | | | | | | | | | | | Career | 48 vs. Navy (11/22/08) | |
| F2 | | ers | | | | | | | | | | | | | | | | | |
| F2 | | | | | | | | | | | | | | | | | | | |
| F2 | 8 Drexel | | | | | | | | | | | | | | | | | | |

SCHNEIDER'S CAREER STATISTICS

Career

| 0011112 | | DI LI CD DI C D I | | · | | | | | | | | | | | | |
|---------|-------|-------------------|---------|------|---------|------|---------|-------|--------|---------|-------|-----|-----|-----|-----|----------|
| Season | G-GS | Min-Avg | FG-A | Pct | 3FG-A | Pct | FT-A | Pct | OR-DR | Reb-Avg | PF-FO | Α | то | Blk | St | Pts-Avg |
| 2006-07 | 26-24 | 786-30.2 | 60-186 | .323 | 42-141 | .298 | 49-73 | .671 | 22-69 | 91-3.5 | 64-0 | 69 | 48 | 0 | 24 | 211-8.1 |
| 2007-08 | 33-32 | 1140-34.5 | 95-280 | .339 | 64-184 | .348 | 106-124 | .855 | 37-111 | 148-4.5 | 77-0 | 124 | 56 | 1 | 56 | 360-10.9 |
| 2008-09 | 20-19 | 662-33.1 | 85-253 | .336 | 51-164 | .311 | 55-63 | .873 | 12-50 | 62-3.1 | 57-2 | 52 | 24 | 2 | 29 | 276-13.8 |
| Career | 79-75 | 2583-32.7 | 240-719 | .334 | 157-491 | .320 | 210-260 | .808. | 71-230 | 301-3.8 | 197-2 | 245 | 128 | 3 | 109 | 847-10.7 |
| | | | | | | | | | | | | | | | | |

SCHNEIDER'S CAA STATISTICS Pct Season G-GS Min-Avg FG-A 3FG-A Pct FT-A Pct OR-DR Reb-Avg PF-FO A 2006-07 17-15 521-30.6 41-126 .325 27-96 .281 30-45 .667 17-46 63-3.7 41-0 42 2007-08 18-18 627-34.8 51-143 357 30-94 319 57-68 838 18-63 81-4.5 42-0 60 2008-09 309-30.9 41-125 10-9 .328 19-73 260 20-24 .833 9-28 37-3.7 29-1 14 45-42 1467-32.6 133-394 .338 76-263 .289 107-137 .781 44-137 181-4.0 112-1 114

'08-09 TRIBE BASKETBALL

13

59

1

Pts-Avg

139-8.2

189-10 5

121-12.1

449-10.0

то Blk St

27 0 12

26 0 34

11

62



| SINGLE-GAME HIGHS | |
|--|--|
| POINTS Season 14 vs. Radford (11/25/08) Career 16 vs. Montreat (12/22/07) | |
| FIELD GOALSSeason5 vs. Harvard (12/31/08)Career7 vs. Montreat (12/22/07) | |
| FIELD GOAL ATTEMPTS Season 7 vs. Harvard (12/31/08) 7 at Penn State (11/14/08) Career 11 vs. Montreat (12/22/07) 11 at Wagner (11/20/07) | |
| 3-POINT FIELD GOALS Season 2, three times, most recently at Liberty (11/29/08) Career 2, five times, most recently at Liberty (11/29/08) | |
| 3-POINT FIELD GOAL ATTEMPTS Season 6 at Penn State (11/14/08) Career 6 at Penn State (11/14/08) | |
| FREE THROWSSeason8 vs. Radford (11/25/08)Career8 vs. Radford (11/25/08) | |
| FREE THROW ATTEMPTSSeason9 vs. Radford (11/25/08)Career9 vs. Radford (11/25/08) | |
| REBOUNDS Season 8 vs. Georgia State(1/31/09) Career 9 at Hampton (12/29/07) 9 vs. Houston Baptist (11/25/07) | |
| Assists Season 6 vs. Norfolk State (11/19/08) Career 6 vs. Norfolk State (11/19/08) | |
| STEALS Season 1, five times, most recently at Hofstra (1/21/09) | |
| Career 2 vs. VMI (12/20/07) | |
| BLOCKED SHOTS Season 2 at Ohio (11/16/08) Career 2, five times, most recently at Ohio (11/16/08) | |

CHRISDARNELL Sr. - F - 6-9 - 230 - Stafford, VA./North Stafford



NOTES

Started 12 of his 18 games played this season ... Pulled down eight rebounds off the bench against Georgia State ... Returned to the Tribe lineup after missing games against Old Dominion, UNCW and James Madison due to injury ... Finished with 10 points and six rebounds off the bench at Delaware ... Led the Tribe in rebounding in three straight games against Radford, South Carolina State and Liberty with seven rebounds in each contest ... Has pulled down five or more rebounds in 10 games this season ... Was 5-of-7 from the floor, including a pair of dunks in finishing with 11 points and seven rebounds against Harvard ... Turned in a nice all-around game with eight points and five rebounds against VCU ... Knocked down two 3-pointers for the second time in three games against Liberty and finished with eight points and four assists before fouling out ... Turned in his best game of the season in the win over Radford, finishing with 14 points and a game-high seven rebounds ... Was 2-of-3 from 3-point range, tying a career-best for treys made in a game, while establishing career marks connecting on 8-of-9 from the charity stripe Totaled five rebounds and knocked down his first two free throws of the season against Navy ... Led W&M in assists (6) and rebounds (6) in the season-opening win over Norfolk State ... His assist total was a career-high compared to just two turnovers ... Equaled his career high with two 3-point field goals against Penn State ... Finished with three assists and a steal against the Nittany Lions as well ... Finished with four points, all in the second half, at Ohio ... Tied a career-high with two blocked shots vs. the Bobcats ... Had an impressive follow-up dunk over a pair of Ohio defenders off a missed jumper in the second half.

| 9 vs. Radford (11/25/08) | | | | | | | | | | | | | | | | | _ |
|---------------------------|---|----------|------------|--------------|------------|--------------|------------|--------------|------------|------------------|--------|--------|--------|--------|--------|--------|---|
| 9 vs. Radford (11/25/08) | | | | DAI | RNELL'S 20 | 08-09 G | AMF-RV-0 | GAME STA | τιςτις | | | | | | | | |
| | Date Opp | Min | FG-A | Pct | 3FG-A | Pct | FT-A | Pct | O-D | Tot | PF | Α | то | в | s | Pts | |
| | N14 at Penn State | 29 | 2-7 | .222 | 2-6 | .333 | 0-0 | .000 | 1-1 | 2 | 3 | 3 | 1 | 0 | 1 | 6 | |
| . Georgia State(1/31/09) | N16 at Ohio | 20 | 2-3 | .667 | 0-1 | .000 | 0-0 | .000 | 2-1 | 3 | 0 | 0 | 4 | 2 | 0 | 4 | |
| 9 at Hampton (12/29/07) | N19 Norfolk State | 31 | 1-3 | .333 | 0-2 | .000 | 0-0 | .000 | 1-5 | 6 | 3 | 6 | 2 3 | 0 | 0 | 2 | |
| buston Baptist (11/25/07) | N22 Navy | 39 | 1-3 | .333 | 0-1 | .000 | 2-2 | 1.000 | 2-3 | 6 5 7 | 3 | 1 | 3 | 0 | 0 | 4 | |
| | N25 Radford | 31 | 2-5 | .400 | 2-3 | .667 | 8-9 | .889 | 3-4 | | 3 | 3 | 1 | 0 | 1 | 14 | |
| | N28 vs. S. Carolina St. | 24 | 1-4 | .250 | 1-4 | .250 | 0-0 | .000 | 3-4 | 7 | 1 | 2 | 1 | 0 | 0 | 3 | |
| | N29 at Liberty | 37 | 2-4 | .500 | 2-4 | .500 | 2-2 | 1.000 | 3-4 | 7 | 5 | 4 | 0 | 1 | 1 | 8 | |
| Norfolk State (11/19/08) | D2 at Loyola (Chicago) | | 0-2 | .000 | 0-2 | .000 | 0-0 | .000 | 1-1 | 2 | 1 | 0 | 0 | 0 | 0 | 0 | |
| Norfolk State (11/19/08) | D6 VCU | 24 | 3-4 | .750 | 0-1 | .000 | 2-2 | 1.000 | 1-4 | 2 5 5 7 | 1 | 2 4 | 0 | 0 | 0 | 8 | |
| · · · | D20 Haverford | 21 | 2-5 | .400 | 0-2 | .000 | 0-0 | .000 | 1-4 | 5 | 3 | 4 | 3 3 | 1 | 1 | 4 | |
| | D31 Harvard | 24 | 5-7 | .714 | 0-0 | .000 | 1-1 | 1.000 | 2-5 | | 2 | 2 | 3 | 0 | 0 | 11 | |
| five times, most recently | J3 at Northeastern | 23 | 0-3 | .000 | 0-1 | .000 | 0-0 | .000 | 1-2 | 3 | 3 | 0 | 1 | 0 | 0 | 0 | |
| | J5 Old Dominion | | | | | | DNP | | | | | | | | | | |
| at Hofstra (1/21/09) | J7 at UNCW | | | | | | DNP | | | | | | | | | | |
| 2 vs. VMI (12/20/07) | J10 James Madison | 10 | 0.0 | 000 | 0.4 | 000 | DNP | 1 000 | 4.4 | 2 | 0 | 0 | ~ | 0 | 0 | 4 | |
| | J14 George Mason | 13 | 0-2 3-7 | .000 .429 | 0-1 0-2 | .000 .000 | 4-4 | 1.000 | 1-1 4-2 | 2 6 2 3 | 0 | 0 0 | 2 3 | 0 | 0 | 4 | |
| 3 | J17 at Delaware • J21 at Hofstra | 19 | 3-7 1-4 | .429 | 0-2 | .000 | 4-4 0-0 | 1.000 | 4-2 0-2 | 0 | 4 | 0 | 3 1 | 0 1 | 0 1 | 10 | |
| 2 at Ohio (11/16/08) | J21 at Hofstra J24 at Drexel | 22 10 | 0-3 | .250 | 0-2 | .000 | 0-0 | .000 .000 | 0-2 1-2 | 2 | 2 0 | 0 0 | 0 | 0 | 0 | 2 0 | |
| five times, most recently | J24 Towson | 8 | 0-3 | .000 | 0-0 | .000 | 0-0 | .000 | 0-1 | 1 | 1 | 1 | 1 | 0 | 0 | 0 | |
| at Ohio (11/16/08) | J31 Georgia State | 20 | 2-4 | .500 | 0-0 | .000 | 1-2 | .500 | 4-4 | 8 | 4 | 0 | 2 | 0 | 1 | 5 | |
| at Onio (11/10/00) | F4 Northeastern | 20 | 2-4 | .500 | 0-0 | .000 | 1-2 | .500 | 4-4 | 0 | 4 | 0 | 2 | 0 | | 5 | |
| | F7 at VCU | | | | | | | | | | | | | | | | |
| | F11 UNCW | | | | | | | | | | | | | | | | |
| 39 vs. Navy (11/22/08) | F14 at James Madison | | | | | | | | | | | | | | | | |
| 39 vs. Navy (11/22/08) | F18 at Towson | | | | | | | | | | | | | | | | |
| | F21 ESPN BracketBuste | ers | | | | | | | | | | | | | | | |
| | F25 at Old Dominion | 5.0 | | | | | | | | | | | | | | | |
| | F28 Drexel | | | | | | | | | | | | | | | | |
| | · · · · | | | | | | | | | | | | | | | | - |
| | | | | | | | | | | | | | | | | | |

DARNELL'S CAREER STATISTICS

MINUTES Season

Career

| Season | G-GS | Min-Avg | FG-A | Pct | 3FG-A | Pct | FT-A | Pct | OR-DR | Reb-Avg | PF-FO | Α | то | Blk | St | Pts-Avg |
|---------|--------|-----------|---------|------|--------|------|-------|------|--------|---------|-------|-----|-----|-----|----|---------|
| 2005-06 | 21-1 | 237-11.3 | 23-60 | .383 | 4-18 | .222 | 5-8 | .625 | 14-32 | 46-2.2 | 5-0 | 13 | 13 | 3 | 3 | 55-2.6 |
| 2006-07 | 28-2 | 292-10.4 | 20-52 | .385 | 4-14 | .286 | 8-18 | .444 | 12-37 | 49-1.8 | 31-0 | 18 | 20 | 5 | 4 | 52-1.9 |
| 2007-08 | 33-13 | 742-22.5 | 55-138 | .399 | 10-45 | .222 | 25-34 | .735 | 36-86 | 122-3.7 | 55-1 | 45 | 50 | 12 | 9 | 145-4.4 |
| 2008-09 | 18-12 | 408-22.7 | 27-71 | .380 | 7-33 | .212 | 24-27 | .889 | 31-51 | 81-4.5 | 39-1 | 28 | 28 | 5 | 6 | 85-4.7 |
| Career | 100-28 | 1679-16.8 | 125-321 | .389 | 25-110 | .227 | 61-87 | .701 | 93-205 | 298-3.0 | 130-2 | 104 | 112 | 25 | 21 | 337-3.4 |

DARNELL'S CAA STATISTICS

| Season | G-GS | Min-Avg | FG-A | Pct | 3FG-A | Pct | FT-A | Pct | OR-DR | Reb-Avg | PF-FO | Α | то | Blk | St | Pts-Avg |
|---------|------|----------|--------|------|-------|------|-------|------|--------|---------|-------|----|----|-----|----|---------|
| 2005-06 | 15-1 | 174-11.6 | 16-47 | .340 | 2-13 | .154 | 5-8 | .625 | 12-23 | 35-2.3 | 3-0 | 9 | 10 | 3 | 3 | 39-2.6 |
| 2006-07 | 16-0 | 167-10.4 | 11-30 | .367 | 2-10 | .200 | 7-13 | .538 | 7-21 | 28-1.8 | 19-0 | 8 | 6 | 2 | 2 | 31-1.9 |
| 2007-08 | 18-4 | 396-22.0 | 18-63 | .286 | 4-24 | .167 | 15-22 | .682 | 13-46 | 59-3.3 | 32-0 | 24 | 30 | 5 | 6 | 55-3.1 |
| 2008-09 | 8-2 | 139-17.4 | 9-28 | .321 | 0-8 | .000 | 11-13 | .846 | 12-18 | 30-3.8 | 15-0 | 3 | 10 | 1 | 2 | 29-3.6 |
| Career | 57-7 | 876-15.4 | 54-168 | .321 | 8-55 | .145 | 38-56 | .679 | 44-108 | 152-2.7 | 69-0 | 44 | 56 | 11 | 13 | 154-2.7 |

vs. Northeastern, 2/4/09

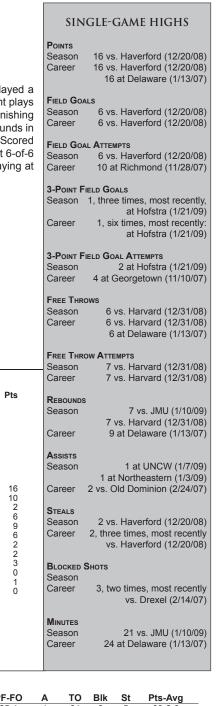
20



JR. - F - 6-5 - 250 - GREENVILLE, S.C./OAK HILL (VA.)

NOTES

After missing the first nine games of the season, has made a significant impact on the Tribe rotation ... Played a season-high 21 minutes against James Madison and finished with six points on a pair of conventional 3-point plays and seven rebounds ... Was a perfect 4-of-4 from the floor, including a 3-pointer in the win over UNCW, finishing with nine points in 13 minutes of action ... In just 12 minutes of action finished with 10 points and seven rebounds in the win over Harvard ... Connected on a career-best 6-of-7 from the free throw line against the Crimson ... Scored a game-high and career-high tying 16 points in just 16 minutes of action against the Fords ... Shot a perfect 6-of-6 from the field, including a 3-pointer ... Spent the Summer of 2007 with the Panamanian National Team, playing at the Pan American Games as well as the FIBA Americas Championship.



| | | | | | | | | | | | | | | | | | Ca | areer | 7 | vs. Ha | rvard (12/31/08) |
|---|--|--------------------------------|--|---|--|---|---|--|---------------------------------|------------------|-----------------------|-----------------------|----------------------------|-----------------------|-----------------------|----------------------------|----------------|---|-----------|-----------------|---|
| Date N14 N16 N19 N22 N25 N28 N29 D2 | Opp at Penn State at Ohio Norfolk State Navy Radford vs. S. Carolina St. at Liberty at Loyola (Chicago | Min | FG-A | SM Pct | IITH'S 200 3FG-A | 18-09 GA Pct | ME-BY-G FT-A DNP DNP DNP DNP DNP DNP DNP DNP | AME STA Pct | O-D | Tot | PF | Α | то | В | S | Pts | Se Ca As | BOUNDS Cason Areer SSISTS Cason | | vs. Ha at De | rs. JMU (1/10/09) rvard (12/31/08) laware (1/13/07) |
| D6 D20 D31 | VCU Haverford Harvard | 16 12 | 6-6 2-5 | 1.000 | 0-0 | 1.000 | DNP 3-5 6-7 | .600 .857 | 1-3 5-2 | 4 | 1 2 | 0 | 0 1 | 0 | 2 | 16 10 | Ca | areer | | North | eastern (1/3/09) minion (2/24/07) |
| | at Northeastern Old Dominion at UNCW James Madison George Mason at Delaware | 11 16 13 21 7 7 | 1-2 1-4 4-4 2-3 1-2 0-3 | .500 .250 1.000 .667 .500 .000 | 0-0 0-1 1-1 0-0 0-0 0-0 | .000 .000 1.000 .000 .000 .000 | 0-2 4-6 0-0 2-2 0-1 2-2 | .000 .667 .000 1.000 .000 1.000 | 1-1 1-1 4-3 1-0 0-1 | 2 2 7 1 | 1 1 2 0 0 | 1 0 1 0 0 | 1 0 1 1 0 1 | 0 0 0 0 0 | 0 0 1 0 0 | 2 6 9 6 2 2 | Se | EALS eason areer | 2, thre | e time | erford (12/20/08) es, most recently erford (12/20/08) |
| J21 J24 J28 J31 F4 F7 | at Hofstra at Drexel Towson Georgia State Northeastern at VCU | 16 2 8 5 | 1-4 0-0 0-4 0-2 | .250 .000 .000 .000 | 1-2 0-0 0-0 0-1 | .500 .000 .000 .000 | 0-0 0-0 1-2 0-0 | .000 .000 .500 .000 | 0-3 0-0 2-0 1-0 | 3 0 2 1 | 2 0 1 | 0 0 1 | 1 0 0 | 0 0 0 | 0 0 0 0 | 3 0 1 0 | Se | OCKED Season areer | | | es, most recently Drexel (2/14/07) |
| F11 F14 F18 F21 F25 F28 | UNCW at James Madison at Towson ESPN BracketBusi at Old Dominion Drexel | ters | | | | | | | | | | | | | | | Se | NUTES eason areer | 24 | | rs. JMU (1/10/09) laware (1/13/07) |
| SA | AITH'S CAREI | R ST | ATIST | ICS | | | | | | | | | | | | | | | | | |
| | ason G-GS | | -Avg | FG-A | A Po | t 3 | FG-A | Pct | FT-A | Pct | 0 | R-DR | Reb | o-Avg | I | PF-FO | Α | то | Blk | St | Pts-Avg |
| | 05-06 27-3 | | 2-9.3 | 23-51 | | | 0-1 | .000 | 23-35 | .657 | | 6-40 | | -2.1 | | 25-1 | 4 | 21 | 6 | 5 | 69-2.6 |
| | 06-07 30-4 | | -14.7 | 61-11 | | | 2-9 | .222 | 41-59 | .695 | | 8-59 | | 7-3.6 | | 65-1 | 12 | 36 | 8 | 7 | 165-5.5 |
| | 07-08 4-1 | | 12.0 | 7-22 | | | 1-4 | .250 | 3-7 | .429 | | 7-4 | | -2.8 | | 5-0 | 1 | 1 | 2 | 1 | 18-4.5 |
| | 08-09 12-4 reer 73-12 | | -11.2 - 12.0 | 18-39 109-22 | | | 3-6 6-20 | .500 | 18-27 85-128 | .667 .641 | | 7-15 3-118 | - | -2.7 6-2.8 | | 11-0 106-2 | 3 20 | 6 64 | 0 16 | 3 15 | 57-4.8 309-4.2 |
| SN | reer 73-12 AITH'S CAA S | | | T09-22 | - | - | 5-20 | | 53-120 | .041 | | <u></u> | | <u>0-2.0</u> | | <u>100-2</u> | 20 | <u> </u> | IU DIL | 15 | Dto Ave |

| 01.11.11.1 | | | | | | | | | | | | | | | | |
|------------|------|----------|--------|------|-------|------|-------|------|-------|---------|-------|----|----|-----|----|---------|
| Season | G-GS | Min-Avg | FG-A | Pct | 3FG-A | Pct | FT-A | Pct | OR-DR | Reb-Avg | PF-FO | Α | то | Blk | St | Pts-Avg |
| 2005-06 | 17-1 | 160-9.4 | 14-29 | .483 | 0-1 | .000 | 13-20 | .650 | 10-27 | 37-2.2 | 17-1 | 2 | 11 | 2 | 3 | 41-2.4 |
| 2006-07 | 18-2 | 260-14.4 | 33-63 | .524 | 2-7 | .286 | 29-37 | .784 | 35-34 | 69-3.8 | 35-0 | 9 | 22 | 3 | 3 | 97-5.4 |
| 2007-08 | 1-1 | 10-10.0 | 0-3 | .000 | 0-0 | .000 | 1-2 | .500 | 1-1 | 2-2.0 | 0-0 | 1 | 0 | 0 | 0 | 1-1.0 |
| 2008-09 | 10-4 | 106-10.6 | 10-28 | .357 | 2-5 | .400 | 9-15 | .600 | 11-10 | 21-2.1 | 8-0 | 3 | 5 | 0 | 1 | 31-3.1 |
| Career | 46-8 | 537-11.7 | 57-123 | .463 | 4-13 | .308 | 52-74 | .703 | 57-72 | 129-2.8 | 60-1 | 15 | 38 | 5 | 6 | 170-3.7 |

'08-09 TRIBE BASKETBALL

vs. Northeastern, 2/4/09

21



SINGLE-GAME HIGHS

8 vs. Georgia State(1/31/09) 8 vs. Norfolk State (11/19/08)

3, five times, most recently

vs. Georgia State(1/31/09)

3, five times, most recently

vs. Georgia State(1/31/09)

7 at Delaware (1/17/09) 7 vs. Navy (11/22/08) 7 at Delaware (1/17/09)

2 vs. Georgia State(1/31/09) 2 vs. Norfolk State (11/19/08)

2 vs. Georgia State (1/31/09)

4, four times, most recently at Drexel (1/24/09)

4, four times, most recently at Drexel (1/24/09)

1 vs. Towson (1/28/09) 1 vs. Radford (11/25/08)

1 vs. Towson (1/28/09) 1 vs. Radford (11/25/08)

2 vs. Norfolk State (11/19/08)

7 vs. Navy (11/22/08)

POINTS

Season

Career

Season

Career

Season

Career

Season

Career

Season

Career

Season Career

Career

REBOUNDS

Season

Career Assists Season Career

STEALS Season Career

Season

Career

MINUTES Season Career

BLOCKED SHOTS

FREE THROWS

FREE THROW ATTE Season

3 vs

3 vs

FIELD GOALS

FIELD GOAL ATTEMPTS

3-POINT FIELD GOALS

3-POINT FIELD GOAL ATTEMPTS

SO. - G - 6-2 - 185 - MEDFORD, N.J./SHAWNEE



8 vs. Georgia State(1/31/09) NOTES 8 vs. Norfolk State (11/19/08)

Returned to the Tribe after sitting out the last two seasons ... A key reserve for the College at the guard position ... Scored six or more points off the bench in seven games this season, including each of the last two contests ... Equalled his career high with eight points on 3-of-5 from the floor and 2-of-3 from 3-point range against Georgia State ... Tallied six points on 2-of-3 from the floor and 1-of-2 from 3-point range in 22 minutes against Towson ... Scored seven points off the bench at Delaware ... Led the Tribe in assists for the third time this season with three at UNCW ... Connected on 3-of-4 from the field, including a 3-pointer in wins over Harvard and Haverford ... Dished out a team-best four assists compared to one turnover in 21 minutes off the bench against South Carolina State Topped the Tribe with five assists against Navy ... Had an assist-to-turnover ratio of 5-to-1 in 33 minutes against the Midshipmen to go along with a steal and a blocked shot ... Two of his assists against the Midshipmen came on each of the College's last second game-tying 3-pointers at the end of regulation and in the second OT period ... One of three Tribe players with eight points against Norfolk State ... Drilled a pair of 3-pointers against the Spartans and added three rebounds and his first career blocked shot ... Was the first player off the W&M bench at Penn State and has averaged 13.5 minutes per game off the bench ... Scored six first-half points, including W&M's first four of the game to get the Green and Gold started against Ohio ... Tallied his first collegiate steals in W&M's game at Penn State.

| ATTEMPTS | | | | | McF | ADDEN'S 2 | 008-09 G | AME-BY- | GAME ST/ | ATISTICS | | | | | | | |
|---|-------|---------------------|-----|------|-------|-----------|----------|---------|----------|----------|-----|----|--------|----|---|---|-------------|
| 2, four times, most recently | Date | Орр | Min | FG-A | Pct | 3FG-A | Pct | FT-A | Pct | O-D | Tot | PF | Α | то | в | S | Pts |
| vs. Georgia State(1/31/09) | N14 | at Penn State | 10 | 0-0 | .000 | 0-0 | .000 | 0-0 | .000 | 0-0 | 0 | 1 | 0 | 1 | 0 | 1 | 0 |
| 2, four times, most recently vs. Georgia State(1/31/09) | N16 | at Ohio | 17 | 3-6 | .500 | 0-1 | .000 | 0-1 | .000 | 0-0 | 0 | 0 | 0 | 1 | 0 | 0 | 6 |
| vs. Georgia State(1/31/09) | N19 | Norfolk State | 16 | 3-5 | .600 | 2-4 | .500 | 0-0 | .000 | 0-3 | 3 | 1 | 0 | 4 | 1 | 0 | 8 |
| | N22 | Navy | 33 | 2-7 | .286 | 1-4 | .250 | 0-0 | .000 | 0-2 | 2 | 1 | 5 | 1 | 1 | 1 | 5 |
| 3 vs. Norfolk State (11/19/08) | N25 | Radford | 18 | 0-3 | .000 | 0-1 | .000 | 1-2 | .500 | 0-2 | 2 | 0 | 0 | 1 | 0 | 0 | 1 |
| 3 vs. Norfolk State (11/19/08) | N28 | vs. S. Carolina St. | 21 | 1-6 | .167 | 0-3 | .000 | 0-0 | .000 | 1-1 | 2 | 1 | 4 | 1 | 0 | 1 | 2 |
| 5 VS. NOTOK State (11/19/00) | N29 | at Liberty | 16 | 0-2 | .000 | 0-2 | .000 | 0-0 | .000 | 1-1 | 2 | 2 | 2 2 | 4 | 0 | 0 | 0 |
| | D2 | at Loyola (Chicago) | 12 | 1-3 | .333 | 0-1 | .000 | 0-0 | .000 | 0-1 | 1 | 0 | 2 | 1 | 0 | 1 | 2 0 |
| 5 vs. Navy (11/22/08) | D6 | VCU | 5 | 0-1 | .000 | 0-0 | .000 | 0-0 | .000 | 0-0 | 0 | 0 | 0 | 2 | 0 | 0 | 0 |
| 5 vs. Navy (11/22/08) | D20 | Haverford | 17 | 3-4 | .750 | 1-2 | .500 | 0-0 | .000 | 1-1 | 2 | 1 | 1 | 2 | 0 | 1 | 7 |
| 5 VS. Navy (11/22/00) | D31 | Harvard | 19 | 3-4 | .750 | 1-1 | 1.000 | 0-0 | .000 | 0-1 | 1 | 1 | 0 | 3 | 0 | 0 | 7 |
| | J3 | at Northeastern | 5 | 0-0 | .000 | 0-0 | .000 | 0-0 | .000 | 0-0 | 0 | 0 | 0 | 0 | 0 | 0 | 0 |
| 1, 8 times, most recently | J5 | Old Dominion | 12 | 1-3 | .333 | 0-1 | .000 | 0-0 | .000 | 1-0 | 1 | 0 | 1 | 0 | 0 | 1 | 2 2 0 |
| at Delaware (1/17/09) | J7 | at UNCW | 11 | 1-1 | 1.000 | 0-0 | .000 | 0-0 | .000 | 0-2 | 2 | 0 | 3 | 1 | 0 | 1 | 2 |
| 1, 8 times, most recently | J10 | James Madison | 4 | 0-1 | .000 | 0-0 | .000 | 0-0 | .000 | 0-0 | 0 | 0 | 0 | 0 | 0 | 0 | 0 |
| at Delaware (1/17/09) | J14 | George Mason | 9 | 0-2 | .000 | 0-1 | .000 | 0-0 | .000 | 0-1 | 1 | 1 | 0 | 0 | 0 | 0 | 0 |
| at Delaware (1/17/03) | J17 | at Delaware | 13 | 3-7 | .429 | 1-4 | .250 | 0-2 | .000 | 0-1 | 1 | 1 | 0 | 0 | 0 | 1 | 7 |
| ots | J21 | at Hofstra | | | | | | DNP | | | | | | | | | |
| 1 vs. Navy (11/22/08) | J24 | at Drexel | 15 | 1-5 | .200 | 1-4 | .250 | 0-0 | .000 | 1-1 | 2 | 1 | 1 | 0 | 0 | 0 | 3 |
| 1 vs. Norfolk State (11/19/08) | J28 | Towson | 22 | 2-3 | .667 | 1-2 | .500 | 1-2 | .500 | 0-0 | 0 | 1 | 1 | 2 | 0 | 0 | 6 |
| 1 vs. Navy (11/22/08) | J31 | Georgia State | 19 | 3-5 | .600 | 2-3 | .667 | 0-2 | .000 | 0-2 | 2 | 2 | 1 | 3 | 0 | 0 | 8 |
| 1 vs. Norfolk State (11/19/08) | F4 | Northeastern | | | | | | | | | | | | | | | |
| | F7 | at VCU | | | | | | | | | | | | | | | |
| | F11 | UNCW | | | | | | | | | | | | | | | |
| 33 vs. Navy (11/22/08) | F14 | at James Madison | | | | | | | | | | | | | | | |
| 33 vs. Navy (11/22/08) | F18 | at Towson | | | | | | | | | | | | | | | |
| | F21 | ESPN BracketBuste | ers | | | | | | | | | | | | | | |
| | F25 | at Old Dominion | | | | | | | | | | | | | | | |
| | F28 | Drexel | | | | | | | | | | | | | | | |
| DELLA CAREER CTAT | | 0 | | | | | | | | | | | | | | | |
| DDEN'S CAREER STAT | ISTIC | 5 | | | | | | | | | | | | | | | |

| Season | G-GS | Min-Avg | FG-A | Pct | 3FG-A | Pct | FT-A | Pct | OR-DR | Reb-Avg | PF-FO | Α | то | Blk | St | Pts-Avg |
|-----------------------------------|------------------------|-----------------------|--------------|--------------------|----------------------|-------------|--------------------|--------------------|---------------------|-------------------------|---------------------|---------------|----------------|----------|---------|-------------------|
| 2008-09 | 20-0 | 294-14.7 | 27-67 | .403 | 10-34 | .294 | 2-9 | .222 | 5-19 | 24-1.2 | 14-0 | 21 | 27 | 2 | 8 | 64-3.2 |
| Career | 20-0 | 294-14.7 | 27-67 | .403 | 10-34 | .294 | 2-9 | .222 | 5-19 | 24-1.2 | 14-0 | 21 | 27 | 2 | 8 | 64-3.2 |
| | | | TICS | | | | | | | | | | | | | |
| MCFAD | DEN'S C | CAA STATIS | TICS | | | | | | | | | | | | - | |
| | DEN'S C g-gs | CAA STATIS Min-Avg | TICS FG-A | Pct | 3FG-A | Pct | FT-A | Pct | OR-DR | Reb-Avg | PF-FO | А | то | Blk | St | Pts-Avg |
| MCFAD <u>Season</u> 2008-09 | | | | Pct .407 | 3FG-A 5-15 | Pct .333 | FT-A 1-6 | Pct .167 | OR-DR 2-7 | Reb-Avg 9-0.9 | PF-FO 6-0 | A 7 | TO 8 | Blk 0 | St 3 | Pts-Avg 28-2.8 |

vs. Northeastern, 2/4/09

MAITIMCFADDEN

PLAYER PROFILE: PETER STEIN



16 at Loyola (III.) (12/2/08)

23 vs. Delaware (1/2/08)

6 at Loyola (III.) (12/2/08)

8 vs. Delaware (1/2/08)

10 at Hofstra (1/21/09)

at Hofstra (1/21/09)

at Drexel (1/24/09)

at UNCW (2/13/08)

3 vs. Navy (11/22/08)

5 vs. Hofstra (2/6/08)

6 vs. Radford (11/25/08)

6 at Delaware (1/17/09)

Career 8 vs. James Madison (1/28/06)

10, four times, most recently

1, four times, most recently

2, four times, most recently

SINGLE-GAME HIGHS

POINTS

Season

Career

Season Career

Season

Career

Season

Career

Season Career

Season

Season

FREE THROWS

FREE THROW ATTEMPTS

FIELD GOALS

FIELD GOAL ATTEMPTS

3-POINT FIELD GOALS

3-POINT FIELD GOAL ATTEMPTS

PETERSTEIN

SR. - F - 6-9 - 240 - HOUSTON TEXAS/WESTBURY CHRISTIAN

15

NOTES

Started 20 of 21 games this season ... Leads W&M in charges taken at 20 ... Had an impressive defensive performance at UNCW, finishing with three charges taken and a pair of blocked shots ... Dished out a career-high five assists to go along with eight rebounds, all defensive, against Harvard ... Tallied his third double-digit scoring effort with 10 points on 5-of-7 shooting vs. Haverford ... Pulled down a career-high tying 11 rebounds vs. VCU and narrowly missed a double-double with nine points ... Scored a season-high 16 points on 6-of-8 shooting from the floor to go along with a perfect 4-of-4 effort from the free throw line at Loyola (Chicago) ... Added five rebounds and three assists against the Ramblers ... Battled Radford's large front line and finished with eight points and three assists, while also turning in another solid defensive performance ... Was a career-best 6-of-6 from the free throw line against the Highlanders ... Battled foul trouble against Navy and finished with 11 points and four rebounds ... Played a season-high 32 minutes against Norfolk State ... Turned in a solid all-around game vs. NSU with eight points and six rebounds, while drawing two charges ... Hit his first 3-pointer of the season against the Spartans ... Held returning All-Big Ten player Jamelle Cornley to just 4-of-11 shooting from the floor at Penn State ... Finished with eight points, five rebounds and three assists against the Nittany Lions.

| | | | | | | | | | | | | | | | | Season | o al Delaware (1/1//0 | 9) |
|---|----------|------------|--------------|------------|---------------|------------|---------------|------------|--------|--------|---|--------|--------|---|---------|----------------|------------------------|----------|
| | | | | | | | | | | | | | | | | | 6 vs. Radford (11/25/0 | 8) |
| | | | | | | | | | | | | | | | | Career 11 vs. | James Madison (1/28/0 | 6) |
| | | | | TEIN'S 200 | | | | | | | | | - | ~ | - | | `` | ´ |
| Date Opp | Min | FG-A | Pct | 3FG-A | Pct | FT-A | Pct | O-D | Tot | PF | A | то | B | S | Pts | REBOUNDS | | |
| N14 at Penn State | 31 | 3-9 | .333 | 0-2 | .000 | 2-2 | 1.000 | 1-4 | 5 | 3 | 3 | 4 | 0 | 2 | 8 | Season | 11 vs. VCU (12/6/0 | 2) |
| N16 at Ohio N19 Norfolk State | 17 | 0-3 3-6 | .000 | 0-1 1-1 | .000 1.000 | 2-2 | 1.000 .500 | 0-3 2-4 | 3 6 | 3 2 | 1 | 1 | 1 | 0 | 2 | | | |
| | 32 | 3-0 4-8 | .500 .500 | 1-1 | | 1-2 | .500 | | 6 4 | 2 5 | 1 | 2 | 0 | 1 | 8 11 | Career | 11 vs. VCU (12/6/0 | 1 |
| N22 Navy N25 Dadfard | 28 20 | 4-8 | .500 | 0-1 | .333 | 2-4 6-6 | 1.000 | 0-4 1-1 | | 5 4 | 3 | 3 | 0 0 | 1 | | 11 | at Northeastern (2/9/0 | 8) |
| N25 Radford N28 vs. S. Carolina St. | 20 | 1-3 | .333 | 0-1 | .000 .000 | 0-0 | .000 | 0-3 | 2 3 | 4 | 3 | 2 2 | 0 | 0 | 8 2 | | | |
| N29 at Liberty | 20 | 0-0 | .000 | 0-1 | .000 | 0-0 | .000 | 0-3 3-1 | 3 4 | 4 | 0 | 2 5 | 1 | 0 | 2 | Assists | | |
| • D2 at Loyola (Chicago) | | 6-8 | .000 | 0-0 | .000 | 0-0 4-4 | 1.000 | 3-1 | 4 5 | 2 | 3 | 5 1 | 1 | 0 | 16 | Season | 5 vs. Harvard (12/31/0 | 8) |
| • D6 VCU | 24 | 3-7 | .429 | 0-0 | .000 | 3-8 | .375 | 6-5 | 11 | 2 | 1 | 3 | 0 | 0 | 9 | | 5 vs. Harvard (12/31/0 | |
| D20 Haverford | 20 | 5-7 | .714 | 0-0 | .000 | 0-0 | .000 | 0-2 | 2 | 0 | 2 | 1 | 1 | 3 | 10 | Career | 5 V3. Harvard (12/51/0 | 0) |
| D31 Harvard | 24 | 2-2 | 1.000 | 0-0 | .000 | 0-0 | .000 | 0-2 | 8 | 3 | 5 | 2 | 1 | 0 | 4 | • | | |
| • J3 at Northeastern | 29 | 2-4 | .500 | 0-0 | .000 | 2-2 | 1.000 | 1-3 | 4 | 4 | 1 | 2 | Ó | ŏ | 6 | STEALS | | |
| • J5 Old Dominion | 26 | 1-6 | .167 | 0-1 | .000 | 0-1 | .000 | 1-3 | 4 | 3 | 1 | 3 | 1 | 1 | 2 | Season 3 | vs. Haverford (12/20/0 | 8) |
| • J7 at UNCW | 28 | 2-5 | .400 | 0-0 | .000 | 0-0 | .000 | 1-1 | 2 | 3 | 2 | õ | 2 | ò | 4 | Career 5 vs. l | JNC Wilmington (2/2/0 | 8) |
| J10 James Madison | 19 | 3-5 | .600 | 1-1 | 1.000 | 0-0 | .000 | 2-2 | 4 | 5 | 2 | 4 | ō | 1 | 7 | | . . | |
| J14 George Mason | 28 | 0-6 | .000 | 0-1 | .000 | 0-1 | .000 | 1-4 | 5 | 2 | 4 | 3 | Õ | Ó | 0 | BLOCKED SHOTS | e | |
| J17 at Delaware | 23 | 1-6 | .167 | 0-1 | .000 | 2-6 | .333 | 2-3 | 5 | 3 | 1 | 1 | Õ | Ō | 4 | Season | 2 at UNCW (1/7/0 | |
| J21 at Hofstra | 29 | 3-10 | .300 | 0-1 | .000 | 0-0 | .000 | 3-3 | 6 | Ō | 2 | 2 | 1 | 1 | 6 | | | |
| J24 at Drexel | 17 | 1-3 | .333 | 1-1 | 1.000 | 0-0 | .000 | 1-1 | 2 | 4 | 1 | 2 | 0 | 0 | 3 | Career 2, se | even times, most recen | - |
| J28 Towson | 28 | 2-6 | .333 | 0-0 | .000 | 0-2 | .000 | 2-2 | 4 | 3 | 3 | 3 | 0 | 1 | 4 | | at UNCW (1/7/0 | 9) |
| J31 Georgia State | 7 | 0-1 | .000 | 0-0 | .000 | 0-1 | .000 | 0-2 | 2 | 0 | 0 | 3 | 0 | 0 | 0 | | | |
| F4 Northeastern | | | | | | | | | | | | | | | | MINUTES | | |
| F7 at VCU | | | | | | | | | | | | | | | | Season 32 vs. | Norfolk State (11/19/0 | 8) |
| F11 UNCW | | | | | | | | | | | | | | | | Career | 36 at Drexel (1/23/0 | |
| F14 at James Madison | | | | | | | | | | | | | | | | ourcor | 00 at Diexei (1/20/0 | 0) |
| F18 at Towson | | | | | | | | | | | | | | | | | | |
| F21 ESPN BracketBuste | ers | | | | | | | | | | | | | | | | | |
| F25 at Old Dominion | | | | | | | | | | | | | | | | | | |
| F28 Drexel | | | | | | | | | | | | | | | | | | |

STEIN'S CAREER STATISTICS

| Season | G-GS | Min-Avg | FG-A | Pct | 3FG-A | Pct | FT-A | Pct | OR-DR | Reb-Avg | PF-FO | Α | то | Blk | St | Pts-Avg |
|---------|--------|-----------|---------|------|-------|------|---------|------|---------|---------|--------|-----|-----|-----|----|---------|
| 2005-06 | 25-3 | 371-14.8 | 41-71 | .577 | 0-6 | .000 | 19-32 | .594 | 19-30 | 49-2.0 | 44-1 | 18 | 33 | 4 | 9 | 101-4.0 |
| 2006-07 | 30-26 | 634-21.1 | 68-119 | .571 | 9-26 | .346 | 26-45 | .578 | 29-68 | 97-3.2 | 83-2 | 35 | 49 | 15 | 11 | 171-5.7 |
| 2007-08 | 33-31 | 813-24.6 | 106-200 | .530 | 11-32 | .344 | 38-58 | .655 | 63-94 | 157-4.8 | 113-7 | 50 | 69 | 12 | 23 | 261-7.9 |
| 2008-09 | 21-20 | 507-24.1 | 43-107 | .402 | 4-16 | .250 | 24-41 | .585 | 30-61 | 91-4.3 | 58-2 | 37 | 48 | 7 | 12 | 114-5.4 |
| Career | 109-80 | 2323-21.3 | 256-493 | .519 | 24-80 | .300 | 107-176 | .608 | 141-253 | 394-3.6 | 298-12 | 139 | 198 | 38 | 54 | 647-5.9 |

STEIN'S CAA STATISTICS

| Season | G-GS | Min-Avg | FG-A | Pct | 3FG-A | Pct | FT-A | Pct | OR-DR | Reb-Avg | PF-FO | Α | то | Blk | St | Pts-Avg |
|---------|-------|-----------|---------|------|-------|------|--------|------|--------|---------|-------|----|-----|-----|----|---------|
| 2005-06 | 17-1 | 270-15.9 | 28-51 | .549 | 0-5 | .000 | 18-30 | .600 | 16-19 | 35-2.1 | 31-1 | 13 | 24 | 4 | 6 | 74-4.4 |
| 2006-07 | 18-17 | 404-22.4 | 47-86 | .547 | 8-21 | .381 | 12-19 | .632 | 14-42 | 56-3.1 | 53-2 | 23 | 27 | 10 | 8 | 114-6.3 |
| 2007-08 | 18-16 | 468-26.0 | 63-117 | .538 | 8-24 | .333 | 23-31 | .742 | 29-57 | 86-4.8 | 66-3 | 30 | 48 | 8 | 15 | 157-8.7 |
| 2008-09 | 11-10 | 252-22.9 | 18-59 | .305 | 2-6 | .333 | 7-21 | .333 | 20-29 | 49-4.5 | 29-1 | 18 | 26 | 4 | 4 | 45-4.1 |
| Career | 64-44 | 1404-21.9 | 156-313 | .498 | 18-56 | .321 | 60-101 | .594 | 79-147 | 226-3.5 | 179-7 | 84 | 125 | 25 | 32 | 390-6.1 |

'08-09 TRIBE BASKETBALL

vs. Northeastern, 2/4/09

23



SINGLE-GAME HIGHS

| OINTS | |
|-------------|-------------------------|
| Season | 16 vs. Towson (1/28/09) |
| Career | 16 vs. Towson (1/28/09) |
| | |
| FIELD GOALS | |

Season

Career

Season Career

BLOCKED SHOTS Season Career MINUTES

Season 6, three times, most recently vs. Towson (1/28/09) 6, three times, most recently Career vs. Towson (1/28/09)

| FIELD GOAL A | TTEMPTS |
|---------------|---|
| Season | 9, six times, most recently at Drexel (1/24/09 |
| Career | 9, six times, most recently at Drexel (1/24/09 |
| 3-POINT FIELD | GOALS |
| Season | 3 vs. Towson (1/28/09 |
| Career | 3 vs. Towson (1/28/09 |
| 3-POINT FIELD | GOAL ATTEMPTS |
| Season | 4 vs. JMU (1/10/09 |
| | 4 at Loyola (III.) (12/2/08 |
| Career | 4 vs. JMU (1/10/09 |
| | 4 at Loyola (III.) (12/2/08 |
| FREE THROWS | |
| Season | 6 vs. JMU (1/10/09 |
| Career | 6 vs. JMU (1/10/09 |
| FREE THROW | |
| Season | 8 vs. JMU (1/10/09 |
| Career | 8 vs. JMU (1/10/09 |
| REBOUNDS | |
| Season | 10 vs. Harvard (12/31/08 |
| Career | 10 vs. Harvard (12/31/08 |
| Assists | |
| Season | 4 at Liberty (11/29/08 |
| Career | 4 at Liberty (11/29/08 |
| STEALS | |

3 vs. Ha

3 vs. Ha

36 at

36 at

QUINNMcDOWELL



FR. - G/F - 6-5 - 195 - MASON, OHIO/ARCHBISHOP MOELLER

NOTES

Named CAA Rookie of the Week on Jan. 5 ... Over the last 12 games, ranks second on the team at 10.3 points per game, while leading the squad at 5.6 rebounds per game, while shooting 56.4 percent from the floor and 41.7 percent from 3-point range ... Started each of the Tribe's last five games and ranks second on the team with 10.8 points per game to go along with a team-high 6.2 boards per contest ... Connected on 9-of-13 from 3-point range over the last five games ... Led W&M in rebounding a team-high six times, including nine against Georgia State ... Bettered his career-high with 16 points on 6-of-7 from the floor and a perfect 3-of-3 from 3-point range against Towson ... Earned the start at Delaware and narrowly missed his second career double-double with 15 points and nine rebounds ... Knocked down a pair of 3-pointers against he Blue Hens ... Led the Tribe bench in scoring and rebounding on 10 occasions ... Tallied six double-digit scoring performances off the bench ... Poured in 12 points on 6-of-7 shooting from the floor at UNCW ... Tallied his first career double-double with 13 points and 10 rebounds, both career highs, in the College win over Harvard ... Became the first W&M freshman since Corey Cofield, who won CAA Rookie of the Year, in 2004 to register a double-double ... Led the Tribe with eight rebounds against Haverford to go along with a career-best three steals, while adding nine points, including a 5-of-7 effort from the free throw line ... Earned his first collegiate start vs. VCU ... Turned in a hard-nosed effort against Liberty with 11 points and a careerhigh seven rebounds to go along with four assists ... Pulled W&M even in the first OT period with a minute remaining on a 3-pointer from the right side vs. the Flames ... Scored 13 points on 6-of-9 shooting and added five rebounds in a career-best 30 minutes against Navy ... Knocked down a 3-pointer from the right side with 2.2 seconds remaining to send the Navy game to a third overtime ... Pulled down four rebounds as a reserve at Ohio to go along with his first career double-digit scoring performance of 11 points ... Canned his first career 3-pointer from the right wing to give W&M its first lead late in the first half against the Bobcats.

| TS | | | | | McD | OWELL'S 2 | 008-09 | GAME-BY- | GAME ST | ATISTICS | | | | | | | | |
|-----------------------|------------|-----------------------------------|----------|------------|--------------|------------|---------------|------------|---------------|------------|--------|--------|--------|--------|--------|--------|---------|---|
| 8 vs. JMU (1/10/09) | Date | Орр | Min | FG-A | Pct | 3FG-A | Pct | FT-A | Pct | O-D | Tot | PF | Α | то | в | s | Pts | |
| 8 vs. JMU (1/10/09) | N14 | at Penn State | 12 | 2-2 | 1.000 | 0-0 | .000 | 1-1 | 1.000 | 1-1 | 2 | 0 | 1 | 0 | 0 | 0 | 5 | |
| | N16 | at Ohio | 25 | 4-6 | .667 | 1-2 | .500 | 2-2 | 1.000 | 1-3 | 4 | 0 | 0 | 1 | 0 | 1 | 11 | |
| | N19 | Norfolk State | 16 | 0-2 | .000 | 0-2 | .000 | 2-2 | 1.000 | 0-2 | 2 | 1 | 0 | 2 | 0 | 0 | 2 | |
| Harvard (12/31/08) | N22 | Navy | 30 | 6-9 | .667 | 1-2 | .500 | 0-0 | .000 | 1-4 | 5 | 3 | 1 | 1 | 0 | 0 | 13 | |
| Harvard (12/31/08) | N25 N28 | Radford | 12 23 | 1-2 4-6 | .500 .667 | 1-1 0-1 | 1.000 | 0-0 1-1 | .000 1.000 | 0-1 1-2 | 1 | 2 | 0 | 2 | 0 | 0 1 | 3 | |
| 11011010 (12/01/00) | N28 N29 | vs. S. Carolina St. at Liberty | 23 36 | 4-6 4-9 | .007 | 1-3 | .000 | 2-3 | .667 | 5-2 | 3 7 | 2 | 4 | 0 | 0 0 | 0 | 9 11 | |
| | D2 | at Loyola (Chicago) | | 3-9 | .333 | 1-3 | .333 | 0-0 | .007 | 2-2 | 4 | 1 | 0 0 | ő | Ő | Ő | 7 | |
| at Liberty (11/20/00) | • D6 | VCU | 24 | 0-3 | .000 | 0-1 | .000 | 1-2 | .500 | 1-2 | 3 | Ó | 2 | Ő | õ | 1 | 1 | |
| at Liberty (11/29/08) | D20 | Haverford | 20 | 2-4 | .500 | 0-1 | .000 | 5-7 | .714 | 4-4 | 8 | õ | 2 | õ | Õ | 3 | 9 | |
| at Liberty (11/29/08) | D31 | Harvard | 31 | 5-9 | .556 | 0-2 | .000 | 3-3 | 1.000 | 3-7 | 10 | 1 | 1 | 3 | 0 | 0 | 13 | |
| | J3 | at Northeastern | 27 | 4-5 | .800 | 0-0 | .000 | 4-4 | 1.000 | 1-3 | 4 | 0 | 1 | 1 | 0 | 2 | 12 | |
| | J5 | Old Dominion | 33 | 3-5 | .600 | 0-0 | .000 | 1-1 | 1.000 | 2-1 | 3 | 1 | 0 | 3 | 0 | 0 | 7 | |
| laverford (12/20/08) | J7 | at UNCW | 32 | 6-7 | .857 | 0-1 | .000 | 0-0 | .000 | 0-3 | 3 | 1 | 1 | 2 | 0 | 1 | 12 | |
| laverford (12/20/08) | J10 | James Madison | 32 | 1-9 | .111 | 0-4 | .000 | 6-8 | .750 | 3-2 | 5 | 3 | 1 | 1 | 0 | 1 | 8 | |
| | J14 | George Mason at Delaware | 25 | 3-6 | .500 | 1-2 2-2 | .500 1.000 | 1-2 3-3 | .500 1.000 | 1-2 5-4 | 3 | 0 | 1 | 2 | 0 | 0 | 8 15 | |
| | | at Hofstra | 28 32 | 5-6 3-6 | .833 .500 | 2-2 1-2 | .500 | 3-3 1-1 | 1.000 | 5-4 0-2 | 9 | 2 2 | 0 3 | 0 2 | 0 0 | 0 | 15 | |
| | | at Drexel | 29 | 3-0 4-9 | .444 | 2-3 | .667 | 0-2 | .000 | 1-4 | 2 5 | 4 | 0 | 2 | 0 | 2 | 10 | |
| | | Towson | 29 | 6-7 | .857 | 3-3 | 1.000 | 1-2 | .500 | 2-4 | 6 | 3 | Ő | 1 | Ő | Ō | 16 | |
| | | Georgia State | 33 | 2-5 | .400 | 1-3 | .333 | 0-0 | .000 | 0-9 | 9 | 1 | 2 | ò | ŏ | 1 | 5 | |
| | F4 | Northeastern | | | | | | | | | - | | - | - | - | - | - | |
| | F7 | at VCU | | | | | | | | | | | | | | | | |
| at Liberty (11/29/08) | F11 | UNCW | | | | | | | | | | | | | | | | |
| at Liberty (11/29/08) | F14 | at James Madison | | | | | | | | | | | | | | | | |
| | F18 | at Towson | | | | | | | | | | | | | | | | |
| | F21 | ESPN BracketBuste | ers | | | | | | | | | | | | | | | |
| | F25 F28 | at Old Dominion Drexel | | | | | | | | | | | | | | | | |
| | 1 20 | DICACI | | | | | | | | | | | | | | | | - |
| 'S CARFER STAT | ISTIC | S | | | | | | | | | | | | | | | | |

MCDOWELL'S CAREER STATISTICS

| Season | G-GS | Min-Avg | FG-A | Pct | 3FG-A | Pct | FT-A | Pct | OR-DR | Reb-Avg | PF-FO | Α | то | Blk | St | Pts-Avg |
|----------------|------------------|-----------------------|--------|------|-------|------|-------|------|-------|---------|-------|----|----|-----|----|--------------------|
| 2008-09 | 21-6 | 557-26.5 | 68-126 | .540 | 15-39 | .385 | 34-44 | .773 | 34-64 | 98-4.7 | 28-0 | 22 | 24 | 0 | 14 | 185-8.8 |
| Career | 21-6 | 557-26.5 | 68-126 | .540 | 15-39 | .385 | 34-44 | .773 | 34-64 | 98-4.7 | 28-0 | 22 | 24 | 0 | 14 | 185-8.8 |
| MCDO Season | WELL'S C G-GS | CAA STATIS Min-Ava | FG-A | Pct | 3FG-A | Pct | FT-A | Pct | OR-DR | Reb-Ava | PF-FO | Α | то | Blk | St | |
| | | | | | | | | | | | | | | | | Pts-Ava |
| 2008-09 | 11-6 | 324-29.5 | 37-68 | .544 | 10-21 | .476 | 18-25 | .720 | 16-36 | 52-4.7 | 17-0 | 11 | 14 | 0 | 9 | Pts-Avg 102-9.3 |

PLAYER PROFILE: DANNY SUMNER



DANNYSUMNER Ir. - F - 6-7 - 215 - FAIRFAX, VA./PAUL VI



SINGLE-GAME HIGHS

POINTS Season 30 vs. Navy (11/22/08) Career 30 vs. Navy (11/22/08) FIELD GOALS 11 vs. Navy (11/22/08) Season 11 vs. Navy (11/22/08) Career FIELD GOAL ATTEMPTS 22 at Liberty (11/29/08) Season 22 vs. Navy (11/22/08) Career 22 at Liberty (11/29/08) 22 vs. Navy (11/22/08) 3-POINT FIELD GOALS Season 4, three times, most recently vs. Towson (1/28/09) Career 4, four times, most recently vs. Towson (1/28/09) **3-POINT FIELD GOAL ATTEMPTS** 12 at Liberty (11/29/08) Season Career 12 at Liberty (11/29/08) FREE THROWS 9 at Northeastern (1/3/09) Season 9 at Northeastern (1/3/09) Career FREE THROW ATTEMPTS 11 at Northeastern (1/3/09) Season

NOTES

Leads the Tribe in scoring (14.3) ... Ranks 10th in the CAA in scoring ... Lead W&M in scoring on 11 occasions ... Broke out of a recent funk with a game-high 19 points, including a 4-of-9 effort from 3-point range against Towson ... Tied a career-high with two blocked shots vs. Towson ... Tallied a career-best 9-of-11 from the free throw line in leading the Tribe in scoring with 14 points and five rebounds at Northeastern ... Scored 20-plus points in five straight games from Nov. 19-Nov. 29, becoming the first Tribe player in nearly 40 years to accomplish the feat ... Knocked down a career-high tying four 3-pointers, scoring 18 points, all in the second half, at Loyola (Chicago) ... Dished out three assists against the Ramblers for the second straight game ... Named to the Liberty Thanksgiving Classic All-Tournament team, averaging 21.5 points per game at the event ... Tallied a game-high 21 to go along with six rebounds against Radford ... Named CAA Player of the Week after averaging 27 points and eight rebounds against Norfolk State and Navy ... Was outstanding vs. Navy with 30 points on 11-of-22 shooting and 4-of-9 from 3-point range ... Became the first Tribe player with 30 or more points and 10 or more rebounds in a game since All-American Jeff Cohen in 1961 ... Tallied W&M's first double-double in three seasons adding 11 rebounds against Navy ... Knocked down the game-tying 3-pointer to send the game to OT from the left side with 5.9 seconds remaining ... Turned in an sensational performance in the season-opening win against Norfolk State with a career-high 24 points on 9-of-13 shooting from the floor and 3-of-5 from 3-point range ... Marked the first 20-point game of his Tribe career as he also pulled down five rebounds for the third straight game ... Topped the College with 12 points and five rebounds at Ohio ... Scored a W&M best 15 points on 6-of-13 shooting at Penn State ... Knocked down 3-of-6 from 3-point range against the Nittany Lions.

| | | | | | | | | | | | | | | | | Career | 12 vs. Georgia State (3/7/08) |
|---|------------|--------------|--------------|------------|--------------|------------|--------------|------------|-----|--------|---|----|---|---|----------|---------|-------------------------------|
| | | | SU | MNER'S 20 | 08-09 G | AME-BY-G | AME STA | TISTICS | | | | | | | | | |
| Date Opp | Min | FG-A | Pct | 3FG-A | Pct | FT-A | Pct | O-D | Tot | PF | Α | то | в | S | Pts | REBOUND | |
| N14 at Penn State | 34 | 6-13 | .462 | 3-6 | .500 | 0-0 | .000 | 2-3 | 5 | 1 | 0 | 1 | 0 | 1 | 15 | Season | 11 vs. Navy (11/22/08) |
| N16 at Ohio | 36 | 5-13 | .385 | 1-5 | .200 | 1-2 | .500 | 1-4 | 5 | 2 | 0 | 1 | 1 | 0 | 12 | Career | 11 vs. Navy (11/22/08) |
| N19 Norfolk State | 33 | 9-13 | .692 | 3-5 | .600 | 3-4 | .750 | 1-4 | 5 | 1 | 1 | 2 | 0 | 1 | 24 | | |
| N22 Navy | 52 | 11-22 | .500 | 4-9 | .444 | 4-6 | .667 | 1-10 | 11 | 4 | 1 | 1 | 0 | 2 | 30 | Assists | |
| N25 Radford | 37 | 7-14 | .500 | 2-5 | .400 | 5-7 | .714 | 1-5 | 6 | 2 | 1 | 2 | 0 | 1 | 21 | Season | 3, four times, most recently |
| • N28 vs. S. Carolina St. | 33 | 8-15 | .533 | 3-7 | .429 | 1-5 | .200 | 1-4 | 5 | 2 | 1 | 6 | 1 | 0 | 20 | | vs. Georgia State(1/31/09) |
| N29 at Liberty | 44 | 10-22 | .455 | 3-12 | .250 | 0-0 | .000 | 1-5 | 6 | 4 | 3 | 2 | 0 | 1 | 23 | Career | 3, 7 times, most recently |
| D2 at Loyola (Chicago D6 VCU |) 36 33 | 6-15 6-18 | .400 .333 | 4-7 2-9 | .571 .222 | 2-7 4-6 | .286 .667 | 2-2 0-1 | 4 | 0 3 | 3 | 0 | 1 | 1 | 18 18 | Career | vs. Georgia State(1/31/09) |
| Do VCU DO D20 Haverford | 33 30 | 6-18 | .333 | 2-9 1-4 | .222 | 4-0 1-4 | .007 | 2-1 | 3 | 3 | 1 | 2 | 0 | 0 | 18 | | vs. Geolgia State(1/51/09) |
| D20 Havenord D31 Harvard | 25 | 1-8 | .125 | 1-4 | .250 | 0-2 | .250 | 1-2 | 3 | 1 | 0 | 2 | 1 | 1 | 3 | 0 | |
| • J3 at Northeastern | 35 | 2-8 | .250 | 1-5 | .200 | 9-11 | .818 | 0-5 | 5 | 1 | 1 | 1 | 1 | 0 | 14 | STEALS | 0 |
| • J5 Old Dominion | 31 | 1-9 | .111 | 1-4 | .250 | 0-0 | .000 | 0-1 | 1 | 4 | 1 | 1 | ò | õ | 3 | Season | 2 vs. Mason (1/14/09) |
| • J7 at UNCW | 28 | 3-10 | .300 | 1-4 | .250 | 0-0 | .000 | 0-3 | 3 | ò | 2 | 3 | ŏ | 1 | 7 | - | 2 vs. Navy (11/22/08) |
| J10 James Madison | 31 | 6-17 | 353 | 3-8 | .375 | 1-2 | .500 | 2-6 | 8 | 2 | 1 | 3 | 1 | Ó | 16 | Career | 2, six time, most recently |
| J14 George Mason | 35 | 7-16 | .438 | 3-8 | .375 | 0-0 | .000 | 0-2 | 2 | 3 | 1 | 2 | 0 | 2 | 17 | | vs. Mason (1/14/09) |
| J17 at Delaware | 33 | 4-10 | .400 | 1-3 | .333 | 1-2 | .500 | 1-2 | 3 | 2 | 3 | 1 | 0 | 0 | 10 | | |
| J21 at Hofstra | 24 | 1-9 | .111 | 1-4 | .250 | 2-2 | 1.000 | 1-3 | 4 | 0 | 2 | 2 | 2 | 0 | 5 | BLOCKED | Shots |
| J24 at Drexel | 18 | 1-7 | .143 | 0-2 | .000 | 1-2 | .500 | 1-1 | 2 | 1 | 0 | 0 | 0 | 0 | 3 | Season | 2 vs. Towson (1/28/09) |
| J28 Towson | 34 | 6-14 | .429 | 4-9 | .444 | 3-6 | .500 | 1-4 | 5 | 0 | 2 | 3 | 2 | 1 | 19 | | 2 at Hofstra (1/21/09) |
| J31 Georgia State | 27 | 3-11 | .273 | 0-5 | .000 | 2-2 | 1.000 | 2-3 | 5 | 1 | 3 | 3 | 0 | 0 | 8 | Career | 2, three times, most recently |
| F4 Northeastern | | | | | | | | | | | | | | | | ou.co. | vs. Towson (1/28/09) |
| F7 at VCU | | | | | | | | | | | | | | | | | 10. 10100011 (1120/00) |
| F11 UNCW | | | | | | | | | | | | | | | | MINUTES | |
| F14 at James Madison F18 at Towson | | | | | | | | | | | | | | | | Season | E2 vo Nova (11/22/00) |
| F10 at Towsoft F21 ESPN BracketBus | tore | | | | | | | | | | | | | | | | 52 vs. Navy (11/22/08) |
| F25 at Old Dominion | 1013 | | | | | | | | | | | | | | | Career | 52 vs. Navy (11/22/08) |
| F28 Drexel | | | | | | | | | | | | | | | | | |
| 120 01000 | | | | | | | | | | | | | | | | | |

SUMNER'S CAREER STATISTICS

| Season | G-GS | Min-Avg | FG-A | Pct | 3FG-A | Pct | FT-A | Pct | OR-DR | Reb-Avg | PF-FO | Α | то | Blk | St | Pts-Avg |
|--|--------------------------------|--------------------------------|---------------------------|-------------|---------------------|-------------|---------------------|-------------|---------------------|-------------------------|---------------------|---------------|----------------|-----------------|----------------|--|
| 2006-07 | 21-1 | 154-7.3 | 20-54 | .370 | 3-17 | .176 | 4-17 | .235 | 12-7 | 19-0.9 | 4-0 | 6 | 14 | 3 | 6 | 47-2.2 |
| 2007-08 | 33-22 | 832-25.2 | 132-262 | .504 | 30-78 | .385 | 54-85 | .635 | 47-74 | 121-3.7 | 46-0 | 28 | 53 | 15 | 21 | 348-10.5 |
| 2008-09 | 21-20 | 679-32.3 | 109-274 | .398 | 42-124 | .339 | 40-70 | .571 | 21-71 | 92-4.4 | 35-0 | 28 | 40 | 10 | 14 | 300-14.3 |
| Career | 75-43 | 1675-22.3 | 261-575 | .454 | 75-221 | .339 | 98-172 | .570 | 80-152 | 232-3.1 | 85-0 | 62 | 107 | 28 | 41 | 695-9.3 |
| SUMNE | R'S CAA | STATISTIC | CS | | | | | | | | | | | | | |
| | | | | Pct | 3FG-A | Pct | FT-A | Pct | OR-DR | Reb-Ava | PF-FO | А | то | Blk | St | Pts-Ava |
| Season | R'S CAA <u>G-GS</u> 12-0 | STATISTIC Min-Avg 67-5.6 | CS FG-A 9-19 | Pct .474 | 3FG-A 1-5 | Pct .200 | FT-A 4-10 | Pct .400 | OR-DR 4-5 | Reb-Avg 9-0.8 | PF-FO 3-0 | A 4 | TO 9 | Bik | St 3 | Pts-Avg 23-1.9 |
| Season 2006-07 | G-GS | Min-Avg | FG-A | | | | | | - | | - | | | Bik 1 | | 23-1.9 |
| SUMNE Season 2006-07 2007-08 2008-09 | G-GS 12-0 | Min-Avg 67-5.6 | FG-A 9-19 | .474 | 1-5 | .200 | 4-10 | .400 | 4-5 | 9-0.8 | 3-0 | 4 | 9 | 1 | 3 | Pts-Avg 23-1.9 177-9.8 120-10.9 |



SINGLE-GAME HIGHS

POINTS

Season 13 vs. Old Dominion (1/5/09) 13 vs. Old Dominion (1/5/09) Career FIELD GOALS Season 5 vs. Old Dominion (1/5/09) Career 5 vs. Old Dominion (1/5/09)

FIELD GOAL ATTEMPTS

Season 7 vs. Old Dominion (1/5/09) Career 8 vs. Texas-Pan Am. (12/30/05)

3-POINT FIELD GOALS

| Season | 1, four times, most recently |
|--------|------------------------------|
| | vs. Old Dominion (1/5/09) |
| Career | 2, four times, most recent |
| | at Mississippi St. (2/14/07) |
| | |

3-POINT FIELD GOAL ATTEMPTS

| Season Career | 3 vs. Haverford (12/20/08) 4 at Mississippi St. (2/14/07) 4 vs. Western Illinois (1/1/06) |
|------------------|---|
| E T | |

FREE I HROWS Season

Career

MINUTES

Season

Career

BLOCKED SHOTS Season Career

| I KEL ITIKOWS | |
|------------------|--------------------|
| Season | 5 at UNCW (1/7/09) |
| Career | 5 at UNCW (1/7/09) |
| | |
| FREE THROW ATTEN | NPTS |
| Season | 7 at UNCW (1/7/09) |

| Season | 7 at UNCW (1/7/09) |
|----------|--------------------|
| Career | 7 at UNCW (1/7/09) |
| REBOUNDS | |

| Season Career | 7 vs. Towson (1/28/ 7 vs. Towson (1/28/ |
|-----------------------------|--|
| Assists Season Career | 8 vs. Haverford (12/20/ 8 vs. Haverford (12/20/ |
| S TEALS Season | 3 at Hofstra (1/21/ |

3 vs. Haver

3, four time at Ho

32 at Penn S

32 at Penn S

1 at

SEANMCCURDY JR. - G - 6-1 - 184 - JERSEY CITY, N.J./ST. ANTHONY



NOTES

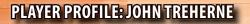
Missed six games, but returned to the starting lineup at Northeastern... Led the Tribe in assists in eight of his 15 games played this season, including three games of five or more assists ... Pulled down a team-best and careerhigh seven rebounds to go along with six points against Towson ... Dished out a team-best three assists to go along with career-high tying three steals at Hofstra (1/21/09) ... Had a career scoring night against Old Dominion, finishing with 13 points on 5-of-7 shooting from the floor, including a 3-pointer ... Led W&M in assists (4), rebounds (4), and steals (2) against ODU ... Turned in an excellent floor game in the win over Haverford with a career-high tying 10 points to go along with eight assists and three steals (also both career-highs) ... Played 23 minutes in a reserve role at Loyola and finished with three points, three rebounds, three assists and two steals ... Suffered an injury prior to the Tribe's game against Norfolk State and missed five games ... Equaled his career-high with 10 points on 4-of-6 shooting from the floor at Ohio ... Added a pair of driving 3-point plays in the first half against the Bobcats ... In the season-opener at Penn State, led W&M in assists (7) and rebounds (6) ... Both totals against the Nittany Lions were career highs ... Sat out the season due to NCAA transfer rules and will have two years of eligibility remaining ... Played first two years at Arkansas, helping the Razorbacks to the NCAA Tournament in both seasons as well as 20-win campaigns.

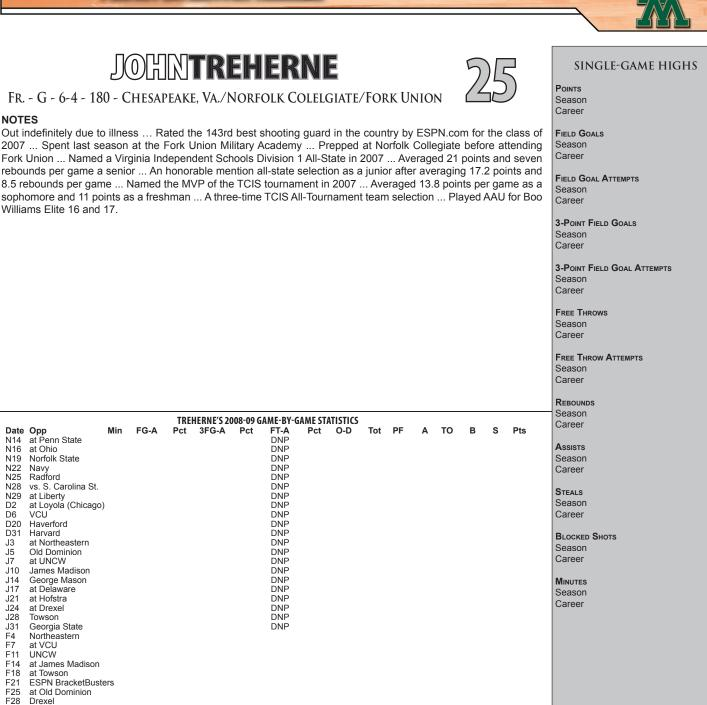
| | | | | | | | | | | | | | | | | | _ |
|--------------------|--|----------|------------|--------------|------------|--------------|------------|--------------|------------|--------|--------|-----------|--------|--------|--------|---------|---|
| owson (1/28/09) | | | | | URDY'S 2 | | | | | | | | | | | | |
| owson (1/28/09) | Date Opp | Min | FG-A | Pct | 3FG-A | Pct | FT-A | Pct | O-D | Tot | PF | Ą | то | B | S | Pts | |
| 0003011 (1/20/03) | N14 at Penn State N16 at Ohio | 32 28 | 1-4 4-6 | .250 .667 | 0-1 0-1 | .000 .000 | 0-0 2-3 | .000 .667 | 1-5 0-2 | 6 2 | 3 | 7 1 | 5 5 | 0 0 | 0 | 2 10 | |
| | N19 Norfolk State | 20 | 4-0 | .007 | 0-1 | .000 | DNP | .007 | 0-2 | 2 | 3 | 1 | 5 | 0 | 1 | 10 | |
| orford (12/20/09) | N22 Navy | | | | | | DNP | | | | | | | | | | |
| erford (12/20/08) | N25 Radford | | | | | | DNP | | | | | | | | | | |
| erford (12/20/08) | N28 vs. S. Carolina St. | | | | | | DNP | | | | | | | | | | |
| | N29 at Liberty | | | | | | DNP | | | | | | | | | | |
| | D2 at Loyola (Chicago |) 23 | 1-2 | .500 | 1-1 | 1.000 | 0-0 | .000 | 1-2 | 3 | 4 | 3 | 1 | 0 | 2 | 3 | |
| Hofstra (1/21/09) | D6 VCU | , 17 | 0-2 | .000 | 0-0 | .000 | 0-0 | .000 | 0-2 | 2 | 2 1 | 1 | 2 3 | 0 | 1 | 0 | |
| erford (12/20/08) | D20 Haverford | 30 | 4-6 | .667 | 1-3 | .333 | 1-1 | 1.000 | 2-1 | 3 | 1 | 8 | 3 | 0 | 3 | 10 | |
| es, most recently | D31 Harvard | | | | | | DNP | | | | | | | | | | |
| Hofstra (1/21/09) | J3 at Northeastern | 30 | 2-6 | .333 | 1-2 | .500 | 0-0 | .000 | 0-1 | 1 | 4 | 2 | 4 | 0 | 0 | 5 | |
| | J5 Old Dominion | 29 | 5-7 | .714 | 1-2 | .500 | 2-2 | 1.000 | 0-4 | 4 | 1 | 4 | 4 | 0 | 2 | 13 | |
| | J7 at UNCW | 28 | 2-6 | .333 | 0-1 | .000 | 5-7 | .714 | 1-2 | 3 | 1 | 3 | 1 | 0 | 1 | 9 | |
| | J10 James Madison | 23 15 | 0-2 1-2 | .000 .500 | 0-1 0-1 | .000 .000 | 3-4 0-0 | .750 .000 | 0-0 2-2 | 0 | 5 2 | 5 | 4 1 | 0 | 2 0 | 3 | |
| t Florida (1/9/07) | J14 George Mason J17 at Delaware | 15 | 0-1 | .000 | 0-1 | .000 | 0-0 | .000 | 2-2 0-0 | 4 | 2 | 0 0 | | 0 0 | 0 | 2 0 | |
| | J21 at Hofstra | 0 16 | 0-1 | .000 | 0-1 | .000 | 0-0 | .000 | 0-0 | 1 | 0 | 3 | 2 2 | 0 | 3 | 0 | |
| | • J24 at Drexel | 26 | 2-6 | .333 | 0-0 | .000 | 0-0 | .000 | 0-1 | 2 | 3 | 2 | 1 | 0 | 0 | 4 | |
| State (11/14/08) | • J28 Towson | 28 | 3-5 | .600 | 0-1 | .000 | 0-0 | .000 | 0-2 | 7 | 2 | 1 | 7 | õ | 2 | 6 | |
| | J31 Georgia State | 7 | 0-0 | .000 | 0-0 | .000 | 0-0 | .000 | 0-0 | 0 | ō | 0 0 | 2 | õ | 2 | õ | |
| State (11/14/08) | F4 Northeastern | · | | | 00 | | | .000 | | Ũ | 0 | Ŭ | - | Ŭ | - | • | |
| | F7 at VCU | | | | | | | | | | | | | | | | |
| | F11 UNCW | | | | | | | | | | | | | | | | |
| | F14 at James Madison | | | | | | | | | | | | | | | | |
| | F18 at Towson | | | | | | | | | | | | | | | | |
| | F21 ESPN BracketBust | ers | | | | | | | | | | | | | | | |
| | F25 at Old Dominion | | | | | | | | | | | | | | | | |
| | F28 Drexel | | | | | | | | | | | | | | | | _ |
| ADEED CTATI | STICS | | | | | | | | | | | | | | | | |
| AREER STATI | | _ | | | | | | | | | | | | _ | | | |
| Min Ava | EG A Det SEG A | D | * 51 | · A | Dot (| | Dob A | N/G | | • | | DI | k C+ | | He As | 10 | |

MCCURDY'S CA

| Season | G-GS | Min-Avg | FG-A | Pct | 3FG-A | Pct | FT-A | Pct | OR-DR | Reb-Avg | PF-FO | Α | то | Blk | St | Pts-Avg |
|----------|---------|-----------|--------|------|-------|------------|--------|------|-------|---------|-------|-----|----|-----|----|---------|
| 2005-06^ | 30-0 | 232-7.7 | 18-56 | .321 | 11-32 | .344 | 7-10 | .700 | 3-21 | 24-0.8 | 22-0 | 40 | 18 | 0 | 6 | 54-1.8 |
| 2006-07^ | 31-6 | 288-9.3 | 12-41 | .293 | 8-23 | .348 | 22-29 | .759 | 2-29 | 31-1.0 | 40-1 | 40 | 32 | 1 | 12 | 54-1.7 |
| 2007-08 | | | | | Rest | nirt (Trar | isfer) | | | | | | | | | |
| 2008-09 | 15-10 | 340-22.7 | 25-57 | .439 | 4-16 | .250 | 13-17 | .765 | 7-31 | 38-2.5 | 32-1 | 40 | 44 | 0 | 19 | 67-4.5 |
| Career | 76-16 | 860-11.3 | 55-154 | .357 | 23-71 | .324 | 42-56 | .750 | 12-81 | 93-1.2 | 94-2 | 120 | 89 | 1 | 37 | 175-2.3 |
| MCCUR | DY'S CA | A STATIST | ICS | | | | | | | | | | | | | |
| Season | G-GS | Min-Avg | FG-A | Pct | 3FG-A | Pct | FT-A | Pct | OR-DR | Reb-Avg | PF-FO | Α | то | Blk | St | Pts-Avg |
| 2008-09 | 11-7 | 227-20.6 | 15-39 | .385 | 2-10 | .200 | 10-13 | .769 | 3-21 | 24-2.2 | 23-1 | 21 | 29 | 0 | 13 | 42-3.8 |
| Career | 11-7 | 227-20.6 | 15-39 | .385 | 2-10 | .200 | 10-13 | .769 | 3-21 | 24-2.2 | 23-1 | 21 | 29 | 0 | 13 | 42-3.8 |

^ at Arkansas





TREHERNE'S CAREER STATISTICS

NOTES

N16

N19

N22 Navy

N29

D2

D6

D20

D31

J3

J5

.17

J10

J14

.117

J21

J24

.128

J31

F4 F7

F11

F14

F18

F21

F25 F28

| Season | G-GS | Min-Avg | FG-A | Pct | 3FG-A | Pct | FT-A | Pct | OR-DR | Reb-Avg | PF-FO | Α | то | Blk | St | Pts-Avg |
|------------------|------------------|-----------------------|--------------|-------------|---------------------|------------|--------------------|------------|---------------------|-------------------------|---------------------|---------------|----------------|----------|----------------|------------------|
| 2008-09 | 0-0 | 0-0.0 | 0-0 | .000 | 0-0 | .000 | 0-0 | .000 | 0-0 | 0-0.0 | 0-0 | 0 | 0 | 0 | 0 | 0-0.0 |
| Career | 0-0 | 0-0.0 | 0-0 | .000 | 0-0 | .000 | 0-0 | .000 | 0-0 | 0-0.0 | 0-0 | 0 | 0 | 0 | 0 | 0-0.0 |
| TREHER | NE'S C | AA STATIST | TICS | | | | | | | | | | | | | |
| TREHER Season | RNE'S CA g-gs | AA STATIST Min-Avg | TICS FG-A | Pct | 3FG-A | Pct | FT-A | Pct | OR-DR | Reb-Avg | PF-FO | А | то | Bik | St | Pts-Avo |
| _ | | | | Pct .000 | 3FG-A 0-0 | Pct | FT-A 0-0 | Pct | OR-DR 0-0 | Reb-Avg 0-0.0 | PF-FO 0-0 | A 0 | TO 0 | Blk 0 | St 0 | Pts-Avg 0-0.0 |



SINGLE-GAME HIGHS

POINTS Season -Career 23 vs. Central Arkansas (1/17/08)

FIELD GOALS Season -Caree 6 vs. Central Arkansas (1/17/08)

FIELD GOAL ATTEMPTS Season -Career 11 vs. Northwestern St. (1/19/08)

3-POINT FIELD GOALS Season -Career 6 vs. Central Arkansas (1/17/08)

3-POINT FIELD GOAL ATTEMPTS Season -Career 11 vs. Northwestern St. (1/19/08)

FREE THROWS Season -Career 5 vs. Central Arkansas (1/17/08)

 FREE THROW ATTEMPTS

 Season

 Career
 6 vs. Central Arkansas (1/17/08)

REBOUNDS Season

JOHNMARKLUDWICK



SO. - F - 6-7 - 215 - SAN ANTONIO, TEXAS/REAGAN/UTSA

Must sit out the 2008-09 season due to NCAA transfer rules

AT TEXAS-SAN ANTONIO (2007-08)

Averaged 6.2 points and 2.1 rebounds per game in lone season at UT-San Antonio ... Played in 29 games and started five contests ... Shot a remarkable 41.2 percent (42-of-102) from 3-point range, while connecting on 42 triples ... Led UTSA in 3-point field goal percentage, while ranking second in threes made ... Connected on 45.2 percent (47-of-126) from the floor and 80.6 percent (25-of-31) from the charity stripe ... Averaged 9.1 points per game in Southland Conference contests and shot 42 percentage (34-of-81) from 3-point range ... Finished the year with eight double-digit scoring performances ... Hit for a career-high 23 points on a perfect 6-of-6 from 3-point range in a victory over Central Arkansas (1/17/08) ... Over the last 16 games of the year, he averaged 9.2 points per game ... Had a career-best six rebounds to go along with 17 points at Texas A&M – Corpus Christi (2/2/08).

PREP CAREER

Garnered first-team all-state, all-region, all-city and all-district honors as a senior at Reagan High School in San Antonio's Northeast I.S.D. ... Named District 26-5A co-MVP along with Notre Dame recruit Carleton Scott of Madison ... Averaged 19.0 points and 9.3 rebounds per game for head coach Jimmy Littleton ... Shot 47 percent from behind the 3-point line and 87 percent from the free throw line ... Helped Reagan to a 24-11 overall record, a runner-up finish in the highly-competitive District 26-5A and the area round of the playoffs in 2006-07 ... Ranked as the No. 44 senior prospect in the state by Mike Kundstadt's TexasHoops.com ... Participated in the 42nd Annual Faith 7 Bowl Oklahoma vs. Texas All-Star Game on June 9, 2007, in Norman, Okla., scoring five points and pulling down four rebounds ... Graduated with a 3.5 grade point average.

| | ю | в | s | Pts |
|----|---|---|---|------|
| 10 | | D | 0 | F to |
| | | | | |
| | | | | |
| | | | | |
| | | | | |
| | | | | |
| | | | | |
| | | | | |
| | | | | |
| | | | | |
| | | | | |
| | | | | |
| | | | | |
| | | | | |
| | | | | |
| | | | | |
| | | | | |
| | | | | |
| | | | | |
| | | | | |
| | | | | |
| | | | | |
| | | | | |
| | | | | |
| | | | | |
| | | | | |
| | | | | |
| | | | | |

LUDWICK'S CAREER STATISTICS Min-Avg 3FG-A OR-DR Pts-Avg Season G-GS FG-A Pct Pct FT-A Pct Reb-Ava PF-FO Α то Blk St 2007-08 29-5 518-17.9 57-126 452 42-102 .412 25-31 .806 16-46 62-2.1 59-0 13 33 6 10 181-6.2 2008-09 Redshirt (Transfer) Career 29-5 518-17.9 57-126 452 42-102 .412 25-31 .806 16-46 62-2.1 59-0 13 33 6 10 181-6.2

^ at Texas-San Antonio

PLAYER PROFILE: MARCUS KITTS

LMLALRCUS**KITTS**

SO. - F - 6-9 - 210 - HOLLY SPRINGS. N.C./MIDDLE CREEK



SINGLE-GAME HIGHS

Season 4, three times, most recently

11 vs. SCSU (11/28/08)

11 vs. SCSU (11/28/08)

vs. Georgia State (1/31/09)

4, five times, most recently

vs. Georgia State (1/31/09)

7 at Loyola (III.) (12/2/08)

9 vs. Montreat (12/22/07)

7 at Liberty (11/29/08)

3 vs. SCSU (11/28/08)

3 vs. SCSU (11/28/08)

POINTS

Season

FIELD GOALS

FIELD GOAL ATTEMPTS

3-POINT FIELD GOALS

3-POINT FIELD GOAL ATTEMPTS

Career

Career

Season

Career

Season

Career

Season Career FREE THROWS

Season

Career

NOTES

Garnered his first collegiate start on his 20th birthday against Georgia State ... Topped the Tribe, scoring nine points on 4-of-4 from the field to go along with five rebounds ... Led the Tribe bench in rebounding on six occasions ... Scored four points on a pair of dunks to go along with a block and a steal at UNCW ... Registered a career-high three steals at Loyola (Chicago), while also scoring six points and pulling down four rebounds off the bench ... Enjoyed an exceptional two-game showing at the Liberty Thanksgiving Classic ... Scored a career-high 11 points and pulled down four rebounds to go along with three assists against South Carolina State ... Chipped in eight points and gathered six rebounds in a career-high 23 minutes vs. Liberty ... Pulled down four rebounds in each of the first two games of the season at Penn State and Ohio ... Scored a season-best five points, including a fast-break dunk, at Ohio ... Represented the United States playing for Athletes in Action at the 2008 William Jones Cup in Taipei, Taiwan ... Helped AIA to the silver medal at the event, averaging 5.9 points and 3.6 rebounds per game, while shooting 56.8 percent from the floor ... Turned in a trio of double-digit performances during the preliminary rounds, including his best effort of 17 points and eight rebounds against the Korean University Select Team.

| | | | | | | | | | | | | | | | | | FREE THROV | V ATTEMPTS |
|-----------|------------------------|---------|------------|---------------|-------------|--------------|------------|-----------------|------------|--------|----|---|--------|---|---|--------|------------|---------------------------------------|
| | | | | | | | | | | | | | | | | | Season | 5 at Loyola (III.) (12/2/08) |
| | | | | | | | | | | | | | | | | | | 5 vs. SCSU (11/28/08) |
| | | | | | (ITTS' 2008 | -09 GAN | F-RY-GAN | ΛΕ STATI | STICS | | | | | | | | Career | 5 at Loyola (III.) (12/2/08) |
| Date | Opp | Min | FG-A | Pct | 3FG-A | Pct | FT-A | Pct | O-D | Tot | PF | Α | то | в | s | Pts | | 5 vs. SCSU (11/28/08) |
| N14 | | 9 | 1-3 | .333 | 0-0 | .000 | 0-2 | .000 | 2-2 | 4 | 0 | 0 | 0 | 0 | Ō | 2 | | · · · · |
| N16 | at Ohio | 17 | 2-5 | .400 | 0-0 | .000 | 1-2 | .500 | 0-4 | 4 | 2 | 1 | 2 | 0 | 0 | 5 | REBOUNDS | |
| N19 | Norfolk State | 8 | 1-1 | 1.000 | 0-0 | .000 | 0-0 | .000 | 1-2 | 3 | 0 | 1 | 1 | 0 | 0 | 2 | Season | 6 at Liberty (11/29/08) |
| N22 | Navy | 12 | 2-2 | 1.000 | 0-0 | .000 | 0-2 | .000 | 2-0 | 2 | 2 | 1 | 3 | 1 | 0 | 4 | Career | 7 vs. Montreat (12/22/07) |
| N25 | Radford | 11 | 1-1 | 1.000 | 0-0 | .000 | 0-0 | .000 | 0-3 | 3 | 4 | 0 | 1 | 0 | 0 | 2 | Career | 7 vs. Montreat (12/22/07) |
| N28 | vs. S. Carolina St. | 16 | 4-5 | .800 | 0-0 | .000 | 3-5 | .600 | 2-2 | 4 | 3 | 3 | 0 | 1 | 0 | 11 | | |
| N29 | at Liberty | 23 | 4-7 | .571 | 0-0 | .000 | 0-0 | .000 | 4-2 | 6 | 5 | 2 | 4 | 0 | 1 | 8 | Assists | |
| D2 | at Loyola (Chicago) | | 2-7 | .286 | 0-0 | .000 | 2-5 | .400 | 3-1 | 4 | 1 | 1 | 1 | 0 | 3 | 6 | Season | 3 vs. SCSU (11/28/08) |
| D6 D20 | VCU Haverford | 12 | 1-1 1-4 | 1.000 .250 | 0-0 0-0 | .000 .000 | 0-0 0-2 | .000. 000. | 1-1 1-1 | 2 2 | 0 | 0 | 2 0 | 0 | 1 | 2 2 | Career | 3 vs. SCSU (11/28/08) |
| D20 | Harvard | 12 5 | 0-4 | .250 | 0-0 | .000 | 0-2 | .000 | 2-0 | 2 | 0 | 1 | 0 | 0 | 0 | 0 | | |
| J3 | at Northeastern | 4 | 0-0 | .000 | 0-0 | .000 | 0-2 | .000 | 0-0 | 0 | 0 | Ó | 0 | 1 | Ő | 0 | STEALS | |
| J5 | Old Dominion | 3 | 0-0 | .000 | 0-0 | .000 | 0-0 | .000 | 0-1 | 1 | ŏ | Ő | 1 | ò | õ | Ő | Season | 3 at Loyola (III.) (12/2/08) |
| J7 | at UNCW | 6 | 2-2 | 1.000 | 0-0 | .000 | 0-0 | .000 | 0-0 | ò | ŏ | ŏ | ò | 1 | 1 | 4 | Career | 3 at Loyola (III.) (12/2/08) |
| J10 | James Madison | 4 | 1-3 | .333 | 0-0 | .000 | 0-0 | .000 | 1-0 | 1 | 2 | 0 | 1 | 0 | 0 | 2 | | |
| J14 | George Mason | 7 | 1-2 | .500 | 0-0 | .000 | 0-2 | .000 | 2-0 | 2 | 0 | 1 | 0 | 1 | 0 | 2 | BLOCKED SH | 1015 |
| J17 | at Delaware | | | | | | | DNP | | | | | | | | | Season | |
| J21 | at Hofstra | 10 | 0-1 | .000 | 0-0 | .000 | 0-2 | .000 | 0-0 | 0 | 0 | 0 | 1 | 1 | 0 | 0 | Season | 1, 8 times, most recently |
| J24 | at Drexel | 7 | 1-1 | 1.000 | 0-0 | .000 | 1-2 | .500 | 0-2 | 2 2 | 0 | 0 | 0 | 1 | 0 | 3 | | at Drexel (1/24/09) |
| J28 | Towson | 10 | 1-1 | 1.000 | 0-0 | .000 | 1-4 | .250 | 0-2 | 2 | 2 | 0 | 0 | 0 | 2 | 3 | Career | 2 at UNCW (2/13/08) |
| J31 | Georgia State | 21 | 4-4 | 1.000 | 0-0 | .000 | 1-4 | .250 | 2-3 | 5 | 3 | 0 | 1 | 0 | 0 | 9 | | |
| F4 F7 | Northeastern at VCU | | | | | | | | | | | | | | | | MINUTES | |
| F11 | UNCW | | | | | | | | | | | | | | | | Season | 23 at Liberty (11/29/08) |
| F14 | at James Madison | | | | | | | | | | | | | | | | Career | 23 at Liberty (11/29/08) |
| F18 | at Towson | | | | | | | | | | | | | | | | | , , , , , , , , , , , , , , , , , , , |
| F21 | ESPN BracketBuste | ers | | | | | | | | | | | | | | | | |
| F25 | at Old Dominion | | | | | | | | | | | | | | | | | |
| F28 | Drexel | | | | | | | | | | | | | | | | | |

KITTS' CAREER STATISTICS

| Season | G-GS | Min-Avg | FG-A | Pct | 3FG-A | Pct | FT-A | Pct | OR-DR | Reb-Avg | PF-FO | Α | то | Blk | St | Pts-Avg |
|---------|------|----------|-------|------|-------|------|-------|------|-------|---------|-------|----|----|-----|----|---------|
| 2007-08 | 16-0 | 147-9.2 | 17-29 | .586 | 0-0 | .000 | 5-13 | .385 | 18-18 | 36-2.3 | 9-0 | 7 | 9 | 6 | 0 | 39-2.4 |
| 2008-09 | 20-1 | 215-10.8 | 29-54 | .537 | 0-0 | .000 | 9-34 | .265 | 23-26 | 49-2.5 | 25-1 | 11 | 17 | 8 | 9 | 67-3.4 |
| Career | 36-1 | 362-10.1 | 46-83 | .554 | 0-0 | .000 | 14-47 | .298 | 41-44 | 85-2.4 | 34-1 | 18 | 26 | 14 | 9 | 106-2.9 |

| KITTS' | CAA STA | TISTICS | | | | | | | | | | | | | | |
|---------|---------|---------|-------|------|-------|------|------|------|-------|---------|-------|---|----|-----|----|---------|
| Season | G-GS | Min-Avg | FG-A | Pct | 3FG-A | Pct | FT-A | Pct | OR-DR | Reb-Avg | PF-FO | Α | то | Blk | St | Pts-Avg |
| 2007-08 | 7-0 | 63-9.0 | 10-15 | .667 | 0-0 | .000 | 2-4 | .500 | 9-6 | 15-2.1 | 4-0 | 5 | 1 | 3 | 0 | 22-3.1 |
| 2008-09 | 10-1 | 84-8.4 | 11-15 | .733 | 0-0 | .000 | 3-14 | .214 | 6-9 | 15-1.5 | 7-0 | 1 | 6 | 6 | 4 | 25-2.5 |
| Career | 17-1 | 147-8.6 | 21-30 | .700 | 0-0 | .000 | 5-18 | .278 | 15-15 | 30-1.8 | 11-0 | 6 | 7 | 9 | 4 | 47-2.8 |

2008-09 William & Mary Men's Basketball William and Mary Season Schedule/Results & Leaders (as of Feb 01, 2009) All games

| RECORD: | | OVERALL | | НС | OME | | AWAY | NEUTRAL |
|----------------|-------------------------|---------|---|--------|-----|------|----------------------|----------------------|
| ALL GAM | ES | 6-15 | | 4 | -7 | | 1-8 | 1-0 |
| CONFERE | NCE | 1-10 | | C |)-6 | | 1-4 | 0-0 |
| NON-CON | FERENCE | 5-5 | | 4 | -1 | | 0-4 | 1-0 |
| Date | Opponent | | | Score | | Att. | High Points | High Rebounds |
| 11/14/08 | at Penn State | | | 51-65 | L | 8026 | (15)Sumner, Danny | (6)McCurdy, Sean |
| 11/16/08 | at Ohio University | | | 55-74 | L | 3846 | (12)Sumner, Danny | (5)Sumner, Danny |
| 11/19/08 | NORFOLK STATE | | W | 74-58 | | 2022 | (24)Sumner, Danny | (6)Darnell, Chris |
| | | | | | | | | (6)Stein, Peter |
| 11/22/08 | NAVY | | | 99-102 | LOT | 1867 | (31)Schneider, David | (11)Sumner, Danny |
| 11/25/08 | RADFORD | | W | 73-53 | | 665 | (21)Sumner, Danny | (7)Darnell, Chris |
| 11/28/08 | ^vs South Carolina Stat | e | W | 74-63 | | 1064 | (22)Schneider, David | (7)Darnell, Chris |
| 11/29/08 | ^at Liberty | | | 74-80 | LOT | 934 | (23)Sumner, Danny | (7)Darnell, Chris |
| | · | | | | | | (23)Schneider, David | (7)McDowell, Quinn |
| 12/02/08 | at Loyola | | | 61-64 | L | 1517 | (18)Sumner, Danny | (6)Brown, Kendrix |
| 12/06/08 | *VCU | | | 50-66 | L | 2318 | (18)Sumner, Danny | (11)Stein, Peter |
| 12/20/08 | HAVERFORD | | W | 83-50 | | 971 | (16)Smith, Alex | (8)McDowell, Quinn |
| 12/31/08 | HARVARD | | W | 67-54 | | 2083 | (16)Schneider, David | (10)McDowell, Quinn |
| 01/03/09 | *at Northeastern | | | 44-60 | L | 1023 | (14)Sumner, Danny | (5)Sumner, Danny |
| 1/5/09 | *OLD DOMINION | | | 50-62 | L | 2077 | (17)Schneider, David | (4)Stein, Peter |
| | | | | | | | | (4)McCurdy, Sean |
| 01/07/08 | *at UNC Wilmington | | W | 73-59 | | 3682 | (17)Schneider, David | (4)Schneider, David |
| 1/10/09 | *JAMES MADISON | | | 65-74 | L | 2437 | (16)Sumner, Danny | (8)Sumner, Danny |
| 1/14/09 | *GEORGE MASON | | | 57-61 | L | 2283 | (17)Sumner, Danny | (11)Schneider, David |
| 1/17/09 | *at Delaware | | | 62-71 | L | 2726 | (15)McDowell, Quinn | (9)McDowell, Quinn |
| | | | | | | | | (9)Brown, Kendrix |
| 01/21/09 | *at Hofstra | | | 44-54 | L | 1833 | (18)Schneider, David | (6)Stein, Peter |
| 1/24/09 | *at Drexel | | | 49-62 | L | 2432 | (17)Schneider, David | (5)McDowell, Quinn |
| 1/28/09 | *TOWSON | | | 56-69 | L | 1237 | (19)Sumner, Danny | (7)McCurdy, Sean |
| 1/31/09 | *GEORGIA STATE | | | 51-58 | L | 2241 | (9)Kitts, Marcus | (9)McDowell, Quinn |

* = Conference game

^ = Liberty Thanksgiving Classic (Lynchburg, Va.)

| Attendance Summary | Games | Attend | Avg/Game |
|--------------------|-------|--------|----------|
| Home | 11 | 20201 | 1836 |
| Away | 9 | 26019 | 2891 |
| Neutral | 1 | 1064 | 1064 |
| Total | 21 | 47284 | 2252 |

2008-09 William & Mary Men's Basketball William and Mary Combined Team Statistics (as of Feb 01, 2009) All games

| RECO | RD: | | ov | ERA | LL | Н | IOME | | А | WAY | 7 | | NEU' | ΓRA | ٨L | _ | | | | |
|---------------------|--------|----------|----------|----------|---------|------|--------------------|-------|-----------------|------|------|-------|------|-----|--------|-----|--------------|-----|-----|------------|
| ALL G | AMES | | | 6-15 | | | 4-7 | | | 1-8 | | | - | -0 | | | | | | |
| | ERENCE | | | 1-10 | | | 0-6 | | | 1-4 | | | | -0 | | | | | | |
| NON-C | CONFER | ENCE | | 5-5 | | | 4-1 | | | 0-4 | | | 1 | -0 | | | | | | |
| | 1 | | Tota | | 3-Poi | nt | F-Thro | w | F | Rebo | unds | | | | | | | | | |
| ## Player | ap-as | min avg | | | 3fg-fga | - | | ft% | | def | | avq | pf | dq | а | to | blk | stl | pts | avg |
| 22 Sumner, Danny | | 688 32.8 | <u> </u> | | 42-124 | | 40-70 | .57 | 21 | 71 | 92 | 4.4 | 35 | 0 | 28 | 40 | 11 | 13 | 300 | 14.3 |
| 02 Schneider, David | | 66233.1 | | .33 | 51-166 | .30 | 55-63 | .87 | ′ 12 | 50 | 62 | 3.1 | 57 | 2 | 52 | 24 | | | 276 | 13.8 |
| 20 McDowell, Quinn | 21-6 | 558 26.6 | | .54 | 15-39 | .38 | 34-44 | .77 | 34 | 64 | 98 | 4.7 | 28 | 0 | 21 | 24 | 0 | 14 | 185 | 8.8 |
| 15 Stein, Peter | 21-20 | 505 24.0 | | .40 | 4-16 | | 24-41 | .58 | 30 | 61 | | 4.3 | 58 | 2 | 37 | 48 | | | 114 | 5.4 |
| 04 Smith, Alex | 12-4 | 134 11.2 | 18-40 | .45 | 3-6 | .50 | 18-27 | .66 | 17 | 15 | 32 | 2.7 | 11 | 0 | 3 | 6 | 0 | 3 | 57 | 4.8 |
| 03 Darnell, Chris | 18-12 | 408 22.7 | 27-71 | .38 | 7-33 | .21 | 24-27 | .88 | 31 | 50 | 81 | 4.5 | 39 | 1 | 28 | 28 | 5 | 6 | 85 | 4.7 |
| 24 McCurdy, Sean | 15-10 | 340 22.7 | 25-57 | .43 | 4-16 | .25 | 13-17 | .76 | 7 | 31 | 38 | 2.5 | 32 | 1 | 40 | 44 | 0 | 19 | 67 | 4.5 |
| 01 Brown, Kendrix | 20-13 | 424 21.2 | 24-67 | .35 | 7-22 | .31 | 16-24 | .66 | 18 | 47 | 65 | 3.3 | 40 | 0 | 41 | 32 | 5 | 15 | 71 | 3.6 |
| 45 Kitts, Marcus | 20-1 | 215 10.8 | 29-54 | .53 | 0-0 | .00 | 9-34 | .26 | 23 | 26 | 49 | 2.5 | 25 | 1 | 11 | 18 | 8 | 9 | 67 | 3.4 |
| 12 McFadden, Matt | 20-0 | 295 14.8 | 27-68 | .39 | 10-34 | .29 | 2-9 | .22 | 5 | 19 | 24 | 1.2 | 14 | 0 | 21 | 27 | 2 | 8 | 66 | 3.3 |
| 00 Hess, Steven | 16-0 | 95 5.9 | 9-17 | .52 | 0-0 | .00 | 6-6 | 1.000 | 8 | 8 | 16 | 1.0 | 11 | 0 | 4 | 9 | 6 | 3 | 24 | 1.5 |
| Team | | | | | | | | | 40 | 34 | 74 | | 1 | | | 5 | | | | |
| Total | 21 | 4325 | 464-113 | .40 | 143-456 | .31 | 241-362 | .66 | 246 | 476 | 722 | 34.4 | 351 | 7 | 286 | 305 | 48 | 131 | 131 | 62.5 |
| Opponents | 21 | 4325 | 490-113 | .43 | 145-410 | .352 | 234-340 | .68 | 227 | 488 | 715 | 34.0 | 374 | 9 | 275 | 292 | 81 | 163 | 135 | 64.7 |
| | | | | | | | | | | | | | | | | | | | | |
| TEAM STATISTICS | | W&M | OP | <u>P</u> | | | Date | 0 | Орро | nent | | | | | | ę | Sco | re | | Att. |
| SCORING | | 1312 | 135 | 9 | | | 11/14/0 | | at Pen | | | | | | L | | 51-6 | | |)26 |
| Points per game | | 62.5 | 64. | 7 | | | 11/16/0 | | at Ohi | | | | | | L | | 55-7 | | | 346 |
| Scoring margin | | -2.2 | | - | | | 11/19/0 | - | NORF | OLK | STA | IE | | | w | | 74-5 | | |)22 |
| FIELD GOALS-ATT | 4 | 64-1134 | 490-113 | 1 | | | 11/22/0 11/25/0 | | NAVY RADF | | | | | | L W | | 9-1 73-5 | | | 367 665 |
| Field goal pct | | .409 | .43 | 3 | | ٨ | 11/23/0 | | /s Sou | | | na St | ate | | W | | 74-6 | - | |)64 |
| 3 POINT FG-ATT | | 143-456 | 145-41 | 0 | | | 11/29/0 | - | at Libe | | arom | | alo | | | | 74-8 | - | | 934 |
| 3-point FG pct | | .314 | .35 | 4 | | | 12/02/0 | | at Loy | • | | | | | L | (| 61-6 | 64 | | 517 |
| 3-pt FG made per ga | am | 6.8 | 6. | 9 | | * | 12/06/0 | | /CU | | | | | | L | | 50-6 | - | | 318 |
| FREE THROWS-ATT | | 241-362 | 234-34 | 0 | | | 12/20/0 | - | HAVE | - | | | | | W | | 33-5 | - | | 971 |
| Free throw pct | | .666 | .68 | 8 | | | 12/31/0 | - | | | | | | | w | | 67-5 | | - |)83 |
| F-Throws made per | ga | 11.5 | 11. | 1 | | * | 01/03/0 1/5/09 | | at Nor DLD E | | | J | | | L | | 44-6 50-6 | - | |)23)77 |
| REBOUNDS | - | 722 | 71 | | | * | 01/07/0 | | at UN | | | | | | W | | 73-5 | | - | 582 |
| Rebounds per game |) | 34.4 | 34. | | | * | 1/10/09 | | JAME | | | | | | L | | 35-7 | - | | 137 |
| Rebounding margin | | +0.3 | | - | | * | 1/14/09 | (| GEOF | | | | | | L | Į | 57-6 | 51 | 22 | 283 |
| ASSISTS | | 286 | 27 | 5 | | * | 1/17/09 | a | at Dela | awar | е | | | | L | (| 62-7 | ′1 | 27 | 726 |

| ····· | | | |
|-----------------------|---------|--------|--|
| ASSISTS | 286 | 275 | |
| Assists per game | 13.6 | 13.1 | |
| TURNOVERS | 305 | 292 | |
| Turnovers per game | 14.5 | 13.9 | |
| Turnover margin | -0.6 | - | |
| Assist/turnover ratio | 0.9 | 0.9 | |
| STEALS | 131 | 163 | |
| Steals per game | 6.2 | 7.8 | |
| BLOCKS | 48 | 81 | |
| Blocks per game | 2.3 | 3.9 | |
| ATTENDANCE | 20201 | 27083 | |
| Home games-Avg/Gam | 11-1836 | 9-2891 | |
| Neutral site-Avg/Game | - | 1-1064 | |
| | | | |

| Score by Periods | 1st | 2nd | OT (| OT2 | OT3 | Totals |
|------------------|-----|-----|------|-----|-----|---------------|
| William and Mary | 576 | 689 | 20 | 14 | 13 | 1312 |
| Opponents | 597 | 706 | 20 | 20 | 16 | 1359 |

* 01/21/09

* 1/24/09

* 1/28/09

* 1/31/09

* = Conference game ^ = Liberty Thanksgiving Classic (Lynchburg, Va.)

GEORGIA STATE

at Hofstra

at Drexel

TOWSON

44-54

49-62

56-69

51-58

L

L

L

L

1833

2432

1237

2241

2008-09 William & Mary Men's Basketball William and Mary Team Game-by-Game Comparison (as of Feb 01, 2009) All games

| Opponent | 1st 2nd | Score | Mar | Total FG | FG Pct | 3-Pointers | 3FG Pct Free 1 | Free Throw | FT Pct | Rebou | Inds | Assist | Rebounds Assist T/Over Block | | Steal | Fouls |
|----------------------|-------------|--------|-------------|-----------------------|-----------|-----------------------|-----------------|-------------|-----------------|-------|----------------|--------|------------------------------|-----|-------|-------|
| Penn State | 24/35 27/30 | 51-65 | (14) | 20-52/23-49 | .385/.469 | 7-25/8-20 | .280/.400 | 4-7/11-15 | ωı | 27/32 | (5 | 15/11 | 15/13 | 0/2 | 6/7 | 14/13 |
| Ohio University | 28/30 27/44 | 55-74 | (19) | 21-49/27-55 .429/.491 | .429/.491 | 3-13/8-13 | .231/.615 10-15 | 10-15/12-16 | .667/.750 | 29/31 | (2) | 8/17 | 19/13 | 4/5 | 7/7 | 16/19 |
| NORFOLK STATE | 31/20 43/38 | 74-58 | +16 | 25-47/23-61 | .532/.377 | 10-23/4-15 | .435/.267 14-20 | /8-16 | .700/.500 | 36/30 | + 6 | 18/8 | 18/11 | 2/2 | 5/11 | 13/18 |
| NAVY | 32/29 34/37 | 99-102 | (3) | 35-74/34-75 | .473/.453 | .473/.453 14-34/14-36 | .412/.389 | | .682/.690 | 40/50 | (10) | | 17/18 | 3/4 | 7/7 | 26/21 |
| RADFORD | 30/34 43/19 | 73-53 | | 19-47/20-48 | .404/.417 | 7-20/4-13 | .350/.308 | 28-32/9-11 | .875/.818 | 30/31 | _ | 15/10 | 10/20 | 1/1 | 9/2 | 20/29 |
| South Carolina State | 35/27 39/36 | 74-63 | +11 | 26-54/26-53 | .481/.491 | 10-26/3-12 | .385/.250 | 12-20/8-16 | .600/.500 | 38/29 | +9 | | 13/12 | 2/2 | 3/8 | 18/20 |
| Liberty | 28/28 32/32 | 74-80 | (6) | 27-70/26-63 | .386/.413 | 13-46/5-30 | .283/.167 | | .778/.719 | | | | 20/13 | 2/1 | 4/8 | 27/17 |
| Loyola | 16/29 45/35 | 61-64 | (G) | 22-59/25-57 | .373/.439 | 7-23/4-16 | .304/.250 | 10-18/10-16 | .556/.625 | 34/41 | | | 9/13 | 3/6 | 8/7 | 15/18 |
| VCU | 27/33 23/33 | 50-66 | (16) | 18-55/23-48 | .327/.479 | 4-19/13-26 | .211/.500 | 10-18/7-11 | .556/.636 | 38/30 | _ | | 14/13 | 2/7 | 6/6 | 12/20 |
| HAVERFORD | 40/27 43/23 | 83-50 | +33 | 33-62/22-52 | .532/.423 | 7-23/5-16 | .304/.313 | 10-19/1-2 | .526/.500 | | | | 12/20 | 2/1 | 16/8 | 9/16 |
| HARVARD | 37/28 30/26 | 67-54 | +13 | 24-55/21-60 | .436/.350 | 4-11/7-23 | .364/.304 | 15-21/5-9 | | 50/26 | _ | | 19/12 | 3/7 | 1/11 | 13/16 |
| Northeastern | 22/30 22/30 | 44-60 | (16) | 13-38/22-47 | .342/.468 | 3-13/5-14 | .231/.357 | 15-19/11-15 | .789/.733 | | 5 | 8/9 | 13/9 | 2/4 | 4/8 | 16/18 |
| OLD DOMINION | 23/23 27/39 | 50-62 | (12) | 17-46/22-53 | .370/.415 | 7-18/10-21 | .389/.476 | 9-13/8-12 | .692/.667 | 26/40 | - | | 15/15 | 2/6 | 6/6 | 14/15 |
| UNC Wilmington | 26/30 47/29 | 73-59 | +14 | 27-47/21-55 | .574/.382 | 5-12/11-31 | .417/.355 | 14-16/6-8 | .875/.750 | 24/32 | | | 12/18 | 5/1 | 5/6 | 12/18 |
| JAMES MADISON | 29/29 36/45 | 65-74 | (9) | 21-65/20-42 .323/.476 | .323/.476 | 5-27/7-18 | .185/.389 | 18-23/27-30 | .783/.900 | 39/32 | 7+ | | 15/20 | 2/4 | 10/3 | 25/23 |
| GEORGE MASON | 26/29 31/32 | 57-61 | (4) | 22-60/23-49 | .367/.469 | 6-25/6-16 | .240/.375 | 7-12/9-14 | .583/.643 | 36/36 | • | 9/10 | 13/16 | 1/6 | 7/10 | 14/12 |
| Delaware | 26/31 36/40 | 62-71 | | 21-58/24-55 | .362/.436 | 4-21/8-24 | .190/.333 | 16-23/15-22 | .696/.682 | 44/34 | +10 | | 11/7 | 0/1 | 3/7 | 22/18 |
| Hofstra | 17/15 27/39 | 44-54 | (10) | 14-48/19-52 | .292/.365 | 7-19/8-19 | .368/.421 | 9-13/8-13 | | 26/42 | (16) | 13/12 | 14/17 | 5/9 | 8/8 | 14/14 |
| Drexel | 25/33 24/29 | 49-62 | (13) | 19-53/22-46 | .358/.478 | 7-19/7-18 | .368/.389 | 4-9/11-14 | .444/.786 | 26/34 | (8) | 1 | 9/12 | 3/8 | 5/6 | 17/16 |
| TOWSON | 36/37 20/32 | 56-69 | (13) | (13) 20-44/26-62 | .455/.419 | 8-17/2-11 | .471/.182 | 8-20/15-19 | .400/.789 | 30/39 | (9) | 13/13 | 22/13 | 3/3 | 6/15 | 16/17 |
| GEORGIA STATE | 18/20 33/38 | 51-58 | (7) | 20-51/21-49 | .392/.429 | 5-22/6-18 | .227/.333 | 6-13/10-20 | .462/.500 38/33 | 38/33 | " თ | 10/12 | 15/7 | 1/1 | 5/12 | 18/16 |
| | | | , , , | | | | | | | | | | | | | |

Note: Game totals are displayed in the format TEAM/OPPONENT for each category

2008-09 William & Mary Men's Basketball William and Mary Season Schedule/Results & Leaders (as of Feb 01, 2009) Conference games

| RECORD: | | OVERALL | | HO | OME | | AWAY | NEUTRAL |
|----------------|--------------------|---------|---|-------|-----|------|----------------------|---------------------|
| ALL GAMES | | 1-10 | | (| 0-6 | | 1-4 | 0-0 |
| CONFERENC | CE | 1-10 | | (| 0-6 | | 1-4 | 0-0 |
| NON-CONFE | ERENCE | 0-0 | | (| 0-0 | | 0-0 | 0-0 |
| Date | Opponent | | | Score | | Att. | High Points | High Rebounds |
| 12/06/08 | *VCU | | | 50-66 | L | 2318 | (18)Sumner, Danny | (11)Stein, Peter |
| 01/03/09 | *at Northeastern | | | 44-60 | L | 1023 | (14)Sumner, Danny | (5)Sumner, Danny |
| 1/5/09 | *OLD DOMINION | | | 50-62 | L | 2077 | (17)Schneider, David | (4)Stein, Peter |
| | | | | | | | | (4)McCurdy, Sean |
| 01/07/08 | *at UNC Wilmington | | W | 73-59 | | 3682 | (17)Schneider, David | (4)Schneider, David |
| 1/10/09 | *JAMES MADISON | | | 65-74 | L | 2437 | (16)Sumner, Danny | (8)Sumner, Danny |
| 1/14/09 | *GEORGE MASON | | | 57-61 | L | 2283 | (17)Sumner, Danny | (11)Schneider, Dav |
| 1/17/09 | *at Delaware | | | 62-71 | L | 2726 | (15)McDowell, Quinn | (9)McDowell, Quin |
| | | | | | | | | (9)Brown, Kendrix |
| 01/21/09 | *at Hofstra | | | 44-54 | L | 1833 | (18)Schneider, David | (6)Stein, Peter |
| 1/24/09 | *at Drexel | | | 49-62 | L | 2432 | (17)Schneider, David | (5)McDowell, Quin |
| 1/28/09 | *TOWSON | | | 56-69 | L | 1237 | (19)Sumner, Danny | (7)McCurdy, Sean |
| 1/31/09 | *GEORGIA STATE | | | 51-58 | L | 2241 | (9)Kitts, Marcus | (9)McDowell, Quin |

* = Conference game

^ = Liberty Thanksgiving Classic (Lynchburg, Va.)

| Attendance Summary | Games | Attend | Avg/Game |
|--------------------|-------|--------|----------|
| Home | 6 | 12593 | 2099 |
| Away | 5 | 11696 | 2339 |
| Neutral | 0 | 0 | 0 |
| Total | 11 | 24289 | 2208 |

2008-09 William & Mary Men's Basketball William and Mary Combined Team Statistics (as of Feb 01, 2009) Conference games

| | RECO | RD: | | OV | ERA | LL | Н | OME | | А | WAY | | | NEUT | ΓRA | L | _ | | | | |
|-----------------|------------------|----------------------|---------|----------|------------|---------|-----|---------|-------|-----|-------|------|------|------|-----|-----|-----|-----|-----|-----|------|
| | ALL G | AMES | | | 1-10 | | | 0-6 | | | 1-4 | | | 0- | -0 | | | | | | |
| | CONFI | ERENCE | Ξ | | 1-10 | | | 0-6 | | | 1-4 | | | 0- | -0 | | | | | | |
| | NON-C | CONFER | RENCE | | 0-0 | | | 0-0 | | | 0-0 | | | 0- | -0 | | | | | | |
| | | | | Tota | | 3-Poi | int | F-Thro | | | Rebou | Inde | | | | | | | | | |
| ## | Player | ap-as | min av | | | 3fg-fga | - | | ft% | off | | | ava | pf | da | а | to | hlk | stl | pts | avg |
| <u>##</u> 02 | Schneider, David | <u>90-93</u> 10-9 | | 9 41-125 | .32 | | | 20-24 | .83 | 9 | 28 | 37 | 3.7 | 29 | 1 | 14 | 11 | 1 | 13 | 101 | 12.1 |
| | , | | | 9 40-129 | | 17-61 | - | 23-33 | .69 | 8 | 31 | 39 | 3.5 | 17 | 0 | 17 | 19 | 7 | 5 | 120 | 10.9 |
| 22 | , , | | | | - | - | | | | - | | | | 17 | 0 | 17 | | / | - | | |
| 20 | McDowell, Quinn | 11-6 | | 5 37-68 | .54 | - | | 18-25 | .72 | 16 | 36 | 52 | 4.7 | 17 | 0 | 11 | 14 | 0 | 9 | 102 | 9.3 |
| 15 | Stein, Peter | 11-10 | 262 23. | 8 18-59 | .30 | 2-6 | .33 | 7-21 | .33 | 20 | 29 | 49 | 4.5 | 29 | 1 | 18 | 26 | 4 | 4 | 45 | 4.1 |
| 01 | Brown, Kendrix | 11-6 | 228 20. | 7 15-38 | .39 | 4-13 | .30 | 10-11 | .90 | 10 | 18 | 28 | 2.5 | 24 | 0 | 19 | 17 | 2 | 9 | 44 | 4.0 |
| 24 | McCurdy, Sean | 11-7 | 227 20. | 6 15-39 | .38 | 2-10 | .20 | 10-13 | .76 | 3 | 21 | 24 | 2.2 | 23 | 1 | 21 | 30 | 0 | 13 | 42 | 3.8 |
| 03 | Darnell, Chris | 8-2 | 139 17. | 4 9-28 | .32 | 0-8 | .00 | 11-13 | .84 | 12 | 18 | 30 | 3.8 | 15 | 0 | 3 | 10 | 1 | 2 | 29 | 3.6 |
| 04 | Smith, Alex | 10-4 | 106 10. | 6 10-29 | .34 | 2-5 | .40 | 9-15 | .60 | 11 | 10 | 21 | 2.1 | 8 | 0 | 3 | 5 | 0 | 1 | 31 | 3.1 |
| 12 | McFadden, Matt | 10-0 | 11611. | 6 11-28 | .39 | 5-15 | .33 | 1-6 | .16 | 2 | 7 | 9 | 0.9 | 6 | 0 | 7 | 8 | 0 | 3 | 28 | 2.8 |
| 45 | Kitts, Marcus | 10-1 | 84 8. | 4 11-15 | .73 | 0-0 | .00 | 3-14 | .21 | 6 | 9 | 15 | 1.5 | 7 | 0 | 1 | 6 | 6 | 4 | 25 | 2.5 |
| 00 | Hess, Steven | 9-0 | 66 7. | 3 5-7 | .71 | 0-0 | .00 | 4-4 | 1.000 | 3 | 5 | 8 | 0.9 | 5 | 0 | 3 | 4 | 5 | 2 | 14 | 1.6 |
| | Team | | | | | | | | | 20 | 18 | 38 | | | | | 3 | | | | |
| | Total | 11 | 2200 | 212-565 | .37 | 61-212 | .28 | 116-179 | .64 | 120 | 230 | 3503 | 31.8 | 180 | 3 | 117 | 153 | 26 | 65 | 601 | 54.6 |
| | Opponents | 11 | 2200 | 243-558 | .43 | 83-216 | .38 | 127-178 | .71 | 115 | 267 | 3823 | 34.7 | 187 | 4 | 150 | 147 | 50 | 87 | 696 | 63.3 |

| TEAM STATISTICS | W&M | OPP | Date |
|-----------------------|---------|---------|------------------------|
| SCORING | 601 | 696 | * 12/06/0 |
| Points per game | 54.6 | 63.3 | * 01/03/0 |
| Scoring margin | -8.6 | - | * 1/5/09 * 01/07/0 |
| FIELD GOALS-ATT | 212-565 | 243-558 | * 01/07/0 * 1/10/09 |
| Field goal pct | .375 | .435 | * 1/14/09 |
| 3 POINT FG-ATT | 61-212 | 83-216 | * 1/17/09 |
| 3-point FG pct | .288 | .384 | * 01/21/0 |
| 3-pt FG made per gam | 5.5 | 7.5 | * 1/24/09 |
| FREE THROWS-ATT | 116-179 | 127-178 | * 1/28/09 |
| Free throw pct | .648 | .713 | * 1/31/09 |
| F-Throws made per ga | 10.5 | 11.5 | * = Confei |
| REBOUNDS | 350 | 382 | ^ = Liberty |
| Rebounds per game | 31.8 | 34.7 | |
| Rebounding margin | -2.9 | - | |
| ASSISTS | 117 | 150 | |
| Assists per game | 10.6 | 13.6 | |
| TURNOVERS | 153 | 147 | |
| Turnovers per game | 13.9 | 13.4 | |
| Turnover margin | -0.5 | - | |
| Assist/turnover ratio | 0.8 | 1.0 | |
| STEALS | 65 | 87 | |
| Steals per game | 5.9 | 7.9 | |
| BLOCKS | 26 | 50 | |
| Blocks per game | 2.4 | 4.5 | |
| ATTENDANCE | 12593 | 11696 | |
| Home games-Avg/Gam | 6-2099 | 5-2339 | |
| Neutral site-Avg/Game | - | 0-0 | |

| 12/06/08 | VCU | L | 50-66 | 2318 |
|----------|-------------------|---|-------|------|
| 01/03/09 | at Northeastern | L | 44-60 | 1023 |
| 1/5/09 | OLD DOMINION | L | 50-62 | 2077 |
| 01/07/08 | at UNC Wilmington | W | 73-59 | 3682 |
| 1/10/09 | JAMES MADISON | L | 65-74 | 2437 |
| 1/14/09 | GEORGE MASON | L | 57-61 | 2283 |
| 1/17/09 | at Delaware | L | 62-71 | 2726 |
| 01/21/09 | at Hofstra | L | 44-54 | 1833 |
| 1/24/09 | at Drexel | L | 49-62 | 2432 |
| 1/28/09 | TOWSON | L | 56-69 | 1237 |
| 1/31/09 | GEORGIA STATE | L | 51-58 | 2241 |

Score

Att.

* = Conference game

^ = Liberty Thanksgiving Classic (Lynchburg, Va.)

Opponent

| Score by Periods | 1st | 2nd | Totals |
|------------------|-----|-----|---------------|
| William and Mary | 275 | 326 | 601 |
| Opponents | 310 | 386 | 696 |

2008-09 William & Mary Men's Basketball William and Mary Team Game-by-Game Comparison (as of Feb 01, 2009) Conference games

| Opponent | 1st 2nd | Score | Mar | 1st 2nd Score Mar Total FG FG Pct 3-Pointers 3FG Pct Free Throw FT Pct Rebounds Assist T/Over Block Steal Fouls | FG Pct | 3-Pointers | 3FG Pct | Free Throw | FT Pct | Rebou | spur | Assist | T/Over | Block | Steal | Fouls |
|----------------|-------------------|-------|------|---|-----------|-------------------|----------------|---------------------|-------------------|-------|------|------------------|--------|-------|-------|-------|
| VCU | 27/33 23/33 | 50-66 | (16) | 27/33 23/33 50-66 (16) 18-55/23-48 .327/.479 4-19/13-26 .211/.500 10-18/7-11 .556/.636 38/30 +8 | .327/.479 | 4-19/13-26 | .211/.500 | 10-18/7-11 | .556/.636 | 38/30 | +8 | 13/15 | 14/13 | 2/7 | 6/6 | 12/20 |
| Northeastern | 22/30 22/30 44-60 | 44-60 | (16) | 13-38/22-47 | .342/.468 | 3-13/5-14 | .231/.357 | 15-19/11-15 | .789/.733 | 23/30 | ٦ | 8/9 | 13/9 | 2/4 | 4/8 | 16/18 |
| OLD DOMINION | 23/23 27/39 50-62 | | (12) | 17-46/22-53 | .370/.415 | 7-18/10-21 | .389/.476 | 9-13/8-12 | .692/.667 | 26/40 | (14) | 8/17 | 15/15 | 2/6 | 6/6 | 14/15 |
| UNC Wilmington | 26/30 47/29 73-59 | | +14 | 27-47/21-55 | .574/.382 | 5-12/11-31 | .417/.355 | 14-16/6-8 | .875/.750 | 24/32 | 8) | 14/15 | 12/18 | 5/1 | 5/6 | 12/18 |
| JAMES MADISON | 29/29 36/45 65-74 | | (9) | 21-65/20-42 | .323/.476 | 5-27/7-18 | .185/.389 | 18-23/27-30 | .783/.900 | 39/32 | +7 | 11/15 | 15/20 | 2/4 | 10/3 | 25/23 |
| GEORGE MASON | 26/29 31/32 57-61 | | (4) | (4) 22-60/23-49 .367/.469 6-25/6-16 .240/.375 7-12/9-14 .583/.643 36/36 - 9/10 13/16 | .367/.469 | 6-25/6-16 | .240/.375 | 7-12/9-14 | .583/.643 | 36/36 | ı | - 9/10 13/16 1/6 | 13/16 | 1/6 | 7/10 | 14/12 |
| Delaware | 26/31 36/40 62-71 | | (9) | 21-58/24-55 | .362/.436 | 4-21/8-24 | .190/.333 | 16-23/15-22 | .696/.682 | 44/34 | +10 | 8/15 | 11/7 | 0/1 | 3/7 | 22/18 |
| Hofstra | 17/15 27/39 44-54 | | (10) | (10) 14-48/19-52 .292/.365 | .292/.365 | 7-19/8-19 | .368/.421 | .368/.421 9-13/8-13 | .692/.615 | 26/42 | (16) | 13/12 | 14/17 | 5/9 | 8/8 | 14/14 |
| Drexel | 25/33 24/29 49-62 | 49-62 | (13) | (13) 19-53/22-46 .358/.478 | .358/.478 | 7-19/7-18 | .368/.389 | .368/.389 4-9/11-14 | .444/.786 | 26/34 | (8) | 10/17 | 9/12 | 3/8 | 5/6 | 17/16 |
| TOWSON | 36/37 20/32 | 56-69 | (13) | (13) 20-44/26-62 .455/.419 8-17/2-11 | .455/.419 | | .471/.182 8-20 | 8-20/15-19 | 0/15-19 .400/.789 | 30/39 | (9) | 13/13 | 22/13 | 3/3 | 6/15 | 16/17 |
| GEORGIA STATE | 18/20 33/38 51-58 | | 5 | (7) 20-51/21-49 .392/.429 5-22/6-18 .227/.333 6-13/10-20 .462/.500 38/33 +5 10/12 | .392/.429 | 5-22/6-18 | .227/.333 | 6-13/10-20 | .462/.500 | 38/33 | ÷ | 10/12 | 15/7 | 1/1 | 5/12 | 18/16 |
| | | | | | | | | | | | | | | | | |

Note: Game totals are displayed in the format TEAM/OPPONENT for each category

2008-09 William & Mary Men's Basketball William and Mary Team Game-by-Game (as of Feb 01, 2009) All games

TEAM STATISTICS

| | | | | Total | | 3-Point | ers | Free throws | | Rebounds | | | | | | | | |
|------------------------|----------|--------|-----|----------|------|---------|------|-------------|------|----------|-----|----------|-----|-----|-----|-----------------|-------|-----------|
| Opponent | Date | Score | | fg-fga | pct | 3fg-fga | pct | ft-fta | pct | off | def | tot avg | pf | а | t/o | blk | stl | pts avg |
| at Penn State | 11/14/ | 51-65 | L | 20-52 | .38 | 7-25 | .28 | 4-7 | .57 | 9 | 18 | 27 27.0 | 14 | 15 | 15 | 0 | 6 | 51 51.0 |
| at Ohio University | 11/16/ | 55-74 | L | 21-49 | .42 | 3-13 | .23 | 10-15 | .66 | 9 | 20 | 29 28.0 | 16 | 8 | 19 | 4 | 7 | 55 53.0 |
| NORFOLK STATE | 11/19/ | 74-58 | W | 25-47 | .53 | 10-23 | .43 | 14-20 | .70 | 7 | 29 | 36 30.7 | 13 | 18 | 18 | 2 | 5 | 74 60.0 |
| NAVY | 11/22/ | 99-102 | Lot | 35-74 | .47 | 14-34 | .41 | 15-22 | .68 | 8 | 32 | 40 33.0 | 26 | 20 | 17 | 3 | 7 | 99 69.8 |
| RADFORD | 11/25/ | 73-53 | W | 19-47 | .40 | 7-20 | .35 | 28-32 | .87 | 8 | 22 | 30 32.4 | 20 | 15 | 10 | 1 | 9 | 73 70.4 |
| vs South Carolina Stat | t 11/28/ | 74-63 | W | 26-54 | .48 | 10-26 | .38 | 12-20 | .60 | 13 | 25 | 38 33.3 | 18 | 18 | 13 | 2 | 3 | 74 71.0 |
| at Liberty | 11/29/ | 74-80 | Lot | 27-70 | .38 | 13-46 | .28 | 7-9 | .77 | 23 | 26 | 49 35.6 | 27 | 23 | 20 | 2 | 4 | 74 71.4 |
| at Loyola | 12/02/ | 61-64 | L | 22-59 | .37 | 7-23 | .30 | 10-18 | .55 | 16 | 18 | 34 35.4 | 15 | 15 | 9 | 3 | 8 | 61 70.1 |
| VCU | 12/06/ | 50-66 | L | 18-55 | .32 | 4-19 | .21 | 10-18 | .55 | 17 | 21 | 38 35.7 | 12 | 13 | 14 | 2 | 6 | 50 67.9 |
| HAVERFORD | 12/20/ | 83-50 | W | 33-62 | .53 | 7-23 | .30 | 10-19 | .52 | 16 | 23 | 39 36.0 | 9 | 23 | 12 | 2 | 16 | 83 69.4 |
| HARVARD | 12/31/ | 67-54 | W | 24-55 | .43 | 4-11 | .36 | 15-21 | .71 | 17 | 33 | 50 37.3 | 13 | 14 | 19 | 3 | 1 | 67 69.2 |
| at Northeastern | 01/03/ | 44-60 | L | 13-38 | .34 | 3-13 | .23 | 15-19 | .78 | 5 | 18 | 23 36.1 | 16 | 8 | 13 | 2 | 4 | 44 67.1 |
| OLD DOMINION | 1/5/09 | 50-62 | L | 17-46 | .37 | 7-18 | .38 | 9-13 | .69 | 7 | 19 | 26 35.3 | 14 | 8 | 15 | 2 | 6 | 50 65.8 |
| at UNC Wilmington | 01/07/ | 73-59 | W | 27-47 | .57 | 5-12 | .41 | 14-16 | .87 | 5 | 19 | 24 34.5 | 12 | 14 | 12 | 5 | 5 | 73 66.3 |
| JAMES MADISON | 1/10/0 | 65-74 | L | 21-65 | .32 | 5-27 | .18 | 18-23 | .78 | 19 | 20 | 39 34.8 | 25 | 11 | 15 | 2 | 10 | 65 66.2 |
| GEORGE MASON | 1/14/0 | 57-61 | L | 22-60 | .36 | 6-25 | .24 | 7-12 | .58 | 14 | 22 | 36 34.9 | 14 | 9 | 13 | 1 | 7 | 57 65.6 |
| at Delaware | 1/17/0 | 62-71 | L | 21-58 | .36 | 4-21 | .19 | 16-23 | .69 | 18 | 26 | 44 35.4 | 22 | 8 | 11 | 0 | 3 | 62 65.4 |
| at Hofstra | 01/21/ | 44-54 | L | 14-48 | .29 | 7-19 | .36 | 9-13 | .69 | 9 | 17 | 26 34.9 | 14 | 13 | 14 | 5 | 8 | 44 64.2 |
| at Drexel | 1/24/0 | 49-62 | L | 19-53 | .35 | 7-19 | .36 | 4-9 | .44 | 8 | 18 | 26 34.4 | 17 | 10 | 9 | 3 | 5 | 49 63.4 |
| TOWSON | 1/28/0 | 56-69 | L | 20-44 | .45 | 8-17 | .47 | 8-20 | .40 | 8 | 22 | 30 34.2 | 16 | 13 | 22 | 3 | 6 | 56 63.0 |
| GEORGIA STATE | 1/31/0 | 51-58 | L | 20-51 | .39 | 5-22 | .22 | 6-13 | .46 | 10 | 28 | 38 34.4 | 18 | 10 | 15 | 1 | 5 | 51 62.5 |
| William and Mary | | 1312 | | 464-1134 | .409 | 143-456 | .314 | 241-362 | .666 | 246 | 476 | 722 34.4 | 351 | 286 | 305 | 48 | 131 | 1312 62.5 |
| Opponents | | 1359 | | 490-1131 | .433 | 145-410 | .354 | 234-340 | .688 | 227 | 488 | 715 34.0 | 374 | 275 | 292 | 81 ⁻ | 163 - | 1359 64.7 |

Games played: 21 Points/game: 62.5 FG Pct: 40.9 3FG Pct: 31.4 FT Pct: 66.6 Rebounds/game: 34.4 Assists/game: 13.6 Turnovers/game: 14.5 Assist/turnover ratio: 0.9 Steals/game: 6.2 Blocks/game: 2.3

2008-09 William & Mary Men's Basketball William and Mary Game-by-Game Points-Rebounds-Assists (as of Feb 01, 2009) All games

| | | | | 00 | 01 | 02 | 03 | 04 | 12 | 15 |
|-------------------------|----------|-------|----|------------|-----------|------------|-----------|-------------|-----------|------------|
| Opponent | Date | Score | Н | IESS,STEVE | BROWN,KEN | SCHNEIDER, | DARNELL,C | SMITH, ALEX | MCFADDEN, | STEIN,PETE |
| at Penn State | 11/14/08 | 51-65 | L | 2-0-0 | 2-0-0 | 9-0-1 | 6-2-3 | DNP | 0-0-0 | 8-5-3 |
| at Ohio University | 11/16/08 | 55-74 | L | 0-0-0 | 0-3-5 | 5-2-0 | 4-3-0 | DNP | 6-0-0 | 2-3-1 |
| NORFOLK STATE | 11/19/08 | 74-58 | w | DNP | 8-4-3 | 20-1-6 | 2-6-6 | DNP | 8-3-0 | 8-6-1 |
| NAVY | 11/22/08 | 99-10 | LO | 0-0-1 | 1-6-5 | 31-3-4 | 4-5-1 | DNP | 5-2-5 | 11-4-1 |
| RADFORD | 11/25/08 | 73-53 | w | 6-3-0 | 2-4-1 | 16-0-6 | 14-7-3 | DNP | 1-2-0 | 8-2-3 |
| vs South Carolina State | 11/28/08 | 74-63 | w | 2-1-0 | 3-5-4 | 22-5-4 | 3-7-2 | DNP | 2-2-4 | 2-3-0 |
| at Liberty | 11/29/08 | 74-80 | LO | DNP | 1-4-1 | 23-5-7 | 8-7-4 | DNP | 0-2-2 | 0-4-0 |
| at Loyola | 12/02/08 | 61-64 | L | 0-0-0 | 7-6-1 | 2-0-2 | 0-2-0 | DNP | 2-1-2 | 16-5-3 |
| VCU | 12/06/08 | 50-66 | L | DNP | 2-3-2 | 10-4-4 | 8-5-2 | DNP | 0-0-0 | 9-11-1 |
| HAVERFORD | 12/20/08 | 83-50 | W | 0-4-0 | DNP | 11-4-5 | 4-5-4 | 16-4-0 | 7-2-1 | 10-2-2 |
| HARVARD | 12/31/08 | 67-54 | W | DNP | 3-5-2 | 16-5-3 | 11-7-2 | 10-7-0 | 7-1-0 | 4-8-5 |
| at Northeastern | 01/03/09 | 44-60 | L | DNP | 3-0-0 | 2-2-2 | 0-3-0 | 2-2-1 | 0-0-0 | 6-4-1 |
| OLD DOMINION | 1/5/09 | 50-62 | L | 0-2-1 | 0-2-0 | 17-3-0 | DNP | 6-2-0 | 2-1-1 | 2-4-1 |
| at UNC Wilmington | 01/07/08 | 73-59 | w | 2-2-1 | 7-1-1 | 17-4-0 | DNP | 9-2-1 | 2-2-3 | 4-2-2 |
| JAMES MADISON | 1/10/09 | 65-74 | L | 2-0-0 | 10-6-0 | 11-3-2 | DNP | 6-7-0 | 0-0-0 | 7-4-2 |
| GEORGE MASON | 1/14/09 | 57-61 | L | 0-0-0 | 7-3-0 | 15-11-2 | 4-2-0 | 2-1-0 | 0-1-0 | 0-5-4 |
| at Delaware | 1/17/09 | 62-71 | L | 4-4-0 | 4-9-3 | 6-4-1 | 10-6-0 | 2-1-0 | 7-1-0 | 4-5-1 |
| at Hofstra | 01/21/09 | 44-54 | L | 0-0-0 | 2-0-3 | 18-2-0 | 2-2-0 | 3-3-0 | DNP | 6-6-2 |
| at Drexel | 1/24/09 | 49-62 | L | 4-0-0 | 2-2-4 | 17-2-2 | 0-3-0 | 0-0-0 | 3-2-1 | 3-2-1 |
| TOWSON | 1/28/09 | 56-69 | L | 0-0-0 | 1-1-5 | DNP | 0-1-1 | 1-2-0 | 6-0-1 | 4-4-3 |
| GEORGIA STATE | 1/31/09 | 51-58 | L | 2-0-1 | 6-1-1 | 8-2-1 | 5-8-0 | 0-1-1 | 8-2-1 | 0-2-0 |

| | | | 20 | 22 | 24 | 45 |
|-------------------------|----------|-----------------|----------|---------------|-----------|------------|
| Opponent | Date | Score M | ICDOWELL | , SUMNER,DA I | MCCURDY,S | KITTS,MARC |
| at Penn State | 11/14/08 | 51-65 L | 5-2-1 | 15-5-0 | 2-6-7 | 2-4-0 |
| at Ohio University | 11/16/08 | 55-74 L | 11-4-0 | 12-5-0 | 10-2-1 | 5-4-1 |
| NORFOLK STATE | 11/19/08 | 74-58 w | 2-2-0 | 24-5-1 | DNP | 2-3-1 |
| NAVY | 11/22/08 | 99-10 LO | 13-5-1 | 30-11-1 | DNP | 4-2-1 |
| RADFORD | 11/25/08 | 73-53 w | 3-1-1 | 21-6-1 | DNP | 2-3-0 |
| vs South Carolina State | 11/28/08 | 74-63 w | 9-3-0 | 20-5-1 | DNP | 11-4-3 |
| at Liberty | 11/29/08 | 74-80 LO | 11-7-4 | 23-6-3 | DNP | 8-6-2 |
| at Loyola | 12/02/08 | 61-64 L | 7-4-0 | 18-4-3 | 3-3-3 | 6-4-1 |
| VCU | 12/06/08 | 50-66 L | 1-3-2 | 18-1-1 | 0-2-1 | 2-2-0 |
| HAVERFORD | 12/20/08 | 83-50 w | 9-8-2 | 14-3-1 | 10-3-8 | 2-2-0 |
| HARVARD | 12/31/08 | 67-54 w | 13-10-1 | 3-3-0 | DNP | 0-2-1 |
| at Northeastern | 01/03/09 | 44-60 L | 12-4-1 | 14-5-1 | 5-1-2 | 0-0-0 |
| OLD DOMINION | 1/5/09 | 50-62 L | 7-3-0 | 3-1-1 | 13-4-4 | 0-1-0 |
| at UNC Wilmington | 01/07/08 | 73-59 w | 12-3-1 | 7-3-2 | 9-3-3 | 4-0-0 |
| JAMES MADISON | 1/10/09 | 65-74 L | 8-5-1 | 16-8-1 | 3-0-5 | 2-1-0 |
| GEORGE MASON | 1/14/09 | 57-61 L | 8-3-1 | 17-2-1 | 2-4-0 | 2-2-1 |
| at Delaware | 1/17/09 | 62-71 L | 15-9-0 | 10-3-3 | 0-0-0 | DNP |
| at Hofstra | 01/21/09 | 44-54 L | 8-2-3 | 5-4-2 | 0-1-3 | 0-0-0 |
| at Drexel | 1/24/09 | 49-62 L | 10-5-0 | 3-2-0 | 4-2-2 | 3-2-0 |
| TOWSON | 1/28/09 | 56-69 L | 16-6-0 | 19-5-2 | 6-7-1 | 3-2-0 |
| GEORGIA STATE | 1/31/09 | 51-58 L | 5-9-2 | 8-5-3 | 0-0-0 | 9-5-0 |

2008-09 William & Mary Men's Basketball William and Mary Season Box - Average per 40 Minutes (as of Feb 01, 2009) All games

| ## | Player | min | fgm | fga | pct | 3fgm | 3fga | pct | ftm | fta | pct | oreb | dreb | treb | pf | а | to | blk | stl | pts |
|----|------------------|-----|------|------|------|------|------|------|------|------|------|------|------|------|------|-----|-----|-----|-----|------|
| 01 | Brown, Kendrix | 40 | 2.3 | 6.3 | .358 | 0.7 | 2.1 | .318 | 1.5 | 2.3 | .667 | 1.7 | 4.4 | 6.1 | 3.8 | 3.9 | 3.0 | 0.5 | 1.4 | 6.7 |
| 03 | Darnell, Chris | 40 | 2.6 | 7.0 | .380 | 0.7 | 3.2 | .212 | 2.4 | 2.6 | .889 | 3.0 | 4.9 | 7.9 | 3.8 | 2.7 | 2.7 | 0.5 | 0.6 | 8.3 |
| 00 | Hess, Steven | 40 | 3.8 | 7.2 | .529 | 0.0 | 0.0 | .000 | 2.5 | 2.5 | 1.00 | 3.4 | 3.4 | 6.7 | 4.6 | 1.7 | 3.8 | 2.5 | 1.3 | 10.1 |
| 45 | Kitts, Marcus | 40 | 5.4 | 10.0 | .537 | 0.0 | 0.0 | .000 | 1.7 | 6.3 | .265 | 4.3 | 4.8 | 9.1 | 4.7 | 2.0 | 3.3 | 1.5 | 1.7 | 12.5 |
| 24 | McCurdy, Sean | 40 | 2.9 | 6.7 | .439 | 0.5 | 1.9 | .250 | 1.5 | 2.0 | .765 | 0.8 | 3.6 | 4.5 | 3.8 | 4.7 | 5.2 | 0.0 | 2.2 | 7.9 |
| 20 | McDowell, Quinn | 40 | 4.9 | 9.0 | .540 | 1.1 | 2.8 | .385 | 2.4 | 3.2 | .773 | 2.4 | 4.6 | 7.0 | 2.0 | 1.5 | 1.7 | 0.0 | 1.0 | 13.3 |
| 12 | McFadden, Matt | 40 | 3.7 | 9.2 | .397 | 1.4 | 4.6 | .294 | 0.3 | 1.2 | .222 | 0.7 | 2.6 | 3.3 | 1.9 | 2.8 | 3.7 | 0.3 | 1.1 | 8.9 |
| 02 | Schneider, David | 40 | 5.1 | 15.3 | .336 | 3.1 | 10.0 | .307 | 3.3 | 3.8 | .873 | 0.7 | 3.0 | 3.7 | 3.4 | 3.1 | 1.5 | 0.1 | 1.8 | 16.7 |
| 04 | Smith, Alex | 40 | 5.4 | 11.9 | .450 | 0.9 | 1.8 | .500 | 5.4 | 8.1 | .667 | 5.1 | 4.5 | 9.6 | 3.3 | 0.9 | 1.8 | 0.0 | 0.9 | 17.0 |
| 15 | Stein, Peter | 40 | 3.4 | 8.5 | .402 | 0.3 | 1.3 | .250 | 1.9 | 3.2 | .585 | 2.4 | 4.8 | 7.2 | 4.6 | 2.9 | 3.8 | 0.7 | 1.0 | 9.0 |
| 22 | Sumner, Danny | 40 | 6.3 | 15.9 | .398 | 2.4 | 7.2 | .339 | 2.3 | 4.1 | .571 | 1.2 | 4.1 | 5.3 | 2.0 | 1.6 | 2.3 | 0.6 | 0.8 | 17.4 |
| | Total | 40 | 21.5 | 52.4 | .409 | 6.6 | 21.1 | .314 | 11.1 | 16.7 | .666 | 11.4 | 22.0 | 33.4 | 16.2 | 13. | 14. | 2.2 | 6.1 | 60.7 |
| | Opponents | 40 | 22.7 | 52.3 | .433 | 6.7 | 19.0 | .354 | 10.8 | 15.7 | .688 | 10.5 | 22.6 | 33.1 | 17.3 | 12. | 13. | 3.7 | 7.5 | 62.8 |

Note: All statistics are pro-rated based on an average per 40-minute game.

2008-09 William & Mary Men's Basketball William and Mary Combined Team Statistics (as of Feb 01, 2009) Home games

| | DECO | DD | | | | | T | T | | | | *** | | | NIELU | | Ŧ | | | | | |
|----|------------------|--------|-------|-----|----------|------|---------|------|---------|-----|-----|-------|------|------|-------|----|-----|-----|-----|-----|-----|------|
| | RECO | | | | <u> </u> | ERAI | | H | | | A | WAY | | | NEUT | | L | _ | | | | |
| | ALL G | | _ | | | 4-7 | | | 4-7 | | | 0-0 | | | - | -0 | | | | | | |
| | | ERENCE | | | | 0-6 | | | 0-6 | | | 0-0 | | | 0- | | | | | | | |
| | NON-C | CONFER | RENCE | | | 4-1 | | | 4-1 | | | 0-0 | | | 0- | -0 | | | | | | |
| | | | r | | | | | | | | | | | | | | | | | | | |
| | | | | | Total | | 3-Poi | int | F-Thro | w | F | Rebou | unds | | | | | | | | | |
| ## | Player | gp-gs | min a | avg | fg-fga | fg% | 3fg-fga | 3fg% | ft-fta | ft% | off | def | tot | avg | pf | dq | а | to | blk | stl | pts | avg |
| 22 | Sumner, Danny | 11-11 | 3673 | 3.4 | 63-152 | .41 | 24-69 | .34 | 23-39 | .59 | 11 | 39 | 50 | 4.5 | 22 | 0 | 13 | 22 | 5 | 9 | 173 | 15.7 |
| 02 | Schneider, David | 10-10 | 3493 | 4.9 | 48-139 | .34 | 27-90 | .30 | 32-35 | .91 | 8 | 28 | 36 | 3.6 | 23 | 0 | 33 | 11 | 2 | 18 | 155 | 15.5 |
| 20 | McDowell, Quinn | 11-3 | 2862 | 6.0 | 29-61 | .47 | 7-21 | .33 | 20-27 | .74 | 17 | 38 | 55 | 5.0 | 15 | 0 | 11 | 15 | 0 | 6 | 85 | 7.7 |
| 04 | Smith, Alex | 7-3 | 85 1 | 2.1 | 12-26 | .46 | 1-3 | .33 | 16-23 | .69 | 15 | 9 | 24 | 3.4 | 7 | 0 | 1 | 2 | 0 | 3 | 41 | 5.9 |
| 03 | Darnell, Chris | 9-5 | 2112 | 3.4 | 16-34 | .47 | 2-10 | .20 | 18-20 | .90 | 15 | 31 | 46 | 5.1 | 20 | 0 | 19 | 17 | 1 | 3 | 52 | 5.8 |
| 15 | Stein, Peter | 11-10 | 261 2 | 3.7 | 24-57 | .42 | 3-9 | .33 | 12-25 | .48 | 15 | 37 | 52 | 4.7 | 29 | 2 | 23 | 28 | 3 | 8 | 63 | 5.7 |
| 24 | McCurdy, Sean | 7-5 | 1492 | 1.3 | 13-24 | .54 | 2-8 | .25 | 6-7 | .85 | 4 | 16 | 20 | 2.9 | 13 | 1 | 19 | 23 | 0 | 12 | 34 | 4.9 |
| 12 | McFadden, Matt | 11-0 | 1741 | 5.8 | 17-38 | .44 | 8-19 | .42 | 2-6 | .33 | 2 | 12 | 14 | 1.3 | 8 | 0 | 9 | 18 | 2 | 3 | 44 | 4.0 |
| 01 | Brown, Kendrix | 10-7 | 237 2 | 3.7 | 14-40 | .35 | 3-10 | .30 | 9-15 | .60 | 11 | 24 | 35 | 3.5 | 20 | 0 | 19 | 20 | 5 | 9 | 40 | 4.0 |
| 45 | Kitts, Marcus | 11-1 | 105 | 9.5 | 13-23 | .56 | 0-0 | .00 | 2-16 | .12 | 12 | 13 | 25 | 2.3 | 14 | 0 | 4 | 10 | 3 | 4 | 28 | 2.5 |
| 00 | Hess, Steven | 8-0 | 50 | 6.3 | 5-12 | .41 | 0-0 | .00 | 0-0 | .00 | 6 | 3 | 9 | 1.1 | 8 | 0 | 3 | 2 | 1 | 3 | 10 | 1.3 |
| | Team | | | | | | | | | | 15 | 21 | 36 | | 1 | | | 2 | | | | |
| | Total | 11 | 2275 | 1 | 254-606 | .41 | 77-239 | .32 | 140-213 | .65 | 131 | 271 | 4023 | 36.5 | 180 | 3 | 154 | 170 | 22 | 78 | 725 | 65.9 |
| | Opponents | 11 | 2275 | | 255-599 | .42 | 78-213 | .36 | 119-173 | .68 | 110 | 262 | 3723 | 33.8 | 203 | 4 | 143 | 165 | 42 | 91 | 707 | 64.3 |

*

*

* *

| TEAM STATISTICS | W&M | OPP |
|------------------------|----------|--------------|
| SCORING | 725 | 707 |
| Points per game | 65.9 | 64.3 |
| Scoring margin | +1.6 | - |
| FIELD GOALS-ATT | 254-606 | 255-599 |
| Field goal pct | .419 | .426 |
| 3 POINT FG-ATT | 77-239 | 78-213 |
| 3-point FG pct | .322 | .366 |
| 3-pt FG made per gam | 7.0 | 7.1 |
| FREE THROWS-ATT | 140-213 | 119-173 |
| Free throw pct | .657 | .688 |
| F-Throws made per ga | 12.7 | 10.8 |
| REBOUNDS | 402 | 372 |
| Rebounds per game | 36.5 | 33.8 |
| Rebounding margin | +2.7 | - |
| ASSISTS | 154 | 143 |
| Assists per game | 14.0 | 13.0 |
| TURNOVERS | 170 | 165 |
| Turnovers per game | 15.5 | 15.0 |
| Turnover margin | -0.5 | - |
| Assist/turnover ratio | 0.9 | 0.9 |
| STEALS | 78 | 91 |
| Steals per game | 7.1 | 8.3 |
| BLOCKS | 22 | 42 |
| Blocks per game | 2.0 | 3.8 |
| ATTENDANCE | 20201 | 0 |
| Home games-Avg/Gam | 11-1836 | 0-0 |
| Neutral site-Avg/Game | - | 0-0 |
| Score by Periods 1st 2 | nd OT OT | 2 OT3 Totals |

329 363

309 362

9 11

9 11 16

13

725

707

William and Mary

Opponents

| | Date | Opponent | | Score | Att. |
|---|----------|---------------|-----|--------|------|
| | 11/19/08 | NORFOLK STATE | W | 74-58 | 2022 |
| | 11/22/08 | NAVY | Lot | 99-102 | 1867 |
| | 11/25/08 | RADFORD | W | 73-53 | 665 |
| ł | 12/06/08 | VCU | L | 50-66 | 2318 |
| | 12/20/08 | HAVERFORD | W | 83-50 | 971 |
| | 12/31/08 | HARVARD | W | 67-54 | 2083 |
| ۲ | 1/5/09 | OLD DOMINION | L | 50-62 | 2077 |
| ł | 1/10/09 | JAMES MADISON | L | 65-74 | 2437 |
| ł | 1/14/09 | GEORGE MASON | L | 57-61 | 2283 |
| ۲ | 1/28/09 | TOWSON | L | 56-69 | 1237 |
| ۲ | 1/31/09 | GEORGIA STATE | L | 51-58 | 2241 |
| | | | | | |

* = Conference game ^ = Liberty Thanksgiving Classic (Lynchburg, Va.)

2008-09 William & Mary Men's Basketball William and Mary Combined Team Statistics (as of Feb 01, 2009) Away games

| | RECO | RD: | | OV | ERAI | LL | Н | IOME | | A | WAY | | NEU | TRÆ | AL. | _ | | | | |
|----|------------------|--------|----------|---------|------|---------|-----|---------|-------|-----|-------|----------|----------|-------|-----|-----|-----|-----|-----|------|
| | ALL G | AMES | | | 1-8 | | | 0-0 | | | 1-8 | | 0 |)-0 | | | | | | |
| | CONFE | ERENCE | 2 | | 1-4 | | | 0-0 | | | 1-4 | | 0 | 0-0 | | | | | | |
| | NON-C | CONFER | ENCE | | 0-4 | | | 0-0 | | | 0-4 | | 0 | 0-0 | | | | | | |
| | | [| | Total | | 3-Poi | int | F-Thro | 2044 | | Rebou | Inde | <u> </u> | | | | | | | |
| | Diavar | | min over | | | | | | | | | | | al a. | - | •• | hll | | - | |
| ## | Player | gp-gs | 0 | | | 3fg-fga | | | ft% | off | | tot ave | | dq | | | | stl | pts | avg |
| 22 | Sumner, Danny | 9-8 | 288 32.0 | | .35 | | - | 16-26 | .61 | 9 | 28 | 37 4.1 | 11 | 0 | 14 | 12 | 5 | | 107 | 11.9 |
| 02 | Schneider, David | 9-8 | 278 30.9 | 31-103 | .30 | 19-68 | .27 | 18-21 | .85 | 4 | 17 | 21 2.3 | 31 | 2 | 15 | 12 | 0 | 10 | 99 | 11.0 |
| 20 | McDowell, Quinn | 9-3 | 249 27.7 | 35-59 | .59 | 8-17 | .47 | 13-16 | .81 | 16 | 24 | 40 4.4 | - 11 | 0 | 10 | 8 | 0 | 7 | 91 | 10.1 |
| 15 | Stein, Peter | 9-9 | 224 24.9 | 18-48 | .37 | 1-6 | .16 | 12-16 | .75 | 15 | 21 | 36 4.0 | 25 | 0 | 14 | 18 | 6 | 4 | 49 | 5.4 |
| 24 | McCurdy, Sean | 8-5 | 191 23.9 | 12-33 | .36 | 2-8 | .25 | 7-10 | .70 | 3 | 15 | 18 2.3 | 19 | 0 | 21 | 21 | 0 | 7 | 33 | 4.1 |
| 03 | Darnell, Chris | 8-6 | 17321.6 | 10-33 | .30 | 4-19 | .21 | 6-7 | .85 | 13 | 15 | 28 3.5 | 5 18 | 1 | 7 | 10 | 4 | 3 | 30 | 3.8 |
| 45 | Kitts, Marcus | 8-0 | 94 11.8 | 12-26 | .46 | 0-0 | .00 | 4-13 | .30 | 9 | 11 | 20 2.5 | 8 | 1 | 4 | 8 | 4 | 5 | 28 | 3.5 |
| 04 | Smith, Alex | 5-1 | 49 9.8 | 6-14 | .42 | 2-3 | .66 | 2-4 | .50 | 2 | 6 | 8 1.6 | 6 4 | 0 | 2 | 4 | 0 | 0 | 16 | 3.2 |
| 01 | Brown, Kendrix | 9-5 | 162 18.0 | 9-22 | .40 | 3-10 | .30 | 7-9 | .77 | 5 | 20 | 25 2.8 | 18 | 0 | 18 | 11 | 0 | 6 | 28 | 3.1 |
| 12 | McFadden, Matt | 8-0 | 100 12.5 | 9-24 | .37 | 2-12 | .16 | 0-3 | .00 | 2 | 6 | 8 1.0 |) 5 | 0 | 8 | 8 | 0 | 4 | 20 | 2.5 |
| 00 | Hess, Steven | 7-0 | 42 6.0 | 4-5 | .80 | 0-0 | .00 | 4-4 | 1.000 | 2 | 4 | 6 0.9 | 3 | 0 | 1 | 7 | 5 | 0 | 12 | 1.7 |
| | Team | | | | | | | | | 22 | 13 | 35 | | | | 3 | | | | |
| | Total | 9 | 1850 | 184-474 | .38 | 56-191 | .29 | 89-129 | .69 | 102 | 180 | 282 31.3 | 153 | 4 | 114 | 122 | 24 | 50 | 513 | 57.0 |
| | Opponents | 9 | 1850 | 209-479 | .43 | 64-185 | .34 | 107-151 | .70 | 109 | 205 | 31434.9 | 151 | 4 | 117 | 115 | 37 | 64 | 589 | 65.4 |

| TEAM STATISTICS | W&M | OPP |
|-----------------------|----------|-----------|
| SCORING | 513 | 589 |
| Points per game | 57.0 | 65.4 |
| Scoring margin | -8.4 | - |
| FIELD GOALS-ATT | 184-474 | 209-479 |
| Field goal pct | .388 | .436 |
| 3 POINT FG-ATT | 56-191 | 64-185 |
| 3-point FG pct | .293 | .346 |
| 3-pt FG made per gam | 6.2 | 7.1 |
| FREE THROWS-ATT | 89-129 | 107-151 |
| Free throw pct | .690 | .709 |
| F-Throws made per ga | 9.9 | 11.9 |
| REBOUNDS | 282 | 314 |
| Rebounds per game | 31.3 | 34.9 |
| Rebounding margin | -3.6 | - |
| ASSISTS | 114 | 117 |
| Assists per game | 12.7 | 13.0 |
| TURNOVERS | 122 | 115 |
| Turnovers per game | 13.6 | 12.8 |
| Turnover margin | -0.8 | - |
| Assist/turnover ratio | 0.9 | 1.0 |
| STEALS | 50 | 64 |
| Steals per game | 5.6 | 7.1 |
| BLOCKS | 24 | 37 |
| Blocks per game | 2.7 | 4.1 |
| ATTENDANCE | 0 | 26019 |
| Home games-Avg/Gam | 0-0 | 9-2891 |
| Neutral site-Avg/Game | - | 0-0 |
| Score by Periods 1st | 2nd OT O | T2 Totals |
| William and Mary 212 | 287 11 | 3 513 |

261 308 11 9

589

Opponents

| _ | Date | Opponent | | Score | Att. |
|---|----------|--------------------|-----|-------|------|
| | 11/14/08 | at Penn State | L | 51-65 | 8026 |
| | 11/16/08 | at Ohio University | L | 55-74 | 3846 |
| ٨ | 11/29/08 | at Liberty | Lot | 74-80 | 934 |
| | 12/02/08 | at Loyola | L | 61-64 | 1517 |
| * | 01/03/09 | at Northeastern | L | 44-60 | 1023 |
| * | 01/07/08 | at UNC Wilmington | W | 73-59 | 3682 |
| * | 1/17/09 | at Delaware | L | 62-71 | 2726 |
| * | 01/21/09 | at Hofstra | L | 44-54 | 1833 |
| * | 1/24/09 | at Drexel | L | 49-62 | 2432 |

* = Conference game ^ = Liberty Thanksgiving Classic (Lynchburg, Va.)

2008-09 William & Mary Men's Basketball William and Mary Combined Team Statistics (as of Feb 01, 2009) Games won

| | RECO | RD: | | OV | ERA | LL | Н | OME | | A | WAY | | | NEUT | ΓRA | L | _ | | | | |
|----|------------------|--------|----------|---------|-----|---------|-------|--------|-------|-----|-------|------|------|------|-----|-----|----|-----|-----|-----|------|
| | ALL G | AMES | | | 6-0 | | | 4-0 | | | 1-0 | | | 1. | -0 | | | | | | |
| | | ERENCE | _ | | 1-0 | | | 0-0 | | | 1-0 | | | 0- | ~ | | | | | | |
| | NON-C | CONFER | RENCE | | 5-0 | | | 4-0 | | | 0-0 | | | 1. | -0 | | | | | | |
| | | | | Total | | 3-Poi | int | F-Thr | ow | F | Rebou | unds | | | | | | | | | |
| ## | Player | gp-gs | min avg | | | 3fg-fga | - | ft-fta | ft% | off | def | tot | avg | pf | dq | а | to | blk | stl | pts | avg |
| 02 | Schneider, David | 6-6 | 204 34.0 | 29-69 | .42 | 17-41 | .41 | 27-30 | .90 | 1 | 18 | 19 | 3.2 | 12 | 0 | 24 | 7 | 1 | 9 | 102 | 17.0 |
| 22 | Sumner, Danny | 6-6 | 185 30.8 | 34-70 | .48 | 11-28 | .39 | 10-22 | .45 | 6 | 19 | 25 | 4.2 | 7 | 0 | 6 | 18 | 2 | 4 | 89 | 14.8 |
| 04 | Smith, Alex | 3-1 | 41 13.7 | 12-15 | .80 | 2-2 | 1.000 | 9-12 | .75 | 7 | 6 | 13 | 4.3 | 4 | 0 | 1 | 2 | 0 | 2 | 35 | 11.7 |
| 24 | McCurdy, Sean | 2-2 | 58 29.0 | 6-12 | .50 | 1-4 | .25 | 6-8 | .75 | 3 | 3 | 6 | 3.0 | 2 | 0 | 11 | 4 | 0 | 4 | 19 | 9.5 |
| 20 | McDowell, Quinn | 6-0 | 135 22.5 | 18-30 | .60 | 1-8 | .12 | 11-13 | .84 | 8 | 19 | 27 | 4.5 | 7 | 0 | 5 | 10 | 0 | 5 | 48 | 8.0 |
| 03 | Darnell, Chris | 5-5 | 131 26.2 | 11-24 | .45 | 3-11 | .27 | 9-10 | .90 | 10 | 22 | 32 | 6.4 | 12 | 0 | 17 | 10 | 1 | 2 | 34 | 6.8 |
| 15 | Stein, Peter | 6-6 | 145 24.2 | 14-25 | .56 | 1-4 | .25 | 7-8 | .87 | 4 | 19 | 23 | 3.8 | 16 | 0 | 13 | 8 | 4 | 4 | 36 | 6.0 |
| 01 | Brown, Kendrix | 5-4 | 11923.8 | 6-18 | .33 | 3-6 | .50 | 8-12 | .66 | 4 | 15 | 19 | 3.8 | 5 | 0 | 11 | 7 | 2 | 3 | 23 | 4.6 |
| 12 | McFadden, Matt | 6-0 | 102 17.0 | 11-23 | .47 | 4-11 | .36 | 1-2 | .50 | 2 | 10 | 12 | 2.0 | 4 | 0 | 8 | 12 | 1 | 3 | 27 | 4.5 |
| 45 | Kitts, Marcus | 6-0 | 58 9.7 | 9-17 | .52 | 0-0 | .00 | 3-9 | .33 | 6 | 8 | 14 | 2.3 | 8 | 0 | 5 | 2 | 2 | 2 | 21 | 3.5 |
| 00 | Hess, Steven | 4-0 | 21 5.3 | 4-9 | .44 | 0-0 | .00 | 2-2 | 1.000 | 6 | 4 | 10 | 2.5 | 7 | 0 | 1 | 2 | 2 | 1 | 10 | 2.5 |
| | Team | | | | | | | | | 9 | 8 | 17 | | 1 | | | 2 | | | | |
| | Total | 6 | 1200 | 154-312 | .49 | 43-115 | .37 | 93-128 | .72 | 66 | 151 | 2173 | 86.2 | 85 | 0 | 102 | 84 | 15 | 39 | 444 | 74.0 |
| | Opponents | 6 | 1200 | 133-329 | .40 | 34-110 | .30 | 37-62 | .59 | 60 | 113 | 1732 | 28.8 | 117 | 4 | 72 | 93 | 14 | 46 | 337 | 56.2 |

| TEAM STATISTICS | W&M | OPP |
|-----------------------|---------|---------|
| SCORING | 444 | 337 |
| Points per game | 74.0 | 56.2 |
| Scoring margin | +17.8 | - |
| FIELD GOALS-ATT | 154-312 | 133-329 |
| Field goal pct | .494 | .404 |
| 3 POINT FG-ATT | 43-115 | 34-110 |
| 3-point FG pct | .374 | .309 |
| 3-pt FG made per gam | 7.2 | 5.7 |
| FREE THROWS-ATT | 93-128 | 37-62 |
| Free throw pct | .727 | .597 |
| F-Throws made per ga | 15.5 | 6.2 |
| REBOUNDS | 217 | 173 |
| Rebounds per game | 36.2 | 28.8 |
| Rebounding margin | +7.3 | - |
| ASSISTS | 102 | 72 |
| Assists per game | 17.0 | 12.0 |
| TURNOVERS | 84 | 93 |
| Turnovers per game | 14.0 | 15.5 |
| Turnover margin | +1.5 | - |
| Assist/turnover ratio | 1.2 | 0.8 |
| STEALS | 39 | 46 |
| Steals per game | 6.5 | 7.7 |
| BLOCKS | 15 | 14 |
| Blocks per game | 2.5 | 2.3 |
| ATTENDANCE | 5741 | 4746 |
| Home games-Avg/Gam | 4-1435 | 1-3682 |
| Neutral site-Avg/Game | - | 1-1064 |

Score by Periods 1st 2nd Totals William and Mary 199 245

166 171

Opponents

444

337

| _ | Date | Opponent | | Score | Att. |
|---|----------|-------------------------|---|-------|------|
| | 11/19/08 | NORFOLK STATE | W | 74-58 | 2022 |
| | 11/25/08 | RADFORD | W | 73-53 | 665 |
| ۸ | 11/28/08 | vs South Carolina State | W | 74-63 | 1064 |
| | 12/20/08 | HAVERFORD | W | 83-50 | 971 |
| | 12/31/08 | HARVARD | W | 67-54 | 2083 |
| * | 01/07/08 | at UNC Wilmington | W | 73-59 | 3682 |

* = Conference game^ = Liberty Thanksgiving Classic (Lynchburg, Va.)

2008-09 William & Mary Men's Basketball William and Mary Combined Team Statistics (as of Feb 01, 2009) Games lost

| | RECO | RD: | | OV | ERA | LL | Н | OME | | A | WAY | • | | NEUT | ГRA | L | _ | | | | |
|----|------------------|--------|----------|---------|------|---------|------|---------|-------|-----|------|------|------|------|-----|-----|-----|-----|-----|-----|------|
| | ALL G | AMES | | | 0-15 | | | 0-7 | | | 0-8 | | | 0 | -0 | | | | | | |
| | CONF | ERENCE | Ξ | | 0-10 | | | 0-6 | | | 0-4 | | | 0- | -0 | | | | | | |
| | NON-C | CONFER | RENCE | | 0-5 | | | 0-1 | | | 0-4 | | | 0- | -0 | | | | | | |
| | | | | | | | | | | | | | | | | | | | | | |
| | | | | Tota | | 3-Poi | nt | F-Thro | w | I | Rebo | unds | | | | | | | | | |
| ## | Player | gp-gs | min avg | fg-fga | fg% | 3fg-fga | 3fg% | ft-fta | ft% | off | def | tot | avg | pf | dq | а | to | blk | stl | pts | avg |
| 22 | Sumner, Danny | 15-14 | 503 33.5 | 75-204 | .36 | 31-96 | .32 | 30-48 | .62 | 15 | 52 | 67 | 4.5 | 28 | 0 | 22 | 22 | 9 | 9 | 211 | 14.1 |
| 02 | Schneider, David | 14-13 | 458 32.7 | 56-184 | .30 | 34-125 | .27 | 28-33 | .84 | 11 | 32 | 43 | 3.1 | 45 | 2 | 28 | 17 | 1 | 20 | 174 | 12.4 |
| 20 | McDowell, Quinn | 15-6 | 423 28.2 | 50-96 | .52 | 14-31 | .45 | 23-31 | .74 | 26 | 45 | 71 | 4.7 | 21 | 0 | 16 | 14 | 0 | 9 | 137 | 9.1 |
| 15 | Stein, Peter | 15-14 | 360 24.0 | 29-82 | .35 | 3-12 | .25 | 17-33 | .51 | 26 | 42 | 68 | 4.5 | 42 | 2 | 24 | 40 | 5 | 8 | 78 | 5.2 |
| 03 | Darnell, Chris | 13-7 | 277 21.3 | 16-47 | .34 | 4-22 | .18 | 15-17 | .88 | 21 | 28 | 49 | 3.8 | 27 | 1 | 11 | 18 | 4 | 4 | 51 | 3.9 |
| 24 | McCurdy, Sean | 13-8 | 282 21.7 | 19-45 | .42 | 3-12 | .25 | 7-9 | .77 | 4 | 28 | 32 | 2.5 | 30 | 1 | 29 | 40 | 0 | 15 | 48 | 3.7 |
| 45 | Kitts, Marcus | 14-1 | 157 11.2 | 20-37 | .54 | 0-0 | .00 | 6-25 | .24 | 17 | 18 | 35 | 2.5 | 17 | 1 | 6 | 16 | 6 | 7 | 46 | 3.3 |
| 01 | Brown, Kendrix | 15-9 | 305 20.3 | 18-49 | .36 | 4-16 | .25 | 8-12 | .66 | 14 | 32 | 46 | 3.1 | 35 | 0 | 30 | 25 | 3 | 12 | 48 | 3.2 |
| 12 | McFadden, Matt | 14-0 | 193 13.8 | 16-45 | .35 | 6-23 | .26 | 1-7 | .14 | 3 | 9 | 12 | 0.9 | 10 | 0 | 13 | 15 | 1 | 5 | 39 | 2.8 |
| 04 | Smith, Alex | 9-3 | 93 10.3 | 6-25 | .24 | 1-4 | .25 | 9-15 | .60 | 10 | 9 | 19 | 2.1 | 7 | 0 | 2 | 4 | 0 | 1 | 22 | 2.4 |
| 00 | Hess, Steven | 12-0 | 74 6.2 | 5-8 | .62 | 0-0 | .00 | 4-4 | 1.000 | 2 | 4 | 6 | 0.5 | 4 | 0 | 3 | 7 | 4 | 2 | 14 | 1.2 |
| | Team | | | | | | | | | 31 | 26 | 57 | | | | | 3 | | | | |
| | Total | 15 | 3125 | 310-822 | .37 | 100-341 | .29 | 148-234 | .63 | 180 | 325 | 5053 | 33.7 | 266 | 7 | 184 | 221 | 33 | 92 | 868 | 57.9 |
| | Opponents | 15 | 3125 | 357-802 | .44 | 111-300 | .37 | 197-278 | .70 | 167 | 375 | 5423 | 36.1 | 257 | 5 | 203 | 199 | 67 | 117 | 102 | 68.1 |
| | | | | | | | | | | | | | | | | | | | | | |

| TEAM STATISTICS | W&M | OPP | | Date | Opponent | | Score | Att. |
|-----------------------|---------|---------|---|----------------------|---------------------------------|--------|----------------|--------------|
| SCORING | 868 | 1022 | _ | 11/14/08 | at Penn State | L | 51-65 | 8026 |
| Points per game | 57.9 | 68.1 | | 11/16/08 | at Ohio University | L | 55-74 | 3846 |
| Scoring margin | -10.3 | - | | 11/22/08 | NAVY | Lot | 99-102 | 1867 |
| FIELD GOALS-ATT | 310-822 | 357-802 | ۸ | 11/29/08 | at Liberty | Lot | 74-80 61-64 | 934 |
| Field goal pct | .377 | .445 | * | 12/02/08 12/06/08 | at Loyola VCU | L | 50-66 | 1517 2318 |
| 3 POINT FG-ATT | 100-341 | 111-300 | * | 01/03/09 | at Northeastern | L | 44-60 | 1023 |
| 3-point FG pct | .293 | .370 | * | 1/5/09 | OLD DOMINION | L | 50-62 | 2077 |
| 3-pt FG made per gam | 6.7 | 7.4 | * | 1/10/09 | JAMES MADISON | L | 65-74 | 2437 |
| FREE THROWS-ATT | 148-234 | 197-278 | * | 1/14/09 | GEORGE MASON | L | 57-61 | 2283 |
| Free throw pct | .632 | .709 | * | 1/17/09 | at Delaware | L | 62-71 | 2726 |
| F-Throws made per ga | 9.9 | 13.1 | * | 01/21/09 1/24/09 | at Hofstra at Drexel | L | 44-54 49-62 | 1833 2432 |
| REBOUNDS | 505 | 542 | * | 1/28/09 | TOWSON | L I | 49-02 56-69 | 1237 |
| Rebounds per game | 33.7 | 36.1 | * | 1/31/09 | GEORGIA STATE | L | 51-58 | 2241 |
| Rebounding margin | -2.5 | - | | | | | | |
| ASSISTS | 184 | 203 | | = Conferen | 0 | | | |
| Assists per game | 12.3 | 13.5 | Λ | = Liberty II | hanksgiving Classic (Lynchburg, | Va.) | | |
| TURNOVERS | 221 | 199 | | | | | | |
| Turnovers per game | 14.7 | 13.3 | | | | | | |
| Turnover margin | -1.5 | - | | | | | | |
| Assist/turnover ratio | 0.8 | 1.0 | | | | | | |
| STEALS | 92 | 117 | | | | | | |
| Steals per game | 6.1 | 7.8 | | | | | | |
| BLOCKS | 33 | 67 | | | | | | |
| Blocks per game | 2.2 | 4.5 | | | | | | |
| ATTENDANCE | 14460 | 22337 | | | | | | |
| Home games-Avg/Gam | 7-2066 | 8-2792 | | | | | | |
| | | | | | | | | |

| Score by Periods | 1st | 2nd | от | OT2 | ОТЗ | Totals |
|------------------|-----|-----|----|-----|-----|--------|
| William and Mary | 377 | 444 | 20 | 14 | 13 | 868 |
| Opponents | 431 | 535 | 20 | 20 | 16 | 1022 |

0-0

-

Neutral site-Avg/Game

2008-09 William & Mary Men's Basketball William and Mary Combined Team Statistics (as of Feb 01, 2009) Last Nine Games

| | RECORD: | | OVERALL | | | Н | | | | | NEU | TRA | L | | | | | | | | |
|----|------------------|--------|----------|---------|-----|---------|------|---------|-------|-----|-------|------|------|-----|-----|-----|-----|-----|-----|-----|------|
| | ALL G | AMES | | | 1-8 | | | 0-5 | | | 1-3 | | | (| 0-0 | | _ | | | | |
| | CONFE | ERENCE | 3 | | 1-8 | | | 0-5 | | | 1-3 | | | 0 | 0-0 | | | | | | |
| | NON-C | CONFER | ENCE | | 0-0 | | | 0-0 | | | 0-0 | | | 0 | 0-0 | | | | | | |
| | | | | | | | | | | | | | | | | | | | | | |
| | | | | Total | | 3-Poi | nt | F-Thro | w | F | Rebou | unds | | | | | | | | | |
| ## | Player | gp-gs | min avg | fg-fga | fg% | 3fg-fga | 3fg% | ft-fta | ft% | off | def | tot | avg | pf | dq | а | to | blk | stl | pts | avg |
| 02 | Schneider, David | 8-7 | 256 32.0 | 36-103 | .35 | 17-62 | .27 | 20-24 | .83 | 6 | 25 | 31 | 3.9 | 27 | 1 | 8 | 7 | 1 | 11 | 109 | 13.6 |
| 20 | McDowell, Quinn | 9-5 | 273 30.3 | 33-60 | .55 | 10-20 | .50 | 13-19 | .68 | 14 | 31 | 45 | 5.0 | 17 | 0 | 8 | 13 | 0 | 6 | 89 | 9.9 |
| 22 | Sumner, Danny | 9-8 | 261 29.0 | 32-103 | .31 | 14-47 | .29 | 10-16 | .62 | 8 | 25 | 33 | 3.7 | 13 | 0 | 15 | 18 | 5 | 4 | 88 | 9.8 |
| 01 | Brown, Kendrix | 9-5 | 198 22.0 | 13-31 | .41 | 3-11 | .27 | 10-11 | .90 | 8 | 17 | 25 | 2.8 | 19 | 0 | 17 | 13 | 2 | 7 | 39 | 4.3 |
| 24 | McCurdy, Sean | 9-6 | 180 20.0 | 13-31 | .41 | 1-8 | .12 | 10-13 | .76 | 3 | 18 | 21 | 2.3 | 17 | 1 | 18 | 24 | 0 | 12 | 37 | 4.1 |
| 12 | McFadden, Matt | 8-0 | 106 13.3 | 11-27 | .40 | 5-15 | .33 | 1-6 | .16 | 2 | 7 | 9 | 1.1 | 6 | 0 | 7 | 6 | 0 | 3 | 28 | 3.5 |
| 03 | Darnell, Chris | 6-1 | 92 15.3 | 6-21 | .28 | 0-6 | .00 | 9-11 | .81 | 10 | 12 | 22 | 3.7 | 11 | 0 | 1 | 9 | 1 | 2 | 21 | 3.5 |
| 15 | Stein, Peter | 9-8 | 205 22.8 | 13-48 | .27 | 2-6 | .33 | 2-11 | .18 | 13 | 21 | 34 | 3.8 | 23 | 1 | 16 | 21 | 4 | 4 | 30 | 3.3 |
| 04 | Smith, Alex | 9-4 | 95 10.6 | 9-27 | .33 | 2-5 | .40 | 9-13 | .69 | 10 | 9 | 19 | 2.1 | 7 | 0 | 2 | 4 | 0 | 1 | 29 | 3.2 |
| 45 | Kitts, Marcus | 8-1 | 68 8.5 | 10-14 | .71 | 0-0 | .00 | 3-14 | .21 | 5 | 8 | 13 | 1.6 | 7 | 0 | 1 | 4 | 4 | 3 | 23 | 2.9 |
| 00 | Hess, Steven | 9-0 | 66 7.3 | 5-7 | .71 | 0-0 | .00 | 4-4 | 1.000 | 3 | 5 | 8 | 0.9 | 5 | 0 | 3 | 4 | 5 | 2 | 14 | 1.6 |
| | Team | | | | | | | | | 16 | 13 | 29 | | | | | 3 | | | | |
| | Total | 9 | 1800 | 181-472 | .38 | 54-180 | .30 | 91-142 | .64 | 98 | 191 | 289 | 32.1 | 152 | 3 | 96 | 126 | 22 | 55 | 507 | 56.3 |
| | Opponents | 9 | 1800 | 198-463 | .42 | 65-176 | .36 | 109-152 | .71 | 100 | 222 | 322 | 35.8 | 149 | 3 | 126 | 125 | 39 | 73 | 570 | 63.3 |
| | | | | | | | | | | | | | | | | | | | | | |

| TEAM STATISTICS | W&M | OPP | Date |
|-----------------------|---------|---------|--------------------------------|
| SCORING | 507 | 570 | * 1/5/09 |
| Points per game | 56.3 | 63.3 | * 01/07/08 |
| Scoring margin | -7.0 | - | * 1/10/09 |
| FIELD GOALS-ATT | 181-472 | 198-463 | * 1/14/09 * 1/17/09 |
| Field goal pct | .383 | .428 | * 01/21/09 |
| 3 POINT FG-ATT | 54-180 | 65-176 | * 1/24/09 |
| 3-point FG pct | .300 | .369 | * 1/28/09 |
| 3-pt FG made per gam | 6.0 | 7.2 | * 1/31/09 |
| FREE THROWS-ATT | 91-142 | 109-152 | * 0 |
| Free throw pct | .641 | .717 | * = Conferen ^ = Liberty Th |
| F-Throws made per ga | 10.1 | 12.1 | |
| REBOUNDS | 289 | 322 | |
| Rebounds per game | 32.1 | 35.8 | |
| Rebounding margin | -3.7 | - | |
| ASSISTS | 96 | 126 | |
| Assists per game | 10.7 | 14.0 | |
| TURNOVERS | 126 | 125 | |
| Turnovers per game | 14.0 | 13.9 | |
| Turnover margin | -0.1 | - | |
| Assist/turnover ratio | 0.8 | 1.0 | |
| STEALS | 55 | 73 | |
| Steals per game | 6.1 | 8.1 | |
| BLOCKS | 22 | 39 | |
| Blocks per game | 2.4 | 4.3 | |
| ATTENDANCE | 10275 | 10673 | |
| Home games-Avg/Gam | 5-2055 | 4-2668 | |
| Neutral site-Avg/Game | - | 0-0 | |

| Score by Periods | 1st | 2nd | Totals |
|------------------|-----|-----|---------------|
| William and Mary | 226 | 281 | 507 |
| Opponents | 247 | 323 | 570 |

onference game

iberty Thanksgiving Classic (Lynchburg, Va.)

Opponent

OLD DOMINION

at UNC Wilmington

JAMES MADISON

GEORGE MASON

GEORGIA STATE

at Delaware

at Hofstra

at Drexel

TOWSON

Score

50-62

73-59

65-74

57-61

62-71

44-54

49-62

56-69

51-58

L

W

L

L

L

L

L

L

L

Att.

2077

3682

2437

2283

2726

1833

2432

1237

2241

2008-09 William & Mary Men's Basketball William and Mary Combined Team Statistics (as of Feb 01, 2009) Last Six Games

| R | RECORD | : | | OV | ERAI | LL | Н | OME | | A | WAY | | | NEU | ГRA | L | _ | | | | |
|-------------------|---------|------|----------|---------|------|---------|-----|--------|-------|-----|-------|------|------|-----|-----|----|----|----------------------|----|-----|------|
| A | ALL GAM | ES | | | 0-6 | | | 0-3 | | | 0-3 | | | 0 | -0 | | | | | | |
| C | CONFERE | ENCE | | | 0-6 | | | 0-3 | | | 0-3 | | | 0 | -0 | | | | | | |
| Ν | NON-CON | IFER | ENCE | | 0-0 | | | 0-0 | | | 0-0 | | | 0 | -0 | | | | | | |
| | | Г | | Total | | 3-Poi | - | F-Thr | | | Rebou | undo | | | | | | | | | |
| uu Diavau | | | | | | | | | | | | | | | | _ | | 6 11 <i>7</i> | | | |
| ## Player | | o-gs | min avg | 33 | | 3fg-fga | | ft-fta | ft% | off | def | tot | | pf | aq | a | | blk | | pts | avg |
| 02 Schneider, Da | avid 5 | 5-4 | 160 32.0 | 23-66 | .34 | 9-37 | .24 | 9-11 | .81 | 4 | 17 | 21 | 4.2 | 19 | 1 | 6 | 4 | 0 | 9 | 64 | 12.8 |
| 20 McDowell, Qu | uinn 6 | 6-5 | 176 29.3 | 23-39 | .59 | 10-15 | .66 | 6-10 | .60 | 9 | 25 | 34 | 5.7 | 12 | 0 | 6 | 7 | 0 | 4 | 62 | 10.3 |
| 22 Sumner, Dan | ny 6 | 6-5 | 171 28.5 | 22-67 | .32 | 9-31 | .29 | 9-14 | .64 | 6 | 15 | 21 | 3.5 | 7 | 0 | 11 | 11 | 4 | 3 | 62 | 10.3 |
| 12 McFadden, M | latt 5 | 5-0 | 79 15.8 | 9-22 | .40 | 5-14 | .35 | 1-6 | .16 | 1 | 5 | 6 | 1.2 | 6 | 0 | 3 | 5 | 0 | 1 | 24 | 4.8 |
| 01 Brown, Kendr | rix 6 | 8-5 | 150 25.0 | 8-22 | .36 | 2-9 | .22 | 4-5 | .80 | 4 | 12 | 16 | 2.7 | 15 | 0 | 16 | 11 | 1 | 4 | 22 | 3.7 |
| 03 Darnell, Chris | s 6 | 6-1 | 92 15.3 | 6-21 | .28 | 0-6 | .00 | 9-11 | .81 | 10 | 12 | 22 | 3.7 | 11 | 0 | 1 | 9 | 1 | 2 | 21 | 3.5 |
| 45 Kitts, Marcus | 5 | 5-1 | 55 11.0 | 7-9 | .77 | 0-0 | .00 | 3-14 | .21 | 4 | 7 | 11 | 2.2 | 5 | 0 | 1 | 2 | 3 | 2 | 17 | 3.4 |
| 15 Stein, Peter | 6 | 6-5 | 132 22.0 | 7-32 | .21 | 1-4 | .25 | 2-10 | .20 | 9 | 15 | 24 | 4.0 | 12 | 0 | 11 | 14 | 1 | 2 | 17 | 2.8 |
| 24 McCurdy, Sea | an 6 | 6-3 | 100 16.7 | 6-16 | .37 | 0-4 | .00 | 0-0 | .00 | 2 | 12 | 14 | 2.3 | 10 | 0 | 6 | 15 | 0 | 7 | 12 | 2.0 |
| 00 Hess, Steven | 6 | 6-0 | 40 6.7 | 3-4 | .75 | 0-0 | .00 | 4-4 | 1.000 | 1 | 3 | 4 | 0.7 | 1 | 0 | 1 | 3 | 3 | 0 | 10 | 1.7 |
| 04 Smith, Alex | 6 | S-1 | 45 7.5 | 2-16 | .12 | 1-3 | .33 | 3-5 | .60 | 4 | 4 | 8 | 1.3 | 3 | 0 | 1 | 2 | 0 | 0 | 8 | 1.3 |
| Team | | | | | | | | | | 13 | 6 | 19 | | | | | 1 | | | | |
| Total | | 6 | 1200 | 116-314 | .36 | 37-123 | .30 | 50-90 | .55 | 67 | 133 | 2003 | 33.3 | 101 | 1 | 63 | 84 | 13 | 34 | 319 | 53.2 |
| Opponents | | 6 | 1200 | 135-313 | .43 | 37-106 | .34 | 68-102 | .66 | 64 | 154 | 2183 | 36.3 | 93 | 2 | 79 | 72 | 28 | 58 | 375 | 62.5 |

Date

* *

*

+ *

*

| TEAM STATISTICS | W&M | OPP | |
|-----------------------|---------|---------|--|
| SCORING | 319 | 375 | |
| Points per game | 53.2 | 62.5 | |
| Scoring margin | -9.3 | - | |
| FIELD GOALS-ATT | 116-314 | 135-313 | |
| Field goal pct | .369 | .431 | |
| 3 POINT FG-ATT | 37-123 | 37-106 | |
| 3-point FG pct | .301 | .349 | |
| 3-pt FG made per gam | 6.2 | 6.2 | |
| FREE THROWS-ATT | 50-90 | 68-102 | |
| Free throw pct | .556 | .667 | |
| F-Throws made per ga | 8.3 | 11.3 | |
| REBOUNDS | 200 | 218 | |
| Rebounds per game | 33.3 | 36.3 | |
| Rebounding margin | -3.0 | - | |
| ASSISTS | 63 | 79 | |
| Assists per game | 10.5 | 13.2 | |
| TURNOVERS | 84 | 72 | |
| Turnovers per game | 14.0 | 12.0 | |
| Turnover margin | -2.0 | - | |
| Assist/turnover ratio | 0.8 | 1.1 | |
| STEALS | 34 | 58 | |
| Steals per game | 5.7 | 9.7 | |
| BLOCKS | 13 | 28 | |
| Blocks per game | 2.2 | 4.7 | |
| ATTENDANCE | 5761 | 6991 | |
| Home games-Avg/Gam | 3-1920 | 3-2330 | |
| Neutral site-Avg/Game | - | 0-0 | |
| | | | |

| 1/14/09 | GEORGE MASON | L | 57-61 |
|----------|---------------|---|-------|
| 1/17/09 | at Delaware | L | 62-71 |
| 01/21/09 | at Hofstra | L | 44-54 |
| 1/24/09 | at Drexel | L | 49-62 |
| 1/28/09 | TOWSON | L | 56-69 |
| 1/31/09 | GEORGIA STATE | L | 51-58 |

Score

Att.

2283

2726 1833

2432

1237

2241

* = Conference game ^ = Liberty Thanksgiving Classic (Lynchburg, Va.)

Opponent

| Score by Periods | 1st | 2nd | Totals |
|------------------|-----|-----|---------------|
| William and Mary | 148 | 171 | 319 |
| Opponents | 165 | 210 | 375 |

2008-09 William & Mary Men's Basketball William and Mary Combined Team Statistics (as of Feb 01, 2009) Last Three Games

| | RECO | RD: | | 01 | /ERAI | LL | Н | OME | | A | WAY | | | NEUT | ГRA | L | _ | | | | |
|-----------|------------------|--------|---------|--------|-------|---------|-------|---------------|-------|-----|-----|-------|-----|------|-----|----|----|-----|-----|-----|------|
| | ALL G | AMES | | | 0-3 | | | 0-2 | | | 0-1 | | | 0- | -0 | | | | | | |
| | CONFI | ERENCE | Ξ | | 0-3 | | | 0-2 | | | 0-1 | | | 0- | -0 | | | | | | |
| | NON-C | CONFER | ENCE | | 0-0 | | | 0-0 | | | 0-0 | | | 0- | -0 | | | | | | |
| | | 1 | | Tata | . | 0.0- | | F T b. | | | - | | | | | | | | | | |
| | | | | Tota | | 3-Poi | - | F-Thr | - | | | unds | | | | | - | | | | |
| <u>##</u> | Player | gp-gs | 0 | 3 3 | i | 3fg-fga | | ft-fta | ft% | off | def | tot a | | pf | dq | а | to | blk | stl | pts | avg |
| 02 | Schneider, David | 2-2 | 64 32.0 | 10-26 | .38 | 4-13 | .30 | 1-1 | 1.000 | 1 | 3 | 4 | 2.0 | 6 | 0 | 3 | 0 | 0 | 2 | 25 | 12.5 |
| 20 | McDowell, Quinn | 3-3 | 91 30.3 | 12-21 | .57 | 6-9 | .66 | 1-4 | .25 | 3 | 17 | 20 | 6.7 | 8 | 0 | 2 | 3 | 0 | 3 | 31 | 10.3 |
| 22 | Sumner, Danny | 3-2 | 7926.3 | 10-32 | .31 | 4-16 | .25 | 6-10 | .60 | 4 | 8 | 12 | 4.0 | 2 | 0 | 5 | 6 | 2 | 1 | 30 | 10.0 |
| 12 | McFadden, Matt | 3-0 | 57 19.0 | 6-13 | .46 | 4-9 | .44 | 1-4 | .25 | 1 | 3 | 4 | 1.3 | 4 | 0 | 3 | 5 | 0 | 0 | 17 | 5.7 |
| 45 | Kitts, Marcus | 3-1 | 38 12.7 | 6-6 | 1.000 | 0-0 | .00 | 3-10 | .30 | 2 | 7 | 9 | 3.0 | 5 | 0 | 0 | 1 | 1 | 2 | 15 | 5.0 |
| 24 | McCurdy, Sean | 3-2 | 61 20.3 | 5-11 | .45 | 0-2 | .00 | 0-0 | .00 | 0 | 9 | 9 | 3.0 | 5 | 0 | 3 | 10 | 0 | 4 | 10 | 3.3 |
| 01 | Brown, Kendrix | 3-3 | 80 26.7 | 3-11 | .27 | 1-6 | .16 | 2-3 | .66 | 0 | 4 | 4 | 1.3 | 7 | 0 | 10 | 8 | 1 | 2 | 9 | 3.0 |
| 15 | Stein, Peter | 3-2 | 52 17.3 | 3-10 | .30 | 1-1 | 1.000 | 0-3 | .00 | 3 | 5 | 8 | 2.7 | 7 | 0 | 4 | 8 | 0 | 1 | 7 | 2.3 |
| 00 | Hess, Steven | 3-0 | 25 8.3 | 2-3 | .66 | 0-0 | .00 | 2-2 | 1.000 | 0 | 0 | 0 | 0.0 | 1 | 0 | 1 | 2 | 3 | 0 | 6 | 2.0 |
| 03 | Darnell, Chris | 3-0 | 38 12.7 | 2-8 | .25 | 0-1 | .00 | 1-3 | .33 | 5 | 7 | 12 | 4.0 | 5 | 0 | 1 | 3 | 0 | 1 | 5 | 1.7 |
| 04 | Smith, Alex | 3-0 | 15 5.0 | 0-7 | .00 | 0-1 | .00 | 1-2 | .50 | 3 | 0 | 3 | 1.0 | 1 | 0 | 1 | 0 | 0 | 0 | 1 | 0.3 |
| | Team | | | | | | | | | 4 | 5 | 9 | | | | | | | | | |
| | Total | 3 | 600 | 59-148 | .39 | 20-58 | .34 | 18-42 | .42 | 26 | 68 | 943 | 1.3 | 51 | 0 | 33 | 46 | 7 | 16 | 156 | 52.0 |
| | Opponents | 3 | 600 | 69-157 | .43 | 15-47 | .31 | 36-53 | .67 | 28 | 78 | 1063 | 5.3 | 49 | 2 | 42 | 32 | 12 | 33 | 189 | 63.0 |

| TEAM STATISTICS | W&M | OPP | Dat | е | Opponent | | Score | Att. |
|-----------------------|------------|--------|--------|--------|--------------------------------|------|-------|------|
| SCORING | 156 | 189 | * 1/24 | 1/09 | at Drexel | L | 49-62 | 2432 |
| Points per game | 52.0 | 63.0 | | 3/09 | TOWSON | L | 56-69 | 1237 |
| Scoring margin | -11.0 | - | * 1/3 | 1/09 | GEORGIA STATE | L | 51-58 | 2241 |
| FIELD GOALS-ATT | 59-148 | 69-157 | * Co | nforon | ce game | | | |
| Field goal pct | .399 | .439 | | | hanksgiving Classic (Lynchburg | Va) | | |
| 3 POINT FG-ATT | 20-58 | 15-47 | | ony i | | , •, | | |
| 3-point FG pct | .345 | .319 | | | | | | |
| 3-pt FG made per gam | 6.7 | 5.0 | | | | | | |
| FREE THROWS-ATT | 18-42 | 36-53 | | | | | | |
| Free throw pct | .429 | .679 | | | | | | |
| F-Throws made per ga | 6.0 | 12.0 | | | | | | |
| REBOUNDS | 94 | 106 | | | | | | |
| Rebounds per game | 31.3 | 35.3 | | | | | | |
| Rebounding margin | -4.0 | - | | | | | | |
| ASSISTS | 33 | 42 | | | | | | |
| Assists per game | 11.0 | 14.0 | | | | | | |
| TURNOVERS | 46 | 32 | | | | | | |
| Turnovers per game | 15.3 | 10.7 | | | | | | |
| Turnover margin | -4.7 | - | | | | | | |
| Assist/turnover ratio | 0.7 | 1.3 | | | | | | |
| STEALS | 16 | 33 | | | | | | |
| Steals per game | 5.3 | 11.0 | | | | | | |
| BLOCKS | 7 | 12 | | | | | | |
| Blocks per game | 2.3 | 4.0 | | | | | | |
| ATTENDANCE | 3478 | 2432 | | | | | | |
| Home games-Avg/Gam | 2-1739 | 1-2432 | | | | | | |
| Neutral site-Avg/Game | - | 0-0 | | | | | | |
| Score by Periods 1st | 2nd Totals | | | | | | | |
| William and Mary 79 | 77 156 | | | | | | | |
| Opponents 90 | 99 189 | | | | | | | |

2008-09 William & Mary Men's Basketball William and Mary Team High/Low Analysis (as of Feb 01, 2009) All games

William and Mary - TEAM GAME HIGHS

| POINTS | 99 | | NAVY (11/22/08) |
|-----------------------|------|---------|------------------------------------|
| | 83 | | HAVERFORD (12/20/08) |
| | 74 | | at Liberty (11/29/08) |
| | 74 | | vs South Carolina State (11/28/08) |
| | 74 | | NORFOLK STATE (11/19/08) |
| FIELD GOALS MADE | 35 | | NAVY (11/22/08) |
| | 33 | | HAVERFORD (12/20/08) |
| FIELD GOAL ATTEMPTS | 74 | | NAVY (11/22/08) |
| | 70 | | at Liberty (11/29/08) |
| FIELD GOAL PERCENTAGE | .574 | (27-47) | at UNC Wilmington (01/07/08) |
| | .532 | (33-62) | HAVERFORD (12/20/08) |
| 3 PT FIELD GOALS MADE | 14 | | NAVY (11/22/08) |
| | 13 | | at Liberty (11/29/08) |
| 3 PT FG ATTEMPTS | 46 | | at Liberty (11/29/08) |
| | 34 | | NAVY (11/22/08) |
| 3 PT FG PERCENTAGE | .471 | (8-17) | TOWSON (1/28/09) |
| | .435 | (10-23) | NORFOLK STATE (11/19/08) |
| FREE THROWS MADE | 28 | | RADFORD (11/25/08) |
| | 18 | | JAMES MADISON (1/10/09) |
| FREE THROW ATTEMPTS | 32 | | RADFORD (11/25/08) |
| | 23 | | at Delaware (1/17/09) |
| | 23 | | JAMES MADISON (1/10/09) |
| FREE THROW PERCENTAGE | .875 | (28-32) | RADFORD (11/25/08) |
| | .875 | (14-16) | at UNC Wilmington (01/07/08) |
| REBOUNDS | 50 | | HARVARD (12/31/08) |
| | 49 | | at Liberty (11/29/08) |
| ASSISTS | 23 | | HAVERFORD (12/20/08) |
| | 23 | | at Liberty (11/29/08) |
| STEALS | 16 | | HAVERFORD (12/20/08) |
| | 10 | | JAMES MADISON (1/10/09) |
| BLOCKED SHOTS | 5 | | at Hofstra (01/21/09) |
| | 5 | | at UNC Wilmington (01/07/08) |
| TURNOVERS | 22 | | TOWSON (1/28/09) |
| | 20 | | at Liberty (11/29/08) |
| FOULS | 27 | | at Liberty (11/29/08) |
| | 26 | | NAVY (11/22/08) |
| | | | |

2008-09 William & Mary Men's Basketball William and Mary High/Low Analysis (as of Feb 01, 2009) All games

Opponent - GAME HIGHS

| POINTS | 102 | | NAVY (11/22/08) |
|-----------------------|------|---------|------------------------------------|
| | 80 | | at Liberty (11/29/08) |
| | 74 | | JAMES MADISON (1/10/09) |
| | 74 | | at Ohio University (11/16/08) |
| | 71 | | at Delaware (1/17/09) |
| FIELD GOALS MADE | 34 | | NAVY (11/22/08) |
| | 27 | | at Ohio University (11/16/08) |
| FIELD GOAL ATTEMPTS | 75 | | NAVY (11/22/08) |
| | 63 | | at Liberty (11/29/08) |
| FIELD GOAL PERCENTAGE | .491 | (27-55) | at Ohio University (11/16/08) |
| | .491 | (26-53) | vs South Carolina State (11/28/08) |
| 3 PT FIELD GOALS MADE | 14 | | NAVY (11/22/08) |
| | 13 | | VCU (12/06/08) |
| 3 PT FG ATTEMPTS | 36 | | NAVY (11/22/08) |
| | 31 | | at UNC Wilmington (01/07/08) |
| 3 PT FG PERCENTAGE | .615 | (8-13) | at Ohio University (11/16/08) |
| | .500 | (13-26) | VCU (12/06/08) |
| FREE THROWS MADE | 27 | | JAMES MADISON (1/10/09) |
| | 23 | | at Liberty (11/29/08) |
| FREE THROW ATTEMPTS | 32 | | at Liberty (11/29/08) |
| | 30 | | JAMES MADISON (1/10/09) |
| FREE THROW PERCENTAGE | .900 | (27-30) | JAMES MADISON (1/10/09) |
| | .818 | (9-11) | RADFORD (11/25/08) |
| REBOUNDS | 50 | | NAVY (11/22/08) |
| | 42 | | at Hofstra (01/21/09) |
| ASSISTS | 19 | | NAVY (11/22/08) |
| | 17 | | at Drexel (1/24/09) |
| | 17 | | OLD DOMINION (1/5/09) |
| | 17 | | at Ohio University (11/16/08) |
| STEALS | 15 | | TOWSON (1/28/09) |
| | 12 | | GEORGIA STATE (1/31/09) |
| BLOCKED SHOTS | 9 | | at Hofstra (01/21/09) |
| | 8 | | at Drexel (1/24/09) |
| TURNOVERS | 20 | | JAMES MADISON (1/10/09) |
| | 20 | | HAVERFORD (12/20/08) |
| | 20 | | RADFORD (11/25/08) |
| FOULS | 29 | | RADFORD (11/25/08) |
| | 23 | | JAMES MADISON (1/10/09) |
| | | | |

2008-09 William & Mary Men's Basketball William and Mary High/Low Analysis (as of Feb 01, 2009) All games

William and Mary - GAME LOWS

| POINTS | 44 | | at Northeastern (01/03/09) |
|-----------------------|------|---------|------------------------------------|
| | 44 | | at Hofstra (01/21/09) |
| | 49 | | at Drexel (1/24/09) |
| | 50 | | VCU (12/06/08) |
| | 50 | | OLD DOMINION (1/5/09) |
| FIELD GOALS MADE | 13 | | at Northeastern (01/03/09) |
| | 14 | | at Hofstra (01/21/09) |
| FIELD GOAL ATTEMPTS | 38 | | at Northeastern (01/03/09) |
| | 44 | | TOWSON (1/28/09) |
| FIELD GOAL PERCENTAGE | .292 | (14-48) | at Hofstra (01/21/09) |
| | .323 | (21-65) | JAMES MADISON (1/10/09) |
| 3 PT FIELD GOALS MADE | 3 | | at Ohio University (11/16/08) |
| | 3 | | at Northeastern (01/03/09) |
| 3 PT FG ATTEMPTS | 11 | | HARVARD (12/31/08) |
| | 12 | | at UNC Wilmington (01/07/08) |
| 3 PT FG PERCENTAGE | .185 | (5-27) | JAMES MADISON (1/10/09) |
| | .190 | (4-21) | at Delaware (1/17/09) |
| FREE THROWS MADE | 4 | | at Penn State (11/14/08) |
| | 4 | | at Drexel (1/24/09) |
| FREE THROW ATTEMPTS | 7 | | at Penn State (11/14/08) |
| | 9 | | at Liberty (11/29/08) |
| | 9 | | at Drexel (1/24/09) |
| FREE THROW PERCENTAGE | .400 | (8-20) | TOWSON (1/28/09) |
| | .444 | (4-9) | at Drexel (1/24/09) |
| REBOUNDS | 23 | | at Northeastern (01/03/09) |
| | 24 | | at UNC Wilmington (01/07/08) |
| ASSISTS | 8 | | at Ohio University (11/16/08) |
| | 8 | | at Northeastern (01/03/09) |
| | 8 | | OLD DOMINION (1/5/09) |
| | 8 | | at Delaware (1/17/09) |
| STEALS | 1 | | HARVARD (12/31/08) |
| | 3 | | vs South Carolina State (11/28/08) |
| | 3 | | at Delaware (1/17/09) |
| BLOCKED SHOTS | 0 | | at Penn State (11/14/08) |
| | 0 | | at Delaware (1/17/09) |
| TURNOVERS | 9 | | at Loyola (12/02/08) |
| | 9 | | at Drexel (1/24/09) |
| FOULS | 9 | | HAVERFORD (12/20/08) |
| | 12 | | VCU (12/06/08) |
| | 12 | | at UNC Wilmington (01/07/08) |
| | | | |

2008-09 William & Mary Men's Basketball William and Mary High/Low Analysis (as of Feb 01, 2009) All games

Opponent - GAME LOWS

| POINTS | 50 | | HAVERFORD (12/20/08) |
|-----------------------|------|----------|------------------------------------|
| 101115 | 53 | | RADFORD (11/25/08) |
| | 54 | | HARVARD (12/31/08) |
| | 54 | | at Hofstra (01/21/09) |
| | 58 | | NORFOLK STATE (11/19/08) |
| | 58 | | GEORGIA STATE (1/19/08) |
| | | | |
| FIELD GOALS MADE | 19 | | at Hofstra (01/21/09) |
| | 20 | | RADFORD (11/25/08) |
| | 20 | | JAMES MADISON (1/10/09) |
| FIELD GOAL ATTEMPTS | 42 | | JAMES MADISON (1/10/09) |
| | 46 | (84, 60) | at Drexel (1/24/09) |
| FIELD GOAL PERCENTAGE | .350 | (21-60) | HARVARD (12/31/08) |
| | .365 | (19-52) | at Hofstra (01/21/09) |
| 3 PT FIELD GOALS MADE | 2 | | TOWSON (1/28/09) |
| | 3 | | vs South Carolina State (11/28/08) |
| 3 PT FG ATTEMPTS | 11 | | TOWSON (1/28/09) |
| | 12 | | vs South Carolina State (11/28/08) |
| 3 PT FG PERCENTAGE | .167 | (5-30) | at Liberty (11/29/08) |
| | .182 | (2-11) | TOWSON (1/28/09) |
| FREE THROWS MADE | 1 | | HAVERFORD (12/20/08) |
| | 5 | | HARVARD (12/31/08) |
| FREE THROW ATTEMPTS | 2 | | HAVERFORD (12/20/08) |
| | 8 | | at UNC Wilmington (01/07/08) |
| FREE THROW PERCENTAGE | .500 | (1-2) | HAVERFORD (12/20/08) |
| | .500 | (8-16) | NORFOLK STATE (11/19/08) |
| | .500 | (8-16) | vs South Carolina State (11/28/08) |
| | .500 | (10-20) | GEORGIA STATE (1/31/09) |
| REBOUNDS | 25 | | HAVERFORD (12/20/08) |
| | 26 | | HARVARD (12/31/08) |
| ASSISTS | 8 | | NORFOLK STATE (11/19/08) |
| 1.001010 | 9 | | at Liberty (11/29/08) |
| | 9 | | at Northeastern (01/03/09) |
| STEALS | 2 | | RADFORD (11/25/08) |
| | 3 | | JAMES MADISON (1/10/09) |
| BLOCKED SHOTS | 1 | | RADFORD (11/25/08) |
| DLOCKLD SHOTS | 1 | | at Liberty (11/29/08) |
| | 1 | | HAVERFORD (12/20/08) |
| | 1 | | |
| | 1 | | at UNC Wilmington (01/07/08) |
| | 1 | | at Delaware $(1/17/09)$ |
| | 1 | | GEORGIA STATE (1/31/09) |
| TURNOVERS | 7 | | at Delaware (1/17/09) |
| FOUR | 7 | | GEORGIA STATE (1/31/09) |
| FOULS | 12 | | GEORGE MASON (1/14/09) |
| | 13 | | at Penn State (11/14/08) |

2008-09 William & Mary Men's Basketball William and Mary Player High/Low Analysis (as of Feb 01, 2009) All games

William and Mary - INDIVIDUAL GAME HIGHS

| Points | 31 | | Schneider, David vs Navy (11/22/08) |
|--------------------------|--------|----------------|---|
| | 30 | | Sumner, Danny vs Navy (11/22/08) |
| | 24 | | Summer, Danny vs Norfolk State (11/19/08) |
| | 23 | | Sumner, Danny at Liberty (11/29/08) |
| | 23 | | Schneider, David at Liberty (11/29/08) |
| Field Goals Made | 11 | | Sumner, Danny vs Navy (11/22/08) |
| | 10 | | Sumner, Danny at Liberty (11/29/08) |
| Field Goal Att. | 23 | | Schneider, David at Liberty (11/29/08) |
| | 23 | | Schneider, David vs Navy (11/22/08) |
| FG Pct (min 5 made) | 1.000 | (6-6) | Smith, Alex vs Haverford (12/20/08) |
| | .857 | (6-7) | McDowell, Quinn vs Towson (1/28/09) |
| | .857 | (6-7) | McDowell, Quinn at UNC Wilmington (01/07/08) |
| 3-Point FG Made | 7 | (0.) | Schneider, David at Liberty (11/29/08) |
| | 7 | | Schneider, David vs Navy (11/22/08) |
| 3-Point FG Att. | 23 | | Schneider, David at Liberty (11/29/08) |
| | 15 | | Schneider, David us Navy (11/22/08) |
| 3-Pt FG Pct (min 2 made) | 1.000 | (3-3) | McDowell, Quinn vs Towson (1/28/09) |
| | 1.000 | (2-2) | McDowell, Quinn at Delaware (1/17/09) |
| Free Throws Made | 9 | $(2^{-}2)$ | Sumner, Danny at Northeastern (01/03/09) |
| Thee Thiows Made | 8 | | Schneider, David vs Radford (11/25/08) |
| | 8 | | Darnell, Chris vs Radford (11/25/08) |
| Free Throw Att. | 11 | | Sumner, Danny at Northeastern (01/03/09) |
| Thee Thiow Au. | 9 | | Darnell, Chris vs Radford (11/25/08) |
| FT Pct (min 3 made) | 1.000 | (8-8) | Schneider, David vs Radford (11/25/08) |
| FI Fet (IIIII 5 IIIade) | 1.000 | | Stein, Peter vs Radford (11/25/08) |
| | 1.000 | (6-6) (6-6) | Schneider, David vs Navy (11/22/08) |
| | 1.000 | (5-5) | Schneider, David vs Navy (11/22/08) Schneider, David at UNC Wilmington (01/07/08) |
| | 1.000 | (4-4) | Darnell, Chris at Delaware (1/17/09) |
| | 1.000 | | Darnell, Chris vs George Mason (1/14/09) |
| | 1.000 | (4-4) (4-4) | Brown, Kendrix at UNC Wilmington (01/07/08) |
| | 1.000 | (4-4) | McDowell, Quinn at Northeastern (01/03/09) |
| | 1.000 | (4-4) | Stein, Peter at Loyola (12/02/08) |
| | 1.000 | (3-3) | McDowell, Quinn at Delaware (1/17/09) |
| | 1.000 | (3-3) | McDowell, Quinn vs Harvard (12/31/08) |
| Rebounds | 1.000 | (3-3) | Schneider, David vs George Mason (1/14/09) |
| Rebounds | 11 | | Stein, Peter vs VCU (12/06/08) |
| | 11 | | Sumner, Danny vs Navy (11/22/08) |
| Assists | 8 | | McCurdy, Sean vs Haverford (12/20/08) |
| Assists | 7 | | Schneider, David at Liberty (11/29/08) |
| | 7 | | McCurdy, Sean at Penn State (11/14/08) |
| Steels | | | Schneider, David vs George Mason (1/14/09) |
| Steals | 4 | | Schneider, David vs George Mason (1/14/09) Schneider, David vs Radford (11/25/08) |
| Disakad Shata | | | Sumner, Danny vs Towson (1/28/09) |
| Blocked Shots | 2 2 | | Hess, Steven at Drexel (1/24/09) |
| | | | |
| | 2 | | Sumner, Danny at Hofstra (01/21/09) |
| | 2 | | Hess, Steven at UNC Wilmington (01/07/08) Stein Poter et UNC Wilmington (01/07/08) |
| | 2 | | Stein, Peter at UNC Wilmington (01/07/08) |
| Tumovana | 2 | | Darnell, Chris at Ohio University (11/16/08) |
| Turnovers | 7 | | McCurdy, Sean vs Towson (1/28/09) |
| E1- | 6 | | Summer, Danny vs South Carolina State (11/28/08) |
| Fouls | 5 | | Schneider, David at Hofstra (01/21/09) |
| | 5 | | McCurdy, Sean vs James Madison (1/10/09) |
| | 5 | | Stein, Peter vs James Madison (1/10/09) |

| 5 | Darnell, Chris at Liberty (11/29/08) |
|---|--|
| 5 | Kitts, Marcus at Liberty (11/29/08) |
| 5 | Stein, Peter vs Navy (11/22/08) |
| 5 | Schneider, David at Ohio University (11/16/08) |

2008-09 William & Mary Men's Basketball William and Mary Opponent High/Low Analysis (as of Feb 01, 2009) All games

OPPONENT INDIVIDUAL GAME HIGHS

| Points | 32 | | DELOACH, Michael vs Norfolk State (11/19/08) |
|---------------------------|-------|-----------------------------------|---|
| | 26 | | Harris, Chris vs Navy (11/22/08) |
| | 26 | | Kina, Kaleo vs Navy (11/22/08) |
| | 22 | | Janning, Matt at Northeastern (01/03/09) |
| | 22 | | SMITH, Anthony at Liberty (11/29/08) |
| Field Goals Made | 12 | | DELOACH, Michael vs Norfolk State (11/19/08) |
| | 9 | | CERASOLI, Justin at Loyola (12/02/08) |
| | 9 | | CURRY, Seth at Liberty (11/29/08) |
| | 9 | | FLAGLER, Jason vs South Carolina State (11/28/08) |
| Field Goal Att. | 23 | | DELOACH, Michael vs Norfolk State (11/19/08) |
| | 19 | | CURRY, Seth at Liberty (11/29/08) |
| FG Pct (min 5 made) | 1.000 | (5-5) | Spencer, Leon at Drexel (1/24/09) |
| | 1.000 | (5-5) | Veazey, Mark vs Navy (11/22/08) |
| 3-Point FG Made | 6 | (5 5) | Rodriguez, Joey vs VCU (12/06/08) |
| 5 Tome TO Made | 6 | | Teague, Adam vs Navy (11/22/08) |
| | 6 | | Harris, Chris vs Navy (11/22/08) |
| 3-Point FG Att. | 14 | | Harris, Chris vs Navy (11/22/08) |
| 5-1 olint 1 O Att. | 12 | | Tomko, Chad at UNC Wilmington (01/07/08) |
| | 12 | | Teague, Adam vs Navy (11/22/08) |
| 3-Pt FG Pct (min 2 made) | 1.000 | (2-2) | ORR, Justin at Ohio University (11/16/08) |
| 5-rtroret (initi 2 inade) | .857 | (6-7) | Rodriguez, Joey vs VCU (12/06/08) |
| Free Throws Made | .857 | (0-7) | SMITH, Anthony at Liberty (11/29/08) |
| Thee Throws Made | 9 | | Kina, Kaleo vs Navy (11/22/08) |
| Free Throw Att. | 13 | | SMITH, Anthony at Liberty (11/29/08) |
| Flee Illow Att. | 10 | | Kina, Kaleo vs Navy (11/22/08) |
| | 10 | | · · · · · · · · · · · · · · · · · · · |
| ET Det (min 2 made) | | $(\boldsymbol{6},\boldsymbol{6})$ | Harris, Chris vs Navy (11/22/08) |
| FT Pct (min 3 made) | 1.000 | (6-6) | PARAKHOUSKI, Artsiom vs Radford (11/25/08) |
| | 1.000 | (5-5) | Swanston, Kyle vs James Madison (1/10/09) |
| | 1.000 | (5-5) | SANDERS, Jesse at Liberty (11/29/08) |
| | 1.000 | (4-4) | Harris, Jamie at Drexel (1/24/09) |
| | 1.000 | (4-4) | Battle, Talor at Penn State (11/14/08) |
| | 1.000 | (3-3) | Smith, Jarrel vs Towson (1/28/09) |
| | 1.000 | (3-3) | Thornton, Josh vs Towson (1/28/09) |
| | 1.000 | (3-3) | Janning, Matt at Northeastern $(01/03/09)$ |
| | 1.000 | (3-3) | ALLEN, Michael at Ohio University (11/16/08) |
| Rebounds | 12 | | Cornley, Jamelle at Penn State (11/14/08) |
| | 11 | | Finney, Ben vs Old Dominion (1/5/09) |
| A | 11 | | POLKA, Andy at Loyola (12/02/08) |
| Assists | 7 | | Greg Rosnick vs Haverford (12/20/08) |
| | 6 | | Franklin, Troy vs Towson (1/28/09) |
| | 6 | | Hawthorne, Tramayne at Drexel (1/24/09) |
| | 6 | | Rodgers, Scott at Drexel (1/24/09) |
| | 6 | | Johnson, Brian at Delaware (1/17/09) |
| | 6 | | Lin, Jeremy vs Harvard (12/31/08) |
| | 6 | | Maynor, Eric vs VCU (12/06/08) |
| Steals | 5 | | WORSLEY, Kevin vs Norfolk State (11/19/08) |
| | 4 | | Franklin, Troy vs Towson (1/28/09) |
| | 4 | | Nwankwo, Robert vs Towson (1/28/09) |
| | 4 | | Kenyi, Max vs Harvard (12/31/08) |
| | 4 | | SANDERS, Jesse at Liberty (11/29/08) |
| Blocked Shots | 7 | | Washington, Greg at Hofstra (01/21/09) |
| | 3 | | Vaughan, John vs George Mason (1/14/09) |
| | 3 | | Adako, Manny at Northeastern (01/03/09) |

| | 3 | Lin, Jeremy vs Harvard (12/31/08) |
|-----------|---|--|
| | 3 | Kenyi, Max vs Harvard (12/31/08) |
| | 3 | Sanders, Larry vs VCU (12/06/08) |
| | 3 | Pishchalnikov, K. vs VCU (12/06/08) |
| | 3 | CERASOLI, Justin at Loyola (12/02/08) |
| Turnovers | 7 | Teague, Adam vs Navy (11/22/08) |
| | 6 | Wells, Julius vs James Madison (1/10/09) |
| | 6 | Tomko, Chad at UNC Wilmington (01/07/08) |
| Fouls | 5 | Chase, Rashad vs Georgia State (1/31/09) |
| | 5 | Givens, Samme at Drexel (1/24/09) |
| | 5 | Tomko, Chad at UNC Wilmington (01/07/08) |
| | 5 | Alvarez, Chris at Northeastern (01/03/09) |
| | 5 | SMITH, Anthony at Liberty (11/29/08) |
| | 5 | WILLIAMS, Jimmy vs South Carolina State (11/28/08) |
| | 5 | THOMAS, Kenny vs Radford (11/25/08) |
| | 5 | LYNCH-FLOHR, Joey vs Radford (11/25/08) |
| | 5 | Avworo, O.J. vs Navy (11/22/08) |
| | | |