# KETBAL

PHONE: 757-221-3368

CHRIS DARNE

# **MBB CONTACT/ASSOCIATE SID: KRIS SEARS**

# 2008-09 W&M Men's Basketball Schedule

# Overall: 7-16 Home: 5-7 Away: 1-9 Conference: 2-11

NOV	NOVEMBER									
14	at Penn State TV: BTN	L, 51-65								
16	at Ohio	L, 55-74								
19	NORFOLK STATE	W, 74-58								
22	NAVY	L, 99-102 3 OT								
25	RADFORD	W, 73-53								
28	vs. South Carolina State ^	W, 74-63								
29	at Liberty ^	L, 74-80 2OT								

# DECEMBER

2	at Loyola (Chicago) TV: ESPN Full Court/ESPN360	L, 61-64
6	VCU *	L, 50-66
20	HAVERFORD	W, 83-50
31	HARVARD	W, 67-54

# JANUARY

JANOA		
3	at Northeastern *	L, 44-60
5	OLD DOMINION *	L, 50-62
7	at UNCW * TV: ESPN Regional/MASN	W, 73-59
10	JAMES MADISON *	L, 65-74
14	GEORGE MASON *	L, 57-61
17	at Delaware * TV: CSN-MA, CSN-P, CSS	L, 62-71
21	at Hofstra *	L, 44-54
24	at Drexel *	L, 49-62
28	TOWSON *	L, 56-69
31	GEORGIA STATE * TV: CSS, WSKY, ESPN360	L, 51-58

# **FEBRUARY**

4	NORTHEASTERN * TV: CSN-NE, WSKY, ESPN360	W, 68-63
7	at VCU *	L, 54-76
11	UNCW *	7 PM
14	at James Madison *	7 PM
18	at Towson *	7 PM
21	MANHATTAN	2 PM
25	at Old Dominion *	7 PM
28	DREXEL *	7 PM

# MARCH

CAA Tournament First Round (Richmond, Va.) 6

- CAA Tournament Quarterfinals (Richmond, Va.) 7
- CAA Tournament Semifinals (Richmond, Va.) 8
- 9 CAA Tournament Final (Richmond, Va.)

^ Liberty Thanksgiving Tournament (Lynchburg, Va.)

- \* Colonial Athletic Association game BTN - Big Ten Network
- CSN-MA Comcast SportsNet Mid-Atlantic CSN-P - Comcast SportsNet Philadelphia
- CSN-NE Comcast SportsNet New England
- MASN Mid-Atlantic Sports Network
- CSS Comcast/Charter Sports Southeast
- WSKY WSKY-TV (Hampton Roads) Channel 4
- Home Games are in BOLD CAPS and played at Kaplan Arena



Williamsburg, Va.

FAX: 757-221-3412

er Stein Forward

EMAIL: KASEAR@WM.EDU

Kaplan Arena

# **TRIBE WELCOMES UNCW TO WILLIAMSBURG**

Game #24

The William and Mary men's basketball team returns home to face UNC Wilmington on Wednesday, Feb. 11. Tip-off is slated for 7 p.m. at Kaplan Arena. It will be the second meeting of the season between the two schools as the Tribe tallied a 73-59 win over the Seahawks in Wilmington on Jan. 7.

The Green and Gold fell in its most recent contest at two-time defending CAA regular season champion VCU, 76-54, on Feb. 7. Junior David Schneider led the Tribe with 11 points and a team-best three assists compared to just one turnover. Freshman Quinn McDowell and junior Alex Smith each finished with eight points in the loss, while senior Peter Stein topped the Tribe in rebounds for the second straight game with five. UNCW fell at CAA-leading Northeastern, 77-65, on Feb. 7. The Seahawks canned 10 3-point field goals in the game and were led by 19 points from Johnny Wolf. Dominique Lacy had 18 points to go along with team-best seven rebounds for UNCW as well.

Fans can catch the action on the Tribe Radio Network with Jay Colley, Charlie Woollum and Bill McDonald on the call. The broadcast can be heard live over the Internet at TribeAthletics.com. Live statistics will also be available at the W&M Web site

# **STORY LINES**

- W&M will look for its first season sweep of UNCW since the 1993 season. Since the teams began meeting twice a year in 1984, the Tribe has only swept the season series with the Seahawks on two occasions (1984 and 1993).

- Freshman Quinn McDowell was named CAA Rookie of the Week for the second time on Feb. 9. McDowell averaged 13.5 points and four rebounds in the Tribe's games against Northeastern and VCU. He scored a career-best 19 points in W&M's upset of CAA-leading Northeastern on Feb. 4.

# **PROBABLE STARTING LINEUPS**

# WILLIAM AND MARY TRIBE

Pos. G G F F	No. 1 22 2 20 45	Name Kendrix Brown Danny Sumner David Schneider Quinn McDowell Marcus Kitts	Ht. 6-3 6-7 6-3 6-5 6-9	Wt. 205 215 187 195 225	CI./EI. Fr./Fr. Jr./Jr. Jr./Jr. Fr./Fr. So./So.	PPG 3.5 13.6 13.9 9.2 3.5	APG 2.1 1.3 2.7 1.0 0.7	RPG Other 3.1 4.1 .333 3FG% 3.1 .861 FT% 4.6 .547 FG% 2.6		
UNC	UNC WILMINGTON SEAHAWKS									
Pos.	No.	Name	Ht.	Wt.	CI./EI.	PPG	APG	RPG Other		
G	5	Chad Tomko	5-11	165	So./So.	15.5	4.8	3.6 2.3 SPG		
G	14	Johnny Wolf	6-2	185	Sr./Jr.	14.7	2.9	3.5 36.3 3FG%		
G	3	Darion Jeralds	6-1	165	Jr./Jr.	2.5	1.5	1.4		
G	22	Jerel Stephenson	6-5	205	Fr./Fr.	7.9	1.8	5.2		
F	21	Dominique Lacy	6-7	210	So /So	12 1	0.9	6.6		



# SCOUTING UNC WILMINGTON

The Seahawks enter the game with the Tribe at 6-19 overall and 3-10 in CAA play just ahead of W&M in league standings. UNCW knocked off two-time defending CAA regular season champion and current second-place VCU, 81-72, on Feb. 4, in Wilmington, before falling to CAA-leading Northeastern, 77-65, on the road three days later.

The UNCW lineup features two of the CAA's leading scorers in the guard tandem of junior Johnny Wolf and sophomore Chad Tomko leads the Seahawks and ranks third in the CAA at 15.5 points per game, while Wolf chips in 14.7 per contest, which ranks eighth in the league. Tomko averages 4.8 assists and a CAA-leading 2.3 steals per game as well. Sophomore Dominique Lacy also averages in double figures at 12.1 points per game, while pulling down a team-best 6.6 rebounds per contest. Freshmen Kevon Moore and Jerel Stephenson average 9.7 and 7.9 points per game, respectively, for UNCW.

As a team, Wilmington is the top scoring team in the CAA at 73.4 points per game. The Seahawks also top the league in 3-pointers made per game at 8.7 per contest. UNCW ranks among the worst defensive teams in the league allowing 86.4 points per game, while allowing opponents to shoot 50.9 percent from the field and 36.6 percent from 3-point range.

The Tribe defeated UNCW earlier this season, 73-59, in Wilmington. W&M shot a season-best 57.4 percent from the floor, including 72.7 percent in the second half to overcome a four-point halftime deficit. The Seahawks lead the all-time series at 35-17, but W&M has won three of the last four contests. The Tribe will look for its first season sweep of UNCW since 1993 and only the third since the teams started meeting twice a year beginning in 1984.

# **TRIBE CAREER VS. UNCW**

	STARTS		FG-A	Рст	3FG-A	Рст	FT-A	Рст	O-D	Reb	A	то	B	S	P
1/7/09 <b>Totals</b>	1-0	19 <b>19-19.0</b>	1-1 <b>1-1</b>	1.000 <b>1.000</b>	1-1 <b>1-1</b>	1.000 <b>1.000</b>	4-4 <b>4-4</b>	1.000 <b>1.000</b>		1 <b>1-1.0</b>	1 1	1 1	0 0	0 0	7-7
JHRIS D Date	ARNEL STARTS		FG-A	D	3FG-A	Рст	FT-A	Рст	O-D	Reb	А	то	в	s	Р
	STARTS			Рст											Р
11/30/05		8	0-3	.000	0-2	.000	0-0	.000	0-2	2	1	1	0	0	
1/7/06		17	3-6	.500	0-2	.000	1-1	1.000		3	0	0	0	0	
2/3/07		19	1-5	.200	1-2	.500	0-2	.000	0-2	2	2	1	0	0	
2/2/08		21	0-4	.000	0-2	.000	2-4	.500	0-3	3	3	0	0	0	
2/13/08		21	3-6	.500	1-3	.333	0-0	.000	0-0	0	1	0	0	0	
Totals	5/0	86-17.2	7-24	.292	2-11	.182	3-7	.429	0-10	10-2.0	7	2	0	0	19-3
STEVEN	HESS														
DATE		MIN	FG-A	Рст	3FG-A	Рст	FT-A	Рст	O-D	Reb	Α	то	в	s	Р
2/3/07	2	6	0-0	.000	0-0	.000	0-0	.000	0-0	0	0	0	0	0	
		2	0-0	.000	0-0	.000	0-0	.000	0-0	0	1	1	0	0	
2/10/07														-	
2/2/08		11	0-1	.000	0-1	.000	0-0	.000	2-1	3	0	0	0	0	
1/7/09		6	1-1	1.000	0-0	.000	0-0	.000	1-1	2	1	1	2	0	
Totals	4/0	25-6.3	1-2	.500	0-1	.000	0-0	.000	3-2	5-1.3	2	2	2	0	2-0
MARCUS	s кіттs														
DATE	<b>S</b> TARTS	MIN	FG-A	Рст	3FG-A	Рст	FT-A	Рст	O-D	Reb	Α	то	в	s	F
2/13/08		21	3-4	.750	0-0	.000	0-0	.000	1-1	2	2	0	2	0	
1/7/09		6	2-2	1.000	0-0	.000	0-0	.000	0-0	0	0	õ	1	1	
Totals	2/0	27-13.5	5-6	.833	0-0	.000	0-0	.000	1-1	2-1.0	2	ŏ	3	1	10-5
Iotais	2/0	27-10.0	5-0	.000	0-0	.000	0-0	.000	1-1	2-1.0	-	v	5		10-0
SEAN M				-		_		_		_			_	~	_
DATE	STARTS		FG-A	Рст	3FG-A	Рст	FT-A	Рст	O-D	Reb	Α	то	_	S	F
1/7/09	*	28	2-6	.333	0-1	.000	5-7	.714	1-2	3	3	1	0	1	
Totals	1/1	28-28.0	2-6	.333	0-1	.000	5-7	.714	1-2	3-3.0	3	1	0	1	9-9
	ICDOWI	ELL													
DATE	<b>S</b> TARTS	MIN	FG-A	Рст	3FG-A	Рст	FT-A	Рст	O-D	Reb	Α	то	в	s	P
1/7/09		32	6-7	.857	0-1	.000	0-0	.000	0-3	3	1	2	0	1	
Totals	1-0	32-32.0	6-7	.857	0-1	.000	0-0	.000	0-3	3-3.0	1	2	0	1	12-12
		N													
	STARTS		FG-A	Рст	3FG-A	Рст	FT-A	Рст	O-D	Reb	Α	то	в	s	Р
1/7/09	- AND	11	1-1	1.000	0-0	.000	0-0	.000	0-2	2	3	1	0	1	
Totals	1-0	11-11.0	1-1	1.000	0-0 0-0	.000	0-0	.000	0-2 0-2	2-2.0	3	1	0	1	2-2
DAVID S Date	STARTS	Min	FG-A	Рст	3FG-A	Рст	FT-A	Рст	O-D	Reb	А	то	в	s	F
	*	26	0-7	.000	0-6	.000	1-2	.500	1-1	2	1	0	0	0	, r
2/3/07	*											-	-	-	
2/10/07		33	3-9	.333	1-5	.200	0-0	.000	1-4	5	3	1	0	0	
2/2/08	*	34	3-11	.273	3-9	.333	1-2	.500	2-3	5	6	0	0	1	
2/13/08	*	33	1-10	.100	0-6	.000	5-5	1.000	2-5	7	6	0	0	2	
	*	29	5-10	.500	2-4	.500	5-5	1.000	0-4	4	0	1	0	0	
1/7/09															

# **MEDIA INFORMATION**

### WILLIAM AND MARY SPORTS INFORMATION Kris Sears, Assoc. Director (MBB Contact) Office: (757) 221-3368 Cell: (765) 860-1205 E-mail: kasear@wm.edu Fax: (757) 221-3412 Website: www.TribeAthletics.com

### CAA TELEPHONIC PRESS CONFERENCES

Members of the media are invited to participate in the CAA weekly telephonic press conference series. The first call will occur on January 5 and run each Monday morning through March 2. CAA coaches will be available to answer questions beginning at 10:00 a.m. The phone number to take part in the call is 866-809-6768. Members of the media should contact Rob Washburn (804-754-1616 x19) at the CAA office with any questions. Comments from the call will also be available on the web at www.caasports.com on Monday afternoons.

10:00am 10:10am	Tom Pecora, Hofstra Bill Coen, Northeastern
10:20am	Anthony Grant, VCU
10:30am	Blaine Taylor, ODU
10:40am	Tony Shaver, W&M
10:50am	Benny Moss, UNCW
11:00am	Matt Brady, JMU
11:10am	Jim Larranaga, MASON
11:20am	Pat Kennedy, Towson
11:30am	Monte' Ross, Delaware
11:40am	Bruiser Flint, Drexel
11:50am	Rod Barnes, Georgia State

### WILLIAM AND MARY RADIO NETWORK

Teaming up once again to call all the action of Tribe basketball over the airwaves will be **Jay Colley**, **Charlie Woollum** and **Bill McDonald**. It is the 20th season for Colley and McDonald on the air together, while Woollum joins the crew for the fifth season.

The flagship stations for the radio network are WYTD, 92.3 FM, and WBACH, 107.9 FM. W&M games can be heard on all of the following stations:

WYTD (92.3 FM)	Williamsburg
WBACH (107.9 FM)	Williamsburg
WCLM (1450 AM)	Richmond
WBRG (1050 AM)	Lynchburg

Tribe basketball games can also be heard live via the Internet. Go to the W&M website: **www.TribeAthletics.com** and click on the "Live Audio" link for more information.

### **ON THE INTERNET**

For complete coverage of all 23 of William and Mary's teams on the Internet, go to www.TribeAthletics. com. The official site of Tribe athletics features the most recent press releases, statistics and schedule information, as well as the latest basketball game notes and season updates.

### VIA CELL PHONE

Fans can have final scores for all W&M sports sent as a text message to a cell phone. "eSCORES" is a free service available from Stretch Internet, the Tribe's Internet broadcast partner. To sign up for this service, go to the W&M web site: **www.TribeAthletics.com** and click on the "eSCORES" link at the top of the page.

# **TALE OF THE TAPE**

Series History		
Overall Stats	<b>W&amp;M</b>	<b>UNCW</b>
Points Per Game	62.3	73.4
Opp. Points Per Game	65.1	86.4
Scoring Differential	-2.8	-13.0
Field Goal Percentage	.411	.429
Opp. Field Goal Percentage	.436	.509
3-Point Percentage	.313	.345
Opp. 3-Point Percentage	.350	.366
Free Throw Percentage	.660	.683
Opp. Free Throw Percentage	.702	.708
Rebounds Per Game	34.1	33.0
Off. Rebounds Per Game	11.6	10.3
Def. Rebounds Per Game	22.5	22.7
Opp. Reb. Per Game	33.8	39.8
Opp. Off. Reb. Per Game	10.5	11.7
Opp. Def. Reb. Per Game	23.3	28.1
Rebound Differential	+0.3	-6.8
Assists Per Game	13.7	14.8
Opp. Assists Per Game	13.1	18.2
Turnovers per game	14.6	15.5
Opp. Turnovers per game	13.7	14.1
Block Shots Per Game	2.2	1.4
Opp. Block Shots Per Game	3.8	4.0
Steals Per Game	6.2	6.6
Opp. Steals Per Game	8.0	8.0
CONFERENCE STATS	<b>W&amp;M</b>	UNCW
Points Per Game	55.6	66.6
Opp. Points Per Game	64.2	80.8
Scoring Differential	-8.6	-14.2
Field Goal Percentage	.383	.411
Opp. Field Goal Percentage	.441	.508
3-Point Percentage	.291	.336
Opp. 3-Point Percentage	.372	.364
Free Throw Percentage	.641	.665
Opp. Free Throw Percentage	.733	.744
Rebounds Per Game	31.8	30.0
Off. Rebounds Per Game	10.8	9.6
Def. Rebounds Per Game	21.0	20.4
Opp. Reb. Per Game	34.2	39.2
Opp. Off. Reb. Per Game	10.0	11.4
Opp. Def. Reb. Per Game	24.2	27.8
Rebound Differential	-2.4	-9.2
Assists Per Game	11.2	13.1
Opp. Assists Per Game	13.5	17.1
Turnovers per game	14.1	14.7
Opp. Turnovers per game	13.0	14.5
Block Shots Per Game	2.2	1.3
Opp. Block Shots Per Game	4.3	3.8
Steals Per Game	5.8	7.2
Opp. Steals Per Game	8.2	7.5

Dare         Starts         Min         FG-A         Pcr         3FG-A         Pcr         FT-A         Pcr         0-D         Res         A         TO         B         S         Ptrs           11/30/05         *         17         2-2         1.000         0-0         .000         2-4         .500         1-3         4         1         0         0         0         0         0         2           2/3/07         *         19         1-2         .500         0-0         .000         0-1         3         0         3         0         0         0         0         0         0         7           1/7/06         *         13         4.4         1.000         1-1         1.000         1-2         3         0         3         0         0         0         9           Totals         5/3         72-14.4         10-14         .714         1-1         1.000         0-0         .000         1-2         2         4         0         0         2         4         0         0         2         1         1         0         0         2         1         1<0         0         0         2	ALEX SMITH								
$\begin{array}{cccccccccccccccccccccccccccccccccccc$	DATE STARTS MIN	FG-A PCT	3FG-A Pct	r FT-A F	Рст О-D	REB A	то	в	S PTS
$\begin{array}{cccccccccccccccccccccccccccccccccccc$	11/30/05 * 17	2-2 1.000	0-0 .00	0 2-4 .	500 1-3	4 1	0	0	0 6
$\begin{array}{cccccccccccccccccccccccccccccccccccc$	1/7/06 8	0-2 .000	0-0 .00	0 2-2 1	1.000 1-2	3 0	0	0	0 2
$\begin{array}{cccccccccccccccccccccccccccccccccccc$	2/3/07 * 19	1-2 .500	0-0 .00	0 0-0 .	000 3-1	4 0	0	0	1 2
$ \begin{array}{c ccccccccccccccccccccccccccccccccccc$	2/10/07 15	3-4 .750	0-0 .00	0 1-1 1	1.000 1-2	3 0	3	0	0 7
PETER STEIN         Date Starts Min       FG-A       Pcr       3FG-A       Pcr       FT-A       Pcr       O-D       Res       A       TO       B       S       PTs         11/30/05       12       1-1       1.000       0-0       .000       0-2       2       0       1       0       0       2         1/7/06       15       0-0       .000       0-0       .000       3-4       .750       2-0       2       1       2       0       1       3         2/3/07       *       29       2.4       .6667       1-2       .500       0-0       .000       3-2       5       2       2       1       0       0       2         2/10/07       *       29       2.4       .500       0-2       .000       3-2       5       2       2       1       0       0       6         2/2/08       *       28       5-7       .714       0-2       .000       0-0       .000       1-4       5       0       1       0       0       12         1/7/09       *       28       2.5       .400       0-0       .000       1-1 <t< td=""><td>1/7/09 * 13</td><td>4-4 1.000</td><td>1-1 1.0</td><td>. 0-0 00</td><td>000 1-1</td><td>2 1</td><td>1</td><td>0</td><td>0 9</td></t<>	1/7/09 * 13	4-4 1.000	1-1 1.0	. 0-0 00	000 1-1	2 1	1	0	0 9
Dare         STARTS         MIN         FG-A         Pcr         3FG-A         Pcr         FT-A         Pcr         O-D         ReB         A         TO         B         S         PTS           11/30/05         12         1-1         1.000         0-0         .000         0-0         .000         0-2         2         0         1         0         0         2           1/7/06         15         0-0         .000         0-0         .000         1-3         2         2         1         2         0         1         0         0         2           2/3/07         *         24         4-6         .667         1-2         .500         0-0         .000         1-4         5         0         4         1         0         6           2/10/07         *         29         2-4         .500         0-2         .000         2-4         .500         1-4         5         0         4         1         0         6           2/10/07         *         28         2-5         .714         0-2         .000         0-0         .000         1-4         5         0         1         0         12	Totals 5/3 72-14	.4 10-14 .714	1-1 1.0	00 5-7 .	714 7-9	16-3.2 2	4	0	1 26-5.2
Dare         STARTS         MIN         FG-A         Pcr         3FG-A         Pcr         FT-A         Pcr         O-D         ReB         A         TO         B         S         PTS           11/30/05         12         1-1         1.000         0-0         .000         0-0         .000         0-2         2         0         1         0         0         2           1/7/06         15         0-0         .000         0-0         .000         1-3         2         2         1         2         0         1         0         0         2           2/3/07         *         24         4-6         .667         1-2         .500         0-0         .000         1-4         5         0         4         1         0         6           2/10/07         *         29         2-4         .500         0-2         .000         2-4         .500         1-4         5         0         4         1         0         6           2/10/07         *         28         2-5         .714         0-2         .000         0-0         .000         1-4         5         0         1         0         12	PETER STEIN								
$\begin{array}{cccccccccccccccccccccccccccccccccccc$		FG-A Pct	3EG-A Pct				то	в	S PTS
$ \begin{array}{cccccccccccccccccccccccccccccccccccc$									
$\begin{array}{cccccccccccccccccccccccccccccccccccc$								-	
$ \begin{array}{cccccccccccccccccccccccccccccccccccc$								-	
2/2/08       *       28       5-7       .714       0-2       .000       0-0       .000       3-2       5       2       2       1       5       10         2/13/08       *       17       5-9       .556       2-3       .667       0-2       .000       1-4       5       0       1       0       0       12         1/7/09       *       28       2-5       .400       0-0       .000       0-0       .000       1-1       2       2       0       2       0       4         Totais       7/5       153-21.9       19-32       .594       3-9       .333       5-10       .500       10-16       26-3.7       7       12       5       6       46-6.6         DANNY SUMNER       E									
2/13/08 *       17       5-9       .556       2-3       .667       0-2       .000       1-4       5       0       1       0       0       12         1/7/09 *       28       2-5       .400       0-0       .000       0-0       .000       1-1       2       2       0       2       0       4         Totals       7/5       153-21.9       19-32       .594       3-9       .333       5-10       .500       10-16       26-3.7       7       12       5       6       46-6.6         DANNY SUMNER       Date       Starts       Min       FG-A       Pcr       3FG-A       Pcr       FT-A       Pcr       O-D       Res       A       TO       B       S       Prs         2/3/07       6       1-4       .250       0-0       .000       1-2       .500       1-1       2       0       2       0       1       3         2/3/07       6       1-4       .250       0-0       .000       1-2       .500       1-1       2       0       2       0       1       3         2/3/08       23       24       .500       1-3       .333       2-4       <									
1/7/09       *       28       2-5       .400       0-0       .000       0-0       .000       1-1       2       2       0       2       0       4         Totals       7/5       153-21.9       19-32       .594       3-9       .333       5-10       .500       10-16       26-3.7       7       12       5       6       46-6.6         DANNY SUMNER         Date       Starts       Min       FG-A       Pct       3FG-A       Pct       FT-A       Pct       O-D       ReB       A       TO       B       S       Pts         2/3/07       6       1-4       .250       0-0       .000       1-2       .500       1-1       2       0       2       0       1       3         2/2/08       *       23       2-4       .500       1-3       .333       2-4       .500       0-2       2       2       1       1       1       7         2/13/08       *       29       6-13       .462       1-4       .250       0-0       .000       0-2       2       2       0       1       1       1       7         2/13/08       *       <		• • • • • •							
Totals         7/5         153-21.9         19-32         .594         3-9         .333         5-10         .500         10-16         26-3.7         7         12         5         6         46-6.6           DANNY SUMNER         Date         Starts         Min         FG-A         Pcr         3FG-A         Pcr         FT-A         Pcr         O-D         Res         A         TO         B         S         Prs           2/3/07         6         1-4         .250         0-0         .000         1-2         .500         1-1         2         0         2         0         1         3         32/2/08         *         23         2-4         .500         1-3         .333         2-4         .500         0-2         2         2         1         1         1         7           2/13/08         *         29         6-13         .662         1-4         .250         1-1         1.000         2-4         6         3         2         0         1         1         1         7           2/13/08         *         28         3-10         .300         1-4         .250         0-0         0.000         0-3         3							-	-	
Date         Starts         Min         FG-A         Pct         3FG-A         Pct         FT-A         Pct         O-D         ReB         A         TO         B         S         Pts           2/3/07         6         1-4         .250         0-0         .000         1-2         .500         1-1         2         0         2         0         1         3           2/2/08         *         23         2-4         .500         1-3         .333         2-4         .500         0-2         2         2         1         1         1         7           2/13/08         *         29         6-13         .462         1-4         .250         0-0         .000         0-2         2         2         1         1         1         7           2/13/08         *         28         3-10         .300         1-4         .250         0-0         .000         0-3         3         2         3         0         1         7						26-3.7 7	12	5	6 46-6.6
Date         Starts         Min         FG-A         Pct         3FG-A         Pct         FT-A         Pct         O-D         ReB         A         TO         B         S         Pts           2/3/07         6         1-4         .250         0-0         .000         1-2         .500         1-1         2         0         2         0         1         3           2/2/08         *         23         2-4         .500         1-3         .333         2-4         .500         0-2         2         2         1         1         1         7           2/13/08         *         29         6-13         .462         1-4         .250         0-0         .000         0-2         2         2         1         1         1         7           2/13/08         *         28         3-10         .300         1-4         .250         0-0         .000         0-3         3         2         3         0         1         7									
2/3/07         6         1-4         .250         0-0         .000         1-2         .500         1-1         2         0         2         0         1         3           2/2/08         *         23         2-4         .500         1-3         .333         2-4         .500         0-2         2         2         1         1         1         7           2/13/08         *         29         6-13         .462         1-4         .250         1-1         1.000         2-4         6         3         2         0         1         14           1/7/09         *         28         3-10         .300         1-4         .250         0-0         .000         0-3         3         2         3         0         1         7		EG A Dot	3EG A				то	P	S Dro
2/2/08       *       23       2-4       .500       1-3       .333       2-4       .500       0-2       2       2       1       1       1       7         2/13/08       *       29       6-13       .462       1-4       .250       1-1       1.000       2-4       6       3       2       0       1       14         1/7/09       *       28       3-10       .300       1-4       .250       0-0       .000       0-3       3       2       3       0       1       7								-	
2/13/08         *         29         6-13         .462         1-4         .250         1-1         1.000         2-4         6         3         2         0         1         14           1/7/09         *         28         3-10         .300         1-4         .250         0-0         .000         0-3         3         2         3         0         1         7				* • • •				-	
1/7/09 * 28 3-10 .300 1-4 .250 0-0 .000 0-3 3 2 3 0 1 7				· ·					
								-	

# MCDOWELL WINS SECOND WEEKLY ROOKIE AWARD

For the second time this season, freshman Quinn McDowell was named the Colonial Athletic Association Rookie of the Week on Feb. 9. McDowell averaged 13.5 points and four rebounds in the Tribe's games against the top two teams in the CAA standings last week. The Mason, Ohio native was also named the league rookie of the week on Jan. 5.

In the Tribe's 68-63 upset of CAA-leading Northeastern on Feb. 4, McDowell scored a game and career-high 19 points on 6-of-10 shooting from the floor and a perfect 6-of-6 from the charity stripe. The 6-5, 195-pound forward followed that performance up with eight points and four rebounds at VCU on Feb. 7. Against the Rams, McDowell was 2-of-3 from 3-point range and connected on his only two free throw attempts.

### **STEIN AMONG TRIBE CAREER LEADERS**

Senior forward Peter Stein has appeared in 111 career games donning the Green and Gold to go along with 81 career starts and 2368 minutes played. His career games played total ranks ninth in W&M history and with the Tribe assured of playing at least seven more contests this season, Stein could move up to third in the College's annals behind only the 120 games of former teammate Nathan Mann (2005-08) and Ed McMillian (1948-51). The Houston, Texas native's career minutes played total is only 14 shy of moving into the W&M top-20 all-time. Stein ranks among the Tribe's career leaders in field goal percentage as well, connecting on 51.8 percent from the floor over his four seasons. His percentage ranks eighth in Green and Gold history.

### **KITTS AS A STARTER**

Sophomore forward Marcus Kitts moved into the Tribe starting lineup against Georgia State on Jan. 31 and has produced solid numbers in his first collegiate starts. After scoring a nine points on 4-of-4 shooting from the floor to go along with five rebounds against the Panthers, Kitts turned into an all-around performance against Northeastern with six points, six rebounds and a career-high four assists. In his three starts, Kitts is averaging six points and four rebounds per game, while shooting 80 percent from the floor in 15 minutes.

### **FRESHMAN TOTALS**

With his 19-point, four-rebound effort against Northeastern, freshman Quinn McDowell became the 14th W&M rookie to score at least 200 points and pull down at least 100 rebounds in a season. McDowell currently ranks third on the team in scoring at 9.2 points per game to go along with a team-best 4.6 rebounds per contest.

Currently, McDowell's field goal percentage of 54.7 percent ranks third on the W&M all-time freshman list, while his free throw percentage (80.8 percent) is tied for fourth. In CAA play this season, the Mason, Ohio native is averaging 9.9 points per game.

# **SCHNEIDER SCORING**

Junior guard David Schneider has found the scoring touch recently for the Tribe. Over his last five games (he missed the Towson contest due to injury), the Phoenix, Ariz., native has scored in doubles figures on four occasions, including three contets of 17 or more points. Schneider led the Tribe with 17 points at Hofstra and 18 points at Drexel, before tallying 18 in the win over Northeastern. With his recent scoring outburst, Schneider leads W&M and ranks 10th in the CAA in socring at 13.9 points per game. He also leads the Tribe, having scored in double figures on 16 occasions.



# **ON THE OFFENSIVE**

The Tribe scored 68 points in the victory over Northeastern, while shooting 47.8 percent from the field. The total points are the most allowed by NU in a CAA game this season, while the field goal percentage is the second-highest the Huskies have given up in conference action. Both numbers were the second-highest totals for the Tribe in league play and the best since a 73-point, 54.7-percent outing at UNC Wilmington on Jan. 7.

Northeastern entered the game with W&M ranked 19th in the country and first in the CAA in scoring defense. Before facing the Tribe, NU was allowing only 52.4 points per game in league play and only 59.4 overall. The Huskies were allowing opponents to shoot 41.6 percent overall and only 37.2 percent from the field in league games entering the tilt with W&M. The field goal percentage defense in league games was tops among CAA teams.

# **TRIBE DRAWS MANHATTAN FOR BRACKETBUSTERS**

The Tribe received word on its ESPNU BracketBusters opponent, and the College will host Manhattan College of the Mid-Atlantic Athletic Conference (MAAC) on Saturday, Feb. 21. Tip-off for the contest is slated for 2 p.m. at Kaplan Arena.

Manhattan currently owns a record of 14-10 overall and 8-6 in the MAAC. The Jaspers are led by third-year head coach Barry Rohrssen. The Tribe and Jaspers have one common opponent in Hofstra. W&M fell its CAA counterpart, 54-44, on the road on Jan. 21, while Manhattan dropped a 65-61 decision to Hofstra at home on Nov. 29. Last season, the Jaspers finished with a 12-19 record. W&M and Manhattan have met on two occasions with each team tallying a home victory. The squads last met during the 1990-91 season with the Jaspers tallying a 73-59 win. W&M defeated Manhattan, 71-53, in Williamsburg during the 1988-89 campaign.

During the 2007 BracketBusters event, the College fell on the road at Fairfield, 61-45. Fairfield, liked Manhattan, is a part of the MAAC. Last season, W&M dropped a home game in the event to Loyola (Chicago), 71-66.

# McDOWELL AMONG CAA'S TOP ROOKIES

Freshman forward Quinn McDowell has proven his worth during his first campaign in the Green and Gold, and his numbers place him among the top rookies in the CAA. The Mason, Ohio native ranks among the top 5 in minutes per game, points per game, rebounds per game, field goal percentage and free throw percentage among CAA freshmen. In fact, his field goal percentage of 54.4 percent not only leads the Tribe, but is the best among CAA rookies. Here is a look at how McDowell ranks among the top CAA rookies (as of Feb. 9):

ve UNC Wilmington 2/11/	00	A	
<ol> <li>Andrey Semenov (JMU)</li> <li>Devon Moore (JMU)</li> <li>Quinn McDowell (W&amp;M)</li> <li>Troy Franklin (Towson)</li> <li>Ryan Pearson (Mason)</li> </ol>	.862 (56-65) .837 (72-86) .808 (42-52) .704 (50-71) .667 (52-78)		To Fe M 10 m
Field Goal Percentage 1. Quinn McDowell (W&M) 2. Andrey Semenov (JMU) 3. Devon Moore (JMU) 4. Ryan Pearson (Mason) 5. Samme Givens (Drexel) Free Throw Percentage	.547 (76-139) .500 (74-148) .497 (81-163) .496 (66-133) .485 (49-101)		R 00 W L0 W
Rebounds Per Game 1. Samme Givens (Drexel) 2. Jerel Stephenson (UNCW) 3. Julius Wells (JMU) 4. Quinn McDowell (W&M) 5. Andrey Semenov (JMU) Field Cool Resentance	6.9 5.2 5.0 4.6 4.5		M S M M S O
Points Per Game 1. Julius Wells (JMU) 2. Devon Moore (JMU) 3. Kevon Moore (UNCW) 4. Quinn McDowell (W&M) 5. Troy Franklin (Towson) 5. Andrey Semenov (JMU)	11.1 10.2 9.7 9.2 8.9 8.9		50 bi 00 00 8 W H
Minutes per game 1. Devon Moore (JMU) 2. Troy Franklin (Towson) 3. Bradford Burgess (VCU) 4. Julius Wells (JMU) 5. Quinn McDowell (W&M)	32.5 29.6 28.3 27.6 27.1		Ti Ti Fi S

# **TRIBE TRENDS**

TRIDE			
BY MONTH In November In December In January In February In March	<b>07-08</b> 1-4 3-3 7-2 3-5 3-2	<b>08-09</b> 3-4 2-2 1-9 1-1 0-0	Shaver Era 13-17 16-16 18-42 12-28 4-6
RECORD IN Decided by 5 pts or less Decided by 5-10 pts Decided by 11 or more pts At night (After 6 p.m.) During the day Decided in OT Televised	9-2 4-6 4-8 9-12 8-4 1-0 4-4	1-3 0-5 6-8 5-11 2-5 0-2 2-5	19-20 18-43 31-59 46-74 15-32 3-6 7-20
SCORING Less than 60 points 60-69 points 70-79 points 80-89 points 90-99 points 100 or more points	4-11 5-3 7-1 1-1 0-0 0-0	0-11 2-3 4-1 1-0 0-1 0-0	7-55 17-35 19-14 14-3 5-2 0-0
ALLOWING Less than 60 points 60-69 points 70-79 points 80-89 points 90-99 points 100 or more points	9-5 6-4 2-5 0-2 0-0 0-0	5-2 2-8 0-4 0-1 0-0 0-1	29-13 24-30 10-37 1-19 0-7 0-3
RECORD WHEN Leading at the half Trailing at the half Tied at the half Lead with 5 min. left Trailing with 5 min. left Tied with 5 min. left Three in double digits Four in double digits Five in double digits	7-1 9-15 1-0 12-0 4-15 1-1 9-7 4-1 1-0	5-2 2-11 0-3 7-0 0-16 0-0 2-4 1-1 1-0	40-14 19-88 2-6 53-8 6-99 2-2 25-35 16-10 5-0
SHOOTING FROM THE FIELD 50 percent or better between 40 and 50% Less than 40% Opp. shooting 50% Opp. shoots 40-50% Opp. shoots less than 40% Better than opponent Worse than opponent Hits 8 or more 3-pt. FGs More 3-pt. FG than opp. Shoots 50% from 3-pt. FGs	4-0 10-5 3-11 0-5 8-10 9-1 13-2 4-14 9-8 13-5 3-0	3-0 4-3 0-13 0-1 3-14 4-1 5-1 2-15 2-3 4-3 0-0	22-0 32-47 7-62 1-42 31-54 30-13 52-12 9-93 25-24 33-26 9-4
SHOOTING FROM THE FREE THRO Makes More Than Opp. Makes Less than Opp. Shoots 70% or better Opp. Shoots 70% or better	w Line 12-1 4-14 10-7 9-7	7-5 0-8 4-3 3-8	51-34 9-66 35-46 23-54
REBOUNDING Outrebounding opp. Outrebounded by opp. Wins Offensive glass Loses Offensive glass Wins Defensive glass Loses Defensive glass	5-5 11-10 3-10 13-5 11-2 6-13	4-7 2-8 3-8 3-6 6-4 1-12	36-42 21-59 22-61 37-43 52-31 10-68
TURNOVERS Fewer Turnovers than opp. More Turnovers than opp. 10 or fewer turnovers more than 10 turnovers	11-5 5-6 5-4 12-12	3-6 4-9 1-2 6-14	31-30 27-67 9-11 52-98

# vs. UNC Wilmington, 2/11/09

# **SCORING BREAKDOWN**

CLASS	<b>Ртs</b>	Рст.
Freshmen	290	20.2
Sophomore	144	10.0
Junior	781	54.5
Senior	219	15.3
Scoring	<b>Р</b> тs	<b>Рст.</b>
Starters	1004	70.0
Bench	430	30.0
POINTS IN THE PAINT	<b>Р</b> т <b>s</b>	<b>APG</b>
W&M	566	24.6
Opponents	552	24.0
POINTS OFF TURNOVERS	<b>Ртs</b>	<b>APG</b>
W&M	315	13.7
Opponents	352	15.3
<b>Венсн Scoring</b>	<b>Р</b> тs	<b>APG</b>
W&M	430	18.7
Opponents	412	17.9
FT% Last 5 minutes + OT	<b>FTM-A</b>	<b>Рст.</b>
W&M	117-150	.780
Opponents	111-158	.703
FG% Last 5 minutes + OT	<b>FGM-A</b>	Рст.
W&M	90-216	.417
Opponents	80-173	.462
<b>3FG% Last 5 мінитеs + OT</b>	<b>3FGM-A</b>	Рст.
W&M	28-86	.326
Opponents	16-49	.327

LEADING SCORERS

11 - **Danny Sumner** (15 at PSU, 12 at Ohio, 24 vs. NSU, 21 vs. RU, 23 at LU, 18 at LUC, 18 vs. VCU, 14 at NU, 16 vs. JMU, 17 vs. Mason, 19 vs. Towson)

9 - **David Schneider** (31 vs. Navy, 22 vs. SCSU, 23 at LU, 16 vs. Harvard, 17 vs. ODU, 17 at UNCW, 18 at Hofstra, 17 at Drexel, 11 at VCU)

2 - Quinn McDowell (15 at Delaware, 19 vs. NU)

1 - Alex Smith (16 vs. Haverford); Marcus Kitts (9 vs. Ga. State)

### LEADING REBOUNDERS

6 - Quinn McDowell (7 at LU, 8 vs. Haverford, 10 vs. Harvard, 9 at Delaware, 5 at Drexel, 9 vs. Ga. State)

5 - **Peter Stein** (6 vs. NSU, 11 vs. VCU, 4 vs. ODU, 8 vs. NU, 5 at VCU)

4 - Chris Darnell (6 vs. NSU, 7 vs. RU, 7 vs. SCSU, 7 at LU); Danny Sumner (5 at Ohio, 11 vs. Navy, 5 at NU, 8 vs. JMU)

3 - Sean McCurdy (6 at PSU, 4 vs. ODU, 7 vs. Towson)

2 - David Schneider (4 at UNCW, 11 vs. Mason); Kendrix Brown (6 at LUC, 9 at Delaware)

### LEADING ASSISTS

8 - **Sean McCurdy** (7 at PSU, 3 at LUC, 8 vs. Haverford, 2 at NU, 4 vs. ODU, 3 at UNCW, 5 vs. JMU, 3 at Hofstra); **David Schneider** (6 vs. NSU, 6 vs. RU, 4 vs. SCSU, 7 at LU, 4 vs. VCU, 2 at NU, 4 vs. NU, 3 at VCU)

7 - Kendrix Brown (5 at Ohio, 5 vs. Navy, 4 vs. SCSU, 3 at Delaware, 3 at Hofstra, 4 at Drexel, 5 vs. Towson)

3 - Matt McFadden (5 vs. Navy, 4 vs. SCSU, 3 at UNCW); Peter Stein (3 at LUC, 5 vs. Harvard, 4 vs. Mason); Danny Sumner (3 at LUC, 3 at Delaware, 3 vs. Ga. State) 1 - Chris Darnell (6 vs. NSU); Quinn McDowell (3 at Hofstra); Marcus Kitts (4 vs. NU)

# **McDOWELL SHOOTING THE LONGBALL**

Over the last seven games, freshman forward Quinn McDowell has developed into a 3point option for the Green and Gold. Following an 0-of-4 effort from 3-point range in the Tribe's loss to James Madison on Jan. 10, McDowell was only shooting 20.8 percent from 3-point range. He was 5-of-24 from deep through the opening 15 games and had missed each of its last nine attempts from 3-point range. The Green and Gold rookie spent a little extra time in the gym, which has paid dividends. Over the last seven games, McDowell is shooting 61.9 percent (13-of-21) from 3-point range. His 13 longball over the stretch are more than double the five he made in the first 15 games. McDowell connected on multiple triples in four of the seven contests, including a career-high 3-of-3 from long range against Towson.

### **SCHNEIDER FOR 3**

Junior guard David Schneider ranks third in the CAA and 88th nationally (as of Feb. 9) in 3-pointers made per game. He is connecting on 2.50 treys per contest. Over his 22 games this season, Schneider has drilled 55 longballs. At his current 3-pointers made per game pace this season, the 6-3 guard would rank second in school history just behind the record mark of 2.59 triples per contest held by Greg Burzell during the 1987-88 campaign.

# **BENCH SCORING AND REBOUNDING**

A signature of W&M teams under head coach Tony Shaver over the last few seasons has been the College's production off the bench and 2008-09 is no different. The Tribe is outscoring and outrebounding its opponents off the bench this season. W&M is producing 18.7 points and 10.9 rebounds per game off the bench compared to 17.9 points and 9.9 rebounds per game from its opposition. In total, the Green and Gold has outscored its foes in 12 of the College's 22 games, while outrebounding its opponents on 14 occasions.

On 12 occasions this season, the College has produced a double-digit scorer off the bench. Freshman Quinn McDowell has topped the Tribe in scoring off the bench on 10 occasions, including six double-digit scoring performances. He has also topped the W&M bench in rebounding on 10 occasions. Here is the look at the Tribe leading reserve scorers and rebounders by game this season:

<b>D</b> ате 11/14 11/16	<b>О</b> рромемт at Penn State at Ohio	Leading Bench Scorer Quinn McDowell (5) Quinn McDowell (11)	LEADING BENCH REBOUNDER Marcus Kitts (4) Quinn McDowell (4) Marcus Kitts (4)
11/19	Norfolk State	Matt McFadden (8)	Matt McFadden (3) Marcus Kitts (3)
11/22 11/25	Navy Radford	Quinn McDowell (13) Steven Hess (6)	Quinn McDowell (5) Steven Hess (3) Marcus Kitts (3)
11/28 11/29	vs. SCSU at Liberty	Marcus Kitts (11) Quinn McDowell (11)	Marcus Kitts (4) Quinn McDowell (7) Chris Darnell (7)
12/2	at Loyola	Quinn McDowell (7)	Quinn McDowell (4) Marcus Kitts (4)
12/6 12/20 12/31 1/3 1/5 1/7 1/10 1/14	VCU Haverford Harvard at Northeastern Old Dominion at UNCW James Madison George Mason	Chris Darnell (8) Alex Smith (16) Quinn McDowell (13) Quinn McDowell (12) Quinn McDowell (7) Quinn McDowell (12) Kendrix Brown (10) Quinn McDowell (8)	Chris Darnell (5) Quinn McDowell (8) Quinn McDowell (10) Quinn McDowell (4) Quinn McDowell (3) Quinn McDowell (3) Kendrix Brown (6) Quinn McDowell (3)
1/17 1/21 1/24 1/28	at Delaware at Hofstra at Drexel Towson	Chris Darnell (10) David Schneider (18) Steven Hess (4) Matt McFadden (6)	Chris Darnell (6) Alex Smith (3) Chris Darnell (3) Marcus Kitts (2) Alex Smith (2)
1/31 2/4 2/7	Georgia State Northeastern at VCU	Matt McFadden (8) Peter Stein (8) Alex Smith (8)	Chris Darnell (8) Peter Stein (8) Peter Stein (5)

# **A HAPPY BIRTHDAY**

Sophomore forward Marcus Kitts celebrated his 20th birthday on Jan. 31, the same night as the Tribe's game against Georgia State, and the 6-9 forward earned his first collegiate start. Kitts turned in a solid performance in the post, finishing with a team-high nine points on 4-of-4 from the field to go along with five rebounds.



## **ROOKIE STARTERS**

In each of the Tribe's last even contests, W&M head coach Tony Shaver has gone with different looks in the starting lineup, but on every occasion the first five on the court included a pair of freshmen in Kendrix Brown and Quinn McDowell. The pair has put up impressive numbers as starters in those contests. Over the six-game stretch, McDowell is second on the team at 11.6 points per game to go along with a team-best 5.6 rebounds per game. He is also shooting 60.9 percent from the floor and 63.2 percent from 3-point range. Brown, on the other hand, has been more of a floor general. He has led the squad in assists in four of the seven games. He registered three assists compared to just one turnover in both games at Delaware and Hofstra, before handing out four assists at Drexel. Brown dished out a career-high tying five helpers vs. Towson. He also pulled down a career-best nine rebounds at Delaware on Jan. 17.

# WHAT CAN BROWN DO FOR YOU?

After starting six games earlier this season with various players battling injury, freshman guard Kendrix Brown earned his way back into the first five and does not appear to be willing to part with his spot. The Norfolk, Va., native has started each of the College's last seven games and led the Green and Gold in assists in four of those contests. Against Towson on Jan. 28, Brown dished out a career-high tying five assists. Over the seven-game stretch, Brown is leading hte Tribe at three assists per game. He also turned in a career-best nine rebounds in the College's road game at Delaware on Jan. 17.

Known for his athleticism and ability on the defensive end through the opening half of the season, the Tribe rookie has started to show his skill on the offensive end of the court as well. Brown enjoyed a career night in the Tribe's 74-65 setback to James Madison on Jan. 10 as he tallied his first career double-digit scoring performance with 10 points on 4-of-7 from the floor. The 6-3 guard followed that performance with seven-point outings against both UNC Wilmington and George Mason.

### **MIGHTY QUINN**

Over the last 14 games, freshman Quinn McDowell has developed into a consistent scoring option for the Tribe. He is averaging 10.7 points and a team-best 5.4 rebounds per game, while shooting 57.1 percent from the floor and 44.8 percent from 3-point range. In seven of his last 13 games, McDowell has scored double-digits, including a career-high 19 points in the Tribe's upset win over Northeastern. He has also been a consistent scoring op-

# STARTERS-BENCH COMPARISON

Opponent	Total Points-Rebounds	POINTS STARTERS-BENCH	REBOUNDS STARTERS-BENCH
at Penn State	51-27	40-11	18-6
at Ohio	55-29	33-22	15-11
Norfolk State	74-36	62-12	22-8
Navy	99-40	77-22	31-7
Radford	73-30	61-12	19-9
vs. S. Carolina St.	74-38	50-24	25-10
at Liberty	74-49	55-19	26-15
at Loyola (Chicago)	64-34	43-18	17-12
VCU	50-38	40-10	22-9
Haverford	83-39	49-34	17-20
Harvard	67-50	37-30	28-20
at Northeastern	44-23	27-17	15-6
Old Dominion	50-26	41-9	14-9
at UNCW	73-24	46-27	14-8
James Madison	65-39	43-22	22-12
George Mason	57-36	36-21	23-11
at Delaware	62-44	49-23	30-12
at Hofstra	44-26	23-21	14-6
at Drexel	49-34	36-13	13-9
Towson	56-30	46-10	23-5
Georgia State	51-38	36-15	22-13
Northeastern	68-31	51-17	14-15
at VCU	54-32	33-21	14-11
UNCW			
at James Madison			
at Towson			
ESPN BracketBusters			
at Old Dominion			
Drexel			

# **W&M OPPONENT RATINGS**

<b>TEAM</b> William & Mary Penn State Ohio Norfolk State Navy Radford South Carolina State Liberty Loyola (Chicago) VCU Haverford Harvard Northeastern Old Dominion UNC Wilmington James Madison George Mason Delaware Hofstra Drexel Towson Georgia State	College RPI.Com 255 84 148 296 131 166 302 184 203 73 - 276 64 155 254 127 57 233 98 119 229 273	SAGARIN RATINGS 259 63 140 298 177 176 297 161 155 80 - 269 86 121 294 136 84 223 158 149 246 270
Manhattan	174	188
<b>TEAM</b> William & Mary Penn State Ohio Norfolk State Navy Radford South Carolina State Liberty Loyola (Chicago) VCU Haverford Harvard Northeastern Old Dominion UNC Wilmington James Madison George Mason Delaware Hofstra Drexel Towson Georgia State Manhattan	Ромеку <b>RATING</b> 253 76 135 301 201 159 282 150 228 72 - 274 88 121 303 137 70 219 182 145 257 264 190	08-09 Record 7-16 17-7 12-10 9-13 16-7 14-10 10-12 18-8 12-13 17-7 10-10 10-10 16-7 15-8 6-19 16-7 10-15 15-9 12-10 8-17 7-17 14-10

at of Feb. 9

vs. UNC Wilmington, 2/11/09



# **GENERAL INFO**

NAME	The College of William & Mary
LOCATION	Williamsburg, Va.
FOUNDED	1693 (2nd oldest college in U.S.)
ENROLLMENT (INCLUDES	GRADUATE) 7,625
NICKNAME	Tribe
COLORS	Green, Gold and Silver
ARENA (CAPACITY)	Kaplan Arena
	at William and Mary Hall (8,600)
AFFILIATION	NCAA Division I
CONFERENCE	Colonial Athletic Association
PRESIDENT	W. Taylor Reveley
CHANCELLOR	Sandra Day O'Connor
Alma Mater	Stanford, 1950
DIRECTOR OF ATHLETIC	
Alma Mater	Boston College, 1969
TICKET OFFICE PHONE	(757) 221-3340

# **MEN'S HOOPS INFO**

Tony Shaver
North Carolina, 1976
2-109 (Sixth Season)
0-230 (23rd Season)
Carolina State, 2001)
unt St. Mary's, 2004)
North Carolina, 2003)
NS
(South Florida, 2000)
17-16
10-8/5th
3-1 (.750)
CAA Finalists
3/2
9/5
1905-06
1072-1234 (.466)

# W&M INDIVIDUAL SUPERLATIVES

07-08 08-09 Career					
DOUBLE-DIGIT SCORING GAMES David Schneider Danny Sumner Peter Stein Quinn McDowell Alex Smith Chris Darnell Sean McCurdy Marcus Kitts Kendrix Brown	17 20 8 - 1 5 - 0	16 15 3 10 2 3 3 1 1	42 37 18 10 9 8 5 1 1		
<b>20-Point GAMES</b> David Schneider Danny Sumner Peter Stein	2 0 1	4 5 0	6 5 1		
<b>10-REBOUND GAMES</b> Peter Stein Danny Sumner Quinn McDowell David Schneider	1 0 - 0	1 1 1 1	2 1 1 1		
5-Assist GAMES David Schneider Sean McCurdy Kendrix Brown Chris Darnell Matt McFadden Peter Stein	10 - 0 - 0	4 3 1 1	19 6 3 1 1		
DOUBLE-DOUBLES Quinn McDowell Danny Sumner David Schneider	- 0 0	1 1 1	1 1 1		

tion, having scored fewer than seven points in only one game during the stretch.

McDowell has made an impact on the Tribe lineup throughout his rookie season. Appearing in all 23 games with eight starts, the Mason, Ohio native ranks third on the team in scoring at 9.2 points per game and leads the team at 4.6 rebounds per game. Prior to starting each of the last six games for W&M, he led the Tribe bench in scoring on 10 occasions this season, including six double-digit showings.

# SCHNEIDER FROM THE CHARITY STRIPE

Over the last two seasons, junior David Schneider has proven to be one of the best free throw shooters in the CAA. After ranking second in the league in free throw percentage last season at 85.5 percent, Schneider is hitting on a higher percentage this season (86.1 percent) and ranks second in the CAA in the statistical category for the second straight season. As of the latest NCAA rankings released on Feb. 9, Schneider ranks 31st nationally in free throw shooting. His career free throw percentage of 80.7 (217-of-269) currently ranks sixth in W&M history.

# **MOVING UP THE CAREER STANDINGS**

With his four 3-point field goals at Hofstra, junior David Schneider moved into fourthplace on the Tribe's career 3-pointers made list. He currently has 160 for his career and passed Greg Burzell for fourth on the Tribe's career list. In just over two and a half season with the Green and Gold, Schneider has averaged two 3-pointers per game, and at his current pace, he will become the most prolific 3-point shooter in school history. His two 3-pointers per game over his career is the third-best in school history.

1. Matt Verkey	218	1993-96
2. Nathan Mann	215	2005-08
3. Randy Bracy	171	1996-99
4. David Schneider	160	2007-P
<ol><li>Greg Burzell</li></ol>	150	1987-89

# W&M VS. OPPONENTS

Below is a game-by-game breakdown of how W&M has fared against its opponents in the following categories: Free Throws, Bench Points, Points in the Paint, Second Chance Points and Fast Break Points. W&M stats shown first followed by opponents stats.

Game	FT	BENCH	PAINT	OFF TO	2ND CHANCE	FB
at Penn State	4-11	11-5	24-22	20-19	9-8	7-8
at Ohio	10-12	22-25	22-30	15-15	10-13	4-12
Norfolk State	14-8	12-7	24-28	12-17	5-10	4-6
Navy	15-20	22-20	24-38	19-21	15-17	0-2
Radford	28-9	12-9	22-18	25-5	9-6	2-0
vs. S. Carolina St.	12-6	24-13	26-38	11-14	9-8	10-8
at Liberty	7-23	19-4	26-34	13-22	16-23	2-6
at Loyola (Chicago)	10-10	18-9	28-30	12-8	8-12	8-11
VCU	10-7	10-18	22-12	10-14	9-3	2-4
Haverford	10-1	34-30	44-18	30-14	11-5	12-2
Harvard	15-5	30-34	32-16	12-19	11-10	2-2
at Northeastern	15-11	17-5	14-16	5-12	2-5	4-4
Old Dominion	9-8	9-32	20-18	18-15	9-16	4-0
at UNCW	14-6	27-19	36-16	20-9	5-10	9-4
James Madison	18-27	22-29	26-18	23-14	20-4	6-4
George Mason	7-9	21-9	24-30	21-19	18-6	6-8
at Delaware	16-15	23-8	26-20	6-11	18-10	9-9
at Hofstra	9-8	21-31	12-14	16-19	7-12	2-2
at Drexel	4-11	13-22	16-22	5-7	4-8	10-10
Towson	8-15	10-16	20-34	7-22	4-15	0-4
Georgia State	6-10	15-24	28-22	2-19	7-4	4-4
Northeastern	17-14	17-21	28-26	8-12	7-15	0-0
at VCU	10-18	21-22	22-32	5-25	9-7	4-6
UNCW						
at James Madison						
at Towson						
ESPN BracketBusters						
at Old Dominion						
Drexel						
Total	268-264	430-412	566-552	315-352	222-227	111-116



# **DISHING IT OUT**

W&M ranks fourth in the CAA in assists per game at 13.7. The average is the best for the College since 2004, and at its current pace, the Tribe's assist total for the season would ranks among the top 10 in the program's history. On three occasions, W&M has eclipsed the 20-assist mark. W&M dished out a season-best 23 helpers at Liberty on Nov. 29 and against Haverford on Dec. 20.

An even more impressive stats is W&M's percentage of field goals off assists. According to Kenpom.com (as of Feb. 9), the College ranks 31st nationally in assist percentage at 61.9 percent. That means that more than 60 percent of the Tribe's field goals made have come as a result of assists from teammates. The percentage is second among CAA schools.

# **DEFENSE A KEY TO SUCCESS**

One of the biggest keys to success for the College has been its play on the defensive end. W&M is 5-2 this season when holding opponents under 60 points this season. Under head coach Tony Shaver, W&M is 29-13 when allowing opponents to score fewer than 60 points in a game over the last six years. When W&M holds opponents to below 40 percent shooting from the floor, the Tribe is 4-1 in 2008-09 and 13-2 over the last two seasons. In Shaver's six years at the helm, the Green and Gold is 30-13 when holding opponents to a shooting percentage below 40 percent.

# **CLUTCH FREE THROWS**

While the Tribe is shooting 66 percent from the charity stripe on the season, W&M has seen its free throw percent increase dramatically over the final five minutes of regulation and in overtime. The Green and Gold connects on free throws at an 78 percent clip during that time frame. Junior guard David Schneider, who ranks 26th nationally at 86.1 percent from the foul line, is a near perfect 36-of-39 from the free throw line in the final five minutes and overtime. Here is a look at how the Tribe has fared from the free throw line over the final five minutes of regulation and in overtime:

Chris Darnell Alex Smith
Steven Hess
David Schneider
Quinn McDowell
Peter Stein
Kendrix Brown
Danny Sumner Sean McCurdy
Marcus Kitts
Matt McFadden
Total

10-of-10 (1.000) 3-of-3 (1.000) 2-of-2 (1.000) 36-of-39 (.923) 18-of-20 (.900) 11-of-14 (.786) 12-of-17 (.706) 16-of-24 (.667) 6-of-12 (.500) 2-of-5 (.400) 1-of-4 (.250) **117-of-150 (.780)** 

# **STEIN IN CHARGE**

Over the last two seasons, senior forward Peter Stein has been regarded as the Tribe's top defender, doing numerous things that do not translate over to the box score. Last season, Stein led the Tribe with 20 charges taken and in rebounding at 4.8 per game. He has already-bettered his charge total during his senior season as he once again tops the team charges taken with 21.

# **DOUBLE-DOUBLES AROUND**

Junior guard David Schneider became the third Tribe player this season to register a double-double, finishing with 15 points and 11 rebounds against George Mason on Jan. 14. Fellow classmate Danny Sumner had a double-double earlier this season against Navy, while freshman Quinn McDowell notched a double-double at home in the Tribe's win over Harvard. It marks the first time since the 2003-04 season that three different Tribe players registered a double-double during the season. Going into this season, no Tribe player had accomplished the feat in three seasons. During the 2003-04 season, four different W&M players registered double-doubles. Nick D'Antoni, Zeb Cope, Adam Hess and Corey Cofield each had double-doubles during that campaign.

# **DYNAMIC DUO**

The Tribe possesses one of the best 1-2 scoring punches in the CAA in juniors Danny Sumner and David Schneider. Schneider ranks 10th in the CAA at 13.9 points per game, while Sumner is 11th at 13.6. W&M is one of three schools in the league with two players among the top 12 in scoring. The duo has accounted for 615 of the Tribe's 1434 points this season, which equates to 42.9 percent. In 19 of the Tribe's 23 games this season, either Sumner or Schneider has led the Tribe in scoring with Sumner leading the way on 11 occasions and Schneider nine times.

On four occasions this season, both Sumner and Schneider scored 20 or more points. In W&M's home-opening win over Norfolk State, the duo both scored 20-plus points, becoming the first W&M pair to pull the trick since 2005. In W&M's 3OT loss to Navy, Schneider

# CAA

	CAA		Ove	rall
	W-L	Pct.	W-L	Pct.
Northeastern	11-2	.846	16-7	.696
VCU	10-3	.769	17-7	.708
George Mason	9-4	.692	16-7	.696
Drexel	8-5	.615	12-10	.545
Old Dominion	8-5	.615	15-8	.652
James Madison	8-5	.615	16-9	.640
Hofstra	7-6	.538	15-9	.625
Georgia State	5-8	.385	7-17	.292
Delaware	4-9	.308	10-15	.400
Towson	3-10	.231	8-17	.320
UNC Wilmington	3-10	.231	6-19	.240
William and Mary	2-11	.154	7-16	.304

# JAN. 31

VCU 66, Hofstra 62 Northeastern 73, Delaware 59 Drexel 60, Towson 53 Georgia State 58, W&M 51 Old Dominion 73, George Mason 71 James Madison 79, UNCW 73

# FEB. 3

George Mason 78, Hofstra 54 Old Dominion 71, Towson 62

# FEB. 4

W&M 68, Northeastern 63 UNC Wilmington 81, VCU 72 James Madison 82, Georgia State 69 Delaware 73, Drexel 70 OT

# FEB. 7

Hofstra 71, Towson 68 Northeastern 77, UNCW 65 James Madison 68, George Mason 66 Georgia State 70, Delaware 67 VCU 76, W&M 54 Old Dominion 63, Drexel 53

# FEB. 10

FEB. 10 Old Dominion at Hofstra	7 PM
FEB. 11 Georiga State at Towson James Madison at VCU Drexel at Northeastern UNCW at W&M	7 PM 7:30 PM 7 PM 7 PM
FEB. 12 George Mason at Delaware	7 PM
FEB. 14 Northeastern at George Mason VCU at Old Dominion UNCW at Georgia State Hofstra at Delaware W&M at James Madison	12 PM 2 PM 4 PM 4 PM 7 PM
FEB. 15 Towson at Drexel	3 PM
FEB. 18 Georgia State at Northeastern Delaware at VCU W&M at Towson Old Dominion at UNCW James Madison at Hofstra Drexel at George Mason	7 PM 7 PM 7 PM 7 PM 7 PM 7 PM



# **MISCELLANEOUS STATS**

### W-L RECORDS OF STARTING LINEUPS

4-3 - Brown, Schneider, Sumner, Darnell, Stein (W - NSU, RU, vs. SCSU, vs. Harvard; L - Navy, at LU, at LUC)

1-3 - McCurdy, Schneider, Sumner, Darnell, Stein (Wvs. Haverford; L - at PSU; at Ohio; at NU)

1-3 - McCurdy, Schneider, Sumner, Smith, Stein (W

- at UNCW; L - vs. ODU, vs. JMU, vs. Mason) 0-2 - Brown, Schneider, Sumner, McDowell, Stein (L

- vs. VCU, at Delaware)

0-1 - Brown, McDowell, Sumner, Darnell, Stein (L - at Hofstra)

0-1 - Brown, Schneider, McCurdy, McDowell, Stein (L - at Drexel)

0-1 - Brown, McCurdy, Sumner, McDowell, Stein (L - vs. Towson)

1-2 - Brown, Schneider, Sumner, McDowell, Kitts (W - vs. NU; L - vs. Ga. State, at VCU)

### TOTAL 3-POINT PLAYS

25 - Quinn McDowell (7); Sean McCurdy (5); Danny Sumner (4); David Schneider (4); Alex Smtih (2); Peter Stein (1); Marcus Kitts (1); Chris Darnell (1)

### TOTAL DUNKS

38 - Danny Sumner (21); Marcus Kitts (9); Chris Darnell (4); Peter Stein (2); Steven Hess (1); Alex Smith (1)

### TOTAL CHARGES TAKEN

41 - Peter Stein (21); David Schneider (15); Quinn McDowell (2); Chris Darnell (1); Sean McCurdy (1); Steven Hess (1)

# **CAREER GAMES**

PLAYERS	GP	GS
Peter Stein	111	81
Chris Darnell	102	28
David Schneider	81	77
Sean McCurdy <sup>^</sup>	78	16
Danny Sumner	77	45
Alex Smith	74	12
Steven Hess	69	0
Marcus Kitts	38	3
JohnMark Ludwick#	29	5
Quinn McDowell	23	8
Kendrix Brown	22	15
Matt McFadden	21	0
John Treherne	0	0

^ includes 61 games and 6 starts at Arkansas # includes 29 games and 5 starts at UTSA

and Sumner became only the second set of teammates in W&M history to score 30 or more points in the same game. Both turned in career-best totals as Schneider scored a game-high 31 points and Sumner added 30 points. The feat last occurred during the 1967-68 season.

# **50 PERCENT EQUALS VICTORIES**

The Tribe has been flawless under head coach Tony Shaver when it hits on 50 percent or better from the floor, going a combined 22-0 over his six seasons. W&M is 3-0 in 2008-09 when shooting 50 percent from the floor. The Tribe connected on 53.2 percent in wins over Norfolk State and Haverford, before hitting a season-high 57.4 percent at UNC Wilmington. Here is a look at the Tribe's 50-percent or better shooting from the field under Shaver:

Date Team 1/7/09 at UNCW 12/20/08 Haverford 11/19/08 Norfolk State 2/6/08 Hofstra 1/23/08 at Drexel James Madison 1/9/08 12/22/07 Montreat 2/7/07 James Madison 1/27/07 Georgia State 12/28/06 Hampton 12/22/06 UMBC 11/20/06 Wagner 2/4/06 Georgia State 1/28/06 James Madison 12/21/05 UNC Greensboro 11/26/05 Campbell 1/26/05 Towson 12/1/04 Longwood 1/28/04 at James Madison 1/26/04 Old Dominion 12/30/03 Campbell 11/23/03 Liberty

Drexel

W, 91-64 .540 (34-63)	Result W, 73-59 W, 83-50 W, 74-58 W, 74-62 W, 73-72 (OT) W, 69-66 W, 87-52 W, 71-56 W, 81-65 W, 72-67 W, 70-58 W, 72-67 W, 70-58 W, 77-53 W, 90-73 W, 86-68 W, 83-73 W, 93-79 W, 83-65 W, 90-60 W, 99-86 W, 82-67	Pct. (FGM-FGA) .574 (27-47) .532 (33-62) .532 (25-47) .529 (27-51) .529 (27-51) .550 (22-40) .532 (33-62) .540 (27-50) .609 (28-46) .512 (21-41) .500 (32-64) .633 (31-49) .518 (29-56) .536 (30-56) .521 (25-48) .500 (30-60) .600 (33-55) .545 (30-55) .545 (30-55)
	W, 86-77 W, 82-67	.545 (30-55) .500 (29-58)

# LEAD-DEFICIT COMPARISON

Game	LARGEST LEAD	LARGEST DEFICIT	FINAL	
at Penn State	Never	-17 (2nd - 15:59)	L, 51-65	
at Ohio	2 (1st - 1:09)	-19 (2nd - 1:19)	L, 55-74	
Norfolk State	28 (2nd - 13:18)	-2 (1st - 14:41)	W, 74-58	
Navy	10 (1st - 7:21)	-12 (2nd - 8:13)	L, 99-102 3OT	
Radford	20 (2nd - 0:41)	-6 (1st - 7:11)	W, 73-53	
vs. S. Carolina St.	15 (2nd - 1:58)	-2 (1st - 18:51)	W, 74-63	
at Liberty	3 (1st - 1:36)	-11 (2nd - 3:57)	L,74-80 2OT	
at Loyola (Chicago)	4 (1st - 9:26)	-15 (2nd - 19:44)	L, 61-64	
VCU	3 (1st - 15:31)	-21 (2nd - 3:29)	L, 50-66	
Haverford	35 (2nd - 0:27)	-3 (1st - 13:36)	W, 83-50	
Harvard	13 (2nd - 1:34)	-6 (1st - 6:38)	W, 67-54	
at Northeastern	5 (1st - 18:35)	-16 (2nd - 2:09)	L, 44-60	
Old Dominion	10 (1st - 6:26)	-15 (2nd - 3:38)	L, 50-62	
at UNCW	16 (2nd - 1:32)	-6 (1st - 12:55)	W, 73-59	
James Madison	14 (1st - 8:59)	-11 (2nd - 1:47)	L, 65-74	
George Mason	3 (1st - 11:51)	-12 (2nd - 15:29)	L, 57-61	
at Delaware	2 (1st - 17:54)	-12 (2nd - 2:29)	L, 62-71	
at Hofstra	6 (1st - 4:37)	-14 (2nd - 2:40)	L, 44-54	
at Drexel	6 (1st - 14:22)	-13 (2nd - 0:21)	L, 49-62	
Towson	8 (1st - 15:27)	-13 (2nd - 0:14)	L, 56-69	
Georgia State	3 (1st - 13:00)	-13 (2nd - 5:43)	L, 51-58	
Northeastern	13 (2nd - 11:58)	-6 (1st - 5:58)	W, 68-63	
at VCU	Never	-25 (2nd - 11:20)	L, 54-76	
UNCW				
at James Madison				
at Towson				
ESPN BracketBusters				
at Old Dominion				



# **MCDOWELL NAMED CAA ROOKIE OF THE WEEK**

Freshman forward Quinn McDowell was named CAA Rookie of the Week on Jan. 5. The 6-5, 195-pounder led W&M in scoring (12.5 ppg) and rebounding (7 rpg) in the Tribe's split against Harvard and Northeastern. He also shot 64.2 percent from the floor and was a perfect 7-of-7 from the free throw line. In the victory over Harvard, McDowell turned in his first collegiate double-double with career marks in points (13) and rebounds (10). He followed that up with 12 points and four rebounds off the bench at Northeastern.

# **FREE THROWS VALUABLE TO SUCCESS**

Free throw shooting has proven to be another key ingredient in the Tribe's winning recipe over the last few seasons. Getting to the foul line has been a valuable commodity for the Green and Gold. Last season, W&M was 12-1 when connecting on more free throws than its opponent, and so far in 2008-09, the Tribe is 7-5.

Over the last four seasons, W&M is 29-15 when shooting 20 or more free throws in a game. Last season, the College was 9-2 when attempting 20 or more freebies in a contest and the Green and Gold is 5-4 this year when pulling the trick. It is just as important for the Tribe to connect on its free throw opportunities. W&M was 9-1 last season when making more than 15 free throws in a game. Over the last three seasons, the College has posted a 18-9 mark when connecting on 15 or more free throws. The Tribe's record jumps to 12-2 over the last four seasons when hitting on 20-plus free throws.

### **MCDOWELL DOUBLE-DOUBLE**

Freshman forward Quinn McDowell became the second W&M player this year to register a double-double, finishing with 13 points and 10 rebounds. Both totals were season highs as McDowell became the first Tribe rookie since Corey Cofield in 2004 to register a double-double. Cofield had six double-doubles during his freshman year in 2003-04 on his way to earning CAA Rookie of the Year honors. McDowell was the second and one of only four freshmen in the CAA this season to register a double-double.

### **TRIUMPHANT RETURN**

After missing a total of 38 games over the last two seasons due to injuries, junior forward Alex Smith has made a big return to the W&M lineup in the College's victories over Haverford and Harvard. Smith missed 29 games last season due to injury, including the final 27 of the year after suffering a season-ending injury in December. The injuries carried over to the 2008-09 season, causing him to miss the opening nine games this season. In his first game back from injury vs. Haverford, he equaled a career-high with 16 points on 6-of-6 shooting from the floor. He connected on his only 3-point field goal attempt and finished with four rebounds. Smith tallied 10 points and seven rebounds in W&M's most recent contest against Harvard. The Greenville, S.C., native was 6-of-7 from the free throw line.

### **THIEVES ON THE COURT**

In the victory over Haverford, W&M tallied 16 steals, which were the most for the College since the 1991-92 season. The 16 swipes also tied the third-best total for the Tribe since steals became an official statistic during the 1985-86 season. In total, eight of the 10 Tribe players that saw action against the Fords tallied a steal. Senior Peter Stein, junior Sean Mc-Curdy and freshman Quinn McDowell each finished with three steals, while juniors Alex Smith and David Schneider each registered a pair of swipes. It marks the fifth time since the steals became an official NCAA statistic that W&M has tallied 16 or more in a game. Here is a look at the Tribe's single-game top-5 steals list (since 1985-86):

- 1) 18 vs. Virginia Wesleyan (11/22/91)
- 2) 17 vs. Marymount (2/4/92)
- 3) 16 vs. Haverford (12/20/08)
- 3) 16 at The Citadel (12/2/98)
- 3) 16 vs. UNC Greensboro (12/4/91)

# SCHOOL AND LEAGUE RECORDS FALL

In the Tribe's 80-74 overtime loss at Liberty in the championship game of the Liberty Thanksgiving Classic, W&M set a pair of school and CAA records. The College attempted a program-high 46 3-pointers, bettering the previous mark of 39 set last season in a victory over UNC Wilmington. The total also topped the CAA record of 45 attempted by VCU in 2003 and Navy in 1990. Junior guard David Schneider not only bettered the W&M school record for 3-pointers attempted in a game with 23, but also topped the CAA mark. The previous school mark as well as the CAA record was 16 by W&M's Greg Burzell at Richmond in 1988.

### **OVERTIME**

In the championship game of the Liberty Thanksgiving Classic, W&M played its second multiple overtime game of the season. In fact, the Tribe played a triple overtime game against Navy (Nov. 22) and a double overtime contest vs. Liberty (Nov. 29) in a week time frame. It marked the first time in school history that W&M played a triple OT and double OT game in the same season. The only other time W&M played two multiple OT games in a season was

# **TRIBE IN THE CAA RANKINGS**

as of Feb. 9

TEAM (TOP 6 ONLY) SCORING DEFENSE 6. W&M	65.1
REBOUNDING DEFENSE 5. W&M	33.8
ASSISTS 4. W&M	13.7
ASSIST-TO-TURNOVER RATIO 6. W&M	0.9
OFFENSIVE REBOUNDS 6. W&M	11.6
3-POINTERS MADE 5. W&M	6.8
INDIVIDUALS SCORING 10. David Schneider 11. Danny Sumner	13.9 13.6
FREE THROW PERCENTAGE 2. David Schneider	.861
<b>STEALS</b> 8. David Schneider	1.4
3-POINT FIELD GOAL PERCENTAGE T12. Danny Sumner	.333
<b>3-POINTERS MADE</b> 3. David Schneider 11. Danny Sumner	2.5 1.9
MINUTES PLAYED 9. David Schneider	33.3

# **GAME NOTES**



# **TOP W&M PERFORMANCES**

# POINTS

- 31 David Schnieder vs. Navy (11/22/08)
- 30 Danny Sumner vs. Navy (11/22/08)
- 24 Danny Sumner vs. Norfolk State (11/19/08)
- 23 David Schneider at Liberty (11/29/08)
- 23 Danny Sumner at Liberty (11/29/08)
- 22 David Schneider vs. S. Carolina St. (11/28/08)
- 21 Danny Sumner vs. Radford (11/25/08)

# REBOUNDS

- 11 Peter Stein vs. VCU (12/6/08)
- 11 Danny Sumner vs. Navy (11/22/08)
- 11 David Schneider vs. George Mason (1/14/09)
- 10 Quinn McDowell vs. Harvard (12/31/08)
- 9 Quinn McDowell at Delaware (1/17/09)
- 9 Kendrix Brown at Delaware (1/17/09)

# ASSISTS

- 8 Sean McCurdy vs. Haverford (12/20/08)
- 7 Sean McCurdy at Penn State (11/14/08)
- 7 David Schneider at Liberty (11/29/08)
- 6 David Schneider vs. Radford (11/25/08)
- 6 Chris Darnell vs. Norfolk State (11/19/08)
- 6 David Schneider vs. Norfolk State (11/19/08)

# STEALS

- 4 David Schneider vs. Radford (11/25/08)
- 4 David Schneider vs. George Mason (1/14/09)
- 3 Sean McCurdy at Hofstra (1/21/09)
- 3 Sean McCurdy vs. Haverford (12/20/08)
- 3 Peter Stein vs. Haverford (12/20/08)
- 3 Quinn McDowell vs. Haverford (12/20/08)
- 3 David Schneider vs. Navy (11/22/08)
- 3 David Schneider at Ohio (11/16/08)

# **BLOCKED SHOTS**

- 2 Danny Sunner vs. Towson (1/28/09)
- 2 Steven Hess at Drexel (1/24/09)
- 2 Danny Sumner at Hofstra (1/21/09)
- 2 Chris Darnell at Ohio (11/16/08)
- 2 Peter Stein at UNCW (1/7/09)
- 2 Steven Hess at UNCW (1/7/09)

# FIELD GOALS MADE

- 11 Danny Sumner vs. Navy (11/22/08)
- 10 Danny Sumner at Liberty (11/29/08)
- 9 David Schnieder vs. Navy (11/22/08)
- 9 Danny Sumner vs. Norfolk State (11/19/08)
- 8 David Schneider vs. S. Carolina St. (11/28/08)

# 3-POINT FIELD GOALS MADE

- 7 David Schneider vs. Navy (11/22/08)
- 7 David Schneider at Liberty (11/29/08)
- 5 David Schneider vs. Old Dominion (1/5/09)
- 5 David Schneider vs. S. Carolina St. (11/28/08)

# FREE THROWS MADE

- 9 Danny Sumner at Northeastern (1/3/09)
- 8 Chris Darnell vs. Radford (11/25/08)
- 8 David Scheider vs. Radford (11/25/08)
- 7 David Schneider vs. Northeastern (2/4/09)

during the 1978-79 season when it played two double OT games against East Carolina and Davidson. Those two games came nine days apart on Jan. 30, 1979 and Feb. 8, 1979.

The Tribe's triple overtime setback to Navy on Nov. 22 marked the fifth time in W&M history that the program played three overtime periods. The Green and Gold also played three OTs in 1949 against George Washington in the Southern Conference Tournament, in 1958 against Richmond, in 1961 against Furman in the Southern Conference Tournament and against Virginia Tech in 1981.

# **SUMNER FIVE STRAIGHT 20-POINT EFFORTS**

Junior wing Danny Sumner became the first W&M player in nearly 40 years to score 20-plus points in five straight games from Nov. 19-29. He tallied his fifth straight game with 20 or more points, pouring in a game-high 23 points in the championship game of the Liberty Classic against the host Flames. During the streak, the Fairfax, Va., native added 20 points against South Carolina State (Nov. 28), 24 vs. Norfolk State (Nov. 19), a career-high 30 points against Navy (Nov. 22) and 21 points vs. Radford (Nov. 25). He became the first Tribe player points. Sherwood had six consecutive games of 20-plus points against Richmond (21), at Duke (22), George Washington (20), Virginia Tech (23), VMI (22) and Virginia (20).

# 30 AND 10

Junior Danny Sumner was sensational for the Tribe in its tripled overtime loss to Navy, finishing with the program's first double-double in three seasons with 30 points and 11 rebounds. The fact that makes those numbers more impressive is that its the first time a Tribe player has scored 30 or more points and pulled down 10 or more rebounds in a game since 1961. All-American Jeff Cohen pulled the trick with 49 points and 31 rebounds against Richmond during the 1961 campaign.

# SUMNER NAMED CAA PLAYER OF THE WEEK

Junior Danny Sumner was named Colonial Athletic Association co-Player of the Week on Nov. 24. The 6-7 wing averaged 27 points and eight rebounds per game in the Tribe's first two home games of the season and shared the honor with Northeastern's Matt Janning.

In the home-opener against Norfolk State, Sumner scored a then-career high 24 points on 9-of-13 shooting from the floor in leading the College to a 74-58 win. The Fairfax, Va., native followed that performance by eclipsing his career mark for the second straight night, scoring 30 points and pulling down 11 rebounds. It was the first W&M double-double in three seasons. Sumner was 11-of-22 from the floor and 4-of-9 from 3-point range against the Midshipmen. With just five seconds remaining in regulation, the Tribe junior knocked down a trey from the left side to cap a 12-point W&M rally and send the game to OT. For the week, Sumner shot 60.6 percent (20-of-35) from the floor and 50 percent (7-of-14) from 3-point range.

# SCHNEIDER IN THE RECORD BOOKS

Junior David Schneider has already etched his name into the Tribe record books in a number of capacities. He ranks among the W&M career leaders in 11 career categories. Here is a look at where Schneider ranks in each category:

Assist-to-Turnover Ratio: 2nd (1.89) Minutes Per Game: 4th (32.9) Minutes Played: 14th (2668) 3-Pointers Made: 4th (161) 3-Pointers Attempted: 3rd (508) 3-Pointers Made Per Game: 3rd (1.99) Assists Per Game: 9th (3.11) Assists: 15th (252) Steals Per Game: 9th (1.37) Steals: 13th (111) Free Throw Percentage: 6th (80.7 percent)

# LIKE FATHER, LIKE SON

Six current Tribe players are following in their father's footsteps playing athletics collegiately. Senior Peter Stein, juniors David Schneider and Sean McCurdy, sophomores Marcus Kitts and Matt McFadden as well as freshman Quinn McDowell are second-generation college athletes.

Three fathers played basketball collegiately, while three more were college football players. Schneider's father, Jeff, played basketball at Virginia Tech, before being drafted in the fifth round of the 1982 NBA Draft by the Houston Rockets. McCurdy's father, Bob, was an All-American at the University of Richmond after leading the nation in scoring during the 1975 season. McFadden's father, John, played basketball for four years at Rutgers.

Kitts' father, Jon, played college football at Central Michigan from 1978-81, while Mc-Dowell's father, Dave, graduated from W&M in 1985 and played football for current Tribe head coach Jimmye Laycock. Stein's father, Mike, played football at Princeton from 1973-76.



# **KYLE GAILLARD, MATT RUM SIGN WITH TRIBE**

William and Mary head men's basketball coach Tony Shaver announced the signing of Kyle Gaillard (Huntersville, N.C./North Mecklenburg) and Matt Rum (Chapel Hill, N.C./Loyola Blakefield) to National Letters of Intent. Both players will be eligible to compete for the Tribe during the 2009-10 season.

# Kyle Gaillard (Huntersville, N.C./North Mecklenburg)

Gaillard is a three-year letterwinner for Duane Lewis at North Mecklenburg, where he helped propel the Vikings to the MECA-7 regular season championship and a North Carolina 4A Sectional Championship as a junior in 2008. The 6-7 lefty averaged 17 points per game for one of the top teams in the state of North Carolina last season, while shooting 43 percent from 3-point range. He was named to the MECA-7 All-Conference team and received all-region honors

Gaillard grew four inches between his sophomore and junior years of high school and is listed as a two-star recruit by Scout.com. He was ranked the 47th best small forward prospect in the class of 2009 by ESPN.com. As one of the top underclassmen in the state of North Carolina, Gaillard was invited to participate in the second annual Carolina Challenge in 2008 by national recruiting analyst Dave Telep. Prior to signing with the Tribe, Gaillard gained recruiting interest from Penn State, Michigan, Davidson and Winthrop. He was recently named a McDonald's All-American nominee.

During his high school career, Gaillard was named North Mecklenburg's Most Improved player in 2007. This coming season, he will serve as the Viking's team captain. Also during his high school career, Gaillard was a two-year letterwinner as a pitcher on the North Mecklenburg varsity baseball team.

During his AAU career, Gaillard was a part of six different teams that won North Carolina State Championships. He played for the Carolina Flight 11U-16U and the Charlotte Royals 17U. He participated in the 2008 Hoops Group Elite Camp and was named to two of their Super Seven lists, while playing in the summer event that included over 3,400 athletes. Hoops Group Elite ranked Gaillard the No. 6 in Best Player from Outside the Northeast list and also ranked him No. 3 in Best Players from North Carolina list.

Kyle is the son of Jill and Ted Gaillard and was born on April 15, 1991 in Naperville, Ill. His father, Ted, played baseball at the University of Delaware from 1977-79. At North Mecklenburg, Kyle was a Junior Marshall for the 2008 Graduating Class and was chosen based on his top 50 academic standing in the junior class of 525 students. As a senior in high school, Kyle was voted homecoming king at North Mecklenburg.

# Matt Rum (Chapel Hill, N.C./Loyola Blakefield)

Rum signs with the Tribe as one of the top players in the Baltimore area. As a junior, the 6-3 guard was named to the All MIAA 'A' Conference, All-Baltimore Catholic League and All-Baltimore County. Rum led Loyola Blakefield to the semifinals of the BCL playoffs for the first time since 1998 as he averaged 15.7 points per game, 5.7 rebounds and knocked down 44 3-point field goals. The Baltimore Catholic League is nationally known for its level of play, including producing numerous Division I and NBA players. Rum also was named the MVP of Gilman High School Holiday Tournament as a junior.

During his sophomore year at Loyola, Rum averaged 14.8 points per game, while shooting 40 percent from 3-point range. He highlighted the campaign by knocking down eight 3pointers on his way to a career-high 30 points in a victory over Archbishop Curley. Over his career at Loyola Blakefield, Rum has scored 720 points and knocked down 91 3-point field doals

Rum also received recruiting interest from Towson, Radford and Boston University. He played AAU basketball for Severna Park/Maryland 3D and is listed as a two-star recruit by Scout.com. Rum grew up in Chapel Hill, N.C., prior to moving to Baltimore for high school. He played AAU for the North Carolina Gators out of Greensboro and helped the program to 13U and 14U state champions.

As a youth, Rum was a ball boy at Duke University in 2000 when the Blue Devils had the likes of current and former NBA players Mike Dunleavy, Jr., Carlos Boozer, Shane Battier and Jason Williams. He is one of the first former Duke ball boys to earn a Division I scholarship to play basketball. Rum also had the opportunity to play HORSE against ESPN college basketball guru and Hall of Famer Dick Vitale during his time as a Blue Devil ball boy.

Matt is the son of Steve and Carol Rum and was born Nov. 9, 1989 in Alexandria, Va. His father, Steve, played professional baseball in Italy and Japan and is currently the senior associate vice president for development and alumni relations at Johns Hopkins Medicine. Along with his athletic exploits, Matt has also been involved with numerous community service projects, including Special Olympics and day camps for Eagle Scouts.

# NATIONAL POLLS

# ESPN/USA TODAY COACHES POLL (FEB. 9)

ESPN/USA TODAY COA	ACHES POLI	. (Feb. S
1. Connecticut (30)	22-1	774
2. Oklahoma (1)	23-1	735
<ol><li>North Carolina</li></ol>	21-2	711
<ol> <li>Pittsburgh</li> </ol>	21-2	689
5. Duke	20-3	604
6. UCLA	19-4	554
<ol><li>Louisville</li></ol>	18-4	553
<ol><li>Wake Forest</li></ol>	18-3	541
<ol><li>Michigan State</li></ol>	19-4	521
10. Memphis	20-3	486
11. Clemson	19-3	456
<ol><li>Marquette</li></ol>	20-3	446
13. Villanova	19-4	416
14. Xavier	20-3	375
15. Butler	21-2	346
16. Kansas	19-4	300
17. Utah State	23-1	258
<ol><li>Arizona State</li></ol>	18-5	214
19. Missouri	20-4	162
20. Illinois	19-5	143
21. Gonzaga	17-5	124
22. Syracuse	18-6	115
23. Purdue	17-6	114
24. Washington	17-6	86
25. Florida State	18-5	62

RECEIVING VOTES: Ohio State 55, Texas 50, LSU 50, Dayton 34, Minnesota 30, Florida 26, Davidson 9, Utah 9, South Carolina 7, Saint Mary's 5, Brigham Young 5, California 3, San Diego State 3, Penn State 2, UNLV 1, Arizona 1.

# ASSOCIATED PRESS POLL (FER 9)

ASSOCIATED PRESS POLL	(FEB. 9)	
1. Connecticut (67)	22-1	1,795
2. Oklahoma (3)	23-1	1,710
3. North Carolina (2)	21-2	1,672
<ol> <li>Pittsburgh</li> </ol>	21-2	1,583
5. Louisville	18-4	1,423
6. Duke	20-3	1,350
<ol><li>Wake Forest</li></ol>	18-3	1,242
8. Memphis	20-3	1,237
9. Michigan State	19-4	1,214
10. Marquette	20-3	1,137
11. UCLA	19-4	1,131
12. Clemson	19-3	1,097
13. Villanova	19-4	989
14. Xavier	20-3	893
15. Butler	21-2	762
16. Kansas	19-4	751
17. Missouri	20-4	395
18. Arizona State	18-5	389
19. Gonzaga	17-5	361
20. Purdue	17-6	353
21. Utah State	23-1	317
22. Illinois	19-5	303
23. Syracuse	18-6	280
24. Ohio State	17-5	216
25. Florida State	18-5	182

RECEVING VOTES: LSU 167, Washington 135, Texas 106, Florida 66, Minnesota 43, Dayton 31, California 16, Kansas State 8, West Virginia 8, South Carolina 7, Davidson 7, Miami (FL) 7, Utah 4, Arizona 4, San Diego State 2, Siena 2, Northeastern 2, Robert Morris 1, Boston College 1, Green Bay 1.

# ROSTER

# **BREAKDOWN**

BY CLASS FRESHMEN (4): Kendrix Brown, Quinn McDowell, John Treherne

SOPHOMORES (3): Marcus Kitts, John-Mark Ludwick, Matt McFadden

JUNIORS (5): Steven Hess, Sean McCurdy, David Schneider, Alex Smith, Danny Sumner

SENIORS (2): Chris Darnell, Peter Stein

# **By Height**

6-10: Steven Hess 6-9: Chris Darnell, Marcus Kitts, Peter Stein 6-7: Danny Sumner, JohnMark Ludwick 6-5: Quinn McDowell, Alex Smith 6-4: John Treherne 6-3: Kendrix Brown, David Schneider 6-2: Matt McFadden 6-1: Sean McCurdy

# BY STATE

ARIZONA (1): David Schneider New Jersey (2): Sean McCurdy, Matt McFadden North Carolina (2): Steven Hess, Marcus Kitts Оню (1): Quinn McDowell SOUTH CAROLINA (1): Alex Smith TEXAS (2): JohnMark Ludwick, Peter Stein VIRGINIA (4): Kendrix Brown, Chris

# By Position

Darnell, Danny Sumner, John Treherne

GUARDS (8): Kendrix Brown, Sean Mc-Curdy, Quinn McDowell, Matt McFadden, David Schneider, John Treherne

WINGS (2): Quinn McDowell, Danny Sumner

Forwards (7): Steven Hess, Chris Darnell, Marcus Kitts, JohnMark, Ludwick, Alex Smith, Peter Stein, Danny Sumner

NUN	MERICAL					
No.	Name	Pos.	<b>C</b> L./ <b>E</b> L.	HT.	WT.	HOMETOWN/HIGH SCHOOL/PREVIOUS SCHOOL
00	Steven Hess	F	Jr./Jr.	6-10	235	Charlotte, N.C./Gaston Day School
1	Kendrix Brown	G	Fr./Fr.	6-3	205	Norfolk, Va./Norview
2	David Schneider	G	Jr./Jr.	6-3	187	Phoenix, Ariz./Brophy Prep
3	Chris Darnell	F	Sr./Sr.	6-9	230	Stafford, Va./North Stafford
4	Alex Smith	F	Sr./Jr.	6-5	250	Greenville, S.C./Oak Hill Academy (Va.)
12	Matt McFadden	G	Jr./So.	6-2	185	Medford, N.J./Shawnee
15	Peter Stein	F	Sr./Sr.	6-9	240	Houston, Texas/Westbury Christian
20	Quinn McDowell	G/F	Fr./Fr.	6-5	195	Mason, Ohio/Archbishop Moeller
22	Danny Sumner	G/F	Jr./Jr.	6-7	215	Fairfax, Va./Paul VI
24	Sean McCurdy	G	Sr./Jr.	6-1	184	Jersey City, N.J./St. Anthony/Arkansas
25	John Treherne	G	Fr./Fr.	6-4	180	Chesapeake, Va./Norfolk Academy/Fork Union
33	JohnMark Ludwick*	F	So./So.	6-7	210	San Antonio, Texas/Reagan/UT-San Antonio
45	Marcus Kitts	F	So./So.	6-9	225	Holly Springs, N.C./Middle Creek

# **ALPHABETICAL**

No.	Name	Pos.	<b>CL./EL.</b>	HT.	WT.	Hometown/High School/Previous School
1	Kendrix Brown	G	Fr./Fr.	6-3	205	Norfolk, Va./Norview
3	Chris Darnell	F	Sr./Sr.	6-9	230	Stafford, Va./North Stafford
00	Steven Hess	F	Jr./Jr.	6-10	235	Charlotte, N.C./Gaston Day School
45	Marcus Kitts	F	So./So.	6-9	225	Holly Springs, N.C./Middle Creek
33	JohnMark Ludwick*	F	So./So.	6-7	210	San Antonio, Texas/Reagan/UT-San Antonio
24	Sean McCurdy	G	Sr./Jr.	6-1	184	Jersey City, N.J./St. Anthony/Arkansas
20	Quinn McDowell	G/F	Fr./Fr.	6-5	195	Mason, Ohio/Archbishop Moeller
12	Matt McFadden	G	Jr./So.	6-2	185	Medford, N.J./Shawnee
2	David Schneider	G	Jr./Jr.	6-3	187	Phoenix, Ariz./Brophy Prep
4	Alex Smith	F	Sr./Jr.	6-5	250	Greenville, S.C./Oak Hill Academy (Va.)
15	Peter Stein	F	Sr./Sr.	6-9	240	Houston, Texas/Westbury Christian
22	Danny Sumner	G/F	Jr./Jr.	6-7	215	Fairfax, Va./Paul VI
25	John Treherne	G	Fr./Fr.	6-4	180	Chesapeake, Va./Norfolk Academy/Fork Union

\* must sit out the 2008-09 season as a transfer from Texas-San Antonio

# **HEAD COACH**

Tony Shaver Record at William and Mary Record overall

62-109 (.363)/Sixth season 420-230 (.646)/23rd season

# **ASSISTANT COACHES**

Ben Wilkins (North Carolina State, 2001) - Third Season Jamion Christian (Mt. St. Mary's, 2004) - First season Jonathan Holmes (North Carolina, 2003) - First season

# **DIRECTOR OF BASKETBALL OPERATIONS**

David Kontaxis (South Florida, 2000) - First season

# **PRONUNCIATION GUIDE**

Peter Stein	STYNE
John Treherne	Tree-hern

vs. UNC Wilmington, 2/11/09



# TEAM

Played AP No. 1 team: at #1 Duke, L - 97-61, 12/30/91 Defeated team ranked 2-10 by AP: vs. #2 North Carolina, 78-75, 12/7/77

Defeated team ranked in the AP Top 25: vs. #2 North Carolina, 78-75, 12/7/77

Defeated A.P. top 25 on the road: at #8 West Virginia, 89-76, 3/3/61

# W&M INDIVIDUALS

Had a triple-double: Never

Had a double-double: David Schneider (15 pts., 11 rebs.) vs. George Mason, 1/14/09

Had 30-plus points and 10-plus rebounds: Danny Sumner (30 pts., 11 rebs.) vs. Navy, 11/22/08

Four players in double figures: David Schneider (16), Quinn Mc-Dowell (13), Chris Darnell (11) and Alex Smith (10) vs. Harvard, 12/31/08

Five players in double figures: Alex Smith (16), Danny Sumner (14), David Schneider (11), Sean McCurdy (10) and Peter Stein (10) vs. Haverford, 12/20/08

Six players in double figures: Todd Cauthorn (17), Thomas Roberts (14), Brendan Connor, Matt Verkey (13 each), Sean Duff (12), and David Cully (11) vs. Shenandoah, 12/22/92

Scored 30-39 points: Danny Sumner (30) and David Schneider (31) vs. Navy, 11/22/08

Scored 40-49 points: Jeff Cohen (49) vs. Richmond, 2/25/61 Two or more players score 20-29 points in the same game: David Schneider (23) and Danny Sumner (23) at Liberty, 11/29/08

Two or more players score 30-39 points in the same game: Danny Sumner (30) and David Schneider (31) vs. Navy, 11/22/08

Perfect at FT line (10 att.): Adam Hess (12-12) vs. VCU, 1/18/03 Perfect beyond 3-point line (5 att.): Never

Had 15-19 Rebounds: Adam Hess (15) at VCU, 2/25/02

Had 10 or more assists: Nick D'Antoni (11) at George Mason, 1/31/04

Had 6 or more steals: David Schneider (6) vs. Drexel, 2/20/08 Had 5 or more blocked shots: David Cully (10) vs. George Mason, 2/26/96

# **OPPONENT INDIVIDUALS**

Had a triple-double: Michael Anderson (10 pts., 11 rebs., 10 assts.), Drexel, 11/30/85

Had a double-double: Ben Finney (10 pts, 11 rebounds), vs. Old Dominion, 1/5/09

Four players in double figures: Anthony Smith (22), Seth Curry (21), Kyle Ohman (13) and Jesse Sanders (11) at Liberty, 11/29/08

Five players in double figures: Durell Vinson (27 pts.), Mark Porter (22), Jamal Smith (11), Joey Mundweiler (10) and James Ulrich (1), Wagner, 11/20/07

Six players in double figures: Vic Hamilton (24), Jonathan Kerner (16), Deron Rippey (14), Tim Basham (11), Othello Meadows (11), and Tony Parham (11), East Carolina, 2/14/96

Scored 30-39 points: Michael Deloach (32 pts.), Norfolk State, 11/19/08

Scored 40-49 points: Anton Gill (40 pts.), East Carolina, 1/19/94 Two or more players score 20-29 points in the same game: An-

thony Smith (22) and Seth Curry (21), at Liberty, 11/29/08 Perfect at FT line (10 att.): Bill Mayew (14-14), UNCW, 1/29/97 Had 15-19 Rebounds: Vladimir Kuljanin (19 Rebs.), at UNCW, 2/13/08

Had 10 or more assists: T.J. Carter (10), at UNCW, 2/13/08 Had 6 or more steals: Tramayne Hawthorne (6), Drexel, 1/23/08 Had 5 or more blocked shots: Greg Washington (7), at Hofstra 1/21/09

# **W&M FIELD GOAL SHOOTING**

Shot 50 percent or better: .574 at UNCW, 1/7/09 Shot 60 percent or better: .609 vs. Georgia State, 1/27/07 Shot 70 percent or better: .746 vs. Virginia Wesleyan, 2/1/84 Made 30-39 field goals: 33 vs. Haverford, 12/20/08 Made 40-49 field goals: 43 vs. George Mason, 2/27/95 Made 50 or more field goals: not since1986-87 Attempted 60-69 field goals: 60 vs. George Mason, 1/14/09 Attempted 70-79 field goals: 70 at Liberty, 11/29/08 Attempted 80-89 field goals: 84 vs. George Mason, 2/12/05 Attempted 90 or more field goals: not since1986-87

# **OPPONENT FIELD GOAL SHOOTING**

Shot 50 percent or better: .553, at VCU, 2/7/09 Shot 60 percent or better: .614, Navy, 11/28/06 Shot 70 percent or better: .705, Navy, 3/8/85 Made 30-39 field goals: 34, vs. Navy, 11/22/08 Made 40-49 field goals: 40, George Mason, 2/27/95 Made 50 or more field goals: not since 1986-87 Attempted 60-69 field goals: 63, vs. Towson, 1/28/09 Attempted 70-79 field goals: 75, vs. Navy, 11/22/08 Attempted 80-89 field goals: 80, Kansas State, 11/11/06 Attempted 90 or more field goals: 94, George Mason, 2/27/95

# **W&M THREE-POINT SHOOTING**

Shot 50 percent or better: .667 (10-15) at James Madison, 1/30/08 Shot 60 percent or better: .667 (10-15) at James Madison, 1/30/08 Shot 70-79 percent: .750 vs. Old Dominion, 2/17/01 Made 10-14 3-point field goals: 13 at Liberty, 11/29/08 Made 15 or more 3-pt. field goals: 16 vs. George Mason, 1/24/96 Attempted 20-29 3-point field goals: 22 at VCU, 2/7/09 Attempted 30-39 3-point field goals: 34 vs. Navy, 11/22/08 Attempted 40-49 3-point field goals: 46 at Liberty, 11/29/08

# **OPPONENT THREE-POINT SHOOTING**

Shot 50 percent or better: .500 (13-26) vs. VCU, 12/6/08 Shot 60 percent or better: .615 (8-13) at Ohio, 11/16/08 Shot 70-79 percent: .750 vs. Richmond, 11/30/88 Shot 80 percent or better: .800 vs. Wake Forest, 2/4/91 Made 10-14 3-point field goals: 11 at UNCW, 1/7/09 Made 15 or more 3-point field goals: 17 at VCU, 2/19/03 Attempted 20-29 3-point field goals: 26 vs. Northeastern, 2/4/09 Attempted 30-39 3-point field goals: 31 at UNCW, 1/7/09

# **W&M FREE THROW SHOOTING**

Shot 80 percent or better: .875 (14-16) at UNCW, 1/7/09 Shot 90 percent or better: .938 (15-16) vs. HBU, 11/25/07 Shot 100 percent: 1.000 (13-13) at Drexel, 2/7/04 Made 20-29 free throws: 28 vs. Radford, 11/25/08



Made 30-39 free throws: 32 vs. Hartford, 11/19/04 Made 40 or more free throws: not since1964 Attempted 10 or fewer free throws: 9 at Drexel, 1/24/09 Attempted 30-39 free throws: 32 vs. Radford, 11/25/08 Attempted 40-49 free throws: 41 vs. Hartford, 11/19/04 Attempted 50-59 free throws: not since 1986-87 Attempted 60 or more free throws: not since1964

# **OPPONENT FREE THROW SHOOTING**

Shot 80 percent or better: .933 (14-15) vs. Northeastern, 2/4/09 Shot 90 percent or better: .933 (14-15) vs. Northeastern , 2/4/09 Shot 100 percent: 1.000 (17-17) vs. Old Dominion, 1/26/08 Made 20-29 free throws: 27 vs. James Madison, 1/10/09 Made 30-39 free throws: 31 vs. VCU, 1/10/07 Made 40 or more free throws: not since1964 Attempted 10 or fewer free throws: 9 vs. Harvard, 12/31/08 Attempted 30-39 free throws: 30 vs. James Madison, 1/10/09 Attempted 40-49 free throws: 42 at George Mason, 1/3/02 Attempted 50-59 free throws: not since 1986-87 Attempted 60 or more free throws: not since1964

# W&M SCORING

Scored 80 or more points: 83 vs. Haverford, 12/20/08 Scored 90 or more points: 99 vs. Navy, 11/22/08 Scored 100 or more points: 101 vs. Elon, 12/22/98 Scored 110 or more points: 116 vs. George Mason, 2/27/94

# **OPPONENT SCORING**

Scored 80 or more points: 90 at Liberty, 11/29/08 Scored 90 or more points: 90 at Liberty, 11/29/08 Scored 100 or more points: 102 vs. Navy, 11/22/08 Scored 110 or more points: 127 at Virginia Tech, 1/29/73

# **W&M REBOUNDING**

Had 40 or more rebounds: 44 at Delaware, 1/17/09 Had 50 or more rebounds: 50 vs. Harvard, 11/31/08 Had 60 or more rebounds: 67 vs. Marymount, 11/29/95

# **OPPONENT REBOUNDING**

Had 40 or more rebounds: 42 at Hofstra, 1/21/09 Had 50 or more rebounds: 50 vs. Navy, 11/22/08 Had 60 or more rebounds: 60 at VMI, 2/10/65

# **W&M ASSISTS**

Had 20 or more assists: 23 vs. Haverford, 12/20/08 Had 30 or more assists: 33 vs. George Mason, 2/27/95

# **OPPONENT ASSISTS**

Had 20 or more assists: 20 at Wagner, 11/20/07 Had 30 or more assists: not since 1964

# **W&M BLOCKED SHOTS**

Had 10 or more blocked shots: 17 vs. George Mason, 2/26/96

OPPONENT BLOCKED SHOTS

Had 10 or more blocked shots: 13 vs. Drexel, 1/5/06

# W&M STEALS

Had 10 or more steals: 10 vs. James Madison, 1/10/09 Had 15 or more steals: 16 vs. Haverford, 12/20/08

# **OPPONENT STEALS**

Had 10 or more steals: 11 at VCU, 2/7/09 Had 15 or more steals: 15 vs. Towson, 1/28/09

# MISCELLANEOUS

Two W&M PLAYERS HAD A DOUBLE-DOUBLE IN THE SAME GAME: Adam Hess (23 pts., 10 rebs.) and Zeb Cope (11 pts., 11 rebs.) vs. Towson, 3/5/04

W&M PLAYER LED THE TEAM IN POINTS, REBOUNDS AND ASSISTS IN THE SAME GAME: David Schneider (19 points, 6 rebounds, 5 assists) at George Mason, 2/27/08

## W&M PLAYED 20T: at Liberty, 11/29/08 (L, 74-80)

W&M PLAYED 3OT:

vs. Navy, 11/22/08 (L, 99-102)

W&M PLAYED 4OT: Never

W&M SHOT 70 PERCENT FROM THE FLOOR IN A HALF: .727 (2nd Half 16-of-22) at UNCW, 1/7/09

W&M SHOT 60 PERCENT FROM THE FLOOR IN A HALF: .632 (12-of-19) (2nd half) vs. Norfolk State, 11/19/08

**W&M S**HOT LESS THAN **30** PERCENT FROM THE FLOOR IN A HALF: .251 (6-of-23) (1st Half) at Hofstra, 1/21/09

**W&M** Held an Opponent Below 10 percent shooting in a half: .091 (2-of-22) (1st Half) James Madison, 1/24/01

W&M Held an Opponent Below 20 percent shooting for the game: .197 (15-of-76), VMI, 1/17/96

**W&M** OVERCAME A DEFICIT IN THE FINAL FIVE MINUTES TO WIN A GAME: Overcame 48-41 deficit to win 58-57 (Georgia State, N, 3/7/08)

**W&M** OVERCAME A HALFTIME DEFICIT IN TWO CONSECUTIVE GAMES: Overcame 26-24 deficit to win 70-67 (James Madison, A, 1/30/08) Overcame 32-30 deficit to win 70-66 (UNCW, H, 2/2/08)

**W&M** OVERCAME A HALFTIME DEFICIT IN THREE CONSECUTIVE GAMES: Overcame 30-27 deficit to win 69-66 (James Madison, H, 1/9/08) Overcame 35-26 deficit to win 60-58 (Georgia State, A, 1/12/08) Overcame 34-22 deficit to win 55-53 (Northeastern, H, 1/16/08)



# TONY**SHAVER** Head Coach <sup>,</sup> Sixth Season at W&M

When Tony Shaver accepted the head coaching position at William and Mary in May of 2003, he set his sights on making the Tribe a winning program. Fast-forward five years and the two-time CAA Coach of the Year and National Mid-Major Coach of the Year finalist has led a revival of the Green and Gold program, and last season, took it to the brink of its first-ever CAA title and NCAA Tournament appearance. Despite all the recent success, Shaver's vision and intensity to win has not wavered.

"I do not want anyone to limit the vision of our program," Shaver said. "We expect our teams to win and the last two seasons have been exceptional steps toward where we know our program can be."

In 2007-08, William and Mary posted its first winning season in a decade finishing with a 17-16 ledger. In fact it was only the sixth time in school history that a Tribe team had won 17 or more contests. W&M also finished fifth in the league on the strength of a 10-8 CAA ledger. It marked only the second time in the Tribe's 23-year history in the CAA that it has won doubledigit games. Over the last two seasons, W&M ranks fifth in the league in conference wins with 18. The stat demonstrates the rising success of the Tribe program, given W&M won only 10 CAA games in Shaver's first three seasons at the helm.

In five seasons at the helm of the William and Mary men's basketball program, Tony Shaver has turned the William and Mary men's basketball program into a winner. Over the last two seasons, the program posted back-to-back 15-plus win seasons for the first time in a quarter of a century. The Tribe also put together consecutive seasons with a .500 or better record for the first time in 23 years.

Shaver was voted the 2008 CAA Coach of the Year by the league's media, coaches and sports information directors. The Shaver-led Tribe punctuated the honor by reeling off three-straight last-second wins on its way to the CAA Championship Game. Included in the run was a 56-54 win over regular season champion and No. 1 seed VCU in the semifinals. W&M won three contests to get to the championship game, matching the program's victory total in the tournament from the previous 22 years. As a result of the title game appearance, W&M had its first-ever national televised game and made its first appearance on ESPN.

The Tribe accomplished numerous other milestones during the historic 2007-08 season. W&M established not only school records, but CAA marks for 3-pointers made (257) and attempted (755) in a season. The Tribe also bettered the school standard for 3-pointers per game (7.79), double-digit 3-point efforts in a season (9) and consecutive double-digit 3-point shooting performances (5). Shaver engineered a quartet of double-digit comebacks for the Tribe in 2008, including three straight in wins over James Madison (1/9), at Georgia State (1/12) and against Northeastern (1/16). It marked the first time in school history W&M overcame two-straight double-digit second-half deficits, let alone three. The Tribe's 16-point second-half comeback at Georgia State was the largest deficit that W&M overcame on the road in 15 years. Shaver also reached a coaching milestone of his own on December 31, 2007, winning his 400th collegiate coaching game as the Tribe defeated Fairfield, 71-50, at Kaplan Arena.

W&M demonstrated its mettle as a winning team with not only its ability to overcame deficits, but also with being able to win close games. The Tribe won more than half its games (nine) when trailing at the half. W&M also won nine games by four or fewer points this season, bettering the total (six) from Shaver's first four seasons at the helm of the program. The Tribe put together a six-game CAA winning streak from Jan. 5 through Jan. 23, which marked only the third such league winning streak in Tribe history. Shaver also guided the Tribe to four straight CAA road wins in 2008. It equaled the program's longest CAA mark and was the second-longest single-season road winning streak in school history.

In 2006-07, Shaver earned CollegeInsider.com Colonial Athletic Association Coach of the Year honors after guiding the Tribe to a 15-15 record. It marked just the second time in the last 20 years W&M had won 15 games.



Shaver also led his troops to eight wins during the tough CAA portion; only the third time the Tribe has accomplished that feat. Another telling stat of the progression of the program was the four CAA road victories, highlighted by a 67-63 win over 2006 Final Four participant George Mason. In Shaver's first four seasons, W&M had won only three road affairs.

The 2006-07 season brought about a change in styles for the 31st W&M head coach. After spending much of his career coaching an up-tempo offense, featuring a trapping defense, Shaver switched over to a more perimeter-oriented attack last season. The Tribe offensive scheme now spreads the floor and relies on spacing, effective perimeter shooting and players reading and reacting to teammates' cuts and motion. Defensively, W&M employs a plethora of defensive systems to throw off opposing offenses.

The new style led to the Tribe ranking among the top 50 in the country in 3-point field goal defense as well as holding its opponents to 64.2 points per game, the best mark since the 1997-98 season. The College also established school records for 3-point field goals made and 3-point field goals attempted. The success of the new approach was never more evident than in the Tribe's Feb. 14 victory over eventual National Invitational Tournament participant Drexel, 60-47, in Williamsburg. It was the lowest point production for Drexel in four seasons, and marked the highest ranked team, in terms of RPI, that W&M had defeated since 2001.

There have been individual successes as well for the Green and Gold under Shaver's reign. On five occasions, a W&M player has been named All-CAA under Shaver, while another four have been named to the CAA All-Rookie Team. 2004 graduate Adam Hess, currently playing professionally in France, became the first player in school history to lead the CAA in scoring. An outstanding student and athlete, Hess was named the CAA Male Scholar-Athlete of the Year (for all sports) and was a First-Team Academic All-American and all-conference selection as a senior. Corey Cofield was voted the 2004 CAA Rookie of the Year, leading all freshmen in the league in points, rebounds and field goal percentage. W&M players have also enjoyed success in the classroom under Shaver, as on 10 occasions a Tribe player has been named to the CAA All-Academic team over the last five seasons, including a program-high thee in 2007 and 2008. This past season, junior David Schneider garnered the third CAA Men's Basketball Scholar-Athlete of the Year award under Shaver.

In total, four former W&M athletes who played under Shaver have gone on to or will shortly begin professional careers overseas. Hess is currently playing his second season for Artland in the German Bundesliga. He spent last season in France after earning Second-Team All-Bundesliga honors with Artland in 2007. Fellow 2004 graduate Zeb Cope is in his sixth professional season overseas and third in France. He is playing in the French Pro A League with JDA Dijon Bourgogne. Adam Payton, a 2007 graduate of W&M, completed his first season in 2008 with BC Boncourt in Switzerland and signed with Lille Metropole in the French N1 League. Laimis Kisielius, who graduated last season, will begin his professional career in Europe in the fall. **PLAYER PROFILE: STEVEN HESS** 



6 vs. Radford (11/25/08)

3 vs. Radford (11/25/08)

9 at Georgia State (1/12/08)

4 at Georgia State (1/12/08)

5 vs. Haverford (12/20/08)

6 at Georgia State (1/12/08)

1 vs. Fairfield (12/31/07)

at Drexel (1/24/09)

1 at N.C. State (11/15/07)

2, 8 times, most recently at Drexel (1/24/09)

Season 2. three times, most recently

None

SINGLE-GAME HIGHS

POINTS

Season Career

Season

Career

Season

Career

Season Career

Season

FREE THROWS

FREE THROW ATTEMPTS

Career

Career

FIELD GOALS

FIELD GOAL ATTEMPTS

**3-POINT FIELD GOALS** 

**3-POINT FIELD GOAL ATTEMPTS** 

JR. - F - 6-10 - 235 - CHARLOTTE, N.C./GASTON DAY



# NOTES

Appeared in 17 games as a sub in the low post ... Has connected on all six of his free throw attempts this season ... Played a season-high 16 minutes at Drexel and finished with four points and a career-high tying two blocked shots ... Turned in a solid all-around game with four points and a season-high four rebounds in only eight minutes of action at Delaware ... Blocked a career-high two shots, while also pulling down a pair of rebounds and adding a two-handed dunk at UNCW ... Saw a season-high 11 minutes off the bench against ODU and provided solid defense, while pulling down two boards, registering a steal and tallying an assist ... Pulled down a season-best four rebounds against Haverford ... Hit his first two free throws of the season against South Carolina State ... Provided a much needed spark off the bench with six points and three rebounds in the victory over Radford ... Helped W&M on a 9-0 second half run to put the game away with back-to-back offensive putbacks ... Connected on his only field goal attempt at Penn State, finishing with two points.

																	Season	2, three times, most recently
																	_	at Drexel (1/24/09)
				1	HESS' 2008	-09 GAM	E-BY-GAN	AE STATIS	TICS								Career	5 vs. Montreat (12/22/07)
Date	Opp	Min	FG-A	Pct	3FG-A	Pct	FT-A	Pct	O-D	Tot	PF	Α	то	в	s	Pts		、
N14	at Penn State	5	1-1	1.000	0-0	.000	0-0	.000	0-0	0	1	0	1	0	0	2	REBOUNDS	
N16	at Ohio	4	0-1	.000	0-0	.000	0-0	.000	0-0	0	0	0	2	0	0	0	Season	4 at Delaware (1/17/09)
N19	Norfolk State						DNP										Season	
N22	Navy	4	0-0	.000	0-0	.000	0-0	.000	0-0	0	1	0	0	0	0	0		4 vs. Haverford (12/20/08)
N25	Radford	8	3-3	1.000	0-0	.000	0-0	.000	2-1	3	4 0	0	1	0 0	1	6	Career	6 at Georgia State (1/12/08)
N28	vs. S. Carolina St.	3	0-0	.000	0-0	.000	2-2	1.000	0-1	1	0	0	0	0	0	2		
N29	at Liberty						DNP										Assists	
D2	at Loyola (Chicago)	1	0-0	.000	0-0	.000	0-0	.000	0-0	0	0	0	1	1	0	0	Season	1, three times, most recently
D6	VCU						DNP					•	•	~	~	•		at UNCW (1/7/09)
D20	Haverford	4	0-5	.000	0-0	.000	0-0	.000	3-1	4	1	0	0	0	0	0	Career	2 at Georgia State (1/12/08)
D31	Harvard						DNP										Career	
J3	at Northeastern	44	0-0	000	0-0	000	DNP 0-0	000		2	4	4	0	0	4	0		
J5 J7	Old Dominion at UNCW	11 6	1-1	.000 1.000	0-0	.000. .000.	0-0	.000 .000	1-1 1-1	2 2	2	1	0	0 2	0	0 2	STEALS	
J7 J10	James Madison	9	1-1	.500	0-0	.000	0-0	.000	0-0	2	1	0	0	0	1	2	Season	1 vs. Old Dominion (1/5/09)
J14	George Mason	5	0-0	.000	0-0	.000	0-0	.000	0-0	0	0	Ő	0	0	0	0	Career	2, 5 times, most recently
J17	at Delaware	8	1-1	1.000	0-0	.000	2-2	1.000	1-3	4	Ő	õ	ŏ	ŏ	Ő	4		at George Mason (2/27/08)
J21	at Hofstra	2	0-0	.000	0-0	.000	0-0	.000	0-0	Ō	Ő	ŏ	1	Ő	ŏ	0		
J24	at Drexel	16	1-1	1.000	0-0	.000	2-2	1.000	0-0	õ	õ	Õ	1	2	Õ	4	BLOCKED S	Suoto
J28	Towson	2	0-0	.000	0-0	.000	0-0	.000	0-0	õ	1	Õ	0 0	0	Õ	0		
J31	Georgia State	7	1-2	.500	0-0	.000	0-0	.000	0-0	Ō	Ó	1	1	1	Ō	2	Season	2 at Drexel (1/24/09)
F4	Northeastern	2	1-1	1.000	0-0	.000	0-0	.000	0-1	1	0	0	0	0	0	2		2 at UNCW (1/7/09)
F7	at VCU	4	0-0	.000	0-0	.000	0-0	.000	0-0	0	2	0	0	0	0	0	Career	2 at Drexel (1/24/09)
F11	UNCW																	2 at UNCW (1/7/09)
F14	at James Madison																	
F18	at Towson																MINUTES	
F21	ESPN BracketBuste	ers															Season	16 at Drexel (1/24/09)
F25	at Old Dominion																	
F28	Drexel																Career 2	1 vs. James Madison (1/9/08)

# HESS' CAREER STATISTICS

Season	G-GS	Min-Avg	FG-A	Pct	3FG-A	Pct	FT-A	Pct	OR-DR	Reb-Avg	PF-FO	Α	то	Blk	St	Pts-Avg
2006-07	23-0	141-6.1	9-17	.529	0-0	.000	7-16	.438	4-18	22-1.0	28-1	5	11	6	2	25-1.1
2007-08	28-0	246-8.8	23-40	.575	0-3	.000	9-16	.563	15-43	58-2.1	31-1	7	23	5	12	55-2.0
2008-09	17-0	99-5.8	9-17	.529	0-0	.000	6-6	1.000	8-8	16-0.9	12-0	4	8	6	2	24-1.4
Career	68-0	479-7.0	41-74	.554	0-3	.000	22-38	.579	27-69	96-1.4	71-2	16	42	17	16	104-1.5

HESS' C	CAA STAT	ISTICS														
Season	G-GS	Min-Avg	FG-A	Pct	3FG-A	Pct	FT-A	Pct	OR-DR	Reb-Avg	PF-FO	Α	то	Blk	St	Pts-Avg
2006-07	13-0	74-5.7	4-5	.800	0-0	.000	0-1	.000	1-10	11-0.8	16-1	4	6	4	2	8-0.6
2007-08	14-0	163-11.6	16-24	.667	0-1	.000	3-5	.600	7-28	35-2.5	17-0	4	16	3	11	35-2.5
2008-09	10-0	70-7.0	5-7	.714	0-0	.000	4-4	1.000	3-5	8-0.8	7-0	3	3	5	2	14-1.4
Career	37-0	298-8.1	25-36	.694	0-1	.000	7-10	.700	11-43	54-1.5	40-1	11	25	12	15	57-1.5

# '08-09 TRIBE BASKETBALL



# SINGLE-GAME HIGHS

POINTS		
Season	10 vs. JMU (1/10/09)	
Career	10 vs. JMU (1/10/09)	
FIELD GOA	19	
Season	4 vs. JMU (1/10/09)	
Career	4 vs. JMU (1/10/09)	
FIELD GOA	L ATTEMPTS 7 vs. Mason (1/14/09)	
3645011	7 vs. JMU (1/10/09)	
Career	7 vs. Mason (1/14/09)	
	7 vs. JMU (1/10/09)	
2 DON'T E	IELD GOALS	
Season	2 at VCU (2/7/09)	
Career	2 at VCU (2/7/09)	
3-Роімт Fi Season	2, 10 times, most recently	
Season	at VCU (2/7/09)	
Career	2, 10 times, most recently	
	at VCU (2/7/09)	
F T		
FREE THRO	4 at UNCW (1/7/09)	
Career	4 at UNCW (1/7/09)	
	· · ·	
	OW ATTEMPTS	
Season	4, three times, most recently at UNCW (1/7/09)	
Career	4, three, most recently	F
	at UNCW (1/7/09)	
_		
REBOUNDS Season	9 at Delaware (1/17/09)	
Career	9 at Delaware (1/17/09)	
Assists		
Season	5, three times, most recently vs. Towson (1/28/09)	
Career	5, three times, most recently	
00.00.	vs. Towson (1/28/09)	
_		
STEALS	2 five times most recently	
Season	2, five times, most recently at VCU (2/7/09)	
Career	2, five times, most recently	
	at VCU (2/7/09)	
PL COVET 6	Sucre	
BLOCKED Season	1, six times, most recently	
	vs. Northeastern (2/4/09)	
Career	1, six times, most recently	
	vs. Northeastern (2/4/09)	
MINUTES		
O O	04 T	L

# KENDRIX**brown** FR. - G - 6-3 - 205 - NORFOLK. N.C./NORVIEW

# NOTES

Started each of the Tribe's last seven games, leading W&M in assists in four of those contests ... Knocked downboth his 3-point attempts in the College's game at VCU, finishing with seven points and a team-best two steals ... Had three assists against both Delaware and Hofstra, before tallying four at Drexel ... Pulled down a career-best nine rebounds at Delaware ... Equalled a career high with five assists ... Finished with seven points, including a 3-point field goal, against Mason ... Scored a career-high 10 points with six rebounds against James Madison ... Led the Tribe with two steals against the Dukes ... Turned in a solid all-around game at UNCW, finishing with seven points, including a perfect 4-of-4 from the free throw line, while also providing the College with a good defensive effort ... Drew the defensive assignment of All-Ivy League guard Jeremy Lin in W&M's win over Harvard and held him to just nine points on 3-of-12 from the floor and 1-of-4 from 3-point range after Lin entered the game averaging 18.6 points per game and shooting averages of 51.9 percent from the floor and 48.8 percent from 3-point range ... Missed the College's game against Haverford with illness ... Led W&M in rebounding with six all on the defensive glass at Loyola (Chicago) ... Dished out a team-high four assists compared to just one turnover to go along with five rebounds against South Carolina State ... Played 30 minutes and turned in an impressive all-around stat line against the Spartans with eight points, four rebounds, three assists and two steals ... Dished out a team-high five assists and pulled down six rebound with his first collegiate blocked shot against Navy ... Limited NSU's leading scorer Corey Lyons to just seven points on 2-of-11 from the floor and 1-of-7 from 3-point range on the defensive end ... A key reserve coming off the bench in the first two games of the season, averaging 12.5 minutes per game ... Scored his first two collegiate points on a pull jumper in the second half against Penn State ... At Ohio, led W&M with five assists compared to zero turnovers in a career-high 18 minutes of action ... Added three rebounds and a steal against the Bobcats.

Career		most recently						P		\$ 200	18-00 CA	ME-BY-G	AME CT/	τιςτιςς								
	at U	NCW (1/7/09)	Date	Opp		Min	FG-A	Pct			Pct	FT-A	Pct	O-D	Tot	PF	Α	то	в	s	Pts	
_			N14	at Penn S		7	1-1	1.000		0-0	.000	0-0	.000	0-0	0	2	0	1	0	1	2	
REBOUNDS				at Ohio	lato	18	0-2	.000		)-0	.000	0-1	.000	2-1	3	1	5	Ó	ŏ	1	ō	
Season	9 at Delav	vare (1/17/09)	• N19	Norfolk St	tate	30	3-5	.600	1	1-2	.500	1-4	.250	0-4	4	1	3	3	0	2	8	
Career	9 at Delav	vare (1/17/09)	• N22	Navy		29	0-0	.000	(	0-0	.000	1-2	.500	2-4	6	4	5	5	1	0	1	
			• N25	Radford		24	1-4	.250	(	)-1	.000	0-0	.000	0-4	4	1	1	0	1	1	2	
Assists				vs. S. Ca		25	1-5	.200		1-2	.500	0-0	.000	2-3	5	2	4	1	0	0	3	
Season	5, three times,	most recently		at Liberty		23	0-3	.000		)-2	.000	1-2	.500	0-4	4	3	1	3	0	1	1	
		(son (1/28/09)	• D2	at Loyola	(Chicago)	19	3-6	.500		1-2	.500	0-0	.000	0-6	6	2	1	0	0	0	7	
Career	5, three times,	· · · ·	• D6	VCU		23	1-5	.200	(	0-0	.000	0-0	.000	2-1	3	4	2	3	0	2	2	
Jareer		riost recently (son (1/28/09)	D20	Haverford	1							DNP			-							
	vs. 10W	15011 (1/20/09)		Harvard	4	21	0-3	.000		0-0	.000	3-4	.750	2-3	5	0	2	2	1	0	3	
-			J3	at Northe		7	1-2	.500		1-2	.500	0-0	.000	0-0	0	1	0	1	0	0	3	
STEALS			J5	Old Domi		7	0-1	.000		0-0	.000	0-0	.000	1-1	2 1	1	0	0	1	1	0 7	
Season		most recently	J7   J10	at UNCW James Ma		19 22	1-1 4-7	1.000		1-1 )-1	1.000	4-4 2-2	1.000	0-1 3-3	6	1 2	1 0	1	0 0	0 2	10	
		VCU (2/7/09)	J14	George N		22	3-7	.429		1-2	.500	0-0	.000	1-2	3	2	0	1	0	1	7	
Career	2, five times,	most recently		at Delawa		27	1-3	.333		)-1	.000	2-2	1.000	3-6	9	3	3	1	Ő	1	4	
	at	VCU (2/7/09)		at Hofstra		21	1-1	.500		0-0	.000	0-0	.000	0-0	ő	3	3	1	õ	ò	2	
			• J24			21	1-3	.333		)-2	.000	0-0	.000	0-2	2	2	4	3	õ	2	2	
BLOCKED S	HOTS		• J28			31	0-3	.000		)-2	.000	1-2	.500	0-1	1	3	5	5	ĭ	ō	1	
Season	1. six times.	most recently	• J31	Georgia S	State	28	2-5	.400	-	1-2	.500	1-1	1.000	0-1	1	2	1	0	0	0	6	
		stern (2/4/09)	• F4	Northeast		24	0-2	.000	(	)-1	.000	0-0	.000	0-1	1	2	3	0	1	1	0	
Career		most recently	• F7	at VCU		22	2-4	.500	2	2-2	1.000	1-2	.500	1-2	3	4	2	3	0	2	7	
Jareer		stern (2/4/09)	F11	UNCW																		
	vs. Northea	ISIEITI (2/4/09)	F14	at James	Madison																	
			F18	at Towsor																		
MINUTES	04 · T	(1/00/00)	F21		acketBuste	rs																
Season		/son (1/28/09)	F25	at Old Do	minion																	
Career	31 vs. Iow	/son (1/28/09)	F28	Drexel																		
PDOM	VN'S CAREI	D CTATICT																				
						_			-	_									_			
Season		Min-Avg	FG-A	Pct	3FG-A	Pct	-	Г-А	Pct	-	R-DR	Reb-A	<u> </u>	PF-FO	Α	TO	Blk	St		ts-Av	<u> </u>	
2008-09		470-21.4	26-73	.356	9-25	.360	-	-26	.654		19-50	69-3.		46-0	46	35	6	18		78-3.5		
Career	22-15	470-21.4	26-73	.356	9-25	.360	0 17	-26	.654		19-50	69-3.	1	46-0	46	35	6	18		78-3.	5	
BROW	vn's caa s	TATISTICS																				
Season		Min-Avg	FG-A	Pct	3FG-A	Pct	+ F	Г-А	Pct	0	R-DR	Reb-A	va	PF-FO	А	то	Blk	St	Р	ts-Av	'n	
500301	0-00		. 0-A	1.00	01 O-A	1.01			1 01			ACD-A	- 9		~		Dir	01		.5-71	3	

13-8

13-8

274-21.1

274-21.1

17-44

17-44

.386

.386

6-16

6-16

.375

.375

11-13

11-13

.846

.846

11-21

11-21

32-2.5

32-2.5

30-0

30-0

24

24

Season

2008-09

Career

Career

20

20

3

51-3.9

51-3.9

12 3

**PLAYER PROFILES: DAVID SCHNEIDER** 

DAVID SCHNEIDER Ir. - G - 6-3 - 187 - Phoenix, Ariz,/Brophy Prep 2

# SINGLE-GAME HIGHS

31 vs. Navy (11/22/08)

31 vs. Navy (11/22/08)

9 vs. Navy (11/22/08)

9 vs. Navy (11/22/08)

23 at Liberty (11/29/08) 23 vs. Navy (11/22/08) 23 at Liberty (11/29/08)

23 vs. Navy (11/22/08)

7 at Liberty (11/29/08)

7 vs. Navy (11/22/08) 7 at Liberty (11/29/08)

7 vs. Navy (11/22/08)

23 at Liberty (11/29/08)

23 at Liberty (11/29/08)

8 vs. Radford (11/25/08)

10 at Old Dominion (1/5/08)

9 vs. Northeastern (2/4/09)

minion (1/5/00

POINTS

Career

Career

Season

Career

Season

Career

Season

Career

Season

Career

Season

FREE THROWS

FREE THROW ATTEMPTS

Season

FIELD GOALS

FIELD GOAL ATTEMPTS

3-POINT FIELD GOALS

3-POINT FIELD GOAL ATTEMPTS

### NOTES

Ranks in the top 10 in the CAA at 13.9 points per game ... Ranks second in the CAA in free throw percentage, while ranking third in 3-pointers made per game ... Ranks 31st nationally in free throw percentage and 88th in 3-pointers made per game (as of Feb. 9) ... Led W&M in scoring on nine occasions ... Moved into fourth on the W&M career 3-pointers made list against Hofstra ... Recorded his first career double-double with 15 points and 11 rebounds against George Mason ... Knocked down five 3-pointers on four occasions this year, including the most recent contest against ODU ... Earned Liberty Thanksgiving Classic All-Tournament team honors, averaging 22.5 points per game at the event, while connecting on 12 3-pointers over the two games ... Set a W&M record with 23 3-pointers attempted against Liberty and knocked down a career-high tying seven ... Tied a career-high with seven assists vs. Liberty ... Required stitches on two cuts and lost a tooth, diving out of bounds at the end of the first half to save the ball for W&M vs. Liberty, but returned to score a game-high 23 points, including the game-tying 3-pointer with 22.4 seconds remaining in regulation ... Hit on a career-best 8-of-8 from the free throw line against Radford ... Registered a season-high four steals against the Highlanders ... Erupted for a career-best 31 points on 7-of-15 from 3-point range to go along with four assists compared to zero turnovers in 48 minutes against Navy ... His 15 3-pointers attempted were a Kaplan Arena record ... Fouled out of his first career game at Ohio and had a team-best three steals ... Currently has the second-best assists-to-turnover ratio in W&M history at 1.89 (252/133) and the fourth-most minutes per game (32.9) in W&M history ... Ranks fourth in W&M history in career 3-pointers made (161) and third in career 3-pointers attempted (508) ... Ranks third in career 3-pointers made per game (1.99) ... Holds the ninth-best career assist per game total (3.11) and is 15th in total career assists with 252 ... Holds the ninth-best steals per game mark (1.37) and the 15th highest steals total (111) in school history ... Ranks sixth in W&M career free throw percentage (.807) ... Named CAA Men's Basketball Scholar Athlete of the Year as a sophomore in 2008 and garnered CAA All-Academic First-Team honors and CAA All-Championship accolades as well.

																Career	12 at Old Dominion (1/5/08)
			SCH	NEIDER'S 2	008-09	GAMF-RY	-GAME ST	TATISTICS								_	
Date Opp	Min	FG-A	Pct	3FG-A	Pct	FT-A	Pct	O-D	Tot	PF	Α	то	в	s	Pts	REBOUND	
N14 at Penn State	31	3-12	.250	2-10	.200	1-2	.500	0-0	0	2	1	1	0	Ō	9		11 vs. George Mason (1/14/09)
<ul> <li>N16 at Ohio</li> </ul>	18	1-4	.250	1-2	.500	2-2	1.000	1-1	2	5	0	2	0	3	5	Career	11 vs. George Mason (1/14/09)
<ul> <li>N19 Norfolk State</li> </ul>	34	5-12	.417	3-7	.429	7-8	.875	0-1	1	4	6	3	1	2	20		
<ul> <li>N22 Navy</li> </ul>	48	9-23	.391	7-15	.467	6-6	1.000	0-3	3	4	4	0	0	3	31	Assists	
<ul> <li>N25 Radford</li> </ul>	38	3-12	.250	2-8	.250	8-8	1.000	0-0	0	0	6	0	0	4	16	Season	7 at Liberty (11/29/08)
<ul> <li>N28 vs. S. Carolina St.</li> </ul>	35	6-11	.545	5-8	.625	5-7	.714	0-5	5	3	4	1	0	1	22	Career	7, four times, most recently
N29 at Liberty	45	7-23	.304	7-23	.304	2-2	1.000	1-4	5	4	7	1	0	0	23		at Liberty (11/29/08)
D2 at Loyola (Chicago		0-7	.000	0-6	.000	2-2	1.000	0-0	0	4	2	3	0	1	2		
• D6 VCU	34	4-14	.286	2-8	.250	0-0	.000	2-2	4	0	4	2	0	0	10	STEALS	
D20 Haverford	29	4-11	.364	3-9	.333	0-0	.000	0-4	4	0	5 3	1	0	2	11 16	Season	4 vo Mason (1/14/00)
D31 Harvard     J3 at Northeastern	39 29	6-13 1-8	.462 .125	2-5 0-3	.400 .000	2-2 0-0	1.000	1-4 1-1	5 2	2 2	3	2	0 0	0 2	2	Season	4 vs. Mason (1/14/09)
• J5 Old Dominion	32	5-11	.125	0-3 5-9	.000	2-3	.667	0-3	2	2	0	2	0	0	17		4 vs. Radford (11/25/08)
• J7 at UNCW	29	5-10	.500	2-4	.500	2-3 5-5	1.000	0-3	4	3	0	1	0	0	17	Career	6 vs. Drexel (2/20/08)
J10 James Madison	35	3-16	.188	1-12	.083	4-5	.800	2-1	3	3	2	Ö	1	2	11		
J14 George Mason	34	6-15	.400	1-9	.111	2-2	1.000	3-8	11	4	2	2	ò	4	15	BLOCKED	
• J17 at Delaware	34	3-14	.214	0-7	.000	0-0	.000	0-4	4	4	1	2	ŏ	1	6	Season	1 vs. JMU (1/10/09)
J21 at Hofstra	28	4-11	.364	4-8	.500	6-8	.750	0-2	2	5	ò	ō	Ő	2	18		1 vs. Norfolk State (11/19/08)
J24 at Drexel	38	7-14	.500	3-5	.600	0-0	.000	1-1	2	2	2	0	0	1	17	Career	1, three times, most recently
J28 Towson						DNP											vs. JMU (1/10/09)
<ul> <li>J31 Georgia State</li> </ul>	26	3-12	.250	1-8	.125	1-1	1.000	0-2	2 3	4	1	0	0	1	8		
<ul> <li>F4 Northeastern</li> </ul>	38	4-12	.333	3-9	.333	7-9	.778	2-1	3	0	4	4	0	2	18	MINUTES	
F7 at VCU	32	5-15	.333	1-8	.125	0-0	.000	1-2	3	2	3	1	0	0	11	Season	48 vs. Navy (11/22/08)
F11 UNCW																Career	
F14 at James Madison																Career	48 vs. Navy (11/22/08)
F18 at Towson																	
F21 ESPN BracketBust	ers																
F25 at Old Dominion																	
F28 Drexel																	

# SCHNEIDER'S CAREER STATISTICS

Season	G-GS	Min-Avg	FG-A	Pct	3FG-A	Pct	FT-A	Pct	OR-DR	Reb-Avg	PF-FO	Α	то	Blk	St	Pts-Avg
2006-07	26-24	786-30.2	60-186	.323	42-141	.298	49-73	.671	22-69	91-3.5	64-0	69	48	0	24	211-8.1
2007-08	33-32	1140-34.5	95-280	.339	64-184	.348	106-124	.855	37-111	148-4.5	77-0	124	56	1	56	360-10.9
2008-09	22-21	732-33.3	94-280	.336	55-183	.301	62-72	.861	15-53	68-3.1	59-2	59	29	2	31	305-13.9
Career	81-77	2668-32.9	249-746	.334	161-508	.317	217-269	.807	74-233	307-3.8	199-2	252	133	3	111	876-10.8

# SCHNEIDER'S CAA STATISTICS

Season	G-GS	Min-Avg	FG-A	Pct	3FG-A	Pct	FT-A	Pct	OR-DR	Reb-Avg	PF-FO	Α	то	Blk	St	Pts-Avg
2006-07	17-15	521-30.6	41-126	.325	27-96	.281	30-45	.667	17-46	63-3.7	41-0	42	27	0	12	139-8.2
2007-08	18-18	627-34.8	51-143	.357	30-94	.319	57-68	.838	18-63	81-4.5	42-0	60	26	0	34	189-10.5
2008-09	12-11	379-31.6	50-152	.329	23-90	.256	27-33	.818	12-31	43-3.6	31-1	21	16	1	15	150-12.5
Career	47-44	1537-32.7	142-421	.337	80-280	.286	114-146	.781	47-140	187-4.0	114-1	123	68	1	61	478-10.2

# '08-09 TRIBE BASKETBALL



SINGLE-GAME HIGHS	
POINTS           Season         14 vs. Radford (11/25/08)           Career         16 vs. Montreat (12/22/07)	
FIELD GOALSSeason5 vs. Harvard (12/31/08)Career7 vs. Montreat (12/22/07)	
FIELD GOAL ATTEMPTS           Season         7 vs. Harvard (12/31/08)           7 at Penn State (11/14/08)           Career         11 vs. Montreat (12/22/07)           11 at Wagner (11/20/07)	
3-POINT FIELD GOALS Season 2, three times, most recently at Liberty (11/29/08) Career 2, five times, most recently at Liberty (11/29/08)	
<b>3-POINT FIELD GOAL ATTEMPTS</b> Season 6 at Penn State (11/14/08) Career 6 at Penn State (11/14/08)	
FREE THROWSSeason8 vs. Radford (11/25/08)Career8 vs. Radford (11/25/08)	
FREE THROW ATTEMPTSSeason9 vs. Radford (11/25/08)Career9 vs. Radford (11/25/08)	_
REBOUNDS           Season         8 vs. Georgia State(1/31/09)           Career         9 at Hampton (12/29/07)           9 vs. Houston Baptist (11/25/07)	
Assists Season 6 vs. Norfolk State (11/19/08) Career 6 vs. Norfolk State (11/19/08)	
STEALS           Season         1, five times, most recently at Hofstra (1/21/09)           Career         2 vs. VMI (12/20/07)	
BLOCKED SHOTS Season 2 at Ohio (11/16/08) Career 2, five times, most recently at Ohio (11/16/08)	

# **CHRISDARNELL** Sr. - F - 6-9 - 230 - Stafford, VA./North Stafford



# NOTES

Started 12 of his 20 games played this season ... Pulled down eight rebounds off the bench against Georgia State ... Returned to the Tribe lineup after missing games against Old Dominion, UNCW and James Madison due to injury ... Finished with 10 points and six rebounds off the bench at Delaware ... Led the Tribe in rebounding in three straight games against Radford, South Carolina State and Liberty with seven rebounds in each contest ... Has pulled down five or more rebounds in 10 games this season ... Was 5-of-7 from the floor, including a pair of dunks in finishing with 11 points and seven rebounds against Harvard ... Turned in a nice all-around game with eight points and five rebounds against VCU ... Knocked down two 3-pointers for the second time in three games against Liberty and finished with eight points and four assists before fouling out ... Turned in his best game of the season in the win over Radford, finishing with 14 points and a game-high seven rebounds ... Was 2-of-3 from 3-point range, tying a career-best for treys made in a game, while establishing career marks connecting on 8-of-9 from the charity stripe .... Totaled five rebounds and knocked down his first two free throws of the season against Navy ... Led W&M in assists (6) and rebounds (6) in the season-opening win over Norfolk State ... His assist total was a career-high compared to just two turnovers ... Equaled his career high with two 3-point field goals against Penn State ... Finished with three assists and a steal against the Nittany Lions as well ... Finished with four points, all in the second half, at Ohio ... Tied a career-high with two blocked shots vs. the Bobcats ... Had an impressive follow-up dunk over a pair of Ohio defenders off a missed jumper in the second half.

(11/25/08)																	_
(11/25/08)				DAI	RNELL'S 20	08-09 G	AMF-BY-C	GAME STA	TISTICS								
	Date Opp	Min	FG-A	Pct	3FG-A	Pct	FT-A	Pct	O-D	Tot	PF	Α	то	в	s	Pts	
	N14 at Penn State	29	2-7	.222	2-6	.333	0-0	.000	1-1	2	3	3	1	0	1	6	
e(1/31/09)	<ul> <li>N16 at Ohio</li> </ul>	20	2-3	.667	0-1	.000	0-0	.000	2-1	3	0	0	4	2	0	4	
(12/29/07)	<ul> <li>N19 Norfolk State</li> </ul>	31	1-3	.333	0-2	.000	0-0	.000	1-5	6	3	6	2 3	0	0	2	
(11/25/07)	<ul> <li>N22 Navy</li> </ul>	39	1-3	.333	0-1	.000	2-2	1.000	2-3	5	3	1	3	0	0	4	
(11/20/07)	<ul> <li>N25 Radford</li> </ul>	31	2-5	.400	2-3	.667	8-9	.889	3-4	7	3	3	1	0	1	14	
	<ul> <li>N28 vs. S. Carolina St.</li> </ul>	24	1-4	.250	1-4	.250	0-0	.000	3-4	7	1	2	1	0	0	3	
	<ul> <li>N29 at Liberty</li> </ul>	37	2-4	.500	2-4	.500	2-2	1.000	3-4	7	5	4	0	1	1	8	
(11/19/08)	<ul> <li>D2 at Loyola (Chicago)</li> </ul>		0-2	.000	0-2	.000	0-0	.000	1-1	2	1	0	0	0	0	0	
(11/19/08)	D6 VCU	24	3-4	.750	0-1	.000	2-2	1.000	1-4	5 5	1	2 4	0	0	0	8	
` '	<ul> <li>D20 Haverford</li> </ul>	21	2-5	.400	0-2	.000	0-0	.000	1-4	5	3		3	1	1	4	
	<ul> <li>D31 Harvard</li> </ul>	24	5-7	.714	0-0	.000	1-1	1.000	2-5	7	2	2	3	0	0	11	
at recently	<ul> <li>J3 at Northeastern</li> </ul>	23	0-3	.000	0-1	.000	0-0	.000	1-2	3	3	0	1	0	0	0	
st recently	J5 Old Dominion						DNP										
a (1/21/09)	J7 at UNCW						DNP										
(12/20/07)	J10 James Madison						DNP			-							
	J14 George Mason	13	0-2	.000	0-1	.000	4-4	1.000	1-1	2	0	0	2 3	0	0	4	
	J17 at Delaware	19	3-7	.429	0-2	.000	4-4	1.000	4-2	6	4	0		0	0	10	
(11/16/08)	J21 at Hofstra	22	1-4	.250	0-2	.000	0-0	.000	0-2	2 3	2 0	0	1	1	1	2	
	J24 at Drexel	10	0-3	.000	0-1	.000	0-1	.000	1-2			0	0	0	0	0	
st recently	J28 Towson	8	0-1	.000	0-0	.000	0-0	.000	0-1	1	1	1	1	0	0	0	
(11/16/08)	J31 Georgia State	20	2-4	.500	0-0	.000	1-2	.500	4-4	8	4	0	2 1	0	1	5	
	F4 Northeastern	20	1-3	.333	0-0	.000	2-2	1.000	1-3	4	2	3		0	0	4	
	F7 at VCU	15	1-2	.500	1-2	.500	2-2	1.000	1-1	2	0	1	3	0	1	5	
(11/22/08)	F11 UNCW																
(11/22/08)	F14 at James Madison																
(11/22/00)	F18 at Towson																
	F21 ESPN BracketBuste	ers															
	F25 at Old Dominion																
	F28 Drexel																

# DARNELL'S CAREER STATISTICS

39 vs. Navy

39 vs. Navy

MINUTES Season

Career

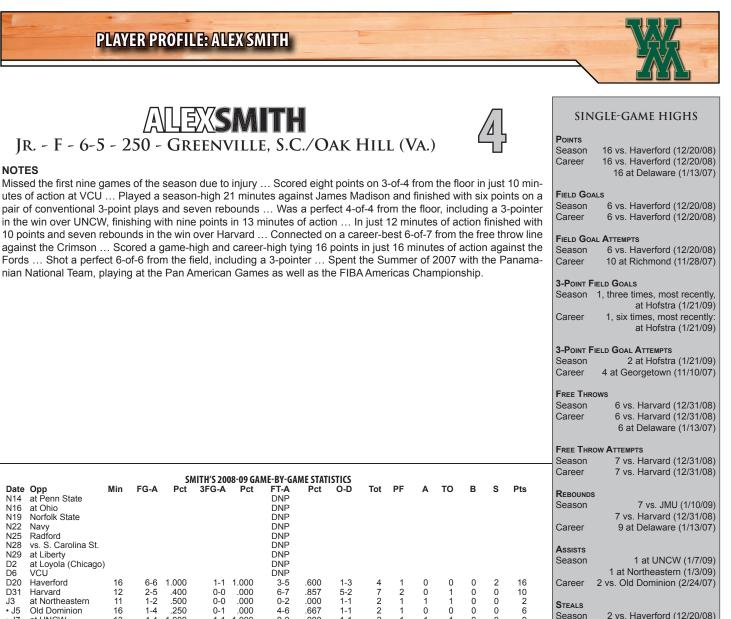
Season	G-GS	Min-Avg	FG-A	Pct	3FG-A	Pct	FT-A	Pct	OR-DR	Reb-Avg	PF-FO	Α	то	Blk	St	Pts-Avg
2005-06	21-1	237-11.3	23-60	.383	4-18	.222	5-8	.625	14-32	46-2.2	5-0	13	13	3	3	55-2.6
2006-07	28-2	292-10.4	20-52	.385	4-14	.286	8-18	.444	12-37	49-1.8	31-0	18	20	5	4	52-1.9
2007-08	33-13	742-22.5	55-138	.399	10-45	.222	25-34	.735	36-86	122-3.7	55-1	45	50	12	9	145-4.4
2008-09	20-12	443-22.2	29-76	.382	8-35	.229	28-31	.903	33-55	87-4.4	41-1	32	32	5	7	94-4.7
Career	102-28	1714-16.8	127-326	.390	26-112	.232	65-91	.714	95-209	304-3.0	132-2	108	116	25	21	346-3.4

# DARNELL'S CAA STATISTICS

Season	G-GS	Min-Avg	FG-A	Pct	3FG-A	Pct	FT-A	Pct	OR-DR	Reb-Avg	PF-FO	Α	то	Blk	St	Pts-Avg
2005-06	15-1	174-11.6	16-47	.340	2-13	.154	5-8	.625	12-23	35-2.3	3-0	9	10	3	3	39-2.6
2006-07	16-0	167-10.4	11-30	.367	2-10	.200	7-13	.538	7-21	28-1.8	19-0	8	6	2	2	31-1.9
2007-08	18-4	396-22.0	18-63	.286	4-24	.167	15-22	.682	13-46	59-3.3	32-0	24	30	5	6	55-3.1
2008-09	10-2	174-17.4	11-33	.333	1-10	.100	15-17	.882	14-22	36-3.6	17-0	7	14	1	3	38-3.8
Career	59-7	911-15.4	56-173	.324	9-57	.158	42-60	.700	46-112	158-2.7	71-0	48	60	11	14	163-2.8

# vs. UNC Wilmington, 2/11/09

20



N19	Norfolk State						DNP												7	vs. Ha	rvard (12/31/08)
N22	Navy						DNP										Ca	reer			laware (1/13/07)
N25	Radford						DNP														· · · ·
N28	vs. S. Carolina St.						DNP										Ass	SISTS			
N29	at Liberty						DNP DNP										Sea	ason		1 a	t UNCW (1/7/09)
D2 D6	at Loyola (Chicago) VCU						DNP												1 a		neastern (1/3/09)
D20	Haverford	16	6-6	1.000	1-1	1.000	3-5	.600	1-3	4	1	0	0	0	2	16	Ca	reer			minion (2/24/07)
D31	Harvard	12	2-5	.400	0-0	.000	6-7	.857	5-2	7	2	ŏ	1	Ő	Ō	10	Ca	1001	2 v3. (		
J3	at Northeastern	11	1-2	.500	0-0	.000	0-2	.000	1-1	2	1	1	1	Õ	Ő	2	6	EALS			
• J5	Old Dominion	16	1-4	.250	0-1	.000	4-6	.667	1-1	2	1	0	0	0	0	2 6			0		
• J7	at UNCW	13	4-4	1.000	1-1	1.000	0-0	.000	1-1	2	1	1	1	0	0	9		ason			erford (12/20/08)
• J10	James Madison	21	2-3	.667	0-0	.000	2-2	1.000	4-3	7	2	0	1	0	1	6	Ca	reer	,		es, most recently
• J14	George Mason	7	1-2	.500	0-0	.000	0-1	.000	1-0	1	0	0	0	0	0	2			VS	s. Have	erford (12/20/08)
J17	at Delaware	7	0-3	.000	0-0	.000	2-2	1.000	0-1	1	0	0	1	0	0 0	2					
J21 J24	at Hofstra at Drexel	16	1-4 0-0	.250 .000	1-2 0-0	.500 .000	0-0 0-0	.000 .000	0-3 0-0	3	2	0	0	0	0	3 0	BLO	OCKED S	внотз		
J24 J28	Towson	2	0-0	.000	0-0	.000	1-2	.500	2-0	2	0	0	0	0	0	1	Sea	ason			
J31	Georgia State	5	0-4	.000	0-0	.000	0-0	.000	1-0	1	1	1	0	0	ő	Ó	Ca	reer	3, tv	vo time	es, most recently
F4	Northeastern	0	• -		• •	.000	DNP	.000		·	·		0	0	Ŭ	•				VS.	Drexel (2/14/07)
F7	at VCU	10	3-4	.750	0-0	.000	2-2	1.000	1-2	3	4	0	0	0	0	8					```
F11	UNCW																MIN	UTES			
F14	at James Madison																	ason		21	/s. JMU (1/10/09)
F18	at Towson																	reer	24		laware (1/13/07)
F21 F25	ESPN BracketBuste	rs																	27	ut De	
F25 F28	at Old Dominion Drexel																				
120	DIEXEI																				
SN	AITH'S CAREEI	R STAT	IST	ICS																	
Se	ason G-GS	Min-A	vg	FG-A	Po	t 3	FG-A	Pct	FT-A	Pct	0	R-DR	Reb	o-Avg	F	PF-FO	Α	то	Blk	St	Pts-Avg
20	05-06 27-3	252-9.	.3	23-51	.45	51	0-1	.000	23-35	.657	1	6-40	56	-2.1	-	25-1	4	21	6	5	69-2.6
	06-07 30-4	442-14	.7	61-116	.52		2-9	.222	41-59	.695		8-59		7-3.6		65-1	12	36	8	7	165-5.5
20	07-08 4-1	48-12	.0	7-22	.31	8	1-4	.250	3-7	.429		7-4	11	-2.8		5-0	1	1	2	1	18-4.5

SMITH'	S CAA S	TATISTICS														
Season	G-GS	Min-Avg	FG-A	Pct	3FG-A	Pct	FT-A	Pct	OR-DR	Reb-Avg	PF-FO	Α	то	Blk	St	Pts-Avg
2005-06	17-1	160-9.4	14-29	.483	0-1	.000	13-20	.650	10-27	37-2.2	17-1	2	11	2	3	41-2.4
2006-07	18-2	260-14.4	33-63	.524	2-7	.286	29-37	.784	35-34	69-3.8	35-0	9	22	3	3	97-5.4
2007-08	1-1	10-10.0	0-3	.000	0-0	.000	1-2	.500	1-1	2-2.0	0-0	1	0	0	0	1-1.0
2008-09	11-4	116-10.5	13-32	.406	2-5	.400	11-17	.647	12-12	24-2.2	12-0	3	5	0	1	39-3.5
Career	47-8	547-11.6	60-127	.472	4-13	.308	54-76	.711	58-74	132-2.8	64-1	15	38	5	6	178-3.8

.690

.669

18-17

89-120

35-2.7

209-2.8

15-0

110-2

3

20

6 0 3

64

16

15

# '08-09 TRIBE BASKETBALL

144-11.1

886-12.0

21-43

112-232

.488

.483

3-6

6-20

.500

.300

20-29

87-130

NOTES

N16

at Ohio

2008-09

Career

13-4

74-12

vs. UNC Wilmington, 2/11/09

65-5.0

317-4.3



SO. - G - 6-2 - 185 - MEDFORD, N.J./SHAWNEE



# NOTES

Returned to the Tribe after sitting out the last two seasons ... A key reserve for the College at the guard position ... Scored six or more points off the bench in seven games this season ... Equalled his career high with eight points on 3-of-5 from the floor and 2-of-3 from 3-point range against Georgia State ... Tallied six points on 2-of-3 from the floor and 1-of-2 from 3-point range in 22 minutes against Towson ... Scored seven points off the bench at Delaware ... Led the Tribe in assists for the third time this season with three at UNCW ... Connected on 3-of-4 from the field, including a 3-pointer in wins over Harvard and Haverford ... Dished out a team-best four assists compared to one turnover in 21 minutes off the bench against South Carolina State ... Topped the Tribe with five assists against Navy .. Had an assist-to-turnover ratio of 5-to-1 in 33 minutes against the Midshipmen to go along with a steal and a blocked shot ... Two of his assists against the Midshipmen came on each of the College's last second game-tying 3pointers at the end of regulation and in the second OT period ... One of three Tribe players with eight points against Norfolk State ... Drilled a pair of 3-pointers against the Spartans and added three rebounds and his first career blocked shot ....Was the first player off the W&M bench at Penn State and has averaged 13.5 minutes per game off the bench ... Scored six first-half points, including W&M's first four of the game to get the Green and Gold started against Ohio ... Tallied his first collegiate steals in W&M's game at Penn State.

					McF	ADDEN'S 2	008-09 (	GAME-BY-	GAME ST	ATISTICS							
times, most recently at VCU (2/7/09)	Date	Орр	Min	FG-A	Pct	3FG-A	Pct	FT-A	Pct	O-D	Tot	PF	Α	то	в	s	Pts
times, most recently	N14	at Penn State	10	0-0	.000	0-0	.000	0-0	.000	0-0	0	1	0	1	0	1	0
at VCU (2/7/09)	N16	at Ohio	17	3-6	.500	0-1	.000	0-1	.000	0-0	0	0	0	1	0	0	6
ut voo (2///00)	N19	Norfolk State	16	3-5	.600	2-4	.500	0-0	.000	0-3	3	1	0	4	1	0	8
	N22	Navy	33	2-7	.286	1-4	.250	0-0	.000	0-2	2 2	1	5	1	1	1	5
folk State (11/19/08)	N25	Radford	18	0-3	.000	0-1	.000	1-2	.500	0-2	2	0	0	1	0	0	1
folk State (11/19/08)	N28	vs. S. Carolina St.	21	1-6	.167	0-3	.000	0-0	.000	1-1	2	1	4	1	0	1	2 0
` '	N29 D2	at Liberty	16 12	0-2 1-3	.000 .333	0-2 0-1	.000. 000.	0-0 0-0	.000. 000.	1-1 0-1	2	2 0	2 2	4	0 0	0	2
	D2 D6	at Loyola (Chicago) VCU	5	0-1	.000	0-1	.000	0-0	.000	0-1	0	0	0	2	0	0	0
vs. Navy (11/22/08)	D20	Haverford	17	3-4	.750	1-2	.500	0-0	.000	1-1	2	1	1	2	0	1	7
vs. Navy (11/22/08)	D20	Harvard	19	3-4	.750	1-2	1.000	0-0	.000	0-1	1	1	ó	3	ő	ó	7
	J3	at Northeastern	5	0-0	.000	0-0	.000	0-0	.000	0-0	ò	ò	ŏ	ő	ŏ	ŏ	Ó
	J5	Old Dominion	12	1-3	.333	0-1	.000	0-0	.000	1-0	1	ŏ	1	ŏ	õ	1	
times, most recently	J7	at UNCW	11	1-1	1.000	0-0	.000	0-0	.000	0-2	2	ŏ	3	1	Õ	1	2 2 0
at VCU (2/7/09)	J10	James Madison	4	0-1	.000	0-0	.000	0-0	.000	0-0	0	0	0	0	0	0	0
times, most recently	J14	George Mason	9	0-2	.000	0-1	.000	0-0	.000	0-1	1	1	0	0	0	0	0
at VCU (2/7/09)	J17	at Delaware	13	3-7	.429	1-4	.250	0-2	.000	0-1	1	1	0	0	0	1	7
	J21	at Hofstra						DNP									
vs. Navy (11/22/08)	J24	at Drexel	15	1-5	.200	1-4	.250	0-0	.000	1-1	2	1	1	0	0	0	3
folk State (11/19/08)	J28	Towson	22	2-3	.667	1-2	.500	1-2	.500	0-0	0	1	1	2 3	0	0	6
vs. Navy (11/22/08)	J31	Georgia State	19	3-5	.600	2-3	.667	0-2	.000	0-2	2	2	1	3	0	0	8
folk State (11/19/08)	F4	Northeastern			0.50			DNP			~	~		~	~		~
	F7	at VCU	14	1-4	.250	0-3	.000	0-2	.000	0-0	0	0	1	2	0	1	2
	F11	UNCW															
vs. Navy (11/22/08)	F14 F18	at James Madison at Towson															
vs. Navý (11/22/08)	F21	ESPN BracketBuste	are														
	F25	at Old Dominion	13														
	F28	Drexel															
		c															
S CAREER STAT	ISTIC	3															

Season	G-GS	Min-Avg	FG-A	Pct	3FG-A	Pct	FT-A	Pct	OR-DR	Reb-Avg	PF-FO	Α	то	Blk	St	Pts-Avg
2008-09	21-0	308-14.7	28-71	.394	10-37	.270	2-11	.182	5-19	24-1.1	14-0	22	31	2	9	66-3.1
Career	21-0	308-14.7	28-71	.394	10-37	.270	2-11	.182	5-19	24-1.1	14-0	22	31	2	9	66-3.1
			TICC													
McFAD	den's c	CAA STATIS	TICS													
	DEN'S C <b>g-gs</b>	CAA STATIS Min-Avg	TICS <b>FG-A</b>	Pct	3FG-A	Pct	FT-A	Pct	OR-DR	Reb-Avg	PF-FO	А	то	Blk	St	Pts-Avg
MCFAD <u>Season</u> 2008-09				Pct .387	<b>3FG-A</b> 5-18	Pct .278	<b>FT-A</b> 1-8	Pct .125	<b>OR-DR</b> 2-7	<b>Reb-Avg</b> 9-0.8	<b>PF-FO</b> 6-0	<b>A</b> 8	<b>TO</b> 10	Blk 0	St 4	Pts-Avg 30-2.7

SINGLE-GAME HIGHS POINTS

### Season 8 vs. Georgia State(1/31/09) 8 vs. Norfolk State (11/19/08) 8 vs. Georgia State(1/31/09) Career 8 vs. Norfolk State (11/19/08) FIELD GOALS 3, five times, most recently Season vs. Georgia State(1/31/09) Career 3, five times, most recently vs. Georgia State(1/31/09) FIELD GOAL ATTEMPTS 7 at Delaware (1/17/09) 7 vs. Navy (11/22/08) 7 at Delaware (1/17/09) Season Career 7 vs. Navy (11/22/08) 3-POINT FIELD GOALS 2 vs. Georgia State(1/31/09) 2 vs. Norfolk State (11/19/08) Season 2 vs. Georgia State(1/31/09) Career 2 vs. Norfolk State (11/19/08) 3-POINT FIELD GOAL ATTEMPTS Season 4, four times, most recently at Drexel (1/24/09) Career 4, four times, most recently at Drexel (1/24/09) FREE THROWS 1 vs. Towson (1/28/09) 1 vs. Radford (11/25/08) Season 1 vs. Towson (1/28/09) 1 vs. Radford (11/25/08) Career

FREE THROW	
Season	2, five times, most recently
Season	
	at VCU (2/7/09)
Career	2, five times, most recently
	at VCU (2/7/09)
REBOUNDS	
Season	3 vs. Norfolk State (11/19/08)
Career	3 vs. Norfolk State (11/19/08)
Assists	
Season	5 vs. Navy (11/22/08)
Career	5 vs. Navy (11/22/08)
_	
STEALS	
Season	1, 9 times, most recently
	at VCU (2/7/09)
Career	1, 9 times, most recently
Career	
	at VCU (2/7/09)
BLOCKED SH	
Season	1 vs. Navy (11/22/08)
	1 vs. Norfolk State (11/19/08)
Career	1 vs. Navy (11/22/08)
Garcon	1 vs. Norfolk State (11/19/08)
	1 V3. NOTOR State (11/19/00)
MINUTES	
Season	33 vs. Navy (11/22/08)
Career	33 vs. Navy (11/22/08)
	- ) ( )

MATTMCFADDEN

**PLAYER PROFILE: PETER STEIN** 



16 at Loyola (III.) (12/2/08)

23 vs. Delaware (1/2/08)

6 at Loyola (III.) (12/2/08)

8 vs. Delaware (1/2/08)

SINGLE-GAME HIGHS

Points Season

Career

Season

Career

FIELD GOALS

EILD GOAL ATTE

PETERSTEIN

SR. - F - 6-9 - 240 - HOUSTON TEXAS/WESTBURY CHRISTIAN

# NOTES

Date Opp • N14 at Penn State

N19 Norfolk State

N28 vs. S. Carolina St.
 N29 at Liberty

• D2 at Loyola (Chicago) • D6 VCU

• J3 at Northeastern • J5 Old Dominion

at UNCW

• J10 James Madison • J14 George Mason

Georgia State

Northeastern

at James Madison at Towson ESPN BracketBusters

at Old Dominion

· J17 at Delaware

at VCU UNCW

Drexel

J21 at Hofstra

J24 at Drexel

J28 Towson

N16 at Ohio

N25 Radford

D20 Haverford

D31 Harvard

• J7

.131

F4

F7 F11

F14

F18 F21 F25

F28

N22 Navv

Min

31 17

32 28

20

20 26

24

28 21

24 29

26

28 19 28

23 29 17

28

7

. 24

21

FG-A

3-9

0-3 .000

3-6

4-8

1-3

1-2

0-0

6-8 .750

3-7

5-7

2-2 2-4

1-6

2-5

3-5

0-6

1-6

1-3

2-6

0-1

3-4

1-5 .200

3-10

Pct

.333

500

.500

.333

.500

.000

.429

1.000 .500 .167

.400

600

.000

.167

300

.333

.333

.750

3FG-A

0-2

0-1 .000

1-1 1.000

1-3 .333

0-1

0-1 .000

0-0

0-0

0-0 000

0-1 .000

0-0 .000

0-0 000

0-1 .000

0-0 .000

1-1

0-1 .000

0-1

0-1 .000

1-1 1.000

0-0 .000

0-0

1-2

0-0 .000

Started 20 of 23 games this season ... Leads W&M in charges taken at 21 ... Led the Tribe in rebounding off the bench in each of the last two games with eight against Northeastern and five at VCU ... Had an impressive defensive performance at UNCW, finishing with three charges taken and a pair of blocked shots ... Dished out a career-high five assists to go along with eight rebounds, all defensive, against Harvard ... Tallied his third double-digit scoring effort with 10 points on 5-of-7 shooting vs. Haverford ... Pulled down a career-high tying 11 rebounds vs. VCU and narrowly missed a double-double with nine points ... Scored a season-high 16 points on 6-of-8 shooting from the floor to go along with a perfect 4-of-4 effort from the free throw line at Loyola (Chicago) ... Added five rebounds and three assists, while also turning in another solid defensive performance ... Was a career-best 6-of-6 from the free throw line against the Highlanders ... Battled foul trouble against Navy and finished with 11 points and four rebounds ... Played a season-high 32 minutes against Norfolk State ... Turned in a solid all-around game vs. NSU with eight points and six rebounds, while drawing two charges ... Hit his first 3-pointer of the season against the Spartans ... Held returning All-Big Ten player Jamelle Cornley to just 4-of-11 shooting from the floor at Penn State ... Finished with eight points, five rebounds and three assists against the Nittany Lions.

STEIN'S 2008-09 GAME-BY-GAME STATISTICS

**FT-A** 2-2 2-2

1-2

2-4

6-6

0-0

0-0

4-4

3-8

0-0

0-0 2-2 0-1

0-0

0-0

0-1

2-6

0-0

0-0

0-2

0-1

1-2

1-2

Pct 1.000

1.000

.500

.500

1.000

.000

.000

1.000

375

.000

.000

.000

.000

000

.000

.333

000

.000

.000

000

.500

.500

1.000

O-D

1-4

0-3

2-4

0-4

1-1

0-3

3-1 3-2

6-5

0-2

0-8

1-3 1-3

1-1

2-2

1-4

2-3

3-3

1-1

2-2 0-2

3-5

0-5

Tot PF

5 3

6 4 2

3 4 5

11 2 8

5

5 6 2

4 2

8

Α

3 1

1

3

2

5 1

1

22

4 1 2

1

3 0

2

3325443220343352304303

Pct .000

.000

.000

.000

1.000

.000

000

.500

rebounds vs. VCU and -of-8 shooting from the Added five rebounds h eight points and three of-6 from the free throw s and four rebounds me vs. NSU with eight against the Spartans Penn State Finished	FIELD GOAL ATTEMPTS Season 10 at Hofstra (1/21/09) Career 10, four times, most recently at Hofstra (1/21/09) 3-POINT FIELD GOALS Season 1, five times, most recently vs. Northeastern (2/4/09) Career 2, four times, most recently at UNCW (2/13/08) 3-POINT FIELD GOAL ATTEMPTS Season 3 vs. Navy (11/22/08) Career 5 vs. Hofstra (2/6/08) FREE THROWS Season 6 vs. Radford (11/25/08) Career 8 vs. James Madison (1/28/06) FREE THROW ATTEMPTS Season 6 at Delaware (1/17/09) 6 vs. Radford (11/25/08)	
$\begin{array}{cccccccccccccccccccccccccccccccccccc$	Career 11 vs. James Madison (1/28/06) REBOUNDS Season 11 vs. VCU (12/6/08) Career 11 vs. VCU (12/6/08) 11 at Northeastern (2/9/08) Assists Season 5 vs. Harvard (12/31/08) Career 5 vs. Harvard (12/31/08) STEALS Season 3 vs. Haverford (12/20/08) Career 5 vs. UNC Wilmington (2/2/08) BLOCKED SHOTS Season 2 at UNCW (1/7/09) Career 2, seven times, most recently at UNCW (1/7/09) MINUTES	
2 0 1 3	Season 32 vs. Norfolk State (11/19/08) Career 36 at Drexel (1/23/08)	

STEIN'S	CAREE	R STATISTI	ICS													
Season	G-GS	Min-Avg	FG-A	Pct	3FG-A	Pct	FT-A	Pct	OR-DR	Reb-Avg	PF-FO	Α	то	Blk	St	Pts-Avg
2005-06	25-3	371-14.8	41-71	.577	0-6	.000	19-32	.594	19-30	49-2.0	44-1	18	33	4	9	101-4.0
2006-07	30-26	634-21.1	68-119	.571	9-26	.346	26-45	.578	29-68	97-3.2	83-2	35	49	15	11	171-5.7
2007-08	33-31	813-24.6	106-200	.530	11-32	.344	38-58	.655	63-94	157-4.8	113-7	50	69	12	23	261-7.9
2008-09	23-21	552-24.0	47-116	.405	5-18	.278	26-45	.578	33-71	104-4.5	62-2	40	52	7	14	125-5.4
Career	111-81	2368-21.3	260-502	.518	25-82	.305	109-180	.606	144-263	407-3.7	302-12	142	202	38	56	658-5.9

# STEIN'S CAA STATISTICS

Season	G-GS	Min-Avg	FG-A	Pct	3FG-A	Pct	FT-A	Pct	OR-DR	Reb-Avg	PF-FO	Α	то	Blk	St	Pts-Avg
2005-06	17-1	270-15.9	28-51	.549	0-5	.000	18-30	.600	16-19	35-2.1	31-1	13	24	4	6	74-4.4
2006-07	18-17	404-22.4	47-86	.547	8-21	.381	12-19	.632	14-42	56-3.1	53-2	23	27	10	8	114-6.3
2007-08	18-16	468-26.0	63-117	.538	8-24	.333	23-31	.742	29-57	86-4.8	66-3	30	48	8	15	157-8.7
2008-09	13-11	297-22.8	22-68	.324	3-8	.375	9-25	.360	23-39	62-4.8	33-1	21	30	4	6	56-4.3
Career	66-45	1449-22.0	160-322	.497	19-58	.328	62-105	.590	82-157	236-3.6	183-7	87	129	25	34	401-6.1



# SINGLE-GAME HIGHS

Points Season Career	19 vs. Northeastern (2/4/09) 19 vs. Northeastern (2/4/09)
FIELD GOA	LS
Season	6, four times, most recently vs. Northeastern (2/4/09)
Career	6, four times, most recently vs. Northeastern (2/4/09)
FIELD GOA	L ATTEMPTS
Season	10 vs. Northeastern (2/4/09)
Career	10 vs. Northeastern (2/4/09)
3-POINT FI	ELD GOALS

### 3 vs. Towson (1/28/09) Season Career 3 vs. Towson (1/28/09) **3-POINT FIELD GOAL ATTEMPTS** 4 vs. JMU (1/10/09) Season 4 at Loyola (III.) (12/2/08) INALL (1/10/09)

Care	501	4 vs.	31010 (1/10/08
		4 at Loyola	(III.) (12/2/08
_	_		

# FREE THROWS

Assists Season Career STEALS Season

Career

Career

**BLOCKED SHOTS** Season Career MINUTES Season

	Season	6 vs. Northeastern (2/4/09)
		6 vs. JMU (1/10/09)
	Career	6 vs. Northeastern (2/4/09)
		6 vs. JMU (1/10/09)
	FREE THROW	ATTEMPTS
	Season	8 vs. JMU (1/10/09)
	Career	8 vs. JMU (1/10/09)
	REBOUNDS	
	Season	10 vs. Harvard (12/31/08)
	Career	10 vs. Harvard (12/31/08)
1		· · · · · · · · · · · · · · · · · · ·

3 vs

3 vs

36 vs 3

36 vs. 3

# QUINN**McDOWELL**



# FR. - G/F - 6-5 - 195 - MASON, OHIO/ARCHBISHOP MOELLER

# NOTES

Named CAA Rookie of the Week on Jan. 5 and Feb. 9 ... Over the last 14 games, ranks second on the team at 10.7 points per game, while leading the squad at 5.4 rebounds per game, while shooting 57.1 percent from the floor and 43.8 percent from 3-point range ... Started each of the Tribe's last seven games and ranks second on the team with 11.6 points per game to go along with a team-high 5.6 boards per contest ... Connected on 12-of-19 from 3-point range over the last seven games ... Scored a career-best 19 points on 6-of-10 shooting, including a perfect 6-of-6 from the free throw line, in the Tribe's upset win over Northeastern ... Led W&M in rebounding a team-high six times, including nine against Georgia State ... Bettered his career-high with 16 points on 6-of-7 from the floor and a perfect 3-of-3 from 3-point range against Towson ... Earned the start at Delaware and narrowly missed his second career double-double with 15 points and nine rebounds ... Knocked down a pair of 3-pointers against he Blue Hens ... Led the Tribe bench in scoring and rebounding on 10 occasions ... Tallied six double-digit scoring performances off the bench ... Poured in 12 points on 6-of-7 shooting from the floor at UNCW ... Tallied his first career double-double with 13 points and 10 rebounds, both career highs, in the College win over Harvard ... Became the first W&M freshman since Corey Cofield, who won CAA Rookie of the Year, in 2004 to register a double-double ... Led the Tribe with eight rebounds against Haverford to go along with a career-best three steals, while adding nine points, including a 5-of-7 effort from the free throw line ... Earned his first collegiate start vs. VCU ... Turned in a hard-nosed effort against Liberty with 11 points and a career-high seven rebounds to go along with four assists ... Pulled W&M even in the first OT period with a minute remaining on a 3-pointer from the right side vs. the Flames ... Scored 13 points on 6-of-9 shooting and added five rebounds in a career-best 30 minutes against Navy ... Knocked down a 3-pointer from the right side with 2.2 seconds remaining to send the Navy game to a third overtime ... Pulled down four rebounds as a reserve at Ohio to go along with his first career double-digit scoring performance of 11 points.

EMPTS					McD		008-09	GAME-BY-	GAME ST	ΔΤΙςΤΙCS							
8 vs. JMU (1/10/09)	Date	Opp	Min	FG-A	Pct	3FG-A	Pct	FT-A	Pct	O-D	Tot	PF	Α	то	в	s	Pts
8 vs. JMU (1/10/09)		at Penn State	12	2-2	1.000	0-0	.000	1-1	1.000	1-1	2	0	1	0	0	õ	5
· · ·	N16	at Ohio	25	4-6	.667	1-2	.500	2-2	1.000	1-3	4	0	0	1	0	1	11
	N19	Norfolk State	16	0-2	.000	0-2	.000	2-2	1.000	0-2	2	1	0	2	0	0	2
vo Honvord (12/21/09)	N22	Navy	30	6-9	.667	1-2	.500	0-0	.000	1-4	5	3	1	1	0	0	13
vs. Harvard (12/31/08)	N25	Radford	12	1-2	.500	1-1	1.000	0-0	.000	0-1	1	2	1	2	0	0	3
vs. Harvard (12/31/08)	N28	vs. S. Carolina St.	23	4-6	.667	0-1	.000	1-1	1.000	1-2	3	2	0	1	0	1	9
	N29	at Liberty	36	4-9	.444	1-3	.333	2-3	.667	5-2	7	1	4	0	0	0	11
	D2	at Loyola (Chicago)		3-9	.333	1-4	.250	0-0	.000	2-2	4	1	0	0	0	0	7
4 at Liberty (11/29/08)	• D6	VCU	24	0-3	.000	0-1	.000	1-2	.500	1-2	3	0	2	0	0	1	1
4 at Liberty (11/29/08)	D20	Haverford	20	2-4	.500	0-1	.000	5-7	.714	4-4	8	0	2	0	0	3	9
	D31	Harvard	31	5-9	.556	0-2	.000	3-3	1.000	3-7	10	1	1	3	0	0	13
	J3	at Northeastern	27	4-5	.800	0-0	.000	4-4	1.000	1-3	4	0	1	1	0	2	12
	J5	Old Dominion	33	3-5	.600	0-0	.000	1-1	1.000	2-1	3	1	0	3	0	0	7
s. Haverford (12/20/08)	J7	at UNCW	32	6-7	.857	0-1	.000	0-0	.000	0-3	3	1	1	2	0	1	12
s. Haverford (12/20/08)	J10	James Madison	32	1-9	.111	0-4	.000	6-8	.750	3-2	5	3	1	1	0	1	8
	J14	George Mason	25	3-6	.500	1-2	.500	1-2	.500	1-2	3	0	1	2	0	0	8
		at Delaware	28	5-6	.833	2-2	1.000	3-3	1.000	5-4	9	2	0	0	0	0 1	15
		at Hofstra	32	3-6	.500	1-2	.500	1-1	1.000	0-2	2 5	2 4	3	2	0		8
		at Drexel Towson	29	4-9 6-7	.444 .857	2-3 3-3	.667 1.000	0-2 1-2	.000 .500	1-4 2-4	5 6	4	0 0	2	0 0	2 0	10
			29 33	2-5	.657	3-3 1-3	.333	0-0	.000	2-4 0-9	9	1	2	0	0	1	16 5
	• 531 • F4	Georgia State Northeastern	36	2-5 6-10	.400	1-3	.333	0-0 6-6	1.000	0-9	9 4	3	0	3	0	1	19
	• F7	at VCU	31	2-3	.667	2-3	.667	2-2	1.000	0-4	4	2	1	2	0	1	8
. Northeastern (2/4/09)	F11	UNCW	51	2-5	.007	2-0	.007	2-2	1.000	0-4	4	2		2	0		0
36 at Liberty (11/29/08)	F14	at James Madison															
. Northeastern (2/4/09)	F18	at Towson															
	F21	ESPN BracketBuste	ers														
36 at Liberty (11/29/08)	F25	at Old Dominion															
	F28	Drexel															
		-															
II'S CARFFR STAT	ISTIC	S															

# MCDOWELL'S CAREER STATISTICS

Season	G-GS	Min-Avg	FG-A	Pct	3FG-A	Pct	FT-A	Pct	OR-DR	Reb-Avg	PF-FO	Α	то	Blk	St	Pts-Avg
2008-09	23-8	624-27.1	76-139	.547	18-45	.400	42-52	.808.	34-72	106-4.6	33-0	23	29	0	16	212-9.2
Career	23-8	624-27.1	76-139	.547	18-45	.400	42-52	.808.	34-72	106-4.6	33-0	23	29	0	16	212-9.2
-		CAA STATIS		_		_		_				_			_	
Season	G-GS	Min-Avg	FG-A	Pct	3FG-A	Pct	FT-A	Pct	OR-DR	Reb-Avg	PF-FO	Α	то	Blk	St	Pts-Avg
2008-09	13-8	391-30.1	45-81	.556	13-27	.481	26-33	.788	16-44	60-4.6	22-0	12	19	0	11	400.00
2000-09	10.0	001 00.1	40.01	.000	10 21	. 10 1	20.00	.100	10 11	00 1.0	22 0	14	10	•		129-9.9

PLAYER PROFILE: DANNY SUMNER



30 vs. Navy (11/22/08)

30 vs. Navy (11/22/08)

11 vs. Navy (11/22/08)

11 vs. Navy (11/22/08)

22 at Liberty (11/29/08) 22 vs. Navy (11/22/08)

22 at Liberty (11/29/08)

22 vs. Navy (11/22/08)

vs. Towson (1/28/09)

vs. Towson (1/28/09)

12 at Liberty (11/29/08)

12 at Liberty (11/29/08)

9 at Northeastern (1/3/09)

9 at Northeastern (1/3/09)

11 at Northeastern (1/3/09)

4, four times, most recently

# DANNYSUMNER Ir. - F - 6-7 - 215 - FAIRFAX, VA./PAUL VI



# SINGLE-GAME HIGHS

Season 4, three times, most recently

Points Season

Career

Season

Career

Season

Career

Career

Season

Career

Season

Career

Season

FREE THROWS

FREE THROW ATTEMPTS

FIELD GOALS

FIELD GOAL ATTEMPTS

3-POINT FIELD GOALS

**3-POINT FIELD GOAL ATTEMPTS** 

# NOTES

Ranks 11th in the CAA in scoring ... Lead W&M in scoring on 11 occasions ... Scored a game-high 19 points, including a 4-of-9 effort from 3-point range against Towson ... Tied a career-high with two blocked shots vs. Towson ... Tallied a career-best 9-of-11 from the free throw line in leading the Tribe in scoring with 14 points and five rebounds at Northeastern ... Scored 20-plus points in five straight games from Nov. 19-Nov. 29, becoming the first Tribe player in nearly 40 years to accomplish the feat ... Knocked down a career-high tying four 3-pointers, scoring 18 points, all in the second half, at Lovola (Chicago) ... Dished out three assists against the Ramblers for the second straight game ... Named to the Liberty Thanksgiving Classic All-Tournament team, averaging 21.5 points per game at the event ... Tallied a game-high 21 to go along with six rebounds against Radford ... Named CAA Player of the Week after averaging 27 points and eight rebounds against Norfolk State and Navy ... Was outstanding vs. Navy with 30 points on 11-of-22 shooting and 4-of-9 from 3-point range ... Became the first Tribe player with 30 or more points and 10 or more rebounds in a game since All-American Jeff Cohen in 1961 ... Tallied W&M's first double-double in three seasons adding 11 rebounds against Navy ... Knocked down the game-tying 3-pointer to send the game to OT from the left side with 5.9 seconds remaining ... Turned in an sensational performance in the season-opening win against Norfolk State with a career-high 24 points on 9-of-13 shooting from the floor and 3-of-5 from 3-point range .... Marked the first 20-point game of his Tribe career as he also pulled down five rebounds for the third straight game ... Topped the College with 12 points and five rebounds at Ohio ... Scored a W&M best 15 points on 6-of-13 shooting at Penn State ... Knocked down 3-of-6 from 3-point range against the Nittany Lions.

																	Career	12 vs. Georgia State (3/7/08)
				SU	MNER'S 20	08-09 G	AME-BY-C	GAME STA	TISTICS									
D	ate Opp	Min	FG-A	Pct	3FG-A	Pct	FT-A	Pct	O-D	Tot	PF	Α	то	в	s	Pts	REBOUND	S
	N14 at Penn State	34	6-13	.462	3-6	.500	0-0	.000	2-3	5	1	0	1	0	1	15	Season	11 vs. Navy (11/22/08)
•	N16 at Ohio	36	5-13	.385	1-5	.200	1-2	.500	1-4	5	2	0	1	1	0	12	Career	11 vs. Navy (11/22/08)
•	N19 Norfolk State	33	9-13	.692	3-5	.600	3-4	.750	1-4	5	1	1	2	0	1	24		,
	N22 Navy	52	11-22	.500	4-9	.444	4-6	.667	1-10	11	4	1	1	0	2	30	Assists	
•	N25 Radford	37	7-14	.500	2-5	.400	5-7	.714	1-5	6	2	1	2	0	1	21	Season	3, four times, most recently
	N28 vs. S. Carolina St.	33	8-15	.533	3-7	.429	1-5	.200	1-4	5	2	1	6	1	0	20	000000	vs. Georgia State(1/31/09)
	N29 at Liberty	44	10-22	.455	3-12	.250	0-0	.000	1-5	6	4	3	2	0	1	23	0	
	D2 at Loyola (Chicago)		6-15	.400	4-7	.571	2-7	.286	2-2	4	0	3	1	1	1	18	Career	3, 7 times, most recently
	D6 VCU	33	6-18	.333	2-9	.222	4-6	.667	0-1	1	3	1	0	1	1	18		vs. Georgia State(1/31/09)
	D20 Haverford	30	6-10	.600	1-4	.250	1-4	.250	2-1	3	1	1	2	0	0	14		
	D31 Harvard	25	1-8	.125	1-3	.333	0-2	.000	1-2	3	1	0	3	1	1	3	STEALS	
	J3 at Northeastern	35	2-8	.250	1-5	.200	9-11	.818	0-5	5	1	1	1	1	0	14	Season	2 vs. Mason (1/14/09)
	J5 Old Dominion	31	1-9	.111	1-4	.250	0-0	.000	0-1	1	4	1	1	0	0	3		2 vs. Navy (11/22/08)
	J7 at UNCW	28	3-10	.300	1-4	.250	0-0	.000	0-3	3	0	2	3	0	1	1	Career	2, six time, most recently
	J10 James Madison	31	6-17	353	3-8	.375	1-2	.500	2-6	8	2	1	3	1	0	16	Caroor	vs. Mason (1/14/09)
•	J14 George Mason	35	7-16	.438	3-8	.375	0-0	.000	0-2	2	3	1	2	0	2	17		vs. Mason (1/14/03)
	J17 at Delaware	33	4-10	.400	1-3	.333	1-2	.500	1-2	3	2	3	1	0	0	10	D	0
	J21 at Hofstra	24	1-9	.111	1-4	.250	2-2	1.000	1-3	4	0	2	2	2	0	5	BLOCKED	
	J24 at Drexel J28 Towson	18	1-7 6-14	.143	0-2 4-9	.000 .444	1-2 3-6	.500	1-1 1-4	25	0	0 2	0 3	0	0	3	Season	2 vs. Towson (1/28/09)
		34 27	3-14	.429 .273	4-9 0-5	.444	2-2	.500 1.000	2-3	5	1	2	3	2 0	0	19 8		2 at Hofstra (1/21/09)
	J31 Georgia State F4 Northeastern	24	3-11	.275	2-5	.000	2-2 0-1	.000	2-3 0-0	0	1	0	0	1	0	о 8	Career	2, three times, most recently
	F7 at VCU	24	2-10	.200	2-5 0-3	.400	0-1	.000	0-0	3	1	1	2	0	0	o 4		vs. Towson (1/28/09)
	11 UNCW	20	2-10	.200	0-3	.000	0-3	.000	0-3	5	1		2	0	0	4		· · · /
	14 at James Madison																MINUTES	
	18 at Towson																Season	52 vs. Navy (11/22/08)
	21 ESPN BracketBuste	are																
	25 at Old Dominion	515															Career	52 vs. Navy (11/22/08)
	28 Drexel																	

### SUMNER'S CAREER STATISTICS

Season	G-GS	Min-Avg	FG-A	Pct	3FG-A	Pct	FT-A	Pct	OR-DR	Reb-Avg	PF-FO	Α	то	Blk	St	Pts-Avg
2006-07	21-1	154-7.3	20-54	.370	3-17	.176	4-17	.235	12-7	19-0.9	4-0	6	14	3	6	47-2.2
2007-08	33-22	832-25.2	132-262	.504	30-78	.385	54-85	.635	47-74	121-3.7	46-0	28	53	15	21	348-10.5
2008-09	23-22	729-31.7	114-292	.390	44-132	.333	40-74	.541	21-74	95-4.1	37-0	29	42	11	14	312-13.6
Career	77-45	1725-22.4	266-593	.449	77-229	.336	98-176	.557	80-155	235-3.1	87-0	63	109	29	41	707-9.2
SUMNE	R'S CAA	STATISTIC	75													
		STATISTIC		Pct	3FG-A	Pct	FT-A	Pct	OR-DR	Reb-Ava	PF-FO	Δ	то	Bik	St	Pts-Ava
Season	R'S CAA <u>G-GS</u> 12-0	STATISTIC Min-Avg 67-5.6	CS <b>FG-A</b> 9-19	Pct .474	<b>3FG-A</b> 1-5	Pct .200	<b>FT-A</b> 4-10	Pct .400	<b>OR-DR</b> 4-5	<b>Reb-Avg</b> 9-0.8	<b>PF-FO</b> 3-0	<b>A</b>	<b>TO</b> 9	Blk 1	<b>St</b> 3	Pts-Avg 23-1.9
<b>Season</b> 2006-07	G-GS	Min-Avg	FG-A						-		-			<b>Bik</b> 1 10	<b>St</b> 3 12	Ŭ
SUMNE Season 2006-07 2007-08 2008-09	<b>G-GS</b> 12-0	Min-Avg 67-5.6	<b>FG-A</b> 9-19	.474	1-5	.200	4-10	.400	4-5	9-0.8	3-0	4	9	1	3	



# SINGLE-GAME HIGHS

### POINTS

 Season
 13 vs. Old Dominion (1/5/09)

 Career
 13 vs. Old Dominion (1/5/09)

 FIELD GOALS
 Season
 5 vs. Old Dominion (1/5/09)

 Career
 5 vs. Old Dominion (1/5/09)

### FIELD GOAL ATTEMPTS

Season	7 vs. Old Dominion (1/5/09)
Career	8 vs. Texas-Pan Am. (12/30/05)

# 3-POINT FIELD GOALS

Season	1, four times, most recently
	vs. Old Dominion (1/5/09)
Career	2, four times, most recent
	at Mississippi St. (2/14/07)

### **3-POINT FIELD GOAL ATTEMPTS**

Season 3 vs. Haverford (12/20/08) Career 4 at Mississippi St. (2/14/07) 4 vs. Western Illinois (1/1/06)

FREE THROWS	
Season	5 at UNCW (1/7/09)
Career	5 at UNCW (1/7/09)

### FREE THROW ATTEMPTS

BLOCKED SHOTS Season Career

MINUTES

Season

Career

I KEE I HKOW ATTEM	F13
Season	7 at UNCW (1/7/09)
Career	7 at UNCW (1/7/09)

REBOUNDS Season Career	7 vs. Towson (1/2 7 vs. Towson (1/2
Assists Season Career	8 vs. Haverford (12/2 8 vs. Haverford (12/2
<b>S</b> TEALS Season Career	3 at Hofstra (1/2 3 vs. Haverford (12/2 3, four times, most rea at Hofstra (1/2

# JR. - G - 6-1 - 184 - JERSEY CITY, N.J./ST. ANTHONY



# NOTES

Led the Tribe in assists on eight occasions this season, including three games of five or more assists ... Provided a spark off the bench with his defensive pressure in the Tribe's upset of Northeastern ... Pulled down a team-best and career-high seven rebounds to go along with six points against Towson ... Dished out a team-best three assists to go along with career-high tying three steals at Hofstra (1/21/09) ... Had a career scoring night against Old Dominion, finishing with 13 points on 5-of-7 shooting from the floor, including a 3-pointer ... Led W&M in assists (4), rebounds (4), and steals (2) against ODU ... Turned in an excellent floor game in the win over Haverford with a career-high tying 10 points to go along with eight assists and three steals (also both career-highs) ... Played 23 minutes in a reserve role at Loyola and finished with three points, three rebounds, three assists and two steals ... Suffered an injury prior to the Tribe's game against Norfolk State and missed five games ... Equaled his career-high with 10 points on 4-of-6 shooting from the floor at Ohio ... Added a pair of driving 3-point plays in the first half against the Bobcats ... In the season-opener at Penn State, led W&M in assists (7) and rebounds (6) ... Both totals against the Nittany Lions were career highs ... Sat out the season due to NCAA transfer rules and will have two years of eligibility remaining ... Played first two years at Arkansas, helping the Razorbacks to the NCAA Tournament in both seasons as well as 20-win campaigns.

																		_
					Mc	CURDY'S 2	008-09 G	AME-BY-(	GAME S1	TATISTICS								
on (1/28/09)	Date	Орр	Min	FG-A	Pct	3FG-A	Pct	FT-A	Pct		Tot	PF	Α	то	в	S	Pts	
on (1/28/09)	• N14	at Penn State	32	1-4	.250	0-1	.000	0-0	.000	1-5	6	1	7	5	0	0	2	
	• N16	at Ohio	28	4-6	.667	0-1	.000	2-3	.667	0-2	2	3	1	5	0	1	10	
	N19	Norfolk State						DNP										
d (12/20/08)	N22	Navy						DNP										
d (12/20/08)	N25	Radford						DNP										
a (12/20/00)	N28	vs. S. Carolina	St.					DNP										
	N29	at Liberty						DNP										
	D2	at Loyola (Chica	ago) 23	1-2	.500	1-1	1.000	0-0	.000	1-2	3 2 3	4	3	1	0	2	3	
tra (1/21/09)	D6	VCU	17	0-2	.000	0-0	.000	0-0	.000	0-2	2	2 1	1	2 3	0	1	0	
d (12/20/08)	• D20	Haverford	30	4-6	.667	1-3	.333	1-1	1.000	2-1	3	1	8	3	0	3	10	
nost recently	D31	Harvard						DNP										
tra (1/21/09)	• J3	at Northeastern	n 30	2-6	.333	1-2	.500	0-0	.000	0-1	1	4	2	4	0	0	5	
	• J5	Old Dominion	29	5-7	.714	1-2	.500	2-2	1.000	0-4	4	1	4	4	0	2	13	
	• J7	at UNCW	28	2-6	.333	0-1	.000	5-7	.714	1-2	3	1	3	1	0	1	9	
	• J10	James Madisor	ו 23	0-2	.000	0-1	.000	3-4	.750	0-0	0	5	5	4	0	2	3	
	• J14	George Mason	15	1-2	.500	0-1	.000	0-0	.000	2-2	4	2	0	1	0	0	2	
rida (1/9/07)	J17	at Delaware	8	0-1	.000	0-1	.000	0-0	.000	0-0	0	3	0	2 2	0	0	0	
	J21	at Hofstra	16	0-2	.000	0-0	.000	0-0	.000	0-1	1	0	3	2	0	3	0	
	• J24	at Drexel	26	2-6	.333	0-1	.000	0-0	.000	0-2	2 7	3	2	1	0	0	4	
e (11/14/08)	• J28	Towson	28	3-5	.600	0-1	.000	0-0	.000	0-7	7	2	1	7	0	2	6	
e (11/14/08)	J31	Georgia State	7	0-0	.000	0-0	.000	0-0	.000	0-0	0	0	0	2	0	2	0	
.0 (11/11/00)	F4	Northeastern	18	1-1	1.000	0-0	.000	1-5	.200	0-2	2	4	1	0	0	0	3	
	F7	at VCU	15	1-2	.500	0-1	.000	1-1	1.000	1-0	1	1	2	3	0	0	3	
	F11	UNCW																
	F14	at James Madis	son															
	F18	at Towson																
	F21	ESPN BracketE	Busters															
	F25	at Old Dominior	n															
	F28	Drexel																
	CTICC																	
EER STATI						_					_			_	_			
Min-Avg	FG-A	Pct 3FC					OR-DR	Reb-A		PF-FO	Α	то	BII			ts-Av		
232-77	18-56	321 11-	-32 34	4 7-	10	700	3-21	24-0	8	22-0	40	18	0	6	!	54-18		

# MCCURDY'S CAREER STATISTIC

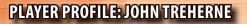
1 at Flori

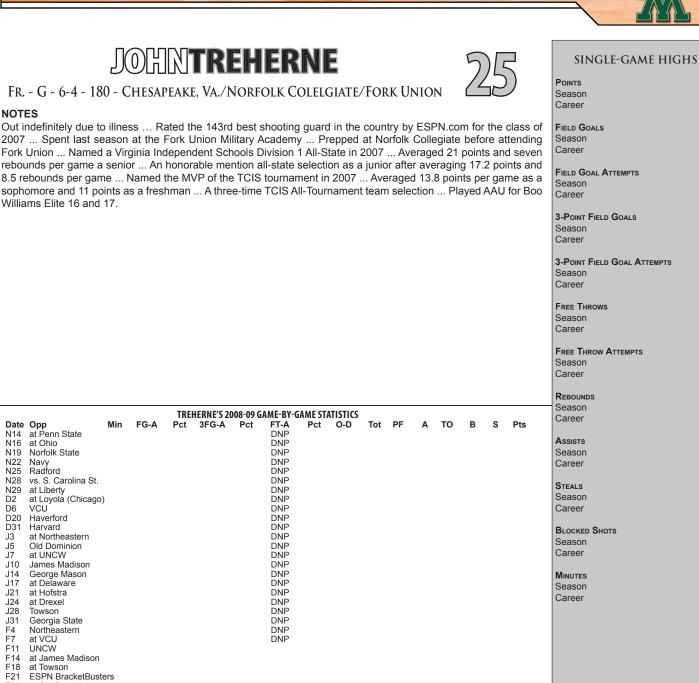
32 at Penn State

32 at Penn State

Season	G-GS	Min-Avg	FG-A	Pct	3FG-A	Pct	FT-A	Pct	OR-DR	Reb-Avg	PF-FO	Α	то	Blk	St	Pts-Avg
2005-06^	30-0	232-7.7	18-56	.321	11-32	.344	7-10	.700	3-21	24-0.8	22-0	40	18	0	6	54-1.8
2006-07^	31-6	288-9.3	12-41	.293	8-23	.348	22-29	.759	2-29	31-1.0	40-1	40	32	1	12	54-1.7
2007-08					Rest	nirt (Trar	isfer)									
2008-09	17-11	373-21.9	27-60	.450	4-17	.235	15-23	.652	8-33	41-2.4	37-1	43	47	0	21	73-4.3
Career	78-17	893-11.4	57-157	.363	23-72	.319	44-62	.710	13-83	96-1.2	99-2	123	92	1	39	181-2.3
MCCUR	DY'S CA	A STATIST	ICS													
Season	G-GS	Min-Avg	FG-A	Pct	3FG-A	Pct	FT-A	Pct	OR-DR	Reb-Avg	PF-FO	Α	то	Blk	St	Pts-Avg
2008-09	13-7	260-20.0	17-42	.405	2-11	.182	12-19	.632	4-23	27-2.1	28-1	24	32	0	15	48-3.7
Career	13-7	260-20.0	17-42	.405	2-11	.182	12-19	.632	4-23	27-2.1	28-1	24	32	0	15	48-3.7

^ at Arkansas





### F25 F28 at Old Dominion Drexel

NOTES

N16

N19

N22 Navy

N28

N29

D2

D6

D20

D31

J3

J5

.17

J10

J14

.117

J21

J24

.128

J31

F4 F7

F11

F14

F18

F21

N25 Radford

at Liberty

Harvard

at UNCW

at Drexel

Towson

UNCW

### TREHERNE'S CAREER STATISTICS

Season	G-GS	Min-Avg	FG-A	Pct	3FG-A	Pct	FT-A	Pct	OR-DR	Reb-Avg	PF-FO	Α	то	Blk	St	Pts-Avg
2008-09	0-0	0-0.0	0-0	.000	0-0	.000	0-0	.000	0-0	0-0.0	0-0	0	0	0	0	0-0.0
Career	0-0	0-0.0	0-0	.000	0-0	.000	0-0	.000	0-0	0-0.0	0-0	0	0	0	0	0-0.0
TDELLER	NIE'S C	A A STATIST														
TREHEF Season	RNE'S C/ g-gs	AA STATIST Min-Avg	TICS FG-A	Pct	3FG-A	Pct	FT-A	Pct	OR-DR	Reb-Ava	PF-FO	А	то	Bik	St	Pts-Ava
		AA STATIST <u>Min-Avg</u> 0-0.0		Pct	<b>3FG-A</b> 0-0	Pct .000	<b>FT-A</b> 0-0	Pct .000	<b>OR-DR</b> 0-0	Reb-Avg 0-0.0	<b>PF-FO</b> 0-0	<b>A</b>	<b>TO</b>	Blk 0	<b>St</b>	Pts-Avg 0-0.0



# SINGLE-GAME HIGHS

### Ромтя Season -Career 23 vs. Central Arkansas (1/17/08)

FIELD GOALS Season -Caree 6 vs. Central Arkansas (1/17/08)

FIELD GOAL ATTEMPTS Season -Career 11 vs. Northwestern St. (1/19/08)

3-POINT FIELD GOALS Season -Career 6 vs. Central Arkansas (1/17/08)

3-POINT FIELD GOAL ATTEMPTS Season -Career 11 vs. Northwestern St. (1/19/08)

FREE THROWS Season -Career 5 vs. Central Arkansas (1/17/08)

 FREE THROW ATTEMPTS

 Season

 Career
 6 vs. Central Arkansas (1/17/08)

REBOUNDS Season

# JOHNMARKLUDWICK



SO. - F - 6-7 - 215 - SAN ANTONIO, TEXAS/REAGAN/UTSA

Must sit out the 2008-09 season due to NCAA transfer rules

# AT TEXAS-SAN ANTONIO (2007-08)

Averaged 6.2 points and 2.1 rebounds per game in lone season at UT-San Antonio ... Played in 29 games and started five contests ... Shot a remarkable 41.2 percent (42-of-102) from 3-point range, while connecting on 42 triples ... Led UTSA in 3-point field goal percentage, while ranking second in threes made ... Connected on 45.2 percent (47-of-126) from the floor and 80.6 percent (25-of-31) from the charity stripe ... Averaged 9.1 points per game in Southland Conference contests and shot 42 percentage (34-of-81) from 3-point range ... Finished the year with eight double-digit scoring performances ... Hit for a career-high 23 points on a perfect 6-of-6 from 3-point range in a victory over Central Arkansas (1/17/08) ... Over the last 16 games of the year, he averaged 9.2 points per game ... Had a career-best six rebounds to go along with 17 points at Texas A&M – Corpus Christi (2/2/08).

# PREP CAREER

Garnered first-team all-state, all-region, all-city and all-district honors as a senior at Reagan High School in San Antonio's Northeast I.S.D. ... Named District 26-5A co-MVP along with Notre Dame recruit Carleton Scott of Madison ... Averaged 19.0 points and 9.3 rebounds per game for head coach Jimmy Littleton ... Shot 47 percent from behind the 3-point line and 87 percent from the free throw line ... Helped Reagan to a 24-11 overall record, a runner-up finish in the highly-competitive District 26-5A and the area round of the playoffs in 2006-07 ... Ranked as the No. 44 senior prospect in the state by Mike Kundstadt's TexasHoops.com ... Participated in the 42nd Annual Faith 7 Bowl Oklahoma vs. Texas All-Star Game on June 9, 2007, in Norman, Okla., scoring five points and pulling down four rebounds ... Graduated with a 3.5 grade point average.

Career	6 at Texas A&M-CC (2/208)						WICK'S 20	00-00 C	AME-BY-G		тістісс							
		Data	Орр	Min	FG-A	Pct	3FG-A	Pct	FT-A	Pct	O-D	Tot	PF	Α	то	в	s	Pts
Assists			at Penn State	IVIIII	FG-A	FUL	JEG-A	FUL	DNP	FUL	0-0	101	FF	A	10	Б	3	FIS
Season	-	N16	at Ohio						DNP									
Career	3 vs. UMKC (11/29/07)	N19	Norfolk State						DNP									
Ourcer	0 13. 011100 (11/20/07)	N22	Navy						DNP									
S		N25	Radford						DNP									
STEALS		N28	vs. S. Carolina St.						DNP									
Season	-	N29	at Liberty						DNP									
Career	2, three time, most recently	D2	at Loyola (Chicago	)					DNP									
	vs. UT-Arlington (2/20/08)	D6	VCU	,					DNP									
		D20	Haverford						DNP									
BLOCKED	SHOTS	D31	Harvard						DNP									
Season	-	J3	at Northeastern						DNP									
Career	1 giv times most recently	J5	Old Dominion						DNP									
	1, six times, most recently	J7	at UNCW						DNP									
	at Sam Houston State (3/5/08)	J10	James Madison						DNP									
		J14	George Mason						DNP									
MINUTES		J17	at Delaware						DNP									
Season	-	J21	at Hofstra						DNP									
Career	36 vs. Northwestern St. (1/19/08)	J24 J28	at Drexel Towson						DNP DNP									
		J31	Georgia State						DNP									
		F4	Northeastern						DNP									
		F7	at VCU						DNP									
		F11	UNCW						DIN									
		F14	at James Madison															
		F18	at Towson															
		F21	ESPN BracketBust	ers														
		F25	at Old Dominion															
		F28	Drexel															

LUDWI	CK'S CA	REER STAT	ISTICS													
Season	G-GS	Min-Avg	FG-A	Pct	3FG-A	Pct	FT-A	Pct	OR-DR	Reb-Avg	PF-FO	Α	то	Blk	St	Pts-Avg
2007-08^	29-5	518-17.9	57-126	.452	42-102	.412	25-31	.806	16-46	62-2.1	59-0	13	33	6	10	181-6.2
2008-09						Rec	lshirt (Tra	nsfer)								
Career	29-5	518-17.9	57-126	.452	42-102	.412	25-31	.806	16-46	62-2.1	59-0	13	33	6	10	181-6.2

^ at Texas-San Antonio

**PLAYER PROFILE: MARCUS KITTS** 

VARCUS**KITTS** 

SO. - F - 6-9 - 210 - HOLLY SPRINGS. N.C./MIDDLE CREEK



POINTS

Career

Season

Career

Season

Career

Season Career FREE THROWS

Season Career

Season

Season Career

FIELD GOALS

FIELD GOAL ATTEMPTS

3-POINT FIELD GOALS

FREE THROW ATTEMPTS

3-POINT FIELD GOAL ATTEMPTS

# SINGLE-GAME HIGHS

Season 4, three times, most recently

11 vs. SCSU (11/28/08)

11 vs. SCSU (11/28/08)

vs. Georgia State (1/31/09)

4, five times, most recently

vs. Georgia State (1/31/09)

7 at Loyola (III.) (12/2/08)

9 vs. Montreat (12/22/07)

7 at Liberty (11/29/08)

3 vs. SCSU (11/28/08)

3 vs. SCSU (11/28/08)

5 at Loyola (III.) (12/2/08)

### NOTES

Started each of the Tribe's last three games ... Dished out a career-high four assists, while pulling down a season high six rebounds in just 14 minute against Northeastern ... Garnered his first collegiate start on his 20th birthday against Georgia State ... Topped the Tribe, scoring nine points on 4-of-4 from the field to go along with five rebounds ... Led the Tribe bench in rebounding on six occasions ... Scored four points on a pair of dunks to go along with a block and a steal at UNCW ... Registered a career-high three steals at Loyola (Chicago), while also scoring six points and pulling down four rebounds off the bench ... Enjoyed an exceptional two-game showing at the Liberty Thanksgiving Classic ... Scored a career-high 11 points and pulled down four rebounds to go along with three assists against South Carolina State ... Chipped in eight points and gathered six rebounds in a career-high 23 minutes vs. Liberty ... Pulled down four rebounds in each of the first two games of the season at Penn State and Ohio ... Scored a season-best five points, including a fast-break dunk, at Ohio ... Represented the United States playing for Athletes in Action at the 2008 William Jones Cup in Taipei, Taiwan ... Helped AIA to the silver medal at the event, averaging 5.9 points and 3.6 rebounds per game, while shooting 56.8 percent from the floor ... Turned in a trio of double-digit performances during the preliminary rounds, including his best effort of 17 points and eight rebounds against the Korean University Select Team.

																		5 vs. SCSU (11/28/08)
					(ITTS' 2008	-00 6 11	IE-RV-GA	AE STATI	TICS								Career	5 at Loyola (III.) (12/2/08)
Date	Орр	Min	FG-A	Pct	3FG-A	Pct	FT-A	Pct	O-D	Tot	PF	Α	то	в	s	Pts		5 vs. SCSU (11/28/08)
N14	at Penn State	9	1-3	.333	0-0	.000	0-2	.000	2-2	4	0	Ô	0	0	õ	2		
N16	at Ohio	17	2-5	.400	0-0	.000	1-2	.500	0-4	4	2	1	2	ŏ	ŏ	5	REBOUNDS	
N19	Norfolk State	8	1-1	1.000	0-0	.000	0-0	.000	1-2	3	0	1	1	ŏ	ŏ	2		
N22	Navy	12	2-2	1.000	0-0	.000	0-2	.000	2-0	2	2	1	3	1	ŏ	4	Season	6 vs. Northeastern (2/4/09)
N25	Radford	11	1-1	1.000	0-0	.000	0-0	.000	0-3	3	4	Ö	1	Ö	ŏ	2		6 at Liberty (11/29/08)
N28	vs. S. Carolina St.	16	4-5	.800	0-0	.000	3-5	.600	2-2	4	3	3	Ó	1	Ō	11	Career	7 vs. Montreat (12/22/07)
N29	at Liberty	23	4-7	.571	0-0	.000	0-0	.000	4-2	6	5	2	4	Ó	1	8		
D2	at Loyola (Chicago)	) 18	2-7	.286	0-0	.000	2-5	.400	3-1	4	1	1	1	0	3	6	Assists	
D6	VCU	12	1-1	1.000	0-0	.000	0-0	.000	1-1	2	0	0	2	1	1	2	Season	4 vs. Northeastern (2/4/09)
D20	Haverford	12	1-4	.250	0-0	.000	0-2	.000	1-1	2	1	0	0	0	1	2	Career	4 vs. Northeastern (2/4/09)
D31	Harvard	5	0-4	.000	0-0	.000	0-2	.000	2-0	2	0	1	0	0	0	0	Career	4 vs. Northeastern (2/4/09)
J3	at Northeastern	4	0-0	.000	0-0	.000	0-0	.000	0-0	0	0	0	0	1	0	0	-	
J5	Old Dominion	3	0-0	.000	0-0	.000	0-0	.000	0-1	1	0	0	1	0	0	0	STEALS	
J7	at UNCW	6	2-2	1.000	0-0	.000	0-0	.000	0-0	0	0	0	0	1	1	4	Season	3 at Loyola (III.) (12/2/08)
J10	James Madison	4	1-3	.333	0-0	.000	0-0	.000	1-0	1	2	0	1	0	0	2	Career	3 at Loyola (III.) (12/2/08)
J14	George Mason	7	1-2	.500	0-0	.000	0-2	.000	2-0	2	0	1	0	1	0	2		, , , , , ,
J17	at Delaware							DNP									BLOCKED S	SHOTS
J21	at Hofstra	10	0-1	.000	0-0	.000	0-2	.000	0-0	0	0	0	1	1	0	0		
J24	at Drexel	7	1-1	1.000	0-0	.000	1-2	.500	0-2	2 2	0	0	0	1	0	3	Season	1, 8 times, most recently
J28	Towson	10	1-1	1.000	0-0	.000	1-4	.250	0-2	2	0 2 3	0	0	0	2	3		at Drexel (1/24/09)
• J31	Georgia State	21	4-4	1.000	0-0	.000	1-4	.250	2-3	5		0	1	0	0	9	Career	2 at UNCW (2/13/08)
• F4	Northeastern	14	3-5	.600	0-0	.000	0-1	.000	3-3	6	3	4	1	0	0	6		
• F7	at VCU	10	1-1	1.000	0-0	.000	1-2	.500	1-0	1	1	0	1	0	0	3	MINUTES	
F11	UNCW																Season	23 at Liberty (11/29/08)
F14	at James Madison																	
F18	at Towson																Career	23 at Liberty (11/29/08)
F21	ESPN BracketBuste	ers																
F25 F28	at Old Dominion																	
гZõ	Drexel																	

# KITTS' CAREER STATISTICS

	0															
Season	G-GS	Min-Avg	FG-A	Pct	3FG-A	Pct	FT-A	Pct	OR-DR	Reb-Avg	PF-FO	Α	то	Blk	St	Pts-Avg
2007-08	16-0	147-9.2	17-29	.586	0-0	.000	5-13	.385	18-18	36-2.3	9-0	7	9	6	0	39-2.4
2008-09	22-3	239-10.9	33-60	.550	0-0	.000	10-37	.270	27-29	56-2.5	29-1	15	19	8	9	76-3.5
Career	38-3	386-10.2	50-89	.562	0-0	.000	15-50	.300	45-47	92-2.4	38-1	22	28	14	9	115-3.0

KITTS'	CAA STA	TISTICS														
Season	G-GS	Min-Avg	FG-A	Pct	3FG-A	Pct	FT-A	Pct	OR-DR	Reb-Avg	PF-FO	Α	то	Blk	St	Pts-Avg
2007-08	7-0	63-9.0	10-15	.667	0-0	.000	2-4	.500	9-6	15-2.1	4-0	5	1	3	0	22-3.1
2008-09	12-3	108-9.0	15-21	.714	0-0	.000	4-17	.235	10-12	22-1.8	11-0	5	8	6	4	34-2.8
Career	19-3	171-9.0	25-36	.694	0-0	.000	6-21	.286	19-18	37-1.9	15-0	10	9	9	4	56-2.9

# 2008-09 William & Mary Men's Basketball William and Mary Season Schedule/Results & Leaders (as of Feb 08, 2009) All games

<b>RECORD:</b>		OVERALL	H	OME		AWAY	NEUTRAL
ALL GAMI	ES	7-16		5-7		1-9	1-0
CONFERE	NCE	2-11		1-6		1-5	0-0
NON-CON		5-5		4-1		0-4	1-0
Date	Opponent		Score		Att.	High Points	High Rebounds
11/14/08	at Penn State		51-65	L	8026	(15)Sumner, Danny	(6)McCurdy, Sean
11/16/08	at Ohio University		55-74	L	3846	(12)Sumner, Danny	(5)Sumner, Danny
11/19/08	NORFOLK STATE	,	w 74-58		2022	(24)Sumner, Danny	(6)Darnell, Chris
							(6)Stein, Peter
11/22/08	NAVY		99-102	LOT	1867	(31)Schneider, David	(11)Sumner, Danny
11/25/08	RADFORD	,	w 73-53		665	(21)Sumner, Danny	(7)Darnell, Chris
11/28/08	^vs South Carolina Sta	te	w 74-63		1064	(22)Schneider, David	(7)Darnell, Chris
11/29/08	^at Liberty		74-80	LOT	934	(23)Sumner, Danny	(7)Darnell, Chris
						(23)Schneider, David	(7)McDowell, Quinn
12/02/08	at Loyola		61-64	L	1517	(18)Sumner, Danny	(6)Brown, Kendrix
12/06/08	*VCU		50-66	L	2318	(18)Sumner, Danny	(11)Stein, Peter
12/20/08	HAVERFORD	,	w 83-50		971	(16)Smith, Alex	(8)McDowell, Quinn
12/31/08	HARVARD	,	w 67-54		2083	(16)Schneider, David	(10)McDowell, Quinn
01/03/09	*at Northeastern		44-60	L	1023	(14)Sumner, Danny	(5)Sumner, Danny
1/5/09	*OLD DOMINION		50-62	L	2077	(17)Schneider, David	(4)Stein, Peter
							(4)McCurdy, Sean
01/07/08	*at UNC Wilmington	,	w 73-59		3682	(17)Schneider, David	(4)Schneider, David
1/10/09	*JAMES MADISON		65-74	L	2437	(16)Sumner, Danny	(8)Sumner, Danny
1/14/09	*GEORGE MASON		57-61	L	2283	(17)Sumner, Danny	(11)Schneider, David
1/17/09	*at Delaware		62-71	L	2726	(15)McDowell, Quinn	(9)McDowell, Quinn
							(9)Brown, Kendrix
01/21/09	*at Hofstra		44-54	L	1833	(18)Schneider, David	(6)Stein, Peter
1/24/09	*at Drexel		49-62	L	2432	(17)Schneider, David	(5)McDowell, Quinn
1/28/09	*TOWSON		56-69	L	1237	(19)Sumner, Danny	(7)McCurdy, Sean
1/31/09	*GEORGIA STATE		51-58	L	2241	(9)Kitts, Marcus	(9)McDowell, Quinn
2/4/09	*NORTHEASTERN		W 68-63		1798	(19)McDowell, Quinn	(8)Stein, Peter
2/7/09	*at VCU		54-76	L		(11)Schneider, David	(5)Stein, Peter

\* = Conference game

^ = Liberty Thanksgiving Classic (Lynchburg, Va.)

Attendance Summary	Games	Attend	Avg/Game
Home	12	21999	1833
Away	10	33602	3360
Neutral	1	1064	1064
Total	23	56665	2464

# 2008-09 William & Mary Men's Basketball William and Mary Combined Team Statistics (as of Feb 07, 2009) All games

RECO	RD:		OV	<b>ERA</b>	LL	H	IOME		A	WAY			NEU	TRA	L	_				
ALL G				7-16			5-7			1-9				-0		-				
	ERENCE			2-11			1-6			1-5				)-0						
NON-C	CONFER	ENCE		5-5			4-1			0-4			1	-0						
	1		Tota		3-Poi	int	F-Thro	w	F	Rebou	unds									
## Player	gp-gs	min avg	fg-fga	fg%	3fg-fga	3fg%	ft-fta	ft%	off	def	tot	avg	pf	dq	а	to	blk	stl	pts	avg
02 Schneider, David	22-21	732 33.3	94-280	.33	55-183	.30	62-72	.86	15	53	68	3.1	59	2	59	29	2	31	305	13.9
22 Sumner, Danny	23-22	738 32.1	114-292	.39	44-132	.33	40-74	.54	21	74	95	4.1	37	0	29	42	12	13	312	13.6
20 McDowell, Quinn	23-8	625 27.2	76-139	.54	18-45	.40	42-52	.80	34	72	106	4.6	33	0	22	29	0	16	212	9.2
15 Stein, Peter	23-20	550 23.9	47-116	.40	5-18	.27	26-45	.57	33	71	104	4.5	62	2	40	52	9	14	125	5.4
04 Smith, Alex	13-4	144 11.1	21-44	.47	3-6	.50	20-29	.69	18	17	35	2.7	15	0	3	6	0	3	65	5.0
03 Darnell, Chris	20-12	443 22.2	29-76	.38	8-35	.22	28-31	.90	33	54	87	4.4	41	1	32	32	5	7	94	4.7
24 McCurdy, Sean	17-10	373 21.9	27-60	.45	4-17	.23	15-23	.65	8	33	41	2.4	37	1	43	47	0	19	73	4.3
01 Brown, Kendrix		470 21.4		.35			17-26	.65	19	50	69		46	0	46	35	6	18	78	3.5
45 Kitts, Marcus		239 10.9		.55			10-37	.27		29		2.5	29	1	15	20	8	9	76	3.5
12 McFadden, Matt	21-0			.38			2-11	.18	5	19		1.1	14	0	22	29	2	9	68	3.2
00 Hess, Steven		101 5.6		.55		.00		1.000	8	9		0.9	13	0	4	9	6	3	26	1.4
Team									45	38	83		2			5		-		
	23	4725	505-123	.41	156-498	3.31	268-406	.66	266			34.1		7	315		50 -	142	143	62.3
Opponents	-	4725	537-123				266-379		242											
opponontoni	20	1720	007 120		100 102		200 0.0			000		00.0		10		011	01	100	1.10	00.1
TEAM STATISTICS		W&M	OP	<u>P</u>			Date	C	)ppor	nent						ę	Sco	re		Att.
SCORING		1434	149	8			11/14/0		t Pen						L		51-6			)26
Points per game		62.3	65.	1			11/16/0		t Ohio						L		55-7			346
Scoring margin		-2.8		-			11/19/0		IORF	OLK	SIA	IE			w		74-5			)22
FIELD GOALS-ATT	5	05-1230	537-123	1			11/22/0 11/25/0		IAVY RADF	חסר					Lo		9-10 73-5			867 865
Field goal pct		.411	.43	6		^	11/23/0		s Sol		arolir	na St	ate		W W	-	74-6			)64
3 POINT FG-ATT		156-498	158-45	2		^	11/29/0		t Libe		arom		alo		Lo	-	74-8			934
3-point FG pct		.313	.35	0			12/02/0	8 a	t Loy	ola					L	(	61-6	64	15	517
3-pt FG made per ga	am	6.8	6.	9		*	12/06/0	-	CU						L		50-6			818
FREE THROWS-ATT	:	268-406	266-37	9			12/20/0		IAVE		RD				W		33-5			971
Free throw pct		.660	.70	2			12/31/0		IARV. t Nor						w		67-5			)83
F-Throws made per	ga	11.7	11.	6		*	01/03/0 1/5/09		L NON						L		44-6 50-6			)23 )77
REBOUNDS	•	785	77	7		*	01/07/0		t UN						Ŵ		73-5			582
Rebounds per game		34.1	33.	8		*	1/10/09		AME						L		35-7			37
Rebounding margin		+0.3		-		*	1/14/09	G	BEOR	GE N	MAS	NC			L		57-6			283
ASSISTS		315	30	1			1/17/09		t Dela		Э				L		62-7			726
Assists per game		13.7	13.			*	01/21/0		t Hofe						L		44-5			333
TURNOVERS		335	31			*	1/24/09 1/28/09	a T	t Drez OWS						L		49-6 56-6			132
Turnovers per game		14.6	13.			*	1/20/09		BEOR		STA	TF			L		50-0 51-5			237 241
Turnover margin		-0.9	-	-		*	2/4/09		IORT						Ŵ		58-6			798
Assist/turnover ratio		0.9	1.	0			2/7/09		t VCL						L		54-7			583
STEALS		142	18																	
Steals per game		6.2	8.				= Confer													
BLOCKS		50		57		^ =	= Liberty	Tha	nksgiv	ving (	Class	sic (L	.ynch	bur	g, Va	.)				
Blocks per game		2.2	3.																	
ATTENDANCE		21999	3466																	
Home games-Avg/G	am	12-1833	10-336																	
Neutral site-Avg/Gar			1-106																	
Neutral Site-Avy/Gal		-	1-100	-																

Score by Periods	1st	2nd	OT (	OT2	OT3	Totals
William and Mary	628	759	20	14	13	1434
Opponents	662	780	20	20	16	1498

# 2008-09 William & Mary Men's Basketball William and Mary Team Game-by-Game Comparison (as of Feb 07, 2009) All games

Opponent	1st 2nd	Score	Mar	Total FG	FG Pct	3-Pointers	3FG Pct	3FG Pct Free Throw	FT Pct	Rebounds		ist T	Assist T/Over Block		Steal	Fouls
Penn State	24/35 27/30	51-65	(14)	(14) 20-52/23-49	.385/.469	7-25/8-20	.280/.400 4-7/1	4-7/11-15	.571/.733	27/32 (5)	) 15/11		15/13	0/2		14/13
Ohio University	28/30 27/44	55-74	(19)	(19) 21-49/27-55	.429/.491	3-13/8-13	.231/.615	.231/.615 10-15/12-16	.667/.750				19/13	4/5	7/7	16/19
NORFOLK STATE	31/20 43/38	74-58	+16	25-47/23-61	.532/.377	.532/.377 10-23/4-15	.435/.267	.435/.267 14-20/8-16	.700/.500	-	3 18/8			2/2	5/11	13/18
NAVY	32/29 34/37	99-102	ω	35-74/34-75	.473/.453	.473/.453 14-34/14-36	.412/.389	-	.682/.690					3/4	7/7	26/21
RADFORD	30/34 43/19	73-53	0	19-47/20-48	.404/.417	7-20/4-13	.350/.308		.875/.818					1/1	9/2	20/29
South Carolina State	35/27 39/36	74-63	+1-1		.481/.491	10-26/3-12	.385/.250 12-20,	12-20/8-16	.600/.500	38/29 +9				2/2	3/8	18/20
Liberty	28/28 32/32	74-80	6)	27-70/26-63	.386/.413	13-46/5-30	.283/.167		.778/.719		_			2/1	4/8	27/17
Loyola	16/29 45/35	61-64	( <u></u>	22-59/25-57	.373/.439	7-23/4-16	.304/.250	<b>U</b> ,	.556/.625	34/41 (7				3/6	8/7	15/18
VCU	27/33 23/33	50-66	(16)	18-55/23-48	.327/.479	4-19/13-26	.211/.500 10-18,	/7-11	.556/.636	38/30 +8				2/7	6/6	12/20
HAVERFORD	40/27 43/23	83-50	+33	33-62/22-52	.532/.423	7-23/5-16	.304/.313	10-19/1-2	.526/.500		_			2/1	16/8	9/16
HARVARD	37/28 30/26	67-54	+13	24-55/21-60	.436/.350	4-11/7-23	.364/.304		.714/.556		_			3/7	1/11	13/16
Northeastern	22/30 22/30	44-60	(16)	13-38/22-47	.342/.468	3-13/5-14	.231/.357		.789/.733	23/30 (7)	_		13/9	2/4	4/8	16/18
OLD DOMINION	23/23 27/39	50-62	(12)	(12) 17-46/22-53	.370/.415	7-18/10-21	.389/.476	9-13/8-12	.692/.667		_			2/6	6/6	14/15
UNC Wilmington	26/30 47/29	73-59	+14	27-47/21-55	.574/.382	5-12/11-31	.417/.355	14-16/6-8	.875/.750		_			5/1	5/6	12/18
JAMES MADISON	29/29 36/45	65-74	(9)	21-65/20-42	.323/.476	5-27/7-18	.185/.389 18-23/	27-30	.783/.900		_			2/4	10/3	25/23
GEORGE MASON	26/29 31/32	57-61	(4)	22-60/23-49	.367/.469	6-25/6-16	.240/.375	7-12/9-14	.583/.643	36/36	. 9/10			1/6	7/10	14/12
Delaware	26/31 36/40	62-71	(9)	21-58/24-55	.362/.436	4-21/8-24	.190/.333	16-23/15-22	.696/.682	44/34 +10	-			0/1	3/7	22/18
Hofstra	17/15 27/39	44-54	(10)	14-48/19-52	.292/.365	7-19/8-19	.368/.421	9-13/8-13	.692/.615	26/42 (16)	5)   13/12			5/9	8/8	14/14
Drexel	25/33 24/29	49-62	(13)	19-53/22-46	.358/.478	7-19/7-18	.368/.389	4-9/11-14	.444/.786	26/34 (8)	) 10/17	٦		3/8	5/6	17/16
TOWSON	36/37 20/32	56-69	(13)	20-44/26-62	.455/.419	8-17/2-11	.471/.182	8-20/15-19	.400/.789	30/39 (9				3/3	6/15	16/17
GEORGIA STATE	18/20 33/38	51-58	5	20-51/21-49	.392/.429	5-22/6-18	.227/.333	6-13/10-20	.462/.500	38/33 +5			15/7	1/1	5/12	18/16
NORTHEASTERN	28/26 40/37	68-63	<del>5</del>	22-46/21-53	.478/.396	7-20/7-26	.350/.269 17-26/	17-26/14-15	.654/.933	31/31	16/10		11/9	2/2	5/9	18/22
VCU	24/39 30/37	54-76	(22)	19-50/26-47	.380/.553	6-22/6-16	.273/.375 10-18/	18-24	.556/.750 32/31	32/31 +1	13/16		19/13	0/4	6/11	19/18

Note: Game totals are displayed in the format TEAM/OPPONENT for each category

# 2008-09 William & Mary Men's Basketball William and Mary Season Schedule/Results & Leaders (as of Feb 08, 2009) Conference games

<b>RECORD:</b>		OVERALL	Н	OME		AWAY	NEUTRAL
ALL GAME	ES	2-11		1-6		1-5	0-0
CONFEREN	NCE	2-11		1-6		1-5	0-0
NON-CON	FERENCE	0-0		0-0		0-0	0-0
Date	Opponent		Score		Att. High	Points	High Rebounds
12/06/08	*VCU		50-66	L	2318 (18)	Sumner, Danny	(11)Stein, Peter
01/03/09	*at Northeastern		44-60	L	1023 (14)8	Sumner, Danny	(5)Sumner, Danny
1/5/09	*OLD DOMINION		50-62	L	2077 (17)S	chneider, David	(4)Stein, Peter
							(4)McCurdy, Sean
01/07/08	*at UNC Wilmington	V	73-59		3682 (17)S	chneider, David	(4)Schneider, David
1/10/09	*JAMES MADISON		65-74	L	2437 (16)8	Sumner, Danny	(8)Sumner, Danny
1/14/09	*GEORGE MASON		57-61	L	2283 (17)8	Sumner, Danny	(11)Schneider, Davi
1/17/09	*at Delaware		62-71	L	2726 (15)N	AcDowell, Quinn	(9)McDowell, Quinr
							(9)Brown, Kendrix
01/21/09	*at Hofstra		44-54	L	1833 (18)\$	chneider, David	(6)Stein, Peter
1/24/09	*at Drexel		49-62	L	2432 (17)8	chneider, David	(5)McDowell, Quinr
1/28/09	*TOWSON		56-69	L	1237 (19)8	umner, Danny	(7)McCurdy, Sean
1/31/09	*GEORGIA STATE		51-58	L	2241 (9)Ki	tts, Marcus	(9)McDowell, Quinr
2/4/09	*NORTHEASTERN	V	v 68-63		1798 (19)N	AcDowell, Quinn	(8)Stein, Peter
2/7/09	*at VCU		54-76	L	7583 (11)S	chneider, David	(5)Stein, Peter

\* = Conference game

^ = Liberty Thanksgiving Classic (Lynchburg, Va.)

Attendance Summary	Games	Attend	Avg/Game
Home	7	14391	2056
Away	6	19279	3213
Neutral	0	0	0
Total	13	33670	2590

# 2008-09 William & Mary Men's Basketball William and Mary Combined Team Statistics (as of Feb 07, 2009) Conference games

	RECO	RD:		OV	ERAI	LL	Н	OME		А	WAY			NEU	TRA	L	_				
	ALL G	AMES			2-11			1-6			1-5			0	-0						
	CONF	ERENCE	Ξ		2-11			1-6			1-5			0	-0						
	NON-C	CONFER	RENCE		0-0			0-0			0-0			0	-0						
				<b>T</b>		0.0-1		<b>F T</b>													
				Total	I	3-Poi	-	F-Thro			Rebou										
## Play	yer	gp-gs	<b>-</b>		<u> </u>	3fg-fga			ft%	off	def		avg	pf	dq	а	to	blk	stl	pts	avg
02 Sch	nneider, David	12-11	389 32.4	50-152	.32	23-90	.25	27-33	.81	12	31	43	3.6	31	1	21	16	1	15	150	12.5
22 Sun	mner, Danny	13-12	379 29.2	45-147	.30	19-69	.27	23-37	.62	8	34	42	3.2	19	0	18	21	8	5	132	10.2
20 Mc	Dowell, Quinn	13-8	391 30.1	45-81	.55	13-27	.48	26-33	.78	16	44	60	4.6	22	0	12	19	0	11	129	9.9
15 Stei	in, Peter	13-10	307 23.6	22-68	.32	3-8	.37	9-25	.36	23	39	62	4.8	33	1	21	30	4	6	56	4.3
01 Bro	wn, Kendrix	13-8	274 21.1	17-44	.38	6-16	.37	11-13	.84	11	21	32	2.5	30	0	24	20	3	12	51	3.9
03 Dar	rnell, Chris	10-2	174 17.4	11-33	.33	1-10	.10	15-17	.88	14	22	36	3.6	17	0	7	14	1	3	38	3.8
24 McC	Curdy, Sean	13-7	260 20.0	17-42	.40	2-11	.18	12-19	.63	4	23	27	2.1	28	1	24	33	0	13	48	3.7
04 Smi	ith, Alex	11-4	116 10.5	13-33	.39	2-5	.40	11-17	.64	12	12	24	2.2	12	0	3	5	0	1	39	3.5
45 Kitts	s, Marcus	12-3	108 9.0	15-21	.71	0-0	.00	4-17	.23	10	12	22	1.8	11	0	5	8	6	4	34	2.8
12 McF	Fadden, Matt	11-0	130 11.8	12-32	.37	5-18	.27	1-8	.12	2	7	9	0.8	6	0	8	10	0	4	30	2.7
00 Hes	ss, Steven	11-0	72 6.5	6-8	.75	0-0	.00	4-4	1.000	3	6	9	0.8	7	0	3	4	5	2	16	1.5
Tea	am									25	22	47		1			3				
Tota	al	13	2600	253-661	.38	74-254	.29	143-223	.64	140	273	413	31.8	217	3	146	183	28	76	723	55.6
Opp	ponents	13	2600	290-658	.44	96-258	.37	159-217	.73	130	314	4443	34.2	227	5	176	169	<b>56</b> 1	07	835	64.2

TEAM STATISTICS	W&M	OPP		Date	Opponent		Score	Att.
SCORING	723	835	*	12/06/08	VCU	L	50-66	2318
Points per game	55.6	64.2	*	01/03/09	at Northeastern	L	44-60	1023
Scoring margin	-8.6	-	*	1/5/09	OLD DOMINION	L	50-62	2077
FIELD GOALS-ATT	253-661	290-658	*	01/07/08 1/10/09	at UNC Wilmington JAMES MADISON	W	73-59 65-74	3682 2437
Field goal pct	.383	.441	*	1/14/09	GEORGE MASON	L	57-61	2437
3 POINT FG-ATT	74-254	96-258	*	1/17/09	at Delaware	L	62-71	2726
3-point FG pct	.291	.372	*	01/21/09	at Hofstra	L	44-54	1833
3-pt FG made per gam	5.7	7.4	*	1/24/09	at Drexel	L	49-62	2432
FREE THROWS-ATT	143-223	159-217	*	1/28/09	TOWSON	L	56-69	1237
Free throw pct	.641	.733	*	1/31/09 2/4/09	GEORGIA STATE	L	51-58 68-63	2241 1798
F-Throws made per ga	11.0	12.2	*	2/4/09 2/7/09	at VCU	W L	68-63 54-76	7583
REBOUNDS	413	444		2/1/00	at <b>v</b> 00	L	5470	7000
Rebounds per game	31.8	34.2	*	= Conferen	ce game			
Rebounding margin	-2.4	-			hanksgiving Classic (Lync	hburg, Va.)		
ASSISTS	146	176						
Assists per game	11.2	13.5						
TURNOVERS	183	169						
Turnovers per game	14.1	13.0						
Turnover margin	-1.1	-						
Assist/turnover ratio	0.8	1.0						
STEALS	76	107						
Steals per game	5.8	8.2						
BLOCKS	28	56						
Blocks per game	2.2	4.3						
ATTENDANCE	14391	19279						
Home games-Avg/Gam	7-2056	6-3213						

0-0

-

Score by Periods	1st	2nd	Totals
William and Mary	327	396	723
Opponents	375	460	835

Neutral site-Avg/Game

# 2008-09 William & Mary Men's Basketball William and Mary Team Game-by-Game Comparison (as of Feb 08, 2009) Conference games

1st 2nd	Score	Mar	Total FG	FG Pct	<b>3-Pointers</b>	3FG Pct	Free Throw	FT Pct	Rebou	nds	Assist 1	[/Over	Block	Steal	Fouls
27/33 23/33	50-66	(16)	18-55/23-48	.327/.479	4-19/13-26	.211/.500	10-18/7-11	.556/.636	38/30			14/13	2/7	6/6	12/20
22/30 22/30	44-60	(16)	13-38/22-47	.342/.468	3-13/5-14	.231/.357		.789/.733	23/30	2	8/9	13/9	2/4	4/8	16/18
23/23 27/39		(12)	17-46/22-53	.370/.415	7-18/10-21	.389/.476	9-13/8-12	.692/.667	26/40 (	_	8/17	15/15	2/6	6/6	14/15
26/30 47/29	73-59	+14	27-47/21-55	.574/.382	5-12/11-31	.417/.355	14-16/6-8	.875/.750				12/18	5/1	5/6	12/18
29/29 36/45	65-74	(9)	21-65/20-42	.323/.476		.185/.389	3/27-30	.783/.900				15/20	2/4	10/3	25/23
26/29 31/32	57-61	(4)	22-60/23-49	.367/.469		.240/.375		.583/.643	36/36	·		13/16	1/6	7/10	14/12
26/31 36/40	62-71	(9)	21-58/24-55	.362/.436		.190/.333	16-23/15-22	.696/.682		+10		11/7	0/1	3/7	22/18
17/15 27/39	44-54	(10)	14-48/19-52	.292/.365	7-19/8-19	.368/.421	9-13/8-13	.692/.615				14/17	5/9	8/8	14/14
25/33 24/29	49-62	(13)	19-53/22-46	.358/.478		.368/.389	4-9/11-14	.444/.786		8	10/17	9/12	3/8	5/6	17/16
36/37 20/32	56-69	(13)	20-44/26-62			.471/.182	8-20/15-19	.400/.789	30/39	(9)	13/13	22/13	3/3	6/15	16/17
18/20 33/38	51-58	5	20-51/21-49	.392/.429		.227/.333	6-13/10-20	.462/.500		_	10/12	15/7	1/1	5/12	18/16
28/26 40/37	68-63	<del>"</del>	22-46/21-53	.478/.396		.350/.269	17-26/14-15	.654/.933	31/31	'	16/10	11/9	2/2	5/9	18/22
24/39 30/37		(22)	19-50/26-47	.380/.553	6-22/6-16	.273/.375	10-18/18-24	.556/.750	32/31	<u>+</u>		19/13	0/4	6/11	19/18
	1st         2nd           27/33         23/33           22/30         22/30           23/23         27/39           26/30         47/29           29/29         36/45           26/29         31/32           26/31         36/45           25/33         27/39           25/33         24/29           36/37         20/32           18/20         33/38           28/26         40/37           24/39         30/37	1st         2nd         Score           27/33         23/33         50-66           22/30         22/30         44-60           23/23         27/39         50-62           26/30         47/29         73-59           29/29         36/45         65-74           26/31         36/40         62-71           17/15         27/39         44-54           25/33         24/29         49-62           36/37         20/32         56-69           18/20         33/38         51-58           28/26         40/37         68-63           24/39         30/37         54-76	1st2ndScoreMar27/3323/3350-66(16)22/3022/3044-60(16)23/2327/3950-62(12)26/3047/2973-59+1429/2936/4565-74(9)26/2931/3257-61(4)26/3136/4062-71(9)26/3136/4062-71(9)17/1527/3944-54(10)25/3324/2949-62(13)36/3720/3256-69(13)18/2033/3851-58(7)28/2640/3768-63+524/3930/3754-76(22)	1st         2nd         Score         Mar         Total FG           27/33         23/33         50-66         (16)         18-55/23-48           22/30         22/30         44-60         (16)         13-38/22-47           23/23         27/39         50-62         (12)         17-46/22-53           26/30         47/29         73-59         +14         27-47/21-55           29/29         36/45         65-74         (9)         21-65/20-42           26/29         31/32         57-61         (4)         22-60/23-49           26/31         36/40         62-71         (9)         21-58/24-55           17/15         27/39         44-54         (10)         14-48/19-52           25/33         24/29         49-62         (13)         19-53/22-46           36/37         20/32         56-69         (13)         19-53/22-46           36/37         20/32         56-69         (13)         20-51/21-49           28/26         40/37         68-63         +5         22-46/21-53           28/26         40/37         54-76         (22)         19-50/26-47	1st         2nd         Score         Mar         Total FG         FG Pct           27/33         23/33         50-66         (16)         18-55/23-48         .327/.479           22/30         22/30         22/30         44-60         (16)         13-38/22-47         .342/.468           23/23         27/39         50-62         (12)         17-46/22-53         .370/.415           26/30         47/29         73-59         +14         27-47/21-55         .574/.382           29/29         36/45         65-74         (9)         21-65/20-42         .323/.476           26/31         36/40         62-71         (9)         21-58/24-55         .362/.469           26/31         36/40         62-71         (9)         21-58/24-55         .362/.436           17/15         27/39         44-54         (10)         14-48/19-52         .292/.365           25/33         24/29         49-62         (13)         19-53/22-46         .358/.478           36/37         20/32         56-69         (13)         20-44/26-62         .455/.419           18/20         33/38         51-58         (7)         20-51/21-49         .392/.429           28/26         4	1st         2nd         Score         Mar         Total FG         FG Pct         3-Pointers           27/33         23/33         50-66         (16)         18-55/23-48         .327/.479         4-19/13-26           22/30         22/30         22/30         44-60         (16)         13-38/22-47         .342/.468         3-13/5-14           23/23         27/39         50-62         (12)         17-46/22-53         .370/.415         7-18/10-21           26/30         47/29         73-59         +14         27-47/21-55         .574/.382         5-12/11-31           29/29         36/45         65-74         (9)         21-65/20-42         .323/.476         5-27/7-18           26/31         36/40         62-71         (9)         21-58/24-55         .362/.469         6-25/6-16           26/31         36/40         62-71         (9)         21-58/24-55         .362/.469         4-21/8-24           17/15         27/39         44-54         (10)         14-48/19-52         .292/.365         7-19/R-19           25/33         24/29         49-62         (13)         20-41/26-62         .455/.419         8-17/2-11           36/37         20/32         56-69         (13)	Ist2ndScoreMarTotal FGFG Pct3.Pointers3FG Pct $27/33 23/33$ $50-66$ (16) $18-55/23-48$ $3.27/.479$ $4.19/13-26$ $2.11/.500$ $22/30 22/30$ $24/60$ (16) $13-38/22-47$ $3.42/.468$ $3-13/5-14$ $2.31/.357$ $23/23 27/39$ $50-62$ (12) $17-46/22-53$ $3.70/.415$ $7-18/10-21$ $3.89/.476$ $26/30 47/29$ $73-59$ $+14$ $27-47/21-55$ $574/.382$ $5-12/11-31$ $.417/.355$ $29/29 36/45$ $65-74$ (9) $21-65/20-42$ $323/.476$ $5-27/7-18$ $.185/.389$ $26/29 31/32$ $57-61$ (4) $22-60/23-49$ $367/.469$ $6-25/6-16$ $.240/.375$ $26/31 36/40$ $62-71$ (9) $21-58/24-55$ $.362/.436$ $4-21/8-24$ $.190/.333$ $17/15 27/39$ $44-54$ (10) $14-48/19-52$ $292/.365$ $7-19/8-19$ $.368/.421$ $25/33 24/29$ $49-62$ (13) $20-51/21-49$ $392/.429$ $8-17/2-11$ $.471/.182$ $36/37 20/32$ $56-69$ (13) $20-51/21-49$ $392/.429$ $5-22/6-18$ $.227/.333$ $28/26 40/37$ $68-63$ $+5$ $22-46/21-53$ $.478/.396$ $7-20/7-26$ $.350/.269$ $24/39 30/37$ $54-76$ $(22)$ $19-50/26-47$ $.380/.553$ $6-22/6-16$ $.273/.375$	Ist2ndScoreMarTotal FGFG Pct3-Pointers3FG PctFree Throw27/3323/3350-66(16)18-55/23-483.27/.4794.19/13-262.11/.50010-18/7-1122/3022/3044-60(16)13-38/22-473.42/.4683-13/5-142.31/.35715-19/11-1523/2327/3950-62(12)17-46/22-533.70/.4157-18/10-213.89/.4769-13/8-1226/3047/2973-59+1427-47/21-555.74/.3825-12/11-31.417/.35514-16/6-829/2936/4565-74(9)21-65/20-42323/.4765-27/7-18.185/.38918-23/27-3026/3136/4062-71(9)21-58/24-55.362/.4496-25/6-16.240/.3757-12/9-1426/3136/4062-71(9)21-58/24-55.362/.4364-21/8-24.190/.33316-23/15-2217/1527/3944-54(10)14-48/19-52.292/.3657-19/8-19.368/.4219-13/8-1325/3324/2949-62(13)19-53/22-46.358/.4787-19/7-18.368/.3894-9/11-1436/3720/3256-69(13)20-44/26-62.455/.4198-17/2-11.471/.1828-20/15-1918/2033/3851-58(7)20-51/21-49.392/.4295-22/6-18.227/.3336-13/10-2028/2640/3768-63+522-46/21-53.478/.3967-20/7-26.350/.26917-26/14-1524/39 </td <td>Ist2ndScoreMarTotal FGFG Pct3-Pointers3FG PctFree ThrowFT Pct27/3323/3350-66(16)18-55/23-48.327/.4794-19/13-26211/.50010-18/7-11.556/.63622/3022/3044-60(16)13-38/22-47.342/.4683-13/5-14.231/.35715-19/11-15.789/.73323/2327/3950-62(12)17-46/22-53.370/.4157-18/10-21.389/.4769-13/8-12.692/.66726/3047/2973-59+1427-47/21-55.574/.3825-12/11-31.417/.35514-16/6-8.875/.75029/2936/4565-74(9)21-65/20-42.323/.4765-27/7-18.185/.38918-23/27-30.783/.90026/2931/3257-61(4)22-60/23-49.367/.4696-25/6-16.240/.3757-12/9-14.583/.64326/3136/4062-71(9)21-58/24-55.362/.4364-21/8-24.190/.33316-23/15-22.696/.68217/1527/3944-54(10)14-48/19-52.292/.3657-19/8-19.368/.4219-13/8-13.692/.61525/3324/2949-62(13)19-53/22-46.358/.4787-19/7-18.368/.3894-9/11-14.444/.78636/3720/3256-69(13)10-51/21-49.392/.4295-22/6-18.227/.3336-13/10-20.462/.50028/2640/3768-63+522-46/21-53.478/.3967-20/7-26.350/.269&lt;</td> <td>1st2ndScoreMarTotal FGFG Pct3-Pointers3FG PctFree ThrowFT PctRebout27/3323/3350-66(16)18-55/23-483.27/.4794.19/13-262111.50010-18/7-11.556.63638/3022/3022/3022/3044-60(16)13-38/22-47.342/.4683-13/5-14231/.35715-19/11-15.789/.73323/3023/2327/3950-62(12)17-46/22-53.370/.4157-18/10-21.389/.4769-13/8-12.692.66726/2026/3047/2973-59+1427-47/21-55.574/.3825-12/11-31.417/.35514-16/6-8.875/.75024/3226/2931/3257-61(4)22-60/23-49.367/.4696-25/6-16.240/.3757-12/9-14.583.64336/3626/3136/4062-71(9)21-58/24-55.362/.4364-21/8-24.190/.33316-23/15-22.696/.68244/3425/3324/2949-62(13)19-53/22-46.358/.4787-19/7-18.368/.4219-13/8-13.692/.61526/4236/3720/3256-69(13)20-44/26-62.455/.4198-17/2-11.471/.1828-20/15-19.400/.78930/3918/2033/3851-58(7)20-51/21-49.392/.4295-22/6-18.227/.3336-13/10-20.462/.50038/3328/2640/3768-63+522-46/21-53.478/.3967-20/7-26.350/.26917-26/14-15.</td> <td>Ist2ndScoreMarTotal FGFG Pct3-Pointers3FG PctFree ThrowFT PctRebounds<math>27/33</math><math>23/33</math><math>50-66</math>(16)<math>18-55/23-48</math><math>327/479</math><math>4-19/13-26</math><math>211/500</math><math>10-18/7-11</math><math>556/.636</math><math>38/30</math><math>+8</math><math>22/30</math><math>22/30</math><math>44-60</math>(16)<math>13-38/22-47</math><math>342/.468</math><math>3-13/5-14</math><math>231/.357</math><math>15-19/11-15</math><math>789/.733</math><math>23/30</math><math>(7)</math><math>23/23</math><math>27/39</math><math>50-62</math>(12)<math>17-46/22-53</math><math>370/.415</math><math>7-18/10-21</math><math>389/.476</math><math>9-13/8-12</math><math>692/.667</math><math>26/40</math><math>(14)</math><math>26/30</math><math>47/29</math><math>5-574</math>(9)<math>21-65/20-42</math><math>323/.476</math><math>5-27/7-18</math><math>.185/.389</math><math>18-23/27-30</math><math>.783/.900</math><math>39/.32</math><math>+7</math><math>26/31</math><math>36/40</math><math>62-71</math>(9)<math>21-65/20-42</math><math>.323/.476</math><math>5-27/7-18</math><math>.185/.389</math><math>18-23/27-30</math><math>.783/.900</math><math>39/.32</math><math>+7</math><math>26/31</math><math>36/40</math><math>62-71</math>(9)<math>21-65/20-42</math><math>.323/.476</math><math>5-27/7-18</math><math>.185/.389</math><math>16-23/15-22</math><math>.696/.682</math><math>44/.34</math><math>+10</math><math>17/15</math><math>273.9</math><math>44-54</math>(10)<math>14-48/19-52</math><math>.292/.365</math><math>7-19/8-19</math><math>.368/.421</math><math>9-13/8-13</math><math>.692/.615</math><math>26/42</math><math>16)</math><math>25/33</math><math>24/29</math><math>49-62</math>(13)<math>19-53/22-46</math><math>.358/.478</math><math>7-19/8-19</math><math>.368/.421</math><math>9-13/8-13</math><math>.692/.615</math><math>26/42</math><math>16)</math><math>28/26</math><math>40/37</math><math>68-63</math><math>+5</math><math>2-6/.21-53</math>&lt;</td> <td>Ist         2nd         Score         Mar         Total FG         FG Pct         3-Pointers         3FG Pct         Free Throw         FT Pct         Rebounds         Assist 1           27/33         23/33         50-66         (16)         18-55/23-48         .327/.479         4-19/13-26         .211/.500         10-18/7-11         .556/.636         38/30         +8         13/15           22/30         22/30         44-60         (16)         13-38/22-47         .342/.468         3-13/5-14         .231/.357         15-19/11-15         .789/.733         23/30         (7)         8/9           23/23         27/39         50-62         (12)         17-46/22-53         .370/.415         7-18/10-21         .389/.476         9-13/8-12         .692/.667         26/40         (14)         8/17           26/30         47/29         73-59         +14         27-47/21-55         .574/.382         5-12/11-31         .417/.355         14-16/6-8         .875/.750         24/32         (8)         14/15           26/29         31/32         57-61         (4)         22-60/23-49         .367/.469         6-25/6-16         .240/.375         7-12/9-14         .583/.643         36/36         -         9/10           26/31<td>Ist         2nd         Score         Mar         Total FG         FG Pct         3-Pointers         3FG Pct         Free Throw         FT Pct         Rebounds         Assist T/Over           27/33         23/33         50-66         (16)         18-55/23-48         .327/.479         4-19/13-26         .211/.500         10-18/7-11         .556/.636         38/30         +8         13/15         14/13           22/30         22/30         44-60         (16)         13-38/22-47         .342/.468         3-13/5-14         .231/.357         15-19/11-15         .789/.733         23/30         (7)         8/9         13/9           23/23         27/39         50-62         (12)         17-46/22-53         .370/.415         7-18/10-21         .389/.476         9-13/8-12         .692/.667         26/40         (14)         8/17         15/15           26/30         47/29         73-59         +14         27-47/21-55         .574/.382         5-27/7-18         .185/.389         18-23/27-30         .783/.900         39/32         +7         11/15         15/20           26/31         36/40         62-71         (9)         21-58/24-55         .362/.436         4-21/8-24         .190/.333         16-23/15-22         .696/.682</td><td>Ist         2nd         Score         Mar         Total FG         FG Pct         3-Pointers         3FG Pct         Free Throw         FT Pct         Rebounds         Assist T/Over         Block           27/33         23/33         50-66         (16)         18-55/23-48         .327/.479         4-19/13-26         .211/.500         10-18/7-11         .556/.636         38/30         +8         13/15         14/13         2/7           22/30         22/30         44-60         (16)         13-38/22-47         .342/.468         3-13/5-14         .231/.357         15-19/11-15         .789/.733         2/3/30         (7)         8/9         13/9         2/4           23/23         27/39         50-62         (12)         17-46/22-53         .370/.415         7-18/10-21         .389/.476         9-13/8-12         .692/.667         26/40         (14)         8/17         15/15         .2/6           26/30         47/29         73-59         +14         27-47/21-55         .574/.382         5-12/1-131         .417/.355         14-16/6-8         .875/.750         24/9         10/1         15/15         2/6           26/39         31/32         57-61         (4)         12-68/24-55         .362/.469         6-25/6-16</td><td>ScoreMarTotal FGFG Pct3-Pointers3FG PctFree ThrowFT PctReboundsAsistT/OverBlockSteat50-66(16)18-55/23-48<math>3.27/.479</math>4-19/13-26<math>2.11/.500</math>10-18/7-11<math>5.56/.636</math><math>38/30</math><math>+8</math><math>13/15</math><math>14/13</math><math>2/7</math><math>6/6</math>44-60(16)13-38/22-47<math>3.42/.468</math><math>3-13/5-14</math><math>2.31/.357</math><math>15-19/11-15</math><math>7.89/.733</math><math>23/30</math><math>(7)</math><math>8/9</math><math>13/9</math><math>2/4</math><math>4/8</math>50-62(12)17-46/22-53<math>3.70/.415</math><math>7.18/10-21</math><math>389/.476</math><math>9-13/8-12</math><math>692/.667</math><math>26/40</math><math>(14)</math><math>8/17</math><math>15/15</math><math>2/6</math><math>6/6</math>73-59<math>+14</math><math>27-47/21-55</math><math>5.74/.382</math><math>5-12/11-31</math><math>4.17/.355</math><math>14-16/6-8</math><math>8.75/.750</math><math>24/32</math><math>(8)</math><math>14/15</math><math>12/18</math><math>5/1</math><math>5/6</math>65-74(9)<math>21-65/20-42</math><math>323/.476</math><math>5-27/7-18</math><math>185/.389</math><math>18-23/27.30</math><math>783/.500</math><math>39/32</math><math>+7</math><math>11/15</math><math>15/20</math><math>2/4</math><math>10/3</math><math>57-61</math>(4)<math>22-60/23.49</math><math>367/.469</math><math>6-25/6-16</math><math>240/.375</math><math>7-12/9-14</math><math>583/.643</math><math>36/36</math><math>-9/10</math><math>13/16</math><math>1/6</math><math>71/0</math><math>62-71</math>(9)<math>21-58/.2456</math><math>3.58/.478</math><math>7-19/.718</math><math>3.68/.421</math><math>9-13/.8-13</math><math>69/.562</math><math>44/.34</math><math>4/3</math><math>+10</math><math>8/15</math><math>11/7</math><math>0/1</math><math>3/7</math><math>44-54</math>(10)<math>14-48/19-52</math><math>2.92/.656</math><math>7-19/.718</math><math>3.68</math></td></td>	Ist2ndScoreMarTotal FGFG Pct3-Pointers3FG PctFree ThrowFT Pct27/3323/3350-66(16)18-55/23-48.327/.4794-19/13-26211/.50010-18/7-11.556/.63622/3022/3044-60(16)13-38/22-47.342/.4683-13/5-14.231/.35715-19/11-15.789/.73323/2327/3950-62(12)17-46/22-53.370/.4157-18/10-21.389/.4769-13/8-12.692/.66726/3047/2973-59+1427-47/21-55.574/.3825-12/11-31.417/.35514-16/6-8.875/.75029/2936/4565-74(9)21-65/20-42.323/.4765-27/7-18.185/.38918-23/27-30.783/.90026/2931/3257-61(4)22-60/23-49.367/.4696-25/6-16.240/.3757-12/9-14.583/.64326/3136/4062-71(9)21-58/24-55.362/.4364-21/8-24.190/.33316-23/15-22.696/.68217/1527/3944-54(10)14-48/19-52.292/.3657-19/8-19.368/.4219-13/8-13.692/.61525/3324/2949-62(13)19-53/22-46.358/.4787-19/7-18.368/.3894-9/11-14.444/.78636/3720/3256-69(13)10-51/21-49.392/.4295-22/6-18.227/.3336-13/10-20.462/.50028/2640/3768-63+522-46/21-53.478/.3967-20/7-26.350/.269<	1st2ndScoreMarTotal FGFG Pct3-Pointers3FG PctFree ThrowFT PctRebout27/3323/3350-66(16)18-55/23-483.27/.4794.19/13-262111.50010-18/7-11.556.63638/3022/3022/3022/3044-60(16)13-38/22-47.342/.4683-13/5-14231/.35715-19/11-15.789/.73323/3023/2327/3950-62(12)17-46/22-53.370/.4157-18/10-21.389/.4769-13/8-12.692.66726/2026/3047/2973-59+1427-47/21-55.574/.3825-12/11-31.417/.35514-16/6-8.875/.75024/3226/2931/3257-61(4)22-60/23-49.367/.4696-25/6-16.240/.3757-12/9-14.583.64336/3626/3136/4062-71(9)21-58/24-55.362/.4364-21/8-24.190/.33316-23/15-22.696/.68244/3425/3324/2949-62(13)19-53/22-46.358/.4787-19/7-18.368/.4219-13/8-13.692/.61526/4236/3720/3256-69(13)20-44/26-62.455/.4198-17/2-11.471/.1828-20/15-19.400/.78930/3918/2033/3851-58(7)20-51/21-49.392/.4295-22/6-18.227/.3336-13/10-20.462/.50038/3328/2640/3768-63+522-46/21-53.478/.3967-20/7-26.350/.26917-26/14-15.	Ist2ndScoreMarTotal FGFG Pct3-Pointers3FG PctFree ThrowFT PctRebounds $27/33$ $23/33$ $50-66$ (16) $18-55/23-48$ $327/479$ $4-19/13-26$ $211/500$ $10-18/7-11$ $556/.636$ $38/30$ $+8$ $22/30$ $22/30$ $44-60$ (16) $13-38/22-47$ $342/.468$ $3-13/5-14$ $231/.357$ $15-19/11-15$ $789/.733$ $23/30$ $(7)$ $23/23$ $27/39$ $50-62$ (12) $17-46/22-53$ $370/.415$ $7-18/10-21$ $389/.476$ $9-13/8-12$ $692/.667$ $26/40$ $(14)$ $26/30$ $47/29$ $5-574$ (9) $21-65/20-42$ $323/.476$ $5-27/7-18$ $.185/.389$ $18-23/27-30$ $.783/.900$ $39/.32$ $+7$ $26/31$ $36/40$ $62-71$ (9) $21-65/20-42$ $.323/.476$ $5-27/7-18$ $.185/.389$ $18-23/27-30$ $.783/.900$ $39/.32$ $+7$ $26/31$ $36/40$ $62-71$ (9) $21-65/20-42$ $.323/.476$ $5-27/7-18$ $.185/.389$ $16-23/15-22$ $.696/.682$ $44/.34$ $+10$ $17/15$ $273.9$ $44-54$ (10) $14-48/19-52$ $.292/.365$ $7-19/8-19$ $.368/.421$ $9-13/8-13$ $.692/.615$ $26/42$ $16)$ $25/33$ $24/29$ $49-62$ (13) $19-53/22-46$ $.358/.478$ $7-19/8-19$ $.368/.421$ $9-13/8-13$ $.692/.615$ $26/42$ $16)$ $28/26$ $40/37$ $68-63$ $+5$ $2-6/.21-53$ <	Ist         2nd         Score         Mar         Total FG         FG Pct         3-Pointers         3FG Pct         Free Throw         FT Pct         Rebounds         Assist 1           27/33         23/33         50-66         (16)         18-55/23-48         .327/.479         4-19/13-26         .211/.500         10-18/7-11         .556/.636         38/30         +8         13/15           22/30         22/30         44-60         (16)         13-38/22-47         .342/.468         3-13/5-14         .231/.357         15-19/11-15         .789/.733         23/30         (7)         8/9           23/23         27/39         50-62         (12)         17-46/22-53         .370/.415         7-18/10-21         .389/.476         9-13/8-12         .692/.667         26/40         (14)         8/17           26/30         47/29         73-59         +14         27-47/21-55         .574/.382         5-12/11-31         .417/.355         14-16/6-8         .875/.750         24/32         (8)         14/15           26/29         31/32         57-61         (4)         22-60/23-49         .367/.469         6-25/6-16         .240/.375         7-12/9-14         .583/.643         36/36         -         9/10           26/31 <td>Ist         2nd         Score         Mar         Total FG         FG Pct         3-Pointers         3FG Pct         Free Throw         FT Pct         Rebounds         Assist T/Over           27/33         23/33         50-66         (16)         18-55/23-48         .327/.479         4-19/13-26         .211/.500         10-18/7-11         .556/.636         38/30         +8         13/15         14/13           22/30         22/30         44-60         (16)         13-38/22-47         .342/.468         3-13/5-14         .231/.357         15-19/11-15         .789/.733         23/30         (7)         8/9         13/9           23/23         27/39         50-62         (12)         17-46/22-53         .370/.415         7-18/10-21         .389/.476         9-13/8-12         .692/.667         26/40         (14)         8/17         15/15           26/30         47/29         73-59         +14         27-47/21-55         .574/.382         5-27/7-18         .185/.389         18-23/27-30         .783/.900         39/32         +7         11/15         15/20           26/31         36/40         62-71         (9)         21-58/24-55         .362/.436         4-21/8-24         .190/.333         16-23/15-22         .696/.682</td> <td>Ist         2nd         Score         Mar         Total FG         FG Pct         3-Pointers         3FG Pct         Free Throw         FT Pct         Rebounds         Assist T/Over         Block           27/33         23/33         50-66         (16)         18-55/23-48         .327/.479         4-19/13-26         .211/.500         10-18/7-11         .556/.636         38/30         +8         13/15         14/13         2/7           22/30         22/30         44-60         (16)         13-38/22-47         .342/.468         3-13/5-14         .231/.357         15-19/11-15         .789/.733         2/3/30         (7)         8/9         13/9         2/4           23/23         27/39         50-62         (12)         17-46/22-53         .370/.415         7-18/10-21         .389/.476         9-13/8-12         .692/.667         26/40         (14)         8/17         15/15         .2/6           26/30         47/29         73-59         +14         27-47/21-55         .574/.382         5-12/1-131         .417/.355         14-16/6-8         .875/.750         24/9         10/1         15/15         2/6           26/39         31/32         57-61         (4)         12-68/24-55         .362/.469         6-25/6-16</td> <td>ScoreMarTotal FGFG Pct3-Pointers3FG PctFree ThrowFT PctReboundsAsistT/OverBlockSteat50-66(16)18-55/23-48<math>3.27/.479</math>4-19/13-26<math>2.11/.500</math>10-18/7-11<math>5.56/.636</math><math>38/30</math><math>+8</math><math>13/15</math><math>14/13</math><math>2/7</math><math>6/6</math>44-60(16)13-38/22-47<math>3.42/.468</math><math>3-13/5-14</math><math>2.31/.357</math><math>15-19/11-15</math><math>7.89/.733</math><math>23/30</math><math>(7)</math><math>8/9</math><math>13/9</math><math>2/4</math><math>4/8</math>50-62(12)17-46/22-53<math>3.70/.415</math><math>7.18/10-21</math><math>389/.476</math><math>9-13/8-12</math><math>692/.667</math><math>26/40</math><math>(14)</math><math>8/17</math><math>15/15</math><math>2/6</math><math>6/6</math>73-59<math>+14</math><math>27-47/21-55</math><math>5.74/.382</math><math>5-12/11-31</math><math>4.17/.355</math><math>14-16/6-8</math><math>8.75/.750</math><math>24/32</math><math>(8)</math><math>14/15</math><math>12/18</math><math>5/1</math><math>5/6</math>65-74(9)<math>21-65/20-42</math><math>323/.476</math><math>5-27/7-18</math><math>185/.389</math><math>18-23/27.30</math><math>783/.500</math><math>39/32</math><math>+7</math><math>11/15</math><math>15/20</math><math>2/4</math><math>10/3</math><math>57-61</math>(4)<math>22-60/23.49</math><math>367/.469</math><math>6-25/6-16</math><math>240/.375</math><math>7-12/9-14</math><math>583/.643</math><math>36/36</math><math>-9/10</math><math>13/16</math><math>1/6</math><math>71/0</math><math>62-71</math>(9)<math>21-58/.2456</math><math>3.58/.478</math><math>7-19/.718</math><math>3.68/.421</math><math>9-13/.8-13</math><math>69/.562</math><math>44/.34</math><math>4/3</math><math>+10</math><math>8/15</math><math>11/7</math><math>0/1</math><math>3/7</math><math>44-54</math>(10)<math>14-48/19-52</math><math>2.92/.656</math><math>7-19/.718</math><math>3.68</math></td>	Ist         2nd         Score         Mar         Total FG         FG Pct         3-Pointers         3FG Pct         Free Throw         FT Pct         Rebounds         Assist T/Over           27/33         23/33         50-66         (16)         18-55/23-48         .327/.479         4-19/13-26         .211/.500         10-18/7-11         .556/.636         38/30         +8         13/15         14/13           22/30         22/30         44-60         (16)         13-38/22-47         .342/.468         3-13/5-14         .231/.357         15-19/11-15         .789/.733         23/30         (7)         8/9         13/9           23/23         27/39         50-62         (12)         17-46/22-53         .370/.415         7-18/10-21         .389/.476         9-13/8-12         .692/.667         26/40         (14)         8/17         15/15           26/30         47/29         73-59         +14         27-47/21-55         .574/.382         5-27/7-18         .185/.389         18-23/27-30         .783/.900         39/32         +7         11/15         15/20           26/31         36/40         62-71         (9)         21-58/24-55         .362/.436         4-21/8-24         .190/.333         16-23/15-22         .696/.682	Ist         2nd         Score         Mar         Total FG         FG Pct         3-Pointers         3FG Pct         Free Throw         FT Pct         Rebounds         Assist T/Over         Block           27/33         23/33         50-66         (16)         18-55/23-48         .327/.479         4-19/13-26         .211/.500         10-18/7-11         .556/.636         38/30         +8         13/15         14/13         2/7           22/30         22/30         44-60         (16)         13-38/22-47         .342/.468         3-13/5-14         .231/.357         15-19/11-15         .789/.733         2/3/30         (7)         8/9         13/9         2/4           23/23         27/39         50-62         (12)         17-46/22-53         .370/.415         7-18/10-21         .389/.476         9-13/8-12         .692/.667         26/40         (14)         8/17         15/15         .2/6           26/30         47/29         73-59         +14         27-47/21-55         .574/.382         5-12/1-131         .417/.355         14-16/6-8         .875/.750         24/9         10/1         15/15         2/6           26/39         31/32         57-61         (4)         12-68/24-55         .362/.469         6-25/6-16	ScoreMarTotal FGFG Pct3-Pointers3FG PctFree ThrowFT PctReboundsAsistT/OverBlockSteat50-66(16)18-55/23-48 $3.27/.479$ 4-19/13-26 $2.11/.500$ 10-18/7-11 $5.56/.636$ $38/30$ $+8$ $13/15$ $14/13$ $2/7$ $6/6$ 44-60(16)13-38/22-47 $3.42/.468$ $3-13/5-14$ $2.31/.357$ $15-19/11-15$ $7.89/.733$ $23/30$ $(7)$ $8/9$ $13/9$ $2/4$ $4/8$ 50-62(12)17-46/22-53 $3.70/.415$ $7.18/10-21$ $389/.476$ $9-13/8-12$ $692/.667$ $26/40$ $(14)$ $8/17$ $15/15$ $2/6$ $6/6$ 73-59 $+14$ $27-47/21-55$ $5.74/.382$ $5-12/11-31$ $4.17/.355$ $14-16/6-8$ $8.75/.750$ $24/32$ $(8)$ $14/15$ $12/18$ $5/1$ $5/6$ 65-74(9) $21-65/20-42$ $323/.476$ $5-27/7-18$ $185/.389$ $18-23/27.30$ $783/.500$ $39/32$ $+7$ $11/15$ $15/20$ $2/4$ $10/3$ $57-61$ (4) $22-60/23.49$ $367/.469$ $6-25/6-16$ $240/.375$ $7-12/9-14$ $583/.643$ $36/36$ $-9/10$ $13/16$ $1/6$ $71/0$ $62-71$ (9) $21-58/.2456$ $3.58/.478$ $7-19/.718$ $3.68/.421$ $9-13/.8-13$ $69/.562$ $44/.34$ $4/3$ $+10$ $8/15$ $11/7$ $0/1$ $3/7$ $44-54$ (10) $14-48/19-52$ $2.92/.656$ $7-19/.718$ $3.68$

Note: Game totals are displayed in the format TEAM/OPPONENT for each category

# 2008-09 William & Mary Men's Basketball William and Mary Team Game-by-Game (as of Feb 08, 2009) All games

# **TEAM STATISTICS**

				Total	1	3-Point	ers	Free throws		Rebounds								
Opponent	Date	Score		fg-fga	pct	3fg-fga	pct	ft-fta	pct	off	def	tot avg	pf	а	t/o	blk	stl	pts avg
at Penn State	11/14/	51-65	L	20-52	.38	7-25	.28	4-7	.57	9	18	27 27.0	14	15	15	0	6	51 51.0
at Ohio University	11/16/	55-74	L	21-49	.42	3-13	.23	10-15	.66	9	20	29 28.0	16	8	19	4	7	55 53.0
NORFOLK STATE	11/19/	74-58	W	25-47	.53	10-23	.43	14-20	.70	7	29	36 30.7	13	18	18	2	5	74 60.0
NAVY	11/22/	99-102	Lot	35-74	.47	14-34	.41	15-22	.68	8	32	40 33.0	26	20	17	3	7	99 69.8
RADFORD	11/25/	73-53	W	19-47	.40	7-20	.35	28-32	.87	8	22	30 32.4	20	15	10	1	9	73 70.4
vs South Carolina Stat	11/28/	74-63	W	26-54	.48	10-26	.38	12-20	.60	13	25	38 33.3	18	18	13	2	3	74 71.0
at Liberty	11/29/	74-80	Lot	27-70	.38	13-46	.28	7-9	.77	23	26	49 35.6	27	23	20	2	4	74 71.4
at Loyola	12/02/	61-64	L	22-59	.37	7-23	.30	10-18	.55	16	18	34 35.4	15	15	9	3	8	61 70.1
VCU	12/06/	50-66	L	18-55	.32	4-19	.21	10-18	.55	17	21	38 35.7	12	13	14	2	6	50 67.9
HAVERFORD	12/20/	83-50	W	33-62	.53	7-23	.30	10-19	.52	16	23	39 36.0	9	23	12	2	16	83 69.4
HARVARD	12/31/	67-54	W	24-55	.43	4-11	.36	15-21	.71	17	33	50 37.3	13	14	19	3	1	67 69.2
at Northeastern	01/03/	44-60	L	13-38	.34	3-13	.23	15-19	.78	5	18	23 36.1	16	8	13	2	4	44 67.1
OLD DOMINION	1/5/09	50-62	L	17-46	.37	7-18	.38	9-13	.69	7	19	26 35.3	14	8	15	2	6	50 65.8
at UNC Wilmington	01/07/	73-59	W	27-47	.57	5-12	.41	14-16	.87	5	19	24 34.5	12	14	12	5	5	73 66.3
JAMES MADISON	1/10/0	65-74	L	21-65	.32	5-27	.18	18-23	.78	19	20	39 34.8	25	11	15	2	10	65 66.2
GEORGE MASON	1/14/0	57-61	L	22-60	.36	6-25	.24	7-12	.58	14	22	36 34.9	14	9	13	1	7	57 65.6
at Delaware	1/17/0	62-71	L	21-58	.36	4-21	.19	16-23	.69	18	26	44 35.4	22	8	11	0	3	62 65.4
at Hofstra	01/21/	44-54	L	14-48	.29	7-19	.36	9-13	.69	9	17	26 34.9	14	13	14	5	8	44 64.2
at Drexel	1/24/0	49-62	L	19-53	.35	7-19	.36	4-9	.44	8	18	26 34.4	17	10	9	3	5	49 63.4
TOWSON	1/28/0	56-69	L	20-44	.45	8-17	.47	8-20	.40	8	22	30 34.2	16	13	22	3	6	56 63.0
GEORGIA STATE	1/31/0	51-58	L	20-51	.39	5-22	.22	6-13	.46	10	28	38 34.4	18	10	15	1	5	51 62.5
NORTHEASTERN	2/4/09	68-63	W	22-46	.47	7-20	.35	17-26	.65	10	21	31 34.2	18	16	11	2	5	68 62.7
at VCU	2/7/09	54-76	L	19-50	.38	6-22	.27	10-18	.55	10	22	32 34.1	19	13	19	0	6	54 62.3
William and Mary		1434		505-1230	.411	156-498	.313	268-406	.660	266	519	785 34.1	388	315	335	50	142 1	434 62.3
Opponents		1498		537-1231	.436	158-452	.350	266-379	.702	242	535	777 33.8	414	301	314	87 ·	183 1	498 65.1

Games played: 23 Points/game: 62.3 FG Pct: 41.1 3FG Pct: 31.3 FT Pct: 66.0 Rebounds/game: 34.1 Assists/game: 13.7 Turnovers/game: 14.6 Assist/turnover ratio: 0.9 Steals/game: 6.2 Blocks/game: 2.2

### 2008-09 William & Mary Men's Basketball William and Mary Game-by-Game Points-Rebounds-Assists (as of Feb 07, 2009) All games

			00	01	02	03	04	12	15
Opponent	Date	Score	HESS,STE	VEBROWN,KEN	<u>SCHNEIDER,</u>	DARNELL,C	SMITH, ALEX	MCFADDEN,	STEIN, PETE
at Penn State	11/14/08	51-65	L 2-0-0	2-0-0	9-0-1	6-2-3	DNP	0-0-0	8-5-3
at Ohio University	11/16/08	55-74	L 0-0-0	0-3-5	5-2-0	4-3-0	DNP	6-0-0	2-3-1
NORFOLK STATE	11/19/08	74-58 \	N DNP	8-4-3	20-1-6	2-6-6	DNP	8-3-0	8-6-1
NAVY	11/22/08	99-10 L	0 0-0-1	1-6-5	31-3-4	4-5-1	DNP	5-2-5	11-4-1
RADFORD	11/25/08	73-53 v	v 6-3-0	2-4-1	16-0-6	14-7-3	DNP	1-2-0	8-2-3
vs South Carolina State	11/28/08	74-63 \	v 2-1-0	3-5-4	22-5-4	3-7-2	DNP	2-2-4	2-3-0
at Liberty	11/29/08	74-80 L	o DNP	1-4-1	23-5-7	8-7-4	DNP	0-2-2	0-4-0
at Loyola	12/02/08	61-64	L 0-0-0	7-6-1	2-0-2	0-2-0	DNP	2-1-2	16-5-3
VCU	12/06/08	50-66	l DNP	2-3-2	10-4-4	8-5-2	DNP	0-0-0	9-11-1
HAVERFORD	12/20/08	83-50 v	v 0-4-0	DNP	11-4-5	4-5-4	16-4-0	7-2-1	10-2-2
HARVARD	12/31/08	67-54 v	W DNP	3-5-2	16-5-3	11-7-2	10-7-0	7-1-0	4-8-5
at Northeastern	01/03/09	44-60	l DNP	3-0-0	2-2-2	0-3-0	2-2-1	0-0-0	6-4-1
OLD DOMINION	1/5/09	50-62	L 0-2-1	0-2-0	17-3-0	DNP	6-2-0	2-1-1	2-4-1
at UNC Wilmington	01/07/08	73-59 v	v 2-2-1	7-1-1	17-4-0	DNP	9-2-1	2-2-3	4-2-2
JAMES MADISON	1/10/09	65-74	L 2-0-0	10-6-0	11-3-2	DNP	6-7-0	0-0-0	7-4-2
GEORGE MASON	1/14/09	57-61	L 0-0-0	7-3-0	15-11-2	4-2-0	2-1-0	0-1-0	0-5-4
at Delaware	1/17/09	62-71	L 4-4-0	4-9-3	6-4-1	10-6-0	2-1-0	7-1-0	4-5-1
at Hofstra	01/21/09	44-54	L 0-0-0	2-0-3	18-2-0	2-2-0	3-3-0	DNP	6-6-2
at Drexel	1/24/09	49-62	L 4-0-0	2-2-4	17-2-2	0-3-0	0-0-0	3-2-1	3-2-1
TOWSON	1/28/09	56-69	L 0-0-0	1-1-5	DNP	0-1-1	1-2-0	6-0-1	4-4-3
GEORGIA STATE	1/31/09	51-58	L 2-0-1	6-1-1	8-2-1	5-8-0	0-1-1	8-2-1	0-2-0
NORTHEASTERN	2/4/09	68-63 N	v 2-1-0	0-1-3	18-3-4	4-4-3	DNP	DNP	8-8-1
at VCU	2/7/09	54-76	L 0-0-0	7-3-2	11-3-3	5-2-1	8-3-0	2-0-1	3-5-2

			20	22	24	45
Opponent	Date	Score	MCDOWELL,	SUMNER,DA	MCCURDY,S I	KITTS,MARC
at Penn State	11/14/08	51-65 L	5-2-1	15-5-0	2-6-7	2-4-0
at Ohio University	11/16/08	55-74 L	11-4-0	12-5-0	10-2-1	5-4-1
NORFOLK STATE	11/19/08	74-58 w	2-2-0	24-5-1	DNP	2-3-1
NAVY	11/22/08	<b>99-10</b> LO	13-5-1	30-11-1	DNP	4-2-1
RADFORD	11/25/08	73-53 w	3-1-1	21-6-1	DNP	2-3-0
vs South Carolina State	11/28/08	74-63 w	9-3-0	20-5-1	DNP	11-4-3
at Liberty	11/29/08	7 <b>4-80</b> lo	11-7-4	23-6-3	DNP	8-6-2
at Loyola	12/02/08	61-64 L	7-4-0	18-4-3	3-3-3	6-4-1
VCU	12/06/08	50-66 L	1-3-2	18-1-1	0-2-1	2-2-0
HAVERFORD	12/20/08	83-50 w	9-8-2	14-3-1	10-3-8	2-2-0
HARVARD	12/31/08	67-54 w	13-10-1	3-3-0	DNP	0-2-1
at Northeastern	01/03/09	44-60 L	12-4-1	14-5-1	5-1-2	0-0-0
OLD DOMINION	1/5/09	50-62 L	7-3-0	3-1-1	13-4-4	0-1-0
at UNC Wilmington	01/07/08	73-59 w	12-3-1	7-3-2	9-3-3	4-0-0
JAMES MADISON	1/10/09	65-74 L	8-5-1	16-8-1	3-0-5	2-1-0
GEORGE MASON	1/14/09	57-61 L	8-3-1	17-2-1	2-4-0	2-2-1
at Delaware	1/17/09	62-71 L	15-9-0	10-3-3	0-0-0	DNP
at Hofstra	01/21/09	44-54 L	8-2-3	5-4-2	0-1-3	0-0-0
at Drexel	1/24/09	49-62 L	10-5-0	3-2-0	4-2-2	3-2-0
TOWSON	1/28/09	56-69 L	16-6-0	19-5-2	6-7-1	3-2-0
GEORGIA STATE	1/31/09	51-58 L	5-9-2	8-5-3	0-0-0	9-5-0
NORTHEASTERN	2/4/09	68-63 w	19-4-0	8-0-0	3-2-1	6-6-4
at VCU	2/7/09	54-76 L	8-4-1	4-3-1	3-1-2	3-1-0

### 2008-09 William & Mary Men's Basketball William and Mary Season Box - Average per 40 Minutes (as of Feb 08, 2009) All games

##	Player	min	fgm	fga	pct	3fgm	3fga	pct	ftm	fta	pct	oreb	dreb	treb	pf	а	to	blk	stl	pts
01	Brown, Kendrix	40	2.2	6.2	.356	0.8	2.1	.360	1.4	2.2	.654	1.6	4.3	5.9	3.9	3.9	3.0	0.5	1.5	6.6
03	Darnell, Chris	40	2.6	6.9	.382	0.7	3.2	.229	2.5	2.8	.903	3.0	4.9	7.9	3.7	2.9	2.9	0.5	0.6	8.5
00	Hess, Steven	40	4.0	7.1	.556	0.0	0.0	.000	2.4	2.4	1.00	3.2	3.6	6.7	5.1	1.6	3.6	2.4	1.2	10.3
45	Kitts, Marcus	40	5.5	10.0	.550	0.0	0.0	.000	1.7	6.2	.270	4.5	4.9	9.4	4.9	2.5	3.3	1.3	1.5	12.7
24	McCurdy, Sean	40	2.9	6.4	.450	0.4	1.8	.235	1.6	2.5	.652	0.9	3.5	4.4	4.0	4.6	5.0	0.0	2.0	7.8
20	McDowell, Quinn	40	4.9	8.9	.547	1.2	2.9	.400	2.7	3.3	.808.	2.2	4.6	6.8	2.1	1.4	1.9	0.0	1.0	13.6
12	McFadden, Matt	40	3.6	9.3	.389	1.3	4.8	.270	0.3	1.4	.182	0.6	2.5	3.1	1.8	2.8	3.8	0.3	1.2	8.8
02	Schneider, David	40	5.1	15.3	.336	3.0	10.0	.301	3.4	3.9	.861	0.8	2.9	3.7	3.2	3.2	1.6	0.1	1.7	16.7
04	Smith, Alex	40	5.8	12.2	.477	0.8	1.7	.500	5.6	8.1	.690	5.0	4.7	9.7	4.2	0.8	1.7	0.0	0.8	18.1
15	Stein, Peter	40	3.4	8.4	.405	0.4	1.3	.278	1.9	3.3	.578	2.4	5.2	7.6	4.5	2.9	3.8	0.7	1.0	9.1
22	Sumner, Danny	40	6.2	15.8	.390	2.4	7.2	.333	2.2	4.0	.541	1.1	4.0	5.1	2.0	1.6	2.3	0.7	0.7	16.9
	Total	40	21.4	52.1	.411	6.6	21.1	.313	11.3	17.2	.660	11.3	22.0	33.2	16.4	13.	14.	2.1	6.0	60.7
	Opponents	40	22.7	52.1	.436	6.7	19.1	.350	11.3	16.0	.702	10.2	22.6	32.9	17.5	12.	13.	3.7	7.7	63.4

Note: All statistics are pro-rated based on an average per 40-minute game.

### 2008-09 William & Mary Men's Basketball William and Mary Combined Team Statistics (as of Feb 08, 2009) Home games

	RECO	RD:		OV	ERAI	LL	Н	OME		А	WAY			NEU	TRA	L	_				
	ALL G	AMES			5-7			5-7			0-0			0	-0						
	CONFI	ERENCI	Ξ		1-6			1-6			0-0			0	-0						
	NON-C	CONFER	RENCE		4-1			4-1			0-0			0	-0						
				Tota		3-Po	int	F-Thro	w	F	Reboi	Inds									
##	Player	gp-gs	min av	g fg-fga		3fg-fga	-		ft%	off	def		avg	pf	dq	а	to	blk	stl	pts	avg
02	Schneider, David	11-11	387 35.	2 52-151	.34	30-99	.30	39-44	.88	10	29	39	3.5	23	0	37	15	2	20	173	15.7
22	Sumner, Danny	12-12	391 32.	6 66-160	.41	26-74	.35	23-40	.57	11	39	50	4.2	23	0	13	22	6	9	181	15.1
20	McDowell, Quinn	12-4	322 26.	8 35-71	.49	8-24	.33	26-33	.78	17	42	59	4.9	18	0	11	18	0	7	104	8.7
15	Stein, Peter	12-10	285 23.	8 27-61	.44	4-11	.36	13-27	.48	18	42	60	5.0	32	2	24	30	3	9	71	5.9
04	Smith, Alex	7-3	85 12.	1 12-26	.46	1-3	.33	16-23	.69	15	9	24	3.4	7	0	1	2	0	3	41	5.9
03	Darnell, Chris	10-5	231 23.	1 17-37	.45	2-10	.20	20-22	.90	16	34	50	5.0	22	0	22	18	1	3	56	5.6
24	McCurdy, Sean	8-5	167 20.	9 14-25	.56	2-8	.25	7-12	.58	4	18	22	2.8	17	1	20	23	0	12	37	4.6
12	McFadden, Matt	11-0	174 15.	8 17-38	.44	8-19	.42	2-6	.33	2	12	14	1.3	8	0	9	18	2	3	44	4.0
01	Brown, Kendrix	11-8	261 23.	7 14-42	.33	3-11	.27	9-15	.60	11	25	36	3.3	22	0	22	20	6	10	40	3.6
45	Kitts, Marcus	12-2	119 9.	9 16-28	.57	0-0	.00	2-17	.11	15	16	31	2.6	17	0	8	11	3	4	34	2.8
00	Hess, Steven	9-0	52 5.	8 6-13	.46	0-0	.00	0-0	.00	6	4	10	1.1	8	0	3	2	1	3	12	1.3
	Team									16	22	38		1			2				
	Total	12	2475	276-652	.42	84-259	.32	157-239	.65	141	292	433	36.1	198	3	170	181	24	83	793	66.1
	Opponents	12	2475	276-652	.42	85-239	.35	133-188	.70	121	282	403	33.6	225	5	153	174	44	100	770	64.2

\*

\* \* \* \* \*

TEAM STATISTICS	W&M	OPP	
SCORING	793	770	
Points per game	66.1	64.2	
Scoring margin	+1.9	-	
FIELD GOALS-ATT	276-652	276-652	
Field goal pct	.423	.423	
3 POINT FG-ATT	84-259	85-239	
3-point FG pct	.324	.356	
3-pt FG made per gar	m 7.0	7.1	
FREE THROWS-ATT	157-239	133-188	
Free throw pct	.657	.707	
F-Throws made per g	a 13.1	11.1	
REBOUNDS	433	403	
Rebounds per game	36.1	33.6	
Rebounding margin	+2.5	-	
ASSISTS	170	153	
Assists per game	14.2	12.8	
TURNOVERS	181	174	
Turnovers per game	15.1	14.5	
Turnover margin	-0.6	-	
Assist/turnover ratio	0.9	0.9	
STEALS	83	100	
Steals per game	6.9	8.3	
BLOCKS	24	44	
Blocks per game	2.0	3.7	
ATTENDANCE	21999	0	
Home games-Avg/Ga	m 12-1833	0-0	
Neutral site-Avg/Gam	e -	0-0	
Score by Periods 1s	st 2nd OT O	T2 OT3 Tot	als
		11 13	793

335 399

9 11 16

770

Opponents

Date	Opponent		Score	Att.
11/19/08	NORFOLK STATE	W	74-58	2022
11/22/08	NAVY	Lot	99-102	1867
11/25/08	RADFORD	W	73-53	665
12/06/08	VCU	L	50-66	2318
12/20/08	HAVERFORD	W	83-50	971
12/31/08	HARVARD	W	67-54	2083
1/5/09	OLD DOMINION	L	50-62	2077
1/10/09	JAMES MADISON	L	65-74	2437
1/14/09	GEORGE MASON	L	57-61	2283
1/28/09	TOWSON	L	56-69	1237
1/31/09	GEORGIA STATE	L	51-58	2241
2/4/09	NORTHEASTERN	W	68-63	1798

\* = Conference game ^ = Liberty Thanksgiving Classic (Lynchburg, Va.)

### 2008-09 William & Mary Men's Basketball William and Mary Combined Team Statistics (as of Feb 08, 2009) Away games

	RECO	RD:		OV	ERAI	LL	Н	OME		A	WAY	•		NEUT	ſRA	L	_				
	ALL G	AMES			1-9			0-0			1-9			0-	0						
	CONFE	ERENCE	Ξ		1-5			0-0			1-5			0-	0						
	NON-C	ONFER	ENCE		0-4			0-0			0-4			0-	0						
		1																			
				Total		3-Poi	nt	F-Thro	w	I	Rebou	unds									
<u>##</u>	Player	gp-gs	min avg	fg-fga	fg%	3fg-fga	3fg%	ft-fta	ft%	off	def	tot a	avg	pf	dq	а	to	blk	stl	pts	avg
22	Sumner, Danny	10-9	31431.4	40-117	.34	15-51	.29	16-29	.55	9	31	40	4.0	12	0	15	14	5	4	111	11.1
02	Schneider, David	10-9	310 31.0	36-118	.30	20-76	.26	18-21	.85	5	19	24	2.4	33	2	18	13	0	10	110	11.0
20	McDowell, Quinn	10-4	280 28.0	37-62	.59	10-20	.50	15-18	.83	16	28	44	4.4	13	0	11	10	0	8	99	9.9
15	Stein, Peter	10-9	245 24.5	19-53	.35	1-6	.16	13-18	.72	15	26	41	4.1	26	0	16	20	6	5	52	5.2
24	McCurdy, Sean	9-5	206 22.9	13-35	.37	2-9	.22	8-11	.72	4	15	19	2.1	20	0	23	24	0	7	36	4.0
04	Smith, Alex	6-1	59 9.8	9-18	.50	2-3	.66	4-6	.66	3	8	11	1.8	8	0	2	4	0	0	24	4.0
03	Darnell, Chris	9-6	188 20.9	11-35	.31	5-21	.23	8-9	.88	14	16	30	3.3	18	1	8	13	4	4	35	3.9
01	Brown, Kendrix	10-6	184 18.4	11-26	.42	5-12	.41	8-11	.72	6	22	28	2.8	22	0	20	14	0	8	35	3.5
45	Kitts, Marcus	9-1	104 11.6	13-27	.48	0-0	.00	5-15	.33	10	11	21	2.3	9	1	4	9	4	5	31	3.4
12	McFadden, Matt	9-0	114 12.7	10-28	.35	2-15	.13	0-5	.00	2	6	8	0.9	5	0	9	10	0	5	22	2.4
00	Hess, Steven	8-0	46 5.8	4-5	.80	0-0	.00	4-4	1.000	2	4	6	0.8	5	0	1	7	5	0	12	1.5
	Team									26	16	42		1			3				
	Total	10	2050	203-524	.38	62-213	.29	99-147	.67	112	202	3143	1.4	172	4	127	141	24	56	567	56.7
	Opponents	10	2050	235-526	.44	70-201	.34	125-175	.71	113	232	3453	4.5	169	4	133	128	41	75	665	66.5

Date

٨ \* \* \* \*

TEAM STATISTICS	5		W&M		OPP
SCORING			567		665
Points per game			56.7		66.5
Scoring margin			-9.8		-
FIELD GOALS-ATT	Г	20	3-524	2	235-526
Field goal pct			.387		.447
3 POINT FG-ATT		6	2-213		70-201
3-point FG pct			.291		.348
3-pt FG made per	gam		6.2		7.0
FREE THROWS-A	ТТ	9	9-147		125-175
Free throw pct			.673		.714
F-Throws made p	er ga		9.9		12.5
REBOUNDS			314		345
Rebounds per gar	ne		31.4		34.5
Rebounding marg	in		-3.1		-
ASSISTS			127		133
Assists per game			12.7		13.3
TURNOVERS			141		128
Turnovers per gar	ne		14.1		12.8
Turnover margin			-1.3		-
Assist/turnover rat	tio		0.9		1.0
STEALS			56		75
Steals per game			5.6		7.5
BLOCKS			24		41
Blocks per game			2.4		4.1
ATTENDANCE			0		33602
Home games-Avg	/Gam		0-0	•	10-3360
Neutral site-Avg/G	ame		-		0-0
Score by Periods	<u>1st</u> 2	nd	от о	T2	Totals
William and Mary	236 3	17	11	3	567
<b>^</b>				~	~~-

300 345 11 9

665

Opponents

11/14/08	at Penn State	L	51-65	8026
11/16/08	at Ohio University	L	55-74	3846
11/29/08	at Liberty	Lot	74-80	934
12/02/08	at Loyola	L	61-64	1517
01/03/09	at Northeastern	L	44-60	1023
01/07/08	at UNC Wilmington	W	73-59	3682
1/17/09	at Delaware	L	62-71	2726
01/21/09	at Hofstra	L	44-54	1833
1/24/09	at Drexel	L	49-62	2432
2/7/09	at VCU	L	54-76	7583

Score

Att.

\* = Conference game ^ = Liberty Thanksgiving Classic (Lynchburg, Va.)

Opponent

### 2008-09 William & Mary Men's Basketball William and Mary Combined Team Statistics (as of Feb 08, 2009) Games won

	RECO	RD:		OV	ERAI	LL	Н	OME		А	WAY		NEU	TRA	L	_				
	ALL G	AMES			7-0			5-0			1-0		1	-0						
		ERENCE			2-0			1-0			1-0		0	-0						
	NON-C	CONFER	ENCE		5-0			4-0			0-0		1	-0						
				Total		3-Poi	int	F-Thr	ow	F	Rebou	unds								
##	Player	gp-gs	min avg	fg-fga	fg%	3fg-fga	3fg%	ft-fta	ft%	off	def	tot avg	pf	dq	а	to	blk	stl	pts	avg
02	Schneider, David	7-7	242 34.6	33-81	.40	20-50	.40	34-39	.87	3	19	22 3.1	12	0	28	11	1	11	120	17.1
22	Sumner, Danny	7-7	209 29.9	37-78	.47	13-33	.39	10-23	.43	6	19	25 3.6	8	0	6	18	3	4	97	13.9
04	Smith, Alex	3-1	41 13.7	12-15	.80	2-2	1.000	9-12	.75	7	6	13 4.3	4	0	1	2	0	2	35	11.7
20	McDowell, Quinn	7-1	171 24.4	24-40	.60	2-11	.18	17-19	.89	8	23	31 4.4	10	0	5	13	0	6	67	9.6
24	McCurdy, Sean	3-2	76 25.3	7-13	.53	1-4	.25	7-13	.53	3	5	8 2.7	6	0	12	4	0	4	22	7.3
03	Darnell, Chris	6-5	151 25.2	12-27	.44	3-11	.27	11-12	.91	11	25	36 6.0	14	0	20	11	1	2	38	6.3
15	Stein, Peter	7-6	169 24.1	17-29	.58	2-6	.33	8-10	.80	7	24	31 4.4	19	0	14	10	4	5	44	6.3
12	McFadden, Matt	6-0	102 17.0	11-23	.47	4-11	.36	1-2	.50	2	10	12 2.0	4	0	8	12	1	3	27	4.5
45	Kitts, Marcus	7-1	72 10.3	12-22	.54	0-0	.00	3-10	.30	9	11	20 2.9	11	0	9	3	2	2	27	3.9
01	Brown, Kendrix	6-5	14323.8	6-20	.30	3-7	.42	8-12	.66	4	16	20 3.3	7	0	14	7	3	4	23	3.8
00	Hess, Steven	5-0	23 4.6	5-10	.50	0-0	.00	2-2	1.000	6	5	11 2.2	7	0	1	2	2	1	12	2.4
	Team									10	9	19	1			2				
	Total	7	1400	176-358	.49	50-135	.371	110-154	.71	76	172	248 35.4	103	0	118	95	17	44	512	73.1
	Opponents	7	1400	154-382	.40	41-136	.30	51-77	.66	71	133	204 29.1	139	5	82	102	16	55	400	57.1

TEAM STATISTICS	W&M	OPP
SCORING	512	400
Points per game	73.1	57.1
Scoring margin	+16.0	-
FIELD GOALS-ATT	176-358	154-382
Field goal pct	.492	.403
3 POINT FG-ATT	50-135	41-136
3-point FG pct	.370	.301
3-pt FG made per gam	7.1	5.9
FREE THROWS-ATT	110-154	51-77
Free throw pct	.714	.662
F-Throws made per ga	15.7	7.3
REBOUNDS	248	204
Rebounds per game	35.4	29.1
Rebounding margin	+6.3	-
ASSISTS	118	82
Assists per game	16.9	11.7
TURNOVERS	95	102
Turnovers per game	13.6	14.6
Turnover margin	+1.0	-
Assist/turnover ratio	1.2	0.8
STEALS	44	55
Steals per game	6.3	7.9
BLOCKS	17	16
Blocks per game	2.4	2.3
ATTENDANCE	7539	4746
Home games-Avg/Gam	5-1508	1-3682
Neutral site-Avg/Game	-	1-1064

Score by Periods 1st 2nd Totals William and Mary 227 285

192 208

Opponents

512

400

	Date	Opponent		Score	Att.
	11/19/08	NORFOLK STATE	W	74-58	2022
	11/25/08	RADFORD	W	73-53	665
^	11/28/08	vs South Carolina State	W	74-63	1064
	12/20/08	HAVERFORD	W	83-50	971
	12/31/08	HARVARD	W	67-54	2083
*	01/07/08	at UNC Wilmington	W	73-59	3682
*	2/4/09	NORTHEASTERN	W	68-63	1798

\* = Conference game ^ = Liberty Thanksgiving Classic (Lynchburg, Va.)

#### 2008-09 William & Mary Men's Basketball William and Mary Combined Team Statistics (as of Feb 08, 2009) Games lost

RECO	RD:		OV	ERA					AWAY					TRA	<b>A</b> L	_				
ALL G				0-16			0-7			0-9				)-0						
	ERENCI			0-11			0-6			0-5				)-0						
NON-C	CONFER	RENCE		0-5			0-1		0-4			(	)-0							
			Total		3-Poi	nt	F-Thre	w	F	Rebo	unds									
## Player	gp-gs	min avg	fg-fga	fg%	3fg-fga	3fg%	ft-fta	ft%	off	def	tot	avg	pf	dq	а	to	blk	stl	pts	avg
22 Sumner, Danny	16-15	529 33.1	77-214	.36	31-99	.31	30-51	.58	15	55	70	4.4	29	0	23	24	9	9	215	13.4
02 Schneider, David	15-14	490 32.7	61-199	.30	35-133	.26	28-33	.84	12	34	46	3.1	47	2	31	18	1	20	185	12.3
20 McDowell, Quinn	16-7	454 28.4	52-99	.52	16-34	.47	25-33	.75	26	49	75	4.7	23	0	17	16	0	10	145	9.1
15 Stein, Peter	16-14	381 23.8	30-87	.34	3-12	.25	18-35	.51	26	47	73	4.6	43	2	26	42	5	9	81	5.1
03 Darnell, Chris	14-7	292 20.9	17-49	.34	5-24	.20	17-19	.89	22	29	51	3.6	27	1	12	21	4	5	56	4.0
24 McCurdy, Sean	14-8	297 21.2	20-47	.42	3-13	.23	8-10	.80	5	28	33	2.4	31	1	31	43	0	15	51	3.6
01 Brown, Kendrix	16-10	327 20.4	20-53	.37	6-18	.33	9-14	.64	15	34	49	3.1	39	0	32	28	3	14	55	3.4
45 Kitts, Marcus	15-2	167 11.1	21-38	.55	0-0	.00	7-27	.25	18	18	36	2.4	18	1	6	17	6	7	49	3.3
04 Smith, Alex	10-3	103 10.3	9-29	.31	1-4	.25	11-17	.64	11	11	22	2.2	11	0	2	4	0	1	30	3.0
12 McFadden, Matt	15-0	207 13.8	17-49	.34	6-26	.23	1-9	.11	3	9	12	0.8	10	0	14	17	1	6	41	2.7
00 Hess, Steven	13-0	78 6.0	5-8	.62	0-0	.00	4-4	1.000	2	4	6	0.5	6	0	3	7	4	2	14	1.1
Team									35	29	64		1			3				
Total	16	3325	329-872	.37	106-363	.29	158-252	.62	190	347	537	33.6	285	7	197	240	33	98	922	57.6
Opponents	16	3325	383-849	.45	117-316	.37	215-302	.71	171	402	573	35.8	275	5	219	212	71	128	109	68.6
TEAM STATISTICS		W&M	OP	<u>P</u>			Date		Орроі							S	Sco	re		Att.
SCORING		922	109				11/14/0		t Pen						L		51-6			)26
Points per game		57.6	68.	6			11/16/0		t Ohi	o Un	iversi	ty			L		55-7			346
Scoring margin		-11.0		-		٨	11/22/0 11/29/0		NAVY at Libe	setu							9-1 74-8	-		367 934
FIELD GOALS-ATT		329-872	383-84	9		~	12/02/0		at Loy	•					L		, 4-0 61-6			517
Field goal pct		.377	.45	1		*	12/06/0		/CU	olu					L		50-6			318
3 POINT FG-ATT		106-363	117-31	6		*	01/03/0		at Nor	thea	stern				L		44-6			)23
3-point FG pct		.292	.37	0		*	1/5/09		DLD D						L		50-6			)77
3-pt FG made per ga		6.6	7.			*	1/10/09	-		-		-			L		35-7			137
FREE THROWS-ATT		158-252	215-30	2		*	1/14/09	-	GEOR at Dela		-	JN			L		57-6 62-7			283 726
Free throw pct		.627	.71	2		*	1/17/09 01/21/0		at Hofs		e				L		52- <i>1</i> 44-5			726 333
F-Throws made per	ga	9.9	13.	4		*	1/24/09		at Dre						L L		49-6			132
REBOUNDS		537	57	3		*	1/28/09		OWS						L		56-6			237

\* = Conference game

\* 1/31/09

\* 2/7/09

^ = Liberty Thanksgiving Classic (Lynchburg, Va.)

GEORGIA STATE

at VCU

51-58

54-76

L

L

2241

7583

Score by Periods	1st 2nd	ото	OT2	ОТЗ	Totals
William and Mary	401 474	20	14	13	922
Opponents	470 572	20	20	16	1098

33.6

-2.2

197

12.3

240

15.0

-1.7

0.8

98

6.1

33

2.1

-

14460

7-2066

35.8

219

13.7

212

13.3

1.0

128

8.0

71

4.4

0-0

29920

9-3324

-

\_

Rebounds per game

Rebounding margin

Assists per game

Turnover margin

Steals per game

Blocks per game

Home games-Avg/Gam

Neutral site-Avg/Game

ATTENDANCE

Turnovers per game

Assist/turnover ratio

ASSISTS

STEALS

BLOCKS

TURNOVERS

### 2008-09 William & Mary Men's Basketball William and Mary Combined Team Statistics (as of Feb 08, 2009) Last Nine Games

RECO	ORD:		OV	ERAI	LL	H	OME		А	WAY	r		NEU	TRA	L	_				
ALL C	GAMES			1-8			1-4			0-4			C	0-0		_				
CONF	FERENCI	E		1-8			1-4			0-4			C	)-0						
NON-	CONFER	RENCE		0-0			0-0			0-0			C	0-0						
			Total		3-Poi	int	F-Thre	w	F	Rebo	unds									
## Player	gp-gs	min avg	fg-fga	fg%	3fg-fga	3fg%	ft-fta	ft%	off	def	tot	avg	pf	dq	а	to	blk	stl	pts	avg
02 Schneider, David	8-7	265 33.1	35-109	.32	14-66	.21	20-25	.80	9	21	30	3.8	24	1	15	9	1	13	104	13.0
20 McDowell, Quinn	9-7	275 30.6	32-61	.52	13-25	.52	20-26	.76	12	35	47	5.2	20	0	8	13	0	7	97	10.8
22 Sumner, Danny	9-8	252 28.0	33-102	.32	14-47	.29	10-20	.50	8	24	32	3.6	11	0	13	16	6	3	90	10.0
01 Brown, Kendrix	9-7	218 24.2	14-35	.40	4-13	.30	7-9	.77	8	18	26	2.9	23	0	21	15	2	9	39	4.3
15 Stein, Peter	9-6	196 21.8	14-46	.30	3-7	.42	4-14	.28	14	27	41	4.6	21	1	16	22	1	5	35	3.9
03 Darnell, Chris	8-1	127 15.9	8-26	.30	1-8	.12	13-15	.86	12	16	28	3.5	13	0	5	13	1	3	30	3.8
12 McFadden, Matt	7-0	97 13.9	10-27	.37	5-17	.29	1-8	.12	1	5	6	0.9	6	0	4	7	0	2	26	3.7
45 Kitts, Marcus	8-3	83 10.4	12-18	.66	0-0	.00	4-17	.23	9	10	19	2.4	11	0	5	5	3	2	28	3.5
04 Smith, Alex	8-2	76 9.5	7-23	.30	1-3	.33	7-9	.77	9	9	18	2.3	9	0	1	3	0	1	22	2.8
24 McCurdy, Sean	9-4	156 17.3	8-21	.38	0-6	.00	5-10	.50	3	14	17	1.9	20	1	14	22	0	9	21	2.3
00 Hess, Steven	9-0	55 6.1	5-7	.71	0-0	.00	4-4	1.000	1	4	5	0.6	4	0	1	3	3	1	14	1.6
Team									20	13	33		1			1				
Total	9	1800	178-475	.37	55-192	.28	95-157	.60	106	196	302	33.6	163	3	103	129	17	55	506	56.2
Opponents	9	1800	202-455	.44	57-166	.34	127-171	.74	84	228	312	34.7	156	3	120	114	38	81	588	65.3

Score

65-74

57-61

62-71

44-54

49-62

56-69

51-58 68-63

54-76

Att.

2437

2283

2726

1833

2432

1237

2241

1798

7583

TEAM STATISTICS	W&M	OPP	Date Opponent
SCORING	506	588	* 1/10/09 JAMES MADISON L
Points per game	56.2	65.3	* 1/14/09 GEORGE MASON L
Scoring margin	-9.1	-	* 1/17/09 at Delaware L
FIELD GOALS-ATT	178-475	202-455	* 01/21/09 at Hofstra L * 1/24/09 at Drexel L
Field goal pct	.375	.444	* 1/28/09 TOWSON L
3 POINT FG-ATT	55-192	57-166	* 1/31/09 GEORGIA STATE L
3-point FG pct	.286	.343	* 2/4/09 NORTHEASTERN W
3-pt FG made per gam	6.1	6.3	* 2/7/09 at VCU L
FREE THROWS-ATT	95-157	127-171	* 0 (
Free throw pct	.605	.743	* = Conference game
F-Throws made per ga	10.6	14.1	^ = Liberty Thanksgiving Classic (Lynchburg, Va.)
REBOUNDS	302	312	
Rebounds per game	33.6	34.7	
Rebounding margin	-1.1	-	
ASSISTS	103	120	
Assists per game	11.4	13.3	
TURNOVERS	129	114	
Turnovers per game	14.3	12.7	
Turnover margin	-1.7	-	
Assist/turnover ratio	0.8	1.1	
STEALS	55	81	
Steals per game	6.1	9.0	
BLOCKS	17	38	
Blocks per game	1.9	4.2	
ATTENDANCE	9996	14574	
Home games-Avg/Gam	5-1999	4-3644	
Neutral site-Avg/Game	-	0-0	

Score by Periods	1st 2	2nd	<u>Totals</u>
William and Mary	229 2	277	506
Opponents	259 3	329	588

### 2008-09 William & Mary Men's Basketball William and Mary Combined Team Statistics (as of Feb 08, 2009) Last Six Games

	RECO	RD:		OV	RALL HOME				AWAY			NEUTRAL								
	ALL G	AMES			1-5			1-2			0-3			0-0						
	CONFI	ERENCE	Ξ		1-5			1-2			0-3			0-0						
	NON-C	CONFER	RENCE		0-0			0-0			0-0			0-0						
				Total		3-Po	int	F-Thr	ow	F	Rebou	unds								
##	Player	gp-gs	min avo			3fg-fga	-		ft%	off	def	tot av	a p	f dq	а	to	blk	stl	pts	avg
02	Schneider, David	5-4	162 32.4		<u> </u>	12-38	.31	14-18	.77	4	8	12 2			10	5	0	6	72	14.4
20	McDowell, Quinn	6-6	190 31.7	23-40	.57	10-17	.58	10-13	.76	3	27	30 5	0 15	5 O	6	10	0	6	66	11.0
22	Sumner, Danny	6-5	153 25.5	16-59	.27	7-28	.25	8-16	.50	5	14	19 3	2 4	0	8	10	5	1	47	7.8
12	McFadden, Matt	4-0	71 17.8	7-17	.41	4-12	.33	1-6	.16	1	3	4 1	0 4	0	4	7	0	1	19	4.8
45	Kitts, Marcus	6-3	72 12.0	10-13	.76	0-0	.00	4-15	.26	6	10	16 2	7 9	0	4	4	2	2	24	4.0
15	Stein, Peter	6-3	12621.0	10-29	.34	2-4	.50	2-7	.28	9	18	27 4	5 11	0	9	14	1	4	24	4.0
01	Brown, Kendrix	6-6	147 24.5	6-18	.33	3-9	.33	3-5	.60	1	7	81	3 16	6 0	18	12	2	5	18	3.0
24	McCurdy, Sean	6-2	110 18.3	7-16	.43	0-3	.00	2-6	.33	1	12	13 2	2 10	0 (	9	15	0	7	16	2.7
03	Darnell, Chris	6-1	95 15.8	5-17	.29	1-5	.20	5-7	.71	7	13	20 3	3 9	0	5	8	1	3	16	2.7
04	Smith, Alex	5-0	41 8.2	4-15	.26	1-3	.33	3-4	.75	4	5	91	8 7	0	1	1	0	0	12	2.4
00	Hess, Steven	6-0	33 5.5	3-4	.75	0-0	.00	2-2	1.000	0	1	10	2 3	0	1	3	3	0	8	1.3
	Team									14	10	24	1			1				
	Total	6	1200	114-292	.39	40-119	.33	54-99	.54	55	128	183 30	5 102	2 1	75	90	14	35	322	53.7
	Opponents	6	1200	135-309	.43	36-108	.33	76-105	.72	61	149	21035	0 103	3	80	71	27	61	382	63.7

TEAM STATISTICS	W&M	OPP
SCORING	322	382
Points per game	53.7	63.7
Scoring margin	-10.0	-
FIELD GOALS-ATT	114-292	135-309
Field goal pct	.390	.437
3 POINT FG-ATT	40-119	36-108
3-point FG pct	.336	.333
3-pt FG made per gam	6.7	6.0
FREE THROWS-ATT	54-99	76-105
Free throw pct	.545	.724
F-Throws made per ga	9.0	12.7
REBOUNDS	183	210
Rebounds per game	30.5	35.0
Rebounding margin	-4.5	-
ASSISTS	75	80
Assists per game	12.5	13.3
TURNOVERS	90	71
Turnovers per game	15.0	11.8
Turnover margin	-3.2	-
Assist/turnover ratio	0.8	1.1
STEALS	35	61
Steals per game	5.8	10.2
BLOCKS	14	27
Blocks per game	2.3	4.5
ATTENDANCE	5276	11848
Home games-Avg/Gam	3-1759	3-3949
Neutral site-Avg/Game	-	0-0

Score by Periods 1st 2nd Totals William and Mary 148 174

170 212

Opponents

322

382

_	Date	Opponent		Score	Att.
*	01/21/09	at Hofstra	L	44-54	1833
*	1/24/09	at Drexel	L	49-62	2432
*	1/28/09	TOWSON	L	56-69	1237
*	1/31/09	GEORGIA STATE	L	51-58	2241
*	2/4/09	NORTHEASTERN	W	68-63	1798
*	2/7/09	at VCU	L	54-76	7583

\* = Conference game^ = Liberty Thanksgiving Classic (Lynchburg, Va.)

## 2008-09 William & Mary Men's Basketball William and Mary Combined Team Statistics (as of Feb 08, 2009) Last Three Games

	RECO	RD:		OV	<b>ERA</b>	LL	Н	OME		A	WAY		NEUI	ГRA	L	_				
	ALL G	AMES			1-2			1-1			0-1		0-0							
	CONFI	ERENCE	3		1-2			1-1		0-1			0-0							
	NON-C	CONFER	ENCE		0-0			0-0			0-0		0-	-0						
		[		Tota		3-Poi	int	F-Thr	0.14		ebou	unde								
##	Player	gp-gs	min avq			3fg-fga	-	ft-fta	ft%	off	def	tot avg	pf	da	а	to I	olk	stl	pts	avg
02	Schneider, David	3-3	96 32.0		.30		.20	8-10	.80	3	5	8 2.7	6	0	8	5	0	3	37	12.3
20	McDowell, Quinn	3-3	100 33.3		.55	4-9	.44	8-8	1.000	0	17	17 5.7	6	0	3	5	0	3	32	10.7
22	Sumner, Danny	3-3	77 25.7		.27	2-13	.15	2-6	.33	2	6	8 2.7	3	0	4	5	1	0	20	6.7
45	Kitts, Marcus	3-3	45 15.0	8-10	.80	0-0	.00	2-7	.28	6	6	12 4.0	7	0	4	3	0	0	18	6.0
12	McFadden, Matt	2-0	33 16.5	4-9	.44	2-6	.33	0-4	.00	0	2	2 1.0	2	0	2	5	0	1	10	5.0
03	Darnell, Chris	3-0	55 18.3	4-9	.44	1-2	.50	5-6	.83	6	8	14 4.7	6	0	4	6	0	2	14	4.7
01	Brown, Kendrix	3-3	74 24.7	4-11	.36	3-5	.60	2-3	.66	1	4	5 1.7	8	0	6	3	1	3	13	4.3
04	Smith, Alex	2-0	15 7.5	3-6	.50	0-1	.00	2-2	1.000	2	2	4 2.0	5	0	1	0	0	0	8	4.0
15	Stein, Peter	3-0	52 17.3	4-10	.40	1-2	.50	2-5	.40	3	12	15 5.0	4	0	3	7	0	2	11	3.7
24	McCurdy, Sean	3-0	40 13.3	2-3	.66	0-1	.00	2-6	.33	1	2	3 1.0	5	0	3	5	0	2	6	2.0
00	Hess, Steven	3-0	13 4.3	2-3	.66	0-0	.00	0-0	.00	0	1	1 0.3	2	0	1	1	1	0	4	1.3
	Team									6	6	12	1							
	Total	3	600	61-147	.41	18-64	.28	33-57	.57	30	71	101 33.7	55	0	39	45	3	16	173	57.7
	Opponents	3	600	68-149	.45	19-60	.31	42-59	.71	21	74	9531.7	56	2	38	29	7	32	197	65.7

AM STATISTICS	W&M	OPP	_ [	Date	Opponent	
CORING	173	197	* 1	/31/09	GEORGIA STATE	L
Points per game	57.7	65.7		2/4/09	NORTHEASTERN	W
Scoring margin	-8.0	-	* 2	2/7/09	at VCU	L
FIELD GOALS-ATT	61-147	68-149	*	Contonor		
Field goal pct	.415	.456			nce game Thanksgiving Classic (Lynchbur	(eV n
3 POINT FG-ATT	18-64	19-60	-	LIDEITY		y, va.)
3-point FG pct	.281	.317				
3-pt FG made per gam	6.0	6.3				
FREE THROWS-ATT	33-57	42-59				
Free throw pct	.579	.712				
F-Throws made per ga	11.0	14.0				
REBOUNDS	101	95				
Rebounds per game	33.7	31.7				
Rebounding margin	+2.0	-				
ASSISTS	39	38				
Assists per game	13.0	12.7				
TURNOVERS	45	29				
Turnovers per game	15.0	9.7				
Turnover margin	-5.3	-				
Assist/turnover ratio	0.9	1.3				
STEALS	16	32				
Steals per game	5.3	10.7				
BLOCKS	3	7				
Blocks per game	1.0	2.3				
ATTENDANCE	4039	7583				
Home games-Avg/Gam	2-2020	1-7583				
		0-0				

## 2008-09 William & Mary Men's Basketball William and Mary Team High/Low Analysis (as of Feb 08, 2009) All games

# William and Mary - TEAM GAME HIGHS

POINTS	99		NAVY (11/22/08)
	83		HAVERFORD (12/20/08)
	74		at Liberty (11/29/08)
	74		vs South Carolina State (11/28/08)
	74		NORFOLK STATE (11/19/08)
FIELD GOALS MADE	35		NAVY (11/22/08)
	33		HAVERFORD (12/20/08)
FIELD GOAL ATTEMPTS	74		NAVY (11/22/08)
	70		at Liberty (11/29/08)
FIELD GOAL PERCENTAGE	.574	(27-47)	at UNC Wilmington (01/07/08)
	.532	(33-62)	HAVERFORD (12/20/08)
3 PT FIELD GOALS MADE	14		NAVY (11/22/08)
	13		at Liberty (11/29/08)
3 PT FG ATTEMPTS	46		at Liberty (11/29/08)
	34		NAVY (11/22/08)
3 PT FG PERCENTAGE	.471	(8-17)	TOWSON (1/28/09)
	.435	(10-23)	NORFOLK STATE (11/19/08)
FREE THROWS MADE	28		RADFORD (11/25/08)
	18		JAMES MADISON (1/10/09)
FREE THROW ATTEMPTS	32		RADFORD (11/25/08)
	26		NORTHEASTERN (2/4/09)
FREE THROW PERCENTAGE	.875	(28-32)	RADFORD (11/25/08)
	.875	(14-16)	at UNC Wilmington (01/07/08)
REBOUNDS	50		HARVARD (12/31/08)
	49		at Liberty (11/29/08)
ASSISTS	23		HAVERFORD (12/20/08)
	23		at Liberty (11/29/08)
STEALS	16		HAVERFORD (12/20/08)
	10		JAMES MADISON (1/10/09)
BLOCKED SHOTS	5		at Hofstra (01/21/09)
	5		at UNC Wilmington (01/07/08)
TURNOVERS	22		TOWSON (1/28/09)
	20		at Liberty (11/29/08)
FOULS	27		at Liberty (11/29/08)
	26		NAVY (11/22/08)

## 2008-09 William & Mary Men's Basketball William and Mary High/Low Analysis (as of Feb 08, 2009) All games

# **Opponent - GAME HIGHS**

102		NAVY (11/22/08)
		at Liberty (11/29/08)
76		at VCU (2/7/09)
74		JAMES MADISON (1/10/09)
74		at Ohio University (11/16/08)
34		NAVY (11/22/08)
27		at Ohio University (11/16/08)
75		NAVY (11/22/08)
63		at Liberty (11/29/08)
.553	(26-47)	at VCU (2/7/09)
.491	(27-55)	at Ohio University (11/16/08)
14		NAVY (11/22/08)
13		VCU (12/06/08)
36		NAVY (11/22/08)
31		at UNC Wilmington (01/07/08)
.615	(8-13)	at Ohio University (11/16/08)
.500	(13-26)	VCU (12/06/08)
27		JAMES MADISON (1/10/09)
23		at Liberty (11/29/08)
32		at Liberty (11/29/08)
30		JAMES MADISON (1/10/09)
.933	(14-15)	NORTHEASTERN (2/4/09)
.900	(27-30)	JAMES MADISON (1/10/09)
50		NAVY (11/22/08)
42		at Hofstra (01/21/09)
19		NAVY (11/22/08)
17		at Drexel (1/24/09)
17		OLD DOMINION (1/5/09)
17		at Ohio University (11/16/08)
		TOWSON (1/28/09)
		GEORGIA STATE (1/31/09)
9		at Hofstra (01/21/09)
8		at Drexel (1/24/09)
20		JAMES MADISON (1/10/09)
		HAVERFORD (12/20/08)
20		RADFORD (11/25/08)
29		RADFORD (11/25/08)
23		JAMES MADISON (1/10/09)
	74 74 34 27 75 63 .553 .491 14 13 36 31 .615 .500 27 23 32 30 .933 .900 50 42 19 17 17 17 17 17 17 17 17 17 8 20 20 20 20 20 20 29	$\begin{array}{cccccccccccccccccccccccccccccccccccc$

## 2008-09 William & Mary Men's Basketball William and Mary High/Low Analysis (as of Feb 08, 2009) All games

# William and Mary - GAME LOWS

POINTS	44		at Northeastern (01/03/09)
	44		at Hofstra (01/21/09)
	49		at Drexel (1/24/09)
	50		VCU (12/06/08)
	50		OLD DOMINION (1/5/09)
FIELD GOALS MADE	13		at Northeastern (01/03/09)
	14		at Hofstra (01/21/09)
FIELD GOAL ATTEMPTS	38		at Northeastern (01/03/09)
	44		TOWSON (1/28/09)
FIELD GOAL PERCENTAGE	.292	(14-48)	at Hofstra (01/21/09)
	.323	(21-65)	JAMES MADISON (1/10/09)
3 PT FIELD GOALS MADE	3		at Ohio University (11/16/08)
	3		at Northeastern (01/03/09)
3 PT FG ATTEMPTS	11		HARVARD (12/31/08)
	12		at UNC Wilmington (01/07/08)
3 PT FG PERCENTAGE	.185	(5-27)	JAMES MADISON (1/10/09)
	.190	(4-21)	at Delaware (1/17/09)
FREE THROWS MADE	4		at Penn State (11/14/08)
	4		at Drexel (1/24/09)
FREE THROW ATTEMPTS	7		at Penn State (11/14/08)
	9		at Liberty (11/29/08)
	9		at Drexel (1/24/09)
FREE THROW PERCENTAGE	.400	(8-20)	TOWSON (1/28/09)
	.444	(4-9)	at Drexel (1/24/09)
REBOUNDS	23		at Northeastern (01/03/09)
	24		at UNC Wilmington (01/07/08)
ASSISTS	8		at Ohio University (11/16/08)
	8		at Northeastern (01/03/09)
	8		OLD DOMINION (1/5/09)
	8		at Delaware (1/17/09)
STEALS	1		HARVARD (12/31/08)
	3		vs South Carolina State (11/28/08)
	3		at Delaware (1/17/09)
BLOCKED SHOTS	0		at Penn State (11/14/08)
	0		at Delaware (1/17/09)
	0		at VCU (2/7/09)
TURNOVERS	9		at Loyola (12/02/08)
	9		at Drexel (1/24/09)
FOULS	9		HAVERFORD (12/20/08)
	12		VCU (12/06/08)
	12		at UNC Wilmington (01/07/08)

# 2008-09 William & Mary Men's Basketball William and Mary High/Low Analysis (as of Feb 08, 2009) All games

# **Opponent - GAME LOWS**

POINTS	50		HAVERFORD (12/20/08)
101115	53		RADFORD (11/25/08)
	54		HARVARD (12/31/08)
	54		at Hofstra (01/21/09)
	58		NORFOLK STATE (11/19/08)
	58		
			GEORGIA STATE (1/31/09)
FIELD GOALS MADE	19		at Hofstra (01/21/09)
	20		RADFORD (11/25/08)
	20		JAMES MADISON (1/10/09)
FIELD GOAL ATTEMPTS	42		JAMES MADISON (1/10/09)
	46	(21 (0))	at Drexel (1/24/09)
FIELD GOAL PERCENTAGE	.350	(21-60)	HARVARD (12/31/08)
	.365	(19-52)	at Hofstra (01/21/09)
3 PT FIELD GOALS MADE	2		TOWSON (1/28/09)
	3		vs South Carolina State (11/28/08)
3 PT FG ATTEMPTS	11		TOWSON (1/28/09)
	12		vs South Carolina State (11/28/08)
3 PT FG PERCENTAGE	.167	(5-30)	at Liberty (11/29/08)
	.182	(2-11)	TOWSON (1/28/09)
FREE THROWS MADE	1		HAVERFORD (12/20/08)
	5		HARVARD (12/31/08)
FREE THROW ATTEMPTS	2		HAVERFORD (12/20/08)
	8		at UNC Wilmington (01/07/08)
FREE THROW PERCENTAGE	.500	(1-2)	HAVERFORD (12/20/08)
	.500	(8-16)	NORFOLK STATE (11/19/08)
	.500	(8-16)	vs South Carolina State (11/28/08)
	.500	(10-20)	GEORGIA STATE (1/31/09)
REBOUNDS	25		HAVERFORD (12/20/08)
	26		HARVARD (12/31/08)
ASSISTS	8		NORFOLK STATE (11/19/08)
1.001010	9		at Liberty (11/29/08)
	9		at Northeastern (01/03/09)
STEALS	2		RADFORD (11/25/08)
	3		JAMES MADISON (1/10/09)
BLOCKED SHOTS	1		RADFORD (11/25/08)
DLOCKLD SHOTS	1		at Liberty (11/29/08)
	1		HAVERFORD (12/20/08)
	1		
	1		at UNC Wilmington (01/07/08)
	1		at Delaware $(1/17/09)$
	1		GEORGIA STATE (1/31/09)
TURNOVERS	7		at Delaware (1/17/09)
	7		GEORGIA STATE (1/31/09)
FOULS	12		GEORGE MASON (1/14/09)
	13		at Penn State (11/14/08)

### 2008-09 William & Mary Men's Basketball William and Mary Player High/Low Analysis (as of Feb 08, 2009) All games

# William and Mary - INDIVIDUAL GAME HIGHS

Points	31		Schneider, David vs Navy (11/22/08)
1 01110	30		Sumner, Danny vs Navy (11/22/08)
	24		Sumner, Danny vs Norfolk State (11/19/08)
	23		Sumner, Danny at Liberty (11/29/08)
	23		Schneider, David at Liberty (11/29/08)
Field Goals Made	11		Sumner, Danny vs Navy (11/22/08)
Tield Could Midde	10		Sumner, Danny at Liberty (11/29/08)
Field Goal Att.	23		Schneider, David at Liberty (11/29/08)
	23		Schneider, David us Navy (11/22/08)
FG Pct (min 5 made)	1.000	(6-6)	Smith, Alex vs Haverford (12/20/08)
	.857	(6-7)	McDowell, Quinn vs Towson (1/28/09)
	.857	(6-7)	McDowell, Quinn at UNC Wilmington (01/07/08)
3-Point FG Made	.037	(07)	Schneider, David at Liberty (11/29/08)
5 Tollie TO Made	7		Schneider, David us Navy (11/22/08)
3-Point FG Att.	23		Schneider, David at Liberty (11/29/08)
5 Folint FO Fut.	15		Schneider, David ut Liberty (11/22/08)
3-Pt FG Pct (min 2 made)	1.000	(3-3)	McDowell, Quinn vs Towson (1/28/09)
	1.000	(2-2)	Brown, Kendrix at VCU (2/7/09)
	1.000	(2-2)	McDowell, Quinn at Delaware (1/17/09)
Free Throws Made	9	(2-2)	Sumner, Danny at Northeastern (01/03/09)
The Throws Made	8		Darnell, Chris vs Radford (11/25/08)
	8		Schneider, David vs Radford (11/25/08)
Free Throw Att.	11		Sumner, Danny at Northeastern (01/03/09)
The Thow Att.	9		Schneider, David vs Northeastern (2/4/09)
	9		Darnell, Chris vs Radford (11/25/08)
FT Pct (min 3 made)	1.000	(8-8)	Schneider, David vs Radford (11/25/08)
FT Fet (IIIII 5 IIIade)	1.000	(6-6)	McDowell, Quinn vs Northeastern (2/4/09)
	1.000	(6-6)	Stein, Peter vs Radford (11/25/08)
	1.000	(6-6)	Schneider, David vs Navy (11/22/08)
	1.000	(5-5)	Schneider, David vs Navy (11/22/08) Schneider, David at UNC Wilmington (01/07/08)
	1.000	(4-4)	Darnell, Chris at Delaware (1/17/09)
	1.000	(4-4)	Darnell, Chris vs George Mason (1/14/09)
	1.000	(4-4)	Brown, Kendrix at UNC Wilmington (01/07/08)
	1.000	(4-4)	McDowell, Quinn at Northeastern (01/03/09)
	1.000	(4-4)	Stein, Peter at Loyola (12/02/08)
	1.000	(3-3)	McDowell, Quinn at Delaware (1/17/09)
	1.000	(3-3)	McDowell, Quinn vs Harvard (12/31/08)
Rebounds	11	(5=5)	Schneider, David vs George Mason (1/14/09)
Rebounds	11		Stein, Peter vs VCU (12/06/08)
	11		Sumner, Danny vs Navy (11/22/08)
Assists	8		McCurdy, Sean vs Haverford (12/20/08)
1 1001010	7		Schneider, David at Liberty (11/29/08)
	7		McCurdy, Sean at Penn State (11/14/08)
Steals	4		Schneider, David vs George Mason (1/14/09)
5.0010	4		Schneider, David vs Radford (11/25/08)
Blocked Shots	2		Sumner, Danny vs Towson (1/28/09)
2100Red Diloto	2		Hess, Steven at Drexel (1/24/09)
	2		Sumner, Danny at Hofstra (01/21/09)
	2		Stein, Peter at UNC Wilmington (01/07/08)
	2		Hess, Steven at UNC Wilmington (01/07/08)
	2		Darnell, Chris at Ohio University (11/16/08)
Turnovers	7		McCurdy, Sean vs Towson (1/28/09)
	6		Sumner, Danny vs South Carolina State (11/28/08)
	0		

Fouls	5	Schneider, David at Hofstra (01/21/09)
	5	McCurdy, Sean vs James Madison (1/10/09)
	5	Stein, Peter vs James Madison (1/10/09)
	5	Kitts, Marcus at Liberty (11/29/08)
	5	Darnell, Chris at Liberty (11/29/08)
	5	Stein, Peter vs Navy (11/22/08)
	5	Schneider, David at Ohio University (11/16/08)

# 2008-09 William & Mary Men's Basketball William and Mary Opponent High/Low Analysis (as of Feb 08, 2009) All games

## **OPPONENT INDIVIDUAL GAME HIGHS**

Points	32		DELOACH, Michael vs Norfolk State (11/19/08)
Tomas	26		Kina, Kaleo vs Navy (11/22/08)
	26		Harris, Chris vs Navy (11/22/08)
	20		Janning, Matt at Northeastern (01/03/09)
	22		SMITH, Anthony at Liberty (11/29/08)
Field Goals Made	12		DELOACH,Michael vs Norfolk State (11/19/08)
Field Goals Made	9		CERASOLI, Justin at Loyola (12/02/08)
	9		• • • • • • • • • • • • • • • • • • •
			CURRY, Seth at Liberty (11/29/08)
	9		FLAGLER, Jason vs South Carolina State (11/28/08)
Field Goal Att.	23		DELOACH, Michael vs Norfolk State (11/19/08)
	19	(5.5)	CURRY, Seth at Liberty (11/29/08)
FG Pct (min 5 made)	1.000	(5-5)	Spencer, Leon at Drexel (1/24/09)
	1.000	(5-5)	Veazey, Mark vs Navy (11/22/08)
3-Point FG Made	6		Rodriguez, Joey vs VCU (12/06/08)
	6		Teague, Adam vs Navy (11/22/08)
	6		Harris, Chris vs Navy (11/22/08)
3-Point FG Att.	14		Harris, Chris vs Navy (11/22/08)
	12		Tomko, Chad at UNC Wilmington (01/07/08)
	12		Teague, Adam vs Navy (11/22/08)
3-Pt FG Pct (min 2 made)	1.000	(2-2)	ORR, Justin at Ohio University (11/16/08)
	.857	(6-7)	Rodriguez, Joey vs VCU (12/06/08)
Free Throws Made	9		SMITH, Anthony at Liberty (11/29/08)
	9		Kina, Kaleo vs Navy (11/22/08)
Free Throw Att.	13		SMITH, Anthony at Liberty (11/29/08)
	10		Harris, Chris vs Navy (11/22/08)
	10		Kina, Kaleo vs Navy (11/22/08)
FT Pct (min 3 made)	1.000	(6-6)	Aragbaye, Allen vs Northeastern (2/4/09)
	1.000	(6-6)	PARAKHOUSKI, Artsiom vs Radford (11/25/08)
	1.000	(5-5)	Swanston, Kyle vs James Madison (1/10/09)
	1.000	(5-5)	SANDERS, Jesse at Liberty (11/29/08)
	1.000	(4-4)	Rozzell, Brandon at VCU (2/7/09)
	1.000	(4-4)	Maynor, Eric at VCU (2/7/09)
	1.000	(4-4)	Bataille, Baptiste vs Northeastern (2/4/09)
	1.000	(4-4)	Harris, Jamie at Drexel (1/24/09)
	1.000	(4-4)	Battle, Talor at Penn State (11/14/08)
	1.000	(3-3)	Thornton, Josh vs Towson (1/28/09)
	1.000	(3-3)	Smith, Jarrel vs Towson (1/28/09)
	1.000	(3-3)	Janning, Matt at Northeastern (01/03/09)
	1.000	(3-3)	ALLEN, Michael at Ohio University (11/16/08)
Rebounds	12		Cornley, Jamelle at Penn State (11/14/08)
	11		Finney, Ben vs Old Dominion (1/5/09)
	11		POLKA, Andy at Loyola (12/02/08)
Assists	7		Maynor, Eric at VCU (2/7/09)
	7		Greg Rosnick vs Haverford (12/20/08)
Steals	5		WORSLEY, Kevin vs Norfolk State (11/19/08)
	4		Nixon, Ed at VCU (2/7/09)
	4		Spates, Eugene vs Northeastern (2/4/09)
	4		Franklin, Troy vs Towson (1/28/09)
	4		Nwankwo, Robert vs Towson (1/28/09)
	4		Kenyi, Max vs Harvard (12/31/08)
	4		SANDERS, Jesse at Liberty (11/29/08)
Blocked Shots	7		Washington, Greg at Hofstra (01/21/09)
DIOCKCU OIIOIS	3		Vaughan, John vs George Mason (1/14/09)
	3		v augman, john vo Ocorge mason (1/14/07)

	3	Adako, Manny at Northeastern (01/03/09)
	3	Lin, Jeremy vs Harvard (12/31/08)
	3	Kenyi, Max vs Harvard (12/31/08)
	3	Sanders, Larry vs VCU (12/06/08)
	3	Pishchalnikov, K. vs VCU (12/06/08)
	3	CERASOLI, Justin at Loyola (12/02/08)
Turnovers	7	Teague, Adam vs Navy (11/22/08)
	6	Wells, Julius vs James Madison (1/10/09)
	6	Tomko, Chad at UNC Wilmington (01/07/08)
Fouls	5	Allen, Chaisson vs Northeastern (2/4/09)
	5	Chase, Rashad vs Georgia State (1/31/09)
	5	Givens, Samme at Drexel (1/24/09)
	5	Tomko, Chad at UNC Wilmington (01/07/08)
	5	Alvarez, Chris at Northeastern (01/03/09)
	5	SMITH, Anthony at Liberty (11/29/08)
	5	WILLIAMS, Jimmy vs South Carolina State (11/28/08)
	5	THOMAS, Kenny vs Radford (11/25/08)
	5	LYNCH-FLOHR, Joey vs Radford (11/25/08)
	5	Avworo, O.J. vs Navy (11/22/08)