# KETBAL

CHRIS DARNE

# **MBB CONTACT/ASSOCIATE SID: KRIS SEARS**

# PHONE: 757-221-3368

Game #23 Richmond, Va. I

FAX: 757-221-3412

EMAIL: KASEAR@WM.EDU Siegel Center

er Stein Forward

# Overall: 7-15 Home: 5-7 Away: 1-8 Conference: 2-10

2008-09 W&M Men's Basketball Schedule

NOV	EMBER	
14	at Penn State TV: BTN	L, 51-65
16	at Ohio	L, 55-74
19	NORFOLK STATE	W, 74-58
22	NAVY	L, 99-102 3 OT
25	RADFORD	W, 73-53
28	vs. South Carolina State ^	W, 74-63
29	at Liberty ^	L, 74-80 2OT

# DECEMBER

2	at Loyola (Chicago) TV: ESPN Full Court/ESPN36	D L, 61-64
6	VCU *	L, 50-66
20	HAVERFORD	W, 83-50
31	HARVARD	W, 67-54
		•

# JANUARY

JANOF		
3	at Northeastern *	L, 44-60
5	OLD DOMINION *	L, 50-62
7	at UNCW * TV: ESPN Regional/MASN	W, 73-59
10	JAMES MADISON *	L, 65-74
14	GEORGE MASON *	L, 57-61
17	at Delaware * TV: CSN-MA, CSN-P, CSS	L, 62-71
21	at Hofstra *	L, 44-54
24	at Drexel *	L, 49-62
28	TOWSON *	L, 56-69
31	GEORGIA STATE * TV: CSS, WSKY, ESPN360	L, 51-58

# **FEBRUARY**

7 at VCU * 7:30 P	Л
1 4000	
11 UNCW * 7 P	N
14 at James Madison * 7 Pl	N
18 at Towson * 7 Pl	N
21 MANHATTAN 2 P	N
25 at Old Dominion * 7 Pl	N
28 DREXEL * 7 P	N

# MARCH

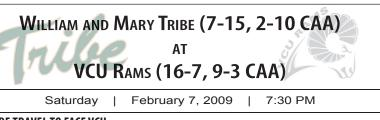
CAA Tournament First Round (Richmond, Va.) 6

- CAA Tournament Quarterfinals (Richmond, Va.) 7
- 8 CAA Tournament Semifinals (Richmond, Va.)
- 9 CAA Tournament Final (Richmond, Va.)

^ Liberty Thanksgiving Tournament (Lynchburg, Va.)

\* Colonial Athletic Association game

- BTN Big Ten Network
- CSN-MA Comcast SportsNet Mid-Atlantic
- CSN-P Comcast SportsNet Philadelphia CSN-NE - Comcast SportsNet New England
- MASN Mid-Atlantic Sports Network
- CSS Comcast/Charter Sports Southeast
- WSKY WSKY-TV (Hampton Roads) Channel 4
- Home Games are in BOLD CAPS and played at Kaplan Arena



# **TRIBE TRAVEL TO FACE VCU**

The William and Mary men's basketball team will hit the road to face another team among the CAA leaders in VCU on Saturday, Feb. 7. Tip-off is slated for 7:30 p.m. at the Siegel Center in Richmond. It will mark the second meeting between the two teams this season after VCU claimed a 66-50 win over the Tribe in Williamsburg earlier in the season.

W&M turned in its best performance of the year in defeating CAA-leading Northeastern, 68-63, at Kaplan Arena on Feb. 4. The Green and Gold shot 47.8 percent from the floor and limited NU to just 39.6 percent shooting in tallying the win. The 68 points were the most allowed by Northeastern in CAA game this season. Freshman Quinn McDowell led the Tribe with a career-high 19 points on 6-of-10 shooting, while junior David Schneider chipped in 18 points and four assists. Senior Peter Stein led W&M with eight rebounds to go along with eight points off the bench. VCU dropped its last contest, falling at UNCW, 82-71, on Feb. 4. Senior Eric Maynor led the Ram charge with 21 points on the night.

Fans can catch the action on the Tribe Radio Network with Jay Colley, Charlie Woollum and Bill McDonald on the call. The broadcast can be heard live over the Internet at TribeAthletics.com.

# **STORY LINES**

- W&M and VCU will meet for the second time this season. The Tribe will look for its first victory at VCU since the 1999-00 season.

- In starting each of the last two games, sophomore forward Marcus Kitts is averaging 7.5 points and 5.5 rebounds per game, while shooting 77.8 percent from the field.

- In three of his last four games, junior David Schneider has scored 17 or more points and is tied for the team lead in scoring at 14 points per game.

# PROBABLE STARTING LINEUPS

# WILLIAM AND MARY TRIBE

Pos. G G F F	No. 1 22 2 20 45	Name Kendrix Brown Danny Sumner David Schneider Quinn McDowell Marcus Kitts	Ht. 6-3 6-7 6-3 6-5 6-9	Wt. 205 215 187 195 225	CI./EI. Fr./Fr. Jr./Jr. Jr./Jr. Fr./Fr. So./So.	PPG 3.4 14.0 14.0 9.3 3.5	APG 2.1 1.3 2.7 1.0 0.7	RPG Other 3.1 4.2 .341 3FG% 3.1 .861 FT% 4.6 .544 FG% 2.6
<b>VCU</b> Pos. F G G G	Rams No. 1 11 3 12 20	Name Larry Sanders Kirill Pishchalnikov Eric Maynor Joey Rodriguez Bradford Burgess	Ht. 6-10 6-8 6-3 5-10 6-5	Wt. 220 248 175 170 207	CI./EI. So./So. Jr./Jr. Sr./Sr. So./So. Fr./Fr.	PPG 10.8 5.4 23.1 9.9 7.0	APG 0.3 1.0 5.8 2.9 1.4	RPG Other 7.4 2.6 BPG 5.1 3.8 .828 FT% 2.9 .437 3FG% 3.7



# **SCOUTING VCU**

VCU is coming off an 81-72 road loss at UNCW on Wednesday night to fall to 16-7 overall. The Rams are second in the CAA at 9-3, but have dropped two of their last three league games. Northeastern defeated VCU, 68-63, in Richmond on Jan. 27, before the Rams notched a 66-62 win at Hofstra on Jan. 31.

In the loss to UNCW, VCU shot 44.4 percent from the field, but was only 3-of-23 (13 percent) from 3-point range. The Rams never led in the contest and were outrebounded (35-34), while turning the ball over 17 times. Senior Eric Maynor led four Rams in double figures with 21 to go along with five steals, but was 0-of-11 from 3-point range. Sophomore Larry Sanders finished with 15 points and nine rebounds before fouling out.

For the year, Maynor, the league's reigning player of the year, leads the CAA and ranks among the national leaders at 23.1 points per game. He also averages a league-best 5.8 assists and 1.8 steals per game. He connects on 46 percent from the field, 37 percent from 3-point range and 82.8 percent from the free throw line. Sanders ranks second on the team in scoring at 10.8 points per contest to go along with a team-best 7.4 rebounds. He also leads the CAA at 2.6 blocked shots per game. Sophomore Joey Rodriguez averages 9.9 points per game, while shooting 43.7 percent from 3-point range to go along with 2.2 steals per game. He leads the CAA in 3-point percentage and ranks second in steals.

As a team, the Rams are one of the top offensive teams in the CAA. VCU averages 73 points per game, which ranks second in the league, while shooting 46.1 percent from the floor, also the second-highest total in the conference. The Rams lead the CAA in 3-point field goal percentage (37.1 percent), steals (8.3 per game) and turnover margin (+1.83). VCU forces opponents into 15.2 turnovers per game.

VCU leads the all-time series with the Tribe at 28-11, including a 66-50 win in Williamsburg this season. In that contest, Rodriguez scored a then-career high 20 points on 6-of-7 from 3-point range, while leading the Rams to 13-of-26 from long distance in the victory. The Tribe will look for its first victory at VCU since the 1999-00 season.

# **TRIBE CAREER VS. VCU**

KENDR	IX BROV														
DATE	STARTS	Min	FG-A	Рст	3FG-A	Рст	FT-A	Рст	O-D	Reb	Α	то	в	s	PTS
1/3/09	*	23	1-5	.200	0-0	.000	0-0	.000	2-1	3	2	3	0	2	2
TOTALS	1/1	23-23.0	1-5	.200	0-0	.000	0-0	.000	2-1	3-3.0	2	3	Ō	2	2-2.0
CHRIS I	DARNEL	L													
DATE	<b>S</b> TARTS		FG-A	Рст	3FG-A	Рст	FT-A	Рст	O-D	Reb	Α	то	в	s	Pts
1/19/06		14	1-1	1.000	0-0	.000	0-0	.000	0-5	5	0	0	0	0	2
2/25/06		5	0-1	.000	0-0	.000	0-0	.000	0-0	0	0	0	0	0	0
3/3/06		8	1-2	.500	0-1	.000	0-0	.000	0-0	0	0	0	0	0	2
1/10/07		9	0-1	.000	0-0	.000	0-0	.000	0-1	1	1	1	0	1	0
1/29/07		18	1-2	.500	0-1	.000	2-2	1.000		3	0	0	0	0	4
12/5/07	*	25	2-5	.400	0-2	.000	0-0	.000	2-3	5	3	3	1	0	4
3/1/08		22	0-2	.000	0-1	.000	0-0	.000	0-4	4	0	1	0	0	0
3/9/08		15	0-0	.000	0-0	.000	0-0	.000	0-0	0	0	1	0	0	0
12/6/08	0/4	24	3-4	.750	0-1	.000	2-2	1.000		5 23-2.6	2	0 6	0 1	0 1	8 20-2.2
Totals	9/1	140-15.6	8-18	.444	0-6	.000	4-4	1.000	5-18	23-2.0	6	6	1	1	20-2.2
STEVEN	HESS														
Date	Starts	Min	FG-A	Pct	3FG-A	Pct	FT-A	Pct	O-D	Tot	Α	то	в	s	Pts
1/10/07	otarto	1	0-0	.000	0-0	.000	0-0	.000	0-0	0	0	0	0	0	0
3/9/08		6	0-0	.000	0-0	.000	0-0	.000	0-1	1	õ	2	1	0	0
Totals	2/0	7-3.5	0-0	.000	0-0	.000	0-0	.000	0-1	1-0.5	Ō	2	1	Ō	0-0.0
MARCU	S KITTS														
Date	Starts	Min	FG-A	Pct	3FG-A	Pct	FT-A	Pct	O-D	Tot	Α	то	в	s	Pts
3/1/08		9	1-1	1.000	0-0	.000	0-2	.000	4-2	6	1	0	1	0	2
12/6/08		12	1-1	1.000	0-0	.000	0-0	.000	1-1	2	0	2	1	1	2
Totals	2/0	21-10.5	2-2	1.000	0-0	.000	0-2	.000	5-3	8-4.0	1	2	2	0	4-2.0
	ICCURD	v													
DATE	STARTS	MIN	FG-A	Рст	3FG-A	Рст	FT-A	Рст	O-D	Reb	А	то	в	s	Ртѕ
1/3/09	JIARIS	17	0-2	.000	0-0	.000	0-0	.000	0-2	<b>к</b> ев 2	1	2	0	1	P15 0
TOTALS	1/0	17-17.0	0-2	.000	0-0	.000	0-0	.000	0-2	2-2.0	1	2	0	1	0-0.0
TOTALS	1/0	17-17.0	0-2	.000	0-0	.000	0-0	.000	0-2	2-2.0		-	v	•	0-0.0
QUINN	MCDOW	ELL													
DATE	STARTS		FG-A	Рст	3FG-A	Рст	FT-A	Рст	O-D	Reb	Α	то	в	s	Ртз
1/3/09	*	24	0-3	.000	0-1	.000	1-2	.500	1-2	3	2	0	0	1	1
TOTALS	1/1	24-24.0	0-3	.000	0-1	.000	1-2	.500	1-2	3-3.0	2	0	0	1	1-1.0
MATT N	ICFADDE	EN													
DATE	<b>S</b> TARTS	Min	FG-A	Рст	3FG-A	Рст	FT-A	Рст	O-D	Reb	Α		в	s	PTS
1/3/09		5	0-1	.000	0-0	.000	0-0	.000	0-0	0	0	2	0	0	0
TOTALS	1/0	5-5.0	0-1	.000	0-0	.000	0-0	.000	0-0	0-0.0	0	2	0	0	0-0.0

# **MEDIA INFORMATION**

# WILLIAM AND MARY SPORTS INFORMATION

Kris Sears, Assoc. Director (MBB Contact) Office: (757) 221-3368 Cell: (765) 860-1205 E-mail: kasear@wm.edu Fax: (757) 221-3412 Website: www.TribeAthletics.com

### CAA TELEPHONIC PRESS CONFERENCES

Members of the media are invited to participate in the CAA weekly telephonic press conference series. The first call will occur on January 5 and run each Monday morning through March 2. CAA coaches will be available to answer questions beginning at 10:00 a.m. The phone number to take part in the call is 866-809-6768. Members of the media should contact Rob Washburn (804-754-1616 x19) at the CAA office with any questions. Comments from the call will also be available on the web at www.caasports.com on Monday afternoons.

10:00am 10:10am	Tom Pecora, Hofstra Bill Coen, Northeastern
10:20am	Anthony Grant, VCU
10:30am	Blaine Taylor, ODU
10:40am	Tony Shaver, W&M
10:50am	Benny Moss, UNCW
11:00am	Matt Brady, JMU
11:10am	Jim Larranaga, MASON
11:20am	Pat Kennedy, Towson
11:30am	Monte' Ross, Delaware
11:40am	Bruiser Flint, Drexel
11:50am	Rod Barnes, Georgia State

### WILLIAM AND MARY RADIO NETWORK

Teaming up once again to call all the action of Tribe basketball over the airwaves will be **Jay Colley**, **Charlie Woollum** and **Bill McDonald**. It is the 20th season for Colley and McDonald on the air together, while Woollum joins the crew for the fifth season.

The flagship stations for the radio network are WYTD, 92.3 FM, and WBACH, 107.9 FM. W&M games can be heard on all of the following stations:

WYTD (92.3 FM) WBACH (107.9 FM)	Williamsburg Williamsburg
WCLM (1450 AM)	Richmond
WBRG (1050 AM)	Lynchburg

Tribe basketball games can also be heard live via the Internet. Go to the W&M website: **www.TribeAthletics.com** and click on the "Live Audio" link for more information.

# **ON THE INTERNET**

For complete coverage of all 23 of William and Mary's teams on the Internet, go to **www.TribeAthletics. com**. The official site of Tribe athletics features the most recent press releases, statistics and schedule information, as well as the latest basketball game notes and season updates.

### VIA CELL PHONE

Fans can have final scores for all W&M sports sent as a text message to a cell phone. "eSCORES" is a free service available from Stretch Internet, the Tribe's Internet broadcast partner. To sign up for this service, go to the W&M web site: **www.TribeAthletics.com** and click on the "eSCORES" link at the top of the page.

# **TALE OF THE TAPE**

Series History	VCU le	ads 28-11
Last MeetingVCU	J won 66-50	(12/6/08)
Overall Stats	<b>W&amp;M</b>	<b>VCU</b>
Points Per Game	62.7	73.0
Opp. Points Per Game	64.6	65.7
Scoring Differential	-1.9	+7.3
Field Goal Percentage	.412	.461
Opp. Field Goal Percentage	.432	.411
3-Point Percentage	.315	.371
Opp. 3-Point Percentage	.349	.365
Free Throw Percentage	.665	.716
Opp. Free Throw Percentage	.699	.701
Rebounds Per Game	34.2	33.8
Off. Rebounds Per Game	11.6	11.4
Def. Rebounds Per Game	22.6	22.4
Opp. Reb. Per Game	33.9	34.3
Opp. Off. Reb. Per Game	10.8	12.1
Opp. Def. Reb. Per Game	23.1	22.2
Rebound Differential	+0.3	-0.5
Assists Per Game	13.7	13.8
Opp. Assists Per Game	13.0	11.8
Turnovers per game	14.4	13.3
Opp. Turnovers per game	13.7	15.2
Block Shots Per Game	2.3	4.7
Opp. Block Shots Per Game	3.8	2.8
Steals Per Game	6.2	8.3
Opp. Steals Per Game	7.8	5.6
CONFERENCE STATS	<b>W&amp;M</b>	<b>VCU</b>
Points Per Game	55.8	71.4
Opp. Points Per Game	63.2	61.9
Scoring Differential	-7.5	+9.5
Field Goal Percentage	.383	.454
Opp. Field Goal Percentage	.432	.385
3-Point Percentage	.293	.376
Opp. 3-Point Percentage	.372	.330
Free Throw Percentage	.649	.711
Opp. Free Throw Percentage	.731	.691
Rebounds Per Game	31.8	34.4
Off. Rebounds Per Game	10.8	11.8
Def. Rebounds Per Game	21.0	22.6
Opp. Reb. Per Game	34.4	35.2
Opp. Off. Reb. Per Game	10.5	13.1
Opp. Def. Reb. Per Game	23.9	22.1
Rebound Differential	-2.7	-0.7
Assists Per Game	11.1	13.7
Opp. Assists Per Game	13.3	10.9
Turnovers per game	13.7	11.3
Opp. Turnovers per game	13.0	13.9
Block Shots Per Game	2.3	4.5
Opp. Block Shots Per Game	4.3	2.8
Steals Per Game	5.8	7.4
Opp. Steals Per Game	8.0	5.2

DAVID S	CHNEID	ER													
Date	Starts	Min	FG-A	Pct	3FG-A	Pct	FT-A	Pct	O-D	Tot	Α	то	в	s	Pts
1/10/07	*	35	3-7	.429	2-6	.333	2-5	.400	2-2	4	3	3	0	0	10
1/29/07	*	27	2-7	.286	1-4	.250	0-0	.000	2-0	2	1	3	0	2	5
12/5/07	*	36	4-12	.333	2-6	.333	5-6	.833	1-4	5	4	1	0	1	15
3/1/08	*	35	3-10	.300	2-6	.333	0-0	.000	1-1	2	3	2	0	2	8
3/9/08	*	36	1-8	.125	1-5	.200	0-0	.000	1-4	5	4	0	0	0	3
12/6/08	*	34	4-14	.286	2-8	.250	0-0	.000	2-2	4	4	2	0	0	10
Totals	6/6	203-33.8	17-58	.293	10-35	.286	7-11	.636	9-13	22-3.7	19	11	0	5	51-8.5
PETER	STEIN														
Date	Starts	Min	FG-A	Pct	3FG-A	Pct	FT-A	Pct	O-D	Tot	Α	то	в	s	Pts
1/19/06		7	0-0	.000	0-0	.000	0-0	.000	0-0	0	1	2	0	0	0
2/25/06		17	1-3	.333	0-1	.000	1-2	.500	2-1	3	0	1	0	0	3
3/3/06		12	2-2	1.000	0-0	.000	0-0	.000	0-0	0	0	0	0	0	4
1/10/07	*	13	0-2	.000	0-1	.000	0-0	.000	0-1	1	0	1	0	1	0
1/29/07	*	24	1-3	.333	1-2	.500	3-4	.750	1-2	3	2	1	0	0	6
12/5/07		24	4-5	.800	1-1	1.000	0-0	.000	1-2	3	3	2	0	0	9
3/1/08		28	5-8	.625	1-1	1.000	4-5	.800	1-5	6	0	3	0	0	15
3/9/08	*	34	3-5	.600	0-0	.000	1-2	.500	3-6	9	3	2	0	0	7
12/6/08	*	28	3-7	.429	0-0	.000	3-8	.375	6-5	11	1	3	0	0	9
Totals	9/4	187-20.8	19-35	.543	3-6	.500	12-21	.571	14-22	2 36-4.0	10	15	0	1	53-5.9
DANNY	SUMNE	२													
Date	Starts	Min	FG-A	Pct	3FG-A	Pct	FT-A	Pct	O-D	Tot	Α	то	в	s	Pts
1/10/07		3	1-2	.500	0-1	.000	0-0	.000	0-0	0	0	0	0	0	2
1/29/07		13	3-4	.750	0-1	.000	1-2	.500	1-1	2	0	0	0	2	7
12/5/07		25	6-12	.500	1-2	.500	0-0	.000	2-4	6	0	0	1	1	13
3/1/08		29	2-5	.400	0-2	.000	0-0	.000	1-4	5	0	1	0	0	4
3/9/08	*	39	6-14	.429	3-6	.500	4-5	.800	2-5	7	2	0	1	1	19
12/6/08	*	33	6-18	.333	2-9	.222	4-6	.667	0-1	1	1	0	1	1	18
Totals	6/2	142-23.7	24-55	.436	6-21	.286	9-13	.692	6-15	21-2.9	3	1	3	5 (	63-10.5

# **ON THE OFFENSIVE**

The Tribe scored 68 points in the victory over Northeastern, while shooting 47.8 percent from the field. The total points are the most allowed by NU in a CAA game this season, while the field goal percentage is the second-highest the Huskies have given up in conference action. Both numbers were the second-highest totals for the Tribe in league play and the best since a 73-point, 54.7-percent outing at UNC Wilmington on Jan. 7.

Northeastern entered the game with W&M ranked 19th in the country and first in the CAA in scoring defense. Before facing the Tribe, NU was allowing only 52.4 points per game in league play and only 59.4 overall. The Huskies were allowing opponents to shoot 41.6 percent overall and only 37.2 percent from the field in league games entering the tilt with W&M. The field goal percentage defense in league games was tops among CAA teams.

# **KITTS AS A STARTER**

Sophomore forward Marcus Kitts moved into the Tribe starting lineup against Georgia State on Jan. 31 and has produced solid numbers in his first two collegiate starts. After scoring a nine points on 4-of-4 shooting from the floor to go along with five rebounds against the Panthers, Kitts turned into an all-around performance against Northeastern with six points, six rebounds and a career-high four assists. In his two starts, Kitts is averaging 7.5 points and 5.5 rebounds per game, while shooting 77.8 percent from the floor in 17.5 minutes.

# **FRESHMAN TOTALS**

With his 19-point, four-rebound effort against Northeastern, freshman Quinn McDowell became the 14th W&M rookie to score at least 200 points and pull down at least 100 rebounds in a season. McDowell currently ranks third on the team in scoring at 9.3 points per game to go along with a team-best 4.6 rebounds per contest.

Currently, McDowell's field goal percentage of 54.4 percent ranks third on the W&M alltime freshman list, while his free throw percentage (80 percent) is tied for fourth. In CAA play this season, the Mason, Ohio native is averaging 10.1 points per game.

# **SCHNEIDER SCORING**

Junior guard David Schneider has found the scoring touch recently for the Tribe. Over his last four games (he missed the Towson contest due to injury), the Phoenix, Ariz., native has scored 17 or more points on three occasions. Schneider led the Tribe with 17 points at Hofstra and 18 points at Drexel, before tallying 18 in the win over Northeastern. His recent scoring outburst pulled Schneider into a tie for a team lead in scoring at 14 points per game along with fellow classmate Danny Sumner.

# A HAPPY BIRTHDAY

Sophomore forward Marcus Kitts celebrated his 20th birthday on Jan. 31, the same night as the Tribe's game against Georgia State, and the 6-9 forward earned his first collegiate start. Kitts turned in a solid performance in the post, finishing with a team-high nine points on 4-of-4 from the field to go along with five rebounds.



# **TRIBE DRAWS MANHATTAN FOR BRACKETBUSTERS**

The Tribe received word on its ESPNU BracketBusters opponent, and the College will host Manhattan College of the Mid-Atlantic Athletic Conference (MAAC) on Saturday, Feb. 21. Tip-off for the contest is still to be announced. It marks the third straight season in which the College has competed in the event, and the Jaspers will be the second MAAC opponent that W&M has faced.

Manhattan currently owns a record of 11-10 overall and 5-6 in the MAAC. The Jaspers, who are led by third-year head coach Barry Rohrssen, are coming off a 68-49 loss to Niagara on Jan. 31. The Tribe and Jaspers have one common opponent in Hofstra. W&M fell its CAA counterpart, 54-44, on the road on Jan. 21, while Manhattan dropped a 65-61 decision to Hofstra at home on Nov. 29. Last season, the Jaspers finished with a 12-19 record. W&M and Manhattan have met on two occasions with each team tallying a home victory. The squads last met during the 1990-91 season with the Jaspers tallying a 73-59 win. W&M defeated Manhattan, 71-53, in Williamsburg during the 1988-89 campaign.

During the 2007 BracketBusters event, the College fell on the road at Fairfield, 61-45. Fairfield, liked Manhattan, is a part of the MAAC. Last season, W&M dropped a home game in the event to Loyola (Chicago), 71-66.

# McDOWELL AMONG CAA'S TOP ROOKIES

Freshman forward Quinn McDowell has proven his worth during his first campaign in the Green and Gold, and his numbers place him among the top rookies in the CAA. The Mason, Ohio native ranks among the top 5 in minutes per game, points per game, rebounds per game, field goal percentage and free throw percentage among CAA freshmen. In fact, his field goal percentage of 54.4 percent not only leads the Tribe, but is the best among CAA rookies. Here is a look at how McDowell ranks among the top CAA rookies (as of Feb. 6):

### Minutes per game

<ol> <li>Devon Moore (JMU)</li> <li>Troy Franklin (Towson)</li> <li>Bradford Burgess (VCU)</li> <li>Julius Wells (JMU)</li> <li>Quinn McDowell (W&amp;M)</li> </ol>	32.8 30.0 28.3 27.8 27.0	
Points Per Game 1. Julius Wells (JMU) 2. Devon Moore (JMU) 3. Kevon Moore (UNCW) 4. Quinn McDowell (W&M) 5. Troy Franklin (Towson)	11.3 10.1 9.7 9.3 9.1	
Rebounds Per Game 1. Samme Givens (Drexel) 2. Jerel Stephenson (UNCW) 3. Julius Wells (JMU) 4. Quinn McDowell (W&M) 5. Andrey Semenov (JMU)	6.9 5.3 5.0 4.6 4.5	
Field Goal Percentage 1. Quinn McDowell (W&M) 2. Ryan Pearson (Mason) 3. Andrey Semenov (JMU) 4. Devon Moore (JMU) 5. Samme Givens (Drexel)	.544 (74-136) .520 (64-123) .493 (71-144) .491 (78-159) .489 (46-94)	
Free Throw Percentage 1. Andrey Semenov (JMU) 2. Devon Moore (JMU) 3. Quinn McDowell (W&M)	.862 (56-65) .838 (67-80) .800 (40-50)	

3. Quinn McDowell (W&M)	.800 (40-50)
4. Troy Franklin (Towson)	.714 (50-70)
5. Bradford Burgess (VCU)	.660 (31-47)

# McDOWELL SHOOTING THE LONGBALL

Over the last seven games, freshman forward Quinn McDowell has developed into a 3-point option for the Green and Gold. Following an 0-of-4 effort from 3-point range in the Tribe's loss to James Madison on Jan. 10, McDowell was only shooting 20.8 percent from 3-point range. He was 5-of-24 from deep through the opening 15 games and had missed each of its last nine attempts from 3-point range. The Green and Gold rookie spent a little extra time in the gym, which has paid dividends. Over the last six games, McDowell is shooting 61.1 percent (11-of-18) from 3-point range. His 11 longball over the stretch are more than double the five he made in the first 15 games. McDowell connected on multiple triples in three of the seven contests, including a career-high 3-of-3 from long range against Towson.

# TRIBE TRENDS

THIDE	INEND		
By MONTH In November In December In January In February In March	<b>07-08</b> 1-4 3-3 7-2 3-5 3-2	<b>08-09</b> 3-4 2-2 1-9 1-0 0-0	SHAVER ERA 13-17 16-16 18-42 12-27 4-6
RECORD IN Decided by 5 pts or less Decided by 5-10 pts Decided by 11 or more pts At night (After 6 p.m.) During the day Decided in OT Televised	9-2 4-6 4-8 9-12 8-4 1-0 4-4	1-3 0-5 6-7 5-10 2-5 0-2 2-5	19-20 18-43 31-58 46-73 15-32 3-6 7-20
SCORING Less than 60 points 60-69 points 70-79 points 80-89 points 90-99 points 100 or more points	4-11 5-3 7-1 1-1 0-0 0-0	0-10 2-3 4-1 1-0 0-1 0-0	7-54 17-35 19-14 14-3 5-2 0-0
ALLOWING Less than 60 points 60-69 points 70-79 points 80-89 points 90-99 points 100 or more points	9-5 6-4 2-5 0-2 0-0 0-0	5-2 2-8 0-3 0-1 0-0 0-1	29-13 24-30 10-36 1-19 0-7 0-3
RECORD WHEN Leading at the half Trailing at the half Tied at the half Lead with 5 min. left Trailing with 5 min. left Tied with 5 min. left Three in double digits Four in double digits Five in double digits	7-1 9-15 1-0 12-0 4-15 1-1 9-7 4-1 1-0	5-2 2-10 0-3 7-0 0-15 0-0 2-4 1-1 1-0	40-14 19-87 2-6 53-8 6-98 2-2 25-35 16-10 5-0
SHOOTING FROM THE FIELD 50 percent or better between 40 and 50% Less than 40% Opp. shooting 50% Opp. shoots 40-50% Opp. shoots less than 40% Better than opponent Worse than opponent Hits 8 or more 3-pt. FGs More 3-pt. FG than opp. Shoots 50% from 3-pt. FGs	4-0 10-5 3-11 0-5 8-10 9-1 13-2 4-14 9-8 13-5 3-0	3-0 4-3 0-12 0-0 3-14 4-1 5-1 2-14 2-3 4-3 0-0	22-0 32-47 7-61 1-41 31-54 30-13 52-12 9-92 25-24 33-26 9-4
SHOOTING FROM THE FREE THRO Makes More Than Opp. Makes Less than Opp. Shoots 70% or better Opp. Shoots 70% or better	w Line 12-1 4-14 10-7 9-7	7-5 0-7 4-3 3-7	51-34 9-65 35-46 23-53
REBOUNDING Outrebounding opp. Outrebounded by opp. Wins Offensive glass Loses Offensive glass Wins Defensive glass Loses Defensive glass	5-5 11-10 3-10 13-5 11-2 6-13	4-6 2-8 3-7 3-6 6-4 1-11	36-41 21-59 22-60 37-43 52-31 10-67
TURNOVERS Fewer Turnovers than opp. More Turnovers than opp. 10 or fewer turnovers more than 10 turnovers	11-5 5-6 5-4 12-12	3-6 4-8 1-2 6-13	31-30 27-66 9-11 52-97

# at VCU, 2/7/09

# SCORING BREAKDOWN

CLASS	<b>Ртs</b>	Рст.
Freshmen	275	19.9
Sophomore	139	10.1
Junior	755	54.7
Senior	211	15.3
Scoring	<b>Р</b> тs	<b>Рст.</b>
Starters	971	70.4
Bench	409	29.6
Points in the Paint	<b>Р</b> тs	<b>APG</b>
W&M	544	24.7
Opponents	520	23.6
Points off Turnovers	<b>Ртs</b>	<b>APG</b>
W&M	310	14.1
Opponents	327	14.9
Bench Scoring	<b>Р</b> т <b>s</b>	<b>APG</b>
W&M	409	18.6
Opponents	390	17.7
FT% Last 5 minutes + OT	<b>FTM-A</b>	<b>Рст.</b>
W&M	117-146	.801
Opponents	107-151	.709
FG% Last 5 minutes + OT	<b>FGM-A</b>	<b>Рст.</b>
W&M	86-206	.417
Opponents	79-170	.465
<b>3FG% L</b> ast <b>5</b> мінитеs <b>+ OT</b>	<b>3FGM-A</b>	<b>Рст.</b>
W&M	28-85	.329
Opponents	16-48	.333

LEADING SCORERS

11 - Danny Sumner (15 at PSU, 12 at Ohio, 24 vs. NSU, 21 vs. RU, 23 at LU, 18 at LUC, 18 vs. VCU, 14 at NU, 16 vs. JMU, 17 vs. Mason, 19 vs. Towson)

8 - David Schneider (31 vs. Navy, 22 vs. SCSU, 23 at LU, 16 vs. Harvard, 17 vs. ODU, 17 at UNCW, 18 at Hofstra, 17 at Drexel)

2 - Quinn McDowell (15 at Delaware, 19 vs. NU)

1 - Alex Smith (16 vs. Haverford); Marcus Kitts (9 vs. Ga. State)

# LEADING REBOUNDERS

6 - Quinn McDowell (7 at LU, 8 vs. Haverford, 10 vs. Harvard, 9 at Delaware, 5 at Drexel, 9 vs. Ga. State) 4 - Chris Darnell (6 vs. NSU, 7 vs. RU, 7 vs. SCSU, 7 at

LU); Danny Sumner (5 at Ohio, 11 vs. Navy, 5 at NU, 8 vs. JMU); Peter Stein (6 vs. NSU, 11 vs. VCU, 4 vs. ODU, 8 vs. NU)

3 - Sean McCurdy (6 at PSU, 4 vs. ODU, 7 vs. Towson) 2 - David Schneider (4 at UNCW, 11 vs. Mason); Kendrix Brown (6 at LUC, 9 at Delaware)

# LEADING ASSISTS

8 - Sean McCurdy (7 at PSU, 3 at LUC, 8 vs. Haverford, 2 at NU, 4 vs. ODU, 3 at UNCW, 5 vs. JMU, 3 at Hofstra) 7 - Kendrix Brown (5 at Ohio, 5 vs. Navy, 4 vs. SCSU, 3 at Delaware, 3 at Hofstra, 4 at Drexel, 5 vs. Towson); David Schneider (6 vs. NSU, 6 vs. RU, 4 vs. SCSU, 7 at LU, 4 vs. VCU, 2 at NU, 4 vs. NU)

3 - Matt McFadden (5 vs. Navy, 4 vs. SCSU, 3 at UNCW); Peter Stein (3 at LUC, 5 vs. Harvard, 4 vs. Mason); Danny Sumner (3 at LUC, 3 at Delaware, 3 vs. Ga. State) 1 - Chris Darnell (6 vs. NSU); Quinn McDowell (3 at Hofstra); Marcus Kitts (4 vs. NU)

# **SCHNEIDER FOR 3**

Junior guard David Schneider ranks third in the CAA and 81st nationally (as of Feb. 1) in 3-pointers made per game. He is connecting on 2.57 treys per contest. Over the College's 21 games this season, Schneider has drilled 54 longballs. At his current 3-pointers made per game pace this season, the 6-3 guard would rank second in school history just behind the record mark of 2.59 triples per contest held by Greg Burzell during the 1987-88 campaign.

# **ROOKIE STARTERS**

In each of the Tribe's last six contests, W&M head coach Tony Shaver has gone with different looks in the starting lineup, but on every occasion the first five on the court included a pair of freshmen in Kendrix Brown and Quinn McDowell. The pair has put up impressive numbers as starters in those contests. McDowell led the Tribe with 15 points and nine rebounds at Delaware, and vs. Towson, he scored a career-high 16 points. Over the six-game stretch, McDowell is second on the team at 12.2 points per game to go along with a team-best 5.8 rebounds per game. He is also shooting 60.4 percent from the floor and 62.5 percent from 3-point range. Brown, on the other hand, has been more of a floor general. He has led the squad in assists in four of the six games. He registered three assists compared to just one turnover in both games at Delaware and Hofstra, before handing out four assists at Drexel. Brown dished out a career-high tying five helpers vs. Towson. He also pulled down a careerbest nine rebounds at Delaware on Jan. 17.

# **BENCH SCORING AND REBOUNDING**

A signature of W&M teams under head coach Tony Shaver over the last few seasons has been the College's production off the bench and 2008-09 is no different. The Tribe is outscoring and outrebounding its opponents off the bench this season. W&M is producing 18.6 points and 10.9 rebounds per game off the bench compared to 17.7 points and 9.9 rebounds per game from its opposition. In total, the Green and Gold has outscored its foes in 12 of the College's 22 games, while outrebounding its opponents on 14 occasions.

On 12 occasions this season, the College has produced a double-digit scorer off the bench. Freshman Quinn McDowell has topped the Tribe in scoring off the bench on 10 occasions, including six double-digit scoring performances. He has also topped the W&M bench in rebounding on 10 occasions. Here is the look at the Tribe leading reserve scorers and rebounders by game this season:

<b>Dате</b> 11/14 11/16	<b>О</b> рромемт at Penn State at Ohio	LEADING BENCH SCORER Quinn McDowell (5) Quinn McDowell (11)	LEADING BENCH REBOUNDER Marcus Kitts (4) Quinn McDowell (4) Marcus Kitts (4)
11/19	Norfolk State	Matt McFadden (8)	Matt McFadden (3) Marcus Kitts (3)
11/22 11/25	Navy Radford	Quinn McDowell (13) Steven Hess (6)	Quinn McDowell (5) Steven Hess (3) Marcus Kitts (3)
11/28 11/29	vs. SCSU at Liberty	Marcus Kitts (11) Quinn McDowell (11)	Marcus Kitts (4) Quinn McDowell (7) Chris Darnell (7)
12/2	at Loyola	Quinn McDowell (7)	Quinn McDowell (4) Marcus Kitts (4)
12/6 12/20 12/31 1/3 1/5 1/7 1/10 1/14	VCU Haverford Harvard at Northeastern Old Dominion at UNCW James Madison George Mason	Chris Darnell (8) Alex Smith (16) Quinn McDowell (13) Quinn McDowell (12) Quinn McDowell (7) Quinn McDowell (12) Kendrix Brown (10) Quinn McDowell (8)	Chris Darnell (5) Quinn McDowell (8) Quinn McDowell (10) Quinn McDowell (4) Quinn McDowell (3) Quinn McDowell (3) Kendrix Brown (6) Quinn McDowell (3)
1/17 1/21 1/24 1/28	at Delaware at Hofstra at Drexel Towson	Chris Darnell (10) David Schneider (18) Steven Hess (4) Matt McFadden (6)	Chris Darnell (6) Alex Smith (3) Chris Darnell (3) Marcus Kitts (2) Alex Smith (2)
1/31 2/4	Georgia State Northeastern	Matt McFadden (8) Peter Stein (8)	Chris Darnell (8) Peter Stein (8)

# WHAT CAN BROWN DO FOR YOU?

After starting six games earlier this season with various players battling injury, freshman guard Kendrix Brown earned his way back into the first five and does not appear to be willing to part with his spot. The Norfolk, Va., native has started each of the College's last six games and led the Green and Gold in assists in four of those contests. Against Towson on Jan. 28, Brown dished out a career-high tying five assists. Over the six-game stretch, Brown is averag-



ing 3.2 assists per game. He also turned in a career-best nine rebounds in the College's road game at Delaware on Jan. 17.

Known for his athleticism and ability on the defensive end through the opening half of the season, the Tribe rookie has started to show his skill on the offensive end of the court as well. Brown enjoyed a career night in the Tribe's 74-65 setback to James Madison on Jan. 10 as he tallied his first career double-digit scoring performance with 10 points on 4-of-7 from the floor. The 6-3 guard followed that performance with seven-point outings against both UNC Wilmington and George Mason.

# **MIGHTY QUINN**

Over the last 13 games, freshman Quinn McDowell has developed into a consistent scoring option for the Tribe. He is averaging 10.9 points and a team-best 5.5 rebounds per game, while shooting 56.8 percent from the floor and 42.3 percent from 3-point range. In seven of his last 13 games, McDowell has scored double-digits, including a career-high 19 points in the Tribe's upset win over Northeastern. He has also been a consistent scoring option, having scored fewer than seven points in only one game during the stretch.

McDowell has made an impact on the Tribe lineup throughout his rookie season. Appearing in all 22 games with six starts, the Mason, Ohio native ranks third on the team in scoring at 9.3 points per game and leads the team at 4.6 rebounds per game. Prior to starting each of the last six games for W&M, he led the Tribe bench in scoring on 10 occasions this season, including six double-digit showings.

# SCHNEIDER FROM THE CHARITY STRIPE

Over the last two seasons, junior David Schneider has proven to be one of the best free throw shooters in the CAA. After ranking second in the league in free throw percentage last season at 85.5 percent, Schneider is hitting on a higher percentage this season (86.1 percent) and ranks second in the CAA in the statistical category for the second straight season. As of the latest NCAA rankings released on Feb. 5, Schneider ranks 26th nationally in free throw shooting. His career free throw percentage of 80.7 (217-of-269) currently ranks sixth in W&M history.

CTARTERS RENGU COMPARISON

	STARTERS-BENCH COMPARISON					
		TOTAL	POINTS	REBOUNDS		
	OPPONENT	POINTS-REBOUNDS	STARTERS-BENCH	STARTERS-BENCH		
	at Penn State	51-27	40-11	18-6		
	at Ohio	55-29	33-22	15-11		
	Norfolk State	74-36	62-12	22-8		
	Navy	99-40	77-22	31-7		
	Radford	73-30	61-12	19-9		
	vs. S. Carolina St.	74-38	50-24	25-10		
	at Liberty	74-49	55-19	26-15		
	at Loyola (Chicago)	64-34	43-18	17-12		
	VCU	50-38	40-10	22-9		
	Haverford	83-39	49-34	17-20		
	Harvard	67-50	37-30	28-20		
	at Northeastern	44-23	27-17	15-6		
	Old Dominion	50-26	41-9	14-9		
	at UNCW	73-24	46-27	14-8		
	James Madison	65-39	43-22	22-12		
	George Mason	57-36	36-21	23-11		
	at Delaware	62-44	49-23	30-12		
	at Hofstra	44-26	23-21	14-6		
	at Drexel	49-34	36-13	13-9		
	Towson	56-30	46-10	23-5		
	Georgia State	51-38	36-15	22-13		
	Northeastern	68-31	51-17	14-15		
	at VCU					
	UNCW					
	at James Madison					
	at Towson					
	ESPN BracketBusters					
	at Old Dominion					
	Drexel					
_						

# **W&M OPPONENT RATINGS**

TEAM William & Mary Penn State Ohio Norfolk State Navy Radford South Carolina State Liberty Loyola (Chicago)	College RPI.Com* 274 66 137 278 131 187 317 181 149 04	SAGARIN RATINGS 257 57 140 294 177 188 297 169 189
VCU Haverford	61	80
Harvard	270	256
Northeastern	57	85
Old Dominion	182	143
UNC Wilmington	276	300
James Madison	141	146
George Mason	60	77
Delaware	230	217
Hofstra	99	155
Drexel	100	134
Towson	228	247
Georgia State	269	276
Manhattan	197	201
	POMERY	08-09
Теам	RATING	Record
William & Mary	253	7-15
Penn State	68	17-6
Ohio	130	11-10
Norfolk State	298	8-12

IEAM	RATING	RECORD
William & Mary	253	7-15
Penn State	68	17-6
Ohio	130	11-10
Norfolk State	298	8-12
Navy	195	15-7
Radford	164	12-10
South Carolina State	280	9-11
Liberty	166	16-8
Loyola (Chicago)	225	12-12
VCU	76	16-7
Haverford	-	9-9
Harvard	258	9-9
Northeastern	84	15-7
Old Dominion	136	14-8
UNC Wilmington	304	6-18
James Madison	140	15-9
George Mason	65	16-6
Delaware	213	10-14
Hofstra	171	14-9
Drexel	135	12-9
Towson	261	8-16
Georgia State	265	6-17
Manhattan	211	12-10
* as of Feb. 1		

at of Feb. 6





# GENERAL INFO

NAME	The College of William & Mary
LOCATION	Williamsburg, Va.
FOUNDED	1693 (2nd oldest college in U.S.)
ENROLLMENT (INCLUDES	GRADUATE) 7,625
NICKNAME	Tribe
COLORS	Green, Gold and Silver
ARENA (CAPACITY)	Kaplan Arena
	at William and Mary Hall (8,600)
AFFILIATION	NCAA Division I
CONFERENCE	Colonial Athletic Association
PRESIDENT	W. Taylor Reveley
CHANCELLOR	Sandra Day O'Connor
Alma Mater	Stanford, 1950
DIRECTOR OF ATHLETIC	
Alma Mater	Boston College, 1969
TICKET OFFICE PHONE	(757) 221-3340
	× ,

# **MEN'S HOOPS INFO**

Head Coach	Tony Shaver
Alma Mater	North Carolina, 1976
RECORD AT W&M	62-108 (Sixth Season)
CAREER RECORD	420-229 (23rd Season)
ASSISTANT COACHES	· · · · · ·
Ben Wilkins (Nor	th Carolina State, 2001)
Jamion Christian (	Mount St. Mary's, 2004)
Jonathan Holme	s (North Carolina, 2003)
DIRECTOR OF BASKETBALL OPER	
David Kontax	kis (South Florida, 2000)
2007-08 RECORD	17-16
CONFERENCE RECORD/FINISH	10-8/5th
CAA TOURNAMENT RECORD	3-1 (.750)
	CAA Finalists
STARTERS RETURNING/LOST	3/2
LETTERWINNERS RETURNING/LOST	г 9/5
FIRST YEAR OF BASKETBALL	1905-06
ALL-TIME RECORD	1072-1233 (.466)

# W&M INDIVIDUAL SUPERLATIVES

	07-08	08-09	CAREER	
DOUBLE-DIGIT SCORING GAMES David Schneider	17	15	41	
Danny Sumner Peter Stein	20 8	15 15 3	37 18	
Quinn McDowell Alex Smith	- 1	10	10	
Chris Darnell	5	2 3 3 1	9 8 5 1 1	
Sean McCurdy Marcus Kitts	0		5	
Kendrix Brown	-	1	1	
20-POINT GAMES David Schneider	2	4	6	
Danny Sumner Peter Stein	2 0 1	5 0	5 1	
10-REBOUND GAMES				
Peter Stein Danny Sumner	1 0	1 1	2 1	
Quinn McDowell David Schneider	-	1	1	
5-Assist Games	0		I	
David Schneider	10	4	19	
Sean McCurdy Kendrix Brown	-	4 3 3 1	6 3 1 1	
Chris Darnell Matt McFadden	0 -	1 1	1 1	
Peter Stein	0	1	1	
Double-Doubles Quinn McDowell	_	1	1	
Danny Sumner David Schneider	0	1	1	
	U U		'	

# **MOVING UP THE CAREER STANDINGS**

With his four 3-point field goals at Hofstra, junior David Schneider moved into fourthplace on the Tribe's career 3-pointers made list. He currently has 160 for his career and passed Greg Burzell for fourth on the Tribe's career list. In just over two and a half season with the Green and Gold, Schneider has averaged two 3-pointers per game, and at his current pace, he will become the most prolific 3-point shooter in school history. His two 3-pointers per game over his career is the third-best in school history.

1. Matt Verkey	218	1993-96
2. Nathan Mann	215	2005-08
3. Randy Bracy	171	1996-99
4. David Schneider	160	2007-P
5. Greg Burzell	150	1987-89

# **DISHING IT OUT**

W&M ranks fourth in the CAA in assists per game at 13.7. The average is the best for the College since 2004, and at its current pace, the Tribe's assist total for the season would ranks among the top 10 in the program's history. On three occasions, W&M has eclipsed the 20-assist mark. W&M dished out a season-best 23 helpers at Liberty on Nov. 29 and against Haverford on Dec. 20.

An even more impressive stats is W&M's percentage of field goals off assists. According to Kenpom.com (as of Feb. 1), the College ranks 33rd nationally in assist percentage at 61.6 percent. That means that more than 60 percent of the Tribe's field goals made have come as a result of assists from teammates. The percentage is second among CAA schools.

# **DEFENSE A KEY TO SUCCESS**

One of the biggest keys to success for the College has been its play on the defensive end. W&M is 5-2 this season when holding opponents under 60 points this season. Under head coach Tony Shaver, W&M is 29-13 when allowing opponents to score fewer than 60 points in a game over the last six years. When W&M holds opponents to below 40 percent shooting from the floor, the Tribe is 4-1 in 2008-09 and 13-2 over the last two seasons. In

# **W&M VS. OPPONENTS**

Below is a game-by-game breakdown of how W&M has fared against its opponents in the following categories: Free Throws, Bench Points, Points in the Paint, Second Chance Points and Fast Break Points. W&M stats shown first followed by opponents stats.

GAME	FT	BENCH		OFF TO	2ND CHANCE	FB
at Penn State	4-11	11-5	24-22	20-19	9-8	7-8
at Ohio	10-12	22-25	22-30	15-15	10-13	4-12
Norfolk State	14-8	12-7	24-28	12-17	5-10	4-6
Navy	15-20	22-20	24-38	19-21	15-17	0-2
Radford	28-9	12-9	22-18	25-5	9-6	2-0
vs. S. Carolina St.	12-6	24-13	26-38	11-14	9-8	10-8
at Liberty	7-23	19-4	26-34	13-22	16-23	2-6
at Loyola (Chicago)	10-10	18-9	28-30	12-8	8-12	8-11
VCU	10-7	10-18	22-12	10-14	9-3	2-4
Haverford	10-1	34-30	44-18	30-14	11-5	12-2
Harvard	15-5	30-34	32-16	12-19	11-10	2-2
at Northeastern	15-11	17-5	14-16	5-12	2-5	4-4
Old Dominion	9-8	9-32	20-18	18-15	9-16	4-0
at UNCW	14-6	27-19	36-16	20-9	5-10	9-4
James Madison	18-27	22-29	26-18	23-14	20-4	6-4
George Mason	7-9	21-9	24-370	21-19	18-6	6-8
at Delaware	16-15	23-8	26-20	6-11	18-10	9-9
at Hofstra	9-8	21-31	12-14	16-19	7-12	2-2
at Drexel	4-11	13-22	16-22	5-7	4-8	10-10
Towson	8-15	10-16	20-34	7-22	4-15	0-4
Georgia State	6-10	15-24	28-22	2-19	7-4	4-4
Northeastern						
at VCU						
UNCW						
at James Madison						
at Towson						
ESPN BracketBusters						
at Old Dominion						
Drexel						
Total	241-232	392-369	516-494	302-315	206-205	107-110
-						

# '08-09 TRIBE BASKETBALL

7



Shaver's six years at the helm, the Green and Gold is 30-13 when holding opponents to a shooting percentage below 40 percent.

# **CLUTCH FREE THROWS**

While the Tribe is shooting 66.5 percent from the charity stripe on the season, W&M has seen its free throw percent increase dramatically over the final five minutes of regulation and in overtime. The Green and Gold connects on free throws at an 80.1 percent clip during that time frame. Junior guard David Schneider, who ranks 26th nationally at 86.1 percent from the foul line, is a near perfect 36-of-39 from the free throw line in the final five minutes and overtime. Here is a look at how the Tribe has fared from the free throw line over the final five minutes of regulation and in overtime:

3-of-3 (1.000) 2-of-2 (1.000) 36-of-39 (.923) 18-of-20 (.900) 11-of-14 (.786) 16-of-22 (.727) 12-of-17 (.706) 6-of-12 (.500) 1-of-2 (.500) 2-of-5 (.400) **117-of-146 (.801)** 

10-of-10 (1.000)

# **STEIN IN CHARGE**

Over the last two seasons, senior forward Peter Stein has been regarded as the Tribe's top defender, doing numerous things that do not translate over to the box score. Last season, Stein led the Tribe with 20 charges taken and in rebounding at 4.8 per game. He has already-bettered his charge total during his senior season as he once again tops the team charges taken with 21.

# **DOUBLE-DOUBLES AROUND**

Junior guard David Schneider became the third Tribe player this season to register a double-double, finishing with 15 points and 11 rebounds against George Mason on Jan. 14. Fellow classmate Danny Sumner had a double-double earlier this season against Navy, while freshman Quinn McDowell notched a double-double at home in the Tribe's win over Harvard. It marks the first time since the 2003-04 season that three different Tribe players registered a double-double during the season. Going into this season, no Tribe player had accomplished the feat in three seasons. During the 2003-04 season, four different W&M players registered double-doubles. Nick D'Antoni, Zeb Cope, Adam Hess and Corey Cofield each had double-doubles during that campaign.

# **DYNAMIC DUO**

The Tribe possesses one of the best 1-2 scoring punches in the CAA in juniors Danny Sumner and David Schneider. The pair is currently tied for 10th in the league. W&M is one of three schools in the league with two players among the top 10 in scoring. Both Sumner and Schneider are averaging 14.0 points per game. The duo has accounted for 600 of the Tribe's 1380 points this season, which equates to 43.5 percent. Combined, the pair connects 22 games this season, either Sumner or Schneider has led the Tribe in scoring with Sumner leading the way on 11 occasions and Schneider eight times.

On four occasions this season, both Sumner and Schneider scored 20 or more points. In W&M's home-opening win over Norfolk State, the duo both scored 20-plus points, becoming the first W&M pair to pull the trick since 2005. In W&M's 3OT loss to Navy, Schneider and Sumner became only the second set of teammates in W&M history to score 30 or more points in the same game. Both turned in career-best totals as Schneider scored a game-high 31 points and Sumner added 30 points. The feat last occurred during the 1967-68 season.

# MCDOWELL NAMED CAA ROOKIE OF THE WEEK

Freshman forward Quinn McDowell was named CAA Rookie of the Week on Jan. 5. The 6-5, 195-pounder led W&M in scoring (12.5 ppg) and rebounding (7 rpg) in the Tribe's split against Harvard and Northeastern. He also shot 64.2 percent from the floor and was a perfect 7-of-7 from the free throw line. In the victory over Harvard, McDowell turned in his first collegiate double-double with career marks in points (13) and rebounds (10). He followed that up with 12 points and four rebounds off the bench at Northeastern.

# CAA

	CA	A	Ove	rall
	W-L	Pct.	W-L	Pct.
Northeastern	10-2	.833	15-7	.682
VCU	9-3	.750	16-7	.696
George Mason	9-3	.750	16-6	.727
Drexel	8-4	.667	12-9	.571
Old Dominion	7-5	.583	14-8	.636
James Madison	7-5	.583	15-9	.625
Hofstra	6-6	.500	14-9	.609
Georgia State	4-8	.333	6-17	.261
Delaware	4-8	.333	10-14	.417
Towson	3-9	.250	8-16	.333
UNC Wilmington	3-9	.250	6-18	.260
William and Mary	2-10	.167	7-15	.318

### **JAN. 27**

George Mason 78, Delaware 55 Northeastern 68, VCU 63

### **JAN. 28**

Drexel 64, Georgia State 47 Old Dominion 80, James Madison 74 Hofstra 80, UNC Wilmington 78 Towson 69, William & Mary 56

### JAN. 31

VCU 66, Hofstra 62 Northeastern 73, Delaware 59 Drexel 60, Towson 53 Georgia State 58, W&M 51 Old Dominion 73, George Mason 71 James Madison 79, UNCW 73

### FEB. 3

George Mason 78, Hofstra 54 Old Dominion 71, Towson 62

# FEB. 4

W&M 68, Northeastern 63 UNC Wilmington 81, VCU 72 James Madison 82, Georgia State 69 Delaware 73, Drexel 70 OT

# FEB. 7

Towson at Hofstra UNCW at Northeastern George Mason at James Madison Delaware at Georgia State W&M at VCU Old Dominion at Drexel	12 PM 1 PM 2 PM 4 PM 7:30 PM 7 PM
FEB. 10 Old Dominion at Hofstra	7 PM
FEB. 11 Georiga State at Towson James Madison at VCU Drexel at Northeastern UNCW at W&M	7 PM 7:30 PM 7 PM 7 PM
FEB. 12 George Mason at Delaware	7 PM
FEB. 14 Northeastern at George Mason VCU at Old Dominion UNCW at Georgia State Hofstra at Delaware W&M at James Madison	12 PM 2 PM 4 PM 4 PM 7 PM
FEB. 15 Towson at Drexel	3 PM



# **MISCELLANEOUS STATS**

### W-L RECORDS OF STARTING LINEUPS

4-3 - Brown, Schneider, Sumner, Darnell, Stein (W - NSU, RU, vs. SCSU, vs. Harvard; L - Navy, at LU, at LUC)

1-3 - McCurdy, Schneider, Sumner, Darnell, Stein (W-vs. Haverford; L - at PSU; at Ohio; at NU)

1-3 - McCurdy, Schneider, Sumner, Smith, Stein (W

- at UNCW; L - vs. ODU, vs. JMU, vs. Mason)

0-2 - Brown, Schneider, Sumner, McDowell, Stein (L

- vs. VCU, at Delaware)

0-1 - Brown, McDowell, Sumner, Darnell, Stein (L - at Hofstra)

0-1 - Brown, Schneider, McCurdy, McDowell, Stein (L - at Drexel)

0-1 - Brown, McCurdy, Sumner, McDowell, Stein (L - vs. Towson)

1-1 - Brown, Schneider, Sumner, McDowell, Kitts (W - vs. NU; L - vs. Ga. State)

# TOTAL 3-POINT PLAYS

24 - Quinn McDowell (7); Danny Sumner (4); David Schneider (4); Sean McCurdy (4); Alex Smtih (2); Peter Stein (1); Marcus Kitts (1); Chris Darnell (1)

# TOTAL DUNKS

35 - Danny Sumner (20); Marcus Kitts (8); Chris Darnell (4); Peter Stein (2); Steven Hess (1)

### TOTAL CHARGES TAKEN

41 - Peter Stein (21); David Schneider (15); Quinn McDowell (2); Chris Darnell (1); Sean McCurdy (1); Steven Hess (1)

# **CAREER GAMES**

PLAYERS Peter Stein Chris Darnell David Schneider Sean McCurdy^ Danny Sumner Alex Smith Steven Hess Marcus Kitts JohnMark Ludwick# Quinn McDowell Kendrix Brown Matt McEaddon	GP 110 101 80 77 76 73 68 37 29 22 21 20	<b>GS</b> 81 28 76 16 44 12 0 2 5 7 14
Kendrix Brown Matt McFadden	21 20	14 0
John Treherne	0	0

<sup>^</sup> includes 61 games and 6 starts at Arkansas # includes 29 games and 5 starts at UTSA

# **50 PERCENT EQUALS VICTORIES**

The Tribe has been flawless under head coach Tony Shaver when it hits on 50 percent or better from the floor, going a combined 22-0 over his six seasons. W&M is 3-0 in 2008-09 when shooting 50 percent from the floor. The Tribe connected on 53.2 percent in wins over Norfolk State and Haverford, before hitting a season-high 57.4 percent at UNC Wilmington. Here is a look at the Tribe's 50-percent or better shooting from the field under Shaver:

Date	Team	Result	Pct. (FGM-FGA)
1/7/09	at UNCW	W, 73-59	.574 (27-47)
12/20/08	Haverford	W, 83-50	.532 (33-62)
11/19/08	Norfolk State	W, 74-58	.532 (25-47)
2/6/08	Hofstra	W, 74-62	.529 (27-51)
1/23/08	at Drexel	W, 73-72 (OT)	.529 (27-51)
1/9/08	James Madison	W, 69-66	.550 (22-40)
12/22/07	Montreat	W, 87-52	.532 (33-62)
2/7/07	James Madison	W, 71-56	.540 (27-50)
1/27/07	Georgia State	W, 81-65	.609 (28-46)
12/28/06	Hampton	W, 72-67	.512 (21-41)
12/22/06	UMBC	W, 70-58	.500 (21-42)
11/20/06	Wagner	W, 77-53	.500 (32-64)
2/4/06	Georgia State	W, 90-73	.633 (31-49)
1/28/06	James Madison	W, 86-68	.518 (29-56)
12/21/05	UNC Greensboro	W, 83-73	.536 (30-56)
11/26/05	Campbell	W, 93-79	.589 (33-56)
1/26/05	Towson	W, 83-65	.521 (25-48)
12/1/04	Longwood	W, 90-60	.500 (30-60)
1/28/04	at James Madison	W, 99-86	.600 (33-55)
1/26/04	Old Dominion	W, 86-77	.545 (30-55)
12/30/03	Campbell	W, 82-67	.500 (29-58)
11/23/03	Liberty	W, 91-64	.540 (34-63)

# FREE THROWS VALUABLE TO SUCCESS

Free throw shooting has proven to be another key ingredient in the Tribe's winning recipe over the last few seasons. Getting to the foul line has been a valuable commodity for the Green and Gold. Last season, W&M was 12-1 when connecting on more free throws than its opponent, and so far in 2008-09, the Tribe is 7-5.

# LEAD-DEFICIT COMPARISON

Game	LARGEST LEAD	LARGEST DEFICIT	FINAL
at Penn State	Never	-17 (2nd - 15:59)	L, 51-65
at Ohio	2 (1st - 1:09)	-19 (2nd - 1:19)	L, 55-74
Norfolk State	28 (2nd - 13:18)	-2 (1st - 14:41)	W, 74-58
Navy	10 (1st - 7:21)	-12 (2nd - 8:13)	L, 99-102 3OT
Radford	20 (2nd - 0:41)	-6 (1st - 7:11)	W, 73-53
vs. S. Carolina St.	15 (2nd - 1:58)	-2 (1st - 18:51)	W, 74-63
at Liberty	3 (1st - 1:36)	-11 (2nd - 3:57)	L,74-80 2OT
at Loyola (Chicago)	4 (1st - 9:26)	-15 (2nd - 19:44)	L, 61-64
VCU	3 (1st - 15:31)	-21 (2nd - 3:29)	L, 50-66
Haverford	35 (2nd - 0:27)	-3 (1st - 13:36)	W, 83-50
Harvard	13 (2nd - 1:34)	-6 (1st - 6:38)	W, 67-54
at Northeastern	5 (1st - 18:35)	-16 (2nd - 2:09)	L, 44-60
Old Dominion	10 (1st - 6:26)	-15 (2nd - 3:38)	L, 50-62
at UNCW	16 (2nd - 1:32)	-6 (1st - 12:55)	W, 73-59
James Madison	14 (1st - 8:59)	-11 (2nd - 1:47)	L, 65-74
George Mason	3 (1st - 11:51)	-12 (2nd - 15:29)	L, 57-61
at Delaware	2 (1st - 17:54)	-12 (2nd - 2:29)	L, 62-71
at Hofstra	6 (1st - 4:37)	-14 (2nd - 2:40)	L, 44-54
at Drexel	6 (1st - 14:22)	-13 (2nd - 0:21)	L, 49-62
Towson	8 (1st - 15:27)	-13 (2nd - 0:14)	L, 56-69
Georgia State	3 (1st - 13:00)	-13 (2nd - 5:43)	L, 51-58
Northeastern	13 (2nd - 11:58)	-6 (1st - 5:58)	W, 68-63
at VCU			
UNCW			
at James Madison			
at Towson			
ESPN BracketBusters			
at Old Dominion			
Drexel			



Over the last four seasons, W&M is 29-15 when shooting 20 or more free throws in a game. Last season, the College was 9-2 when attempting 20 or more freebies in a contest and the Green and Gold is 5-4 this year when pulling the trick. It is just as important for the Tribe to connect on its free throw opportunities. W&M was 9-1 last season when making more than 15 free throws in a game. Over the last three seasons, the College has posted a 18-9 mark when connecting on 15 or more free throws. The Tribe's record jumps to 12-2 over the last four seasons when hitting on 20-plus free throws.

# **MCDOWELL DOUBLE-DOUBLE**

Freshman forward Quinn McDowell became the second W&M player this year to register a double-double, finishing with 13 points and 10 rebounds. Both totals were season highs as McDowell became the first Tribe rookie since Corey Cofield in 2004 to register a double-double. Cofield had six double-doubles during his freshman year in 2003-04 on his way to earning CAA Rookie of the Year honors. McDowell was the second and one of only four freshmen in the CAA this season to register a double-double.

# **TRIUMPHANT RETURN**

After missing a total of 38 games over the last two seasons due to injuries, junior forward Alex Smith has made a big return to the W&M lineup in the College's victories over Haverford and Harvard. Smith missed 29 games last season due to injury, including the final 27 of the year after suffering a season-ending injury in December. The injuries carried over to the 2008-09 season, causing him to miss the opening nine games this season. In his first game back from injury vs. Haverford, he equaled a career-high with 16 points on 6-of-6 shooting from the floor. He connected on his only 3-point field goal attempt and finished with four rebounds. Smith tallied 10 points and seven rebounds in W&M's most recent contest against Harvard. The Greenville, S.C., native was 6-of-7 from the free throw line.

# THIEVES ON THE COURT

In the victory over Haverford, W&M tallied 16 steals, which were the most for the College since the 1991-92 season. The 16 swipes also tied the third-best total for the Tribe since steals became an official statistic during the 1985-86 season. In total, eight of the 10 Tribe players that saw action against the Fords tallied a steal. Senior Peter Stein, junior Sean Mc-Curdy and freshman Quinn McDowell each finished with three steals, while juniors Alex Smith and David Schneider each registered a pair of swipes. It marks the fifth time since the steals became an official NCAA statistic that W&M has tallied 16 or more in a game. Here is a look at the Tribe's single-game top-5 steals list (since 1985-86):

1	) 18 vs	Virginia	Wesleyan	(11/22/91)

- 2) 17 vs. Marymount (2/4/92)
- 3) 16 vs. Haverford (12/20/08)
- 3) 16 at The Citadel (12/2/98)
- 3) 16 vs. UNC Greensboro (12/4/91)

# SCHOOL AND LEAGUE RECORDS FALL

In the Tribe's 80-74 overtime loss at Liberty in the championship game of the Liberty Thanksgiving Classic, W&M set a pair of school and CAA records. The College attempted a program-high 46 3-pointers, bettering the previous mark of 39 set last season in a victory over UNC Wilmington. The total also topped the CAA record of 45 attempted by VCU in 2003 and Navy in 1990. Junior guard David Schneider not only bettered the W&M school record for 3-pointers attempted in a game with 23, but also topped the CAA mark. The previous school mark as well as the CAA record was 16 by W&M's Greg Burzell at Richmond in 1988.

# **AS TOUGH AS NAILS**

Junior guard David Schneider is an all-out type of player, who gives it everything he has game after game. That statement was no more evident than in the Tribe's most recent double-overtime game at Liberty. With less than two minutes remaining in the opening half, Schneider dove out of bounds to save the ball that resulted in a fast-break lay-up for the Tribe. On the dive, Schneider hit a guard rail that surrounded the playing floor and separated the fans from the court. He lost a tooth and needed stitches on two facial cuts. The injury did not impact the junior guard's effectiveness as he came out in the second half and went on to finish with a game-high 23 points on seven 3-pointers. One of those treys came with 22.4 seconds remaining in regulation to tie the game at 60 and send it to OT.

# **OVERTIME**

In the championship game of the Liberty Thanksgiving Classic, W&M played its second multiple overtime game of the season. In fact, the Tribe played a triple overtime game against Navy (Nov. 22) and a double overtime contest vs. Liberty (Nov. 29) in a week time frame. It marked the first time in school history that W&M played a triple OT and double OT game in the same season. The only other time W&M played two multiple OT games in a season was during the 1978-79 season when it played two double OT games against East Carolina and Davidson. Those two games came nine days apart on Jan. 30, 1979 and Feb. 8, 1979.

at VCU, 2/7/09

# **TRIBE IN THE CAA RANKINGS**

as of Feb. 3

TEAM (TOP 6 ONLY) SCORING DEFENSE 6. W&M	64.7
REBOUNDING DEFENSE 5. W&M	34.0
ASSISTS 4. W&M	13.6
ASSIST-TO-TURNOVER RATIO 6. W&M	0.9
OFFENSIVE REBOUNDS 6. W&M	11.7
<b>3-POINTERS MADE</b> 4. W&M	6.8
INDIVIDUALS SCORING 10. Danny Sumner 11. David Schneider	14.3 13.8
FIELD GOAL PERCENTAGE 13. Danny Sumner	.398
FREE THROW PERCENTAGE 1. David Schneider	.873
<b>STEALS</b> 8. David Schneider	1.5
<b>3-POINT FIELD GOAL PERCENTAGE</b> 12. Danny Sumner 15. David Schneider	.339 .307
3-POINTERS MADE 3. David Schneider T8. Danny Sumner	2.6 2.0
MINUTES PLAYED 10. David Schneider	33.1

# **GAME NOTES**



# POINTS

- 31 David Schnieder vs. Navy (11/22/08)
- 30 Danny Sumner vs. Navy (11/22/08)
- 24 Danny Sumner vs. Norfolk State (11/19/08)
- 23 David Schneider at Liberty (11/29/08)
- 23 Danny Sumner at Liberty (11/29/08)
- 22 David Schneider vs. S. Carolina St. (11/28/08)
- 21 Danny Sumner vs. Radford (11/25/08)

# REBOUNDS

- 11 Peter Stein vs. VCU (12/6/08)
- 11 Danny Sumner vs. Navy (11/22/08)
- 11 David Schneider vs. George Mason (1/14/09)
- 10 Quinn McDowell vs. Harvard (12/31/08)
- 9 Quinn McDowell at Delaware (1/17/09)
- 9 Kendrix Brown at Delaware (1/17/09)

# ASSISTS

- 8 Sean McCurdy vs. Haverford (12/20/08)
- 7 Sean McCurdy at Penn State (11/14/08)
- 7 David Schneider at Liberty (11/29/08)
- 6 David Schneider vs. Radford (11/25/08)
- 6 Chris Darnell vs. Norfolk State (11/19/08)
- 6 David Schneider vs. Norfolk State (11/19/08)

# STEALS

- 4 David Schneider vs. Radford (11/25/08)
- 4 David Schneider vs. George Mason (1/14/09)
- 3 Sean McCurdy at Hofstra (1/21/09)
- 3 Sean McCurdy vs. Haverford (12/20/08)
- 3 Peter Stein vs. Haverford (12/20/08)
- 3 Quinn McDowell vs. Haverford (12/20/08)
- 3 David Schneider vs. Navy (11/22/08)
- 3 David Schneider at Ohio (11/16/08)

# **BLOCKED SHOTS**

- 2 Danny Sunner vs. Towson (1/28/09)
- 2 Steven Hess at Drexel (1/24/09)
- 2 Danny Sumner at Hofstra (1/21/09)
- 2 Chris Darnell at Ohio (11/16/08)
- 2 Peter Stein at UNCW (1/7/09)
- 2 Steven Hess at UNCW (1/7/09)

# FIELD GOALS MADE

- 11 Danny Sumner vs. Navy (11/22/08)
- 10 Danny Sumner at Liberty (11/29/08)
- 9 David Schnieder vs. Navy (11/22/08)
- 9 Danny Sumner vs. Norfolk State (11/19/08)
- 8 David Schneider vs. S. Carolina St. (11/28/08)

# 3-POINT FIELD GOALS MADE

- 7 David Schneider vs. Navy (11/22/08)
- 7 David Schneider at Liberty (11/29/08)
- 5 David Schneider vs. Old Dominion (1/5/09)
- 5 David Schneider vs. S. Carolina St. (11/28/08)

# FREE THROWS MADE

- 9 Danny Sumner at Northeastern (1/3/09)
- 8 Chris Darnell vs. Radford (11/25/08)
- 8 David Scheider vs. Radford (11/25/08)
- 7 David Schneider vs. Northeastern (2/4/09)

The Tribe's triple overtime setback to Navy on Nov. 22 marked the fifth time in W&M history that the program played three overtime periods. The Green and Gold also played three OTs in 1949 against George Washington in the Southern Conference Tournament, in 1958 against Richmond, in 1961 against Furman in the Southern Conference Tournament and against Virginia Tech in 1981.

# **SUMNER FIVE STRAIGHT 20-POINT EFFORTS**

Junior wing Danny Sumner became the first W&M player in nearly 40 years to score 20-plus points in five straight games from Nov. 19-29. He tallied his fifth straight game with 20 or more points, pouring in a game-high 23 points in the championship game of the Liberty Classic against the host Flames. During the streak, the Fairfax, Va., native added 20 points against South Carolina State (Nov. 28), 24 vs. Norfolk State (Nov. 19), a career-high 30 points against Navy (Nov. 22) and 21 points vs. Radford (Nov. 25). He became the first Tribe player since Bob Sherwood during the 1969-70 season to tally five straight games of 20 or more points. Sherwood had six consecutive games of 20-plus points against Richmond (21), at Duke (22), George Washington (20), Virginia Tech (23), VMI (22) and Virginia (20).

# 30 AND 10

Junior Danny Sumner was sensational for the Tribe in its tripled overtime loss to Navy, finishing with the program's first double-double in three seasons with 30 points and 11 rebounds. The fact that makes those numbers more impressive is that its the first time a Tribe player has scored 30 or more points and pulled down 10 or more rebounds in a game since 1961. All-American Jeff Cohen pulled the trick with 49 points and 31 rebounds against Richmond during the 1961 campaign.

# SUMNER NAMED CAA PLAYER OF THE WEEK

Junior Danny Sumner was named Colonial Athletic Association co-Player of the Week on Nov. 24. The 6-7 wing averaged 27 points and eight rebounds per game in the Tribe's first two home games of the season and shared the honor with Northeastern's Matt Janning.

In the home-opener against Norfolk State, Sumner scored a then-career high 24 points on 9-of-13 shooting from the floor in leading the College to a 74-58 win. The Fairfax, Va., native followed that performance by eclipsing his career mark for the second straight night, scoring 30 points and pulling down 11 rebounds. It was the first W&M double-double in three seasons. Sumner was 11-of-22 from the floor and 4-of-9 from 3-point range against the Midshipmen. With just five seconds remaining in regulation, the Tribe junior knocked down a trey from the left side to cap a 12-point W&M rally and send the game to OT. For the week, Sumner shot 60.6 percent (20-of-35) from the floor and 50 percent (7-of-14) from 3-point range.

# **SCHNEIDER IN THE RECORD BOOKS**

Junior David Schneider has already etched his name into the Tribe record books in a number of capacities. He ranks among the W&M career leaders in assist-to-turnover ratio, minutes per game, minutes played, 3-pointers made, 3-pointers attempted, 3-pointers made per game, assists per game, assists, steals, steals per game and free throw percentage. Here is a look at where Schneider ranks in each category:

Assist-to-Turnover Ratio: 2nd (1.89) Minutes Per Game: 4th (33.0) Minutes Played: 14th (2636) 3-Pointers Made: 4th (160) 3-Pointers Attempted: 3rd (500) 3-Pointers Made Per Game: 3rd (2.0) Assists Per Game: 9th (3.11) Assists: 15th (249) Steals Per Game: 9th (1.39) Steals: 13th (111) Free Throw Percentage: 6th (80.7 percent)

# LIKE FATHER, LIKE SON

Six current Tribe players are following in their father's footsteps playing athletics collegiately. Senior Peter Stein, juniors David Schneider and Sean McCurdy, sophomores Marcus Kitts and Matt McFadden as well as freshman Quinn McDowell are second-generation college athletes.

Three fathers played basketball collegiately, while three more were college football players. Schneider's father, Jeff, played basketball at Virginia Tech, before being drafted in the fifth round of the 1982 NBA Draft by the Houston Rockets. McCurdy's father, Bob, was an All-American at the University of Richmond after leading the nation in scoring during the 1975 season. McFadden's father, John, played basketball for four years at Rutgers.

Kitts' father, Jon, played college football at Central Michigan from 1978-81, while Mc-Dowell's father, Dave, graduated from W&M in 1985 and played football for current Tribe head coach Jimmye Laycock. Stein's father, Mike, played football at Princeton from 1973-76.



# **KYLE GAILLARD, MATT RUM SIGN WITH TRIBE**

William and Mary head men's basketball coach Tony Shaver announced the signing of Kyle Gaillard (Huntersville, N.C./North Mecklenburg) and Matt Rum (Chapel Hill, N.C./Loyola Blakefield) to National Letters of Intent. Both players will be eligible to compete for the Tribe during the 2009-10 season.

# Kyle Gaillard (Huntersville, N.C./North Mecklenburg)

Gaillard is a three-year letterwinner for Duane Lewis at North Mecklenburg, where he helped propel the Vikings to the MECA-7 regular season championship and a North Carolina 4A Sectional Championship as a junior in 2008. The 6-7 lefty averaged 17 points per game for one of the top teams in the state of North Carolina last season, while shooting 43 percent from 3-point range. He was named to the MECA-7 All-Conference team and received all-region honors

Gaillard grew four inches between his sophomore and junior years of high school and is listed as a two-star recruit by Scout.com. He was ranked the 47th best small forward prospect in the class of 2009 by ESPN.com. As one of the top underclassmen in the state of North Carolina, Gaillard was invited to participate in the second annual Carolina Challenge in 2008 by national recruiting analyst Dave Telep. Prior to signing with the Tribe, Gaillard gained recruiting interest from Penn State, Michigan, Davidson and Winthrop. He was recently named a McDonald's All-American nominee.

During his high school career, Gaillard was named North Mecklenburg's Most Improved player in 2007. This coming season, he will serve as the Viking's team captain. Also during his high school career, Gaillard was a two-year letterwinner as a pitcher on the North Mecklenburg varsity baseball team.

During his AAU career, Gaillard was a part of six different teams that won North Carolina State Championships. He played for the Carolina Flight 11U-16U and the Charlotte Royals 17U. He participated in the 2008 Hoops Group Elite Camp and was named to two of their Super Seven lists, while playing in the summer event that included over 3,400 athletes. Hoops Group Elite ranked Gaillard the No. 6 in Best Player from Outside the Northeast list and also ranked him No. 3 in Best Players from North Carolina list.

Kyle is the son of Jill and Ted Gaillard and was born on April 15, 1991 in Naperville, Ill. His father, Ted, played baseball at the University of Delaware from 1977-79. At North Mecklenburg, Kyle was a Junior Marshall for the 2008 Graduating Class and was chosen based on his top 50 academic standing in the junior class of 525 students. As a senior in high school, Kyle was voted homecoming king at North Mecklenburg.

# Matt Rum (Chapel Hill, N.C./Loyola Blakefield)

Rum signs with the Tribe as one of the top players in the Baltimore area. As a junior, the 6-3 guard was named to the All MIAA 'A' Conference, All-Baltimore Catholic League and All-Baltimore County. Rum led Loyola Blakefield to the semifinals of the BCL playoffs for the first time since 1998 as he averaged 15.7 points per game, 5.7 rebounds and knocked down 44 3-point field goals. The Baltimore Catholic League is nationally known for its level of play, including producing numerous Division I and NBA players. Rum also was named the MVP of Gilman High School Holiday Tournament as a junior.

During his sophomore year at Loyola, Rum averaged 14.8 points per game, while shooting 40 percent from 3-point range. He highlighted the campaign by knocking down eight 3pointers on his way to a career-high 30 points in a victory over Archbishop Curley. Over his career at Loyola Blakefield, Rum has scored 720 points and knocked down 91 3-point field doals

Rum also received recruiting interest from Towson, Radford and Boston University. He played AAU basketball for Severna Park/Maryland 3D and is listed as a two-star recruit by Scout.com. Rum grew up in Chapel Hill, N.C., prior to moving to Baltimore for high school. He played AAU for the North Carolina Gators out of Greensboro and helped the program to 13U and 14U state champions.

As a youth, Rum was a ball boy at Duke University in 2000 when the Blue Devils had the likes of current and former NBA players Mike Dunleavy, Jr., Carlos Boozer, Shane Battier and Jason Williams. He is one of the first former Duke ball boys to earn a Division I scholarship to play basketball. Rum also had the opportunity to play HORSE against ESPN college basketball guru and Hall of Famer Dick Vitale during his time as a Blue Devil ball boy.

Matt is the son of Steve and Carol Rum and was born Nov. 9, 1989 in Alexandria, Va. His father, Steve, played professional baseball in Italy and Japan and is currently the senior associate vice president for development and alumni relations at Johns Hopkins Medicine. Along with his athletic exploits, Matt has also been involved with numerous community service projects, including Special Olympics and day camps for Eagle Scouts.

# NATIONAL POLLS

# ESPN/USA TODAY COACHES POLL (FEB. 2)

ESPIN/USA TODAY COA	ACHES POLI	. (гев. 4
1. Connecticut (28)	20-1	772
2. Oklahoma (3)	21-1	729
3. Duke	19-2	682
<ol> <li>North Carolina</li> </ol>	19-2	670
5. Pittsburgh	19-2	633
<ol><li>Wake Forest</li></ol>	17-2	609
<ol><li>Louisville</li></ol>	17-3	604
<ol><li>8. Marquette</li></ol>	19-2	586
9. Xavier	19-2	529
10. Clemson	18-2	487
11. Butler	19-1	456
12. UCLA	17-4	400
13. Purdue	17-4	369
14. Michigan State	17-4	356
15. Memphis	18-3	309
16. Villanova	17-4	298
17. Texas	15-5	274
18. Gonzaga	16-4	201
19. Minnesota	18-3	197
20. Syracuse	17-5	162
21. Illinois	18-4	126
22. Utah State	21-1	106
23. Arizona State	16-5	104
24. Kansas	17-4	100
25. Washington	16-5	78

RECEIVING VOTES: Dayton 69, Missouri 30, Davidson 27, UNLV 19, Saint Mary's 18, USC 15, Penn State 13, LSU 10, South Carolina 8, Florida 6, West Virginia 5, Notre Dame 4, Georgetown 3, Kentucky 3, Baylor 3, Brigham Young 2, Utah 2, Boston College 1.

# ASSOCIATED PRESS POLL (FEB 2)

ASSOCIATED I RESS I OLL	1 CD. <b>2</b> )	
1. Connecticut (64)	20-1	1,792
2. Oklahoma (5)	21-1	1,691
<ol><li>North Carolina (3)</li></ol>	19-2	1,639
4. Duke	19-2	1,563
5. Louisville	17-3	1,464
<ol><li>Pittsburgh</li></ol>	19-2	1,427
<ol><li>Wake Forest</li></ol>	17-2	1,409
8. Marquette	19-2	1,358
9. Xavier	19-2	1,176
10. Clemson	18-2	1,077
11. Butler	19-1	1,051
12. Purdue	17-4	961
13. Michigan State	17-4	876
14. Memphis	18-3	798
15. UCLA	17-4	787
16. Texas	15-5	724
17. Villanova	17-4	698
18. Gonzaga	16-4	632
19. Minnesota	18-3	426
20. Syracuse	17-5	415
21. Kansas	17-4	316
22. Washington	16-5	216
23. Illinois	18-4	198
24. Arizona State	16-5	146
25. Utah State	21-1	99

RECEVING VOTES: Dayton 95, Davidson 85, Missouri 39, Penn State 37, LSU 36, West Virginia 33, South Carolina 33, UNLV 29, Florida 24, Providence 14, USC 8, Notre Dame 7, Siena 4, Kansas State 4, Northeastern 3, Ohio State 3, Kentucky 2, Arizona 2, Florida State 1, Northern Iowa 1, Virginia Military 1.

at VCU, 2/7/09

# ROSTER

# **BREAKDOWN**

BY CLASS FRESHMEN (4): Kendrix Brown, Quinn McDowell, John Treherne

SOPHOMORES (3): Marcus Kitts, John-Mark Ludwick, Matt McFadden

JUNIORS (5): Steven Hess, Sean McCurdy, David Schneider, Alex Smith, Danny Sumner

SENIORS (2): Chris Darnell, Peter Stein

# **By Height**

6-10: Steven Hess 6-9: Chris Darnell, Marcus Kitts, Peter Stein 6-7: Danny Sumner, JohnMark Ludwick 6-5: Quinn McDowell, Alex Smith 6-4: John Treherne 6-3: Kendrix Brown, David Schneider 6-2: Matt McFadden 6-1: Sean McCurdy

# **ByState**

Arizona (1): David Schneider New Jersey (2): Sean McCurdy, Matt McFadden North Carolina (2): Steven Hess, Marcus Kitts Оню (1): Quinn McDowell SOUTH CAROLINA (1): Alex Smith TEXAS (2): JohnMark Ludwick, Peter Stein VIRGINIA (4): Kendrix Brown, Chris Darnell, Danny Sumner, John Treherne

# By Position

GUARDS (8): Kendrix Brown, Sean Mc-Curdy, Quinn McDowell, Matt McFadden, David Schneider, John Treherne

WINGS (2): Quinn McDowell, Danny Sumner

Forwards (7): Steven Hess, Chris Darnell, Marcus Kitts, JohnMark, Ludwick, Alex Smith, Peter Stein, Danny Sumner

NUM	MERICAL					
No.	Name	Pos.	<b>CL./EL.</b>	HT.	WT.	Hometown/High School/Previous School
00	Steven Hess	F	Jr./Jr.	6-10	235	Charlotte, N.C./Gaston Day School
1	Kendrix Brown	G	Fr./Fr.	6-3	205	Norfolk, Va./Norview
2	David Schneider	G	Jr./Jr.	6-3	187	Phoenix, Ariz./Brophy Prep
3	Chris Darnell	F	Sr./Sr.	6-9	230	Stafford, Va./North Stafford
4	Alex Smith	F	Sr./Jr.	6-5	250	Greenville, S.C./Oak Hill Academy (Va.)
12	Matt McFadden	G	Jr./So.	6-2	185	Medford, N.J./Shawnee
15	Peter Stein	F	Sr./Sr.	6-9	240	Houston, Texas/Westbury Christian
20	Quinn McDowell	G/F	Fr./Fr.	6-5	195	Mason, Ohio/Archbishop Moeller
22	Danny Sumner	G/F	Jr./Jr.	6-7	215	Fairfax, Va./Paul VI
24	Sean McCurdy	G	Sr./Jr.	6-1	184	Jersey City, N.J./St. Anthony/Arkansas
25	John Treherne	G	Fr./Fr.	6-4	180	Chesapeake, Va./Norfolk Academy/Fork Union
33	JohnMark Ludwick*	F	So./So.	6-7	210	San Antonio, Texas/Reagan/UT-San Antonio
45	Marcus Kitts	F	So./So.	6-9	225	Holly Springs, N.C./Middle Creek

# **ALPHABETICAL**

No.	Name	Pos.	<b>C</b> L./ <b>E</b> L.	Ht.	WT.	Hometown/High School/Previous School
1	Kendrix Brown	G	Fr./Fr.	6-3	205	Norfolk, Va./Norview
3	Chris Darnell	F	Sr./Sr.	6-9	230	Stafford, Va./North Stafford
00	Steven Hess	F	Jr./Jr.	6-10	235	Charlotte, N.C./Gaston Day School
45	Marcus Kitts	F	So./So.	6-9	225	Holly Springs, N.C./Middle Creek
33	JohnMark Ludwick*	F	So./So.	6-7	210	San Antonio, Texas/Reagan/UT-San Antonio
24	Sean McCurdy	G	Sr./Jr.	6-1	184	Jersey City, N.J./St. Anthony/Arkansas
20	Quinn McDowell	G/F	Fr./Fr.	6-5	195	Mason, Ohio/Archbishop Moeller
12	Matt McFadden	G	Jr./So.	6-2	185	Medford, N.J./Shawnee
2	David Schneider	G	Jr./Jr.	6-3	187	Phoenix, Ariz./Brophy Prep
4	Alex Smith	F	Sr./Jr.	6-5	250	Greenville, S.C./Oak Hill Academy (Va.)
15	Peter Stein	F	Sr./Sr.	6-9	240	Houston, Texas/Westbury Christian
22	Danny Sumner	G/F	Jr./Jr.	6-7	215	Fairfax, Va./Paul VI
25	John Treherne	G	Fr./Fr.	6-4	180	Chesapeake, Va./Norfolk Academy/Fork Union

\* must sit out the 2008-09 season as a transfer from Texas-San Antonio

# **HEAD COACH**

**Tony Shaver** Record at William and Mary Record overall

62-108 (.365)/Sixth season 420-229 (.647)/23rd season

# **ASSISTANT COACHES**

Ben Wilkins (North Carolina State, 2001) - Third Season Jamion Christian (Mt. St. Mary's, 2004) - First season Jonathan Holmes (North Carolina, 2003) - First season

# **DIRECTOR OF BASKETBALL OPERATIONS**

David Kontaxis (South Florida, 2000) - First season

# **PRONUNCIATION GUIDE**

Peter Stein	STYNE
John Treherne	Tree-hern

'08-09 TRIBE BASKETBALL

13



# TEAM

Played AP No. 1 team: at #1 Duke, L - 97-61, 12/30/91 Defeated team ranked 2-10 by AP: vs. #2 North Carolina, 78-75, 12/7/77

Defeated team ranked in the AP Top 25: vs. #2 North Carolina, 78-75, 12/7/77

Defeated A.P. top 25 on the road: at #8 West Virginia, 89-76, 3/3/61

# W&M INDIVIDUALS

Had a triple-double: Never

Had a double-double: David Schneider (15 pts., 11 rebs.) vs. George Mason, 1/14/09

Had 30-plus points and 10-plus rebounds: Danny Sumner (30 pts., 11 rebs.) vs. Navy, 11/22/08

Four players in double figures: David Schneider (16), Quinn Mc-Dowell (13), Chris Darnell (11) and Alex Smith (10) vs. Harvard, 12/31/08

Five players in double figures: Alex Smith (16), Danny Sumner (14), David Schneider (11), Sean McCurdy (10) and Peter Stein (10) vs. Haverford, 12/20/08

Six players in double figures: Todd Cauthorn (17), Thomas Roberts (14), Brendan Connor, Matt Verkey (13 each), Sean Duff (12), and David Cully (11) vs. Shenandoah, 12/22/92

Scored 30-39 points: Danny Sumner (30) and David Schneider (31) vs. Navy, 11/22/08

Scored 40-49 points: Jeff Cohen (49) vs. Richmond, 2/25/61 Two or more players score 20-29 points in the same game: David Schneider (23) and Danny Sumner (23) at Liberty, 11/29/08

Two or more players score 30-39 points in the same game: Danny Sumner (30) and David Schneider (31) vs. Navy, 11/22/08

Perfect at FT line (10 att.): Adam Hess (12-12) vs. VCU, 1/18/03 Perfect beyond 3-point line (5 att.): Never

Had 15-19 Rebounds: Adam Hess (15) at VCU, 2/25/02

Had 10 or more assists: Nick D'Antoni (11) at George Mason, 1/31/04

Had 6 or more steals: David Schneider (6) vs. Drexel, 2/20/08 Had 5 or more blocked shots: David Cully (10) vs. George Mason, 2/26/96

# **OPPONENT INDIVIDUALS**

Had a triple-double: Michael Anderson (10 pts., 11 rebs., 10 assts.), Drexel, 11/30/85

Had a double-double: Ben Finney (10 pts, 11 rebounds), vs. Old Dominion, 1/5/09

Four players in double figures: Anthony Smith (22), Seth Curry (21), Kyle Ohman (13) and Jesse Sanders (11) at Liberty, 11/29/08

Five players in double figures: Durell Vinson (27 pts.), Mark Porter (22), Jamal Smith (11), Joey Mundweiler (10) and James Ulrich (1), Wagner, 11/20/07

Six players in double figures: Vic Hamilton (24), Jonathan Kerner (16), Deron Rippey (14), Tim Basham (11), Othello Meadows (11), and Tony Parham (11), East Carolina, 2/14/96

Scored 30-39 points: Michael Deloach (32 pts.), Norfolk State, 11/19/08

Scored 40-49 points: Anton Gill (40 pts.), East Carolina, 1/19/94 Two or more players score 20-29 points in the same game: An-

thony Smith (22) and Seth Curry (21), at Liberty, 11/29/08 Perfect at FT line (10 att.): Bill Mayew (14-14), UNCW, 1/29/97 Had 15-19 Rebounds: Vladimir Kuljanin (19 Rebs.), at UNCW, 2/13/08

Had 10 or more assists: T.J. Carter (10), at UNCW, 2/13/08 Had 6 or more steals: Tramayne Hawthorne (6), Drexel, 1/23/08 Had 5 or more blocked shots: Greg Washington (7), at Hofstra 1/21/09

# **W&M FIELD GOAL SHOOTING**

Shot 50 percent or better: .574 at UNCW, 1/7/09 Shot 60 percent or better: .609 vs. Georgia State, 1/27/07 Shot 70 percent or better: .746 vs. Virginia Wesleyan, 2/1/84 Made 30-39 field goals: 33 vs. Haverford, 12/20/08 Made 40-49 field goals: 43 vs. George Mason, 2/27/95 Made 50 or more field goals: not since1986-87 Attempted 60-69 field goals: 60 vs. George Mason, 1/14/09 Attempted 70-79 field goals: 70 at Liberty, 11/29/08 Attempted 80-89 field goals: 84 vs. George Mason, 2/12/05 Attempted 90 or more field goals: not since1986-87

# **OPPONENT FIELD GOAL SHOOTING**

Shot 50 percent or better: .500, at George Mason, 2/27/08 Shot 60 percent or better: .614, Navy, 11/28/06 Shot 70 percent or better: .705, Navy, 3/8/85 Made 30-39 field goals: 34, vs. Navy, 11/22/08 Made 40-49 field goals: 40, George Mason, 2/27/95 Made 50 or more field goals: not since 1986-87 Attempted 60-69 field goals: 63, vs. Towson, 1/28/09 Attempted 70-79 field goals: 75, vs. Navy, 11/22/08 Attempted 80-89 field goals: 80, Kansas State, 11/11/06 Attempted 90 or more field goals: 94, George Mason, 2/27/95

# **W&M THREE-POINT SHOOTING**

Shot 50 percent or better: .667 (10-15) at James Madison, 1/30/08 Shot 60 percent or better: .667 (10-15) at James Madison, 1/30/08 Shot 70-79 percent: .750 vs. Old Dominion, 2/17/01 Made 10-14 3-point field goals: 13 at Liberty, 11/29/08 Made 15 or more 3-pt. field goals: 16 vs. George Mason, 1/24/96 Attempted 20-29 3-point field goals: 20 vs. Northeastern, 2/4/09 Attempted 30-39 3-point field goals: 34 vs. Navy, 11/22/08 Attempted 40-49 3-point field goals: 46 at Liberty, 11/29/08

# **OPPONENT THREE-POINT SHOOTING**

Shot 50 percent or better: .500 (13-26) vs. VCU, 12/6/08 Shot 60 percent or better: .615 (8-13) at Ohio, 11/16/08 Shot 70-79 percent: .750 vs. Richmond, 11/30/88 Shot 80 percent or better: .800 vs. Wake Forest, 2/4/91 Made 10-14 3-point field goals: 11 at UNCW, 1/7/09 Made 15 or more 3-point field goals: 17 at VCU, 2/19/03 Attempted 20-29 3-point field goals: 26 vs. Northeastern, 2/4/09 Attempted 30-39 3-point field goals: 31 at UNCW, 1/7/09

# **W&M FREE THROW SHOOTING**

Shot 80 percent or better: .875 (14-16) at UNCW, 1/7/09 Shot 90 percent or better: .938 (15-16) vs. HBU, 11/25/07 Shot 100 percent: 1.000 (13-13) at Drexel, 2/7/04 Made 20-29 free throws: 28 vs. Radford, 11/25/08



Made 30-39 free throws: 32 vs. Hartford, 11/19/04 Made 40 or more free throws: not since1964 Attempted 10 or fewer free throws: 9 at Drexel, 1/24/09 Attempted 30-39 free throws: 32 vs. Radford, 11/25/08 Attempted 40-49 free throws: 41 vs. Hartford, 11/19/04 Attempted 50-59 free throws: not since 1986-87 Attempted 60 or more free throws: not since1964

# **OPPONENT FREE THROW SHOOTING**

Shot 80 percent or better: .933 (14-15) vs. Northeastern, 2/4/09 Shot 90 percent or better: .933 (14-15) vs. Northeastern , 2/4/09 Shot 100 percent: 1.000 (17-17) vs. Old Dominion, 1/26/08 Made 20-29 free throws: 27 vs. James Madison, 1/10/09 Made 30-39 free throws: 31 vs. VCU, 1/10/07 Made 40 or more free throws: not since1964 Attempted 10 or fewer free throws: 9 vs. Harvard, 12/31/08 Attempted 30-39 free throws: 30 vs. James Madison, 1/10/09 Attempted 40-49 free throws: 42 at George Mason, 1/3/02 Attempted 50-59 free throws: not since 1986-87 Attempted 60 or more free throws: not since1964

# W&M SCORING

Scored 80 or more points: 83 vs. Haverford, 12/20/08 Scored 90 or more points: 99 vs. Navy, 11/22/08 Scored 100 or more points: 101 vs. Elon, 12/22/98 Scored 110 or more points: 116 vs. George Mason, 2/27/94

# **OPPONENT SCORING**

Scored 80 or more points: 90 at Liberty, 11/29/08 Scored 90 or more points: 102 vs. Navy, 11/22/08 Scored 100 or more points: 102 vs. Navy, 11/22/08 Scored 110 or more points: 127 at Virginia Tech, 1/29/73

# **W&M REBOUNDING**

Had 40 or more rebounds: 44 at Delaware, 1/17/09 Had 50 or more rebounds: 50 vs. Harvard, 11/31/08 Had 60 or more rebounds: 67 vs. Marymount, 11/29/95

# **OPPONENT REBOUNDING**

Had 40 or more rebounds: 42 at Hofstra, 1/21/09 Had 50 or more rebounds: 50 vs. Navy, 11/22/08 Had 60 or more rebounds: 60 at VMI, 2/10/65

# **W&M ASSISTS**

Had 20 or more assists: 23 vs. Haverford, 12/20/08 Had 30 or more assists: 33 vs. George Mason, 2/27/95

# **OPPONENT ASSISTS**

Had 20 or more assists: 20 at Wagner, 11/20/07 Had 30 or more assists: not since 1964

# **W&M BLOCKED SHOTS**

Had 10 or more blocked shots: 17 vs. George Mason, 2/26/96

OPPONENT BLOCKED SHOTS

Had 10 or more blocked shots: 13 vs. Drexel,1/5/06

# W&M STEALS

Had 10 or more steals: 10 vs. James Madison, 1/10/09 Had 15 or more steals: 16 vs. Haverford, 12/20/08

# **OPPONENT STEALS**

Had 10 or more steals: 12 vs. Georgia State, 1/31/09 Had 15 or more steals: 15 vs. Towson, 1/28/09

# MISCELLANEOUS

Two W&M PLAYERS HAD A DOUBLE-DOUBLE IN THE SAME GAME: Adam Hess (23 pts., 10 rebs.) and Zeb Cope (11 pts., 11 rebs.) vs. Towson, 3/5/04

W&M PLAYER LED THE TEAM IN POINTS, REBOUNDS AND ASSISTS IN THE SAME GAME: David Schneider (19 points, 6 rebounds, 5 assists) at George Mason, 2/27/08

# W&M PLAYED 20T: at Liberty, 11/29/08 (L, 74-80)

**W&M PLAYED 3OT:** vs. Navy, 11/22/08 (L, 99-102)

W&M PLAYED 4OT: Never

W&M SHOT 70 PERCENT FROM THE FLOOR IN A HALF: .727 (2nd Half 16-of-22) at UNCW, 1/7/09

W&M SHOT 60 PERCENT FROM THE FLOOR IN A HALF: .632 (12-of-19) (2nd half) vs. Norfolk State, 11/19/08

**W&M S**HOT LESS THAN **30** PERCENT FROM THE FLOOR IN A HALF: .251 (6-of-23) (1st Half) at Hofstra, 1/21/09

**W&M** Held an Opponent Below 10 percent shooting in a half: .091 (2-of-22) (1st Half) James Madison, 1/24/01

W&M Held an Opponent Below 20 percent shooting for the game: .197 (15-of-76), VMI, 1/17/96

**W&M** OVERCAME A DEFICIT IN THE FINAL FIVE MINUTES TO WIN A GAME: Overcame 48-41 deficit to win 58-57 (Georgia State, N, 3/7/08)

**W&M** OVERCAME A HALFTIME DEFICIT IN TWO CONSECUTIVE GAMES: Overcame 26-24 deficit to win 70-67 (James Madison, A, 1/30/08) Overcame 32-30 deficit to win 70-66 (UNCW, H, 2/2/08)

**W&M** OVERCAME A HALFTIME DEFICIT IN THREE CONSECUTIVE GAMES: Overcame 30-27 deficit to win 69-66 (James Madison, H, 1/9/08) Overcame 35-26 deficit to win 60-58 (Georgia State, A, 1/12/08) Overcame 34-22 deficit to win 55-53 (Northeastern, H, 1/16/08)



# TONY**SHAVER** Head Coach <sup>,</sup> Sixth Season at W&M

When Tony Shaver accepted the head coaching position at William and Mary in May of 2003, he set his sights on making the Tribe a winning program. Fast-forward five years and the two-time CAA Coach of the Year and National Mid-Major Coach of the Year finalist has led a revival of the Green and Gold program, and last season, took it to the brink of its first-ever CAA title and NCAA Tournament appearance. Despite all the recent success, Shaver's vision and intensity to win has not wavered.

"I do not want anyone to limit the vision of our program," Shaver said. "We expect our teams to win and the last two seasons have been exceptional steps toward where we know our program can be."

In 2007-08, William and Mary posted its first winning season in a decade finishing with a 17-16 ledger. In fact it was only the sixth time in school history that a Tribe team had won 17 or more contests. W&M also finished fifth in the league on the strength of a 10-8 CAA ledger. It marked only the second time in the Tribe's 23-year history in the CAA that it has won doubledigit games. Over the last two seasons, W&M ranks fifth in the league in conference wins with 18. The stat demonstrates the rising success of the Tribe program, given W&M won only 10 CAA games in Shaver's first three seasons at the helm.

In five seasons at the helm of the William and Mary men's basketball program, Tony Shaver has turned the William and Mary men's basketball program into a winner. Over the last two seasons, the program posted back-to-back 15-plus win seasons for the first time in a quarter of a century. The Tribe also put together consecutive seasons with a .500 or better record for the first time in 23 years.

Shaver was voted the 2008 CAA Coach of the Year by the league's media, coaches and sports information directors. The Shaver-led Tribe punctuated the honor by reeling off three-straight last-second wins on its way to the CAA Championship Game. Included in the run was a 56-54 win over regular season champion and No. 1 seed VCU in the semifinals. W&M won three contests to get to the championship game, matching the program's victory total in the tournament from the previous 22 years. As a result of the title game appearance, W&M had its first-ever national televised game and made its first appearance on ESPN.

The Tribe accomplished numerous other milestones during the historic 2007-08 season. W&M established not only school records, but CAA marks for 3-pointers made (257) and attempted (755) in a season. The Tribe also bettered the school standard for 3-pointers per game (7.79), double-digit 3-point efforts in a season (9) and consecutive double-digit 3-point shooting performances (5). Shaver engineered a quartet of double-digit comebacks for the Tribe in 2008, including three straight in wins over James Madison (1/9), at Georgia State (1/12) and against Northeastern (1/16). It marked the first time in school history W&M overcame two-straight double-digit second-half deficits, let alone three. The Tribe's 16-point second-half comeback at Georgia State was the largest deficit that W&M overcame on the road in 15 years. Shaver also reached a coaching milestone of his own on December 31, 2007, winning his 400th collegiate coaching game as the Tribe defeated Fairfield, 71-50, at Kaplan Arena.

W&M demonstrated its mettle as a winning team with not only its ability to overcame deficits, but also with being able to win close games. The Tribe won more than half its games (nine) when trailing at the half. W&M also won nine games by four or fewer points this season, bettering the total (six) from Shaver's first four seasons at the helm of the program. The Tribe put together a six-game CAA winning streak from Jan. 5 through Jan. 23, which marked only the third such league winning streak in Tribe history. Shaver also guided the Tribe to four straight CAA road wins in 2008. It equaled the program's longest CAA mark and was the second-longest single-season road winning streak in school history.

In 2006-07, Shaver earned CollegeInsider.com Colonial Athletic Association Coach of the Year honors after guiding the Tribe to a 15-15 record. It marked just the second time in the last 20 years W&M had won 15 games.



Shaver also led his troops to eight wins during the tough CAA portion; only the third time the Tribe has accomplished that feat. Another telling stat of the progression of the program was the four CAA road victories, highlighted by a 67-63 win over 2006 Final Four participant George Mason. In Shaver's first four seasons, W&M had won only three road affairs.

The 2006-07 season brought about a change in styles for the 31st W&M head coach. After spending much of his career coaching an up-tempo offense, featuring a trapping defense, Shaver switched over to a more perimeter-oriented attack last season. The Tribe offensive scheme now spreads the floor and relies on spacing, effective perimeter shooting and players reading and reacting to teammates' cuts and motion. Defensively, W&M employs a plethora of defensive systems to throw off opposing offenses.

The new style led to the Tribe ranking among the top 50 in the country in 3-point field goal defense as well as holding its opponents to 64.2 points per game, the best mark since the 1997-98 season. The College also established school records for 3-point field goals made and 3-point field goals attempted. The success of the new approach was never more evident than in the Tribe's Feb. 14 victory over eventual National Invitational Tournament participant Drexel, 60-47, in Williamsburg. It was the lowest point production for Drexel in four seasons, and marked the highest ranked team, in terms of RPI, that W&M had defeated since 2001.

There have been individual successes as well for the Green and Gold under Shaver's reign. On five occasions, a W&M player has been named All-CAA under Shaver, while another four have been named to the CAA All-Rookie Team. 2004 graduate Adam Hess, currently playing professionally in France, became the first player in school history to lead the CAA in scoring. An outstanding student and athlete, Hess was named the CAA Male Scholar-Athlete of the Year (for all sports) and was a First-Team Academic All-American and all-conference selection as a senior. Corey Cofield was voted the 2004 CAA Rookie of the Year, leading all freshmen in the league in points, rebounds and field goal percentage. W&M players have also enjoyed success in the classroom under Shaver, as on 10 occasions a Tribe player has been named to the CAA All-Academic team over the last five seasons, including a program-high thee in 2007 and 2008. This past season, junior David Schneider garnered the third CAA Men's Basketball Scholar-Athlete of the Year award under Shaver.

In total, four former W&M athletes who played under Shaver have gone on to or will shortly begin professional careers overseas. Hess is currently playing his second season for Artland in the German Bundesliga. He spent last season in France after earning Second-Team All-Bundesliga honors with Artland in 2007. Fellow 2004 graduate Zeb Cope is in his sixth professional season overseas and third in France. He is playing in the French Pro A League with JDA Dijon Bourgogne. Adam Payton, a 2007 graduate of W&M, completed his first season in 2008 with BC Boncourt in Switzerland and signed with Lille Metropole in the French N1 League. Laimis Kisielius, who graduated last season, will begin his professional career in Europe in the fall. **PLAYER PROFILE: STEVEN HESS** 



6 vs. Radford (11/25/08)

3 vs. Radford (11/25/08)

9 at Georgia State (1/12/08)

4 at Georgia State (1/12/08)

5 vs. Haverford (12/20/08)

6 at Georgia State (1/12/08)

1 vs. Fairfield (12/31/07)

at Drexel (1/24/09)

2, 8 times, most recently at Drexel (1/24/09)

1 at N.C. State (11/15/07)

Season 2. three times, most recently

None

SINGLE-GAME HIGHS

POINTS

Season Career

Season

Career

Season

Career

Season Career

Season

FREE THROWS

FREE THROW ATTEMPTS

Career

Career

FIELD GOALS

FIELD GOAL ATTEMPTS

**3-POINT FIELD GOALS** 

**3-POINT FIELD GOAL ATTEMPTS** 

JR. - F - 6-10 - 235 - CHARLOTTE, N.C./GASTON DAY



# NOTES

Appeared in 16 games as a sub in the low post ... Has connected on all six of his free throw attempts this season ... Played a season-high 16 minutes at Drexel and finished with four points and a career-high tying two blocked shots ... Turned in a solid all-around game with four points and a season-high four rebounds in only eight minutes of action at Delaware ... Blocked a career-high two shots, while also pulling down a pair of rebounds and adding a two-handed dunk at UNCW ... Saw a season-high 11 minutes off the bench against ODU and provided solid defense, while pulling down two boards, registering a steal and tallying an assist ... Pulled down a season-best four rebounds against Haverford ... Hit his first two free throws of the season against South Carolina State ... Provided a much needed spark off the bench with six points and three rebounds in the victory over Radford ... Helped W&M on a 9-0 second half run to put the game away with back-to-back offensive putbacks ... Connected on his only field goal attempt at Penn State, finishing with two points.

																	Season	2, three times, most recently
																	_	at Drexel (1/24/09)
				1	HESS' 2008	-09 GAN	E-BY-GAI	AE STATIS	STICS								Career	5 vs. Montreat (12/22/07)
Date	Opp	Min	FG-A	Pct	3FG-A	Pct	FT-A	Pct	O-D	Tot	PF	Α	то	в	s	Pts		· · · ·
N14	at Penn State	5	1-1	1.000	0-0	.000	0-0	.000	0-0	0	1	0	1	0	0	2	REBOUNDS	
N16	at Ohio	4	0-1	.000	0-0	.000	0-0	.000	0-0	0	0	0	2	0	0	0	Season	4 at Delaware (1/17/09)
N19	Norfolk State						DNP										00000	· · · · · · · · · · · · · · · · · · ·
N22	Navy	4	0-0	.000	0-0	.000	0-0	.000	0-0	0	1	0	0	0	0	0		4 vs. Haverford (12/20/08)
N25	Radford	8	3-3	1.000	0-0	.000	0-0	.000	2-1	3 1	4 0	0 0	1 0	0 0	1	6 2	Career	6 at Georgia State (1/12/08)
N28	vs. S. Carolina St.	3	0-0	.000	0-0	.000	2-2	1.000	0-1	1	0	0	0	0	0	2		
N29	at Liberty						DNP			-	-						Assists	
D2	at Loyola (Chicago)	1	0-0	.000	0-0	.000	0-0	.000	0-0	0	0	0	1	1	0	0	Season	1, three times, most recently
D6	VCU						DNP					~	~	•	~	•		at UNCW (1/7/09)
D20	Haverford	4	0-5	.000	0-0	.000	0-0	.000	3-1	4	1	0	0	0	0	0	Career	2 at Georgia State (1/12/08)
D31 J3	Harvard at Northeastern						DNP DNP										Career	2 at Georgia State (1/12/00)
J5	Old Dominion	11	0-0	.000	0-0	.000	0-0	.000	1-1	2	1	1	0	0	1	0		
J7	at UNCW	6	1-1	1.000	0-0	.000	0-0	.000	1-1	2	2	1	1	2	0	0	STEALS	
J10	James Madison	9	1-1	.500	0-0	.000	0-0	.000	0-0	2	1	0	0	0	1	2 2	Season	1 vs. Old Dominion (1/5/09)
J14	George Mason	5	0-0	.000	0-0	.000	0-0	.000	0-0	ő	Ó	õ	Ő	ŏ	ò	0	Career	2, 5 times, most recently
J17	at Delaware	8	1-1	1.000	0-0	.000	2-2	1.000	1-3	4	õ	ŏ	õ	õ	ŏ	4		at George Mason (2/27/08)
J21	at Hofstra	2	0-0	.000	0-0	.000	0-0	.000	0-0	ò	ŏ	ŏ	ĭ	ŏ	ŏ	ò		J ( )
J24	at Drexel	16	1-1	1.000	0-0	.000	2-2	1.000	0-0	Ō	Ō	Ō	1	2	Ō	4	BLOCKED S	SHOTS
J28	Towson	2	0-0	.000	0-0	.000	0-0	.000	0-0	0	1	0	0	0	0	0	Season	2 at Drexel (1/24/09)
J31	Georgia State	7	1-2	.500	0-0	.000	0-0	.000	0-0	0	0	1	1	1	0	2	Season	
F4	Northeastern	2	1-1	1.000	0-0	.000	0-0	.000	0-1	1	0	0	0	0	0	2		2 at UNCW (1/7/09)
F7	at VCU																Career	2 at Drexel (1/24/09)
F11	UNCW																	2 at UNCW (1/7/09)
F14	at James Madison																	
F18	at Towson																MINUTES	
F21	ESPN BracketBuste	ers															Season	16 at Drexel (1/24/09)
F25	at Old Dominion																	1 vs. James Madison (1/9/08)
F28	Drexel																Career 2	

# HESS' CAREER STATISTICS

Season	G-GS	Min-Avg	FG-A	Pct	3FG-A	Pct	FT-A	Pct	OR-DR	Reb-Avg	PF-FO	Α	то	Blk	St	Pts-Avg
2006-07	23-0	141-6.1	9-17	.529	0-0	.000	7-16	.438	4-18	22-1.0	28-1	5	11	6	2	25-1.1
2007-08	28-0	246-8.8	23-40	.575	0-3	.000	9-16	.563	15-43	58-2.1	31-1	7	23	5	12	55-2.0
2008-09	16-0	95-5.9	9-17	.529	0-0	.000	6-6	1.000	8-8	16-1.0	10-0	4	8	6	2	24-1.5
Career	67-0	475-7.1	41-74	.554	0-3	.000	22-38	.579	27-69	96-1.4	69-2	16	42	17	16	104-1.6

HESS' C	CAA STAT	ISTICS														
Season	G-GS	Min-Avg	FG-A	Pct	3FG-A	Pct	FT-A	Pct	OR-DR	Reb-Avg	PF-FO	Α	то	Blk	St	Pts-Avg
2006-07	13-0	74-5.7	4-5	.800	0-0	.000	0-1	.000	1-10	11-0.8	16-1	4	6	4	2	8-0.6
2007-08	14-0	163-11.6	16-24	.667	0-1	.000	3-5	.600	7-28	35-2.5	17-0	4	16	3	11	35-2.5
2008-09	9-0	66-7.3	5-7	.714	0-0	.000	4-4	1.000	3-5	8-0.9	5-0	3	3	5	2	14-1.6
Career	36-0	294-8.2	25-36	.694	0-1	.000	7-10	.700	11-43	54-1.5	38-1	11	25	12	15	57-1.6



# SINGLE-GAME HIGHS

SIN	GLE-GAME HIGHS
Points Season Career	10 vs. JMU (1/10/09) 10 vs. JMU (1/10/09)
FIELD GOA Season Career	Ls 4 vs. JMU (1/10/09) 4 vs. JMU (1/10/09)
FIELD GOA Season Career	L ATTEMPTS 7 vs. Mason (1/14/09) 7 vs. JMU (1/10/09) 7 vs. Mason (1/14/09)
Garcer	7 vs. Mason (1/14/09) 7 vs. JMU (1/10/09)
3-POINT FI Season	ELD GOALS 1, seven times, most recently vs. Georgia State(1/31/09)
Career	1, seven times, most recently vs. Georgia State(1/31/09)
<b>3-Роінт F</b> i Season	ELD GOAL Аттемртs 2, 9 times, most recently vs. Georgia State(1/31/09)
Career	2, 9 times, most recently vs. Georgia State(1/31/09)
FREE THRO	MC
Season Career	4 at UNCW (1/7/09) 4 at UNCW (1/7/09)
FREE THRO	W ATTEMPTS
Season	4, three times, most recently
-	at UNCW (1/7/09) 4, three, most recently
Career	
	at UNCW (1/7/09)
REBOUNDS	
Season	9 at Delaware (1/17/09)
Career	9 at Delaware (1/17/09)
Assists	· · · · · · · · · · · · · · · · · · ·
Season	5, three times, most recently vs. Towson (1/28/09)
Career	5, three times, most recently
	vs. Towson (1/28/09)
STEALS	
Season	2, four times, most recently
	at Drexel (1/24/09)
Career	2, four times, most recently at Drexel (1/24/09)
BLOCKED S	внотя
Season	1, six times, most recently
Correct	vs. Northeastern (2/4/09)
Career	1, six times, most recently vs. Northeastern (2/4/09)
	vo. Normedoterri (2/4/03)
MINUTES	21 va Tawaan (1/00/00)
Season	31 vs. Towson (1/28/09)

# KENDRIX**brown** FR. - G - 6-3 - 205 - NORFOLK. N.C./NORVIEW

# NOTES

Started each of the Tribe's last six games, leading W&M in assists in four of those contests ... Had three assists against both Delaware and Hofstra, before tallying four at Drexel ... Pulled down a career-best nine rebounds at Delaware ... Equalled a career high with five assists ... Finished with seven points, including a 3-point field goal, against Mason ... Scored a career-high 10 points with six rebounds against James Madison ... Led the Tribe with two steals against the Dukes ... Turned in a solid all-around game at UNCW, finishing with seven points, including a perfect 4-of-4 from the free throw line, while also providing the College with a good defensive effort ... Drew the defensive assignment of All-Ivy League guard Jeremy Lin in W&M's win over Harvard and held him to just nine points on 3-of-12 from the floor and 1-of-4 from 3-point range after Lin entered the game averaging 18.6 points per game and shooting averages of 51.9 percent from the floor and 48.8 percent from 3-point range ... Missed the College's game against Haverford with illness ... Led W&M in rebounding with six all on the defensive glass at Loyola (Chicago) ... Dished out a team-high four assists compared to just one turnover to go along with five rebounds against South Carolina State ... Played 30 minutes and turned in an impressive all-around stat line against the Spartans with eight points, four rebounds, three assists and two steals ... Dished out a team-high five assists and pulled down six rebound with his first collegiate blocked shot against Navy ... Limited NSU's leading scorer Corey Lyons to just seven points on 2-of-11 from the floor and 1-of-7 from 3-point range on the defensive end ... A key reserve coming off the bench in the first two games of the season, averaging 12.5 minutes per game ... Scored his first two collegiate points on a pull jumper in the second half against Penn State ... At Ohio, led W&M with five assists compared to zero turnovers in a career-high 18 minutes of action ... Added three rebounds and a steal against the Bobcats.

Jui	1001	· · · · ·	, 11000110001111																		
		at l	JNCW (1/7/09)								AME-BY-G										
_				Date		Min	FG-A	Pct	3FG-A	Pct	FT-A	Pct	O-D	Tot	PF		то	В	S	Pts	
	BOUNDS			N14	at Penn State	7	1-1	1.000	0-0	.000	0-0	.000	0-0	0	2	õ	1	0	1	2	
	ason	9 at Dela	ware (1/17/09)	N16	at Ohio	18	0-2	.000	0-0	.000	0-1	.000	2-1	3	1	5	0	0	1	0	
Cai	reer	9 at Dela	ware (1/17/09)		Norfolk State	30	3-5	.600	1-2	.500	1-4	.250	0-4	4	1	3	3	0	2	8	
					Navy Radford	29 24	0-0 1-4	.000 .250	0-0 0-1	.000 .000	1-2 0-0	.500	2-4 0-4	6	4	5	5	1	0	1	
	SISTS				vs. S. Carolina Si		1-4	.250	1-2	.000	0-0	.000	0-4 2-3	4 5	2	4	0	0	0	2 3	
Sea	ason		, most recently		at Liberty	L. 25 23	0-3	.200	0-2	.000	0-0 1-2	.000	2-3 0-4	5 4	2	4	3	0	1	3	
			wson (1/28/09)		at Loyola (Chicag		3-6	.500	1-2		0-0	.000	0-4	4 6	2	1	0	0	0	7	
Cai	reer		, most recently	• D6	VCU	23	1-5	.200	0-0	.000	0-0	.000	2-1	3	4	2	3	0	2	2	
		vs. To	wson (1/28/09)	D20	Haverford	20	1-0	.200	0-0	.000	DNP	.000	2-1	0	-	2	0	0	2	2	
					Harvard	21	0-3	.000	0-0	.000	3-4	.750	2-3	5	0	2	2	1	0	3	
	EALS			J3	at Northeastern	7	1-2	.500	1-2		0-0	.000	0-0	õ	1	ō	1	0 0	Õ	3	
Sea	ason		, most recently	J5	Old Dominion	7	0-1	.000	0-0	.000	0-0	.000	1-1	2	1	Õ	0	1	1	õ	
_			rexel (1/24/09)	J7	at UNCW	19	1-1	1.000	1-1	1.000	4-4	1.000	0-1	1	1	1	1	0	0	7	
Ca	reer		, most recently	J10	James Madison	22	4-7	.571	0-1	.000	2-2	1.000	3-3	6	2	0	1	0	2	10	
		at D	rexel (1/24/09)	J14	George Mason	22	3-7	.429	1-2	.500	0-0	.000	1-2	3	2	0	1	0	1	7	
_					at Delaware	27	1-3	.333	0-1	.000	2-2	1.000	3-6	9	3	3	1	0	1	4	
	OCKED S				at Hofstra	21	1-1	.500	0-0	.000	0-0	.000	0-0	0	3	3	1	0	0	2	
Sea	ason	· ·	, most recently		at Drexel	21	1-3	.333	0-2	.000	0-0	.000	0-2	2	2	4	3	0	2	2	
_			astern (2/4/09)		Towson	31	0-3	.000	0-2	.000	1-2	.500	0-1	1	3	5	5	1	0	1	
Ca	reer	· ·	, most recently	• J31	Georgia State	28	2-5	.400	1-2	.500	1-1	1.000	0-1	1	2	1	0	0	0	6	
		vs. Northe	astern (2/4/09)	• F4	Northeastern at VCU	24	0-2	.000	0-1	.000	0-0	.000	0-1	1	2	3	0	1	1	0	
				F7 F11	UNCW																
	UTES			F11	at James Madiso	n															
	ason		wson (1/28/09)	F14	at Towson	11															
Cai	reer	31 vs. To	wson (1/28/09)	F21	ESPN BracketBu	sters															
				F25	at Old Dominion	01010															
				F28	Drexel																
_																					-
]	BROV	vn's care	ER STATIST	ICS																	
\$	Seasor	n G-GS	Min-Avg	FG-A	Pct 3FG-	A Po	t F	T-A	Pct	OR-DR	Reb-A	vg	PF-FO	Α	то	Blk	St	Р	ts-Av	g	
2	2008-09		448-21.3	24-69	.348 7-23			õ-24	.667	18-48	66-3.		42-0	44	32	6	16		71-3.4		
(	Career	21-14	448-21.3	24-69	.348 7-23	3.30	16	6-24	.667	18-48	66-3.	.1	42-0	44	32	6	16	7	71-3.4		

### **BROWN'S CAA STATISTICS** Season G-GS Min-Avg FG-A Pct 3FG-A Pct FT-A Pct OR-DR Reb-Avg PF-FO A то Blk St Pts-Avg 2008-09 12-7 252-21.0 15-40 .375 .286 10-11 .909 22 44-3.7 4-14 10-19 29-2.4 26-0 17 3 10 Career 12-7 252-21.0 15-40 .375 4-14 .286 10-11 .909 10-19 29-2.4 26-0 22 17 3 10 44-3.7

Career

**PLAYER PROFILES: DAVID SCHNEIDER** 

DAVID SCHNEIDER Ir. - G - 6-3 - 187 - Phoenix, Ariz,/Brophy Prep 2

# SINGLE-GAME HIGHS

31 vs. Navy (11/22/08)

31 vs. Navy (11/22/08)

9 vs. Navy (11/22/08)

9 vs. Navy (11/22/08)

23 at Liberty (11/29/08)

23 vs. Navy (11/22/08)

23 at Liberty (11/29/08)

23 vs. Navy (11/22/08)

7 at Liberty (11/29/08)

7 vs. Navy (11/22/08) 7 at Liberty (11/29/08)

7 vs. Navy (11/22/08)

23 at Liberty (11/29/08)

23 at Liberty (11/29/08)

8 vs. Radford (11/25/08)

10 at Old Dominion (1/5/08)

9 vs. Northeastern (2/4/09)

POINTS

Career

Career

Season

Career

Season

Career

Season

Career

Season

Career

Season

FREE THROWS

FREE THROW ATTEMPTS

Season

FIELD GOALS

FIELD GOAL ATTEMPTS

3-POINT FIELD GOALS

3-POINT FIELD GOAL ATTEMPTS

### NOTES

Ranks in the top 10 in the CAA at 14.0 points per game ... Ranks second in the CAA in free throw percentage, while ranking third in 3-pointers made per game ... Ranks 26th nationally in free throw percentage and 81st in 3-pointers made per game (as of Feb. 5) ... Led W&M in scoring on eight occasions ... Moved into fourth on the W&M career 3-pointers made list against Hofstra ... Recorded his first career double-double with 15 points and 11 rebounds against George Mason ... Knocked down five 3-pointers on four occasions this year, including the most recent contest against ODU ... Earned Liberty Thanksgiving Classic All-Tournament team honors, averaging 22.5 points per game at the event, while connecting on 12 3-pointers over the two games ... Set a W&M record with 23 3-pointers attempted against Liberty and knocked down a career-high tying seven ... Tied a career-high with seven assists vs. Liberty ... Required stitches on two cuts and lost a tooth, diving out of bounds at the end of the first half to save the ball for W&M vs. Liberty, but returned to score a game-high 23 points, including the game-tying 3-pointer with 22.4 seconds remaining in regulation ... Hit on a career-best 8-of-8 from the free throw line against Radford ... Registered a season-high four steals against the Highlanders ... Erupted for a career-best 31 points on 7-of-15 from 3-point range to go along with four assists compared to zero turnovers in 48 minutes against Navy ... His 15 3-pointers attempted were a Kaplan Arena record ... Fouled out of his first career game at Ohio and had a teambest three steals ... Currently has the second-best assists-to-turnover ratio in W&M history at 1.89 (249/132) and the fourth-most minutes per game (33.0) in W&M history ... Ranks fourth in W&M history in career 3-pointers made (160) and third in career 3-pointers attempted (500) ... Ranks third in career 3-pointers made per game (2.0) ... Holds the ninth-best career assist per game total (3.11) and is 15th in total career assists with 249 ... Holds the ninth-best steals per game mark (1.39) and the 15th highest steals total (111) in school history ... Ranks sixth in W&M career free throw percentage (.807) ... Named CAA Men's Basketball Scholar Athlete of the Year as a sophomore in 2008 and garnered CAA All-Academic First-Team honors and CAA All-Championship accolades as well.

																Career	12 at Old Dominion (1/5/08)
			ccui	NEIDER'S 2	000-00	CAME-DV	CAMECT	ATICTICS									
Date Opp	Min	FG-A	Pct	3FG-A	Pct	FT-A	Pct	O-D	Tot	PF	А	то	в	s	Pts	REBOUND	S
• N14 at Penn State	31	3-12	.250	2-10	.200	1-2	.500	0-0	0	2	<b>7</b>	1	0	0	9	Season	11 vs. George Mason (1/14/09)
• N16 at Ohio	18	1-4	.250	1-2	.500	2-2	1.000	1-1	2	5	Ó	2	Ő	3	5	Career	11 vs. George Mason (1/14/09)
N19 Norfolk State	34	5-12	.417	3-7	.429	7-8	.875	0-1	1	4	6	3	1	2	20		
N22 Navy	48	9-23	.391	7-15	.467	6-6	1.000	0-3	3	4	4	õ	0	3	31	Assists	
N25 Radford	38	3-12	.250	2-8	.250	8-8	1.000	0-0	Ō	0	6	Ō	Ō	4	16	Season	7 at Liberty (11/29/08)
<ul> <li>N28 vs. S. Carolina St.</li> </ul>	35	6-11	.545	5-8	.625	5-7	.714	0-5	5	3	4	1	0	1	22	Career	7, four times, most recently
<ul> <li>N29 at Liberty</li> </ul>	45	7-23	.304	7-23	.304	2-2	1.000	1-4	5	4	7	1	0	0	23	Career	
D2 at Loyola (Chicago)	) 26	0-7	.000	0-6	.000	2-2	1.000	0-0	0	4	2	3	0	1	2		at Liberty (11/29/08)
• D6 VCU	34	4-14	.286	2-8	.250	0-0	.000	2-2	4	0	4	2	0	0	10		
<ul> <li>D20 Haverford</li> </ul>	29	4-11	.364	3-9	.333	0-0	.000	0-4	4	0	5	1	0	2	11	STEALS	
D31 Harvard	39	6-13	.462	2-5	.400	2-2	1.000	1-4	5	2 2	3	1	0	0	16	Season	4 vs. Mason (1/14/09)
<ul> <li>J3 at Northeastern</li> </ul>	29	1-8	.125	0-3	.000	0-0	.000	1-1	2		2	2	0	2	2		4 vs. Radford (11/25/08)
J5 Old Dominion	32	5-11	.455	5-9	.556	2-3	.667	0-3	3	2	0	2	0	0	17	Career	6 vs. Drexel (2/20/08)
J7 at UNCW	29	5-10	.500	2-4	.500	5-5	1.000	0-4	4	3	0	1	0	0	17		
J10 James Madison	35	3-16	.188	1-12	.083	4-5	.800	2-1	3	3	2	0	1	2	11	BLOCKED	SHOTS
J14 George Mason	34	6-15	.400	1-9	.111	2-2	1.000	3-8	11	4	2	2	0	4	15	Season	1 vs. JMU (1/10/09)
J17 at Delaware	34	3-14	.214	0-7	.000	0-0 6-8	.000	0-4 0-2	4	4	0	2 0	0 0	1	6	000000	1 vs. Norfolk State (11/19/08)
J21 at Hofstra • J24 at Drexel	28 38	4-11 7-14	.364 .500	4-8 3-5	.500 .600	0-8 0-0	.750 .000	0-2 1-1	2	5 2	2	0	0	2	18 17	Career	1, three times, most recently
J28 Towson	30	7-14	.500	3-5	.000	DNP	.000	1-1	2	2	2	0	0	1	17	Career	vs. JMU (1/10/09)
• J31 Georgia State	26	3-12	.250	1-8	.125	1-1	1.000	0-2	2	4	1	0	0	1	8		vs. Jivio (1/10/09)
• F4 Northeastern	38	4-12	.333	3-9	.333	7-9	.778	2-1	2 3	0	4	4	Ő	2	18		
F7 at VCU	00	7-12	.000	0-0	.000	1-5	.110	2-1	0	0	-	-	0	2	10	MINUTES	
F11 UNCW																Season	48 vs. Navy (11/22/08)
F14 at James Madison																Career	48 vs. Navy (11/22/08)
F18 at Towson																	
F21 ESPN BracketBust	ers																
F25 at Old Dominion																	
F28 Drexel																	

# SCHNEIDER'S CAREER STATISTICS

Season	G-GS	Min-Avg	FG-A	Pct	3FG-A	Pct	FT-A	Pct	OR-DR	Reb-Avg	PF-FO	Α	то	Blk	St	Pts-Avg
2006-07	26-24	786-30.2	60-186	.323	42-141	.298	49-73	.671	22-69	91-3.5	64-0	69	48	0	24	211-8.1
2007-08	33-32	1140-34.5	95-280	.339	64-184	.348	106-124	.855	37-111	148-4.5	77-0	124	56	1	56	360-10.9
2008-09	21-20	700-33.3	89-265	.336	54-173	.312	62-72	.861	14-51	65-3.1	57-2	56	28	2	31	294-14.0
Career	80-76	2636-33.0	244-731	.334	160-500	.320	217-269	.807	73-231	304-3.8	197-2	249	132	3	111	865-10.8

# SCHNEIDER'S CAA STATISTICS

Season	G-GS	Min-Avg	FG-A	Pct	3FG-A	Pct	FT-A	Pct	OR-DR	Reb-Avg	PF-FO	Α	то	Blk	St	Pts-Avg
2006-07	17-15	521-30.6	41-126	.325	27-96	.281	30-45	.667	17-46	63-3.7	41-0	42	27	0	12	139-8.2
2007-08	18-18	627-34.8	51-143	.357	30-94	.319	57-68	.838	18-63	81-4.5	42-0	60	26	0	34	189-10.5
2008-09	11-10	347-31.5	45-137	.328	22-82	.268	27-33	.818	11-29	40-3.6	29-1	18	15	1	15	139-12.6
Career	46-43	1505-32.7	137-406	.337	79-272	.290	114-146	.781	46-138	184-4.0	112-1	118	67	1	61	467-10.2



SINGLE-GAME HIGHS	
POINTS           Season         14 vs. Radford (11/25/08)           Career         16 vs. Montreat (12/22/07)	
FIELD GOALSSeason5 vs. Harvard (12/31/08)Career7 vs. Montreat (12/22/07)	
FIELD GOAL ATTEMPTS           Season         7 vs. Harvard (12/31/08)           7 at Penn State (11/14/08)           Career         11 vs. Montreat (12/22/07)           11 at Wagner (11/20/07)	
3-POINT FIELD GOALS           Season         2, three times, most recently at Liberty (11/29/08)           Career         2, five times, most recently at Liberty (11/29/08)	
3-POINT FIELD GOAL ATTEMPTS           Season         6 at Penn State (11/14/08)           Career         6 at Penn State (11/14/08)	
FREE THROWSSeason8 vs. Radford (11/25/08)Career8 vs. Radford (11/25/08)	
FREE THROW ATTEMPTSSeason9 vs. Radford (11/25/08)Career9 vs. Radford (11/25/08)	_
REBOUNDS Season 8 vs. Georgia State(1/31/09) Career 9 at Hampton (12/29/07) 9 vs. Houston Baptist (11/25/07)	
Assists Season 6 vs. Norfolk State (11/19/08) Career 6 vs. Norfolk State (11/19/08)	
STEALS           Season         1, five times, most recently at Hofstra (1/21/09)           Career         2 vs. VMI (12/20/07)	
BLOCKED SHOTS Season 2 at Ohio (11/16/08) Career 2, five times, most recently at Ohio (11/16/08)	

# **CHRISDARNELL** Sr. - F - 6-9 - 230 - Stafford, VA./North Stafford



# NOTES

Started 12 of his 19 games played this season ... Pulled down eight rebounds off the bench against Georgia State ... Returned to the Tribe lineup after missing games against Old Dominion, UNCW and James Madison due to injury ... Finished with 10 points and six rebounds off the bench at Delaware ... Led the Tribe in rebounding in three straight games against Radford, South Carolina State and Liberty with seven rebounds in each contest ... Has pulled down five or more rebounds in 10 games this season ... Was 5-of-7 from the floor, including a pair of dunks in finishing with 11 points and seven rebounds against Harvard ... Turned in a nice all-around game with eight points and five rebounds against VCU ... Knocked down two 3-pointers for the second time in three games against Liberty and finished with eight points and four assists before fouling out ... Turned in his best game of the season in the win over Radford, finishing with 14 points and a game-high seven rebounds ... Was 2-of-3 from 3-point range, tying a career-best for treys made in a game, while establishing career marks connecting on 8-of-9 from the charity stripe .... Totaled five rebounds and knocked down his first two free throws of the season against Navy ... Led W&M in assists (6) and rebounds (6) in the season-opening win over Norfolk State ... His assist total was a career-high compared to just two turnovers ... Equaled his career high with two 3-point field goals against Penn State ... Finished with three assists and a steal against the Nittany Lions as well ... Finished with four points, all in the second half, at Ohio ... Tied a career-high with two blocked shots vs. the Bobcats ... Had an impressive follow-up dunk over a pair of Ohio defenders off a missed jumper in the second half.

1/25/08)																	_
1/25/08)				DAI	RNELL'S 20	08-09 G	AME-BY-0	GAME STA	TISTICS								
	Date Opp	Min	FG-A	Pct	3FG-A	Pct	FT-A	Pct	O-D	Tot	PF	Α	то	в	s	Pts	
	N14 at Penn State	29	2-7	.222	2-6	.333	0-0	.000	1-1	2	3	3	1	0	1	6	
1/31/09)	<ul> <li>N16 at Ohio</li> </ul>	20	2-3	.667	0-1	.000	0-0	.000	2-1	3	0	0	4	2	0	4	
2/29/07)	<ul> <li>N19 Norfolk State</li> </ul>	31	1-3	.333	0-2	.000	0-0	.000	1-5	6	3	6	2 3	0	0	2	
1/25/07)	<ul> <li>N22 Navy</li> </ul>	39	1-3	.333	0-1	.000	2-2	1.000	2-3	5 7	3	1		0	0	4	
1/20/01 )	<ul> <li>N25 Radford</li> </ul>	31	2-5	.400	2-3	.667	8-9	.889	3-4		3	3 2	1	0	1	14	
	<ul> <li>N28 vs. S. Carolina St.</li> </ul>	24	1-4	.250	1-4	.250	0-0	.000	3-4	7	1	2	1	0	0	3	
	<ul> <li>N29 at Liberty</li> </ul>	37	2-4	.500	2-4	.500	2-2	1.000	3-4	7	5	4	0	1	1	8	
1/19/08)	D2 at Loyola (Chicago)	13	0-2	.000	0-2	.000	0-0	.000	1-1	2 5 5	1	0	0	0	0	0	
1/19/08)	D6 VCU	24	3-4	.750	0-1	.000	2-2	1.000	1-4	5	1	2	0	0	0	8	
ŕ	<ul> <li>D20 Haverford</li> </ul>	21	2-5	.400	0-2	.000	0-0	.000	1-4	5	3	4	3	1	1	4	
	<ul> <li>D31 Harvard</li> </ul>	24	5-7	.714	0-0	.000	1-1	1.000	2-5	7	2	2	3	0	0	11	
recently	<ul> <li>J3 at Northeastern</li> </ul>	23	0-3	.000	0-1	.000	0-0	.000	1-2	3	3	0	1	0	0	0	
	J5 Old Dominion						DNP										
1/21/09)	J7 at UNCW						DNP										
2/20/07)	J10 James Madison						DNP			-				-			
	J14 George Mason	13	0-2	.000	0-1	.000	4-4	1.000	1-1	2	0	0	2	0	0	4	
	J17 at Delaware	19	3-7	.429	0-2	.000	4-4	1.000	4-2	6	4	0	3	0	0	10	
1/16/08)	J21 at Hofstra	22	1-4	.250	0-2	.000	0-0	.000	0-2	2 3	2 0	0	1	1	1	2	
1	J24 at Drexel	10	0-3	.000	0-1	.000	0-1	.000	1-2		0	0	0	0	0	0	
recently	J28 Towson	8	0-1	.000	0-0	.000	0-0	.000	0-1	1	1	1	1	0	0	0	
1/16/08)	J31 Georgia State	20	2-4	.500	0-0	.000	1-2	.500	4-4	8	4	0	2	0	1	5	
	F4 Northeastern	20	1-3	.333	0-0	.000	2-2	1.000	1-3	4	2	3	1	0	0	4	
	F7 at VCU																
1/22/08)	F11 UNCW F14 at James Madison																
1/22/08)	F14 at James Madison																
<i>III 22/00)</i>	F21 ESPN BracketBuste																
	F21 ESPN Brackerbuste	15															
	F28 Drexel																
	F20 DIEXEI																_
o T I T I O	TIGO																

# DARNELL'S CAREER STATISTICS

39 vs. Navy (11

39 vs. Navy (11

Season	G-GS	Min-Avg	FG-A	Pct	3FG-A	Pct	FT-A	Pct	OR-DR	Reb-Avg	PF-FO	Α	то	Blk	St	Pts-Avg
2005-06	21-1	237-11.3	23-60	.383	4-18	.222	5-8	.625	14-32	46-2.2	5-0	13	13	3	3	55-2.6
2006-07	28-2	292-10.4	20-52	.385	4-14	.286	8-18	.444	12-37	49-1.8	31-0	18	20	5	4	52-1.9
2007-08	33-13	742-22.5	55-138	.399	10-45	.222	25-34	.735	36-86	122-3.7	55-1	45	50	12	9	145-4.4
2008-09	19-12	428-22.5	28-74	.378	7-33	.212	26-29	.897	32-54	85-4.5	41-1	31	29	5	6	89-4.7
Career	101-28	1699-16.8	126-324	.389	25-110	.227	63-89	.708	94-208	302-3.0	132-2	107	113	25	21	341-3.4

# DARNELL'S CAA STATISTICS

Season	G-GS	Min-Avg	FG-A	Pct	3FG-A	Pct	FT-A	Pct	OR-DR	Reb-Avg	PF-FO	Α	то	Blk	St	Pts-Avg
2005-06	15-1	174-11.6	16-47	.340	2-13	.154	5-8	.625	12-23	35-2.3	3-0	9	10	3	3	39-2.6
2006-07	16-0	167-10.4	11-30	.367	2-10	.200	7-13	.538	7-21	28-1.8	19-0	8	6	2	2	31-1.9
2007-08	18-4	396-22.0	18-63	.286	4-24	.167	15-22	.682	13-46	59-3.3	32-0	24	30	5	6	55-3.1
2008-09	9-2	159-17.7	10-31	.323	0-8	.000	13-15	.867	13-21	34-3.8	17-0	6	11	1	2	33-3.7
Career	58-7	896-15.4	55-171	.322	8-55	.145	40-58	.690	45-111	156-2.7	71-0	47	57	11	13	158-2.7

MINUTES Season

Career

20



IR. - F - 6-5 - 250 - GREENVILLE, S.C./OAK HILL (VA.)

# NOTES

Date Opp N14 at Penn State

Navy

VCU

Radford

at Liberty

N16

N19 N22

N25

N28

N29

D2

D6

at Ohio Norfolk State

vs. S. Carolina St.

at Loyola (Chicago)

After missing the first nine games of the season, has made a significant impact on the Tribe rotation ... Played a season-high 21 minutes against James Madison and finished with six points on a pair of conventional 3-point plays and seven rebounds ... Was a perfect 4-of-4 from the floor, including a 3-pointer in the win over UNCW, finishing with nine points in 13 minutes of action ... In just 12 minutes of action finished with 10 points and seven rebounds in the win over Harvard ... Connected on a career-best 6-of-7 from the free throw line against the Crimson ... Scored a game-high and career-high tying 16 points in just 16 minutes of action against the Fords ... Shot a perfect 6-of-6 from the field, including a 3-pointer ... Spent the Summer of 2007 with the Panamanian National Team, playing at the Pan American Games as well as the FIBA Americas Championship.

SMITH'S 2008-09 GAME-BY-GAME STATISTICS

FT-A

DNP

DNP DNP

DNP

DNP

DNP

DNP

DNP

DNP

Pct

O-D

Pct

Pct

3FG-A

Min

FG-A



	10		NIBE		110166	18/1	66			-											
	102	-09 1	RIRE	R	ASKE	TRA	11			2	1									2	nt VCU, 2/7/09
Ca	reer	46-8	537-11		57-123	.463	3	4-13	.308	52-74	.703	57-72	2	129-		60-1	15	38	5	6	170-3.7
_	08-09	10-4	106-10		10-28	.357		2-5	.400	9-15	.600	11-1(	)	21-2		8-0	3	5	0	1	31-3.1
	07-08	1-1	10-10.		0-3	.000		0-0	.000	1-2	.500	1-1	т	2-2		0-0	1	0	0	0	1-1.0
	)6-07	18-2	260-14		33-63	.40		2-7	.286	29-37	.784	35-34		69-3		35-0	9	22	3	3	97-5.4
Sea	AITH'S <u>ason</u> 05-06	5 CAA ST G-GS 17-1	ATISTI <u>Min-Av</u> 160-9.	/g	<b>FG-A</b> 14-29	Pc1		<b>FG-A</b> 0-1	Pct	<b>FT-A</b> 13-20	Pct .650	<b>OR-D</b> 10-2		<b>Reb-</b> 37-2		<b>PF-FC</b> 17-1	) <b>A</b> 2	<b>TO</b>	Blk 2	<b>St</b> 3	Pts-Avg 41-2.4
Ca	reer	73-12	876-12	.0	109-228	.478	3	6-20	.300	85-128	.641	88-11	8	206-	2.8	106-2	20	64	16	15	309-4.2
200	08-09	12-4	134-11	.2	18-39	.462	2	3-6	.500	18-27	.667	17-1	5	32-2		11-0	3	6	0	3	57-4.8
	07-08	4-1	48-12.	0	7-22	.318	3	1-4	.250	3-7	.429	7-4	-	11-2	2.8	5-0	1	1	2	1	18-4.5
200	06-07	30-4	442-14	.7	61-116	.526	6	2-9	.222	41-59	.695	48-59	9	107-	3.6	65-1	12	36	8	7	165-5.5
200	05-06	27-3	252-9.		23-51	.45		0-1	.000	23-35	.657	16-40		56-2		25-1	4	21	6	5	69-2.6
	AITH'S ason	S CAREE G-GS	R STAT Min-Av		ICS FG-A	Pci	t 3	FG-A	Pct	FT-A	Pct	OR-D	R	Reb-	Avg	PF-FC	) A	то	Blk	St	Pts-Avg
F11 F14 F18 F21 F25	UNCW at Jame at Towso ESPN B	es Madison on BracketBuste Dominion	ers														:	<b>И</b> імитеs Season Career	24		vs. JMU (1/10/09) laware (1/13/07)
J21 J24 J28 J31 F4 F7	at Delay at Hofst at Drexe Towson Georgia Northea at VCU	ra el i State	16 2 8 5	0-3 1-4 0-0 0-4 0-2	.250 .000 .000 .000	1-2 0-0 0-0 0-1	.500 .500 .000 .000 .000	0-0 0-0 1-2 0-0 DNP	.000 .000 .500 .000	0-3 0-0 2-0 1-0	3 0 2 1	0 0 2 0 0 0 0 0 1 1		1 0 0 0	0 0 0 0	0 2 0 3 0 0 0 1 0 0		BLOCKED Season Career			es, most recently Drexel (2/14/07)
D31 J3 • J5 • J7 • J10 • J14 J17	Harvard at North Old Don at UNC James M George at Delay	eastern ninion W Vadison Mason	12 11 16 13 21 7 7	2-5 1-2 1-4 4-4 2-3 1-2 0-3	.400 .500 .250 1.000 .667 .500 .000	0-0 0-0 1-1 0-0 0-0 0-0	.000 .000 .000 1.000 .000 .000 .000	6-7 0-2 4-6 0-0 2-2 0-1 2-2	.857 .000 .667 .000 1.000 .000 1.000	5-2 1-1 1-1 4-3 1-0 0-1	7 2 2 7 1	2 0 1 1 1 0 1 1 2 0 0 0 0 0		1 0 1 1 0	0 0 0 0 0 0	$\begin{array}{ccc} 0 & 10 \\ 0 & 2 \\ 0 & 6 \\ 0 & 9 \\ 1 & 6 \\ 0 & 2 \end{array}$	:	Steals Season Career	2 vs 2, thre	s. Have ee time	erford (12/20/08) es, most recently erford (12/20/08)
D6 D20	VCU Haverfo	rd	16	6-6	1.000	1-1	1.000	DNP 3-5	.600	1-3	4	1 0		0	0	2 16		Career			minion (2/24/07)

PF

Tot

TO B S

Α



SO. - G - 6-2 - 185 - MEDFORD, N.J./SHAWNEE



# NOTES

Returned to the Tribe after sitting out the last two seasons ... A key reserve for the College at the guard position ... Scored six or more points off the bench in seven games this season ... Equalled his career high with eight points on 3-of-5 from the floor and 2-of-3 from 3-point range against Georgia State ... Tallied six points on 2-of-3 from the floor and 1-of-2 from 3-point range in 22 minutes against Towson ... Scored seven points off the bench at Delaware ... Led the Tribe in assists for the third time this season with three at UNCW ... Connected on 3-of-4 from the field, including a 3-pointer in wins over Harvard and Haverford ... Dished out a team-best four assists compared to one turnover in 21 minutes off the bench against South Carolina State ... Topped the Tribe with five assists against Navy ... Had an assist-to-turnover ratio of 5-to-1 in 33 minutes against the Midshipmen to go along with a steal and a blocked shot ... Two of his assists against the Midshipmen came on each of the College's last second game-tying 3pointers at the end of regulation and in the second OT period ... One of three Tribe players with eight points against Norfolk State ... Drilled a pair of 3-pointers against the Spartans and added three rebounds and his first career blocked shot ... Was the first player off the W&M bench at Penn State and has averaged 13.5 minutes per game off the bench ... Scored six first-half points, including W&M's first four of the game to get the Green and Gold started against Ohio ... Tallied his first collegiate steals in W&M's game at Penn State.

TS	McFADDEN'S 2008-09 GAME-BY-GAME STATISTICS																
ur times, most recently	Date	Орр	Min	FG-A	Pct	3FG-A	Pct	FT-A	Pct	O-D	Tot	PF	Α	то	в	s	Pts
Georgia State(1/31/09) ur times, most recently	N14	at Penn State	10	0-0	.000	0-0	.000	0-0	.000	0-0	0	1	0	1	0	1	0
Georgia State(1/31/09)	N16	at Ohio	17	3-6	.500	0-1	.000	0-1	.000	0-0	0	0	0	1	0	0	6
Seorgia State(1751703)	N19	Norfolk State	16	3-5	.600	2-4	.500	0-0	.000	0-3	3	1	0	4	1	0	8
	N22	Navy	33	2-7	.286	1-4	.250	0-0	.000	0-2	2	1	5	1	1	1	5
lorfolk State (11/19/08)	N25	Radford	18	0-3	.000	0-1	.000	1-2	.500	0-2	2	0	0	1	0	0	1
lorfolk State (11/19/08)	N28	vs. S. Carolina St.	21	1-6	.167	0-3	.000	0-0	.000	1-1	2	1	4	1	0	1	2
101101K State (11/19/08)	N29	at Liberty	16	0-2	.000	0-2	.000	0-0	.000	1-1	2	2	2	4	0	0	0
	D2	at Loyola (Chicago)	12	1-3	.333	0-1	.000	0-0	.000	0-1	1	0	2	1	0	1	2
5 vs. Navy (11/22/08)	D6	VCU	5	0-1	.000	0-0	.000	0-0	.000	0-0	0	0	0	2	0	0	0
5 vs. Navy (11/22/08)	D20	Haverford	17	3-4	.750	1-2	.500	0-0	.000	1-1	2	1	1	2	0	1	7
5 VS. Navy (11/22/00)	D31	Harvard	19	3-4	.750	1-1	1.000	0-0	.000	0-1	1	1	0	3	0	0	7
	J3	at Northeastern	5	0-0	.000	0-0	.000	0-0	.000	0-0	0	0	0	0	0	0	0
8 times, most recently	J5	Old Dominion	12	1-3	.333	0-1	.000	0-0	.000	1-0	1	0	1	0	0	1	2
at Delaware (1/17/09)	J7	at UNCW	11	1-1	1.000	0-0	.000	0-0	.000	0-2	2	0	3	1	0	1	2
8 times, most recently	J10	James Madison	4	0-1	.000	0-0	.000	0-0	.000	0-0	0	0	0	0	0	0	0
at Delaware (1/17/09)	J14	George Mason	9	0-2	.000	0-1	.000	0-0	.000	0-1	1	1	0	0	0	0	0
at Delaware (1/1//00)	J17	at Delaware	13	3-7	.429	1-4	.250	0-2	.000	0-1	1	1	0	0	0	1	7
	J21	at Hofstra						DNP									
1 vs. Navy (11/22/08)	J24	at Drexel	15	1-5	.200	1-4	.250	0-0	.000	1-1	2	1	1	0	0	0	3
lorfolk State (11/19/08)	J28	Towson	22	2-3	.667	1-2	.500	1-2	.500	0-0	0	1	1	2	0	0	6
1 vs. Navy (11/22/08)	J31	Georgia State	19	3-5	.600	2-3	.667	0-2	.000	0-2	2	2	1	3	0	0	8
lorfolk State (11/19/08)	F4	Northeastern						DNP									
	F7	at VCU															
	F11	UNCW															
33 vs. Navy (11/22/08)	F14	at James Madison															
33 vs. Navy (11/22/08)	F18	at Towson															
00 101 Haty (1122.00)	F21	ESPN BracketBuste	ers														
	F25	at Old Dominion															
	F28	Drexel															
NO CAREER CTAT		0															
N'S CAREER STAT	ISTIC	8															
GS Min-Avg	FG-A	Pct 3FG-A	Pct	: F	Г-А	Pct (	OR-DR	Reb-A	vg l	PF-FO	Α	то	Blk	St	Р	ts-Avg	1

Season	G-GS	Min-Avg	FG-A	Pct	3FG-A	Pct	FT-A	Pct	OR-DR	Reb-Avg	PF-FO	Α	то	Blk	St	Pts-Avg
2008-09	20-0	294-14.7	27-67	.403	10-34	.294	2-9	.222	5-19	24-1.2	14-0	21	27	2	8	64-3.2
Career	20-0	294-14.7	27-67	.403	10-34	.294	2-9	.222	5-19	24-1.2	14-0	21	27	2	8	64-3.2
			TICC													
McFAD	den's c	CAA STATIS	TICS													
-	DEN'S C <b>g-gs</b>	CAA STATIS Min-Avg	TICS FG-A	Pct	3FG-A	Pct	FT-A	Pct	OR-DR	Reb-Avg	PF-FO	А	то	Blk	St	Pts-Avg
MCFAD <u>Season</u> 2008-09				<b>Pct</b> .407	<b>3FG-A</b> 5-15	Pct .333	<b>FT-A</b> 1-6	<b>Pct</b> .167	<b>OR-DR</b> 2-7	<b>Reb-Avg</b> 9-0.9	<b>PF-FO</b> 6-0	<b>A</b> 7	<b>TO</b> 8	Blk 0	<b>St</b> 3	<b>Pts-Avg</b> 28-2.8

POINTS Season 8 vs. Georgia State(1/31/09) 8 vs. Norfolk State (11/19/08)

### 8 vs. Georgia State(1/31/09) Career 8 vs. Norfolk State (11/19/08) FIELD GOALS 3, five times, most recently vs. Georgia State(1/31/09) Season

SINGLE-GAME HIGHS

Career	3, five times, most recently vs. Georgia State(1/31/09)

FIELD GOAL	
Season	7 at Delaware (1/17/09)
	7 vs. Navy (11/22/08)
Career	7 at Delaware (1/17/09)
	7 vs. Navy (11/22/08)
3-POINT FIE	ID GOALS
Season	2 vs. Georgia State(1/31/09)
	2 vs. Norfolk State (11/19/08)
Career	2 vs. Georgia State(1/31/09)
	2 vs. Norfolk State (11/19/08)
	- ·
	LD GOAL ATTEMPTS
Season	4, four times, most recently
	at Drexel (1/24/09)

0000011	at Drexel (1/24/09)
Career	4, four times, most recently at Drexel (1/24/09)
FREE THROWS	
Season	1 vs. Towson (1/28/09)
	1 vs. Radford (11/25/08)
Career	1 vs. Towson (1/28/09)
	1 vs. Radford (11/25/08)
FREE THROW A	TTEMPTS

FREE THROW	ATTEMPTS
Season	<ol> <li>four times, most recen vs. Georgia State(1/31/0</li> </ol>
Career	2, four times, most recen vs. Georgia State(1/31/0
REBOUNDS Season	3 vs. Norfolk State (11/19/0
Career	3 vs. Norfolk State (11/19/0
Assists	
Season	5 vs. Navy (11/22/0
Career	5 vs. Navy (11/22/0
STEALS	
Season	1, 8 times, most recen at Delaware (1/17/0
Career	1. 8 times, most recen

1 vs. No

1 vs. No

3

3

BLOCKED SHOTS Season

Career

MINUTES Season

Career

MAITIMCFADDEN

**PLAYER PROFILE: PETER STEIN** 



16 at Loyola (III.) (12/2/08)

23 vs. Delaware (1/2/08)

6 at Loyola (III.) (12/2/08)

8 vs. Delaware (1/2/08)

10 at Hofstra (1/21/09)

at Hofstra (1/21/09)

at UNCW (2/13/08)

3 vs. Navy (11/22/08)

5 vs. Hofstra (2/6/08)

6 vs. Radford (11/25/08)

6 at Delaware (1/17/09)

Career 8 vs. James Madison (1/28/06)

10, four times, most recently

1, five times, most recently

2, four times, most recently

vs. Northeastern (2/4/09)

SINGLE-GAME HIGHS

POINTS

Season

Career

Season

Career

Season

Career

Season

Career

Season Career

Season

Season

FREE THROWS

FREE THROW ATTEMPTS

FIELD GOALS

FIELD GOAL ATTEMPTS

3-POINT FIELD GOALS

3-POINT FIELD GOAL ATTEMPTS

PETERSTEIN

SR. - F - 6-9 - 240 - HOUSTON TEXAS/WESTBURY CHRISTIAN

# 15

# NOTES

Started 20 of 22 games this season ... Leads W&M in charges taken at 21 ... Came off the bench to lead the Tribe with eight rebounds to go along with eight points ... Had an impressive defensive performance at UNCW, finishing with three charges taken and a pair of blocked shots ... Dished out a career-high five assists to go along with eight rebounds, all defensive, against Harvard ... Tallied his third double-digit scoring effort with 10 points on 5-of-7 shooting vs. Haverford ... Pulled down a career-high tying 11 rebounds vs. VCU and narrowly missed a double-double with nine points ... Scored a season-high 16 points on 6-of-8 shooting from the floor to go along with a perfect 4-of-4 effort from the free throw line at Loyola (Chicago) ... Added five rebounds and three assists against the Ramblers ... Battled Radford's large front line and finished with eight points and three assists, while also turning in another solid defensive performance ... Was a career-best 6-of-6 from the free throw line as a career-best 6-of-6 from the free throw line assists against the Ramblers ... Battled foul trouble against Navy and finished with 11 points and four rebounds ... Played a season-high 32 minutes against Norfolk State ... Turned in a solid all-around game vs. NSU with eight points and six rebounds, while drawing two charges ... Hit his first 3-pointer of the season against the Spartans ... Held returning All-Big Ten player Jamelle Cornley to just 4-of-11 shooting from the floor at Penn State ... Finished with eight points, five rebounds and three assists against the Nittany Lions.

															6 vs. Radford (11/25/08)
															Career 11 vs. James Madison (1/28/06)
			S	TEIN'S 2008-09 GA	ME-BY-G	AME STAT	ISTICS								
Date Opp	Min	FG-A	Pct	3FG-A Pct	FT-A	Pct	O-D	Tot	PF	Α	то	в	S	Pts	-
<ul> <li>N14 at Penn State</li> </ul>	31	3-9	.333	0-2 .000	2-2	1.000	1-4	5	3	3	4	0	2	8	REBOUNDS
<ul> <li>N16 at Ohio</li> </ul>	17	0-3	.000	0-1 .000	2-2	1.000	0-3	3	3	1	1	1	1	2	Season 11 vs. VCU (12/6/08)
<ul> <li>N19 Norfolk State</li> </ul>	32	3-6	.500	1-1 1.000	1-2	.500	2-4	6	2	1	1	0	0	8	Career 11 vs. VCU (12/6/08)
<ul> <li>N22 Navy</li> </ul>	28	4-8	.500	1-3 .333	2-4	.500	0-4	4	5	1	3	0	1	11	11 at Northeastern (2/9/08)
N25 Radford	20	1-3	.333	0-1 .000	6-6	1.000	1-1	2	4	3	2	0	1	8	
<ul> <li>N28 vs. S. Carolina St.</li> </ul>	20	1-2	.500	0-1 .000	0-0	.000	0-3	3	4	0	2	0	0	2	Assists
<ul> <li>N29 at Liberty</li> </ul>	26	0-0	.000	0-0.000	0-0	.000	3-1	4	3	0	5	1	0	0	
D2 at Loyola (Chicago)		6-8	.750	0-0 .000	4-4	1.000	3-2	5	2	3	1	1	0	16	Season 5 vs. Harvard (12/31/08)
• D6 VCU	28	3-7	.429	0-0 .000	3-8	.375	6-5	11	2	1	3	0	0	9	Career 5 vs. Harvard (12/31/08)
D20 Haverford	21	5-7	.714	0-1 .000	0-0	.000	0-2	2	0	2	1	1	3	10	
D31 Harvard	24	2-2	1.000	0-0 .000	0-0	.000	0-8	8	3	5	2	1	0	4	STEALS
• J3 at Northeastern	29	2-4	.500	0-0.000	2-2	1.000	1-3	4	4	1	2	0	0	6	Season 3 vs. Haverford (12/20/08)
J5 Old Dominion	26	1-6	.167	0-1 .000	0-1	.000	1-3	4	3	1	3	1	1	2	Career 5 vs. UNC Wilmington (2/2/08)
J7 at UNCW	28	2-5	.400	0-0 .000 1-1 1.000	0-0	.000	1-1	2 4	3	2 2	0	2 0	0	4	
J10 James Madison	19	3-5 0-6	.600 .000	1-1 1.000 0-1 .000	0-0	.000. 000.	2-2 1-4		5	2	4	0	0	0	<b>D</b>
<ul> <li>J14 George Mason</li> <li>J17 at Delaware</li> </ul>	28 23	0-6 1-6	.000	0-1 .000	0-1 2-6	.000	2-3	5 5	∠ 3	4	3	0	0	4	BLOCKED SHOTS
• J21 at Hofstra	23 29	3-10	.300	0-1 .000	2-6 0-0	.000	2-3 3-3	5 6	0	2	2	1	1	4 6	Season 2 at UNCW (1/7/09)
• J24 at Drexel	17	1-3	.333	1-1 1.000	0-0	.000	3-3 1-1	2	4	1	2	Ó	0	3	Career 2, seven times, most recently
• J28 Towson	28	2-6	.333	0-0 .000	0-0	.000	2-2	4	3	3	2	0	1	4	at UNCW (1/7/09)
J31 Georgia State	20	0-1	.000	0-0 .000	0-2	.000	0-2	2	0	0	3	0	Ó	0	
F4 Northeastern	24	3-4	.750	1-2 .500	1-2	.500	3-5	8	3	1	2	ő	1	8	MINUTES
F7 at VCU	27	0-4	.100	1-2 .000	1-2	.500	0-0	0	0		2	0		0	
F11 UNCW															Season 32 vs. Norfolk State (11/19/08)
F14 at James Madison															Career 36 at Drexel (1/23/08)
F18 at Towson															
F21 ESPN BracketBust	ers														
F25 at Old Dominion															
F28 Drexel															

# STEIN'S CAREER STATISTICS

Season	G-GS	Min-Avg	FG-A	Pct	3FG-A	Pct	FT-A	Pct	OR-DR	Reb-Avg	PF-FO	Α	то	Blk	St	Pts-Avg
2005-06	25-3	371-14.8	41-71	.577	0-6	.000	19-32	.594	19-30	49-2.0	44-1	18	33	4	9	101-4.0
2006-07	30-26	634-21.1	68-119	.571	9-26	.346	26-45	.578	29-68	97-3.2	83-2	35	49	15	11	171-5.7
2007-08	33-31	813-24.6	106-200	.530	11-32	.344	38-58	.655	63-94	157-4.8	113-7	50	69	12	23	261-7.9
2008-09	22-21	531-24.1	46-111	.414	5-18	.278	25-43	.581	33-66	99-4.5	61-2	38	50	7	13	122-5.5
Career	110-81	2347-21.3	259-497	.521	25-82	.305	108-178	.607	144-258	402-3.7	301-12	140	200	38	55	655-6.0

# STEIN'S CAA STATISTICS

Season	G-GS	Min-Avg	FG-A	Pct	3FG-A	Pct	FT-A	Pct	OR-DR	Reb-Avg	PF-FO	Α	то	Blk	St	Pts-Avg
2005-06	17-1	270-15.9	28-51	.549	0-5	.000	18-30	.600	16-19	35-2.1	31-1	13	24	4	6	74-4.4
2006-07	18-17	404-22.4	47-86	.547	8-21	.381	12-19	.632	14-42	56-3.1	53-2	23	27	10	8	114-6.3
2007-08	18-16	468-26.0	63-117	.538	8-24	.333	23-31	.742	29-57	86-4.8	66-3	30	48	8	15	157-8.7
2008-09	12-11	276-23.0	21-63	.333	3-8	.375	8-23	.381	23-34	57-4.8	32-1	19	28	4	5	53-4.4
Career	65-45	1428-22.0	159-317	.502	19-58	.328	61-103	.592	82-152	231-3.6	182-7	85	127	25	33	398-6.1



# SINGLE-GAME HIGHS

POINTS	
Season	19 vs. Northeastern (2/4/09
Career	19 vs. Northeastern (2/4/09
FIELD GOA	LS
Saacon	6 four times most recentl

Season	6, four times, most recently
	vs. Northeastern (2/4/09)
Career	6, four times, most recently
	vs. Northeastern (2/4/09)

	vo. Northodotorn (2/ // 00
FIELD GOA	AL ATTEMPTS
Season	10 vs. Northeastern (2/4/09
Career	10 vs. Northeastern (2/4/09
3-POINT F	IELD GOALS
Season	3 vs. Towson (1/28/09
Career	3 vs. Towson (1/28/09

3-POINT FIELD	GOAL ATTEMPTS
Season	4 vs. JMU (1/10/09)
	4 at Loyola (III.) (12/2/08)
Career	4 vs. JMU (1/10/09)

# 4 at Loyola (III.) (12/2/08) FREE THROWS

Season	6 vs. Northeastern (2/4/09)
	6 vs. JMU (1/10/09)
Career	6 vs. Northeastern (2/4/09)
	6 vc IMLL (1/10/00)

# FREE THROW ATTEMP

Season	8 vs. JMU (1/10/09)	
Career	8 vs. JMU (1/10/09)	
REBOUNDS		
Season	10 vs. Harvard (12/31/08)	
Career	10 vs. Harvard (12/31/08)	
Assists		
Season	4 at Liberty (11/29/08)	
Career	4 at Liberty (11/29/08)	
STEALS		
Season	3 vs. Haverford (12/20/08)	
Career	3 vs. Haverford (12/20/08)	
BLOCKED S	Shots	
Season		
Career		
MINUTES		
Season	36 vs. Northeastern (2/4/09)	
	36 at Liberty (11/29/08)	

# QUINN**McDOWELL**



# FR. - G/F - 6-5 - 195 - MASON, OHIO/ARCHBISHOP MOELLER

# NOTES

3)

Named CAA Rookie of the Week on Jan. 5 ... Over the last 13 games, ranks second on the team at 10.9 points per game, while leading the squad at 5.5 rebounds per game, while shooting 56.8 percent from the floor and 42.3 percent from 3-point range ... Started each of the Tribe's last six games and ranks second on the team with 12.2 points per game to go along with a team-high 5.8 boards per contest ... Connected on 10-of-16 from 3-point range over the last six games ... Scored a career-best 19 points on 6-of-10 shooting, including a perfect 6-of-6 from the free throw line, in the Tribe's upset win over Northeastern ... Led W&M in rebounding a team-high six times, including nine against Georgia State ... Bettered his career-high with 16 points on 6-of-7 from the floor and a perfect 3-of-3 from 3point range against Towson ... Earned the start at Delaware and narrowly missed his second career double-double with 15 points and nine rebounds ... Knocked down a pair of 3-pointers against he Blue Hens ... Led the Tribe bench in scoring and rebounding on 10 occasions ... Tallied six double-digit scoring performances off the bench ... Poured in 12 points on 6-of-7 shooting from the floor at UNCW ... Tallied his first career double-double with 13 points and 10 rebounds, both career highs, in the College win over Harvard ... Became the first W&M freshman since Corey Cofield, who won CAA Rookie of the Year, in 2004 to register a double-double ... Led the Tribe with eight rebounds against Haverford to go along with a career-best three steals, while adding nine points, including a 5-of-7 effort from the free throw line ... Earned his first collegiate start vs. VCU ... Turned in a hard-nosed effort against Liberty with 11 points and a career-high seven rebounds to go along with four assists ... Pulled W&M even in the first OT period with a minute remaining on a 3-pointer from the right side vs. the Flames ... Scored 13 points on 6-of-9 shooting and added five rebounds in a career-best 30 minutes against Navy ... Knocked down a 3-pointer from the right side with 2.2 seconds remaining to send the Navy game to a third overtime ... Pulled down four rebounds as a reserve at Ohio to go along with his first career double-digit scoring performance of 11 points ... Canned his first career 3-pointer from the right wing to give W&M its first lead late in the first half against the Bobcats.

REE THRO	W ATTEMPTS						Mc	DOWELL'	S 2008-	09 GA	ME-BY-	GAME S	TATISTICS								
Season	8 vs. JMU (	(1/10/09)	Date	Opp	Min	FG-A	Pct	3FG-		ct	FT-A	Pct	O-D	Tot	PF	Α	то	в	s	Pts	
Career	8 vs. JMU (	(1/10/09)	N14	at Penn State	12	2-2	1.000	0.			1-1	1.000	1-1	2	0	1	0	0	õ	5	
			N16	at Ohio	25	4-6	.667	1.	2.50	00	2-2	1.000	1-3	4	0	0	1	0	1	11	
REBOUNDS			N19	Norfolk State	16	0-2	.000	0-	2 .00	0C	2-2	1.000	0-2	2	1	0	2	0	0	2	
Season	10 vs. Harvard (12	2/21/00)	N22	Navy	30	6-9	.667	1.	2.50	0C	0-0	.000	1-4	5	3	1	1	0	0	13	
			N25	Radford	12	1-2	.500	1.			0-0	.000	0-1	1	2	1	2	0	0	3	
Career	10 vs. Harvard (12	2/31/08)	N28	vs. S. Carolina St.	23	4-6	.667	0-			1-1	1.000	1-2	3	2	0	1	0	1	9	
			N29	at Liberty	36	4-9	.444	1.			2-3	.667	5-2	7	1	4	0	0	0	11	
Assists			D2	at Loyola (Chicago)		3-9	.333	1.			0-0	.000	2-2	4	1	0	0	0	0	7	
Season	4 at Liberty (1	1/29/08)	• D6	VCU	24	0-3	.000	0-			1-2	.500	1-2	3	0	2	0	0	1	1	
Career	4 at Liberty (1		D20	Haverford	20	2-4	.500	0-			5-7	.714	4-4	8	0	2	0	0	3	9	
541001	i di Liberty (i	1120/00)	D31	Harvard	31	5-9	.556	0-			3-3	1.000	3-7	10	1	1	3	0	0	13	
-			J3	at Northeastern	27	4-5	.800	0-			4-4	1.000	1-3	4	0	1	1	0	2	12	
STEALS			J5	Old Dominion	33	3-5	.600	0.			1-1	1.000	2-1	3	1	0	3	0	0	7	
Season	3 vs. Haverford (12	2/20/08)	J7	at UNCW	32	6-7	.857	0-			0-0	.000	0-3	3	1	1	2	0	1	12	
Career	3 vs. Haverford (12	2/20/08)	J10	James Madison	32	1-9	.111	0-			6-8	.750	3-2	5	3	1	1	0	1	8	
			J14	George Mason	25	3-6	.500	1.			1-2	.500	1-2	3	0	1	2	0	0	8	
BLOCKED S	HOTS		• J17 • J21	at Delaware at Hofstra	28	5-6 3-6	.833 .500	2· 1·			3-3 1-1	1.000	5-4 0-2	9 2	2	0	0	0	0	15 8	
Season					32	3-0 4-9		2			0-2	.000	0-2 1-4	2	2	3	2	0	2	-	
			• J24 • J28		29 29	4-9 6-7	.444 .857	3.			1-2	.500	2-4	6	4	0 0	2	0	0	10 16	
Career				Georgia State	33	2-5	.400	1.			0-0	.000	0-9	9	1	2	0	0	1	5	
			• F4	Northeastern	36	6-10	.400	1.			6-6	1.000	0-9	4	3	2	3	0	1	19	
VINUTES			F7	at VCU	50	0-10	.000	1.	.0 .00	55	0-0	1.000	0-4	-	5	0	5	0		13	
Season	36 vs. Northeastern	(2/4/09)	F11	UNCW																	
	36 at Liberty (1	1/29/08)	F14	at James Madison																	
Career	36 vs. Northeastern		F18	at Towson																	
Jurcer	36 at Liberty (1		F21	ESPN BracketBust	ers																
	So at Liberty (1	1/29/00)	F25	at Old Dominion																	
			F28	Drexel																	
																					-
MCD	OWELL'S CAREE	ER STAT	ISTIC	S																	
Seasor	n G-GS Min-	-Avg	FG-A	Pct 3FG-A	Pct	: F1	Г-А	Pct	OR-I	DR	Reb-A	vg	PF-FO	Α	то	Blk	St	P	ts-Av	g	
-																					

### Season G-G 2008-09 22-7 593-27 0 74-136 544 16-42 381 40-50 .800 34-68 102-4 6 31-0 22 27 0 15 204-9.3 22-7 593-27.0 0 204-9.3 Career 74-136 .544 16-42 .381 40-50 .800 34-68 102-4.6 31-0 22 27 15 MCDOWELL'S CAA STATISTICS 3FG-A Pct Blk G-GS OR-DR PF-FO St Season Min-Avg FG-A Pct Pct FT-A Reb-Avg Α TO Pts-Avg 2008-09 12-7 360-30.0 43-78 .551 11-24 .458 24-31 .774 16-40 56-4.7 20-0 11 17 0 10 121-10.1 12-7 360-30.0 Career 43-78 .551 11-24 .458 24-31 .774 16-40 56-4.7 20-0 11 17 0 10 121-10.1

Career

PLAYER PROFILE: DANNY SUMNER



# DANNY**SUMNER** Ir. - F - 6-7 - 215 - FAIRFAX, VA./PAUL VI



# SINGLE-GAME HIGHS

# POINTS Season 30 vs. Navy (11/22/08) 30 vs. Navy (11/22/08) Career FIELD GOALS 11 vs. Navy (11/22/08) Season 11 vs. Navy (11/22/08) Career FIELD GOAL ATTEMPTS 22 at Liberty (11/29/08) Season 22 vs. Navy (11/22/08) Career 22 at Liberty (11/29/08) 22 vs. Navy (11/22/08) 3-POINT FIELD GOALS Season 4, three times, most recently vs. Towson (1/28/09) Career 4, four times, most recently vs. Towson (1/28/09) **3-POINT FIELD GOAL ATTEMPTS** 12 at Liberty (11/29/08) Season Career 12 at Liberty (11/29/08) FREE THROWS 9 at Northeastern (1/3/09) Season 9 at Northeastern (1/3/09) Career FREE THROW ATTEMPTS 11 at Northeastern (1/3/09) Season

# NOTES

Leads the Tribe in scoring (14.0) ... Ranks 10th in the CAA in scoring ... Lead W&M in scoring on 11 occasions ... Broke out of a recent funk with a game-high 19 points, including a 4-of-9 effort from 3-point range against Towson ... Tied a career-high with two blocked shots vs. Towson ... Tallied a career-best 9-of-11 from the free throw line in leading the Tribe in scoring with 14 points and five rebounds at Northeastern ... Scored 20-plus points in five straight games from Nov. 19-Nov. 29, becoming the first Tribe player in nearly 40 years to accomplish the feat ... Knocked down a career-high tying four 3-pointers, scoring 18 points, all in the second half, at Loyola (Chicago) ... Dished out three assists against the Ramblers for the second straight game ... Named to the Liberty Thanksgiving Classic All-Tournament team, averaging 21.5 points per game at the event ... Tallied a game-high 21 to go along with six rebounds against Radford ... Named CAA Player of the Week after averaging 27 points and eight rebounds against Norfolk State and Navy ... Was outstanding vs. Navy with 30 points on 11-of-22 shooting and 4-of-9 from 3-point range ... Became the first Tribe player with 30 or more points and 10 or more rebounds in a game since All-American Jeff Cohen in 1961 ... Tallied W&M's first double-double in three seasons adding 11 rebounds against Navy ... Knocked down the game-tying 3-pointer to send the game to OT from the left side with 5.9 seconds remaining ... Turned in an sensational performance in the season-opening win against Norfolk State with a career-high 24 points on 9-of-13 shooting from the floor and 3-of-5 from 3-point range ... Marked the first 20-point game of his Tribe career as he also pulled down five rebounds for the third straight game ... Topped the College with 12 points and five rebounds at Ohio ... Scored a W&M best 15 points on 6-of-13 shooting at Penn State ... Knocked down 3-of-6 from 3-point range against the Nittany Lions.

UNIVER'S 2008-09 GAME-BY-CAME STATISTICS           NATA at Penn State         34         6-13         Add         GE         Colspan="1">GE         GE         Colspan="1">Colspan="1">Colspan="1">Colspan="1">Colspan="1">Colspan="1">Colspan="1">Colspan="1">Colspan="1">Colspan="1">Colspan="1"         Colspan="1"          Colspan="1"           Colspan="1" <t< th=""><th></th><th></th><th></th><th></th><th></th><th></th><th></th><th></th><th></th><th></th><th></th><th></th><th></th><th></th><th></th><th></th><th>Career</th><th>12 vs. Georgia State (3/7/08)</th></t<>																	Career	12 vs. Georgia State (3/7/08)
NH at Penn State       34       6-13       462       5-10       100       000       2-3       5-1       0       100       100       100       Career       Season       11 vs. Navy (11/22/08)         NH at Penn State       33       6-13       .462       5-10       1-4       5-20       1       1       0       12       0       1       1       0       12       Career       11 vs. Navy (11/22/08)         NH3 kat Chio       36       5-13       .865       1.5       .200       1.4       5       2       0       1       1       0       12       Career       11 vs. Navy (11/22/08)         N225 Radford       37       7.74       .50       2.40       5.71       1.4       1.5       2.00       1.4       5       2.1       6       1.0       2.00       1.3       Assists         V225 Radford       37       7.74       4.00       2.77       2.70       2.70       1.4       5.6       2.1       2.01       1.3       3.0       1       1       1       1.6       3.0       3.0       1.1       1.1       1.1       1.1       1.1       1.1       1.1       1.1       1.1       1.1       1.1				SU	MNER'S 20	08-09 G	AME-BY-G	<b>IAME STA</b>	TISTICS								_	
<ul> <li>N16 at Ohio</li> <li>36</li> <li>5-13</li> <li>385</li> <li>1.5</li> <li>200</li> <li>1.2</li> <li>500</li> <li>1.4</li> <li>5</li> <li>2</li> <li>1</li> <li>1</li> <li>1</li> <li>2</li> <li>1</li> <li>1</li> <li>1</li> <li>2</li> <li>1</li> <li>2</li> <li>1</li> <li>1</li> <li>1</li> <li>2</li> <li>1</li> <li>1</li> <li>1</li> <li>2</li> <li>1</li> <li>1</li> <li>1</li> <li>1</li> <li>2</li> <li>1</li> <li>1</li> <li>1</li> <li>2</li> <li>1</li> <li>1</li> <li>1</li> <li>2</li> <li>1</li> <li>1</li> <li>1</li> <li>1</li> <li>1</li> <li>1</li> <li>2</li> <li>1</li>     &lt;</ul>							FT-A	Pct			PF	Α	то	в	S			
<ul> <li>• N19 Norfolk State</li> <li>• N22 Navy</li> <li>• N23 Radford</li> <li>• N22 Navy</li> <li>• N23 Radford</li> <li>• N23 Radford</li> <li>• N22 Navy</li> <li>• N23 Radford</li> <li>• N23 Radford</li> <li>• N23 Radford</li> <li>• N23 Radford</li> <li>• N24 Nave</li> <li>• N25 Nave</li> <li>• N25 Nave</li> <li>• N24 Nave</li> <li>• N24 Nave</li> <li>• N25 Nave</li> <li>• N25 Nave</li> <li>• N24 Nave</li> <li>• N24 Nave</li> <li>• N25 Nave</li></ul>											1	0	1	0	1		Season	
<ul> <li>N22 Navy</li> <li>52 11-22 500</li> <li>4-9 444</li> <li>4-6 667</li> <li>1-10</li> <li>11</li> <li>4</li> <li>1</li> <li>1</li> <li>0</li> <li>2</li> <li>30</li> <li>N25 Radford</li> <li>37</li> <li>7-14</li> <li>500</li> <li>2-5</li> <li>400</li> <li>5-7</li> <li>7.14</li> <li>1-5</li> <li>20</li> <li>1-2</li> <li>0</li> <li>1</li> <li>2</li> <li>1</li> <li>2</li> <li>0</li> <li>1</li> <li>2</li> <li>1</li> <li>2</li> <li>0</li> <li>1</li> <li>2</li> <li>1</li> <li>3</li> <li>3</li> <li>3</li> <li>3</li> <li>3</li> <li>3</li> <li>3</li> <li>3</li> <li>4</li> <li>4<!--</td--><td></td><td></td><td></td><td></td><td></td><td></td><td></td><td></td><td></td><td></td><td>2</td><td>0</td><td>1</td><td>1</td><td>0</td><td></td><td>Career</td><td>11 vs. Navy (11/22/08)</td></li></ul>											2	0	1	1	0		Career	11 vs. Navy (11/22/08)
<ul> <li>N25 Radford</li> <li>N7 7-14</li> <li>500</li> <li>2-5</li> <li>400</li> <li>5-7</li> <li>714</li> <li>1-5</li> <li>6</li> <li>2</li> <li>2</li> <li>1</li> <li>1</li></ul>											1	1	2	0	1			
<ul> <li>N28 vs. S. Carolina St. 33</li> <li>8-15</li> <li>5.33</li> <li>3-7</li> <li>429</li> <li>1.5</li> <li>20</li> <li>1.4</li> <li>5</li> <li>2</li> <li>1</li> <li>6</li> <li>1</li> <li>0</li> <li>20</li> <li>1.29 at Liberty</li> <li>44</li> <li>10-22</li> <li>455</li> <li>3-12</li> <li>250</li> <li>0-0</li> <li>0.00</li> <li>1-5</li> <li>6</li> <li>4</li> <li>3</li> <li>2</li> <li>1</li> <li>1<td></td><td></td><td></td><td></td><td></td><td></td><td></td><td></td><td></td><td></td><td></td><td>1</td><td>1</td><td>0</td><td>2</td><td></td><td>Assists</td><td></td></li></ul>												1	1	0	2		Assists	
<ul> <li>N28 vs. S. Carolina St. 33</li> <li>8-15</li> <li>533</li> <li>3-7</li> <li>429</li> <li>1-5</li> <li>200</li> <li>1-4</li> <li>5</li> <li>2</li> <li>1</li> <li>6</li> <li>1</li> <li>0</li> <li>20</li> <li>1</li> <li>1<td></td><td></td><td></td><td></td><td></td><td></td><td></td><td></td><td></td><td></td><td></td><td>1</td><td></td><td>0</td><td>1</td><td></td><td>Season</td><td>3 four times most recently</td></li></ul>												1		0	1		Season	3 four times most recently
102 at Lubyia (Lubyia)       44       10-22       1.43       3.01       1.3       1.4       3.2       0.1       1.23       Career       3.7 times, most recently         102 at Lubyia (Chicago)       36       6-15       4.00       1.7       5.7       2.86       2.2       4.0       3.1       1       1.1       1.1       1.8         102 at Loyola (Chicago)       36       6-15       4.00       1.4       2.50       1.4       2.50       1.4       1.1 <td></td> <td>1</td> <td></td> <td>1</td> <td>0</td> <td></td> <td>000000</td> <td></td>												1		1	0		000000	
DE VCU       33       6-18       333       2-9       2.22       4-6       6.667       0-1       1<													2	0	1		Caroor	
<ul> <li>D20 Haverford</li> <li>D20 Haverford</li> <li>D30 6-10 600</li> <li>1.4 250</li> <li>1.4 250</li> <li>2.1 3 1</li> <li>2.5 1.3 1.2</li> <li>0.0 1.2</li> <li>3.1 0</li> <li>1.1 1</li> <li>0.14</li> <li>1.3 31</li> <li>1.9 1.11</li> <li>1.4 250</li> <li>0.0 0.00</li> <li>1.1 1</li> <li>1.1 1</li> <li>0.1 3</li> <li>1.1 1</li> <li>0.1 4</li> <li>1.5 01d Dominion</li> <li>1.9 1.11</li> <li>1.4 250</li> <li>0.0 0.00</li> <li>0.1 1</li> <li>1.4 1</li> <li>0.0 0.00</li> <li>0.1 1</li> <li>1.1 1</li> <li>0.0 14</li> <li>3.3 31</li> <li>1.9 1.11</li> <li>1.4 250</li> <li>0.0 0.00</li> <li>0.1 1</li> <li>1.1 1</li> <li>0.1 4</li> <li>1.1 0</li> <li>1.1 1</li> <li>0.1 4</li> <li>1.1 0</li> <li>1.1 1</li> <li>0.1 4</li> <li>1.1 0</li> <li>1.1 1</li> <li>0.1 1</li> <li>1.1 1</li></ul>										4		3	1	1	1		Career	
<ul> <li>D31 Harvard</li> <li>D3 tharvard</li> <li>25</li> <li>1-8</li> <li>1.25</li> <li>1-3</li> <li>3.33</li> <li>0-2</li> <li>0.00</li> <li>1-2</li> <li>1</li> <li>1</li> <li>0</li> <li>1</li> &lt;</ul>										1	3	1		1	1			vs. Georgia State(1/31/09)
<ul> <li>• J3 at Northeastern 35 2-8 .250 1-5 .200 9-11 .818 0-5 5 1 1 1 1 1 0 14</li> <li>• J5 Old Dominion 31 1-9 .111 1-4 .250 0-0 .000 0-1 1 4 1 1 0 0 3</li> <li>• J7 at UNCW 28 3.10 .300 1-4 .250 0-0 .000 0-3 3 0 2 3 0 1 7</li> <li>• J10 James Madison 31 6-17 353 3-8 .375 1-2 .500 2-6 8 2 1 3 1 0 16</li> <li>• J14 George Mason 35 7-16 .438 3-8 .375 0-0 .000 0-2 2 3 1 2 0 2 17</li> <li>• J17 at Delaware 33 4-10 .400 1-3 .333 1-2 .500 1-2 3 2 3 1 0 0 10</li> <li>• J21 at Hofstra 24 1-9 .111 1-4 .250 2-2 1.000 1-3 4 0 2 2 2 2 0 5</li> <li>• J24 at Drexel 18 1-7 .143 0-2 .000 1-2 .500 1-1 2 1 0 0 0 0 3</li> <li>• J28 Towson 34 6-14 .429 4-9 .444 3-6 .500 1-4 5 0 2 3 2 1 19</li> <li>• J31 Georgia State 27 3-11 .273 0-5 .000 2-2 1.000 2-3 5 1 3 3 0 0 8</li> <li>• F4 Northeastern 24 3-8 .375 2-5 .400 0-1 .000 0-0 0 1 0 0 1 0 8</li> <li>F7 at VCU</li> <li>F14 at James Madison</li> <li>F14 at James Madison</li> <li>F14 at James Madison</li> <li>F21 ESPN BracketBusters</li> <li>F25 at Old Dominion</li> </ul>											1	1		0	0		-	
<ul> <li>J5 Old Dominion 31 1-9 .111 1-4 .250 0-0 .000 0-1 1 4 1 1 0 0 3 · J7 at UNCW 28 3-10 .300 1-4 .250 0-0 .000 0-3 3 0 2 3 0 1 7 · J10 James Madison 35 7-16 .438 3-8 .375 1-2 .500 2-6 8 2 1 3 1 0 0 16 · J14 George Mason 35 7-16 .438 3-8 .375 0-0 .000 0-2 2 3 1 2 0 2 17 · J17 at Delaware 33 4-10 .400 1-3 .333 1-2 .500 1-2 3 2 3 1 0 0 10 · J21 at Hofstra 24 1-9 .111 1-4 .250 2-2 1.000 1-3 4 0 2 2 2 0 5 · J24 at Drexel 18 1-7 .143 0-2 .000 1-2 .500 1-1 2 1 0 0 0 0 3 · J28 Towson 34 6-14 .429 4-9 .444 3-6 .500 1-4 5 0 2 3 2 1 19 · J31 Georgia State 27 3-11 .273 0-5 .000 2-2 1.000 2-3 5 1 3 3 0 0 8 F-4 Northeasterm 24 3-8 .375 2-5 .400 0-1 .000 0-0 0 1 0 0 1 0 8 F7 at VCU F7 at VCU F14 at James Madison F18 at Towson F25 at Old Dominion</li> </ul>											1	0	3	1	1			
<ul> <li>J7 at UNCW 28 3-10 .300 1-4 .250 0-0 .000 0-3 3 0 2 3 0 1 7</li> <li>J10 James Madison 31 6-17 353 3-8 .375 1-2 .500 2-6 8 2 1 3 1 0 16</li> <li>J14 George Mason 35 7-16 .438 3-8 .375 0-0 .000 0-2 2 3 1 2 0 2 17</li> <li>J17 at Delaware 33 4-10 .400 1-3 .333 1-2 .500 1-2 3 2 3 1 0 0 10</li> <li>J21 at Hofstra 24 1-9 .111 1-4 .250 2-2 1.000 1-3 4 0 2 2 2 2 0 5</li> <li>J22 at Drexel 18 1-7 .143 0-2 .000 1-2 .500 1-1 2 1 0 0 0 0 0 3</li> <li>J28 Towson 34 6-14 .429 4-9 .444 3-6 .500 1-4 5 0 2 3 2 1 19</li> <li>J31 Georgia State 27 3-11 .273 0-5 .000 2-2 1.000 2-3 5 1 3 3 0 0 1 0 8</li> <li>F4 Northeastern 24 3-8 .375 2-5 .400 0-1 .000 0-0 0 1 0 0 1 0 8</li> <li>F7 at VCU</li> <li>F14 at James Madison</li> <li>F14 at James Madison</li> <li>F14 at James Madison</li> <li>F25 at Old Dominion</li> </ul>										5	1	1	1	1			Season	2 vs. Mason (1/14/09)
<ul> <li>J10 James Madison 31 6-17 353 3-8 .375 1-2 .500 2-6 8 2 1 3 1 0 16</li> <li>J14 George Mason 35 7-16 .438 3-8 .375 0-0 .000 0-2 2 3 1 2 0 2 17</li> <li>J17 at Delaware 33 4-10 .400 1-3 .333 1-2 .500 1-2 3 2 3 1 0 0 10</li> <li>J21 at Hofstra 24 1-9 .111 1-4 .250 2-2 1.000 1-3 4 0 2 2 2 2 0 5</li> <li>J24 at Drexel 18 1-7 .143 0-2 .000 1-2 .500 1-1 2 1 0 0 0 0 3 3</li> <li>J28 Towson 34 6-14 .429 4-9 .444 3-6 .500 1-4 5 0 2 3 2 3 1 10 0 10</li> <li>J31 Georgia State 27 3-11 .273 0-5 .000 2-2 1.000 2-3 5 1 3 3 0 0 8</li> <li>F4 Northeastern 24 3-8 .375 2-5 .400 0-1 .000 0-0 0 1 0 0 1 0 8</li> <li>F14 at James Madison</li> <li>F14 at James Madison</li> <li>F14 at James Madison</li> <li>F14 at James Madison</li> <li>F25 at Tokson 52 vs. Navy (11/22/08)</li> <li>F25 at Tokson 52 vs. Navy (11/22/08)</li> <li>Career 52 vs. Navy (11/22/08)</li> </ul>										1		2	2	0	1			2 vs. Navy (11/22/08)
-1314 George Mauson       31       0-17       0.33       3-6       0.375       0-0       0.000       0-2       2       1       3       1       0       10												2		1	0		Career	2, six time, most recently
- 117 at Delaware       33       4-10       400       1-2       3       2       1       0       0       10       10         • J21 at Hofstra       24       1-9       .111       1-4       .250       2-2       1       0       0       10       10         • J21 at Hofstra       24       1-9       .111       1-4       .250       2-2       1       0       0       0       3       3       1-2       .3       2       2       2       0       5       .3       .3       1-2       .3       2       1       0       0       10       .5       .3       .4       0       2       2       2       0       5       .5       .3       .4       0       2       2       2       0       5       .5       .3       .5       0       2       .2       2       0       5       .5											2	1		0				
• J21 at Hofstra       24       1-9       .111       1-4       .250       2-2       1.000       1-3       4       0       2       2       2       0       5         • J24 at Drexel       18       1-7       .143       0-2       .000       1-1       2       1       0       0       0       3         • J28 Towson       34       6-14       .429       4-9       .444       3-6       .500       1-4       5       0       2       3       2       1       19         • J31 Georgia State       27       3-11       .273       0-5       .000       2-2       1       0       0       0       8         • F4< Northeastern												3	1	0	6			
<ul> <li>J24 at Drexel</li> <li>18</li> <li>1-7</li> <li>143</li> <li>0-2</li> <li>000</li> <li>1-2</li> <li>500</li> <li>1-1</li> <li>2</li> <li>0</li> <li>0</li> <li>0</li> <li>0</li> <li>3</li> <li>2</li> <li>1</li> <li>1</li> <li>2</li> <li>1</li> <li>0</li> <li>0</li> <li>0</li> <li>0</li> <li>3</li> <li>2</li> <li>1</li> <li>1</li> <li>1</li> <li>2</li> <li>1</li> <li>0</li> <li>0</li> <li>0</li> <li>0</li> <li>3</li> <li>2</li> <li>1</li> <li>1</li> <li>2</li> <li>1</li> <li>0</li> <li>0</li> <li>0</li> <li>3</li> <li>2</li> <li>1</li> <li>1</li> <li>1</li> <li>2</li> <li>1</li> <li>0</li> <li>0</li> <li>0</li> <li>0</li> <li>3</li> <li>2</li> <li>1</li> <li>1</li> <li>2</li> <li>1</li> <li>0</li> <li>0</li> <li>0</li> <li>0</li> <li>3</li> <li>2</li> <li>1</li> <li>1</li> <li>2</li> <li>1</li> <li>0</li> <li>0</li> <li>0</li> <li>0</li> <li>1</li> <li>0</li> <li>0</li> <li>1</li> <li>0</li> <li>1</li> <li>0</li> <li>1</li> <li>0</li> <li>0</li> <li>1</li> <li>0</li> <li>0</li> <li>1</li> <li>0</li> <li>0</li> <li>1</li> <li>0</li> <li>1</li></ul>													2	2			BLOCKED	SHOTS
<ul> <li>J28 Towson</li> <li>J28 Towson</li> <li>J4 6-14</li> <li>J29</li> <li>J49</li> <li>J44</li> <li>J40</li> <li>J40</li> <li>J44</li> <li>J40</li> <li>J44</li> <li>J40</li> <li>J44</li> <li>J40</li> <li>J41</li> <li>J42</li> <li>J49</li> <li>J41</li> <li>J42</li> <li>J49</li> <li>J49</li> <li>J41</li> <li>J42</li> <li>J49</li> <li>J49</li> <li>J41</li> <li>J42</li> <li>J49</li> <li>J49</li> <li>J41</li> <li>J42</li> <li>J49</li> <li>J41</li> <li>J42</li> <li>J49</li> <li>J49</li> <li>J41</li> <li>J42</li> <li>J49</li> <li>J49</li> <li>J41</li> <li>J42</li> <li>J49</li> <li>J41</li> <li>J42</li> <li>J49</li> <li>J49</li> <li>J41</li> <li>J42</li> <li>J49</li> <li>J49</li> <li>J41</li> <li>J41</li></ul>											1							
• J31 Georgia State 27 3-11 .273 0-5 .000 2-2 1.000 2-3 5 1 3 3 0 0 8 • F4 Northeastern 24 3-8 .375 2-5 .400 0-1 .000 0-0 0 1 0 0 1 0 8 F7 at VCU F11 UNCW F14 at James Madison F18 at Towson F21 ESPN BracketBusters F25 at Old Dominion Career 2, three times, most recently vs. Towson (1/28/09) MINUTES Season 52 vs. Navy (11/22/08) Career 2, three times, most recently vs. Towson (1/28/09) Career 2, three times, most recently vs. Towson (1/28/09) Career 2, three times, most recently vs. Towson (1/28/09) Career 52 vs. Navy (11/22/08) Career 52 vs. Navy (11/22/08)											ó				1		Season	
• F4 Northeastern 24 3-8 .375 2-5 .400 0-1 .000 0-0 0 1 0 0 1 0 8 F7 at VCU F11 UNCW F14 at James Madison F18 at Towson F25 at Old Dominion F25 at Old Dominion											1				Ó			
F7     at VCU     vs. Towson (1/28/09)       F11     UNCW       F14     at James Madison       F18     at Towson       F21     ESPN BracketBusters       F25     at Old Dominion											1			1			Career	
F11UNCWF14at James MadisonF14at James MadisonF18at TowsonF21ESPN BracketBustersF25at Old Dominion		21	00	.010	20	.100	01	.000	00	0	•	0	0	•	Ŭ	0		vs. Towson (1/28/09)
F14at James MadisonMINUTESF18at TowsonSeason52 vs. Navy (11/22/08)F21ESPN BracketBustersCareer52 vs. Navy (11/22/08)F25at Old Dominion52 vs. Navy (11/22/08)																		
F18at TowsonSeason52 vs. Navy (11/22/08)F21ESPN BracketBustersCareer52 vs. Navy (11/22/08)F25at Old Dominion52 vs. Navy (11/22/08)																	MINUTES	
F21ESPN BracketBustersCareer52 vs. Navy (11/22/08)F25at Old Dominion52 vs. Navy (11/22/08)																	Season	52 vs. Navy (11/22/08)
F25 at Old Dominion		ters																
	F25 at Old Dominion																Curcer	02 10. Havy (11/22/00)

### SUMNER'S CAREER STATISTICS

Season	G-GS	Min-Avg	FG-A	Pct	3FG-A	Pct	FT-A	Pct	OR-DR	Reb-Avg	PF-FO	Α	то	Blk	St	Pts-Avg
2006-07	21-1	154-7.3	20-54	.370	3-17	.176	4-17	.235	12-7	19-0.9	4-0	6	14	3	6	47-2.2
2007-08	33-22	832-25.2	132-262	.504	30-78	.385	54-85	.635	47-74	121-3.7	46-0	28	53	15	21	348-10.5
2008-09	22-21	703-32.0	112-282	.397	44-129	.341	40-71	.563	21-71	92-4.2	36-0	28	40	11	14	308-14.0
Career	76-44	1699-22.4	264-583	.453	77-226	.341	98-173	.566	80-152	232-3.1	86-0	62	107	29	41	703-9.3
SUMNE	R'S CAA	STATISTIC	CS			-							-			
SUMNE Season	R'S CAA G-GS	STATISTIC Min-Avg	CS FG-A	Pct	3FG-A	Pct	FT-A	Pct	OR-DR	Reb-Avg	PF-FO	A	то	Blk 1	St	Pts-Avg
SUMNE Season 2006-07	R'S CAA G-GS 12-0	STATISTIC Min-Avg 67-5.6	CS FG-A 9-19	<b>Pct</b> .474	<b>3FG-A</b> 1-5	Pct .200	<b>FT-A</b> 4-10	<b>Pct</b> .400	<b>OR-DR</b> 4-5	<b>Reb-Avg</b> 9-0.8	<b>PF-FO</b> 3-0	<b>A</b> 4	<b>TO</b> 9	Blk 1	<b>St</b> 3	<b>Pts-Avg</b> 23-1.9
SUMNE Season 2006-07 2007-08	R'S CAA G-GS 12-0 18-15	STATISTIC Min-Avg 67-5.6 482-26.8	<b>FG-A</b> 9-19 69-142	Pct .474 .486	<b>3FG-A</b> 1-5 13-37	Pct .200 .351	<b>FT-A</b> 4-10 26-41	Pct .400 .634	<b>OR-DR</b> 4-5 20-46	<b>Reb-Avg</b> 9-0.8 66-3.7	<b>PF-FO</b> 3-0 32-0	<b>A</b> 4 18	<b>TO</b> 9 28		<b>St</b> 3 12	<b>Pts-Avg</b> 23-1.9 177-9.8
SUMNE Season	R'S CAA G-GS 12-0	STATISTIC Min-Avg 67-5.6	CS FG-A 9-19	<b>Pct</b> .474	<b>3FG-A</b> 1-5	Pct .200	<b>FT-A</b> 4-10	<b>Pct</b> .400	<b>OR-DR</b> 4-5	<b>Reb-Avg</b> 9-0.8	<b>PF-FO</b> 3-0	<b>A</b> 4	<b>TO</b> 9	Blk 1	<b>St</b> 3	<b>Pts-Avg</b> 23-1.9



# SINGLE-GAME HIGHS

### POINTS Season 13 vs. Old Dominion (1/5/09)

Career 13 vs. Old Dominion (1/5/09) FIELD GOALS Season 5 vs. Old Dominion (1/5/09) Career 5 vs. Old Dominion (1/5/09) FIELD GOAL ATTEMPTS Season 7 vs. Old Dominion (1/5/09) Career 8 vs. Texas-Pan Am. (12/30/05) 2 Bourd First Course

# 3-POINT FIELD GOALS

Season	1, four times, most recently
	vs. Old Dominion (1/5/09)
Career	2, four times, most recent
	at Mississippi St. (2/14/07)

3-POINT FIELD GOAL ATTEMPTS Season 3 vs. Haverford (12/20/08) Career 4 at Mississippi St. (2/14/07) 4 vs. Western Illinois (1/1/06)

FREE THROWS	
Season	5 at UNCW (1/7/09)
Career	5 at UNCW (1/7/09)

# FREE THROW ATTEMPTS

MINUTES

Season

Career

 Season
 7 at UNCW (1/7/09)

 Career
 7 at UNCW (1/7/09)

REBOUNDS	
Season	7 vs. Towson (1/28/09
Career	7 vs. Towson (1/28/09
Assists	
Season	8 vs. Haverford (12/20/08
Career	8 vs. Haverford (12/20/08
STEALS	
Season	3 at Hofstra (1/21/09
	3 vs. Haverford (12/20/08
Career	3, four times, most recent
	at Hofstra (1/21/09
BLOCKED SH	OTS
Season	
Career	1 at Florida (1/9/07

32 at Penn State

32 at Penn State

# JR. - G - 6-1 - 184 - JERSEY CITY, N.J./ST. ANTHONY



### NOTES

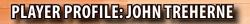
Led the Tribe in assists in eight of his 16 games played this season, including three games of five or more assists ... Provided a spark off the bench with his defensive pressure in the Tribe's upset of Northeastern ... Pulled down a team-best and career-high seven rebounds to go along with six points against Towson ... Dished out a team-best three assists to go along with career-high tying three steals at Hofstra (1/21/09) ... Had a career scoring night against Old Dominion, finishing with 13 points on 5-of-7 shooting from the floor, including a 3-pointer ... Led W&M in assists (4), rebounds (4), and steals (2) against ODU ... Turned in an excellent floor game in the win over Haverford with a career-high tying 10 points to go along with eight assists and three steals (also both career-highs) ... Played 23 minutes in a reserve role at Loyola and finished with three points, three rebounds, three assists and two steals ... Suffered an injury prior to the Tribe's game against Norfolk State and missed five games ... Equaled his career-high with 10 points on 4-of-6 shooting from the floor at Ohio ... Added a pair of driving 3-point plays in the first half against the Bobcats ... In the season-opener at Penn State, led W&M in assists (7) and rebounds (6) ... Both totals against the Nittany Lions were career highs ... Sat out the season due to NCAA transfer rules and will have two years of eligibility remaining ... Played first two years at Arkansas, helping the Razorbacks to the NCAA Tournament in both seasons as well as 20-win campaigns.

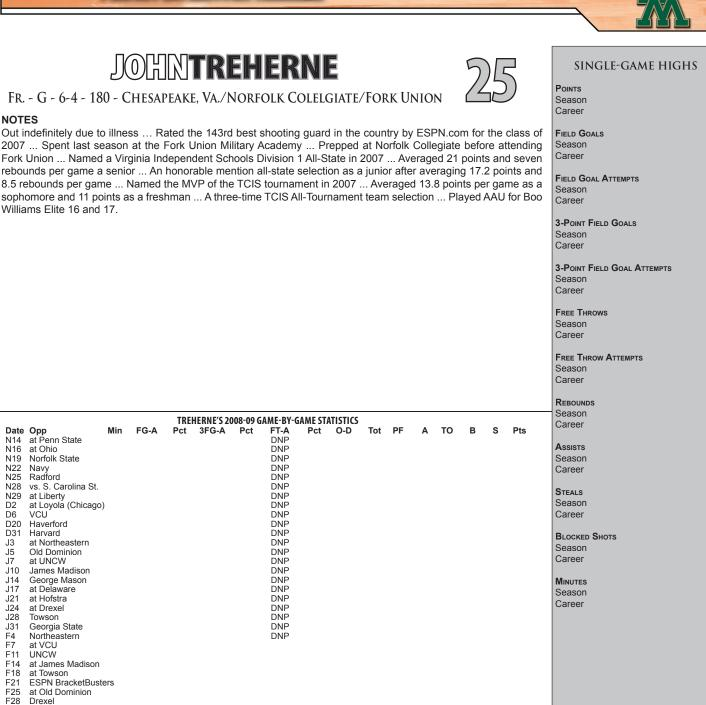
ER STATI Min-Avg	ISTICS FG-A	Pct 3FG-A	Pct	t <u>F</u> 1	- <b>A</b>	Pct	OR-DR	Reb-A	vg	PF-FO	Α	то	BII	k St	P	vts-Av	g	
	F18 F21 F25 F28	at Towson ESPN BracketBuste at Old Dominion Drexel	ers															
	F7 F11 F14	at VCU UNCW at James Madison																
e (11/14/08) e (11/14/08)	• J28 J31 F4	Towson Georgia State Northeastern	28 7 18	3-5 0-0 1-1	.600 .000 1.000	0-1 0-0 0-0	.000 .000 .000	0-0 0-0 1-5	.000 .000 .200	0-7 0-0 0-2	7 0 2	2 0 4	1 0 1	7 2 0	0 0 0	2 2 0	6 0 3	
, , , , , , , , , , , , , , , , , , ,		at Delaware at Hofstra at Drexel	8 16 26	0-1 0-2 2-6	.000 .000 .333	0-1 0-0 0-1	.000 .000 .000	0-0 0-0 0-0	.000 .000 .000	0-0 0-1 0-2	0 1 2 7	0 3	0 3 2	2 2 1	0 0 0	0 3 0	0 0 4	
ida (1/9/07)	• J7 • J10 • J14	at UNCW James Madison George Mason	28 23 15	2-6 0-2 1-2	.333 .000 .500	0-1 0-1 0-1	.000 .000 .000	5-7 3-4 0-0	.714 .750 .000	1-2 0-0 2-2	3 0 4	1 5 2 3	3 5 0	1 4 1	0 0 0	1 2 0	9 3 2	
nost recently ra (1/21/09)	D31 • J3 • J5	Harvard at Northeastern Old Dominion	30 29	2-6 5-7	.333 .714	1-2 1-2	.500 .500	DNP 0-0 2-2	.000 1.000	0-1 0-4	1 4	4 1	2 4	4 4	0 0	0 2	5 13	
ra (1/21/09) d (12/20/08)		at Liberty at Loyola (Chicago) VCU ) Haverford	23 17 30	1-2 0-2 4-6	.500 .000 .667	1-1 0-0 1-3	1.000 .000 .333	DNP 0-0 0-0 1-1	.000 .000 1.000	1-2 0-2 2-1	3 2 3	4 2 1	3 1 8	1 2 3	0 0 0	2 1 3	3 0 10	
d (12/20/08) d (12/20/08)	• N16 N19 N22 N25 N28	S at Ohio Norfolk State Navy Radford vs. S. Carolina St.	28	4-6	.667	0-1	.000	2-3 DNP DNP DNP DNP	.667	0-2	2	3	1	5	0	1	10	
on (1/28/09) on (1/28/09)		<b>Opp</b> 4 at Penn State	<b>Min</b> 32	<b>FG-A</b> 1-4	Mc Pct .250	CURDY'S 2 3FG-A 0-1	008-09 G Pct .000	AME-BY-0 FT-A 0-0	AME ST Pct	ATISTICS O-D 1-5	Tot 6	<b>PF</b> 1	<b>A</b> 7	<b>то</b> 5	<b>B</b> 0	<b>S</b> 0	Pts 2	
																_		

# MCCURDY'S CAREER STATISTIC

Season	G-GS	Min-Avg	FG-A	Pct	3FG-A	Pct	FT-A	Pct	OR-DR	Reb-Avg	PF-FO	Α	то	Blk	St	Pts-Avg
2005-06^	30-0	232-7.7	18-56	.321	11-32	.344	7-10	.700	3-21	24-0.8	22-0	40	18	0	6	54-1.8
2006-07^	31-6	288-9.3	12-41	.293	8-23	.348	22-29	.759	2-29	31-1.0	40-1	40	32	1	12	54-1.7
2007-08					Rest	nirt (Trar	isfer)									
2008-09	16-11	358-22.4	26-58	.448	4-16	.250	14-22	.636	7-33	40-2.5	36-1	41	44	0	19	70-4.4
Career	77-17	878-11.4	56-155	.361	23-71	.324	43-61	.705	12-83	95-1.2	98-2	121	89	1	37	178-2.3
MCCUR	.DY'S CA	A STATIST	ICS													
Season	G-GS	Min-Avg	FG-A	Pct	3FG-A	Pct	FT-A	Pct	OR-DR	Reb-Avg	PF-FO	Α	то	Blk	St	Pts-Avg
2008-09	12-7	245-20.4	16-40	.400	2-10	.200	11-18	.611	3-23	26-2.2	27-1	22	29	0	13	45-3.8
Career	12-7	245-20.4	16-40	.400	2-10	.200	11-18	.611	3-23	26-2.2	27-1	22	29	0	13	45-3.8

^ at Arkansas





# TREHERNE'S CAREER STATISTICS

NOTES

N16

N19

N22 Navy

N28

N29

D2

D6

D20

D31

J3

J5

.17

J10

J14

.117

J21

J24

.128

J31

F4 F7

F11

F14

F18

F21

F25 F28

Season	G-GS	Min-Avg	FG-A	Pct	3FG-A	Pct	FT-A	Pct	OR-DR	Reb-Avg	PF-FO	Α	то	Blk	St	Pts-Avg
2008-09	0-0	0-0.0	0-0	.000	0-0	.000	0-0	.000	0-0	0-0.0	0-0	0	0	0	0	0-0.0
Career	0-0	0-0.0	0-0	.000	0-0	.000	0-0	.000	0-0	0-0.0	0-0	0	0	0	0	0-0.0
TREHER	NF'S C	ΔΑ STATIST														
TREHEF Season	NE'S C/ <b>g-gs</b>	AA STATIST Min-Avg	TICS FG-A	Pct	3FG-A	Pct	FT-A	Pct	OR-DR	Reb-Avg	PF-FO	А	то	Blk	St	Pts-Avg
				Pct .000	<b>3FG-A</b> 0-0	Pct .000	<b>FT-A</b> 0-0	Pct .000	<b>OR-DR</b> 0-0	Reb-Avg 0-0.0	<b>PF-FO</b> 0-0	<b>A</b> 0	<b>TO</b>	Blk 0	<b>St</b>	Pts-Avg 0-0.0



# SINGLE-GAME HIGHS

### POINTS Season -Career 23 vs. Central Arkansas (1/17/08)

FIELD GOALS Season -Caree 6 vs. Central Arkansas (1/17/08)

FIELD GOAL ATTEMPTS Season -Career 11 vs. Northwestern St. (1/19/08)

3-POINT FIELD GOALS Season -Career 6 vs. Central Arkansas (1/17/08)

3-POINT FIELD GOAL ATTEMPTS Season -Career 11 vs. Northwestern St. (1/19/08)

FREE THROWS Season -Career 5 vs. Central Arkansas (1/17/08)

 FREE THROW ATTEMPTS

 Season

 Career
 6 vs. Central Arkansas (1/17/08)

REBOUNDS Season

# JOHNMARKLUDWICK



SO. - F - 6-7 - 215 - SAN ANTONIO, TEXAS/REAGAN/UTSA

Must sit out the 2008-09 season due to NCAA transfer rules

# AT TEXAS-SAN ANTONIO (2007-08)

Averaged 6.2 points and 2.1 rebounds per game in lone season at UT-San Antonio ... Played in 29 games and started five contests ... Shot a remarkable 41.2 percent (42-of-102) from 3-point range, while connecting on 42 triples ... Led UTSA in 3-point field goal percentage, while ranking second in threes made ... Connected on 45.2 percent (47-of-126) from the floor and 80.6 percent (25-of-31) from the charity stripe ... Averaged 9.1 points per game in Southland Conference contests and shot 42 percentage (34-of-81) from 3-point range ... Finished the year with eight double-digit scoring performances ... Hit for a career-high 23 points on a perfect 6-of-6 from 3-point range in a victory over Central Arkansas (1/17/08) ... Over the last 16 games of the year, he averaged 9.2 points per game ... Had a career-best six rebounds to go along with 17 points at Texas A&M – Corpus Christi (2/2/08).

# PREP CAREER

Garnered first-team all-state, all-region, all-city and all-district honors as a senior at Reagan High School in San Antonio's Northeast I.S.D. ... Named District 26-5A co-MVP along with Notre Dame recruit Carleton Scott of Madison ... Averaged 19.0 points and 9.3 rebounds per game for head coach Jimmy Littleton ... Shot 47 percent from behind the 3-point line and 87 percent from the free throw line ... Helped Reagan to a 24-11 overall record, a runner-up finish in the highly-competitive District 26-5A and the area round of the playoffs in 2006-07 ... Ranked as the No. 44 senior prospect in the state by Mike Kundstadt's TexasHoops.com ... Participated in the 42nd Annual Faith 7 Bowl Oklahoma vs. Texas All-Star Game on June 9, 2007, in Norman, Okla., scoring five points and pulling down four rebounds ... Graduated with a 3.5 grade point average.

Career 6 at Texas A&M-CC (2/	.08)						וחוו		00-00	AME-BY-G	<b>V WE CTV</b>	τιςτιςς							
		ato	Орр	Min	FG-			3FG-A	Pct	FT-A	Pct	O-D	Tot	PF	Α	то	в	s	Pts
Assists			at Penn State	IVIIII	10-	- F		51 G-A	FUL	DNP	FUL	0-0	101	FI	~	10	Б	0	Fta
Season			at Ohio							DNP									
Career 3 vs. UMKC (11/2			Norfolk State							DNP									
			Navy							DNP									
STEALS			Radford							DNP									
	N	28	vs. S. Carolina St.							DNP									
Season	N		at Liberty							DNP									
Career 2, three time, most rec		2	at Loyola (Chicago	)						DNP									
vs. UT-Arlington (2/20			VCU							DNP									
	D:		Haverford							DNP									
BLOCKED SHOTS	D		Harvard							DNP									
Season	_ J3		at Northeastern							DNP									
Career 1, six times, most rec	ntly J5		Old Dominion							DNP									
at Sam Houston State (3/			at UNCW							DNP									
at Sam Houston State (3/	08)   J1 J1		James Madison							DNP DNP									
	J1		George Mason at Delaware							DNP									
MINUTES	J2		at Hofstra							DNP									
Season	- J2		at Drexel							DNP									
Career 36 vs. Northwestern St. (1/1	/08) J2		Towson							DNP									
	Ja		Georgia State							DNP									
	E4		Northeastern							DNP									
	E7	7	at VCU																
	F'	11	UNCW																
	F'		at James Madison																
	F'		at Towson																
	F2		ESPN BracketBust	ers															
	E2		at Old Dominion																
	F2	28	Drexel																

### LUDWICK'S CAREER STATISTICS Min-Avg 3FG-A OR-DR Pts-Avg Season G-GS FG-A Pct Pct FT-A Pct Reb-Ava PF-FO Α то Blk St 2007-08 29-5 518-17.9 57-126 452 42-102 .412 25-31 .806 16-46 62-2.1 59-0 13 33 6 10 181-6.2 2008-09 Redshirt (Transfer) Career 29-5 518-17.9 57-126 452 42-102 .412 25-31 .806 16-46 62-2.1 59-0 13 33 6 10 181-6.2

^ at Texas-San Antonio

**PLAYER PROFILE: MARCUS KITTS** 

MARCUS**KITTS** 



# SINGLE-GAME HIGHS

Season 4, three times, most recently

11 vs. SCSU (11/28/08)

11 vs. SCSU (11/28/08)

vs. Georgia State (1/31/09)

4, five times, most recently

vs. Georgia State (1/31/09)

7 at Loyola (III.) (12/2/08)

9 vs. Montreat (12/22/07)

7 at Liberty (11/29/08)

3 vs. SCSU (11/28/08)

3 vs. SCSU (11/28/08)

POINTS

Season

FIELD GOALS

FIELD GOAL ATTEMPTS

3-POINT FIELD GOALS

FREE THROW ATTEMPTS

**3-POINT FIELD GOAL ATTEMPTS** 

Career

Career

Season

Career

Season

Career

Season

Career FREE THROWS

Season Career

### NOTES

Started each of the Tribe's last two games (his first two collegiate starts) and is averaging 7.5 points and 5.5 rebounds, while shooting 77.8 percent from the floor ... Dished out a career-high four assists, while pulling down a season high six rebounds in just 14 minute against Northeastern ... Garnered his first collegiate start on his 20th birthday against Georgia State ... Topped the Tribe, scoring nine points on 4-of-4 from the field to go along with five rebounds ... Led the Tribe bench in rebounding on six occasions ... Scored four points on a pair of dunks to go along with a block and a steal at UNCW ... Registered a career-high three steals at Loyola (Chicago), while also scoring six points and pulling down four rebounds off the bench ... Enjoyed an exceptional two-game showing at the Liberty Thanksgiving Classic ... Scored a career-high 11 points and pulled down four rebounds to go along with three assists against South Carolina State ... Chipped in eight points and gathered six rebounds in a career-high 23 minutes vs. Liberty ... Pulled down four rebounds in each of the first two games of the season at Penn State and Ohio ... Scored a season-best five points, including a fast-break dunk, at Ohio ... Represented the United States playing for Athletes in Action at the 2008 William Jones Cup in Taipei, Taiwan ... Helped AIA to the silver medal at the event, averaging 5.9 points and 3.6 rebounds per game, while shooting 56.8 percent from the floor ... Turned in a trio of double-digit performances during the preliminary rounds, including his best effort of 17 points and eight rebounds against the Korean University Select Team.

																	I KEL THKO	ATTEMPTS
																	Season	5 at Loyola (III.) (12/2/08)
																		5 vs. SCSU (11/28/08)
					(ITTS' 2008	-00 CAN	E-DV-CAA	AE CTATI	TICC								Career	5 at Loyola (III.) (12/2/08)
Data	Opp	Min	FG-A	Pct	3FG-A	Pct	FT-A	Pct	O-D	Tot	PF	А	то	в	•	Pts		5 vs. SCSU (11/28/08)
N14	at Penn State	9	1-3	.333	0-0	.000	0-2	.000	2-2	101	0	0	0	0	<b>S</b> 0	2		0.101.0000 (11120.00)
N16	at Ohio	17	2-5	.333	0-0	.000	1-2	.500	0-4	4	2	1	2	0	0	5	Denounce	
N19	Norfolk State	8	1-1	1.000	0-0	.000	0-0	.000	1-2	3	Ő	1	1	0	ő	2	REBOUNDS	0
N22	Navy	12	2-2	1.000	0-0	.000	0-0	.000	2-0	2	2	1	3	1	ő	4	Season	6 vs. Northeastern (2/4/09)
N25	Radford	11	1-1	1.000	0-0	.000	0-0	.000	0-3	3	4	ò	1	ò	ŏ	2		6 at Liberty (11/29/08)
N28	vs. S. Carolina St.	16	4-5	.800	0-0	.000	3-5	.600	2-2	4	3	3	ò	1	ŏ	11	Career	7 vs. Montreat (12/22/07)
N29	at Liberty	23	4-7	.571	0-0	.000	0-0	.000	4-2	6	5	2	4	ò	1	8		· · · · ·
D2	at Loyola (Chicago)		2-7	.286	0-0	.000	2-5	.400	3-1	4	1	1	1	ŏ	3	6	Assists	
D6	VCU	12	1-1	1.000	0-0	.000	0-0	.000	1-1	2	0	Ó	2	1	1	2	Season	4 vs. Northeastern (2/4/09)
D20	Haverford	12	1-4	.250	0-0	.000	0-2	.000	1-1	2	1	õ	0	Ó	1	2		
D31	Harvard	5	0-4	.000	0-0	.000	0-2	.000	2-0	2	Ó	1	Ō	Ō	Ó	0	Career	4 vs. Northeastern (2/4/09)
J3	at Northeastern	4	0-0	.000	0-0	.000	0-0	.000	0-0	0	0	0	0	1	0	0		
J5	Old Dominion	3	0-0	.000	0-0	.000	0-0	.000	0-1	1	0	0	1	0	0	0	STEALS	
J7	at UNCW	6	2-2	1.000	0-0	.000	0-0	.000	0-0	0	0	0	0	1	1	4	Season	3 at Loyola (III.) (12/2/08)
J10	James Madison	4	1-3	.333	0-0	.000	0-0	.000	1-0	1	2	0	1	0	0	2	Career	3 at Loyola (III.) (12/2/08)
J14	George Mason	7	1-2	.500	0-0	.000	0-2	.000	2-0	2	0	1	0	1	0	2		
J17	at Delaware							DNP									BLOCKED S	luoto
J21	at Hofstra	10	0-1	.000	0-0	.000	0-2	.000	0-0	0	0	0	1	1	0	0	-	
J24	at Drexel	7	1-1	1.000	0-0	.000	1-2	.500	0-2	2 2	0	0	0	1	0	3	Season	1, 8 times, most recently
J28	Towson	10	1-1	1.000	0-0	.000	1-4	.250	0-2		2	0	0	0	2	3		at Drexel (1/24/09)
• J31	Georgia State	21	4-4	1.000	0-0	.000	1-4	.250	2-3	5	3	0	1	0	0	9	Career	2 at UNCW (2/13/08)
• F4	Northeastern	14	3-5	.600	0-0	.000	0-1	.000	3-3	6	3	4	1	0	0	6		
F7	at VCU																MINUTES	
F11	UNCW																Season	23 at Liberty (11/29/08)
F14	at James Madison																	
F18	at Towson																Career	23 at Liberty (11/29/08)
F21 F25	ESPN BracketBuste	ers.																
F25 F28	at Old Dominion Drexel																	
r∠ö	DIEXEI																	

# KITTS' CAREER STATISTICS

Season	G-GS	Min-Avg	FG-A	Pct	3FG-A	Pct	FT-A	Pct	OR-DR	Reb-Avg	PF-FO	Α	то	Blk	St	Pts-Avg
2007-08	16-0	147-9.2	17-29	.586	0-0	.000	5-13	.385	18-18	36-2.3	9-0	7	9	6	0	39-2.4
2008-09	21-2	229-10.9	32-59	.542	0-0	.000	9-35	.257	26-29	55-2.6	28-1	15	18	8	9	73-3.5
Career	37-2	376-10.2	49-88	.557	0-0	.000	14-48	.292	44-47	91-2.5	37-1	22	27	14	9	112-3.0

KITTS'	CAA STA	TISTICS														
Season	G-GS	Min-Avg	FG-A	Pct	3FG-A	Pct	FT-A	Pct	OR-DR	Reb-Avg	PF-FO	Α	то	Blk	St	Pts-Avg
2007-08	7-0	63-9.0	10-15	.667	0-0	.000	2-4	.500	9-6	15-2.1	4-0	5	1	3	0	22-3.1
2008-09	11-2	98-8.9	14-20	.700	0-0	.000	3-15	.200	9-12	21-1.8	10-0	5	7	6	4	31-2.8
Career	18-1	161-8.9	24-35	.686	0-0	.000	5-19	.263	18-18	36-2.0	14-0	10	8	9	4	53-2.9

# '08-09 TRIBE BASKETBALL

29

# 2008-09 William & Mary Men's Basketball William and Mary Season Schedule/Results & Leaders (as of Feb 04, 2009) All games

<b>RECORD:</b>		OVERALL	H	OME		AWAY	NEUTRAL
ALL GAME	ES	7-15		5-7		1-8	1-0
CONFEREN	NCE	2-10		1-6		1-4	0-0
NON-CONI	FERENCE	5-5		4-1		0-4	1-0
Date	Opponent		Score		Att.	High Points	High Rebounds
11/14/08	at Penn State		51-65	L	8026	(15)Sumner, Danny	(6)McCurdy, Sean
11/16/08	at Ohio University		55-74	L	3846	(12)Sumner, Danny	(5)Sumner, Danny
11/19/08	NORFOLK STATE		w 74-58		2022	(24)Sumner, Danny	(6)Darnell, Chris
							(6)Stein, Peter
11/22/08	NAVY		99-102	LOT	1867	(31)Schneider, David	(11)Sumner, Danny
11/25/08	RADFORD	•	w 73-53		665	(21)Sumner, Danny	(7)Darnell, Chris
11/28/08	^vs South Carolina State	e v	w 74-63		1064	(22)Schneider, David	(7)Darnell, Chris
11/29/08	^at Liberty		74-80	LOT	934	(23)Sumner, Danny	(7)Darnell, Chris
	-					(23)Schneider, David	(7)McDowell, Quinn
12/02/08	at Loyola		61-64	L	1517	(18)Sumner, Danny	(6)Brown, Kendrix
12/06/08	*VCU		50-66	L	2318	(18)Sumner, Danny	(11)Stein, Peter
12/20/08	HAVERFORD	•	w 83-50		971	(16)Smith, Alex	(8)McDowell, Quinn
12/31/08	HARVARD	•	w 67-54		2083	(16)Schneider, David	(10)McDowell, Quinn
01/03/09	*at Northeastern		44-60	L	1023	(14)Sumner, Danny	(5)Sumner, Danny
1/5/09	<b>*OLD DOMINION</b>		50-62	L	2077	(17)Schneider, David	(4)Stein, Peter
							(4)McCurdy, Sean
01/07/08	*at UNC Wilmington		w 73-59		3682	(17)Schneider, David	(4)Schneider, David
1/10/09	*JAMES MADISON		65-74	L	2437	(16)Sumner, Danny	(8)Sumner, Danny
1/14/09	*GEORGE MASON		57-61	L	2283	(17)Sumner, Danny	(11)Schneider, David
1/17/09	*at Delaware		62-71	L	2726	(15)McDowell, Quinn	(9)McDowell, Quinn
							(9)Brown, Kendrix
01/21/09	*at Hofstra		44-54	L	1833	(18)Schneider, David	(6)Stein, Peter
1/24/09	*at Drexel		49-62	L	2432	(17)Schneider, David	(5)McDowell, Quinn
1/28/09	*TOWSON		56-69	L	1237	(19)Sumner, Danny	(7)McCurdy, Sean
1/31/09	*GEORGIA STATE		51-58	L	2241	(9)Kitts, Marcus	(9)McDowell, Quinn
2/4/09	*NORTHEASTERN		w 68-63		1709	(19)McDowell, Quinn	(8)Stein, Peter

\* = Conference game

^ = Liberty Thanksgiving Classic (Lynchburg, Va.)

Attendance Summary	Games	Attend	Avg/Game
Home	12	21999	1833
Away	9	26019	2891
Neutral	1	1064	1064
Total	22	49082	2231

# 2008-09 William & Mary Men's Basketball William and Mary Combined Team Statistics (as of Feb 04, 2009) All games

RECO	RD:		OV	ERAI	LL	H	IOME		A	WAY			NEU'	TRA	L	_				
ALL G				7-15			5-7			1-8				-0						
	ERENCE			2-10			1-6			1-4				-0						
NON-C	CONFER	ENCE		5-5			4-1			0-4			1	-0						
			Tota		3-Poi	nt	F-Thro	ow	F	Rebou	unds									
## Player	gp-gs	min avg	fg-fga	fg%	3fg-fga			ft%	off	def	tot	avg	pf	dq	а	to	blk	stl	pts	avg
02 Schneider, David		700 33.3			54-175		62-72	.86		51	65		57		56	28			294	14.0
22 Sumner, Danny		71232.4			44-129		40-71	.56		71		4.2	36	0	28	40			308	14.0
20 McDowell, Quinn	22-7				16-42	.38	40-50	.80		68	102		31	0	21	27	0	15	204	9.3
15 Stein, Peter	22-20	529 24.0	46-111	.41	5-18	.27	25-43	.58	33	66	99	4.5	61	2	38	50	9	13	122	5.5
04 Smith, Alex	12-4	134 11.2	18-40	.45	3-6	.50	18-27	.66	5 17	15	32	2.7	11	0	3	6	0	3	57	4.8
03 Darnell, Chris	19-12	428 22.5	28-74	.37	7-33	.21	26-29	.89	32	53	85	4.5	41	1	31	29	5	6	89	4.7
24 McCurdy, Sean	16-10	358 22.4	26-58	.44	4-16	.25	14-22	.63	5 7	33	40	2.5	36	1	41	44	0	19	70	4.4
45 Kitts, Marcus		229 10.9		.54			9-35	.25		29		2.6	28	1	15	19	8	9	73	3.5
01 Brown, Kendrix		448 21.3		.34			16-24	.66		48	66		42	0	44	32		16	71	3.4
12 McFadden, Matt	20-0			.39	10-34	.29	2-9	.22		19		1.2	14	0	21	27	2	8	66	3.3
00 Hess, Steven	17-0	97 5.7		.55		.00	6-6	1.000	) 8	9	17	1.0	11	0	4	9	6	3	26	1.5
Team									41	35	76		1			5				
Total	22	4525	486-118	.41	150-476	.31	258-388	.66	256		753	34.2	369	7	302	316	50	136	138	62.7
Opponents	22	4525	511-118	.43	152-436				238	508	746	33.9	396	10	285	301	83	172	142	64.6
TEAM STATISTICS		W&M	OP	Р			Date	(	Орроі	nent							Sco	re		Att.
SCORING		1380	142				11/14/0		at Pen		ate				L		51-6	65	8	026
Points per game		62.7	64.	6			11/16/0		at Ohi						L		55-7			346
Scoring margin		-1.9		-			11/19/0		NORF	OLK	STA	TE			W		74-5			)22
FIELD GOALS-ATT	4	86-1180	511-118	4			11/22/0			~ ~ ~ ~							9-1			367
Field goal pct		.412	.43	2		^	11/25/0 11/28/0		RADF /s Sol		aroli	na St	ato		N N		73-5 74-6			365 064
3 POINT FG-ATT		150-476	152-43	6			11/29/0		at Libe		aron		aic				74-8			934
3-point FG pct		.315	.34	9			12/02/0		at Loy						L		61-6	54		517
3-pt FG made per ga	am	6.8	6.	9		*	12/06/0	-	VCU						L		50-6			318
FREE THROWS-ATT	•	258-388	248-35	5			12/20/0		HAVE		RD				W		83-5			971
Free throw pct		.665	.69	9			12/31/0				toro				W		67-5			083
F-Throws made per	ga	11.7	11.	3		*	01/03/0 1/5/09		at Nor OLD D						L		44-6 50-6			)23 )77
REBOUNDS	-	753	74	6		*	01/07/0		at UN						Ŵ		73-5			582
Rebounds per game		34.2	33.	9		*	1/10/09		JAME						L		65-7			437
Rebounding margin		+0.3		-		*	1/14/09		GEOR			ON			L		57-6			283
ASSISTS		302	28	5			1/17/09		at Dela		Э				L		62-7			726
Assists per game		13.7	13.	0			01/21/0		at Hof						L		44-5			333
TURNOVERS		316	30	1		*	1/24/09 1/28/09		at Dre: TOWS						L		49-6 56-6			432 237
Turnovers per game		14.4	13.			*	1/20/09		GEOR		STA	TF			L		50-0 51-5			241
Turnover margin		-0.7		-			2/4/09		NORT						W		68-6			798
Assist/turnover ratio		1.0	0.	9																
STEALS		136	17				= Confer				<u>.</u>									
Steals per game		6.2	7.			^ =	= Liberty	Tha	nksgi	ving	Clas	sic (L	.ynch	burg	g, Va	a.)				
BLOCKS		50		3																
Blocks per game		2.3	3.																	
ATTENDANCE		21999	2708																	
		10,1000	0.000																	

Score by Periods	1st	2nd	ОТ	OT2	ОТЗ	Totals
William and Mary	604	729	20	14	13	1380
Opponents	623	743	20	20	16	1422

12-1833

-

9-2891

1-1064

Home games-Avg/Gam

Neutral site-Avg/Game

# 2008-09 William & Mary Men's Basketball William and Mary Team Game-by-Game Comparison (as of Feb 04, 2009) All games

Opponent	1st 2nd	Score	Mar	Total FG	FG Pct	3-Pointers	3FG Pct Free T	Free Throw	FT Pct	Rebounds		Assist T/Over	/Over E	Block	Steal	Fouls
Penn State			(14) 2	ဖ	_	7-25/8-20	.280/.400	4-7/11-15	ω	27/32 (		15/11 1	15/13			14/13
Ohio University	28/30 27/44	55-74	(19) 2	(19) 21-49/27-55 .429/.491		3-13/8-13	.231/.615 10-15/	10-15/12-16	.667/.750			8/17 1	19/13	4/5		16/19
NORFOLK STATE	31/20 43/38	74-58	+16	25-47/23-61	.532/.377	.532/.377 10-23/4-15	.435/.267	.435/.267 14-20/8-16	.700/.500	36/30 +6	-				5/11	13/18
NAVY	32/29 34/37	99-102	(3) 3	5-74/34-75	.473/.453	35-74/34-75 .473/.453 14-34/14-36	.412/.389	.412/.389 15-22/20-29	.682/.690	0 40/50 (1						26/21
RADFORD	30/34 43/19	73-53	+20 1	+20 19-47/20-48	.404/.417	7-20/4-13	.350/.308	.350/.308 28-32/9-11	.875/.818	30/31 (						20/29
South Carolina State	35/27 39/36	74-63	+11	26-54/26-53 .481/.491 10-26/3-12	.481/.491	10-26/3-12	.385/.250 12-20,	8-16	.600/.500 38/29	38/29 +	+9 18	18/15 1				18/20
Liberty	28/28 32/32	74-80	(6) 2	27-70/26-63	.386/.413	13-46/5-30	.283/.167	.283/.167 7-9/23-32	.778/.719	49/38 +	_					27/17
Loyola	16/29 45/35	61-64	(3) 2	22-59/25-57 .373/.439		7-23/4-16	.304/.250	.304/.250 10-18/10-16	.556/.625	34/41 (						15/18
VCU	27/33 23/33	50-66	(16) 1	(16) 18-55/23-48	.327/.479	4-19/13-26	.211/.500	10-18/7-11	.556/.636	38/30 +	_					12/20
HAVERFORD	40/27 43/23	83-50	+33 3	+33 33-62/22-52	.532/.423	7-23/5-16	.304/.313	.304/.313 10-19/1-2	.526/.500	39/25 +			_			9/16
HARVARD	37/28 30/26	67-54	+13	24-55/21-60	.436/.350	4-11/7-23	.364/.304	15-21/5-9	.714/.556	50/26 +	_					13/16
Northeastern	22/30 22/30	44-60	(16) 1	13-38/22-47	.342/.468	3-13/5-14	.231/.357 15-19/	15-19/11-15	.789/.733	23/30 (						16/18
OLD DOMINION	23/23 27/39	50-62	(12) 1	(12) 17-46/22-53	.370/.415	7-18/10-21	.389/.476	9-13/8-12	.692/.667	26/40 (1	_					14/15
UNC Wilmington	26/30 47/29	73-59	+14 2	27-47/21-55	.574/.382	5-12/11-31	.417/.355	.417/.355 14-16/6-8								12/18
JAMES MADISON	29/29 36/45	65-74	(9) 2	21-65/20-42	.323/.476	5-27/7-18	.185/.389 18-23/	18-23/27-30			_		-			25/23
GEORGE MASON	26/29 31/32	57-61	(4)	22-60/23-49	.367/.469	6-25/6-16	.240/.375	7-12/9-14	.583/.643		- 9		13/16	1/6		14/12
Delaware	26/31 36/40	62-71	(9) 2	21-58/24-55	.362/.436	4-21/8-24	.190/.333 16-23/	16-23/15-22	.696/.682	44/34 +	+10 8	8/15				22/18
Hofstra	17/15 27/39	44-54	(10) 1	(10) 14-48/19-52	.292/.365	7-19/8-19	.368/.421	9-13/8-13	.692/.615	26/42 (1	(16) 13					14/14
Drexel	25/33 24/29	49-62	(13) 1	(13) 19-53/22-46	.358/.478	7-19/7-18	.368/.389	4-9/11-14	.444/.786	26/34 (	-					17/16
TOWSON	36/37 20/32	56-69	(13) 2	(13) 20-44/26-62	.455/.419	8-17/2-11	.471/.182 8-20/1		.400/.789	30/39 (						16/17
GEORGIA STATE	18/20 33/38	51-58	2	20-51/21-49	.392/.429	5-22/6-18	.227/.333 6-13/1	6-13/10-20	.462/.500	38/33 +		10/12				18/16
NORTHEASTERN	28/26 40/37	68-63	+5 N	22-46/21-53 .478/.396 7-20/7-26	.478/.396	7-20/7-26	.350/.269 17-26/	14-15	.654/.933 31/31	31/31	- 16	-	11/9	2/2		18/22

Note: Game totals are displayed in the format TEAM/OPPONENT for each category

# 2008-09 William & Mary Men's Basketball William and Mary Season Schedule/Results & Leaders (as of Feb 04, 2009) Conference games

2/06/08         *VCU         50-66         L         2318         (18)Sumner, Danny         (11)Stein, Peter           01/03/09         *at Northeastern         44-60         L         1023         (14)Sumner, Danny         (5)Sumner, Danny           /5/09         *OLD DOMINION         50-62         L         2077         (17)Schneider, David         (4)Stein, Peter           /1/07/08         *at UNC Wilmington         W         73-59         3682         (17)Schneider, David         (4)Schneider, David           /10/09         *JAMES MADISON         65-74         L         2437         (16)Sumner, Danny         (8)Sumner, Danny           /14/09         *GEORGE MASON         57-61         L         2283         (17)Sumner, Danny         (11)Schneider, David           /17/09         *at Delaware         62-71         L         2437         (16)Sumner, Danny         (11)Schneider, David           /121/09         *at Hofstra         44-54         L         1833         (18)Schneider, David         (9)McDowell, Qui           /24/09         *at Hofstra         44-54         L         1833         (18)Schneider, David         (5)McDowell, Qui           /28/09         *TOWSON         56-69         L         1237         (19)Sumner, Danny	RECORD:	:	OVERALL	Н	OME	AWAY	NEUTRAL
NON-CONFERENCE         0-0         0-0         0-0         0-0           Date         Opponent         Score         Att.         High Points         High Rebounds           2/06/08         *VCU         50-66         L         2318         (18)Summer, Danny         (11)Stein, Peter           01/03/09         *at Northeastern         44-60         L         1023         (14)Summer, Danny         (5)Summer, Danny           /5/09         *OLD DOMINION         50-62         L         2037         (17)Schneider, David         (4)Stein, Peter           01/07/08         *at UNC Wilmington         W         73-59         3682         (17)Schneider, David         (4)Schneider, David           1/10/09         *IAMES MADISON         65-74         L         2437         (16)Summer, Danny         (8)Summer, Danny           /1/1/09         *GEORGE MASON         57-61         L         2283         (17)Summer, Danny         (11)Schneider, David           /17/09         *at Delaware         62-71         L         2726         (15)McDowell, Quinn         (9)McDowell, Qui           /121/09         *at Hofstra         44-54         L         1833         (18)Schneider, David         (5)McDowell, Qui           /24/09         *at Drexel	ALL GAM	ES	2-10		1-6	1-4	0-0
Date         Opponent         Score         Att.         High Points         High Rebounds           2/06/08         *VCU         50-66         L         2318         (18)Sumner, Danny         (11)Stein, Peter           01/03/09         *at Northeastern         44-60         L         1023         (14)Sumner, Danny         (5)Sumner, Danny           /5/09         *OLD DOMINION         50-62         L         2077         (17)Schneider, David         (4)Stein, Peter           01/07/08         *at UNC Wilmington         W         73-59         3682         (17)Schneider, David         (4)Schneider, David           /10/09         *JAMES MADISON         65-74         L         2437         (16)Sumner, Danny         (8)Sumner, Danny           /14/09         *GEORGE MASON         57-61         L         2283         (17)Schneider, David         (4)Schneider, David           /17/09         *at Delaware         62-71         L         2726         (15)McDowell, Quin         (9)McDowell, Qui           /12/109         *at Hofstra         44-54         L         1833         (18)Schneider, David         (6)Stein, Peter           /24/09         *at Drexel         49-62         L         2432         (17)Schneider, David         (5)McDowell, Qui	CONFERE	NCE	2-10		1-6	1-4	0-0
2/06/08       *VCU       50-66       L       2318       (18)Sumner, Danny       (11)Stein, Peter         01/03/09       *at Northeastern       44-60       L       1023       (14)Sumner, Danny       (5)Sumner, Danny         /5/09       *OLD DOMINION       50-62       L       2077       (17)Schneider, David       (4)Stein, Peter         /10/07/08       *at UNC Wilmington       W       73-59       3682       (17)Schneider, David       (4)Schneider, David         /10/09       *JAMES MADISON       65-74       L       2437       (16)Sumner, Danny       (8)Sumner, Danny         /14/09       *GEORGE MASON       57-61       L       2283       (17)Schneider, David       (9)McDowell, Qui         /17/09       *at Delaware       62-71       L       2726       (15)McDowell, Quinn       (9)McDowell, Qui         /121/09       *at Hofstra       44-54       L       1833       (18)Schneider, David       (6)Stein, Peter         /24/09       *at Drexel       49-62       L       2432       (17)Schneider, David       (5)McDowell, Qui         /28/09       *TOWSON       56-69       L       1237       (19)Sumner, Danny       (7)McCurdy, Sean         /31/09       *GEORGIA STATE       51-58	NON-CON	FERENCE	0-0		0-0	0-0	0-0
1/03/09       *at Northeastern       44-60       L       1023 (14)Sumner, Danny       (5)Sumner, Danny         1/03/09       *OLD DOMINION       50-62       L       2077 (17)Schneider, David       (4)Stein, Peter         01/07/08       *at UNC Wilmington       W       73-59       3682 (17)Schneider, David       (4)Schneider, David         01/07/08       *at UNC Wilmington       W       73-59       3682 (17)Schneider, David       (4)Schneider, David         1/10/09       *JAMES MADISON       65-74       L       2437 (16)Sumner, Danny       (8)Sumner, Danny         /14/09       *GEORGE MASON       57-61       L       2283 (17)Sumner, Danny       (11)Schneider, David         /17/09       *at Delaware       62-71       L       2726 (15)McDowell, Quinn       (9)McDowell, Qui         /121/09       *at Hofstra       44-54       L       1833 (18)Schneider, David       (6)Stein, Peter         /24/09       *at Drexel       49-62       L       2432 (17)Schneider, David       (5)McDowell, Qui         /28/09       *TOWSON       56-69       L       1237 (19)Sumner, Danny       (7)McCurdy, Sean         /31/09       *GEORGIA STATE       51-58       L       2241 (9)Kitts, Marcus       (9)McDowell, Qui	Date	Opponent		Score		Att. High Points	High Rebounds
/5/09       *OLD DOMINION       50-62       L       2077       (17)Schneider, David       (4)Stein, Peter         /10/07/08       *at UNC Wilmington       W       73-59       3682       (17)Schneider, David       (4)Schneider, David         /10/09       *JAMES MADISON       65-74       L       2437       (16)Sumner, Danny       (8)Sumner, Danny         /14/09       *GEORGE MASON       57-61       L       2283       (17)Sumner, Danny       (11)Schneider, David         /17/09       *at Delaware       62-71       L       2726       (15)McDowell, Quinn       (9)McDowell, Qui         /121/09       *at Hofstra       44-54       L       1833       (18)Schneider, David       (5)McDowell, Qui         /24/09       *at Drexel       49-62       L       2432       (17)Schneider, David       (5)McDowell, Qui         /28/09       *TOWSON       56-69       L       1237       (19)Sumner, Danny       (7)McCurdy, Sean         /31/09       *GEORGIA STATE       51-58       L       2241       (9)Kitts, Marcus       (9)McDowell, Qui	12/06/08	*VCU		50-66	L	2318 (18)Sumner, Danny	(11)Stein, Peter
(4)McCurdy, Sean         (10/09         *JAMES MADISON         (5-74       L         (10/09         *JAMES MADISON         (5-74       L         (2437         (16)Sumner, Danny         (11)Schneider, David         (17/09         *at Delaware         (2-71         (21/09         *at Hofstra         (44-54         (1833         (18)Schneider, David         (9)Brown, Kendrix         (24/09         *at Hofstra         (12/109         *at Hofstra         (12/200         *at Drexel         (12/200         *at Drexel         (12/20	01/03/09	*at Northeastern		44-60	L	1023 (14)Sumner, Danny	(5)Sumner, Danny
01/07/08       *at UNC Wilmington       W       73-59       3682 (17)Schneider, David       (4)Schneider, David         /10/09       *JAMES MADISON       65-74       L       2437 (16)Sumner, Danny       (8)Sumner, Danny         /14/09       *GEORGE MASON       57-61       L       2283 (17)Sumner, Danny       (11)Schneider, David         /17/09       *at Delaware       62-71       L       2726 (15)McDowell, Quinn       (9)McDowell, Quinn         /121/09       *at Hofstra       44-54       L       1833 (18)Schneider, David       (6)Stein, Peter         /24/09       *at Drexel       49-62       L       2432 (17)Schneider, David       (5)McDowell, Qui         /28/09       *TOWSON       56-69       L       1237 (19)Sumner, Danny       (7)McCurdy, Sean         /31/09       *GEORGIA STATE       51-58       L       2241 (9)Kitts, Marcus       (9)McDowell, Qui	1/5/09	*OLD DOMINION		50-62	L	2077 (17)Schneider, Dav	id (4)Stein, Peter
/10/09       *JAMES MADISON       65-74       L       2437       (16)Sumner, Danny       (8)Sumner, Danny         /14/09       *GEORGE MASON       57-61       L       2283       (17)Sumner, Danny       (11)Schneider, David         /17/09       *at Delaware       62-71       L       2726       (15)McDowell, Quinn       (9)McDowell, Qui         /121/09       *at Hofstra       44-54       L       1833       (18)Schneider, David       (6)Stein, Peter         /24/09       *at Drexel       49-62       L       2432       (17)Schneider, David       (5)McDowell, Qui         /28/09       *TOWSON       56-69       L       1237       (19)Sumner, Danny       (7)McCurdy, Sean         /31/09       *GEORGIA STATE       51-58       L       2241       (9)Kitts, Marcus       (9)McDowell, Qui							(4)McCurdy, Sean
/14/09       *GEORGE MASON       57-61       L       2283       (17)Sumner, Danny       (11)Schneider, David         /17/09       *at Delaware       62-71       L       2726       (15)McDowell, Quinn       (9)McDowell, Qui         /17/09       *at Hofstra       44-54       L       1833       (18)Schneider, David       (6)Stein, Peter         /121/09       *at Drexel       49-62       L       2432       (17)Schneider, David       (5)McDowell, Qui         /28/09       *TOWSON       56-69       L       1237       (19)Sumner, Danny       (7)McCurdy, Sean         /31/09       *GEORGIA STATE       51-58       L       2241       (9)Kitts, Marcus       (9)McDowell, Qui	01/07/08	*at UNC Wilmington	V	N 73-59		3682 (17)Schneider, Dav	rid (4)Schneider, David
/17/09*at Delaware62-71L2726(15)McDowell, Quinn(9)McDowell, Quin01/21/09*at Hofstra44-54L1833(18)Schneider, David(6)Stein, Peter/24/09*at Drexel49-62L2432(17)Schneider, David(5)McDowell, Qui/28/09*TOWSON56-69L1237(19)Sumner, Danny(7)McCurdy, Sean/31/09*GEORGIA STATE51-58L2241(9)Kitts, Marcus(9)McDowell, Qui	1/10/09	*JAMES MADISON		65-74	L	2437 (16)Sumner, Danny	(8)Sumner, Danny
(9)Brown, Kendrix           01/21/09         *at Hofstra         44-54         L         1833         (18)Schneider, David         (6)Stein, Peter           /24/09         *at Drexel         49-62         L         2432         (17)Schneider, David         (5)McDowell, Qui           /28/09         *TOWSON         56-69         L         1237         (19)Sumner, Danny         (7)McCurdy, Sean           /31/09         *GEORGIA STATE         51-58         L         2241         (9)Kitts, Marcus         (9)McDowell, Qui	1/14/09	*GEORGE MASON		57-61	L	2283 (17)Sumner, Danny	(11)Schneider, Dav
01/21/09       *at Hofstra       44-54       L       1833       (18)Schneider, David       (6)Stein, Peter         /24/09       *at Drexel       49-62       L       2432       (17)Schneider, David       (5)McDowell, Qui         /28/09       *TOWSON       56-69       L       1237       (19)Sumner, Danny       (7)McCurdy, Sean         /31/09       *GEORGIA STATE       51-58       L       2241       (9)Kitts, Marcus       (9)McDowell, Qui	1/17/09	*at Delaware		62-71	L	2726 (15)McDowell, Qui	inn (9)McDowell, Quin
/24/09         *at Drexel         49-62         L         2432         (17)Schneider, David         (5)McDowell, Qui           /28/09         *TOWSON         56-69         L         1237         (19)Sumner, Danny         (7)McCurdy, Sean           /31/09         *GEORGIA STATE         51-58         L         2241         (9)Kitts, Marcus         (9)McDowell, Qui							(9)Brown, Kendrix
/28/09         *TOWSON         56-69         L         1237         (19)Sumner, Danny         (7)McCurdy, Sean           /31/09         *GEORGIA STATE         51-58         L         2241         (9)Kitts, Marcus         (9)McDowell, Qui	01/21/09	*at Hofstra		44-54	L	1833 (18)Schneider, Dav	rid (6)Stein, Peter
/31/09 *GEORGIA STATE 51-58 L 2241 (9)Kitts, Marcus (9)McDowell, Qui	1/24/09	*at Drexel		49-62	L	2432 (17)Schneider, Dav	rid (5)McDowell, Quin
	1/28/09	*TOWSON		56-69	L	1237 (19)Sumner, Danny	(7)McCurdy, Sean
/4/09 *NORTHEASTERN W 68-63 1798 (19)McDowell, Quinn (8)Stein, Peter	1/31/09	*GEORGIA STATE		51-58	L	2241 (9)Kitts, Marcus	(9)McDowell, Quin
	2/4/09	*NORTHEASTERN	V	w 68-63		1798 (19)McDowell, Qui	inn (8)Stein, Peter

\* = Conference game

^ = Liberty Thanksgiving Classic (Lynchburg, Va.)

Attendance Summary	Games	Attend	Avg/Game
Home	7	14391	2056
Away	5	11696	2339
Neutral	0	0	0
Total	12	26087	2174

# 2008-09 William & Mary Men's Basketball William and Mary Combined Team Statistics (as of Feb 04, 2009) **Conference** games

	RECO	RD:		ov	ERAI	LL	Н	OME		А	WAY	r		NEUI	ſRA	L	_				
	ALL G	AMES			2-10			1-6			1-4			0-	0						
	CONFI	ERENCI	Ξ		2-10			1-6			1-4			0-	0						
	NON-C	CONFER	RENCE		0-0			0-0			0-0			0-	0						
				Total		3-Poi	int	F-Thro	w	F	Rebou	unds									
##	Player	gp-gs	min avg	fg-fga	fg%	3fg-fga	3fg%	ft-fta	ft%	off	def	tot a	avg	pf (	dq	а	to	blk	stl	pts	avg
02	Schneider, David	11-10	357 32.5	45-137	.32	22-82	.26	27-33	.81	11	29	40	3.6	29	1	18	15	1	15	139	12.6
22	Sumner, Danny	12-11	353 29.4	43-137	.31	19-66	.28	23-34	.67	8	31	39	3.3	18	0	17	19	8	5	128	10.7
20	McDowell, Quinn	12-7	360 30.0	43-78	.55	11-24	.45	24-31	.77	16	40	56	4.7	20	0	11	17	0	10	121	10.1
15	Stein, Peter	12-10	286 23.8	21-63	.33	3-8	.37	8-23	.34	23	34	57	4.8	32	1	19	28	4	5	53	4.4
24	McCurdy, Sean	12-7	245 20.4	16-40	.40	2-10	.20	11-18	.61	3	23	26	2.2	27	1	22	30	0	13	45	3.8
03	Darnell, Chris	9-2	159 17.7	10-31	.32	0-8	.00	13-15	.86	13	21	34	3.8	17	0	6	11	1	2	33	3.7
01	Brown, Kendrix	12-7	252 21.0	15-40	.37	4-14	.28	10-11	.90	10	19	29	2.4	26	0	22	17	3	10	44	3.7
04	Smith, Alex	10-4	106 10.6	10-29	.34	2-5	.40	9-15	.60	11	10	21	2.1	8	0	3	5	0	1	31	3.1
45	Kitts, Marcus	11-2	98 8.9	14-20	.70	0-0	.00	3-15	.20	9	12	21	1.9	10	0	5	7	6	4	31	2.8
12	McFadden, Matt	10-0	11611.6	11-28	.39	5-15	.33	1-6	.16	2	7	9	0.9	6	0	7	8	0	3	28	2.8
00	Hess, Steven	10-0	68 6.8	6-8	.75	0-0	.00	4-4	1.000	3	6	9	0.9	5	0	3	4	5	2	16	1.6
	Team									21	19	40					3				
	Total	12	2400	234-611	.38	68-232	.29	133-205	.64	130	251	3813	1.8	198	3	133	164	28	70	669	55.8
	Opponents	12	2400	264-611	.43	90-242	.37	141-193	.73	126	287	4133	4.4	209	5	160	156	52	96	759	63.2

TEAM STATISTICS	W&M	OPP	Date
SCORING	669	759	* 12/06/08
Points per game	55.8	63.2	* 01/03/09
Scoring margin	-7.5	-	* 1/5/09
FIELD GOALS-ATT	234-611	264-611	* 01/07/08 * 1/10/09
Field goal pct	.383	.432	* 1/14/09
3 POINT FG-ATT	68-232	90-242	* 1/17/09
3-point FG pct	.293	.372	* 01/21/09
3-pt FG made per gam	5.7	7.5	* 1/24/09
FREE THROWS-ATT	133-205	141-193	* 1/28/09
Free throw pct	.649	.731	* 1/31/09 * 2/4/09
F-Throws made per ga	11.1	11.8	2/4/09
REBOUNDS	381	413	* = Conferen
Rebounds per game	31.8	34.4	^ = Liberty T
Rebounding margin	-2.7	-	
ASSISTS	133	160	
Assists per game	11.1	13.3	
TURNOVERS	164	156	
Turnovers per game	13.7	13.0	
Turnover margin	-0.7	-	
Assist/turnover ratio	0.8	1.0	
STEALS	70	96	
Steals per game	5.8	8.0	
BLOCKS	28	52	
Blocks per game	2.3	4.3	
ATTENDANCE	14391	11696	
Home games-Avg/Gam	7-2056	5-2339	
Neutral site-Avg/Game	-	0-0	

Date	Opponent		Score	Att.
12/06/08	VCU	L	50-66	2318
01/03/09	at Northeastern	L	44-60	1023
1/5/09	OLD DOMINION	L	50-62	2077
01/07/08	at UNC Wilmington	W	73-59	3682
1/10/09	JAMES MADISON	L	65-74	2437
1/14/09	GEORGE MASON	L	57-61	2283
1/17/09	at Delaware	L	62-71	2726
01/21/09	at Hofstra	L	44-54	1833
1/24/09	at Drexel	L	49-62	2432
1/28/09	TOWSON	L	56-69	1237
1/31/09	GEORGIA STATE	L	51-58	2241
2/4/09	NORTHEASTERN	W	68-63	1798

nce game

Thanksgiving Classic (Lynchburg, Va.)

Score by Periods	1st	2nd	<b>Totals</b>
William and Mary	303	366	669
Opponents	336	423	759

# 2008-09 William & Mary Men's Basketball William and Mary Team Game-by-Game Comparison (as of Feb 04, 2009) Conference games

Opponent	1st 2nd	Score	Mar	1st 2nd Score Mar Total FG FG Pct 3-Pointers 3FG Pct Free	FG Pct	<b>3-Pointers</b>	3FG Pct	Free Throw	Throw FT Pct Rebounds Assist T/Over Block Steal Fouls	Reboui	nds /	Assist T	<b>F/Over</b>	Block	Steal	Fouls
VCU	27/33 23/33 50-66	50-66	(16)	(16) 18-55/23-48 .327/.479 4-19/13-26 .211/.500 10-1	.327/.479	4-19/13-26	.211/.500	8/7-11	.556/.636 38/30	38/30	+ 8	13/15	14/13	2/7	6/6	12/20
Northeastern	22/30 22/30 44-60		(16)	(16) 13-38/22-47 .342/.468 3-13/5-14 .231/.357 15-19/11-15 .789/.733 23/30	.342/.468	3-13/5-14	.231/.357	15-19/11-15	.789/.733	23/30	9	8/9	13/9	2/4	4/8	16/18
OLD DOMINION	23/23 27/39 50-62	50-62	(12)	(12) 17-46/22-53 .370/.415 7-18/10-21 .389/.476 9-13/8-12	.370/.415	7-18/10-21	.389/.476	9-13/8-12	.692/.667	26/40 (	) (14)	8/17	15/15	2/6	6/6	14/15
UNC Wilmington	26/30 47/29 73-59	73-59	+14	27-47/21-55	.574/.382	5-12/11-31	.417/.355	14-16/6-8	.875/.750	24/32	8		12/18	5/1		12/18
JAMES MADISON	29/29 36/45 65-74	65-74	(9)	(9) 21-65/20-42 .323/.476 5-27/7-18 .185/.389 18-23/27-30 .783/.900 39/32	.323/.476	5-27/7-18	.185/.389	18-23/27-30	.783/.900	39/32		11/15	15/20	2/4		25/23
GEORGE MASON	26/29 31/32 57-61	57-61	(4)	(4) 22-60/23-49 .367/.469 6-25/6-16	.367/.469	6-25/6-16	.240/.375	.240/.375 7-12/9-14	.583/.643		•		13/16	1/6	7/10	14/12
Delaware	26/31 36/40 62-71	62-71	(9)	(9) 21-58/24-55 .362/.436 4-21/8-24	.362/.436		.190/.333	.190/.333 16-23/15-22	.696/.682	2 44/34 +	+10		11/7	0/1		22/18
Hofstra	17/15 27/39 44-54	44-54	(10)	(10) 14-48/19-52 .292/.365 7-19/8-19	.292/.365		.368/.421	.368/.421 9-13/8-13	.692/.615		(16)	13/12	14/17	5/9		14/14
Drexel	25/33 24/29	49-62	(13)	(13) 19-53/22-46 .358/.478 7-19/7-18	.358/.478		.368/.389	.368/.389 4-9/11-14	.444/.786	26/34	(8)			3/8		17/16
TOWSON	36/37 20/32 56-69	56-69	(13)	(13) 20-44/26-62 .455/.419 8-17/2-11	.455/.419		.471/.182	.471/.182 8-20/15-19	.400/.789	30/39	(9)	13/13		3/3		16/17
GEORGIA STATE	18/20 33/38 51-58	51-58	5	(7) 20-51/21-49 .392/.429 5-22/6-18	.392/.429		.227/.333 6-13	3/10-20	.462/.500	38/33	<del>,</del>	10/12	15/7	1/1	5/12	18/16
NORTHEASTERN	28/26 40/37 68-63	68-63	÷	+5 22-46/21-53 .478/.396 7-20/7-26	.478/.396	7-20/7-26	.350/.269	.350/.269 17-26/14-15	.654/.933 31/31	31/31	•	16/10	11/9	2/2	5/9	18/22

Note: Game totals are displayed in the format TEAM/OPPONENT for each category

# 2008-09 William & Mary Men's Basketball William and Mary Team Game-by-Game (as of Feb 04, 2009) All games

# **TEAM STATISTICS**

				Total		3-Point	ers	Free thr	ows	I	Rebou	unds						
Opponent	Date	Score		fg-fga	pct	3fg-fga	pct	ft-fta	pct	off	def	tot avg	pf	а	t/o	blk	stl	pts avg
at Penn State	11/14/	51-65	L	20-52	.38	7-25	.28	4-7	.57	9	18	27 27.0	14	15	15	0	6	51 51.0
at Ohio University	11/16/	55-74	L	21-49	.42	3-13	.23	10-15	.66	9	20	29 28.0	16	8	19	4	7	55 53.0
NORFOLK STATE	11/19/	74-58	W	25-47	.53	10-23	.43	14-20	.70	7	29	36 30.7	13	18	18	2	5	74 60.0
NAVY	11/22/	99-102	Lot	35-74	.47	14-34	.41	15-22	.68	8	32	40 33.0	26	20	17	3	7	99 69.8
RADFORD	11/25/	73-53	W	19-47	.40	7-20	.35	28-32	.87	8	22	30 32.4	20	15	10	1	9	73 70.4
vs South Carolina Stat	t 11/28/	74-63	W	26-54	.48	10-26	.38	12-20	.60	13	25	38 33.3	18	18	13	2	3	74 71.0
at Liberty	11/29/	74-80	Lot	27-70	.38	13-46	.28	7-9	.77	23	26	49 35.6	27	23	20	2	4	74 71.4
at Loyola	12/02/	61-64	L	22-59	.37	7-23	.30	10-18	.55	16	18	34 35.4	15	15	9	3	8	61 70.1
VCU	12/06/	50-66	L	18-55	.32	4-19	.21	10-18	.55	17	21	38 35.7	12	13	14	2	6	50 67.9
HAVERFORD	12/20/	83-50	W	33-62	.53	7-23	.30	10-19	.52	16	23	39 36.0	9	23	12	2	16	83 69.4
HARVARD	12/31/	67-54	W	24-55	.43	4-11	.36	15-21	.71	17	33	50 37.3	13	14	19	3	1	67 69.2
at Northeastern	01/03/	44-60	L	13-38	.34	3-13	.23	15-19	.78	5	18	23 36.1	16	8	13	2	4	44 67.1
OLD DOMINION	1/5/09	50-62	L	17-46	.37	7-18	.38	9-13	.69	7	19	26 35.3	14	8	15	2	6	50 65.8
at UNC Wilmington	01/07/	73-59	W	27-47	.57	5-12	.41	14-16	.87	5	19	24 34.5	12	14	12	5	5	73 66.3
JAMES MADISON	1/10/0	65-74	L	21-65	.32	5-27	.18	18-23	.78	19	20	39 34.8	25	11	15	2	10	65 66.2
GEORGE MASON	1/14/0	57-61	L	22-60	.36	6-25	.24	7-12	.58	14	22	36 34.9	14	9	13	1	7	57 65.6
at Delaware	1/17/0	62-71	L	21-58	.36	4-21	.19	16-23	.69	18	26	44 35.4	22	8	11	0	3	62 65.4
at Hofstra	01/21/	44-54	L	14-48	.29	7-19	.36	9-13	.69	9	17	26 34.9	14	13	14	5	8	44 64.2
at Drexel	1/24/0	49-62	L	19-53	.35	7-19	.36	4-9	.44	8	18	26 34.4	17	10	9	3	5	49 63.4
TOWSON	1/28/0	56-69	L	20-44	.45	8-17	.47	8-20	.40	8	22	30 34.2	16	13	22	3	6	56 63.0
GEORGIA STATE	1/31/0	51-58	L	20-51	.39	5-22	.22	6-13	.46	10	28	38 34.4	18	10	15	1	5	51 62.5
NORTHEASTERN	2/4/09	68-63	W	22-46	.47	7-20	.35	17-26	.65	10	21	31 34.2	18	16	11	2	5	68 62.7
William and Mary		1380		486-1180	.412	150-476	.315	258-388	.665	256	497	753 34.2	369	302	316	50	136 -	380 62.7
Opponents		1422		511-1184	.432	152-436	.349	248-355	.699	238	508	746 33.9	396	285	301	83	172 1	422 64.6

Games played: 22 Points/game: 62.7 FG Pct: 41.2 3FG Pct: 31.5 FT Pct: 66.5 Rebounds/game: 34.2 Assists/game: 13.7 Turnovers/game: 14.4 Assist/turnover ratio: 1.0 Steals/game: 6.2 Blocks/game: 2.3

## 2008-09 William & Mary Men's Basketball William and Mary Game-by-Game Points-Rebounds-Assists (as of Feb 04, 2009) All games

			00	01	02	03	04	12	15
Opponent	Date	Score	HESS,ST	EVE BROWN,KE	NSCHNEIDER,	DARNELL,C	SMITH, ALEX	MCFADDEN,	STEIN,PETE
at Penn State	11/14/08	51-65	L 2-0-0	) 2-0-0	9-0-1	6-2-3	DNP	0-0-0	8-5-3
at Ohio University	11/16/08	55-74	L 0-0-0	0-3-5	5-2-0	4-3-0	DNP	6-0-0	2-3-1
NORFOLK STATE	11/19/08	74-58 \	N DNP	8-4-3	20-1-6	2-6-6	DNP	8-3-0	8-6-1
NAVY	11/22/08	99-10 L	o 0-0-1	1-6-5	31-3-4	4-5-1	DNP	5-2-5	11-4-1
RADFORD	11/25/08	73-53 \	N 6-3-0	) 2-4-1	16-0-6	14-7-3	DNP	1-2-0	8-2-3
vs South Carolina State	11/28/08	74-63 \	N 2-1-(	) 3-5-4	22-5-4	3-7-2	DNP	2-2-4	2-3-0
at Liberty	11/29/08	74-80 ∟	o DNP	1-4-1	23-5-7	8-7-4	DNP	0-2-2	0-4-0
at Loyola	12/02/08	61-64	L 0-0-0	) 7-6-1	2-0-2	0-2-0	DNP	2-1-2	16-5-3
VCU	12/06/08	50-66	L DNP	2-3-2	10-4-4	8-5-2	DNP	0-0-0	9-11-1
HAVERFORD	12/20/08	83-50 \	N 0-4-0	) DNP	11-4-5	4-5-4	16-4-0	7-2-1	10-2-2
HARVARD	12/31/08	67-54	N DNP	3-5-2	16-5-3	11-7-2	10-7-0	7-1-0	4-8-5
at Northeastern	01/03/09	44-60	L DNP	3-0-0	2-2-2	0-3-0	2-2-1	0-0-0	6-4-1
OLD DOMINION	1/5/09	50-62	L 0-2-1	0-2-0	17-3-0	DNP	6-2-0	2-1-1	2-4-1
at UNC Wilmington	01/07/08	73-59 \	N 2-2-1	7-1-1	17-4-0	DNP	9-2-1	2-2-3	4-2-2
JAMES MADISON	1/10/09	65-74	L 2-0-0	) 10-6-0	11-3-2	DNP	6-7-0	0-0-0	7-4-2
GEORGE MASON	1/14/09	57-61	L 0-0-0	) 7-3-0	15-11-2	4-2-0	2-1-0	0-1-0	0-5-4
at Delaware	1/17/09	62-71	L 4-4-(	) 4-9-3	6-4-1	10-6-0	2-1-0	7-1-0	4-5-1
at Hofstra	01/21/09	44-54	L 0-0-0	) 2-0-3	18-2-0	2-2-0	3-3-0	DNP	6-6-2
at Drexel	1/24/09	49-62	L 4-0-0	) 2-2-4	17-2-2	0-3-0	0-0-0	3-2-1	3-2-1
TOWSON	1/28/09	56-69	L 0-0-0	) 1-1-5	DNP	0-1-1	1-2-0	6-0-1	4-4-3
GEORGIA STATE	1/31/09	51-58	L 2-0-1	6-1-1	8-2-1	5-8-0	0-1-1	8-2-1	0-2-0
NORTHEASTERN	2/4/09	68-63 \	N 2-1-0	0-1-3	18-3-4	4-4-3	DNP	DNP	8-8-1

			20	22	24	45
Opponent	Date	Score I	MCDOWELL,	SUMNER,DA	MCCURDY,S	KITTS,MARC
at Penn State	11/14/08	51-65 ∟	5-2-1	15-5-0	2-6-7	2-4-0
at Ohio University	11/16/08	55-74 L	11-4-0	12-5-0	10-2-1	5-4-1
NORFOLK STATE	11/19/08	74-58 w	2-2-0	24-5-1	DNP	2-3-1
NAVY	11/22/08	<b>99-10</b> LO	13-5-1	30-11-1	DNP	4-2-1
RADFORD	11/25/08	73-53 w	3-1-1	21-6-1	DNP	2-3-0
vs South Carolina State	11/28/08	74-63 w	9-3-0	20-5-1	DNP	11-4-3
at Liberty	11/29/08	74-80 LO	11-7-4	23-6-3	DNP	8-6-2
at Loyola	12/02/08	61-64 L	7-4-0	18-4-3	3-3-3	6-4-1
VCU	12/06/08	50-66 L	1-3-2	18-1-1	0-2-1	2-2-0
HAVERFORD	12/20/08	83-50 w	9-8-2	14-3-1	10-3-8	2-2-0
HARVARD	12/31/08	67-54 w	13-10-1	3-3-0	DNP	0-2-1
at Northeastern	01/03/09	44-60 L	12-4-1	14-5-1	5-1-2	0-0-0
OLD DOMINION	1/5/09	50-62 L	7-3-0	3-1-1	13-4-4	0-1-0
at UNC Wilmington	01/07/08	73-59 w	12-3-1	7-3-2	9-3-3	4-0-0
JAMES MADISON	1/10/09	65-74 L	8-5-1	16-8-1	3-0-5	2-1-0
GEORGE MASON	1/14/09	57-61 L	8-3-1	17-2-1	2-4-0	2-2-1
at Delaware	1/17/09	62-71 L	15-9-0	10-3-3	0-0-0	DNP
at Hofstra	01/21/09	44-54 L	8-2-3	5-4-2	0-1-3	0-0-0
at Drexel	1/24/09	49-62 L	10-5-0	3-2-0	4-2-2	3-2-0
TOWSON	1/28/09	56-69 L	16-6-0	19-5-2	6-7-1	3-2-0
GEORGIA STATE	1/31/09	51-58 L	5-9-2	8-5-3	0-0-0	9-5-0
NORTHEASTERN	2/4/09	68-63 w	19-4-0	8-0-0	3-2-1	6-6-4

## 2008-09 William & Mary Men's Basketball William and Mary Season Box - Average per 40 Minutes (as of Feb 04, 2009) All games

##	Player	min	fgm	fga	pct	3fgm	3fga	pct	ftm	fta	pct	oreb	dreb	treb	pf	а	to	blk	stl	pts
01	Brown, Kendrix	40	2.1	6.2	.348	0.6	2.1	.304	1.4	2.1	.667	1.6	4.3	5.9	3.8	3.9	2.9	0.5	1.4	6.3
03	Darnell, Chris	40	2.6	6.9	.378	0.7	3.1	.212	2.4	2.7	.897	3.0	5.0	7.9	3.8	2.9	2.7	0.5	0.6	8.3
00	Hess, Steven	40	4.1	7.4	.556	0.0	0.0	.000	2.5	2.5	1.00	3.3	3.7	7.0	4.5	1.6	3.7	2.5	1.2	10.7
45	Kitts, Marcus	40	5.6	10.3	.542	0.0	0.0	.000	1.6	6.1	.257	4.5	5.1	9.6	4.9	2.6	3.3	1.4	1.6	12.8
24	McCurdy, Sean	40	2.9	6.5	.448	0.4	1.8	.250	1.6	2.5	.636	0.8	3.7	4.5	4.0	4.6	4.9	0.0	2.1	7.8
20	McDowell, Quinn	40	5.0	9.2	.544	1.1	2.8	.381	2.7	3.4	.800	2.3	4.6	6.9	2.1	1.4	1.8	0.0	1.0	13.7
12	McFadden, Matt	40	3.7	9.2	.397	1.4	4.6	.294	0.3	1.2	.222	0.7	2.6	3.3	1.9	2.8	3.7	0.3	1.1	8.9
02	Schneider, David	40	5.1	15.1	.336	3.1	10.0	.309	3.5	4.1	.861	0.8	2.9	3.7	3.3	3.2	1.6	0.1	1.8	16.8
04	Smith, Alex	40	5.4	11.9	.450	0.9	1.8	.500	5.4	8.1	.667	5.1	4.5	9.6	3.3	0.9	1.8	0.0	0.9	17.0
15	Stein, Peter	40	3.5	8.4	.414	0.4	1.4	.278	1.9	3.3	.581	2.5	5.0	7.5	4.6	2.9	3.8	0.7	1.0	9.2
22	Sumner, Danny	40	6.3	15.8	.397	2.5	7.2	.341	2.2	4.0	.563	1.2	4.0	5.2	2.0	1.6	2.2	0.7	0.7	17.3
	Total	40	21.5	52.2	.412	6.6	21.0	.315	11.4	17.1	.665	11.3	22.0	33.3	16.3	13.	14.	2.2	6.0	61.0
	Opponents	40	22.6	52.3	.432	6.7	19.3	.349	11.0	15.7	.699	10.5	22.5	33.0	17.5	12.	13.	3.7	7.6	62.9

Note: All statistics are pro-rated based on an average per 40-minute game.

## 2008-09 William & Mary Men's Basketball William and Mary Combined Team Statistics (as of Feb 04, 2009) Home games

	RECO	RD:		OV	ERAI	LL	Н	OME		А	WAY			NEU	TRA	L	_				
	ALL G	AMES			5-7			5-7			0-0			0	-0						
	CONFI	ERENCI	Ξ		1-6			1-6			0-0			0	-0						
	NON-C	CONFER	RENCE		4-1			4-1			0-0			0	-0						
				Tota		3-Po	int	F-Thro	w	F	Reboi	Inds									
##	Player	gp-gs	min av	g fg-fga		3fg-fga	-		ft%	off	def		avg	pf	dq	а	to	blk	stl	pts	avg
02	Schneider, David	11-11	387 35.	2 52-151	.34	30-99	.30	39-44	.88	10	29	39	3.5	23	0	37	15	2	20	173	15.7
22	Sumner, Danny	12-12	391 32.	6 66-160	.41	26-74	.35	23-40	.57	11	39	50	4.2	23	0	13	22	6	9	181	15.1
20	McDowell, Quinn	12-4	322 26.	8 35-71	.49	8-24	.33	26-33	.78	17	42	59	4.9	18	0	11	18	0	7	104	8.7
15	Stein, Peter	12-10	285 23.	8 27-61	.44	4-11	.36	13-27	.48	18	42	60	5.0	32	2	24	30	3	9	71	5.9
04	Smith, Alex	7-3	85 12.	1 12-26	.46	1-3	.33	16-23	.69	15	9	24	3.4	7	0	1	2	0	3	41	5.9
03	Darnell, Chris	10-5	231 23.	1 17-37	.45	2-10	.20	20-22	.90	16	34	50	5.0	22	0	22	18	1	3	56	5.6
24	McCurdy, Sean	8-5	167 20.	9 14-25	.56	2-8	.25	7-12	.58	4	18	22	2.8	17	1	20	23	0	12	37	4.6
12	McFadden, Matt	11-0	174 15.	8 17-38	.44	8-19	.42	2-6	.33	2	12	14	1.3	8	0	9	18	2	3	44	4.0
01	Brown, Kendrix	11-8	261 23.	7 14-42	.33	3-11	.27	9-15	.60	11	25	36	3.3	22	0	22	20	6	10	40	3.6
45	Kitts, Marcus	12-2	119 9.	9 16-28	.57	0-0	.00	2-17	.11	15	16	31	2.6	17	0	8	11	3	4	34	2.8
00	Hess, Steven	9-0	52 5.	8 6-13	.46	0-0	.00	0-0	.00	6	4	10	1.1	8	0	3	2	1	3	12	1.3
	Team									16	22	38		1			2				
	Total	12	2475	276-652	.42	84-259	.32	157-239	.65	141	292	433	36.1	198	3	170	181	24	83	793	66.1
	Opponents	12	2475	276-652	.42	85-239	.35	133-188	.70	121	282	403	33.6	225	5	153	174	44	100	770	64.2

TEAM STATISTICS	W&M	OPP	
SCORING	793	770	
Points per game	66.1	64.2	
Scoring margin	+1.9	-	
FIELD GOALS-ATT	276-652	276-652	
Field goal pct	.423	.423	
3 POINT FG-ATT	84-259	85-239	
3-point FG pct	.324	.356	
3-pt FG made per gam	n 7.0	7.1	
FREE THROWS-ATT	157-239	133-188	
Free throw pct	.657	.707	
F-Throws made per ga	ι 13.1	11.1	
REBOUNDS	433	403	
Rebounds per game	36.1	33.6	
Rebounding margin	+2.5	-	
ASSISTS	170	153	
Assists per game	14.2	12.8	
TURNOVERS	181	174	
Turnovers per game	15.1	14.5	
Turnover margin	-0.6	-	
Assist/turnover ratio	0.9	0.9	
STEALS	83	100	
Steals per game	6.9	8.3	
BLOCKS	24	44	
Blocks per game	2.0	3.7	
ATTENDANCE	21999	0	
Home games-Avg/Gar	n 12-1833	0-0	
Neutral site-Avg/Game	) -	0-0	
Score by Periods 1st	t 2nd OT O	T2 OT3 Tot	als
			793

335 399

9 11 16

770

Opponents

_	Date	Opponent		Score	Att.
	11/19/08	NORFOLK STATE	W	74-58	2022
	11/22/08	NAVY	Lot	99-102	1867
	11/25/08	RADFORD	W	73-53	665
*	12/06/08	VCU	L	50-66	2318
	12/20/08	HAVERFORD	W	83-50	971
	12/31/08	HARVARD	W	67-54	2083
*	1/5/09	OLD DOMINION	L	50-62	2077
*	1/10/09	JAMES MADISON	L	65-74	2437
*	1/14/09	GEORGE MASON	L	57-61	2283
*	1/28/09	TOWSON	L	56-69	1237
*	1/31/09	GEORGIA STATE	L	51-58	2241
*	2/4/09	NORTHEASTERN	W	68-63	1798

\* = Conference game ^ = Liberty Thanksgiving Classic (Lynchburg, Va.)

## 2008-09 William & Mary Men's Basketball William and Mary Combined Team Statistics (as of Feb 04, 2009) Away games

	RECO	RD:		OV	ERAI	LL	H	IOME		A	WAY		NEU	TRA	٩L	_				
	ALL G	AMES			1-8			0-0			1-8		(	)-0						
	CONFE	ERENCE	2		1-4			0-0			1-4		0	)-0						
	NON-C	ONFER	ENCE		0-4			0-0			0-4		0	)-0						
		1		<b>T</b> . 4 . 1		0.0.1		E 71					1							
				Total	I	3-Poi	-	F-Thro			Rebou									
<u>##</u>	Player	gp-gs	min avg	fg-fga	fg%	3fg-fga	3fg%	ft-fta	ft%	off		tot ave	g pf	dq	а	to	blk	stl	pts	avg
22	Sumner, Danny	9-8	288 32.0	38-107	.35	15-48	.31	16-26	.61	9	28	37 4.	11	0	14	12	5	4	107	11.9
02	Schneider, David	9-8	278 30.9	31-103	.30	19-68	.27	18-21	.85	4	17	21 2.3	3 31	2	15	12	0	10	99	11.0
20	McDowell, Quinn	9-3	249 27.7	35-59	.59	8-17	.47	13-16	.81	16	24	40 4.4	11	0	10	8	0	7	91	10.1
15	Stein, Peter	9-9	224 24.9	18-48	.37	1-6	.16	12-16	.75	15	21	36 4.0	) 25	0	14	18	6	4	49	5.4
24	McCurdy, Sean	8-5	191 23.9	12-33	.36	2-8	.25	7-10	.70	3	15	18 2.3	3 19	0	21	21	0	7	33	4.1
03	Darnell, Chris	8-6	17321.6	10-33	.30	4-19	.21	6-7	.85	13	15	28 3.5	5 18	1	7	10	4	3	30	3.8
45	Kitts, Marcus	8-0	94 11.8	12-26	.46	0-0	.00	4-13	.30	9	11	20 2.5	58	1	4	8	4	5	28	3.5
04	Smith, Alex	5-1	49 9.8	6-14	.42	2-3	.66	2-4	.50	2	6	8 1.6	6 4	0	2	4	0	0	16	3.2
01	Brown, Kendrix	9-5	162 18.0	9-22	.40	3-10	.30	7-9	.77	5	20	25 2.8	3 18	0	18	11	0	6	28	3.1
12	McFadden, Matt	8-0	100 12.5	9-24	.37	2-12	.16	0-3	.00	2	6	8 1.0	) 5	0	8	8	0	4	20	2.5
00	Hess, Steven	7-0	42 6.0	4-5	.80	0-0	.00	4-4	1.000	2	4	6 0.9	93	0	1	7	5	0	12	1.7
	Team									22	13	35				3				
	Total	9	1850	184-474	.38	56-191	.29	89-129	.69	102	180	282 31.3	3 153	4	114	122	24	50	513	57.0
	Opponents	9	1850	209-479	.43	64-185	.34	107-151	.70	109	205	314 34.9	9 151	4	117	115	37	64	589	65.4

٨ \* \* \* \* \*

TEAM STATISTICS	W&M	OPP
SCORING	513	589
Points per game	57.0	65.4
Scoring margin	-8.4	-
FIELD GOALS-ATT	184-474	209-479
Field goal pct	.388	.436
3 POINT FG-ATT	56-191	64-185
3-point FG pct	.293	.346
3-pt FG made per gar	m 6.2	7.1
FREE THROWS-ATT	89-129	107-151
Free throw pct	.690	.709
F-Throws made per g	a 9.9	11.9
REBOUNDS	282	314
Rebounds per game	31.3	34.9
Rebounding margin	-3.6	-
ASSISTS	114	117
Assists per game	12.7	13.0
TURNOVERS	122	115
Turnovers per game	13.6	12.8
Turnover margin	-0.8	-
Assist/turnover ratio	0.9	1.0
STEALS	50	64
Steals per game	5.6	7.1
BLOCKS	24	37
Blocks per game	2.7	4.1
ATTENDANCE	0	26019
Home games-Avg/Ga		9-2891
Neutral site-Avg/Gam	е -	0-0
Score by Periods 1s	at 2nd OT O	T2 Totals
William and Mary 21	2 287 11	3 513

261 308 11 9

589

Opponents

Date	Opponent		Score	Att.
11/14/08	at Penn State	L	51-65	8026
11/16/08	at Ohio University	L	55-74	3846
11/29/08	at Liberty	Lot	74-80	934
12/02/08	at Loyola	L	61-64	1517
01/03/09	at Northeastern	L	44-60	1023
01/07/08	at UNC Wilmington	W	73-59	3682
1/17/09	at Delaware	L	62-71	2726
01/21/09	at Hofstra	L	44-54	1833
1/24/09	at Drexel	L	49-62	2432

\* = Conference game ^ = Liberty Thanksgiving Classic (Lynchburg, Va.)

## 2008-09 William & Mary Men's Basketball William and Mary Combined Team Statistics (as of Feb 04, 2009) Games won

	RECO	RD:		OV	ERAI	LL	Н	OME		А	WAY		NEU	TRA	L	_				
	ALL G	AMES			7-0			5-0			1-0		1	-0						
		ERENCE			2-0			1-0			1-0		0	-0						
	NON-C	CONFER	ENCE		5-0			4-0			0-0		1	-0						
				Total		3-Poi	int	F-Thr	ow	F	Rebou	unds								
##	Player	gp-gs	min avg	fg-fga	fg%	3fg-fga	3fg%	ft-fta	ft%	off	def	tot avg	pf	dq	а	to	blk	stl	pts	avg
02	Schneider, David	7-7	242 34.6	33-81	.40	20-50	.40	34-39	.87	3	19	22 3.1	12	0	28	11	1	11	120	17.1
22	Sumner, Danny	7-7	209 29.9	37-78	.47	13-33	.39	10-23	.43	6	19	25 3.6	8	0	6	18	3	4	97	13.9
04	Smith, Alex	3-1	41 13.7	12-15	.80	2-2	1.000	9-12	.75	7	6	13 4.3	4	0	1	2	0	2	35	11.7
20	McDowell, Quinn	7-1	171 24.4	24-40	.60	2-11	.18	17-19	.89	8	23	31 4.4	10	0	5	13	0	6	67	9.6
24	McCurdy, Sean	3-2	76 25.3	7-13	.53	1-4	.25	7-13	.53	3	5	8 2.7	6	0	12	4	0	4	22	7.3
03	Darnell, Chris	6-5	151 25.2	12-27	.44	3-11	.27	11-12	.91	11	25	36 6.0	14	0	20	11	1	2	38	6.3
15	Stein, Peter	7-6	169 24.1	17-29	.58	2-6	.33	8-10	.80	7	24	31 4.4	19	0	14	10	4	5	44	6.3
12	McFadden, Matt	6-0	102 17.0	11-23	.47	4-11	.36	1-2	.50	2	10	12 2.0	4	0	8	12	1	3	27	4.5
45	Kitts, Marcus	7-1	72 10.3	12-22	.54	0-0	.00	3-10	.30	9	11	20 2.9	11	0	9	3	2	2	27	3.9
01	Brown, Kendrix	6-5	14323.8	6-20	.30	3-7	.42	8-12	.66	4	16	20 3.3	7	0	14	7	3	4	23	3.8
00	Hess, Steven	5-0	23 4.6	5-10	.50	0-0	.00	2-2	1.000	6	5	11 2.2	7	0	1	2	2	1	12	2.4
	Team									10	9	19	1			2				
	Total	7	1400	176-358	.49	50-135	.371	110-154	.71	76	172	248 35.4	103	0	118	95	17	44	512	73.1
	Opponents	7	1400	154-382	.40	41-136	.30	51-77	.66	71	133	204 29.1	139	5	82	102	16	55	400	57.1

TEAM STATISTICS	W&M	OPP
SCORING	512	400
Points per game	73.1	57.1
Scoring margin	+16.0	-
FIELD GOALS-ATT	176-358	154-382
Field goal pct	.492	.403
3 POINT FG-ATT	50-135	41-136
3-point FG pct	.370	.301
3-pt FG made per gam	7.1	5.9
FREE THROWS-ATT	110-154	51-77
Free throw pct	.714	.662
F-Throws made per ga	15.7	7.3
REBOUNDS	248	204
Rebounds per game	35.4	29.1
Rebounding margin	+6.3	-
ASSISTS	118	82
Assists per game	16.9	11.7
TURNOVERS	95	102
Turnovers per game	13.6	14.6
Turnover margin	+1.0	-
Assist/turnover ratio	1.2	0.8
STEALS	44	55
Steals per game	6.3	7.9
BLOCKS	17	16
Blocks per game	2.4	2.3
ATTENDANCE	7539	4746
Home games-Avg/Gam	5-1508	1-3682
Neutral site-Avg/Game	-	1-1064

Score by Periods 1st 2nd Totals William and Mary 227 285

192 208

Opponents

512

400

	Date	Opponent		Score	Att.
	11/19/08	NORFOLK STATE	W	74-58	2022
	11/25/08	RADFORD	W	73-53	665
۸	11/28/08	vs South Carolina State	W	74-63	1064
	12/20/08	HAVERFORD	W	83-50	971
	12/31/08	HARVARD	W	67-54	2083
*	01/07/08	at UNC Wilmington	W	73-59	3682
*	2/4/09	NORTHEASTERN	W	68-63	1798

\* = Conference game

^ = Liberty Thanksgiving Classic (Lynchburg, Va.)

## 2008-09 William & Mary Men's Basketball William and Mary Combined Team Statistics (as of Feb 04, 2009) Games lost

	RECORD:			OVERALL			Н	HOME			AWAY			NEUTRAL							
	ALL G	AMES			0-15	0-7				0-8				0-0							
	CONFI	ERENCE	Ξ		0-10		0-6			0-4			0-0								
	NON-C	CONFER	RENCE		0-5			0-1			0-4			0-	-0						
				Tota	I	3-Poi	nt	F-Thro	w	I	Rebo	unds									
##	Player	gp-gs	min avç	fg-fga	fg%	3fg-fga	3fg%	ft-fta	ft%	off	def	tot	avg	pf	dq	а	to	blk	stl	pts	avg
22	Sumner, Danny	15-14	503 33.5	5 75-204	.36	31-96	.32	30-48	.62	15	52	67	4.5	28	0	22	22	9	9	211	14.1
02	Schneider, David	14-13	458 32.7	7 56-184	.30	34-125	.27	28-33	.84	11	32	43	3.1	45	2	28	17	1	20	174	12.4
20	McDowell, Quinn	15-6	423 28.2	2 50-96	.52	14-31	.45	23-31	.74	26	45	71	4.7	21	0	16	14	0	9	137	9.1
15	Stein, Peter	15-14	360 24.0	29-82	.35	3-12	.25	17-33	.51	26	42	68	4.5	42	2	24	40	5	8	78	5.2
03	Darnell, Chris	13-7	277 21.3	3 16-47	.34	4-22	.18	15-17	.88	21	28	49	3.8	27	1	11	18	4	4	51	3.9
24	McCurdy, Sean	13-8	282 21.7	7 19-45	.42	3-12	.25	7-9	.77	4	28	32	2.5	30	1	29	40	0	15	48	3.7
45	Kitts, Marcus	14-1	157 11.2	2 20-37	.54	0-0	.00	6-25	.24	17	18	35	2.5	17	1	6	16	6	7	46	3.3
01	Brown, Kendrix	15-9	305 20.3	8 18-49	.36	4-16	.25	8-12	.66	14	32	46	3.1	35	0	30	25	3	12	48	3.2
12	McFadden, Matt	14-0	193 13.8	3 16-45	.35	6-23	.26	1-7	.14	3	9	12	0.9	10	0	13	15	1	5	39	2.8
04	Smith, Alex	9-3	93 10.3	8 6-25	.24	1-4	.25	9-15	.60	10	9	19	2.1	7	0	2	4	0	1	22	2.4
00	Hess, Steven	12-0	74 6.2	2 5-8	.62	0-0	.00	4-4	1.000	2	4	6	0.5	4	0	3	7	4	2	14	1.2
	Team									31	26	57					3				
	Total	15	3125	310-822	.37	100-341	.29	148-234	.63	180	325	5053	33.7	266	7	184	221	33	92	868	57.9
	Opponents	15	3125	357-802	.44	111-300	.37	197-278	.70	167	375	5423	36.1	257	5	203	199	67	117	102	68.1

TEAM STATISTICS	W&M	OPP	Date	Opponent		Score	Att.
SCORING	868	1022	11/14/08	at Penn State	L	51-65	8026
Points per game	57.9	68.1	11/16/08	at Ohio University	L	55-74	3846
Scoring margin	-10.3	-	11/22/08	NAVY	Lot	99-102	1867
FIELD GOALS-ATT	310-822	357-802	^ 11/29/08	at Liberty	Lot	74-80	934
Field goal pct	.377	.445	12/02/08 * 12/06/08	at Loyola VCU	L	61-64 50-66	1517 2318
3 POINT FG-ATT	100-341	111-300	* 01/03/09	at Northeastern	L	44-60	1023
3-point FG pct	.293	.370	* 1/5/09	OLD DOMINION	L 	50-62	2077
3-pt FG made per gam	6.7	7.4	* 1/10/09	JAMES MADISON	L	65-74	2437
FREE THROWS-ATT	148-234	197-278	* 1/14/09	GEORGE MASON	L	57-61	2283
Free throw pct	.632	.709	* 1/17/09	at Delaware	L	62-71	2726
F-Throws made per ga	9.9	13.1	* 01/21/09	at Hofstra	L	44-54	1833
REBOUNDS		-	* 1/24/09	at Drexel	L	49-62	2432
	505	542	* 1/28/09	TOWSON	L	56-69	1237
Rebounds per game	33.7	36.1	* 1/31/09	GEORGIA STATE	L	51-58	2241
Rebounding margin	-2.5	-	* = Confere				
ASSISTS	184	203		Thanksgiving Classic (Lynchb	ura Val		
Assists per game	12.3	13.5		Thanksylving Classic (Lynchb	ury, va.)		
TURNOVERS	221	199					
Turnovers per game	14.7	13.3					
Turnover margin	-1.5	-					
Assist/turnover ratio	0.8	1.0					
STEALS	92	117					
Steals per game	6.1	7.8					
BLOCKS	33	67					
Blocks per game	2.2	4.5					
ATTENDANCE	14460	22337					

Score by Periods	1st	2nd	от	OT2	ОТЗ	Totals
William and Mary	377	444	20	14	13	868
Opponents	431	535	20	20	16	1022

7-2066

-

8-2792

0-0

Home games-Avg/Gam

Neutral site-Avg/Game

## 2008-09 William & Mary Men's Basketball William and Mary Combined Team Statistics (as of Feb 04, 2009) Last Nine Games

RECORD:			OV	OVERALL			HOME			AWAY			NEUTRAL								
	ALL G	AMES			2-7			1-4		1-3		0-0			_						
	CONFI	ERENCE	Ξ		2-7			1-4		1-3		0-0									
	NON-CONFERENCE			0-0			0-0			0-0			0-0								
			[	-																	
				Tota	I	3-Po	int	F-Thro	ow	F	Rebou	unds									
##	Player	gp-gs	min av	g fg-fga	fg%	3fg-fga	3fg%	ft-fta	ft%	off	def	tot	avg	pf	dq	а	to	blk	stl	pts	avg
02	Schneider, David	8-7	262 32.	8 35-104	.33	15-62	.24	25-30	.83	8	23	31	3.9	25	1	12	9	1	13	110	13.8
31	McDowell, Quinn	9-6	276 30.	7 36-65	.55	11-23	.47	18-24	.75	12	34	46	5.1	19	0	8	13	0	7	101	11.2
22	Sumner, Danny	9-8	254 28.	2 34-102	.33	15-48	.31	10-17	.58	8	24	32	3.6	10	0	14	17	6	4	93	10.3
01	Brown, Kendrix	9-6	215 23.	9 13-32	.40	3-12	.25	10-11	.90	7	17	24	2.7	20	0	20	13	2	7	39	4.3
15	Stein, Peter	9-7	203 22.	6 15-46	.32	3-7	.42	3-12	.25	15	23	38	4.2	23	1	16	20	3	4	36	4.0
12	McFadden, Matt	7-0	94 13.	4 10-24	.41	5-14	.35	1-6	.16	1	7	8	1.1	6	0	6	6	0	2	26	3.7
45	Kitts, Marcus	8-2	79 9.	9 13-19	.68	0-0	.00	3-15	.20	8	10	18	2.3	10	0	5	4	4	3	29	3.6
03	Darnell, Chris	7-1	11216.	0 7-24	.29	0-6	.00	11-13	.84	11	15	26	3.7	13	0	4	10	1	2	25	3.6
24	McCurdy, Sean	9-5	169 18.	8 9-25	.36	0-6	.00	9-16	.56	3	16	19	2.1	20	1	15	20	0	10	27	3.0
04	Smith, Alex	8-3	79 9.	9 8-23	.34	2-4	.50	5-7	.71	9	8	17	2.1	6	0	2	4	0	1	23	2.9
00	Hess, Steven	9-0	57 6.	3 6-8	.75	0-0	.00	4-4	1.000	2	5	7	0.8	4	0	2	4	5	1	16	1.8
	Team									17	11	28					2				
	Total	9	1800	186-472	.39	54-182	.29	99-155	.63	101	193	2943	32.7	156	3	104	122	22	54	525	58.3
	Opponents	9	1800	197-463	.42	62-181	.34	115-155	.74	96	217	3133	34.8	156	4	119	119	35	76	571	63.4

TEAM STATISTICS	W&M	OPP	Date Opponent
SCORING	525	571	* 01/07/08 at UNC Wilmington w
Points per game	58.3	63.4	* 1/10/09 JAMES MADISON L
Scoring margin	-5.1	-	* 1/14/09 GEORGE MASON L
FIELD GOALS-ATT	186-472	197-463	* 1/17/09 at Delaware L * 01/21/09 at Hofstra L
Field goal pct	.394	.425	* 1/24/09 at Drexel
3 POINT FG-ATT	54-182	62-181	* 1/28/09 TOWSON L
3-point FG pct	.297	.343	* 1/31/09 GEORGIA STATE L
3-pt FG made per gam	6.0	6.9	* 2/4/09 NORTHEASTERN w
FREE THROWS-ATT	99-155	115-155	
Free throw pct	.639	.742	* = Conference game
F-Throws made per ga	11.0	12.8	^ = Liberty Thanksgiving Classic (Lynchburg, Va.)
REBOUNDS	294	313	
Rebounds per game	32.7	34.8	
Rebounding margin	-2.1	-	
ASSISTS	104	119	
Assists per game	11.6	13.2	
TURNOVERS	122	119	
Turnovers per game	13.6	13.2	
Turnover margin	-0.3	-	
Assist/turnover ratio	0.9	1.0	
STEALS	54	76	
Steals per game	6.0	8.4	
BLOCKS	22	35	
Blocks per game	2.4	3.9	
ATTENDANCE	9996	10673	
Home games-Avg/Gam	5-1999	4-2668	
Neutral site-Avg/Game	-	0-0	

Score by Periods	1st 2nd	<b>Totals</b>
William and Mary	231 294	525
Opponents	250 321	571

Score

73-59

65-74

57-61

62-71

44-54

49-62

56-69

51-58 68-63

Att.

3682

2437

2283

2726

1833

2432 1237 2241

1798

## 2008-09 William & Mary Men's Basketball William and Mary Combined Team Statistics (as of Feb 04, 2009) Last Six Games

	RECO	RECORD: OVERAL				LL HOME				AWAY			NE	NEUTRAL						
	ALL G	AMES			1-2					0-3			0-0							
		CONFERENCE 1-5				1-2		0-3				0-0								
	NON-C	CONFER	ENCE		0-0			0-0			0-0			0-0						
				Total		3-Poi	int	F-Thr	ow	F	Rebou	unds								
##	Player	gp-gs	min avg		I	3fg-fga	3fg%	ft-fta	ft%	off	def	tot av	g p	f de	a a	to	blk	stl	pts	avg
02	Schneider, David	5-4	164 32.8	21-63	.33	11-37	.29	14-18	.77	3	10	13 2	6 1	5	18	6	0	7	67	13.4
20	McDowell, Quinn	6-6	18731.2	26-43	.60	10-16	.62	11-14	.78	8	27	35 5	8 1	5 (	) 5	8	0	5	73	12.2
22	Sumner, Danny	6-5	160 26.7	18-59	.30	8-28	.28	9-15	.60	6	13	19 3	2	5 (	0 10	9	5	1	53	8.8
12	McFadden, Matt	4-0	70 17.5	9-20	.45	5-13	.38	1-6	.16	1	4	51	.3	5 (	) 3	5	0	1	24	6.0
45	Kitts, Marcus	5-2	6212.4	9-12	.75	0-0	.00	3-13	.23	5	10	15 3	0	в (	) 4	3	2	2	21	4.2
15	Stein, Peter	6-4	128 21.3	10-30	.33	2-5	.40	3-11	.27	11	16	27 4	5 1	3 (	) 8	13	1	3	25	4.2
03	Darnell, Chris	6-1	99 16.5	7-22	.31	0-5	.00	7-9	.77	10	14	24 4	0 1	3 (	) 4	8	1	2	21	3.5
01	Brown, Kendrix	6-6	152 25.3	5-17	.29	1-8	.12	4-5	.80	3	11	14 2	3 1	5 (	) 19	10	2	4	15	2.5
24	McCurdy, Sean	6-2	103 17.2	6-15	.40	0-3	.00	1-5	.20	0	12	12 2	0 1	2 (	) 7	14	0	7	13	2.2
00	Hess, Steven	6-0	37 6.2	4-5	.80	0-0	.00	4-4	1.000	1	4	50	.8	1 (	) 1	3	3	0	12	2.0
04	Smith, Alex	5-0	38 7.6	1-14	.07	1-3	.33	3-4	.75	3	4	71	4	3 (	) 1	2	0	0	6	1.2
	Team									12	7	19				1				
	Total	6	1200	116-300	.38	38-118	.32	60-104	.57	63	132	195 32	5 10	5	1 70	82	14	32	330	55.0
	Opponents	6	1200	133-317	.42	38-116	.32	73-103	.70	67	146	213 35	5 10	3 3	3 79	65	24	57	377	62.8

TEAM STATISTICS	W&M	OPP
SCORING	330	377
Points per game	55.0	62.8
Scoring margin	-7.8	-
FIELD GOALS-ATT	116-300	133-317
Field goal pct	.387	.420
3 POINT FG-ATT	38-118	38-116
3-point FG pct	.322	.328
3-pt FG made per gam	6.3	6.3
FREE THROWS-ATT	60-104	73-103
Free throw pct	.577	.709
F-Throws made per ga	10.0	12.2
REBOUNDS	195	213
Rebounds per game	32.5	35.5
Rebounding margin	-3.0	-
ASSISTS	70	79
Assists per game	11.7	13.2
TURNOVERS	82	65
Turnovers per game	13.7	10.8
Turnover margin	-2.8	-
Assist/turnover ratio	0.9	1.2
STEALS	32	57
Steals per game	5.3	9.5
BLOCKS	14	24
Blocks per game	2.3	4.0
ATTENDANCE	5276	6991
Home games-Avg/Gam	3-1759	3-2330
Neutral site-Avg/Game	-	0-0
Seeve by Deviede 1 at 0	nd Totala	

_	Date	Opponent		Score	Att.
*	1/17/09	at Delaware	L	62-71	2726
*	01/21/09	at Hofstra	L	44-54	1833
*	1/24/09	at Drexel	L	49-62	2432
*	1/28/09	TOWSON	L	56-69	1237
*	1/31/09	GEORGIA STATE	L	51-58	2241
*	2/4/09	NORTHEASTERN	W	68-63	1798

\* = Conference game ^ = Liberty Thanksgiving Classic (Lynchburg, Va.)

Score by Periods	1st 2nd	<u>Totals</u>
William and Mary	150 180	330
Opponents	162 215	377

# 2008-09 William & Mary Men's Basketball William and Mary Combined Team Statistics (as of Feb 04, 2009) Last Three Games

	<b>RECORD:</b>			OVERALL I			Н	HOME AWA			WAY	AY NEUTRAL								
	ALL G	ALL GAMES 1-2				1-2				0-0		0-0								
					1-2	1-2					0-0		0-0							
	NON-C	CONFER	ENCE		0-0			0-0			0-0		0	)-0						
		1		Tota	1	3-Po	int	F-Thr	ow	B	ebou	unds								
##	Player	gp-gs	min avg				-	ft-fta	ft%	off	def	tot avo	pf	dq	а	to	blk	stl	pts	avg
20	McDowell, Quinn	3-3	98 32.7		.63	5-9	.55	7-8	.87	2	17	19 6.3		0	2	4	0	2	40	13.3
02	Schneider, David	2-2	64 32.0	7-24	.29	4-17	.23	8-10	.80	2	3	5 2.5	5 4	0	5	4	0	3	26	13.0
22	Sumner, Danny	3-3	85 28.3	12-33	.36	6-19	.31	5-9	.55	3	7	10 3.3	3 2	0	5	6	3	1	35	11.7
12	McFadden, Matt	2-0	41 20.5	5-8	.62	3-5	.60	1-4	.25	0	2	2 1.0	) 3	0	2	5	0	0	14	7.0
45	Kitts, Marcus	3-2	45 15.0	8-10	.80	0-0	.00	2-9	.22	5	8	13 4.3	8 8	0	4	2	0	2	18	6.0
15	Stein, Peter	3-1	59 19.7	5-11	.45	1-2	.50	1-5	.20	5	9	14 4.7	6	0	4	8	0	2	12	4.0
24	McCurdy, Sean	3-1	53 17.7	4-6	.66	0-1	.00	1-5	.20	0	9	9 3.0	) 6	0	2	9	0	4	9	3.0
03	Darnell, Chris	3-0	48 16.0	3-8	.37	0-0	.00	3-4	.75	5	8	13 4.3	37	0	4	4	0	1	9	3.0
01	Brown, Kendrix	3-3	83 27.7	2-10	.20	1-5	.20	2-3	.66	0	3	3 1.0	) 7	0	9	5	2	1	7	2.3
00	Hess, Steven	3-0	11 3.7	2-3	.66	0-0	.00	0-0	.00	0	1	1 0.3	3 1	0	1	1	1	0	4	1.3
04	Smith, Alex	2-0	13 6.5	0-6	.00	0-1	.00	1-2	.50	3	0	3 1.5	5 1	0	1	0	0	0	1	0.5
	Team									3	4	7								
	Total	3	600	62-141	.44	20-59	.33	31-59	.52	28	71	99 33.0	) 52	0	39	48	6	16	175	58.3
	Opponents	3	600	68-164	.41	15-55	.27	39-54	.72	33	70	103 34.3	55	2	35	29	6	36	190	63.3

TEAM STATISTICS	W&M	OPP		Date	Opponent
SCORING	175	190	*	1/28/09	TOWSON
Points per game	58.3	63.3	*	1/31/09	GEORGIA STATE
Scoring margin	-5.0	-	*	2/4/09	NORTHEASTERN
FIELD GOALS-ATT	62-141	68-164	*	= Conferer	
Field goal pct	.440	.415			hanksgiving Classic (Lynchbi
3 POINT FG-ATT	20-59	15-55			
3-point FG pct	.339	.273			
3-pt FG made per gam	6.7	5.0			
FREE THROWS-ATT	31-59	39-54			
Free throw pct	.525	.722			
F-Throws made per ga	10.3	13.0			
REBOUNDS	99	103			
Rebounds per game	33.0	34.3			
Rebounding margin	-1.3	-			
ASSISTS	39	35			
Assists per game	13.0	11.7			
TURNOVERS	48	29			
Turnovers per game	16.0	9.7			
Turnover margin	-6.3	-			
Assist/turnover ratio	0.8	1.2			
STEALS	16	36			
Steals per game	5.3	12.0			
BLOCKS	6	6			
Blocks per game	2.0	2.0			
ATTENDANCE	5276	0			
Home games-Avg/Gam	3-1759	0-0			
Neutral site-Avg/Game	-	0-0			
Score by Periods 1st 2	nd Totals				
	93 175				
Opponents 83 1	07 190				

Date	Opponent		Score	Att.
1/28/09	TOWSON	L	56-69	1237
1/31/09	GEORGIA STATE	L	51-58	2241
2/4/09	NORTHEASTERN	W	68-63	1798

burg, Va.)

## 2008-09 William & Mary Men's Basketball William and Mary Team High/Low Analysis (as of Feb 04, 2009) All games

# William and Mary - TEAM GAME HIGHS

POINTS	99		NAVY (11/22/08)
	83		HAVERFORD (12/20/08)
	74		at Liberty (11/29/08)
	74		vs South Carolina State (11/28/08)
	74		NORFOLK STATE (11/19/08)
FIELD GOALS MADE	35		NAVY (11/22/08)
	33		HAVERFORD (12/20/08)
FIELD GOAL ATTEMPTS	74		NAVY (11/22/08)
	70		at Liberty (11/29/08)
FIELD GOAL PERCENTAGE	.574	(27-47)	at UNC Wilmington (01/07/08)
	.532	(33-62)	HAVERFORD (12/20/08)
3 PT FIELD GOALS MADE	14		NAVY (11/22/08)
	13		at Liberty (11/29/08)
3 PT FG ATTEMPTS	46		at Liberty (11/29/08)
	34		NAVY (11/22/08)
3 PT FG PERCENTAGE	.471	(8-17)	TOWSON (1/28/09)
	.435	(10-23)	NORFOLK STATE (11/19/08)
FREE THROWS MADE	28		RADFORD (11/25/08)
	18		JAMES MADISON (1/10/09)
FREE THROW ATTEMPTS	32		RADFORD (11/25/08)
	26		NORTHEASTERN (2/4/09)
FREE THROW PERCENTAGE	.875	(28-32)	RADFORD (11/25/08)
	.875	(14-16)	at UNC Wilmington (01/07/08)
REBOUNDS	50		HARVARD (12/31/08)
	49		at Liberty (11/29/08)
ASSISTS	23		HAVERFORD (12/20/08)
	23		at Liberty (11/29/08)
STEALS	16		HAVERFORD (12/20/08)
	10		JAMES MADISON (1/10/09)
BLOCKED SHOTS	5		at Hofstra (01/21/09)
	5		at UNC Wilmington (01/07/08)
TURNOVERS	22		TOWSON (1/28/09)
	20		at Liberty (11/29/08)
FOULS	27		at Liberty (11/29/08)
	26		NAVY (11/22/08)

# 2008-09 William & Mary Men's Basketball William and Mary High/Low Analysis (as of Feb 04, 2009) All games

# **Opponent - GAME HIGHS**

POINTS	102		NAVY (11/22/08)
	80		at Liberty (11/29/08)
	74		JAMES MADISON (1/10/09)
	74		at Ohio University (11/16/08)
	71		at Delaware (1/17/09)
FIELD GOALS MADE	34		NAVY (11/22/08)
	27		at Ohio University (11/16/08)
FIELD GOAL ATTEMPTS	75		NAVY (11/22/08)
	63		at Liberty (11/29/08)
FIELD GOAL PERCENTAGE	.491	(27-55)	at Ohio University (11/16/08)
	.491	(26-53)	vs South Carolina State (11/28/08)
3 PT FIELD GOALS MADE	14		NAVY (11/22/08)
	13		VCU (12/06/08)
3 PT FG ATTEMPTS	36		NAVY (11/22/08)
	31		at UNC Wilmington (01/07/08)
3 PT FG PERCENTAGE	.615	(8-13)	at Ohio University (11/16/08)
	.500	(13-26)	VCU (12/06/08)
FREE THROWS MADE	27		JAMES MADISON (1/10/09)
	23		at Liberty (11/29/08)
FREE THROW ATTEMPTS	32		at Liberty (11/29/08)
	30		JAMES MADISON (1/10/09)
FREE THROW PERCENTAGE	.933	(14-15)	NORTHEASTERN (2/4/09)
	.900	(27-30)	JAMES MADISON (1/10/09)
REBOUNDS	50		NAVY (11/22/08)
	42		at Hofstra (01/21/09)
ASSISTS	19		NAVY (11/22/08)
	17		at Drexel (1/24/09)
	17		OLD DOMINION (1/5/09)
	17		at Ohio University (11/16/08)
STEALS	15		TOWSON (1/28/09)
	12		GEORGIA STATE (1/31/09)
BLOCKED SHOTS	9		at Hofstra (01/21/09)
	8		at Drexel (1/24/09)
TURNOVERS	20		JAMES MADISON (1/10/09)
	20		HAVERFORD (12/20/08)
	20		RADFORD (11/25/08)
FOULS	29		RADFORD (11/25/08)
	23		JAMES MADISON (1/10/09)

## 2008-09 William & Mary Men's Basketball William and Mary High/Low Analysis (as of Feb 04, 2009) All games

# William and Mary - GAME LOWS

POINTS	44		at Northeastern (01/03/09)
101115	44		at Hofstra (01/21/09)
	49		at Drexel (1/24/09)
	50		VCU (12/06/08)
	50		OLD DOMINION (1/5/09)
FIELD GOALS MADE	13		at Northeastern (01/03/09)
	14		at Hofstra (01/21/09)
FIELD GOAL ATTEMPTS	38		at Northeastern (01/03/09)
	44		TOWSON (1/28/09)
FIELD GOAL PERCENTAGE	.292	(14-48)	at Hofstra (01/21/09)
	.323	(21-65)	JAMES MADISON (1/10/09)
3 PT FIELD GOALS MADE	3		at Ohio University (11/16/08)
	3		at Northeastern (01/03/09)
3 PT FG ATTEMPTS	11		HARVARD (12/31/08)
	12		at UNC Wilmington (01/07/08)
3 PT FG PERCENTAGE	.185	(5-27)	JAMES MADISON (1/10/09)
	.190	(4-21)	at Delaware (1/17/09)
FREE THROWS MADE	4		at Penn State (11/14/08)
	4		at Drexel (1/24/09)
FREE THROW ATTEMPTS	7		at Penn State (11/14/08)
	9		at Liberty (11/29/08)
	9		at Drexel (1/24/09)
FREE THROW PERCENTAGE	.400	(8-20)	TOWSON (1/28/09)
	.444	(4-9)	at Drexel (1/24/09)
REBOUNDS	23		at Northeastern (01/03/09)
	24		at UNC Wilmington (01/07/08)
ASSISTS	8		at Ohio University (11/16/08)
	8		at Northeastern (01/03/09)
	8		OLD DOMINION (1/5/09)
	8		at Delaware (1/17/09)
STEALS	1		HARVARD (12/31/08)
	3		vs South Carolina State (11/28/08)
	3		at Delaware (1/17/09)
BLOCKED SHOTS	0		at Penn State (11/14/08)
	0		at Delaware (1/17/09)
TURNOVERS	9		at Loyola (12/02/08)
	9		at Drexel (1/24/09)
FOULS	9		HAVERFORD (12/20/08)
	12		VCU (12/06/08)
	12		at UNC Wilmington (01/07/08)

# 2008-09 William & Mary Men's Basketball William and Mary High/Low Analysis (as of Feb 04, 2009) All games

# **Opponent - GAME LOWS**

POINTS	50		HAVERFORD (12/20/08)
101115	53		RADFORD (11/25/08)
	54		HARVARD (12/31/08)
	54		at Hofstra (01/21/09)
	58		NORFOLK STATE (11/19/08)
	58		
			GEORGIA STATE (1/31/09)
FIELD GOALS MADE	19		at Hofstra (01/21/09)
	20		RADFORD (11/25/08)
	20		JAMES MADISON (1/10/09)
FIELD GOAL ATTEMPTS	42		JAMES MADISON (1/10/09)
	46	(21 (0))	at Drexel (1/24/09)
FIELD GOAL PERCENTAGE	.350	(21-60)	HARVARD (12/31/08)
	.365	(19-52)	at Hofstra (01/21/09)
3 PT FIELD GOALS MADE	2		TOWSON (1/28/09)
	3		vs South Carolina State (11/28/08)
3 PT FG ATTEMPTS	11		TOWSON (1/28/09)
	12		vs South Carolina State (11/28/08)
3 PT FG PERCENTAGE	.167	(5-30)	at Liberty (11/29/08)
	.182	(2-11)	TOWSON (1/28/09)
FREE THROWS MADE	1		HAVERFORD (12/20/08)
	5		HARVARD (12/31/08)
FREE THROW ATTEMPTS	2		HAVERFORD (12/20/08)
	8		at UNC Wilmington (01/07/08)
FREE THROW PERCENTAGE	.500	(1-2)	HAVERFORD (12/20/08)
	.500	(8-16)	NORFOLK STATE (11/19/08)
	.500	(8-16)	vs South Carolina State (11/28/08)
	.500	(10-20)	GEORGIA STATE (1/31/09)
REBOUNDS	25		HAVERFORD (12/20/08)
	26		HARVARD (12/31/08)
ASSISTS	8		NORFOLK STATE (11/19/08)
1.001010	9		at Liberty (11/29/08)
	9		at Northeastern (01/03/09)
STEALS	2		RADFORD (11/25/08)
	3		JAMES MADISON (1/10/09)
BLOCKED SHOTS	1		RADFORD (11/25/08)
DLOCKLD SHOTS	1		at Liberty (11/29/08)
	1		HAVERFORD (12/20/08)
	1		
	1		at UNC Wilmington (01/07/08)
	1		at Delaware $(1/17/09)$
	1		GEORGIA STATE (1/31/09)
TURNOVERS	7		at Delaware (1/17/09)
	7		GEORGIA STATE (1/31/09)
FOULS	12		GEORGE MASON (1/14/09)
	13		at Penn State (11/14/08)

## 2008-09 William & Mary Men's Basketball William and Mary Player High/Low Analysis (as of Feb 04, 2009) All games

# William and Mary - INDIVIDUAL GAME HIGHS

Points	31		Schneider, David vs Navy (11/22/08)
	30		Sumner, Danny vs Navy (11/22/08)
	24		Sumner, Danny vs Norfolk State (11/19/08)
	23		Schneider, David at Liberty (11/29/08)
	23		Sumner, Danny at Liberty (11/29/08)
Field Goals Made	11		Sumner, Danny vs Navy (11/22/08)
	10		Sumner, Danny at Liberty (11/29/08)
Field Goal Att.	23		Schneider, David at Liberty (11/29/08)
Tield Cour Fill.	23		Schneider, David us Navy (11/22/08)
FG Pct (min 5 made)	1.000	(6-6)	Smith, Alex vs Haverford (12/20/08)
	.857	(6-7)	McDowell, Quinn vs Towson (1/28/09)
	.857	(6-7)	McDowell, Quinn at UNC Wilmington (01/07/08)
3-Point FG Made	7	(07)	Schneider, David at Liberty (11/29/08)
	7		Schneider, David us Navy (11/22/08)
3-Point FG Att.	23		Schneider, David at Liberty (11/29/08)
5 Tollit FO Att.	15		Schneider, David us Navy (11/22/08)
3-Pt FG Pct (min 2 made)	1.000	(3-3)	McDowell, Quinn vs Towson (1/28/09)
	1.000	(2-2)	McDowell, Quinn at Delaware (1/17/09)
Free Throws Made	9	(2-2)	Sumner, Danny at Northeastern (01/03/09)
The Throws Made	8		Darnell, Chris vs Radford (11/25/08)
	8		Schneider, David vs Radford (11/25/08)
Free Throw Att.	11		Sumner, Danny at Northeastern (01/03/09)
Hee Hillow Att.	9		Schneider, David vs Northeastern (2/4/09)
	9		
ET Dat (min 2 mada)		(0, 0)	Darnell, Chris vs Radford (11/25/08)
FT Pct (min 3 made)	1.000	(8-8)	Schneider, David vs Radford (11/25/08)
	1.000	(6-6)	McDowell, Quinn vs Northeastern (2/4/09)
	1.000	(6-6)	Stein, Peter vs Radford (11/25/08)
	1.000	(6-6)	Schneider, David vs Navy (11/22/08)
	1.000	(5-5)	Schneider, David at UNC Wilmington (01/07/08)
	1.000	(4-4)	Darnell, Chris at Delaware (1/17/09)
	1.000	(4-4)	Darnell, Chris vs George Mason (1/14/09)
	1.000	(4-4)	Brown, Kendrix at UNC Wilmington (01/07/08)
	1.000	(4-4)	McDowell, Quinn at Northeastern (01/03/09)
	1.000	(4-4)	Stein, Peter at Loyola (12/02/08)
	1.000	(3-3)	McDowell, Quinn at Delaware (1/17/09)
	1.000	(3-3)	McDowell, Quinn vs Harvard (12/31/08)
Rebounds	11		Schneider, David vs George Mason (1/14/09)
	11		Stein, Peter vs VCU (12/06/08)
	11		Sumner, Danny vs Navy (11/22/08)
Assists	8		McCurdy, Sean vs Haverford (12/20/08)
	7		Schneider, David at Liberty (11/29/08)
0. I	7		McCurdy, Sean at Penn State (11/14/08)
Steals	4		Schneider, David vs George Mason (1/14/09)
	4		Schneider, David vs Radford (11/25/08)
Blocked Shots	2		Sumner, Danny vs Towson (1/28/09)
	2		Hess, Steven at Drexel (1/24/09)
	2		Sumner, Danny at Hofstra (01/21/09)
	2		Hess, Steven at UNC Wilmington (01/07/08)
	2		Stein, Peter at UNC Wilmington (01/07/08)
T	2		Darnell, Chris at Ohio University (11/16/08)
Turnovers	7		McCurdy, Sean vs Towson (1/28/09)
	6		Sumner, Danny vs South Carolina State (11/28/08)
Fouls	5		Schneider, David at Hofstra (01/21/09)

5	McCurdy, Sean vs James Madison (1/10/09)
5	Stein, Peter vs James Madison (1/10/09)
5	Darnell, Chris at Liberty (11/29/08)
5	Kitts, Marcus at Liberty (11/29/08)
5	Stein, Peter vs Navy (11/22/08)
5	Schneider, David at Ohio University (11/16/08)

# 2008-09 William & Mary Men's Basketball William and Mary Opponent High/Low Analysis (as of Feb 04, 2009) All games

# **OPPONENT INDIVIDUAL GAME HIGHS**

Points	32		DELOACH, Michael vs Norfolk State (11/19/08)
1 onto	26		Kina, Kaleo vs Navy (11/22/08)
	26		Harris, Chris vs Navy (11/22/08)
	22		Janning, Matt at Northeastern (01/03/09)
	22		SMITH, Anthony at Liberty (11/29/08)
Field Goals Made	12		DELOACH, Michael vs Norfolk State (11/19/08)
	9		CERASOLI, Justin at Loyola (12/02/08)
	9		CURRY, Seth at Liberty (11/29/08)
	9		FLAGLER, Jason vs South Carolina State (11/28/08)
Field Goal Att.	23		DELOACH, Michael vs Norfolk State (11/19/08)
	19		CURRY, Seth at Liberty (11/29/08)
FG Pct (min 5 made)	1.000	(5-5)	Spencer, Leon at Drexel (1/24/09)
	1.000	(5-5)	Veazey, Mark vs Navy (11/22/08)
3-Point FG Made	6	(5.5)	Rodriguez, Joey vs VCU (12/06/08)
5 Foline FO Mude	6		Teague, Adam vs Navy (11/22/08)
	6		Harris, Chris vs Navy (11/22/08)
3-Point FG Att.	14		Harris, Chris vs Navy (11/22/08)
5-1 ollit 1 O Att.	12		Tomko, Chad at UNC Wilmington (01/07/08)
	12		Teague, Adam vs Navy (11/22/08)
3-Pt FG Pct (min 2 made)	1.000	(2-2)	ORR, Justin at Ohio University (11/16/08)
5-It FO I et (IIIII 2 IIIade)	.857	(6-7)	Rodriguez, Joey vs VCU (12/06/08)
Free Throws Made	.837	(0-7)	SMITH, Anthony at Liberty (11/29/08)
Thee Throws Made	9		Kina, Kaleo vs Navy (11/22/08)
Free Throw Att.	13		SMITH, Anthony at Liberty (11/29/08)
Fiee Infow Att.	10		Harris, Chris vs Navy (11/22/08)
	10		• · · · · · · · · · · · · · · · · · · ·
FT Pct (min 3 made)		(6.6)	Kina, Kaleo vs Navy (11/22/08)
FI Pet (min 5 made)	1.000 1.000	(6-6)	Aragbaye, Allen vs Northeastern (2/4/09) PARAKHOUSKI, Artsiom vs Radford (11/25/08)
		(6-6)	
	1.000	(5-5)	Swanston, Kyle vs James Madison (1/10/09)
	1.000	(5-5)	SANDERS, Jesse at Liberty (11/29/08)
	1.000	(4-4)	Bataille, Baptiste vs Northeastern (2/4/09)
	1.000	(4-4)	Harris, Jamie at Drexel (1/24/09)
	1.000	(4-4)	Battle, Talor at Penn State (11/14/08) Smith Lemel vs Teursen (1/28/00)
	1.000	(3-3)	Smith, Jarrel vs Towson (1/28/09)
	1.000	(3-3)	Thornton, Josh vs Towson (1/28/09)
	1.000	(3-3)	Janning, Matt at Northeastern (01/03/09)
Daharan da	1.000	(3-3)	ALLEN, Michael at Ohio University (11/16/08)
Rebounds	12		Cornley, Jamelle at Penn State (11/14/08)
	11		Finney, Ben vs Old Dominion (1/5/09)
A	11		POLKA, Andy at Loyola (12/02/08)
Assists	7		Greg Rosnick vs Haverford (12/20/08)
	6		Franklin, Troy vs Towson (1/28/09)
	6		Hawthorne, Tramayne at Drexel $(1/24/09)$
	6		Rodgers, Scott at Drexel (1/24/09)
	6		Johnson, Brian at Delaware (1/17/09)
	6		Lin, Jeremy vs Harvard (12/31/08) Maurer Frie vs V/CLI (12/06/08)
Stools	6		Maynor, Eric vs VCU (12/06/08) WORSLEV Kavin vs Norfalls State (11/10/08)
Steals	5		WORSLEY, Kevin vs Norfolk State (11/19/08)
	4		Spates, Eugene vs Northeastern (2/4/09)
	4		Nwankwo, Robert vs Towson (1/28/09)
	4		Franklin, Troy vs Towson (1/28/09)
	4		Kenyi, Max vs Harvard (12/31/08)
	4		SANDERS, Jesse at Liberty (11/29/08)

Blocked Shots	7	Washington, Greg at Hofstra (01/21/09)
	3	Vaughan, John vs George Mason (1/14/09)
	3	Adako, Manny at Northeastern (01/03/09)
	3	Lin, Jeremy vs Harvard (12/31/08)
	3	Kenyi, Max vs Harvard (12/31/08)
	3	Sanders, Larry vs VCU (12/06/08)
	3	Pishchalnikov, K. vs VCU (12/06/08)
	3	CERASOLI, Justin at Loyola (12/02/08)
Turnovers	7	Teague, Adam vs Navy (11/22/08)
	6	Wells, Julius vs James Madison (1/10/09)
	6	Tomko, Chad at UNC Wilmington (01/07/08)
Fouls	5	Allen, Chaisson vs Northeastern (2/4/09)
	5	Chase, Rashad vs Georgia State (1/31/09)
	5	Givens, Samme at Drexel (1/24/09)
	5	Tomko, Chad at UNC Wilmington (01/07/08)
	5	Alvarez, Chris at Northeastern (01/03/09)
	5	SMITH, Anthony at Liberty (11/29/08)
	5	WILLIAMS, Jimmy vs South Carolina State (11/28/08)
	5	THOMAS, Kenny vs Radford (11/25/08)
	5	LYNCH-FLOHR, Joey vs Radford (11/25/08)
	5	Avworo, O.J. vs Navy (11/22/08)