



GAME 2 - SATURDAY, SEPTEMBER 18 - 12:00 P.M.

COWELL STADIUM/MOORADIAN FIELD - DURHAM, N.H. (6,500)

WILLIAM AND MARY (0-1, 0-0) #10 NEW HAMPSHIRE (2-0, 0-0)

### TRIBE VS. WILDCATS

Date	Opponent	Score/Time
Sept. 4	at North Carolina	L, 38-49
Sept. 18	*at #10 New Hampshire	12:00 p.m.
Sept. 25	VMI	1:00 p.m.
Oct. 2	*NORTHEASTERN	1:00 p.m.
Oct. 9	at Liberty	7:00 p.m.
Oct. 16	*RHODE ISLAND	1:00 p.m.
Oct. 23	*at Delaware	1:00 p.m.
Oct. 30	*at Towson	6:00 p.m.
Nov. 6	*VILLANOVA	1:00 p.m.
Nov. 13	*at James Madison	12:00 p.m.
Nov. 20	*RICHMOND	1:00 p.m.
*denotes	an A-10 conference game	

Date	Opponent	Score/Time
Sept. 2	at Delaware	W, 24-21
Sept. 11	at Rutgers	W, 35-24
Sept. 18	*William & Mary	12 p.m.
Sept. 25	at Dartmouth	12:30 p.m.
Oct. 2	*at Villanova	6 p.m.
Oct. 16	*Massachusetts	12 p.m.
Oct. 23	*Hofstra	12 p.m.
Oct. 30	*at Northeastern	TBA
Nov. 6	*at Rhode Island	12 p.m.
Nov. 13	*Towson	12 p.m.
Nov. 20	*at Maine	1 p.m.
*denotes a	an A-10 conference game	_

#### **HEAD COACHES**

 Jimmye Laycock (W&M, 1970)
 Sean McDonnell (UNH, 1978)

 W&M Record
 159-111-2 (25th year)
 UNH Record
 25-32-0 (6th year)

 Career Record
 159-111-2 (25th year)
 Career Record
 25-32-0 (6th year)

 vs. UNH
 7-2
 vs. W&M
 0-3

#### GAME DAY INFORMATION

WILLIAM AND MARY (0-1, 0-0 A10) AT NEW HAMPSHIRE (2-0, 0-0 A10)

Kickoff - 12:00 p.m., Saturday, September 18

Site - Cowell Stadium/Mooradian Field, Durham, N.H. (cap. 6,500, natural grass)
On The Air - The Tribe Football Radio Network will broadcast today's game across the Commonwealth of Virginia. The veteran broadcast duo of Jay Colley (play-by-play) and Bob Sheeran (color) will call the action. For a complete listing of the Tribe Football Radio Network, see page two.

**All-Time Series** - W&M leads the series 7-2. The Tribe is 2-1 in Durham, N.H. **Last Meeting** - W&M won, 38-28, on Nov. 11, 2003, in Williamsburg.

#### **MEDIA CONTACTS**

#### W&M Sports Information

UNH SPORTS INFORMATION SID - Scott Stapin

**SID** - Pete Clawson **Phone** - (757) 221-3369

**Phone** - (603) 862-2585

Email - pmclaw@wm.edu

Email - smstapin@cisunix.unh.edu

**Fax** - (757) 221-3412

**Fax** - (603) 862-3839

Web - www.TribeAthletics.com

Web - www.unhwildcats.com

#### FIRST AND 10

William and Mary and New Hampshire meet Saturday at Cowell Stadium in the Atlantic 10 conference-opener for both teams. The Tribe leads the all-time series 7-2, including a 38-28 victory in Williamsburg last season. W&M opened its season on Sept. 4, with a 49-38 loss at Division I-A opponent North Carolina, while the Wildcats, who are ranked #10 in this week's I-AA Sports Network Top 25, are 2-0 after Saturday's 35-24 win at Division I-A Rutgers.



**Quick Slant** 

This will be the third time UNH has been the Tribe's conference-opening opponent, with the teams having split the previous meetings (W, 27-14, 1993; L, 22-24, 1997).

#### IN THE HUDDLE

Top Stories

#### All-American Candidate

Tribe quarterback Lang Campbell earns A-10 Offensive Player of the Week honors with standout effort at North Carolina.

Page 3

#### Laycock's 25th Season

Laycock will lead the Tribe into its 13th season of conference play Saturday... W&M is the only A-10 program not to have posted a losing conference record in that span.

Page 4

#### Atlantic 10 Update / Game Notes

See what's going on around the league and catch up on all the Tribe notes.

Page 5

#### Tribe Club Information

Information about upcoming football tailgates sponsored by the Tribe Club and W&M Alumni Association.

Page 9

#### The Numbers Game

Rosters, week-by-week starters, the last time it happened, single-game highs, drive summaries, game-by-game results and season stats.

Page 11





#### DEPTH CHART

#### WILLIAM & MARY

#### New Hampshire



<b>OF</b> <i>I</i>	TEN	SE				OFF	ΈN	SE			
WR		Dominique Thompson	SR	6-1	190			David Bailey	SR	5-9 1	65
		John Taylor		6-3			3	David Ball		6-3 1	
LT		Matthew Witham		6-6		LT		Christian Leibl-Cote		6-2 2	
		Brent Cochran		6-4				Brandon Graham		6-4 2	
LG		Ryan Lumm		6-3		LG		Tucker Peterson		6-2 3	
		Matt Ridjaneck	JR		265			Dan McLean	JR	6-4 2	
C		Patrick Mulloy		6-4		C		Adam Triscila		6-2 3	
_		Graham Falbo	•	6-0				Nick Couturier	•	6-2 2	
RG		Cody Morris		6-4		RG		Tim Carignan		6-4 3	
110		Brian Neely		6-4		110		Tim Schwab	-	6-1 2	
RT		Michael Grenz		6-3		RT		David Sundberg		6-4 3	
		Brad Stewart	•	6-3				Will Yarborough	-	6-4 2	
TE		Adam Bratton		6-4		TE		Jonathan Williams		6-3 2	
		Matt Trinkle	_	6-5				Sean Lynch	_	6-2 2	
WR		Josh Lustig		5-9		WR		Aaron Brown		6-3 2	
		John Pitts, Jr.		6-3				Keith LeVan		5-11 1	
OB		Lang Campbell		6-3		QB		Ricky Santos		6-2 1	
~		Mike Potts		6-4			7	Hassan Noble		6-1 1	
TB	2	Jon Smith		6-1		ТВ	1	R.J. Harvey		5-9 2	
110		Trevor McLaurin		5-11				Chris Ward		6-1 2	
	9	Elijah Brooks		5-9		FВ		Joe Kreider		6-0 2	
FB		LeVince Parrot		5-10		1 2		John McCoy	_	5-11 2	
		Matt Otey		5-11				<i>your</i>	011	<u>.</u>	
		Trade Stay				DEF	EN	SE			
DEI	FN	'SE						Jared Perkoski	SR	6-3 2	265
		Adam O'Connor	IR	6-7	275			Marvin Wright		6-1 2	
		Wade Harrell	_	6-3		NG		Dan Wagner		6-3 2	
DT		Larry Pendleton		6-3		110		Adam Kok		6-4 2	
		Brian Williamson	_	6-4		рт		Derek Stank		6-5 2	
DT		Mike McCarthy		6-3				David Klapman	_	6-1 2	
		Justin Kelly		6-2		DE		George Peterson		6-3 2	
DE		Josh Wright		6-2				Brent Barbato	JR	6-1 2	
		Jonas Watson	JR	6-2	240	LB		Mark Rutberg	JR	6-1 1	90
ILB	52	Travis McLaurin	JR	5-11	240			Terrell Lewis	SO	6-2 2	210
		Thad Wheeler	_	6-1		MLE		E.J. DeWitt		5-102	
OLI	354	Chris Ndubueze	$\mathbf{SO}$	6-1	237			Reggie Godin	SR	6-1 2	220
	39	T.J. O'Neill	RF	6-1	220	LB		Alan Tallman	JR	6-2 2	235
OLI	355	Ryan Nickell	SO	6-2	210		42	Dave Wyman	JR	6-0 2	220
	4	Leonard Muldrow		5-9		СВ	8	Corey Graham		5-11 1	
CB	36	Richard Riley	$\mathbf{SO}$	6-1	175		9	Giovanni Benson	JR	5-101	85
		Stephen Cason	JR	6-0	202	СВ	24	Ettiene Boulay	JR	5-9 1	80
SS		Jonathan Shaw		6-0				Will Morey	SO	5-9 1	75
	5	Craig Patterson	SR	5-11	202	SS		Baron Flenroy	JR	6-0 1	90
$\mathbf{FS}$	21	James Miller		6-1				Muji Karim	SO	5-102	205
	29	Zach Stout	SO	5-10	185	FS		Aaron Thomas	SR	5-11 1	85
CB	8	Alan Wheeling	SO	5-9	170		31	Jeff Pammer	FR	6-0 1	90
		David Page		5-9					_		
		6				SPE	CIA	L TEAMS			
SPE	CIA	L TEAMS				PK		Connor McCormick	JR	5-10 1	70
PK		Greg Kuehn	JR	6-3	200	P		Matt Henry		6-1 1	
Р		Mike Mesi		6-0		KR		David Bailey			65
KR		Josh Lustig		5-9	175	PR		David Bailey			65
PR		Josh Lustig		5-9					~		
			~	- 1							

#### **College of William and Mary Team Information**

<b>QUICK</b>	FACTS
CUICK	IACIS

Captains: Lang Campbell, Wade Harrell Offensive Formation: Pro-style Defensive Formation: Multiple 4-3 Lettermen Ret./Lost: 34/8 Off. Starters Ret./Lost: 8/3 Def. Starters Ret./Lost: 8/3

#### FOOTBALL INFO

First Season: 1893

**All-Time Record:** 484-482-41

Spec. Starters Ret./Lost: 2/0

Stadium: Zable Stadium (13,270, natural grass)
All-Time Home Record: 178-101-6

**Bowl/Playoff Appearances:** 11 (6 in D I-AA) **Bowl/Playoff Record:** 6-7 (2-6 in D I-AA)

Conference: Atlantic 10

#### Head Coach

Jimmye Laycock (W&M, 1970) (See page 4)

#### ASSISTANT COACHES

Bob Solderitch, Zbig Keppa, Jim Pletcher, Matt McLeod, Steven Jerry, Matt McLeod, Trevor Andrews, Greg Shockley, Adam Braithwaite, Scott Boone

2003 IN REVIEW Overall Record: 5-5 A-10 Record: 4-4 (6th) Home: 2-2 Away: 3-3

Final Ranking: None

UNIVERSITY FACTS

Location: Williamsburg, Va. Founded: 1693 Enrollment: 5,560 Nickname: Tribe

Colors: Green, Gold and Silver

**President:** Timothy J. Sullivan (W&M, 1966) **Athletics Director:** Terry Driscoll (BC, 1969)

#### HOW THEY LINE UP

CATEGORY	W&M (A10)	UNH (A10)
Games Played	1	2
Scoring Offense	38.0 (T-4th)	29.5 (7th)
Rushing Offense	120.0 (10th)	111.5 (11th)
Pass AttCmp	41-23 (10th)	58-44 (2nd)
Had Intercepted	0 (1st)	2 (t-5th)
Completion %	56.1 (9th)	75.9 (2nd)
Passing Offense	322.0 (2nd)	284.0 (3rd)
Total Offense /game	422.0 (5th)	395.5 (7th)
Turnover Margin	4.00 (1st)	0.50 (T-5th)
3rd Down Efficiency	31.3 (11th)	41.2 (7th)
Scoring Defense	49.0 (12th)	22.5 (10th)
Rushing Defense	341.0 (12th)	114.5 (6th)
Passing Defense	234.0 (11th)	239.5 (12th)
Total Defense	575.0 (12th)	354.0 (10th)

#### **TEAM LEADERS**

#### WILLIAM AND MARY

Rushing - Brooks (9 att., 45 yds, 5.0 avg.)
Passing - Campbell (23-41, 322 yds, 2 TD, 0 INT)
Receiving - Lustig (6 rec., 112 yds, 18.7 avg., TD)

Punt Ret. - n/a

**Kick Ret. -** Lustig (6 for 135 yds, 22.5 avg.) **Kicking** - Kuehn (1-2 FG, long 21; 5-5 PAT)

**Punting -** Mesi (38.3 avg., 44 long, 0 inside 20)

Tackles - Miller (15 total, 8 solo)

Sacks - O'Connor/Watson (0.5 for 1 yard)

TFL - Nickell (2.5 for 4 yards) INT - Harrell (1 for 37 yards) Pass Brks - Miller/Cason (1)

NEW HAMPSHIRE Rushing - Harvey (44 att., 146 yds, 3.3 avg. 2 TD) Passing - Santos (40-51, 531 yds, 6 TD, 1 INT)

**Receiving -** Ball (14 rec., 250 yds, 17.9 avg., 3 TD)

**Punt Ret.** - Bailey (6 for 28 yds, 4.7 avg.) **Kick Ret.** - Graham (4 for 90 yds, 22.5 avg.)

Kicking - McCormick (1-2 FG, 36 long; 8-8 PAT)

**Punting -** Henry (41.9 avg., 14 for 587 yards)

Tackles - Thomas (24 total, 14 solo)

**Sacks** - Flenory (3 for 32 yards) **TFL** - Peterson (5.0 for 26 yards)

INT - Boulay (2)

Pass Brks - Graham (4)

#### TALE OF THE TAPE

	TRIBE	vs. Wildcats	ĭ
Pos.	W&M	UNH	Pos.
WR & TE	6-1/205	5-11/188	DB
OF Backs	6-1/213	6-0/208	LB
OL & TE	6-4/285	6-3/255	DL
DL	6-4/265	6-3/288	OL & TE
LB	6-1/229	6-0/212	OF Backs
DB	6-0/183	6-1/202	WR & TE
* Averages	reflect tho	se of starters on	ıly.

#### W&M SPORTS INFORMATION

**Phone:** (757) 221-3344 **Fax:** (757) 221-3412

Web: www.TribeAthletics.com

Director: Pete Clawson

Email: pmclaw@wm.edu

Assist. Football Contact: Mark Hoskins

Email: mjhosk@wm.edu

## LANG CAMPBELL

#### THE CAMPBELL FILE

Senior, QB, 6-3, 205

**Hometown:** Winchester, Va. **High School:** Handley

Major: History and Economics

Honors/Awards: Preseason honorablemention All-American by I-AA.org, preseason first-team all-conference, third-team all-conference in 2003, two-time academic all-conference selection (2002, 2003. A-10 Offensive Player of the Week Sept. 4.

Note of the Week: Campbell has thrown at least one TD pass in each of his 11 career starts and has now thrown for over 200 yards in eight consecutive games dating back to last season.

#### CAMPBELL'S CLIPS

- Thrown for over 200 yards in eight consecutive games dating back to 2003.
- Thrown at least one TD pass in every career start (11).
- Needs just 143 passing yards to reach 3,000 for his career.
- Has been intercepted only once in last 152 pass attempts, including 81-straight w/o one.
- At UNC, became first W&M QB to pass and run for two TDs since David Corley did it vs. Maine in 2001.
- Led the A-10 in passing yards per game (229.6) and pass efficiency (152.1) in 2003.
- Threw for over 200 yards in each of the Tribe's final seven games last year.
- Finished '03 as the Tribe's second-leading rusher with 300 yards.
- Twenty-two TD passes in '03 matched fifth-best single-season total in W&M history.

The senior from Winchester, VA emerged with a breakout season last fall and picked up right where he left off.

At UNC, Campbell threw for a career-high 322 yards, surpassing the 300-yard mark for the first time in his career. He completed 23 of 41 attempts and threw a pair of TD passes against the Tar Heels. Campbell has now thrown for 200 yards or better in eight consecutive games and has thrown at least one TD pass in each of his 11 career starts. In addition, Campbell ran for a pair of scores and was the Tribe's second-leading rusher at UNC with 35 yards. He became the first Tribe quarterback to run and pass for two TDs in a game, since David Corley, Jr. did it in 2001.

In 2003, Campbell completed 182 of 285 passes, with 22 touchdowns and just seven interceptions. He averaged over 243 passing yards per game in conference play, with a pass efficiency rating of 156.7. Campbell finished the season as the league's leader in passing yards per game (229.6) and pass efficiency (152.1), while finishing second in total offense (259.6). Campbell's passer rating was seventh in the country, while he ranked 18th nationally in total offense.


**Personal:** Son of Shep and Nancy Campbell... Brings a cumulative GPA of better than 3.3 into senior campaign... Enjoys playing sports, listening to music and reading in his free time... Born September 25, 1981.

#### Campbell's Career vs. UNH


W&M is 1-0 in Campbell's career against UNH, winning 38-28 last season. Campbell threw for 276 yards against the Wildcats with three TD passes and was picked off once. He also ran seven times for a career-high 65 yards.

**2003 - vs. UNH (W, 38-28)** 18-29-1, 276 yds, 3 TD

7 att., 65 yards



Campbell's 2004 Statistics and Career Numbers Against Upcoming Opponents (^)												
2004 Opponent	G/S	Att.	Cmp.	Pct.	Yards	AVG/G	TD	INT	Rushes	Yards	TD	AVG/G.
at North Carolina	Sept. 4	41	23	.561	322	322.0	2	0	6	35	2	35.0
at New Hampshire^	1/1	29	18	.621	276	276.0	3	1	7	65	0	65.0
VMI^	3/1	34	19	.559	302	100.7	5	1	19	52	1	17.3
NORTHEASTERN^	1/1	23	13	.565	175	175.0	2	2	4	3	0	3.0
at Liberty^	-	-	-	-	-	-	-	-	-	-	-	-
RHODE ISLAND^	2/1	31	20	.645	279	139.5	3	0	6	26	0	13.0
at Delaware^	1/1	37	27	.730	278	278.0	3	0	13	17	0	17.0
at Towson^	-	-	-	-	-	-	-	-	-	-	-	-
VILLANOVA^	-	-	-	-	-	-	-	-	-	-	-	-
at James Madison^	1/1	37	22	.595	258	258.0	1	0	5	35	0	35.0
RICHMOND^	2/1	30	20	.667	237	118.5	2	0	9	61	0	30.5
OVERALL CAREER												
2004	1/1	41	23	.561	322	322.0	2	0	6	35	2	35.0
2003	10/10	285	182	.639	2,296	229.6	22	7	77	300	0	30.0
2002	5/0	13	7	.538	69	13.8	1	0	5	23	1	4.6
2001	2/0	10	8	.800	141	70.5	1	0	2	6	1	3.0
TOTALS	18/11	349	220	.630	2,828	157.1	26	7	90	364	4	20.2



#### THE JIMMYE LAYCOCK ERA (1980-present) 159-111-2 (Career Record)

	159-111-2 (0	Career Record)
<b>Year</b>	Record	Postseason
1980	2-9	
1981	5-6	
1982	3-8	
1983	6-5	
1984	6-5	
1985	7-4	
1986	9-3	NCAA Playoffs
1987	5-6	
1988	6-4-1	Epson Ivy Bowl
1989	8-3-1	NCAA Playoffs
1990	10-3	NCAA Playoffs
1991	5-6	
1992	9-2	Epson Ivy Bowl
1993	9-3	
1994	8-3	
1995	7-4	
1996	10-3	NCAA Playoffs
1997	7-4	
1998	7-4	
1999	6-5	
2000	5-6	
2001	8-4	NCAA Playoffs
2002	6-5	
2003	5-5	
2004	0-1	

#### Winning Seasons in Bold

#### Laycock at I-AA Playoffs

1986	Delaware, 17-51 (L)
1989	Furman, 10-24 (L)
1990	Massachusetts, 38-0 (W)
	Central Florida, 38-52 (L)
1993	McNeese State, 28-34 (L)
1996	Jackson State, 45-6 (W)
	Northern Iowa, 35-38 (L)
2001	Appalachian State, 27-40 (L)

#### Laycock vs. The Atlantic 10

Team	$\mathbf{W}$	L	T
Delaware	10	13	0
Hofstra	2	1	0
James Madison	11	12	0
Maine	5	1	0
Massachusetts	4	5	0
New Hampshire	8	2	0
Northeastern	8	2	0
Rhode Island	8	1	0
Richmond	18	6	0
Towson	1	0	0
Villanova	8	5	1

#### TRIBE HEAD COACH

## JIMMYE LAYCOCK

Silver Linings: Jimmye Laycock is in his 25th season as the Tribe's head coach. The school's all-time winningest coach, Laycock has compiled a 159-111-2 career record at W&M. He ranks fifth on the A-10 career victories lists (59), only three behind former Richmond and Massachusetts coach Jim Reid. W&M has made seven postseason appearances under Laycock and posted winning ledgers in 17 of the past 21 seasons.

Good Company: Tribe head coach Jimmye Laycock, in his 25th season on the W&M sidelines, ranks third among all current Division I-A and Division I-AA head coaches in terms of most years at their current school. The two coaches ahead of Laycock are Penn State's Joe Paterno (37 years) and Florida State's Bobby Bowden (26 years).

## Quotes from Monday's A-10 Coaches Conference Call...

## 1. Is it a little strange having a bye week only one game into the season?

Yeah it is. I don't know when the last time was we had a bye right after our opener. We had to rethink what we were going to do this week and look at approaching it a little bit differently. I think we got something out of it. Our practice schedule was hurt last week with the rain, so we didn't get as much done as I would have liked, but we'll see how it turns out.

## 2. How did you approach the off week differently?

We kind of went back and started again with some preseason work. It wasn't as much of a chance to give the players a break as it was to clean up a few things that we may not have had time to get done in our preseason practices.

## 3. What sort of things did you have to clean up?

Well, if you ask any football coach they'll tell you that there's no shortage of those sort of things. We reviewed and looked closely at our first game and our personnel to try and make sure we're putting people in the right situations. We made some changes, personnel wise, with some people on special teams and went on from there.

## 4. Can you talk about what you've seen from New Hampshire considering they seem to be one of the surprise teams in the conference right now?

Obviously we're very, very impressed with what they've accomplished. I think it says a lot for the league in the fact they went in there and beat Rutgers at Rutgers. I think it emphasizes to everyone how strong our league is, and we congratulate them. They played us really tough last year. We were fortunate to get a really tough win, and they have most of those people back. With the new quarterback in there that's a whole different story. They've done an outstanding job of bringing him along, making him successful and doing things offensively to move the ball. Obviously, if you look at the numbers and what they've accomplished they've done a great job.

# 5. As a person who works with quarterbacks, how impressive is what New Hampshire has done with a player who came into the summer fourth on the depth chart?

I'm extremely impressed. Not to mention losing a solid returning quarterback for the season, they've just done a great job keeping their players up and playing hard. It would be very easy to fold after losing a senior quarterback. To jump in there and get another quarterback ready and to put up numbers against the people they have been playing is very impressive.

### 6. What have you seen from New Hampshire's defense?

They played very hard against us last year. They are very physical, and they're playing a little different scheme. They really fly around and get people to the football. Right now, they look to be a year better, a year more experienced and they play extremely hard. When you look at them, there's not going to be one guy on the ball there's going to be a swarm of them. They run well too. This team is extremely fast on defense.

## 7. How is your injury situation coming out of the off week?

I think we're healthy, and we should be okay. I think we should be pretty much where we were before the Carolina game. Maybe one or two players will have to be determined mid-week, but I think we're in good shape.



#### 2004 ATLANTIC 10 STANDINGS

A-10	Overal
1-0	1-1
0-0	2-0
0-0	1-0
0-0	1-1
0-0	0-1
0-1	1-1
	1-0 0-0 0-0 0-0 0-0

NORTH	A-10	Overall
Rhode Island	0-0	2-0
Massachusetts	0-0	2-0
New Hampshire	0-0	2-0
Hofstra	0-0	1-1
Northeastern	0-0	1-1
Maine	0-0	1-1

#### AROUND THE ATLANTIC 10 THIS WEEK

Saturday, September 18	
*William and Mary at New Hampshire	12:00 pm
*James Madison at Villanova	1:00 pm
*Richmond at Massachusetts	1:00 pm
Maine at Mississippi State	7:00 pm
West Chester at Delaware	7:00 pm
*Atlantic 10 conference game	

#### W&M'S ATLANTIC 10 RANKING

Total Offense	5th	442.0
Passing Offense	2nd	322.0
Rushing Offense	10th	120.0
Scoring Offense	5th	38.0
Total Defense	12th	575.0
Passing Defense	11th	234.0
Rushing Defense	12th	341.0
Scoring Defense	12th	49.0
Interceptions	T-8th	1
Turnover Margin/game	1st	4.00
Kickoff Returns	7th	22.5
Kickoff Coverage	1st	10.0
Sacks Against	1st	0
Penalties	4th	45.0

#### W&M INDIVIDUALS IN THE A-10 TOP 10

Pass Yds/Game	Campbell	2nd	322.0
Total Offense	Campbell	1st	357.0
Pass Efficiency	Campbell	9th	138.2
Punting	Mesi	5th	38.3
Scoring	Campbell	T-3rd	12.0
	Kuehn	10th	8.0
Receptions/Game	Lustig	T-5th	6.00
	Thompson	T-5th	6.00
Rec. Yds/Game	Lustig	4th	112.0
	Thompson	8th	83.0
All purpose	Lustig	1st	247.0
Kick Return Avg.	Lustig	T-8th	22.5
FG/Game	Kuehn	T-3rd	1.00
FG Pct.	Kuehn	T-2nd	.500
PAT Pct.	Kuehn	T-1st	100.0
Tackles	Miller	1st	15.0
Fumbles Recov.	Tra. McLaurin	T-1st	2

#### W&M GAME NOTES

#### VS. NEW HAMPSHIRE SEPT. 18

**Seriously Offensive**: Over the last three meetings with the Wildcats, the Tribe offense has been extremely effective, averaging better than 37 points (110 total) and 462 yards of total offense.

Perhaps the best indicator of that effectiveness has been the balance the College's attack has managed to maintain, as it has averaged 272.6 yards rushing and 258.3 passing over the three games.

The following are some offensive notes for the Tribe in the series:

#### Individually W&M has had ...

- A receiver go over 100-yards three times (Rich Musinski).
- A quarterback throw for more than 200 yards three times (including Lang Campbell's 268-yard performance last year, which including a career-best three touchdowns).
- A tailback run for 100-yards in the last two meetings (Delmous Coley, 22 attempts for 122 yards in '03; Jon Smith 32 carries for 198 yards in '02).
- Jon Smith set his career high for TD runs in '01, as he bulled in for three scores during the Tribe's 38-28 win at Durham (which stood as the first three scores of his career).
- Sophomore tailback Trevor McLaurin establish a career high for TDs, as he rushed for two scores and caught a TD pass during the Tribe's 38-28 win in Williamsburg last season (which also stood as the first three scores of his career).
- Senior WR Jon Pitts set his career high for catches (five) and yards (79) in '03.

#### As a Team, W&M has ...

- averaged 5.9 yds/attempt rushing (818 yards on 138 carries, including a season-best 268 yards on 45 attempts in '03).
- Completed better than 64% of its passing attempts (53 of 82)
- Thrown only two interceptions, as compared to seven TDs
- Averaged nearly 10 yards a passing attempt (9.5 yds/attempt)
- Rushed no less than 45 times (138 total)

Continuing On Campbell: All-American candidate Lang Campbell lived up to all the preseason expectations in his first start of 2004, earning the league's Offen-

sive Player of the Week honors (for the second time in his career) by throwing for 322 yards and a pair of scores, while rushing for another two TDs.

The following is a brief point-by-point look at his afternoon, what he has accomplished in his 11 games as the starting QB, and what could be just on the horizon.

#### The game vs. UNC saw Campbell ...

- Set his career high in passing yards (with 322)
- Set his career high in rushing touchdowns (two, which also equaled his career total).
- Complete passes to a career best nine different receivers (see note to follow)
- Set a career high in attempts (41, previous high was 37 vs. JMU).
- Extend his streak of games with at least one TD pass to 11 (every career start)
- Turn in his eighth 200-plus yard passing afternoon (in his 11 career starts)
- Turn in his eighth multiple TD passing afternoon of his career.
- Extend his streak of games with better than .500 completion percentage (11).

#### For his career, Campbell is ...

- Just 172 yards from 3,000 for his career (in just 18 total games).
- Just 143 yards from breaking into the College's all-time top 10 career passing yardage list (closing in on John Brosnahan's two-year total of 2,970 set between 1987-88).
- Now in ninth place on the College's alltime TD pass listing (26), just two scoring connections behind eighth place and five from seventh (see listing on page 10).
- Currently second on the College's alltime completion percentage listing (.630, 220 of 349 attempts).
- Just 515 yards of total offense from moving into the College's all-time top 10 in that category. He has amassed 3,192 (2,828 passing, 364 rushing) for his career (see chart on page 10).
- Carrying a career TD/INT ratio of nearly four to one (26TD/7 INT).

Wide Variety: One of the strengths that QB Lang Campbell brings into the 2004 season is his experience within the Tribe's complex offensive system. What makes him even more dangerous is his ability to

see the entire field.

Standing up in the face of, and often running around, a stout pass rush by North Carolina, Campbell calmly checked through his reads and completed passes to a career-high nine different receivers. In the course of his 11 career starts, Campbell has never connected to less than six different teammates. He averages completing passes to 7.5 different receivers/start.

**Fun with Numbers**: Campbell's start vs. UNC was the 11th of his career. If you were to look at it like one full season, his numbers would read as follows

ATT COMP YDS TDs Int 205 326 (.630) 2,618 24 7

His numbers would place him in the school's single-season top 10 in every significant passing category, as well as in total offense (2,952).

Running Strong: Senior tailback Jon Smith gained 24 yards on just nine carries vs. UNC, but the effort still inched him closer to several career milestones. With just 232 yards, Smith will move his career total to 2,000 yards (currently at 1,786) and become the 11th Tribe running back to reach the lofty barrier. With 348 yards rushing, Smith can move into possession

of 10th-place all-time on the College's career rushing listing (see listing on page 10).

**Not in a Giving Mood**: The Tribe's offense has not yielded a turnover, or sack, over the last eight quarters, dating back to last season. In fact, the Tribe has yielded only one fumble (vs. Hofstra) and one INT (vs. UNH) over the last six games.

Getting Started: With a win over New Hampshire, the Tribe will open its conference schedule with a win for the first time since the 2001 season (a 31-10 win at UMass). In fact, the Tribe has lost four of the last five league openers, including last year's 48-14 loss at Northeastern.

W&M opened its league schedule vs. UNH on two other occasions, including its first game as a league member (a 27-14 win in Williamsburg in '93). The other contest was significant as the Tribe carried a school all-time high No. 2 national ranking into Durham for its first conference game of the 1997 season and was upset 24-22 by the Wildcats.

All-time, the Tribe is 5-6 in league openers under Jimmye Laycock.

**Hard to Believe**: The College has opened its conference schedule on the road for NINE-straight years. One has to go back

# ALANIEO

LAST WEEK'S RESULTS - SEPT. 11
\*Delaware 21, Towson 17
Montana 41, Hofstra 23
Maine 38, Northern Colorado 0
Massachusetts 30, Colgate 20
New Hampshire 35, Rutgers 24
Navy 28, Northeastern 24
Rhode Island 39, Central Connecticut 7
Richmond 34, VMI 7
Villanova 22, Lehigh 16

A-10 WEEKLY AWARDS - (9/12/04)
Offensive - Ricky Santos, UNH
Defensive - Allante Harrison, TU
Rookie - Santos, UNH
Special Teams - Sydney Haugabrook, UD

## A-10 IN THE NATIONAL POLL - (SEPT. 13) Sports Network Top 25

- 5. Villanova
- 6. Delaware
- 9. Massachusetts (1)
- 10. New Hampshire (5)
- 15. Maine
- 18. Northeastern

## **TOP 10 CAREER A-10 COACHING VICTORIES**1. Bill Bowes (UNH, 1972-98)......97 2. "Tubby" Raymond (UD, 1966-01)...89

- **3. Andy Tally** (**VU, 1985-**)......**78** 4. Jim Reid (UMass, 1986-91, UR, 95-03)...61
- 5. Jimmye Laycock (W&M, 1980-)....58
- 6. Tom Jackson (UC, 1983-93)......42
- 7. Hal Westerman (UM, 1951-66).......41 Vic Fusia (UMass, 1961-70)......41
- **9. Jack Cosgrove (UM, 1993-)..........40**10. Bob Griffin (URI, 1976-92)......37

## Acitve Coaches in Bold ALL-TIME CONFERENCE STANDINGS (9/16)

Team	Conf. Record	Pct.
Delaware	102-44-0	.699
William & Mary	58-32-0	.644
Massachusetts	197-114-4	.632
Villanova	78-53-0	.595
Connecticut	158-115-10	.576
New Hampshire	157-159-10	.497
James Madison	44-47-0	.484
Hofstra	13-14-0	.481
Boston U.	143-177-7	.448
Richmond	58-87-0	.400
Northeastern	36-55-0	.396
Rhode Island	116-208-7	.363
Vermont	27-63-2	.304
Towson	0-1-0	.000
Former members	in italics	

#### THE LAST MEETING

#### W&M 38, UNH 28

WILLIAMSBURG, VA(11/15/03) - Behind a balanced offensive attack and an opportunistic defense, William and Mary won its third-straight game with a 38-28 victory over New Hampshire before a crowd of 4.887 at Zable Stadium.

The first half was highlighted by an amazing performance by wide receiver **Rich Musinski**. Musinski had four catches for 117 yards in the first quarter alone before leaving with an injury. Even without Musinski, the passing game kept rolling. **Lang Campbell** hit junior **John Pitts** from 26 yards out to put W&M up 17-10 early in the second quarter.



With the game tied at the half, it was the play of redshirt freshman running back **Trevor McLaurin** that broke the game open in the second half. **McLaurin** tallied the first score of his career on a 22-yard run (pictured below) in the third quarter. He followed that up just over seven minutes later by catching an 11-yard score. And finally, late in the game McLaurin hit paydirt again, this time from two yards out to set the final margin.

	1	2	3	4	Final
New Hampsh	ire 10	7	0	11	28
William and	Mary 7	10	14	7	38
		UNH			W&M
First Downs		21			24
Rushes - Yards		42-179	)		45-268
Att-Cmp-Int		28-18-	-1		29-18-1
Pass Yards		269			276
Total Offense		448			544
Total Plays		70			74
Fumbles - Lost		2-0			2-2
3rd Down Con	v.	8-16			8-15
Penalties - Yard	S	9-117			4-30
Sacks by - Yards	3	0-0			1-5
Time of Possess		28:26			31:34



#### Media Center

#### WILLIAM AND MARY ON THE RADIO

Stretching over 150 miles across Virginia, the William and Mary radio network is the gateway to all of the Tribe's football action over the air. Veteran broadcast team Jay Colley (play-by-play) and Bob Sheeran (color) will once again relay the excitement of Tribe football over the airways on Saturdays. In addition to your local stations, all Tribe football and men's basketball games can be heard via the W&M athletics web site, www.TribeAthletics.com.

#### W&M Radio Network Affiliates

WMBG	740 AM	Williamsburg
WSRV	92.3 FM	Williamsburg
WBRG	1050 AM	Lynchburg
WTOX	1480 AM	Richmond

You can also catch head coach Jimmye Laycock each Tuesday morning from 7:40 a.m. to 8:00 a.m. on Mornings with Big Al on Richmond's WXGI ESPN 950 AM.

#### A-10 Coaches Conference Call

Every Monday, the A-10 will conduct a teleconference from 10 a.m.-12:10 p.m. (eastern time) with each of its head football coaches. Each coach will have a ten-minute slot to discuss his team and answer questions from the media. Members of the media are strongly encouraged to participate. For the access number, call Pete Clawson (757) 221-3369. Below is the schedule:

10 00	A (1 (* 10 TT 1 (
10.00	Atlantic 10 Undate

- 10:10 Dave Clawson, Richmond
- 10:20 Jimmye Laycock, W&M
- 10:30 Andy Talley, Villanova
- 10:40 Rocky Hager, Northeastern
- 10:50 Mickey Matthews, JMU
- 11:00 Jack Cosgrove, Maine 11:10 Don Brown Massachu
- 11:10 Don Brown, Massachusetts11:20 Tim Stowers, Rhode Island
- 11:30 K.C. Keeler, Delaware
- 11:40 Sean McDonnell, UNH
- 11:50 Joe Gardi, Hofstra
- 12:00 Gordy Combs, Towson

#### **W&M WEEKLY PRESS CONFERENCE**

A press conference with head coach Jimmye Laycock will be held Tuesday's prior to a Saturday game at noon at the Hospitality House in Williamsburg. Interviews with players will follow the luncheon. Please confirm your attendance with Pete Clawson at least 24 hours in advance at (757) 221-3369 or pmclaw@wm.edu.

#### A-10 Press Box Phone Numbers

1 IU I KES	DOA I HOME I WINDERS
Delaware	302-831-6199/302-831-2186
Hofstra	516-463-5247
James Madison	540-568-6521
Maine	207-581-1049
Massachusetts	413-545-3550
New Hampshire	603-862-2585
Northeastern	617-566-5956
Rhode Island	401-874-4616
Richmond	804-355-6110
Towson	410-704-3102
Villanova	610-519-5290
William & Mary	757-221-3414

to the 1995 season for the last time W&M opened the league schedule in the friendly confines of Zable Stadium (a 24-17 loss to James Madison).

**Zoned Out**: After finishing last season with 30 conversions of its 36 red zone opportunities (21 TDs/nine FGs), the Tribe seems to have come into 2004 with an even better 'nose' for the end zone. The College came away with points on all five of its red zone opportunities vs. UNC, including four TDs (and one FG) (see chart on page 20).

Got You Covered: The College's coaching staff modified Greg Kuehn's kick offs for the North Carolina game, with the idea of improving its coverage and the results were impressive. With Kuehn rocketing low line drives (squib kicks) deep into Carolina territory, the Tribe's coverage unit limited the Tar Heels returners to less than 11 yards on four of five kick attempts (one aberration being a 32 yard return). Three of the five UNC returns yielded less than five yards and the Heels average starting field position was it's own 24-yard line.

When it Counts: Looking into the numbers of Lang Campbell's impressive afternoon at UNC, which featured 322 yards and two touchdowns, perhaps the most striking breakdown comes when you look at his efficiency on third down. In 11 third down passing attempts, Campbell completed eight of his passes for 81 yards (and four conversions).

Of the four third downs that Campbell failed to convert with his right arm, two were converted with his feet, as he was two for two on fourth down rushing attempts, including a 10-yard run and a one-yard TD run.

Lustig Plays Big: In a direct contrast to his 5-9, 175-pound frame, senior wideout Josh Lustig's play vs. UNC was large. His six-catch, 112-yard afternoon not only stands as personal single-game bests, but also eclipsed Lustig's entire season total from 2004 (four catches for 44 yards). His previous best game was five grabs for 87 yards (and two TDs) vs. VMI in 2001.

He also made an impact on special teams, by returning six kickoffs for 135 yards, which gave him 247 all-purpose yards on the afternoon. He currently leads

the conference in all-purpose yardage and is fourth in receiving.

**Been Awhile**: Former All-American WR Rich Musinski recorded 21 career 100-yard plus receiving afternoons over the last four seasons for the College. But, before Lustig's 112-yard outing vs. UNC, it had been 22 games since a WR other than Musinski had recorded the feat.

The last player, other than Musinski, to break the century mark was Bryce Lee, who turned in a 117-yard effort on five catches in the team's conference title clinching win over Villanova in the 2001 regular season finale.

Talented Mr. Thompson: While on the subject of receivers, one focus of the College's spring and fall camps was to develop a replacement for the large shoes left vacated by the graduation of Musinski. The staff is going to rely on a trio of senior receivers (Lustig, Dominique Thompson and Jon Pitts) to fill the void. While all three are capable of making plays, Thompson's sheer athleticism casts him as the team's most dangerous big-play threat. He didn't disappoint in his debut appearance in the role, as he brought down six catches for 83 yards and also contributed a rush for 13 yards (and had another rush of more than 15 yards called back on clipping penalty).

Like Lustig, he equaled his entire 2003 total of catches (six) on the afternoon, while his 83 receiving yards stands as his career, single-game, best.

A Fresh Start: Redshirt freshman wideout Joe Nicholas made the most of his first collegiate experience by contributing four catches for 48 yards in his role as the Tribe's slot receiver.

He showed the ability to go up in a crowd and bring down the difficult catches, as he primarily was working over the middle. After overseeing his conversion from defensive back to WR this offseason, the staff is counting on his continued improvement and will be looking for him to display some of the same playmaking ability he turned in during a standout spring practice session.

**He's a Kick**: Junior two-time all-conference kicker Greg Keuhn finished his afternoon's work vs. North Carolina with eight points (five for five on extra points and a



Stephen Cason forces a fumble at UNC.

21-yard field goal).

Kuehn has scored at least one point in 21 of his 22 career games (only game he failed to score was at Northeastern last season). He has converted at least one field goal in 18 of his 22 career games and has now converted his last 50-straight PAT attempts (last miss came on a blocked kick vs. Northeastern in 2002).

**Jersey Number Changes**: As usual during the offseason, several players have switched jersey numbers. Here is a list of those changes:

Name	'04 No.	'03 No.
John Taylor	11	80
Paris Jackson	17	87
Richard Riley	24	36
Cedric Slye	31	28
Ryan Horvath	48	67
Brent Cochran	67	73

More on the McLaurin's: The McLaurin twins each made significant contributions last season, and the 2004 campaign should be no different. **Travis** earned third-team all-conference honors last season after recording 120 tackles in his first season as a starter, while **Trevor** emerged as one of the Tribe's top rushing threats late last

season.

- Travis earned A-10 Defensive Player of the Week honors in October after a 13-tackle effort against Massachusetts, and Trevor was the A-10 Rookie of the Week after scoring three TDs in a win over New Hampshire in November.
- In the season-opener on Sept. 4, Travis made seven tackles and recovered two fumbles, one of which he returned 33 yards to set up a Tribe TD.

Cason Back in Action: Prior to the start of fall camp, junior corner Stephen Cason was cleared to return to the playing field for the 2004 season, after missing all of last year with a severe neck injury suffered in a car accident prior to the start of the 2003 campaign.

In his first game back (at UNC), Cason made an immediate impact, showing flashes of his big-play ability that made

him a standout performer as a redshirt freshman in 2002.

Against the Tar Heels, Cason registered six tackles, five solo, forced a fumble and broke up a pass. The fumble (pictured above) came on a cornerback blitz midway through the second quarter and was recovered by Travis McLaurin and returned to the Tribe 4-yard line, leading to a Tribe TD. Cason also saved a long TD run in the fourth quarter, hunting down UNC tailback Ronnie McGill from behind after he had broken free for 49 yards.

As a redshirt freshman in 2002, Cason started 10 of the 11 games he played in, making 47 tackles, 34 solo, and recording three interceptions and eight pass breakups. In addition to his defensive duties, Cason returned seven kickoffs for the Tribe and led the squad with an averaged of 28.1 yards per kickoff return.

In perhaps his best individual performance with the Tribe, Cason earned A-10 Rookie of the Week Honors after making eight tackles, intercepting a pass and blocking a field goal against JMU in 2002.

**Take It Away**: One of the major reasons the Tribe was able to compete so successfully at UNC was four caused turnovers,

all in the first half, by the defense, which included three fumble recoveries and an interception. Even more important was the timing of a couple of the turnovers.

Travis McLaurin recovered a fumble on the Tar Heels' opening possession after a 25-yard pass completion, while corner **Alan Wheeling** forced a fumble at the W&M 1-yard line, saving what appeared to be a 48-yard UNC TD run.

The other two turnovers came on Cason's forced fumble and defensive lineman **Wade Harrell's** third career interception. Harrell tipped an attempted screen pass, corralled it and rumbled 37 yards to the UNC 2-yard line, which set up a 21-yard FG and 24-14 halftime lead.

The last time the W&M defense forced four turnovers in a game was at Indiana in the 2002 season-opener.

The Last Line: Junior safety James Miller had a career day at UNC, making 15 tackles on the afternoon, including eight unassisted stops out of the secondary. He was "James on the Spot" early in the first quarter, recovering a UNC fumble on the W&M 1-yard line and later adding a pass break-up.

Going back to the second half of the 2003 season, Miller has begun to emerge as one of the Tribe's top defensive contributors. Dating back to the Oct. 18 contest against JMU, Miller has recorded at least seven tackles in six consecutive games, including three double-digit games (JMU, 11, 10/18/03; URI, 10, 10/25/03; UNC, 15, 9/4/04).

Here is a quick look at Miller's last six games:

- vs. JMU 10/18/03 11 total tackles, fumble recovery, one tackle for loss.
- at URI 10/25/03 10 total tackles, two for loss.
- vs. Hofstra 11/1/03 nine total tackles.
- vs. UNH 11/15/03 nine total tackles, two for loss.
- at Richmond 11/22/03 seven total tackles, two interceptions, including a 77-yard INT return for a TD.
- at UNC 9/4/04 15 total tackles, fumble recovery, pass break-up.

**A Tall Order**: Going up against the Tar Heels' Division I-A offensive line created some size mismatches for the Tribe in areas, with the exception being 6-7 defensive end **Adam O'Connor**. The Tribe defense received an outstanding effort against the

Tar Heels from O'Connor, who along with Jonas Watson, recorded the only sack of the game. The 6-7 O'Connor applied a consistent pass rush on the afternoon, resulting in the sack and an additional two quarterback hurries. He added another tackle for loss and was credited with three total stops in the game.

More on Kuehn's Kicking: Kuehn made 13 of 18 field-goal attempts in 2003 and converted all 30 of his PAT attempts. He led the league and ranked eighth nationally with 1.3 field goals per game and ranked sixth in the A-10 in overall scoring with 6.9 points per game.

When looking at the place kicking position for the College, there is certainly a legacy of success under Jimmye Laycock. In the previous 12 seasons W&M has been in the A-10, a Tribe kicker has earned all-conference honors of some variety in seven of those years. Steve Christie (1989) and Brett Sterba (1999) have garnered All-America recognition at the position in recent years.

Two seasons into his collegiate career, Kuehn's accomplishments already rank him amongst the College's best at his position, as he has converted 28 of his 41 career attempts (.683). With 27 field goals in his first two seasons, Kuehn trailed only Brett Sterba's 28 between 1998-99 for the most by a Tribe kicker in his first two seasons as a starter.

An NFL veteran, Christie holds the school record for career field goals with 57, accumulated between the 1986 and 1989 seasons. Only two other players have kicked all four seasons in a Tribe uniform: Brian Shallcross (1993-97) and Brian Morris (1982-85).

A Tradition of QBs: With Lang Campbell earning third-team all-conference honors in 2003, it marked the sixth consecutive season that a W&M quarterback earned all-conference recognition of some kind. In fact, a Tribe signal caller has garnered all-conference accolades in 10 of the 12 seasons that W&M has been in the Atlantic 10.

Preseason All-Conference Awards: All-American candidate Lang Campbell, linebacker Travis McLaurin and tight end Adam Bratton all earned preseason first team All-Atlantic 10 honors, while specialists Greg Kuehn and Mike Mesi

each garnered second-team honors.

Campbell, a co-captain, led the league in passing yards per game (229.6) and pass efficiency (152.1) in 2003, en route to third team all-conference accolades. McLaurin was also a third-team A-10 selection last year, after making 120 tackles and recording three sacks, an interception and a fumble recovery. Bratton saw action in all 10 games last season, making six starts, and caught seven passes for 77 yards.

Kuehn, a two-time all-conference performer, has led the Tribe in scoring each of the last two seasons, while Mesi averaged 41.2 yards per punt last season and had 14 kicks downed inside the opposition's 20-yard line, which earned him second team all-conference status.

No Flags on the Play: Discipline is certainly one trademark of Laycock's program, and 203 was no different as W&M was the least penalized team in the A-10 (50) and yielded the fewest penalty yards among conference schools (40.6 yards per game, 406 total penalty yards).

In fact, the Tribe had 17 fewer penalties and 87 less penalty yards than the next closest league opponent (Richmond, 67 for 493 yards).

Although they have played only one game, the Tribe ranks fourth in penalty yards per game (45.0) and has been penalized a league-low five times.

**Double Vision:** The W&M football roster features two sets of identical twins in **Trevor** and **Travis McLaurin** and **Corey** and **Craig Patterson**. Trevor McLaurin wears No. 52 and plays middle linebacker, while brother Travis sports jersey number 23 and plays tailback. Craig (No. 5) and Corey Patterson (No. 6) are both defensive backs.

A-10 vs. Division I-A: In addition to W&M's Sept. 4 battle in Chapel Hill, there are a conference-record tying eight games in 2004 featuring A-10 teams against I-A opponents. Atlantic 10 teams entered the 2004 campaign looking to knock off a I-A team for the third consecutive season, a feat that was accomplished for the first time since the 1998-2000 seasons, with New Hampshire's 35-24 win at Rutgers last week. Last year, two A-10 teams knocked off I-A opponents, as Delaware



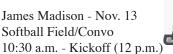
The Tribe Club and the William and Mary Alumni Association are hosting pre-game tailgate parties at a number of W&M away game this season. Here is a list of tailgates where you can join fellow alumni and friends on the road in support of Tribe football.

Liberty - Oct. 9
At Wingate Inn Parking Lot 5 p.m. - Kickoff (7 p.m.)

Delaware - Oct. 23 W&M Tent on Practice Field 11:00 a.m. - Kickoff (1 p.m.)




Towson - Oct. 30 Auburn Pavilion 4:00 p.m. - Kickoff (6 p.m.)





To register for any tailgate log on to www.wmalumni.com or call 757-221-1174. To order your game tickets call the W&M Ticket Office at 757-221-3340.



Greg Kuehn nails a 21-yard FG at UNC.


### THE TRIBE IN 2004

Overall:0-1
At home:0-0
Away:0-1
On grass:0-1
On turf:0-0
On turn
A-10 overall:0-0
A-10 home:0-0
A-10 road:0-0
Dec Manual a
By Month:
September:0-1
October:0-0
November:0-0
December:0-0
When scoring first0-1
When opponent scores first0-0
When scoring 20+ points0-1
When scoring less than 20 points0-0
When leading at half0-1
When trailing at half0-0
When tied at half0-0
When leading after 3 qtrs0-1
When trailing after 3 qtrs0-0
When tied after 3 qtrs0-0
When out-passing opponent0-1
When out-rushing opponent0-0
When out-gaining opp. (total off.)0-0
With 35+ passing attempts0-1
With less than 35 passing attempts0-0
With 30+ rushing attempts0-1
With less than 30 rush attempts0-0
When leading TOP0-1
When trailing TOP0-0
With an individual 100-yd rusher0-0
· ·
With an individual 200-yd passer0-1
With an individual 100-yd receiver0-1
With opponent 100-yd rusher0-1
With opponent 200-yd passer0-1
With opponent 100-yd receiver0-0
When leading turnover ratio0-1
When trailing turnover ratio0-0




defeated Navy (21-17) and Villanova downed Temple (23-20, 2 OT). Here is a list of the A-10 vs. Division I-A in 2004:

Date	Match up/Result
9/4	UNC 49, W&M 38
9/4	N.C. State 42, Richmond 0
9/11	UNH 35, Rutgers 24
9/11	Navy 28, Northeastern 24
9/18	Maine at Mississippi State
9/25	JMU at West Virginia
10/2	UMass at Boston College
10/30	Delaware at Navy



Senior Jon Smith needs 351 rushing yards to crack the W&M career list.



Senior Lang Campbell is on the verge of cracking several career categories at W&M.

#### CAMPBELL/SMITH CAREER WATCH

#### W&M Career Passing Yards

1.	9,805	Dave Corley, Jr.	1999-02	
2.	8,249	Stan Yagiello	1981-85	
3.	7,295	Mike Leach	1995-98	
4.	7,025	Chris Hakel	1988-91	
5.	5,705	Shawn Knight	1991-94	
6.	4,536	Chris Garrity	1979-81	
7.	4,019	Tom Rozantz	1975-78	
8.	3,361	Dan Darragh	1965-67	
9.	3,087	Dave Murphy	1980-83	
10.	2,970	John Brosnahan	1987-88	
(Campbell - 2.828 career passing vds)				

#### **W&M Career Total Offense Yards**

1.	10,948	Dave Corley, Jr.	1999-02		
2.	8,168	Stan Yagiello	1981-85		
3.	7,245	Mike Cook	1995-98		
4.	7,058	Chris Hakel	1988-91		
5.	6,408	Shawn Knight	1991-94		
6.	5,385	Tom Rozantz	1975-78		
7.	4,589	Bill Deery	1972-74		
8.	4,320	Chris Garrity	1979-81		
9.	3,749	Derek Fitzgerald	1992-95		
10.	3,707	Dan Darragh	1965-67		
(Campbell - 2,952 career total offense)					

## W&M Career Passing Touchdowns 1 73 Daye Corley Ir 1999-0

1.	13	Dave Coriey, Jr.	1999-02
2.	62	Mike Cook	1995-98
3.	51	Stan Yagiello	1982-85
4.	46	Shawn Knight	1991-94
5.	43	Chris Hakel	1988-91
6.	36	Buddy Lex	1946-49
7.	30	Dan Darragh	1965-67
8.	27	Chris Garrity	1979-81
9.	26	Lang Campbell	2001-
10.	25	John Brosnahan	1985-88

#### **W&M** Career Rushing Yards

1.	3,744	Derek Fitzgerald	1992-95
2.	3,543	Robert Green	1988-90
3.	2,949	Troy Keen	1992-95
4.	2,750	Alvin Porch	1994-97
5.	2,534	Tyrone Shelton	1987-90
6.	2,404	Jim Kruis	1975-77
7.	2,401	Bill Deery	1972-74
8.	2,216	Hameen Ali, III	1997-00
9.	2,171	Phil Mosser	1970-71
10.	2,135	Michael Clemons	1983-86
(Sr	nith - 1	,784 career rushing	yds)

## William and Mary Football ALPHABETICAL ROSTER

No.	Name	Cl.	Pos.	Ht.	Wt.	High School	Hometown
36	Allen, Kevin	Fr.	WR/DB	6-3	187	Highland Springs	Richmond, VA
64	Bowles, Jason	RF	DL	6-3	240	Phoebus	Hampton, VA
40	Bratton, Adam	Jr.	TE	6-4	250	Montoursville	Montoursville, PA
9	Brooks, Elijah	So.	TB	5-9	205	DeMatha	Largo, MD
42	Brown, Jerrett	Fr.	RB/DB	6-0	185	Hopewell	Hopewell, VA
84	Burrow, Brandon	RF	DB	5-9	175	Colonial Heights	Colonial Heights, VA
12	Campbell, Lang	Sr.	QB	6-3	205	Handley	Winchester, VA
22	Cason, Stephen	Jr.	DB	6-0	202	James River	Richmond, VA
67	Cochran, Brent	RF	OL	6-4	280	South Lakes	Reston, VA
32	Coley, Delmus	So.	RB	5-9	195	Floyd Kellam	Virginia Beach, VA
37	Cox, Derek	Fr.	WR/DB	6-1	165	J.H. Rose	Winterville, NC
41	Cramer, Alex	RF	DB	5-11	180	Frank W. Cox	Vinginia Beach, VA
15	Davis, Corey	So.	QB	6-1	190	Deep Creek	Chesapeake, VA
81	Ely, Mark	RF	WR	5-11	180	Unionville	Kennett Square, PA
43	Faha, Chris	Jr.	FB	6-2	210	Good Counsel	Silver Springs, MD
62	Falbo, Graham	RF	OL (D)	6-0	240	Westfield	Centreville, VA
79	Grant, Michael	Fr.	OL/DL	6-5	270	Notre Dame	Wrightstown, NJ
75	Grenz, Michael	Jr.	OL	6-3	282	Wayne Hills	Wayne, NJ
95	Griffin, Jr., Jerome	Jr.	DL	6-3	240	Crestwood	Sumter, SC
<u>76</u>	Haley, Michael	Fr.	OL/DL	6-1	240	Great Bridge	Chesapeake, VA
51	Harrell, Wade	Sr.	DL	6-3	240	Smithfield	Smithfield, VA
53	Hiteshaw, Luke	Fr.	OL/DL	6-1	265	Mount St. Joseph	Baltimore, MD
28	Holmes, DeBrian	Fr.	RB/DB	5-10	180	Woodside	Fort Eustis, VA
88	Holston, Nathan	So.	WR	6-0	190	Monacan	Richmond, VA
<u>48</u>	Horvath, Ryan	RF	FB	6-1	220	Midlothian	Midlothian, VA
80	Houff, David	Fr.	RB/LB	6-1	195	Blacksburg	Blacksburg, VA
17	Jackson, Paris	RF	WR	6-1	200	Westfield	Centreville, VA
92	Jones, Ryan	RF	DL	6-3	240	Blacksburg	Blacksburg, VA
96	Kelly, Justin	Sr.	DL	6-2	260	Lafayette	Williamsburg, VA
<u>45</u>	Kimber, Chris	Jr.	DB	6-2	212	Watkins Mill	Gaithersburg, MD
25	Kuehn, Greg	Jr.	PK	6-3	200	Potomac Falls	Potomac Falls, VA
61	Larkins, Josh	Fr.	OL/DL	6-1	285	Toms River North	Toms River, NJ
63	Lumm, Ryan	Jr.	OL	6-3	270	Santa Margarita	Mission Viejo, CA
33	Lustig, Josh	Sr.	WR	5-9	175	Cathedral Prep	Erie, PA
86	Mack, Elliott	Fr.	WR/DB	5-11	185	Delbarton	Irvington, NJ
66	Maddux, Mark	Fr.	OL/DL	6-2	260	Benedictine	Midlothian, VA
16	Marianacci, Joe	Fr.	WR/DB	6-1	180	Wyoming Area	West Pittston, PA
56	Mazur, Danny	RF	LB	6-0	217	Middleton	Middleton, WI
99	McCarthy, Mike	Sr.	DL	6-3	270	Cumberland Valley	Mechanicsburg, PA
52	McLaurin, Travis	Jr.	LB	5-11	240	Thomas McKean	Wilmington, DE
23	McLaurin, Trevor	So.	RB	5-11	225	Thomas McKean	Wilmington, DE
13	Mesi, Mike	Sr.	P	6-0	195	Monmouth Regional	Eatontown, NJ
21	Miller, James	Jr.	DB	6-1	195	Lake Taylor	Norfolk, VA
87	Mitchell, Trey	Fr.	PK	5-10	165	Radford	Radford, VA
68	Morris, Cody	So.	OL	5-10 6-4	285	Hazelton Area	Jeansville, PA
4	Muldrow, Leonard	So	LB	5-9	180	Ocean Lakes	Virginia Beach, VA
4 59						Salesianum	
	Mulloy, Patrick	Jr.	OL /DI	6-4	300		West Chester, PA
82	Muro, Evan	Fr.	OL/DL	6-6	235	Warwick	Newport News, VA
54	Ndubueze, Chris	Jr.	LB	6-1	237	DeMatha	Lanham, MD

No.	Name	Cl.	Pos.	Ht.	Wt.	High School	Hometown
57	Neely, Brian	So.	OL	6-4	290	Lee Davis	Mechanicsville, VA
27	Nicholas, Joe	RF	WR	6-3	205	Hazelton Area	Sugarloaf, PA
55	Nickell, Ryan	So.	LB	6-2	210	Tabb	Yorktown, VA
90	O'Brien, Eric	Fr.	OL/DL	6-2	250	Delone Catholic	Abbottstown, PA
97	O'Connor, Adam	Jr.	DL	6-7	275	Ragsdale	Greensboro, NC
39	O'Neil, T.J.	RF	LB	6-1	220	Tabor Academy	Duxbury, MA
72	Oliver, Justin	RF	OL	6-4	295	Gettysburg	Fairfield, PA
46	Otey, Matt	RF	RB	5-11	220	Hershey	Hershey, PA
38	Page, David	RF	DB	5-9	180	Cardinal Mooney	Sarasota, FL
26	Parrott, LeVince	So.	FB	5-10	215	Lafayette	Williamsburg, VA
6	Patterson, Corey	Sr.	DB	5-11	190	New Kent	New Kent, VA
5	Patterson, Craig	Sr.	DB	5-11	202	New Kent	New Kent, VA
58	Pendleton, Larry	Jr.	DL	6-3	285	Booker T. Washington	Norfolk, VA
98	Phillips, Brett	Fr.	WR	6-2	185	Seattle Prep	Seattle, WA
18	Phillips, Jacob	Fr.	QB	6-3	195	Bath County	Warm Springs, VA
19	Pitts, Jr., John	Sr.	WR	6-3	215	East Forsyth	Kernersville, NC
10	Potts, Michael	RF	QB	6-4	215	Middletown	Middletown, DE
91	Pritchard, Blair	So.	K	5-11	209	Atlee	Mechanicsville, VA
74	Pugh, Brandon	RF	DL	6-3	225	Indian River	Chesapeake, VA
50	Reyher, Todd	Fr.	LB/RB	6-0	205	Lafayette	Williamsburg, VA
65	Ridjaneck, Matt	Jr.	OL	6-5	265	Center	Monaca, PA
24	Riley, Richard	So.	DB	6-1	175	Gaithersburg	Gaithersburg, MD
44	Rutter, Josh	Fr.	LB	6-2	210	Francis Scott Key	Union Bridge, MD
70	Shafran, Jonathan	Fr.	OL/DL	6-3	270	Langley	Great Falls, VA
35	Shaw, Jonathan	Jr.	DB	6-0	190	Lake Brantley	Altamonte Springs, FL
47	Shepherd, Marcus	RF	LB	5-11	200	Parkdale	Landover, MD
60	Skibinski, Ryan	Fr.	OL/DL	6-1	250	Jefferson Forest	Lynchburg, VA
31	Slye, Cedric	So.	DB	5-10	182	St. John's	Washington, D.C.
2	Smith, Jon	Sr.	RB	6-1	220	Country Day	Cincinnati, OH
98	Spencer, Christopher	Fr.	RB/DB	5-7	155	Mt. Vernon	Alexandria, VA
71	Stewart, Brad	RF	OL	6-3	280	Bethel Park	Bethel Park, PA
29	Stout, Zachary	So.	DB	5-10	185	Lee Davis	Mechanicsville, VA
14	Taylor, Christian	So.	QB	6-4	210	Grafton	Yorktown, VA
11	Taylor, John	So.	WR	6-3	210	St. Albans	Washington, D.C.
49	Thomas, Jeff	Fr.	LB/RB	6-1	225	Lee Davis	Mechanicsville, VA
3	Thompson, Dominique	Sr.	WR	6-1	190	Riverside	Durham, NC
89	Tomon, Cody	Fr.	WR/DB	6-0	185	St. Ignatius	Bricksville, OH
85	Trinkle, Matt	So.	TE	6-5	249	Allentown C. Catholic	Whitehall, PA
83	Troester, Jordan	So.	TE	6-3	225	New Kent	Providence Forge, VA
69	Turner, William	RF	LB	6-1	220	Franklin County	Wirtz, VA
30	Viola, Tony	RF	RB	6-1	230	Stonewall Jackson	Broadway, VA
93	Watson, Jonas	Jr.	DL	6-2	240	Bethel	Hampton, VA
34	Wheeler, Thad	Jr.	LB	6-1	215	Sequoyah	Canton, GA
8	Wheeling, Alan	So.	DB	5-9	170	Pulaski County	Dublin, VA
77	Williamson, Brian	So.	DL	6-4	240	Whiteville	Nakina, NC
78	Witham, Matthew	Sr.	OL	6-6	330	Tatnall School	Newark, DE
94	Wright, Josh	So.	DL	6-2	235	Amherst County	Madison Heights, VA
	e ,					<i>y</i>	0 /

Chris Faha - FAY Greg Kuehn - KEEN Joe Marianacci - mary-uh-notch-ee Danny Mazur - MAH-zer

William and Mary Pronunciation Guide Mike Mesi - ME-see Chris Ndubueze - N-do-bwee-zee

Matt Otey - O-tay Cody Tomon - TAH-mon

Jordan Troester - TRO-ster Tony Viola - VEE-ola Matthew Witham - WITH-um

## WILLIAM AND MARY FOOTBALL NUMERICAL ROSTER

2	Smith, JohnRB	37	Cox, DerekWR/DB	70	Shafran, JonathanOL/DL
3	Thompson, DominiqueWR	38	Page, DavidDB	71	Stewart, BradOL
4	Muldrow, LeonardLB	39	O'Neill, T.JLB	72	Oliver, JustinOL
5	Patterson, CraigDB	40	Bratton, AdamTE	74	Pugh, BrandonDL
6	Patterson, CoryDB	41	Cramer, AlexDB	75	Grenz, MichaelOL
8	Wheeling, AlanDB	42	Brown, JerrettRB/DB	76	Haley, MichaelOL/DL
9	Brooks, ElijahTB	43	Faha, ChrisFB	77	Williamson, BrianDL
10	Potts, MichaelQB	44	Rutter, JoshLB	78	Witham, MatthewOL
11	Taylor, JohnWR	45	Kimber, ChrisDB	79	Grant, MichaelOL/DL
12	Campbell, LangQB	46	Otey, MattRB	80	Houff, DavidRB/LB
13	Mesi, MikeP	47	Shepherd, MarcusLB	81	Ely, MarkWR
14	Taylor, ChristianWR	48	Horvath, RyanFB	82	Muro, EvanOL/DL
15	Davis, CoreyQB	49	Thomas, JeffLB/RB	83	Troester, JordanTE
16	Marianacci, JoeWR	50	Reyher, ToddLB/RB	84	Burrow, BrandonDB
17	Jackson, ParisWR	51	Harrell, WadeDL	85	Trinkle, MattTE
18	Phillips, JacobQB	52	McLaurin, TravisLB	86	Mack, ElliottWR/DB
19	Pitts, JohnWR	53	Hiteshew, LukeOL/DL	87	Mitchell, TreyPK
21	Miller, JamesDB	54	Ndubueze, ChrisLB	88	Holston, NathanWR
22	Cason, StephenDB	55	Nickell, RyanLB	89	Tomon, CodyWR/DB
23	McLaurin, TrevorRB	56	Mazur, DannyLB	90	O'Brien, EricOL/DL
24	Riley, RichardDB	57	Neely, BrianOL	91	Pritchard, BlairK
25	Kuehn, GregPK	58	Pendleton, LarryDL	92	Jones, RyanDL
26	Parrott, LeVinceFB	59	Mulloy, PatrickOL	93	Watson, JonasDL
27	Nicholas, JoeWR	60	Skibinski, RyanOL/DL	94	Wright, JoshDL
28	Holmes, DeBrianWR	61	Larkins, JoshOL/DL	95	Griffin, JeromeDL
29	Stout, ZacharyDB	62	Falbo, GrahamOL	96	Kelly, JustinDL
30	Viola, TonyRB	63	Lumm, RyanOL	97	O'Connor, AdamDL
31	Slye, CedricDB	64	Bowles, JasonDL	98	Spence, ChristopherRB/DB
32	Coley, DelmusRB	65	Ridjaneck, MattOL	98a	Phillips, BrettWR
33	Lustig, JoshWR	66	Maddux, MarkOL/DL	99	McCarthy, MikeDL
34	Wheeler, ThadLB	67	Cochran, BrentOL		
35	Shaw, JonathanDB	68	Morris, CodyOL		
36	Allen, KevinDB	69	Turner, WilliamLB		

#### William and Mary Football 2004 GAME-BY-GAME STARTERS

UNC UNH VMI Northeastern Liberty URI Delaware Towson Villanova JMU Richmond

- QB Campbell
- TB Smith
- FB Trinkle\*
- WR Lustig WR Thompson
- TE Bratton
- LT Witham
- LG Lumm
- C Mulloy
- RG Morris RT Grenz
- DE Watson
- DE O'Connor
- DT McCarthy
- DT Kelly
- LB Ndubueze
- LB McLaurin
- LB Nickell
- S Shaw
- S Miller
- CB Wheeling
- CB Riley

<sup>\*</sup>Started with two tight ends and no FB.

## THE LAST TIME IT HAPPENED...

TEAM
Shut out an opponent34-0, at VMI, 9/8/01
Was shut out0-14, at Delaware, 11/1/97
Consecutive shutoutsat NU (32-0), at UNH (39-0), 1995
Scored 90+ points95-0, vs. Bridgewater, 1931
Scored 80-89 points81-0, vs. Bridgewater, 1930
Scored 70-79 points77-0, vs. Bridgewater, 1932
Scored 60-69 points62-31, vs. VMI, 9/14/02
Scored 50-59 points59-21, vs. Richmond, 11/22/03
Consecutive 50+gamesat N'eastern (53), vs. Nova (51), 1993
Consecutive 40+gamesvs. VMI(62), vs. Delaware (45), 2002
Passed for 400+ yards426, vs. N'Eastern, 10/28/00
Passed for 300-399 yards322, at UNC, 9/4/04
Passed for 200-299 yards222, vs. Richmond, 11/15/03
Rushed for 400+ yards433, vs. Villanova, 10/23/99
Rushed for 300-399 yards353, at VMI, 10/23/99
Rushed for 200-299 yards268, vs. UNH, 11/15/03
Rushed/Passed for 200+ yardsvs. UNH, 11/15/03
(268 rush, 276 pass)
Had 600+ yards of total offense
Had 500-599 yards of total offense558, vs. UNH, 11/15/03
Had two players rush for 100 yardsvs. URI, 10/7/95
Troy Keen (158) and Derek Fitzgerald (140)
Held opp. under 50 rush yards41, vs. N'eastern, 10/28/00
Held opp. under 50 pass yards44, vs. URI, 11/9/02
Heldopp.under100yardstotaloffense82,atBucknell,9/21/96
Allowed 600+ yards of total offense638, at WMU, 9/6/03
Allowed 500-599 yards total offense575, at UNC, 9/4/04
Was held under 50 rush yards48, at UMass, 10/11/03
Was held under 50 pass yards30, vs. Boston, 9/19/92
Was held under 100 yards total offenseNone post 1981
Blocked a puntat Hofstra, 10/12/02
Blocked a field goalvs. Hofstra, 43-yard att., 11/1/03
Returned a blocked punt for TDat URI, 12 yds, 9/7/96
1 , , ,
Had a punt blockedat UNC.9/4/04
Had a punt blockedat UNC, 9/4/04 Had a blocked punt returned for TDvs. Villanova, 11/11/00
Had a blocked punt returned for TDvs. Villanova, 11/11/00
Had a blocked punt returned for TDvs. Villanova, 11/11/00 Returned a punt for TDat Richmond, 69 yds, 11/22/03
Had a blocked punt returned for TDvs. Villanova, 11/11/00 Returned a punt for TDat Richmond, 69 yds, 11/22/03 Returned a kickoff for TDat N'eastern, 96 yds, 9/16/95
Had a blocked punt returned for TDvs. Villanova, 11/11/00 Returned a punt for TDat Richmond, 69 yds, 11/22/03 Returned a kickoff for TDat N'eastern, 96 yds, 9/16/95 Returned an interception for TDat UR, 77 yds, 11/22/03
Had a blocked punt returned for TDvs. Villanova, 11/11/00 Returned a punt for TDat Richmond, 69 yds, 11/22/03 Returned a kickoff for TDat N'eastern, 96 yds, 9/16/95 Returned an interception for TDat UR, 77 yds, 11/22/03 Returned a fumble for TDat URI, 0 yds, 10/25/03
Had a blocked punt returned for TDvs. Villanova, 11/11/00 Returned a punt for TDat Richmond, 69 yds, 11/22/03 Returned a kickoff for TDat N'eastern, 96 yds, 9/16/95 Returned an interception for TDat UR, 77 yds, 11/22/03 Returned a fumble for TDat URI, 0 yds, 10/25/03 Had a punt returned for TDvs. JMU, 70 yds, 10/18/03
Had a blocked punt returned for TDvs. Villanova, 11/11/00 Returned a punt for TDat Richmond, 69 yds, 11/22/03 Returned a kickoff for TDat N'eastern, 96 yds, 9/16/95 Returned an interception for TDat UR, 77 yds, 11/22/03 Returned a fumble for TDat URI, 0 yds, 10/25/03 Had a punt returned for TDvs. JMU, 70 yds, 10/18/03 Had a kickoff returned for TDat URI, 93 yds, 10/25/03
Had a blocked punt returned for TDvs. Villanova, 11/11/00 Returned a punt for TDat Richmond, 69 yds, 11/22/03 Returned a kickoff for TDat N'eastern, 96 yds, 9/16/95 Returned an interception for TDat UR, 77 yds, 11/22/03 Returned a fumble for TDat URI, 0 yds, 10/25/03 Had a punt returned for TDvs. JMU, 70 yds, 10/18/03 Had a kickoff returned for TDat URI, 93 yds, 10/25/03 Had an int. returned for TDvs. N'eastern, 21 yds, 10/26/96
Had a blocked punt returned for TDvs. Villanova, 11/11/00 Returned a punt for TDat Richmond, 69 yds, 11/22/03 Returned a kickoff for TDat N'eastern, 96 yds, 9/16/95 Returned an interception for TDat UR, 77 yds, 11/22/03 Returned a fumble for TDat URI, 0 yds, 10/25/03 Had a punt returned for TDvs. JMU, 70 yds, 10/18/03 Had a kickoff returned for TDat URI, 93 yds, 10/25/03 Had an int. returned for TDvs. N'eastern, 21 yds, 10/26/96 Had a fumble returned for TDvs. JMU, 46 yds, 10/11/97
Had a blocked punt returned for TDvs. Villanova, 11/11/00 Returned a punt for TDat Richmond, 69 yds, 11/22/03 Returned a kickoff for TDat N'eastern, 96 yds, 9/16/95 Returned an interception for TDat UR, 77 yds, 11/22/03 Returned a fumble for TDat URI, 0 yds, 10/25/03 Had a punt returned for TDvs. JMU, 70 yds, 10/18/03 Had a kickoff returned for TDat URI, 93 yds, 10/25/03 Had an int. returned for TDvs. N'eastern, 21 yds, 10/26/96 Had a fumble returned for TDvs. JMU, 46 yds, 10/11/97 Recorded a safety
Had a blocked punt returned for TDvs. Villanova, 11/11/00 Returned a punt for TDat Richmond, 69 yds, 11/22/03 Returned a kickoff for TDat N'eastern, 96 yds, 9/16/95 Returned an interception for TDat UR, 77 yds, 11/22/03 Returned a fumble for TDat URI, 0 yds, 10/25/03 Had a punt returned for TDvs. JMU, 70 yds, 10/18/03 Had a kickoff returned for TDat URI, 93 yds, 10/25/03 Had an int. returned for TDvs. N'eastern, 21 yds, 10/26/96 Had a fumble returned for TDvs. JMU, 46 yds, 10/11/97 Recorded a safety
Had a blocked punt returned for TDvs. Villanova, 11/11/00 Returned a punt for TDat Richmond, 69 yds, 11/22/03 Returned a kickoff for TDat N'eastern, 96 yds, 9/16/95 Returned an interception for TDat UR, 77 yds, 11/22/03 Returned a fumble for TDat URI, 0 yds, 10/25/03 Had a punt returned for TDvs. JMU, 70 yds, 10/18/03 Had a kickoff returned for TDat URI, 93 yds, 10/25/03 Had an int. returned for TDvs. N'eastern, 21 yds, 10/26/96 Had a fumble returned for TDvs. JMU, 46 yds, 10/11/97 Recorded a safety
Had a blocked punt returned for TDvs. Villanova, 11/11/00 Returned a punt for TDat Richmond, 69 yds, 11/22/03 Returned a kickoff for TDat N'eastern, 96 yds, 9/16/95 Returned an interception for TDat UR, 77 yds, 11/22/03 Returned a fumble for TDat URI, 0 yds, 10/25/03 Had a punt returned for TDvs. JMU, 70 yds, 10/18/03 Had a kickoff returned for TDat URI, 93 yds, 10/25/03 Had an int. returned for TDvs. N'eastern, 21 yds, 10/26/96 Had a fumble returned for TDvs. JMU, 46 yds, 10/11/97 Recorded a safety
Had a blocked punt returned for TDvs. Villanova, 11/11/00 Returned a punt for TDat Richmond, 69 yds, 11/22/03 Returned a kickoff for TDat N'eastern, 96 yds, 9/16/95 Returned an interception for TDat UR, 77 yds, 11/22/03 Returned a fumble for TDat URI, 0 yds, 10/25/03 Had a punt returned for TDvs. JMU, 70 yds, 10/18/03 Had a kickoff returned for TDat URI, 93 yds, 10/25/03 Had an int. returned for TDvs. N'eastern, 21 yds, 10/26/96 Had a fumble returned for TDvs. JMU, 46 yds, 10/11/97 Recorded a safety
Had a blocked punt returned for TDvs. Villanova, 11/11/00 Returned a punt for TDat Richmond, 69 yds, 11/22/03 Returned a kickoff for TDat N'eastern, 96 yds, 9/16/95 Returned an interception for TDat UR, 77 yds, 11/22/03 Returned a fumble for TDat URI, 0 yds, 10/25/03 Had a punt returned for TDvs. JMU, 70 yds, 10/18/03 Had a kickoff returned for TDat URI, 93 yds, 10/25/03 Had an int. returned for TDvs. N'eastern, 21 yds, 10/26/96 Had a fumble returned for TDvs. JMU, 46 yds, 10/11/97 Recorded a safety

#### INDIVIDUAL

INDIVIDUAL
Passed for 400+ yds426, D. Corley vs. N'eastern, 10/28/00
Passed for 300-399 yds322, L. Campbell, at UNC, 9/4/04
Passed for 200-299 yds222, L. Campbell, at UR, 11/22/03
Passed for 6 TDsS. Knight, vs. Maine, 11/6/93
Passed for 5 TDs
Passed for 4 TDs
· · · · · · · · · · · · · · · · · · ·
Passed for 3 TDsL. Campbell, vs. UNH, 11/15/03
Passed for 2 TDsL. Campbell, at UNC, 9/4/04
Completed 30+passes30, M. Cook, vs. UNH, 10/18/98
Completed 20-29 passes23, L. Campbell, at UNC, 9/4/04
QB pass/rush for 100 ydsD. Corley, at VU, 11/11/00
(247 pass, 107 rush)
QB had 2 pass/2 rush TDsL. Campbell, at UNC, 9/4/04
(2 pass, 2 rush)
QB had pass and rush TDsL. Campbell, vs. VMI, 9/14/02
(1 pass, 1 rush)
Rushed for 200+ yards201, A. Porch, at UConn, 10/18/97
Rushed for 150-199 yards198, J. Smith, at UNH, 10/19/02
Rushed for 100-149 yards122, D. Coley, vs. UNH, 11/15/03
Two players rush for 100 yardsvs. URI, 10/7/95
(Troy Keen (158) and Derek Fitzgerald (140))
Had 30+ carries32, J. Smith, at UNH, 10/19/03
Had 20-29 carries22, D. Coley, vs. UNH, 11/15/03
Rushed for 4 TDsBlocker-Bodley, vs. VMI, 10/2/93
Rushed for 3 TDsJ. Smith, vs. VMI, 9/14/02
Rushed for 2 TDsL. Campbell, at UNC, 9/4/04
Had 200+ yards rec240, D. Conklin, at VMI, 9/13/97
Had 150-199 yds rec191, R. Musinski, at URI, 10/23/03
Had 100-149 yds rec112, J. Lustig, at UNC, 9/4/04
Had 10+ receptions13, R. Musinski, at URI, 10/25/03
Had 4 TD receptionsV. Ragazzo, vs. WFU, 11/1/49
Had 3 TD receptionsR. Musinski, at Delaware, 10/4/03
*
Had 2 TD receptions
Ret. a KO for TDM. McCain, 96 yds, at N'eastern, 9/16/95
Ret. a punt for TDM. Bobo, 69 yds, at UR, 11/21/03
Ret. a blocked punt for TDS. McDermott, at URI, 9/7/96
Blocked a FGB. Parker, 43-yard att., vs. Hofstra, 11/1/03
Blocked a puntS. Cason, at Hofstra, 10/12/02
Ret. a fumble for TDA. O'Connor, 0 yds, at URI, 10/25/03
Ret. an INT for TDJ. Miller, 77 yds, at UR, 11/21/03
Made 4 FGs
Made 3 FGs
Kicked a 50+ FG51, G. Kuehn, vs. UD, 9/28/02
Kicked a 40-49 FG45, G. Kuehn, at URI, 10/25/03
2-point runL. Campbell, vs. Hofstra, 11/1/03
2-point receptionR. Musinski, vs. Hofstra, 11/1/03

**Bold - Occurred this season.** 

### 2004 WILLIAM AND MARY SINGLE GAME HIGHS

#### **INDIVIDUAL GAME HIGHS**

Pass Attempts: 41, L. Campbell at UNC, Sept. 4 Pass Completions: 23, L. Campbell at UNC, Sept. 4 Passing Yards: 322, L. Campbell at UNC, Sept. 4 Passing TDs: 2, L. Campbell at UNC, Sept. 4

Rushing Attempts: 9, J. Smith & E. Brooks at UNC, Sept. 4

**Rushing Yards**: 45, E. Brooks at UNC, Sept. 4 **Rushing TDs**: 2, L. Campbell at UNC, Sept. 4

Receptions: 6, J. Lustig & D. Thompson at UNC, Sept. 4

Receiving Yards: 112, J. Lustig at UNC, Sept. 4

Receiving TDs: 1, J. Lustig & D. Thompson at UNC, Sept. 4

Total Yards: 357, L. Campbell at UNC, Sept. 4 Total Points: 12, L. Campbell at UNC, Sept. 4 Points Kicking: 8, G. Kuehn at UNC, Sept. 4 Points Rushing: 12, L. Campbell at UNC, Sept. 4

Points Receiving: 6, J. Lustig & D. Thompson at UNC, Sept. 4

Field Goals Made: 1, G. Kuehn at UNC, Sept. 4
Field Goals Attempted: 2, G. Kuehn at UNC, Sept. 4
PATs Attempted: 5, G. Kuehn at UNC, Sept. 4
PATs Made: 5, G. Kuehn at UNC, Sept. 4
Punts: 6, M. Mesi at UNC, Sept. 4

**Punting Yards**: 230, M. Mesi at UNC, Sept. 4 **Punting Average**: 38.3, M. Mesi at UNC, Sept. 4

Punt Returns: n/a Punt Return Yards: n/a

**Kickoff Returns**: 6, J. Lustig at UNC, Sept. 4 **Kickoff Return Yards**: 135, J. Lustig at UNC, Sept. 4 **Kickoff Return Average**: 22.5, J. Lustig at UNC, Sept. 4

**Interceptions**: 1, W. Harrell at UNC, Sept. 4 **Interception Yards**: 37, W. Harrell at UNC, Sept. 4

Tackles: 15, J. Miller at UNC, Sept. 4
Solo Tackles: 8, J. Miller at UNC, Sept. 4
Tackles for loss: 2.5, R. Nickell at UNC, Sept. 4
Sacks: 0.5, A. O'Connor & J. Watson at UNC, Sept. 4
Pass Breakups: 1, J. Miller & S. Cason at UNC, Sept. 4

#### **TEAM GAME HIGHS**

Pass Attempts: 41, at UNC, Sept. 4
Pass Completions: 23, at UNC, Sept. 4
Passing Yards: 322, at UNC, Sept. 4
Passing TDs: 2, at UNC, Sept. 4
Yards Per Pass: 14.0, at UNC, Sept. 4
Rushing Attempts: 31, at UNC, Sept. 4
Rushing Yards: 120, at UNC, Sept. 4
Rushing TDs: 3, at UNC, Sept. 4
Yards Per Rush: 3.9, at UNC, Sept. 4:
Total Yards: 442, at UNC, Sept. 4
Points Scored: 38, at UNC, Sept. 4
Touchdowns Scored: 5, at UNC, Sept. 4
Field Goals Made: 1, at UNC, Sept. 4
PATs Attempted: 5, at UNC, Sept. 4

PATs Attempted: 5, at UNC, Sept. 4
PATs Made: 5, at UNC, Sept. 4

Punts: 7, at UNC, Sept. 4

**Punting Yards**: 330, at UNC, Sept. 4 **Punting Average**: 32.9, at UNC, Sept. 4

Punt Returns: n/a Punt Return Yards: n/a

Kickoff Returns: 6, at UNC, Sept. 4

**Kickoff Return Yards**: 135, at UNC, Sept. 4 **Kickoff Return Average**: 22.5, at UNC, Sept. 4

Interceptions: 1, at UNC, Sept. 4 Interception Yards: 37, at UNC, Sept. 4 Forced Fumbles: 3, at UNC, Sept. 4 Fumble Return Yards: 33, at UNC, Sept. 4 Forced Turnovers: 4, at UNC, Sept. 4

Turnovers: n/a

Sacks: 1, at UNC, Sept. 4
First Downs: 21, at UNC, Sept. 4

**Third Down Conversion** %: .313 (5-for-16), at UNC, Sept. 4 **Fourth Down Conversion** %: 1.000 (2-for-2), at UNC, Sept. 4

Penalties: 5, at UNC, Sept. 4 Penalty Yards: 45, at UNC, Sept. 4 Possession Time: 31:41, at UNC, Sept. 4

	2004 William and Mary Weekly Leaders						
<b>Opponent</b>	Rushes	Rushing Yards	Receptions	Receiving Yards	Tackles	TFLs	Sacks
at UNC	9, Brooks, Smith	45, Brooks	6, Lustig, Thompson	112, Lustig	15, Miller	2.5, Nickell	0.5, Watson, O'Connor
at UNH							
VMI							
NU							
at LU							
URI							
at UD							
at TU							
VU							
at JMU							
UR							

### 2004 OPPONENT SINGLE GAME HIGHS

#### INDIVIDUAL GAME HIGHS

Pass Attempts: 24, D. Durant (UNC), Sept. 4
Pass Completions: 14, D. Durant (UNC), Sept. 4
Passing Yards: 234, D. Durant (UNC), Sept. 4
Passing TDs: 2, D. Durant (UNC), Sept. 4
Rushing Attempts: 15, J. Lewis (UNC), Sept. 4
Rushing Yards: 133, R. McGill (UNC), Sept. 4
Rushing TDs: 3, R. McGill (UNC), Sept. 4
Receptions: 6, A. Bowman (UNC), Sept. 4
Receiving Yards: 65, J. Phillips (UNC), Sept. 4

Receiving TDs: 1, A. Bowman (UNC) & D. Mitchell (UNC), Sept. 4

Total Yards: 244, D. Durant (UNC), Sept. 4 Total Points: 18, R. McGill (UNC), Sept. 4 Points Kicking: 7, C. Barth (UNC), Sept. 4 Points Rushing: 18, R. McGill (UNC), Sept. 4

Points Receiving: 6, A. Bowman (UNC) & D. Mitchell (UNC), Sept. 4

Field Goals Made: n/a Field Goals Attempted: n/a

PATs Attempted: 7, C. Barth (UNC), Sept. 4 PATs Made: 7, C. Barth (UNC), Sept. 4 Punts: 2, D. Wooldridge (UNC), Sept. 4

**Punting Yards**: 84, D. Wooldridge (UNC), Sept. 4 **Punting Average**: 42.0, D. Wooldridge (UNC), Sept. 4

Punt Returns: 5, J. Pollack (UNC), Sept. 4 Punt Return Yards: 47, J. Pollack (UNC), Sept. 4 Kickoff Returns: 3, M. Mason (UNC), Sept. 4 Kickoff Return Yards: 34, M. Mason (UNC), Sept. 4 Kickoff Return Average: 11.3, M. Mason (UNC), Sept. 4

Interceptions: n/a
Interception Yards: n/a

Tackles: 14, F. Sparkman (UNC), Sept. 4 Solo Tackles: 8, G. Sensabaugh (UNC), Sept. 4

Tackles for loss: 0.5, F. Sparkman, G. Sensabaugh, K. Guy & B.

Rackley (UNC), Sept. 4

Sacks: n/a

Pass Breakups: 1, G. Sensabaugh, T. Richardson, & K. Taylor

(UNC), Sept. 4

#### **TEAM GAME HIGHS**

Pass Attempts: 24, UNC, Sept. 4
Pass Completions: 14, UNC, Sept. 4
Passing Yards: 234, UNC, Sept. 4
Passing TDs: 2, UNC, Sept. 4
Yards Per Pass: 16.7, UNC, Sept. 4
Rushing Attempts: 45, UNC, Sept. 4
Rushing Yards: 341, UNC, Sept. 4
Rushing TDs: 5, UNC, Sept. 4
Yards Per Rush: 7.6, UNC, Sept. 4:
Total Yards: 575, UNC, Sept. 4
Points Scored: 49, UNC, Sept. 4
Touchdowns Scored: 7, UNC, Sept. 4

Field Goals Made: n/a Field Goals Attempted: n/a PATs Attempted: 7, UNC, Sept. 4 PATs Made: 7, UNC, Sept. 4 Punts: 2, UNC, Sept. 4

Punting Yards: 84, UNC, Sept. 4
Punting Average: 42.0, UNC, Sept. 4
Punt Returns: 7, UNC, Sept. 4
Punt Return Yards: 63, UNC, Sept. 4
Kickoff Returns: 5, UNC, Sept. 4
Kickoff Return Yards: 50, UNC, Sept. 4
Kickoff Return Average: 10.0, UNC, Sept. 4

Interceptions: n/a Interception Yards: n/a Forced Fumbles: n/a Fumble Return Yards: n/a Forced Turnovers: n/a Turnovers: 4, UNC, Sept. 4

Sacks: n/a

First Downs: 23, UNC, Sept. 4

Third Down Conversion %: .833 (10-for-12), UNC, Sept. 4

Fourth Down Conversion %: n/a

Penalties: 3, UNC, Sept. 4 Penalty Yards: 20, UNC, Sept. 4 Possession Time: 28:19, UNC, Sept. 4

#### W&M Longest Plays of the Season

Rushing: 13 yds, L. Campbell & D. Thompson at UNC, Sept. 4

Rushing TD: 5 yds, L. Campbell at UNC, Sept. 4
Pass: 46 yds, L. Campbell to J. Lustig at UNC, Sept. 4
Passing TD: 46 yds, L. Campbell to J. Lustig at UNC, Sept. 4

Punt Return: n/a

**Kickoff Return:** 32 yds, J. Lustig at UNC, Sept. 4 **INT Return:** 37 yds, W. Harrell at UNC, Sept. 4

Punt: 44 yds, M. Mesi at UNC, Sept. 4
Field Goal: 21 yds, G. Kuehn at UNC, Sept. 4
Drive: 88 yds, 8 plays, 1:34, TD, at UNC, Sept. 4

#### OPPONENT LONGEST PLAYS OF THE SEASON

Rushing: 49 yds, R. McGill (UNC), Sept. 4 Rushing TD: 12 yds, J. Lewis (UNC), Sept. 4 Pass: 38 yds, D. Durant to J. Pollack (UNC), Sept. 4

Passing TD: 29 yds, D. Durant to D. Mitchell (UNC), Sept. 4

**Punt Return:** 21 yds, J. Pollack (UNC), Sept. 4 **Kickoff Return:** 32 yds, M. Mason (UNC), Sept. 4

INT Return: n/a

Punt: 44 yds, D. Wooldridge (UNC), Sept. 4

Field Goal: n/a

Drive: 95 yds, 14 plays, 5:37, TD, (UNC), Sept. 4

### WILLIAM AND MARY SINGLE-GAME RECORDS

#### INDIVIDUAL RECORDS

#### **SCORING**

#### **Most Points**

36, Bill Palese vs. Bridgewater, 1931

#### Most Touchdowns

6, Bill Palese vs. Bridgewater, 1931

#### Most PATs

8, Terry Regan vs. Davidson, 1972

8, Greg Kuehn vs. VMI, 2002

#### Most Field Goals

4, Chris Dawson vs. Lehigh, 1992

4, Brian Shallcross vs. VU, 1995

4, Brett Sterba vs. Northeastern, 2000

#### TOTAL OFFENSE

#### Most Yards

454, David Corley vs. N'eastern, 2000

#### **RUSHING**

#### Rush Attempts

37, Wes Meeteer vs. Davidson, 1969 37, Troy Keen vs. Northeastern, 1994

37, Derek Fitzgerald vs. Penn, 1995

#### Rushing Yards

257, Phil Mosser vs. Ohio Wesl., 1970

#### **PASSING**

#### Pass Attempts

52, Mike Cook vs. UNH, 1998

#### **Completions**

35, Dave Murphy vs. Rutgers, 1983

#### **Passing Yards**

426, David Corley vs. N'eastern, 2000

#### Touchdown Passes

6, Shawn Knight vs. Maine, 1993

#### **RECEIVING**

#### Receptions

13, Rich Musinski vs. URI, 2003 13, Glen Bodnar vs. Colgate, 1984

#### Receiving Yards

240, Dave Conklin vs. VMI, 1997

#### TD Receptions

4, Vito Ragazzo vs. WFU, 1949

4, Corey Ludwig vs. Maine, 1993

#### **SACKS**

3.5, Luke Cullinane vs. VU, 1996

#### **INTERCEPTIONS**

4, Jack Bruce vs. Richmond, 1947

#### INDIVIDUAL LONG PLAYS

#### Rush from scrimmage

95 yds, John Truehart vs. Elon, 1934

#### Pass Completion

87 yds, Dan Henning to Tom Scott vs. Navy, 1961

#### Punt

77 yds, Russell Brown, 197277 yds, Joe Agee, 197577 yds, Jack Freeman, 1942

#### Punt Return

101 yds, Dale Worrall vs. Bridgewater, 1932

#### Kickoff Return

100 yds, Dick Pawlewicz vs. UVA, 1974

#### Run With Fumble

91 yds, Meb Davis vs. Columbia, 1926

#### Run with Interception

93 yds, Marvin Graham vs. Virginia Tech, 1946

#### Field Goal

53 yds, Steve Christie vs. ETSU, 1987 53 yds, Steve Christie vs. UVA, 1988 53 yds, Brett Sterba vs. Delaware, 2000

#### **TEAM RECORDS**

#### **Most Points Scored**

95, vs. Bridgewater, 1931

#### Most Points Allowed

93, by Delaware, 1915

#### Most Yards Gained

681, vs. Richmond, 1991

#### **Most Plays**

100, vs. Virginia Tech, 1971

#### Rushing Yards

453, vs. Ohio Wesleyan, 1970

433, vs. Villanova, 1993

419, vs. Delaware, 1973

417, vs. Richmond, 1974

413, vs. VMI, 1993

#### Pass Attempts

55, vs. Virginia Tech, 1971

#### Pass Completions

35, vs. Rutgers, 1983

#### Passing Yards

498, vs. VMI, 1997

426, vs. Northeastern, 2000

414, vs. Miami (Ohio), 1982

412, vs. JMU, 1985

403, vs. East Carolina, 1981

#### First Downs

36, vs. VMI, 1991

36, vs. VMI, 1993

#### **Most Interceptions**

6, vs. Wake Forest, 1947

#### Best Defense Against the Run

-39 yds, vs. Colgate, 1988

-39 yds, vs. Villanova, 1996

-11 yds, Quantico, 1967

-6 yds, vs. Villanova, 1993

#### Best Defense Against the Pass

9 yds, vs. UMass, 1995

9 yds, vs. East Carolina, 1980

9 yds, vs. Appalachian State, 1976

10 yds, vs. Furman, 1999

11 yds, vs. VMI, 1993

### William and Mary All-Time Offensive Performances

Note: This is corrected information from page 82 of the William and Mary football media guide. Changes were made in all three categories.

#### **Top Passing Performances**

- 426, Dave Corley vs. NU, 10/28/00
- 406, Stan Yagiello vs. JMU, 9/28/95 2.
- 401, David Murphy at Marshall, 11/5/83 3.
- 4. 399, Chris Garrity at ECU, 11/14/81
- 5. 385, Greg DeGennaro at Bucknell, 9/20/86
- 383, Kenny Lambiotte vs. Colgate, 9/6/86 6
- 381, Mike Cook at N. Iowa, 12/7/96\*
- 373, M. Cook vs. UNH, 10/24/98 8.
- 360, D. Murphy vs. Rutgers, 10/22/83
- 10. 352, M. Cook at Ga. Southern, 9/6/97
- 11. 346, D. Corley vs. VMI, 9/14/02
- 12. 345, Chris Hakel vs. Delaware, 9/14/91 345, S. Yagiello vs. Norfolk St., 9/14/85
- 14. 339, M. Cook vs. Hampton, 10/31/98
- 15. 329, C. Garrity vs. Richmond, 11/21/81
- 16. 326, D. Corley vs. Delaware, 9/28/02
- 17. 325, M. Cook vs. VMI, 9/14/96 325, C. Hakel at Virginia, 9/29/90
- 19. 324, C. Hakel at Lehigh, 11/2/91
- 324, C. Hakel at UNC, 10/5/91

#### **Top Rushing Performances**

- 257, Phil Mosser at Ohio Wes., 10/3/70
- 219, Derek Fitzgerald vs. Penn., 10/14/95
- 201, Alvin Porch at UConn., 10/18/97
- 198, Jon Smith at UNH, 10/19/02
- 189, D. Fitzgerald at NU, 9/16/95 189, D. Fitzgerald vs. Villanova, 10/23/93
- 186, A. Porch vs. Boston, 9/27/97
- 8. 183, A. Porch vs. Delaware, 11/2/96
- 9. 181, Robert Green at Navy, 9/21/91
- 10. 180, R. Green at Citadel, 9/8/90
- 11. 177, Tyrone Shelton vs. ETSU, 11/4/89 177, Hameen Ali vs. Delaware, 10/10/98
- 13. 173, A. Porch vs. Richmond, 11/15/97
- 14. 172, Bill Bowman vs. WFU, 9/19/53
- 15. 171. Jim Kruis vs. Navv. 10/16/76
- 16. 170, Troy Keen at Furman, 9/17/94
- 17. 165, R. Green vs. VMI, 10/13/90
- 18. 164, T. Shelton at Furman, 11/3/90 164, Keith Fimian vs. Virginia, 9/18/76
- 20. 159, A. Porch vs. JMU, 10/11/97

#### Top Receiving Performances

- 240, David Conklin at VMI, 9/13/97
- 226, Mike Sutton at Marshall, 11/5/83
- 211, Kurt Wrigley vs. UR, 11/21/81
- 198, Ron Gilliam vs. JMU, 9/28/85
- 195, Chris Rosier at UConn., 10/18/97
- 194, Rich Musinski vs. Delaware, 9/28/02
- 191, R. Musinski at URI, 10/25/03
- 184, C. Rosier at Maine, 10/7/00
- 9. 183, Glenn Bodnar at Colgate, 11/10/84
- 10. 182, Dave Szydlik vs. JMU, 9/28/85
- 11. 168, C. Rosier at JMU, 10/28/00
- 12. 164, R. Musinski vs. UNH, 9/29/01
- 13. 162, D. Conklin vs. UConn., 11/14/98
- 14. 161, R. Musinski at UMass, 9/1/01
- 15. 158, Harry Mehre vs. Lehigh, 9/17/88
- 16. 157, Corey Ludwig at Delaware, 9/11/93 17. 154, C. Ludwig at Lehigh, 11/2/1991
- 18. 152, D. Conklin at N. Iowa, 12/7/96\*
- 19. 151, R. Musinski at App. State, 12/1/01\*
- 20. 150, C. Rosier at Hampton, 10/31/98

#### **Most 200-yard Passing Games**

1.	31	David Corley	1998-2002
2.	24	Chris Hakel	1987-1991
3.	22	Mike Cook	1994-1998
4.	20	Stan Yagiello	1982-1985
5.	13	Shawn Knight	1990-1994
6.	8	Lang Campbell	2001-present
7.	7	Kenny Lambiotte	1985-1986
	7	David Murphy	1981-1983

- Craig Argo 1986-1989 Chris Garrity 1979-1981

#### **Most 100-yard Rushing Games**

1.	19 Derek Fitzgerald	1991-1995
2.	15 Robert Green	1988-1991
3.	14 Alvin Porch	1993-1997

- 1975-1977 4. 11 Jim Kruis 5.
- 10 Troy Keen 1992-1995 Tyrone Shelton 1987-1990 7. 7 Michael Clemons 1983-1986
- 5 8. Hameen Ali, III 1996-2000 2000-present
- 4 Jon Smith 4 Komlan Lonegran 1998-2001
- 11. 3 Delmus Coley 2003-present

#### **Most 100-yard Receiving Games**

1.	21	Rich Musinski	1999-2003
2.	12	David Conklin	1995-1999
3.	8	Chris Rosier	1996-2000

- Mark Compher 1987-1990 7 Josh Whipple 5. 1992-1996
- Ron Gilliam 6 1983-1985 Corey Ludwig 6
- 1989-1993 8. 5 Terry Hammons 1991-1995
- 5 Mike Sutton 1981-1983
- 10. 4 Harry Mehre 1985-1988
  - 4 Jeff Sanders 1982-1984 Dave Szydlik 1984-1987
  - Mike Tomlin 1990-1994
  - Kurt Wrigley 1980-1982

#### William and Mary Season Performances

#### **Top Passing Performances**

1. 322 Lang Campbell vs. UNC Sept. 4

#### **Top Rushing Performances**

5.

1. 45 Elijah Brooks vs. UNC Sept. 4 Sept. 4 2. 35 Lang Cambell vs. UNC 3. 24 Jon Smith vs. UNC Sept. 4 4. 13 Sept. 4

Sept. 4

Sept. 4

Dom. Thompson vs. UNC 4 Levince Parrott vs. UNC Trevor McLaurin vs. UNC

#### **Top Receiving Performances**

1. 112 Josh Lustig vs. UNC Sept. 4 2. 83 Dom Thompson vs. UNC Sept. 4 3. 48 Sept. 4

Joe Nicholas vs. UNC 28 4. John Pitts vs. UNC Sept. 4

5. 18 Adam Bratton vs. UNC Sept. 4 6. 12 Trevor McLaurin vs. UNC Sept. 4

7. 10 Elijah Brooks vs. UNC Sept. 4 Sept. 4

8. 6 Matt Trinkle vs. UNC Sept. 4

1

5 9. Levince Parrott vs. UNC

200-yard Passing Games

Lang Campbell

100-yard Rushing Games

100-yard Receiving Games

Josh Lustig

## 2004 WILLIAM AND MARY SCORING DRIVES/PLAYS

Opponent	Obtained	Plays	Yards	TOP	Result	Quarter	Play
North Carolina	Fumble	3	62	0:58	TD	First	Lustig 46-yard pass from Campbell
North Carolina	Kickoff	12	73	5:56	TD	First	Campbell 5-yard run
North Carolina	Fumble	4	4	1:40	TD	Second	Campbell 1-yard run
North Carolina	Interception	4	-2	1:37	FG	Second	Kuehn 21-yard field goal
North Carolina	Kickoff	10	80	4:22	TD	Third	Smith 2-yard run
North Carolina	Punt	8	88	1:34	TD	Fourth	Thompson 6-vard pass from Campbel

## Tribe Football HONOR ROLL

#### **A-10 Offensive Player of the Week**

Lang Campbell, Sr., QB - Sept. 5

#### I-AA.org Weekly All-Star

Lang Campbell, Sept. 5

## **Don Hansen National Offensive Co-Player of the Week**

Lang Campbell, Sept. 5

#### <u>Atlantic 10 Preseason Honors</u> First Team Offense:

Lang Campbell, QB Adam Bratton, TE

#### First Team Defense:

Travis McLaurin, LB

#### **Second Team Specialists:**


Michael Mesi, P Greg Kuehn, PK

#### <u>I-AA.org Preseason Honors</u> Honorable Mention All-America:

Lang Campbell, QB

## **Don Hansen's Football Gazette I-AA Preseason Top 40:**

William & Mary #38



Junior defensive end Adam O'Connor applies the pressure on UNC QB Darian Durant.

WM In WM WM FGs WM No WM RZ Red Zone TDs FGs Missed Score Score % North Carolina 5 4 1 0 0 100.0  New Hampshire VMI Northeastern Liberty Rhode Island Delaware Towson Villanova James Madison Richmond  Opponents in the Red-Zone Opp. In Opp. Opp. Opp. FGs Opp. No Opp. RZ Red Zone TDs FGs Missed Score Score % North Carolina 6 6 0 0 0 100.0  New Hampshire		William an	nd <b>M</b> ar	Y IN T	ie "Red-Z	ONE"	
North Carolina 5 4 1 0 0 100.0  New Hampshire VMI Northeastern Liberty Rhode Island Delaware Towson Villanova James Madison Richmond  Opponents in the Red-Zone Opp. In Opp. Opp. FGs Opp. No Opp. RZ Opponent Red Zone TDs FGs Missed Score Score % North Carolina 6 6 6 0 0 0 100.0		WM In	WM	WM	WM FGs	WM No	WM RZ
New Hampshire VMI Northeastern Liberty Rhode Island Delaware Towson Villanova James Madison Richmond   Opponents in the Red-Zone Opp. In Opp. Opp. Opp. FGs Opp. No Opp. RZ Opponent Red Zone TDs FGs Missed Score Score % North Carolina 6 6 6 0 0 0 100.0	Opponent	Red Zone	TDs	FGs	Missed	Score	Score %
VMI Northeastern Liberty Rhode Island Delaware Towson Villanova James Madison Richmond    Opponents in the Red-Zone Opp. In Opp. Opp. Opp. FGs Opp. No Opp. RZ Opponent Red Zone TDs FGs Missed Score Score % North Carolina 6 6 6 0 0 0 100.0	North Carolina	5	4	1	0	0	100.0
Northeastern Liberty Rhode Island Delaware Towson Villanova James Madison Richmond    Opponents in the Red-Zone Opp. In Opp. Opp. Opp. FGs Opp. No Opp. RZ Opponent Red Zone TDs FGs Missed Score Score % North Carolina 6 6 6 0 0 0 100.0	_						
Liberty Rhode Island Delaware Towson Villanova James Madison Richmond    Opponents in the Red-Zone Opp. In Opp. Opp. Opp. FGs Opp. No Opp. RZ Opponent Red Zone TDs FGs Missed Score Score % North Carolina 6 6 6 0 0 0 100.0	, 1,11						
Rhode Island Delaware Towson Villanova James Madison Richmond   Opponents in the Red-Zone Opp. In Opp. Opp. Opp. FGs Opp. No Opp. RZ Opponent Red Zone TDs FGs Missed Score Score % North Carolina 6 6 6 0 0 0 100.0	- ,						
Delaware Towson Villanova James Madison Richmond   Opponents in the Red-Zone Opp. In Opp. Opp. Opp. FGs Opp. No Opp. RZ Opponent Red Zone TDs FGs Missed Score Score % North Carolina 6 6 6 0 0 0 100.0							
Towson Villanova James Madison Richmond   Opponents in the Red-Zone Opp. In Opp. Opp. Opp. FGs Opp. No Opp. RZ Opponent Red Zone TDs FGs Missed Score Score % North Carolina 6 6 0 0 0 100.0							
Villanova James Madison Richmond  Opponents in the Red-Zone Opp. In Opp. Opp. Opp. FGs Opp. No Opp. RZ Opponent Red Zone TDs FGs Missed Score Score % North Carolina 6 6 0 0 0 100.0	2014114115						
James Madison Richmond  Opponents in the Red-Zone Opp. In Opp. Opp. Opp. FGs Opp. No Opp. RZ Opponent Red Zone TDs FGs Missed Score Score % North Carolina 6 6 0 0 0 100.0	10 5011						
Richmond  Opponents in the Red-Zone  Opp. In Opp. Opp. Opp. FGs Opp. No Opp. RZ  Opponent Red Zone TDs FGs Missed Score Score %  North Carolina 6 6 0 0 0 100.0	,						
Opponents in the Red-ZoneOpp. InOpp. Opp. Opp. Opp. FGsOpp. NoOpp. RZOpponentRed ZoneTDsFGsMissedScoreScore %North Carolina66000100.0	vanies massen						
Opp. In Opp. In Opp. In Opp. Opp. Opp. Opp. FGs Opp. No Opp. No Opp. RZ Opp. RZ Opp. RZ Opp. No Opp. RZ Opp. RZ <br< td=""><td>Richmond</td><td></td><td></td><td></td><td></td><td></td><td></td></br<>	Richmond						
Opp. InOpp. Opp. Opp. Opp. FGsOpp. NoOpp. RZOpponentRed ZoneTDsFGsMissedScoreScore %North Carolina66000100.0		Opi	onents i	n the R	ed-Zone		
OpponentRed ZoneTDsFGsMissedScoreScore %North Carolina66000100.0						Opp. No	Opp. RZ
New Hampshire	Opponent	Red Zone	TDs	FGs	Missed	Score	Score %
	1.1						
VMI	North Carolina						
Northeastern	North Carolina New Hampshire						
Liberty	North Carolina New Hampshire VMI						
Rhode Island	North Carolina New Hampshire VMI Northeastern						
Delaware	North Carolina New Hampshire VMI Northeastern Liberty						
Towson	North Carolina New Hampshire VMI Northeastern Liberty Rhode Island						
	North Carolina New Hampshire VMI Northeastern Liberty Rhode Island Delaware Towson						
	North Carolina New Hampshire VMI Northeastern Liberty Rhode Island Delaware Towson Villanova						
Richmond	North Carolina New Hampshire VMI Northeastern Liberty Rhode Island Delaware Towson Villanova James Madison						

### 2004 WILLIAM AND MARY GAME-BY-GAME RESULTS

#### **UNC 49, W&M 38**

CHAPEL HILL, NC (9/4/04) -- Despite career days from Lang Campbell and Josh Lustig and four first-half turnovers, the Tar Heels used three fourth-quarter TDs from Ronnie McGill to rally past the Tribe, 49-38, at Kenan Stadium.

Campbell had the Divison I-A North Carolina defense on its "heels" most of the afternoon, throwing for a career-high 322 yards and two TDs, including a 46-yard strike to Lustig to open the scoring. Lustig hauled in a career-best 112 yards on six catches. Campbell added a pair of rushing TDs in the first half and Greg Kuehn booted a 21-yard FG as time expired, as the Tribe built a 10-point halftime lead.

Stephen Cason and Alan Wheeling each forced a fumble in the first half, Travis McLaurin recovered two fumbles in the first half, including one he returned 33 yards and Wade Harrell returned his third-career interception 37 yards to set up Keuhn's FG, as W&M forced four turnovers in a game for the first time since 2002 (IU). James Miller, who also recovered a fumble, led the Tribe with 15 tackles.

Dominique Thompson, a NC native, caught six passes for 83 yards and a TD, while **Jon** Smith added a 2-yard TD run.

	1	2	3	4	Final
William and Mary	14	10	7	7	38
North Carolina	7	7	14	21	49

Scori	ng Summ	ary	
Qtr	Team	Score	Time
1st	W&M	Lustig 46 pass from Campbell (Kuehn kick)	12:29
	UNC	Lewis 12 run (Barth kick)	6:46
	W&M	Campbell 5 run (Kuehn kick)	0:50
2nd	UNC	Scott 8 run (Barth kick)	13:07
	W&M	Campbell 1 run (Kuehn kick)	7:35
	W&M	FG Kuehn 21	0:00
3rd	UNC	Bowman 19 pass from Durant (Barth kick)	11:49
	W&M	Smith 2 run (Kuehn kick)	7:27
	UNC	Mitchell 29 pass from Durant (Barth kick)	1:50
4th	UNC	McGill 4 run (Barth kick)	13:32
	UNC	McGill 10 run (Barth kick)	11:05
	UNC	McGill 7 run (Barth kick)	6:57
	W&M	Thompson 6 pass from Campbell (Kuehn kick)	0:00

	W&M	UNC
First Downs	21	23
Rushes - Yards	31-120	45-341
Att-Cmp-Int	41-23-0	24-14-1
Pass Yards	322	234
Total Offense	442	575
Total Plays	72	69
Fumbles - Lost	0-0	3-3
3rd Down Conv.	5-16	10-12
Penalties - Yards	5-45	3-20
Sacks by - Yards	1-1	0-0
Time of Possession	31:41	28:19
Rushing		

**W&M:** Brooks 9-45, Campbell 6-35 (2 TD), Smith 9-24 (TD), Thompson 1-13, Parrott 1-4, McLaurin 5-1. UNC: McGill 13-137 (3 TD), Lewis 15-125 (TD), Scott 11-76 (TD), Durant 6-13.

Passing W&M: Campbell 23-41-0 322 (2 TD).

UNC: Durant 14-24-1 234 (2 TD)

Receiving W&M: Lustig 6-112 (TD), Thompson 6-83 (TD), Nicholas 4-48, Pitts 2-28, Bratton 1-18, McLaurin 1-12, Brooks

1-10, Trinkle 1-6, Parrott 1-5. UNC: Bowman 6-61 (TD), Phillips 3-65, Holley 2-35, Pollock 1-38, Mitchell 1-29 (TD), Hedgecock 1-6.

Defense

W&M: Miller 15 (8 solo, FR, BrUp), Tra. McLaurin 7 (2 FR), Cason 6 (FF, BrUp), Nickell 6 (2 TFL), O'Connor 3 (0.5 sack, 2 QH), Watson 3 (0.5 sack), Harrell (INT). **Attendance:** 43,500

## WILLIAM AND MARY FOOTBALL HONORS CANDIDATES

#### LANG CAMPBELL

QB, Senior Winchester, VA / Handley

Campbell, an All-American candidate, was a third team all-conference performer in 2003 and was named to the preseason First Team All-Atlantic 10 squad this year. Campbell earned A-10 Offensive Player of the Week honors for his efforts at UNC, where he completed 23 of 41 passes for a career-high 322 yards and two TD passes. In addition, Campbell added a pair of rushing TDs and was the Tribe's second-leading rusher with 35 yards on six carries.

Campbell's 2004 Statistics

Att-Comp-Int Pct Yds TD Lng Avg/G Eff
41-23-0 .561 322 2 46 322.0 138.2

#### **GREG KUEHN**

PK, Junior Potomac Falls, VA / Potomac Falls

Kuehn is a two-time all-conference performer and has led the Tribe in scoring in each of the last two seasons. A preseason Second Team All-Atlantic 10 selection, Kuehn connected on a 21-yard field goal at UNC as time expired in the first half and missed a long-distance attempt from 49 yards. He also nailed all five of his PAT attempts against the Tar Heels.

 Kuehn's 2004 Statistics

 FGM
 FGA
 Pct
 Lng
 XPM
 XMA
 Pts

 1
 2
 .500
 21
 5
 5
 8

#### PATRICK MULLOY

OL, Junior West Chester, PA / Salesianum

Mulloy has started most of the last two seasons and will anchor the offensive line at the center position. One of the top returning blockers in the league, Mulloy is the team's strongest lineman with 440 lb. bench press. After missing the first three games of 2003, Mulloy returned to start the final seven and played a major role in the offense's late-season surge. Mulloy, along with the rest of the offensive line, had a solid effort at UNC against a bigger Tar Hell defensive front, as the W&M o-line did not allow a sack.

#### TRAVIS McCLAURIN

LB, Junior Wilmington, DE / Thomas McKean

McLaurin was a Third Team All-Atlantic 10 performer in 2003 after recording 120 total tackles, which ranked second on the team. A preseason first team all-conference selection, McLaurin was the Tribe's second-leading tackler at UNC, making seven stops. He also recovered two Tar Heel fumbles, including one he returned 33 yards to set up a Tribe TD.

 UA
 AT
 TT
 TFL/Yds
 TPG
 Sacks
 FR
 Int

 5
 2
 7
 0/0
 7.0
 0.0
 2
 0

#### ADAM O'CONNOR

DL, Junior Greensboro, NC / Ragsdale

O'Connor was a standout performer last fall in his first season as a starter for the Tribe and is an all-conference candidate entering the 2004 campaign. An excellent pass rusher, O'Connor, along with teammate Jonas Watson, recorded the Tribe's first sack of the 2004 season at UNC. He put forth a tremendous effort at UNC, which included another tacklefor-loss and two quarterback hurries.

 O'Comor's 2004 Statistics

 UA
 AT
 TT
 TFL/Yds
 Sacks/Yds
 QBH
 FF

 2
 1
 3
 1.5/-3
 0.5/-1
 2
 0

#### MATTHEW WITHAM

OL, Senior Newark, DE / Tatnall School

Witham is the Tribe's biggest offensive lineman and has started every game over the last two seasons (21). He participated in 605 snaps in 2003, the most on the offensive line. Witham was named the coaching staff's offensive player of the week for his efforts in the 59-21 win over Richmond in the season finale. Witham and the rest of the offensive line were key components of Campbell's outstanding performance at UNC.

#### ADAM BRATTON

TE, Junior Montoursville, PA / Montoursville

Bratton was named to the preseason first team all-conference squad and is poised for a breakout season after a solid spring game and off-season workouts. He caught seven passes for 77 yards in 2003. At UNC, Bratton got off on the right foot, catching one pass for 18 yards.

 Bratton's 2004 Statistics

 Rec
 Yds
 Avg
 Lng
 TD

 1
 18
 18.0
 18
 0

#### JON SMITH


RB, Senior Cincinnati, OH / Country Day

Smith looks to return to his all-conference form after struggling with injuries most of last season. A Third-Team All-Atlantic 10 choice in 2002, Smith ran for 22 yards on nine carries at UNC and now needs just 341 yards to crack the top ten list of all-time rushing yards in W&M history. Smith logged a 2-yard TD run at UNC, which led to a 31-28 Tribe advantage after three quarters.

 Smith's 2004 Statistics

 Att
 Yds
 Avg
 TD
 Lng
 Rec
 Yds
 Avg
 TD

 9
 24
 2.4
 1
 6
 0
 0
 0.0
 0



## QUARTERBACK CLUB PLAYERS OF THE WEEK

For the Week of: Sept. 4, at NORTH CAROLINA

#### **OFFENSE**

LANG CAMPBELL, Sr., QB




Campbell threw for a career-high 322 yards and two TD passes against UNC, completing 23 of 41 attempts. He added a pair of rushing scores and was the Tribe's second-leading rusher with 35 yards. Campbell became the first W&M QB to pass and run for two TDs since David Corley did it in 2001.

#### **Previous Winners:**

North Carolina - Sept. 4 Lang Campbell, Sr., Quarterback 23-41-0, 322 yds, 2 TD; 6 att., 35 yds, 2 TD

#### **DEFENSE**

JAMES MILLER, Jr., S




Miller led the Tribe defense against UNC with a career-best 15 tackles, including eight solo stops. In addition, Miller recovered a fumble late in the first quarter on the W&M 1-yard line and added a pass break-up later in the game.

#### **Previous Winners:**

North Carolina - Sept. 4 James Milller, Jr. S 15 TT, 8 UT, FR, BrUP

#### SPECIAL TEAMS

JOSH LUSTIG, Sr., WR/KR



Lustig returned six kickoffs for 135 yards , averaging 22.5 yards per return. In addition to his duties as a kick returner, Lustig was the Tribe's top receiver at UNC, pulling in six catches for a career-high 112 yards and one TD. Lustig compiled 247 all-purpose yards against the Tar Heels.

#### **Previous Winners:**

North Carolina - Sept. 4 Josh Lusitg, Sr. WR/KR 6 ret., 135 yds, 22.5 avg; 6 rec., 112 yds, TD

## 2004 William and Mary Football William & Mary Overall Team Statistics (as of Sep 13, 2004) All games

TEAM STATISTICS				WM		OPP
SCORING				38		49
Points Per Game				.0		49.0
FIRST DOWNS				21		23
Rushing				5		14
Passing				16		8
Penalty				0		1
RUSHING YARDAGE			1	.20		341
Yards gained rushing	• • • •		1	24		351
Yards lost rushing	• • • • •			4		10
Rushing Attempts	• • • • •			31		45
Average Per Rush	• • • •		3	.9		7.6
Average Per Game			120	.0		341.0
TDs Rushing	• • • •			3		5
PASSING YARDAGE			3	22		234
Att-Comp-Int			41-23	<b>3</b> –0		24-14-1
Average Per Pass	• • • •		7	.9		9.8
Average Per Catch			14	.0		16.7
Average Per Game			322	.0		234.0
TDs Passing				2		2
TOTAL OFFENSE	• • • • •		4	42		575
Total Plays	• • • • •			72		69
Average Per Play	• • • • •		6	.1		8.3
Average Per Game	• • • • •		442	.0		575.0
KICK RETURNS: #-YARDS	• • • •		6-1	.35		5-50
PUNT RETURNS: #-YARDS	• • • •		0	-0		7-63
INT RETURNS: #-YARDS				37		0-0
KICK RETURN AVERAGE	• • • • •			.5		10.0
PUNT RETURN AVERAGE	• • • • •			.0		9.0
INT RETURN AVERAGE				.0		0.0
FUMBLES-LOST			_	0–0		3-3
PENALTIES-YARDS			_	45		3-20
Average Per Game				.0		20.0
PUNTS-YARDS			7-2			2-84
Average Per Punt			_	.9		42.0
Net punt average				.9		42.0
TIME OF POSSESSION/GAME			31:			28:19
3RD-DOWN CONVERSIONS				16		10/12
3rd-Down Pct				1%		83%
4TH-DOWN CONVERSIONS				/2		0/0
4th-Down Pct				%0 2		0%
SACKS BY-YARDS			1	2		0-0
MISC YARDS				33		0
TOUCHDOWNS SCORED			-	5 -2		7 0-0
FIELD GOALS-ATTEMPTS				<u>-</u> 2		7-7
PAT-ATTEMPTSATTENDANCE			3	0 0		43500
Games/Avg Per Game			0	/0		1/43500
Neutral Site Games			U	, 0	•	0/0
TOUCTAL DICE Games	- • • • •					0,0
SCORE BY QUARTERS 1st	2nd	3rd	4th		Total	
William & Mary 14	10	7	7	-	38	
Opponents 7	7	14	21	-	49	

#### 2004 William and Mary Football William & Mary Overall Individual Statistics (as of Sep 13, 2004) All games

RUSHING				Loss		_		_	_			PUNT RETURNS		Yds	-		Long
Elijah Brooks												Total					0
Lang Campbell	1	6	35	0	35	5.8	2	13	35	.0		Opponents	7	63	9.0	0	21
Jon Smith	1	9	24	2	22	2.4	. 1	6	22	.0							
Domin. Thompson	1	1	13	0	13	13.0	0	13	13	.0		INTERCEPTIONS	No.	Yds	Avg	TD	Long
Levince Parrott	1	1	4	0	4	4.0	0	4	4	.0							
Trevor Mclaurin	1	5	3	2	1	0.2	0	3	1	.0		Wade Harrell	1	37	37.0	0	37
Total	1	31	124	4	120	3.9	3	13	120	.0		Total	1	37	37.0	0	37
Opponents	1	45	351	10	341	7.6	5	49	341	.0		Opponents	0	0	0.0	0	0
PASSING	GP	Eff	ic A	tt-Cmp	-Int	Pct	Yds	TD	Lng	Avg/G		KICK RETURNS	No.	Yds	Avg	TD	Long
Lang Campbell	1	138.	.17	41-23	-0	56.1	. 322	2 2	46	322.0		Josh Lustig	6	135	22.5	0	32
Total	1	138.	.17	41-23	-0	56.1	. 322	2 2	46	322.0		Total	6	135	22.5	0	32
Opponents	1	159.	40	24-14	-1	58.3	234	1 2	38	234.0		Opponents	5	50	10.0	0	32
RECEIVING	GP	No.	Yds	Avg	TD	Long	Avg/0	3				FUMBLE RETURNS	No.	Yds	Avg	TD	Long
								-									
Josh Lustig	1	6	112	18.7	1	46	112.0	)				Travis Mclaurin	1	33	33.0	0	33
Domin. Thompson	1	6	83	13.8	1	24	83.0	)				Total	1	33	33.0	0	33
Joe Nicholas	1	4	48	12.0	0	19	48.0	)				Opponents	0	0	0.0	0	0
John Pitts	1	2	28	14.0	0	16	28.0	)									
Adam Bratton	1	1	18	18.0	0	18	18.0	)									
Trevor Mclaurin	1	1	12	12.0	0	12	12.0	)									
Elijah Brooks	1	1	10	10.0	0	10	10.0	)									
Matt Trinkle	1	1	6	6.0	0	6	6.0	)									
Levince Parrott	1	1	5	5.0	0	5	5.0	)									
Total	1	23	322	14.0	2	46	322.0	)									
Opponents	1	14	234	16.7	2	38	234.0	)									

#### 2004 William and Mary Football William & Mary Overall Individual Statistics (as of Sep 13, 2004) All games

SCORING									Points		TOTAL OFFENSE		-					-	
Lang Campbell											Lang Campbell							57.0	
Greg Kuehn	0	1-2	5-5	0-0	0	0-0	0	0	8		Elijah Brooks	1	9	45	0	45	5 4	45.0	
Jon Smith	1	0-0	0-0	0-0	0	0-0	0	0	6		Jon Smith	1	9	22	0	22	2 :	22.0	
Domin. Thompson	1	0-0	0-0	0-0	0	0-0	0	0	6		Domin. Thompson	1	1	13	0	13	3 :	13.0	
Josh Lustig	1	0-0	0-0	0-0	0	0-0	0	0	6		Levince Parrott	1	1	4	0	4	4	4.0	
Total	5	1-2	5-5	0-0	0	0-0	0	0	38		Trevor Mclaurin	1	5	1	0	1	1	1.0	
Opponents	7	0-0	7-7	0-0	0	0-0	0	0	49		Total	1	72	120	322	442	2 4	42.0	
											Opponents	1	69	341	234	575	5 5'	75.0	
HIELD GOVE	EGV.	EGI	D=+ 01	10.00	. 20	20. 20	40	40.5	·0 00 T = T	D11-	PUNTING				-	-			20 в
FIELD GOALS	FGM-	FGA	Pct 01	-19 20	-29	30-39	40-	49 5	60-99 Lg I	Blk									
											Mike Mesi	 6	230	38.	.3	 44 (	 )	0	0
											Mike Mesi Team	 6 1	230 0	38.	.3 4	44 ( 0 (	 o o	0 0	0 0
Greg Kuehn	1-	2 5	0.0 0	-0 1	-1	0-0	0-	 1			Mike Mesi Team Total	6 1 7	230 0 230	38. 0. 32.	.3	44 ( 0 (	 o o	0 0 0	0 0 0
Greg Kuehn	1-	 2 5 Will	0.0 0	 -0 1 Mary	-1	0-0 OPF	0-:	 1 TS			Mike Mesi Team	6 1 7	230 0 230	38. 0. 32.	.3	44 ( 0 (	 o o	0 0 0	0 0 0
Greg Kuehn FG SEQUENCE	1-	2 5 Will	0.0 0	 -0 1 Mary	-1	0-0 OPF	0-:	 1 TS			Mike Mesi Team Total	6 1 7 2	230 0 230 84	38. 0. 32. 42.	.3 4	 44 ( 0 ( 44 (	 o o o	0 0 0	0 0 0
Greg Kuehn FG SEQUENCE	1-	2 5 Will	0.0 0	 -0 1 Mary	-1	0-0 OPF	0-:	 1 TS			Mike Mesi Team Total Opponents	6 1 7 2	230 0 230 84 Yds	38. 0. 32. 42.	.3 4 .0 .9 4	144 (0 (444 (444 (444 (444 (444 (444 (44	 0 0 0 0	0 0 0	0 0 0
Greg Kuehn  FG SEQUENCE  North Carolina	1-	2 5 Will 49,(	0.0 0 iam & 1	 -0 1 Mary	1	0-0 OPF	0-: ONEN	 1 TS 	0-0 21		Mike Mesi Team Total Opponents	6 1 7 2 No.	230 0 230 84 Yds	38. 0. 32. 42.	.3 4 .0 .9 4 .0 4	44 ( 0 ( 444 ( 444 (	) ) ) )	0 0 0	0 0 0
Greg Kuehn FG SEQUENCE	1-	2 5 Will 49,(	0.0 0 iam & 1	 -0 1 Mary	1	0-0 OPF	0-: ONEN	 1 TS 	0-0 21		Mike Mesi Team Total Opponents	6 1 7 2 No.	230 0 230 84 Yds	38. 0. 32. 42.	.3 4 .0 .9 4 .0 4	144 (0 (1444 (144) (1444 (1444 (1444 (1444 (1444 (1444 (1444 (1444 (1444 (144) (1444 (1444 (144) (144) (144) (144) (144) (144) (144) (144) (144)	 ) ) ) 3	0 0 0	0 0 0

#### 2004 William and Mary Football William & Mary Overall Individual Statistics (as of Sep 13, 2004) All games

ALL PURPOSE	G	Rush	Rec	PR	KOR	IR	Tot	Avg/G
Josh Lustig	1	0	112	0	135	0	247	247.0
Domin. Thompson	1	13	83	0	0	0	96	96.0
Elijah Brooks	1	45	10	0	0	0	55	55.0
Joe Nicholas	1	0	48	0	0	0	48	48.0
Wade Harrell	1	0	0	0	0	37	37	37.0
Lang Campbell	1	35	0	0	0	0	35	35.0
John Pitts	1	0	28	0	0	0	28	28.0
Jon Smith	1	22	0	0	0	0	22	22.0
Adam Bratton	1	0	18	0	0	0	18	18.0
Trevor Mclaurin	1	1	12	0	0	0	13	13.0
Levince Parrott	1	4	5	0	0	0	9	9.0
Matt Trinkle	1	0	6	0	0	0	6	6.0
Total	1	120	322	0	135	37	614	614.0
Opponents	1	341	234	63	50	0	688	688.0

## 2004 William and Mary Football William & Mary Overall Defensive Statistics (as of Sep 13, 2004) All games

			т	ackles		-Sacks-	Pass	Def-		-Fumble	s-	Blkd	
DEFENSIVE LEADERS	GΡ	Solo	Ast	Total	TFL/Yds	No-Yds	Int-Yds	BrUp	QBH	Rcv-Yds	FF	Kick	Saf
21 James Miller	1	 8	7	11.5		•	•	1		1-0	•		
52 Travis Mclaurin	1	5	2	6.0	•	•				2-33			
22 Stephen Cason	1	5	1	5.5	•	•		1			1		
55 Ryan Nickell	1	3	3	4.5	2.5-4	•							
4 Leonard Muldrow	1	2	4	4.0	•	•							
8 Alan Wheeling	1	3		3.0	•	•					1		
34 Thad Wheeler	1	2	2	3.0	•	•							
35 Jonathan Shaw	1	2	2	3.0	•	•							
5 Craig Patterson	1	1	3	2.5	•	•							
97 Adam O'Connor	1	2	1	2.5	1.5-3	0.5-1			2				
54 Chris Ndubueze	1	1	2	2.0	•	•							
39 T J. O'Neill	1	1	2	2.0	•	•							
93 Jonas Watson	1	1	2	2.0	1.5-2	0.5-1				•			
24 Richard Riley	1	1		1.0		•				•			
29 Zachary Stout	1	1		1.0		•				•			
26 Levince Parrott	1	1		1.0		•				•			
38 David Page	1	1		1.0		•				•			
58 Larry Pendleton	1	1		1.0		•				•			
96 Justin Kelly	1		2	1.0		•				•			
99 Mike Mccarthy	1	1		1.0		•				•			
94 Josh Wright	1		1	0.5	0.5-1	•				•			
19 John Pitts	1		1	0.5		•				•			
95 Jerome Griffin	1		1	0.5		•				•			
3 Domin. Thompson	1		1	0.5		•				•			
40 Adam Bratton	1		1	0.5		•				•			
51 Wade Harrell	1					•	1-37			•			
Total	1	42	38	61.0	6-10	1-2	1-37	2	2	3-33	2		
Opponents	1	37	36	55.0	2-4	0-0	•	3	10	•	•	1	•