

GAME 4 - SATURDAY, OCTOBER 2 - 1:00 P.M.

WILLIAM AND MARY TRIBE (2-1, 1-0) VS.

Date	Opponent	Score/Time
Sept. 4	at North Carolina	L, 38-49
Sept. 18	*at #10 New Hampshire	W, 9-7
Sept. 25	VMI	W, 42-6
Oct. 2	*#16 NORTHEASTERN	1:00 p.m.
Oct. 9	at Liberty	7:00 p.m.
Oct. 16	*RHODE ISLAND	1:00 p.m.
Oct. 23	*at Delaware	1:00 p.m.
Oct. 30	*at Towson	6:00 p.m.
Nov. 6	*VILLANOVA	1:00 p.m.
Nov. 13	*at James Madison	12:00 p.m.
Nov. 20	*RICHMOND	1:00 p.m.
*A-10 cor	ference game	-

" 1			
Η	USKIES	(2-1,	1-0)
Date	Opponent	Sco	ore/Time
Sept. 4	Cheyney		W, 71-0
Sept. 11	at Navy		L, 24-28

#16 NORTHEASTERN

Sept. 4	Cheyney	W, /1-0
Sept. 11	at Navy	L, 24-28
Sept. 25	*at Towson	W, 27-3
Oct. 2	*at William & Mary	1 p.m.
Oct. 9	*Villanova	12:30 p.m.
Oct. 16	at Harvard	1 p.m.
Oct. 23	*at Maine	12 p.m.
Oct. 30	*New Hampshire	12:30 p.m.
Nov. 6	*Massachusetts	12:30 p.m.
Nov. 13	*at Hofstra	3:30 p.m.
Nov. 20	*Rhode Island	12:30 p.m.
*Atlantic	10 conference game	

HEAD COACHES

 Jimmye Laycock (W&M, 1970)

 W&M Record
 161-111-2 (25th year)

 Career Record
 161-111-2 (25th year)

 vs. NU
 8-2

Rocky Hager (Minot State, 1974)NU Record2-1 (1st year)Career Record93-26-1 (11th year)vs. W&M0-0

GAME DAY INFORMATION

#16 NORTHEASTERN (2-1, 1-0 A10) AT WILLIAM AND MARY (2-1, 1-0 A10) Kickoff - 1:00 p.m., Saturday, October 2

Site - Zable Stadium at Cary Field, Williamsburg, VA (cap. 13,279, natural grass) **On The Air** - The Tribe Football Radio Network will broadcast today's game across the Commonwealth of Virginia. The veteran broadcast duo of Jay Colley (play-by-play) and Bob Sheeran (color) will call the action. For a complete listing of the Tribe Football Radio Network, see page 7.

All-Time Series - W&M leads the series 8-2.

Last Meeting - Northeastern won, 48-14, on Sept. 20, 2003, in Boston.

MEDIA CONTACTS

W&M Sports Information

SID - Pete Clawson **Phone** - (757) 221-3369 **Email** - pmclaw@wm.edu **Fax** - (757) 221-3412 **Web** - www.TribeAthletics.com

NU SPORTS INFORMATION

SID - Mickey Brown Phone - (617) 373-4154 Email - brown@gonu.com Fax - (617) 373-3152 Web - www.GoNU.com

FIRST AND 10

William and Mary and 16th-ranked Northeastern meet Saturday in an Atlantic 10 conference game at Zable Stadium. It is the 11th all-time meeting between the schools, with W&M leading the series 8-2. The Tribe has won two-straight and is coming off a 42-6 victory over VMI at home last weekend, while the Huskies opened their A10 slate with a 27-3 win at Towson on Saturday night. Northeastern is the second ranked opponent W&M has faced this season, after beating 10th-ranked UNH, 9-7, on Sept. 18.



Quick Slant Saturday will be the sixth meeting between NU and W&M in Williamsburg, with the Tribe having won the previous five meetings.

IN THE HUDDLE

Top Stories

All-American Candidate

With two touchdown passes against VMI, QB Lang Campbell now has 28 in 13 career starts, good for eighth place on the Tribe's all-time top 10.

Page 3, 8

Laycock's 25th Season

With a win over Northeastern Saturday, Laycock will reach 60 career conference victories in the Yankee/A10 Conference. Page 4

Atlantic 10 Update / Game Notes

See what's going on around the league and catch up on all the Tribe notes. Page 5

Tribe Club Information

Information about upcoming football tailgates sponsored by the Tribe Club and W&M Alumni Association.

Page 9

The Numbers Game

Rosters, week-by-week starters, the last time it happened, single-game highs, drive summaries, game-by-game results and season stats.

Page 11



DEPTH CHART

WILLIAM & MARY

	C.D.				0.77		C.F.		
		CD	(1	100				CD	C 0
3	Dominique I nompson				WK		•		6-0
	John Taylor	50	0-3	210	TT				6-0
	Drant Cashwar	SK DE	0-0	330					6-6
					TC				6-6
	Ryan Lumm	JK	0-3	2/0	LG				6-3
	Matt Ridjaneck	JK	6-5	265		65	Jason Khouri		6-2
					C	67	Bob McDonough		6-4
62	Graham Falbo				DC				6-0
					RG	60	Keith Ford	-	6-3
57	Brian Neely	SO	6-4	290		72	Mike Roseborough		6-3
					RT				6-3
									6-5
					TE				6-2
									6-3
					WR				5-1
27	Joe Nicholas					85	Marc Thomas		5-1
12	Lang Campbell	SR	6-3	205	QB	16	Shawn Brady	SR	6-1
10	Mike Potts	RF	6-4	215		11	Sean Cassidy	SR	6-4
2	Jon Smith	SR	6-1	220	TB	28	Anthony Riley	JR	5-8
9	Elijah Brooks	SO	5-9	205				SO	6-0
26	LeVince Parrot	SO	5-10) 215	FB	34	Keith Kent	JR	6-1
		RF	5-11	220				JR	5-1
EN	SE				DEF	TEN	SE		
		IR	6.7	275				SR	5-1
									6-0
					рт				6-2
									6-3
					NG				6-0
96	Justin Kelly				110				6-4
94	Josh Wright				DF				6-2
									6-6
									6-0
									5-1
					TIR		Liom Ezokiel		6-1
		~				25	Liam Eronk		6-1
						23	Dold Louis		6-0
							Charles Hughley		6-0
					CP		Les Okreh		5-0 5-9
24	Richard Kliey				СВ				
					GG				5-1
					88				6-1
					FG				5-1
					FS				5-1
					~				6-3
					СВ	-			5-1
38	David Page	RF	5-9	180		2	Louvans Charlot	JR	5-1
					SPE	CIA	L TEAMS		
25	Greg Kuehn	JR	6-3	200	PK	29	Miro Kesic	JR	6-1
					Р			JR	6-1
					KR			ŠO	6-0
35	Jonathan Shaw	SO	6-0	190					6-0
33	Junathan Shaw	50	0-0	190	PK	3	Quintin Mitchell	21	×.
	$\begin{array}{cccccccccccccccccccccccccccccccccccc$	 John Taylor 78 Matthew Witham 67 Brent Cochran 63 Ryan Lumm 65 Matt Ridjaneck 59 Patrick Mulloy 62 Graham Falbo 68 Cody Morris 57 Brian Neely 75 Michael Grenz 71 Brad Stewart 40 Adam Bratton or 85 Matt Trinkle 19 John Pitts, Jr. 27 Joe Nicholas 12 Lang Campbell 10 Mike Potts 2 Jon Smith 9 Elijah Brooks 26 LeVince Parrot 46 Matt Otey ENSE 97 Adam O'Connor 51 Wade Harrell 58 Larry Pendleton 77 Brian Williamson 99 Mike McCarthy 96 Justin Kelly 94 Josh Wright 93 Jonas Watson 52 Travis McLaurin 34 Thad Wheeler 54 Chris Ndubueze 39 T.J. O'Neill 55 Ryan Nickell 4 Leonard Muldrow 24 Richard Riley 22 Stephen Cason 35 Jonathan Shaw 5 Craig Patterson 21 James Miller 29 Zach Stout 8 Alan Wheeling 38 David Page CIAL TEAMS 25 Greg Kuehn 13 Mike Mesi 3 Dominique Thompson	3Dominique ThompsonSR11John TaylorSO78Matthew WithamSR67Brent CochranRF63Ryan LummJR65Matt RidjaneckJR59Patrick MulloyJR62Graham FalboRF68Cody MorrisSO57Brian NeelySO57Brian NeelySO75Michael GrenzJR71Brad StewartRF40Adam Bratton orJR85Matt TrinkleSO75MicholasRF71Brad StewartRF72Joe NicholasRF73Joe NicholasRF74Dan Pitts, Jr.SR75Join SmithSR76Filjah BrooksSO76Elijah BrooksSO76ConnorJR77Brian WilliamsonSO78Mate McCarthySR79Mike McCarthySR79Josh WrightSO70Jonas WatsonJR71Thad WheelerJR74Thad WheelerJR75Ryan NickellSO74Aland MildrowSO75Grag PattersonSR76Jonathan ShawJR77StaftersonSR78Leonard MuldrowSO79Mike MesiSR70StaftersonSR	3Dominique ThompsonSR6-111John TaylorSO6-378Matthew WithamSR6-667Brent CochranRF6-463Ryan LummJR6-365Matt RidjaneckJR6-462Graham FalboRF6-068Cody MorrisSO6-457Brian NeelySO6-457Brian NeelySO6-457Brian NeelySO6-457Brian NeelySO6-457Michael GrenzJR6-371Brad StewartRF6-340Adam Bratton orJR6-371Brad StewartRF6-372Joe NicholasRF6-373Dia NicholasRF6-374Dan SmithSR6-375Mike PottsRF6-176Elijah BrooksSO5-976LeVince ParrotSO5-1071Brian WilliamsonSO6-475Wade HarrellSR6-376Justin KellySR6-377Brian WilliamsonSO6-479Mike McCarthySR6-376Justin KellySR6-277Jonas WatsonJR6-178Chris NdubuezeJR6-174Thad WheelerJR6-175Ryan Nickell <td< td=""><td>3 Dominique Thompson SR 6-1 190 11 John Taylor SO 6-3 210 78 Matthew Witham SR 6-6 330 67 Brent Cochran RF 6-4 280 63 Ryan Lumm JR 6-3 270 65 Matt Ridjaneck JR 6-5 265 59 Patrick Mulloy JR 6-4 300 62 Graham Falbo RF 6-0 240 68 Cody Morris SO 6-4 285 57 Brian Neely SO 6-4 280 71 Brad Stewart RF 6-3 282 71 Brad Stewart RF 6-3 205 85 Matt Trinkle SO 6-5 249 19 John Pitts, Jr. SR 6-3 205 12 Lang Campbell SR 6-1 220 9 Elijah Brooks SO 5-9 205 26 LeVince Parrot SO 5-1</td><td>3 Dominique Thompson SR 6-1 190 WR 11 John Taylor SO $6-3$ 210 78 Matthew Witham SR $6-6$ 330 LT 78 Matthew Witham SR $6-6$ 330 LT 67 Brent Cochran RF $6-4$ 280 63 63 270 LG 63 Ryan Lumm JR $6-3$ 270 LG 63 270 LG 65 Matt Ridjaneck JR $6-4$ 300 C 63 copy C 62 Graham Falbo RF $6-0$ 240 64 290 7 7 michael Grenz JR $6-3$ 282 RT 71 Brad Stewart RF $6-3$ 205 Matt Trinkle SO $6-5$ 249 19 John Pitts, Jr. SR $6-3$ 205 QB 10 Mike Potts RF $6-1$ 215 21 Lang Campbell SR $6-1$ 220 TB 9 Elijah Brooks SO</td><td>3 Dominique Thompson SR 6-1 190 WR 5 11 John Taylor SO 6-3 210 87 78 Matthew Witham SR 6-6 330 IJT 76 78 Matthew Witham SR 6-6 330 IJT 70 78 Matthew Witham JR 6-3 270 IJT 76 63 Ryan Lumm JR 6-3 270 IJG 75 65 Patrick Mulloy JR 6-4 300 C 67 75 Michael Grenz JR 6-3 282 RT 72 71 Brad Stewart RF 6-3 280 TE 83 85 Matt Trinkle SO 6-4 215 WR 3 71 Brad Stewart RF 6-3 205 QB 16 10 Mike Potts RF 6-4 215 TE 83 27 Joe Nicholas RF 6-4 215 TE 84</td><td>3Dominique Thompson SR6-1190WR 5Quintin Mitchell11John TaylorSO6-33087Pat Graham11John TaylorSO6-321087Pat Graham1770Matthew WithamSR6-633076Tim Avery16Stanon KhouriJason Khouri1770Adam Bourget1665Adam BrattonJR6-322072Mike Roseborough17Brad StewartRF6-328072Mike Roseborough18Bratton orJR6-425086Keith Pord19John Pitts, Jr.SR6-320585Marc Thomas19John Pitts, Jr.SR6-320585Marc Thomas10Mike PottsSR6-421011Sean Casidy11John Pitts, Jr.SR6-320585Marc Thomas10Mike PottsSR6-421011Sean Casidy11John SmithSR6-122018Shawn Brady10Mike PottsSR6-122018Shawn Gyles12Lang CampbellSR6-7275183Ateith Kent20John SmithSR6-122011Sean Casidy12Jon SmithSR6-122018Sam Chony Riley21John WildimsonSO6-4250<</td><td>3Dominique Thompson SR6-1190WRSQuintin MitchellSR11John TaylorSO6-321087Pat GrahamJR78Matthew WithamSR6-630177Ryan GibbonsJR67Brent CochranRF6-428076Tim AverySO63Ryan LummJR6-3270IG75Adam BourgetSR59Patrick MulloyJR6-428076Tim AverySO64Cody MorrisSO6-428072Mike RoseboroughJR75Michael GrenzJR6-3282RT2Mike RoseboroughJR71Brad StewartRF6-328072Mike RoseboroughJR71Brad StewartRF6-321585Keith MotleySR71John Pitts, Jr.SR6-321585Mat TimkleSO72Join NithSR6-122085Mat ChomaasSO73Joa SmithSR6-7275B34Keith MotleySR74Matt OteyRF5-112207833Bobby FrenchJR74Jos MilliamsonSN6-727556Andre TaylorSR85Matt TimkleSR6-324079SAAnthony RileyJR7Jos MilliamsonSN</td></td<>	3 Dominique Thompson SR 6-1 190 11 John Taylor SO 6-3 210 78 Matthew Witham SR 6-6 330 67 Brent Cochran RF 6-4 280 63 Ryan Lumm JR 6-3 270 65 Matt Ridjaneck JR 6-5 265 59 Patrick Mulloy JR 6-4 300 62 Graham Falbo RF 6-0 240 68 Cody Morris SO 6-4 285 57 Brian Neely SO 6-4 280 71 Brad Stewart RF 6-3 282 71 Brad Stewart RF 6-3 205 85 Matt Trinkle SO 6-5 249 19 John Pitts, Jr. SR 6-3 205 12 Lang Campbell SR 6-1 220 9 Elijah Brooks SO 5-9 205 26 LeVince Parrot SO 5-1	3 Dominique Thompson SR 6-1 190 WR 11 John Taylor SO $6-3$ 210 78 Matthew Witham SR $6-6$ 330 LT 78 Matthew Witham SR $6-6$ 330 LT 67 Brent Cochran RF $6-4$ 280 63 63 270 LG 63 Ryan Lumm JR $6-3$ 270 LG 63 270 LG 65 Matt Ridjaneck JR $6-4$ 300 C 63 copy C 62 Graham Falbo RF $6-0$ 240 64 290 7 7 michael Grenz JR $6-3$ 282 RT 71 Brad Stewart RF $6-3$ 205 Matt Trinkle SO $6-5$ 249 19 John Pitts, Jr. SR $6-3$ 205 QB 10 Mike Potts RF $6-1$ 215 21 Lang Campbell SR $6-1$ 220 TB 9 Elijah Brooks SO	3 Dominique Thompson SR 6-1 190 WR 5 11 John Taylor SO 6-3 210 87 78 Matthew Witham SR 6-6 330 IJT 76 78 Matthew Witham SR 6-6 330 IJT 70 78 Matthew Witham JR 6-3 270 IJT 76 63 Ryan Lumm JR 6-3 270 IJG 75 65 Patrick Mulloy JR 6-4 300 C 67 75 Michael Grenz JR 6-3 282 RT 72 71 Brad Stewart RF 6-3 280 TE 83 85 Matt Trinkle SO 6-4 215 WR 3 71 Brad Stewart RF 6-3 205 QB 16 10 Mike Potts RF 6-4 215 TE 83 27 Joe Nicholas RF 6-4 215 TE 84	3Dominique Thompson SR6-1190WR 5Quintin Mitchell11John TaylorSO6-33087Pat Graham11John TaylorSO6-321087Pat Graham1770Matthew WithamSR6-633076Tim Avery16Stanon KhouriJason Khouri1770Adam Bourget1665Adam BrattonJR6-322072Mike Roseborough17Brad StewartRF6-328072Mike Roseborough18Bratton orJR6-425086Keith Pord19John Pitts, Jr.SR6-320585Marc Thomas19John Pitts, Jr.SR6-320585Marc Thomas10Mike PottsSR6-421011Sean Casidy11John Pitts, Jr.SR6-320585Marc Thomas10Mike PottsSR6-421011Sean Casidy11John SmithSR6-122018Shawn Brady10Mike PottsSR6-122018Shawn Gyles12Lang CampbellSR6-7275183Ateith Kent20John SmithSR6-122011Sean Casidy12Jon SmithSR6-122018Sam Chony Riley21John WildimsonSO6-4250<	3Dominique Thompson SR6-1190WRSQuintin MitchellSR11John TaylorSO6-321087Pat GrahamJR78Matthew WithamSR6-630177Ryan GibbonsJR67Brent CochranRF6-428076Tim AverySO63Ryan LummJR6-3270IG75Adam BourgetSR59Patrick MulloyJR6-428076Tim AverySO64Cody MorrisSO6-428072Mike RoseboroughJR75Michael GrenzJR6-3282RT2Mike RoseboroughJR71Brad StewartRF6-328072Mike RoseboroughJR71Brad StewartRF6-321585Keith MotleySR71John Pitts, Jr.SR6-321585Mat TimkleSO72Join NithSR6-122085Mat ChomaasSO73Joa SmithSR6-7275B34Keith MotleySR74Matt OteyRF5-112207833Bobby FrenchJR74Jos MilliamsonSN6-727556Andre TaylorSR85Matt TimkleSR6-324079SAAnthony RileyJR7Jos MilliamsonSN

College of William and Mary Team Information

Boone

Home: 2-2

Away: 3-3

QUICK FACTS

Captains: Lang Campbell, Wade Harrell Offensive Formation: Pro-style Defensive Formation: Multiple 4-3 Lettermen Ret./Lost: 34/8 Off. Starters Ret./Lost: 8/3 Def. Starters Ret./Lost: 8/3 Spec. Starters Ret./Lost: 2/0

FOOTBALL INFO First Season: 1893 All-Time Record: 486-482-41 Stadium: Zable Stadium (13,270, natural grass) All-Time Home Record: 179-101-6 Bowl/Playoff Appearances: 11 (6 in D I-AA) Bowl/Playoff Record: 6-7 (2-6 in D I-AA) Conference: Atlantic 10

Head Coach Jimmye Laycock (W&M, 1970) (See page 4)

#16 NORTHEASTERN 183 190 325 315 300 245 266 255 335 320 320 280 235 260 1 170 1 1 8 9 195 222 180 180 235

1 1 9 0 1 245 225 265 300 297 230 237 230 220 1 2 2 3 245 215 230 190 199 0 185 205 0 195 0 180 200 0 1 9 1 0 185 215 215 180 6-0 183



HOW THEY LINE UP

CATEGORY	W&M (A10)	NU (A10)
Games Played	3	3
Scoring Offense	29.7 (T-4th)	40.7 (2nd)
Rushing Offense	113.7 (9th)	207.3 (2nd)
Pass AttCmp	87-49 (8th)	60-40 (9th)
Had Intercepted	0 (1st)	3 (T-5th)
Completion %	56.3 (6th)	66.7 (2nd)
Passing Offense	225.7 (4th)	205.0 (5th)
Total Offense /game	339.5 (6th)	412.3 (3rd)
Turnover Margin	2.00 (1st)	1.33 (T-2nd)
3rd Down Efficiency	42.0 (5th)	55.3 (1st)
Scoring Defense	20.7 (9th)	10.3 (1st)
Rushing Defense	171.0 (11th)	125.3 (7th)
Passing Defense	161.7 (6th)	83.3 (1st)
Total Defense	332.7 (9th)	208.7 (2nd)

TEAM LEADERS

WILLIAM AND MARY

Rushing - Smith (47 att., 137 yds, 3 TD, 2.9 avg.) Passing - Campbell (45-79, 630 yds, 4 TD, 0 INT) **Receiving -** Thompson (13 rec., 204 yds, 2 TD) Punt Ret. - Shaw (6 ret., 36 yds, 6.0 avg.) Kick Ret. - Lustig (6 for 135 yds, 22.5 avg.) Kicking - Kuehn (4-5 FG, long 35; 11-11 PAT) Punting - Mesi (38.4 avg., 64 long, 2 inside 20) Tackles - Miller (24 total, 13 solo) Sacks - O'Connor (1.5 for 9 yds), Watson (1.5-15) **TFL** - Watson (3.5 for 18 vards) INT - Nickell (2 for 0 yards) Pass Brks - Miller (2)

Northeastern

Rushing - Riley (36 att., 241 yds, TD, 6.7 avg.) Passing - Brady (36-53, 500 yds, 3 TD, 3 INT) Receiving - Parks (12 rec., 222 yds, 18.5 avg., 4 TD) Punt Ret. - Mitchell (7 for 103 yds, 14.7 avg.) Kick Ret. - Gyles (4 for 88 yds, 22.0 avg.) Kicking - Kesic (3-3 FG, 31 long; 12-13 PAT) Punting - Kesic (36.4 avg., 47 long, 2 inside 20) Tackles - Ezekiel (29 total, 8 solo, 4 TFL) Sacks - Young (2.0 for 17 yards) TFL - Campopiano (5.0 for 24 yards) **INT -** Orah (3 for 31 yards) Pass Brks - Potter (2)

TALE OF THE TAPE TRIBE VS. HUSKIES Pos. W&M NU Pos. WR & TE 6-3/218 5-10/196 DB OF Backs 6-1/213 6-0/232 LB OL & TE 6-4/285 6-1/261 DL DL 6-4/272 6-3/297 OL & TE 5-11/203 OF Backs LB 6 - 1/229

6 - 0/183WR & TE DB 6 - 0/196* Averages reflect those of starters only.

W&M SPORTS INFORMATION **Phone:** (757) 221-3344 Fax: (757) 221-3412 Web: www.TribeAthletics.com **Director:** Pete Clawson Email: pmclaw@wm.edu Assist. Football Contact: Mark Hoskins Email: mjhosk@wm.edu

Game Four - Northeastern at William and Mary - October 2, 2004 - 1:00 p.m.

Colors: Green, Gold and Silver

President: Timothy J. Sullivan (W&M, 1966) Athletics Director: Terry Driscoll (BC, 1969)

ASSISTANT COACHES

2003 IN REVIEW

Overall Record: 5-5

A-10 Record: 4-4 (6th)

Final Ranking: None

UNIVERSITY FACTS

Founded: 1693

Enrollment: 5,560

Nickname: Tribe

Location: Williamsburg, Va.

Bob Solderitch, Zbig Kepa, Jim Pletcher, Matt

Andrews, Greg Shockley, Adam Braithwaite, Scott

McLeod, Steven Jerry, Matt McLeod, Trevor

LANG CAMPBELL

THE CAMPBELL FILE

Senior, QB, 6-3, 205 Hometown: Winchester, Va. High School: Handley Major: History and Economics Honors/Awards: Preseason honorablemention All-American by I-AA.org, preseason first-team all-conference, thirdteam all-conference in 2003, two-time academic all-conference selection (2002, 2003. A-10 Offensive Player of the Week Sept. 4.

Note of the Week: With 3,537 career total offensive yards, Campbell needs 170 total yards to crack the College's top 10 career list.

CAMPBELL'S 2003 CLIPS

Led the A-10 in passing yards per game (229.6) and pass efficiency (152.1) in 2003.
Threw for over 200 yards in each of the Tribe's final seven games last year.

• Finished '03 as the Tribe's second-leading rusher with 300 yards.

Twenty-two TD passes in '03 matched fifth-best single-season total in W&M history.
Threw at least one TD pass in all 10 games.

Campbell's Career vs. NU

Campbell has played in only one game against Northeastern, starting last season's 48-14 loss in Boston. In that game, Campbell threw for 175 and a pair of TDs on 13-for-23 passing, but was picked off twice.

vs. Northeastern - 2003 23-13-2, 175 yards (2 TDs) 4 att., 3 yards The senior from Winchester, VA emerged with a breakout season last fall and has continued to impress in his second season as a starter.

In the season-opener at UNC, Campbell threw for a career-high 322 yards, surpassing the 300-yard mark for the first time in his career. He completed 23 of 41 attempts and threw a pair of TD passes and added two rushing scores. He became the first Tribe quarterback to run and pass for two TDs in a game, since David Corley, Jr. did it in 2001.

Slowed by heavy rains and poor field conditions, Campbell was efficient at UNH, throwing for 148 yards on 11 for 23 passing and running for 42 yards on 14 attempts.

On his 23rd birthday against VMI, Campbell went 11-for-15 through the air for 160 yards and a pair of TD passes, before handing the quarterback duties over early in the second half.

For more notes on Campbell see page 5.

CAMPBELL'S 2004 CLIPS

• Thrown at least one TD pass in 12 of 13 career starts.

• Surpassed 3,000 career yards with 160 vs. VMI on Sept. 25

• Ranks 9th on the W&M career passing yards list (3,136).


• Moved into eighth place on W&M career TD pass list with 28.

• Has been intercepted only once in last 190 pass attempts, including 119-straight w/o one.

• At UNC, became first W&M QB to pass and run for two TDs since David Corley did it vs. Maine in 2001.

• Ranks third in A10 in total offense (234.0).

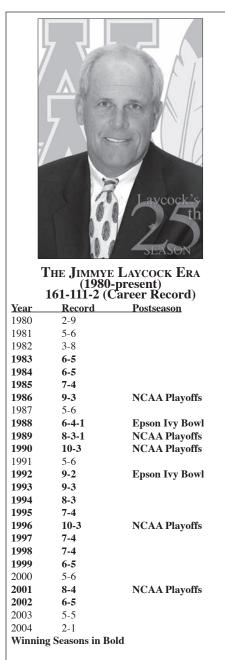
Personal: Son of Shep and Nancy Campbell... Brings a cumulative GPA of better than 3.3 into senior campaign... Enjoys playing sports, listening to music and reading in his free time... Born September 25, 1981.



Campbell's 2004 Statistics and Career Numbers Against Upcoming Opponents (^)

2004 Opponent	G/S	Att.	Cmp.	Pct.	Yards	AVG/G	TD	INT	Rushes	Yards	TD	AVG/G.
at North Carolina	Sept. 4	41	23	.561	322	322.0	2	0	6	35	2	35.0
at New Hampshire	Sept. 18	23	11	.478	148	148.0	0	0	14	42	0	42.0
VMI	Sept. 25	15	11	.733	160	160.0	2	0	4	-5	0	-5.0
NORTHEASTERN^	1/1	23	13	.565	175	175.0	2	2	4	3	0	3.0
at Liberty^	-	-	-	-	-	-	-	-	-	-	-	-
RHODE ISLAND [^]	2/1	31	20	.645	279	139.5	3	0	6	26	0	13.0
at Delaware^	1/1	37	27	.730	278	278.0	3	0	13	17	0	17.0
at Towson^	-	-	-	-	-	-	-	-	-	-	-	-
VILLANOVA^	-	-	-	-	-	-	-	-	-	-	-	-
at James Madison^	1/1	37	22	.595	258	258.0	1	0	5	35	0	35.0
RICHMOND^	2/1	30	20	.667	237	118.5	2	0	9	61	0	30.5
OVERALL CAREER												
2004	3/3	79	45	.570	630	210.0	4	0	24	72	2	24.0
2003	10/10	285	182	.639	2,296	229.6	22	7	77	300	0	30.0
2002	5/0	13	7	.538	69	13.8	1	0	5	23	1	4.6
2001	2/0	10	8	.800	141	70.5	1	0	2	6	1	3.0
TOTALS	20/13	387	242	.625	3,136	156.8	28	7	108	401	4	20.1

Game Four - Northeastern at William and Mary - October 2, 2004 - 1:00 p.m.



	Laycock at I-AA Playoffs
1986	Delaware, 17-51 (L)
1989	Furman, 10-24 (L)
1990	Massachusetts, 38-0 (W)
	Central Florida, 38-52 (L)
1993	McNeese State, 28-34 (L)
1996	Jackson State, 45-6 (W)
	Northern Iowa, 35-38 (L)
2001	Appalachian State, 27-40 (L)

Laycock vs. The Atlantic 10

Team	W	L	Т
Delaware	10	13	0
Hofstra	2	1	0
James Madison	11	12	0
Maine	5	1	0
Massachusetts	4	5	0
New Hampshire	8	2	0
Northeastern	8	2	0
Rhode Island	8	1	0
Richmond	18	6	0
Towson	1	0	0
Villanova	8	5	1

TRIBE HEAD COACH JIMMYE LAYCOCK

Silver Linings: Jimmye Laycock is in his 25th season as the Tribe's head coach. The school's all-time winningest coach, Laycock has compiled a 161-111-2 career record at W&M. He ranks fifth on the A-10 career victories lists (59), only two behind former Richmond and Massachusetts coach Jim Reid. W&M has made seven postseason appearances under Laycock and posted winning ledgers in 17 of the past 21 seasons.

Good Company: Tribe head coach Jimmye Laycock, in his 25th season on the W&M sidelines, ranks third among all current Division I-A and Division I-AA head coaches in terms of most years at their current school. The two coaches ahead of Laycock are Penn State's Joe Paterno (37 years) and Florida State's Bobby Bowden (26 years).

Quotes from Monday's A-10 Coaches Conference Call...

On the Tribe's Defensive Play against VMI.

The best thing I saw was defensively we were running to the ball and we're not having many missed assignments. We're getting to where we need to be and then our front line guys led by junior defensive end Adam O'Connor are getting a pretty good push. So we're improving and getting better and we need to keep on going.

1. What do you see out of #16 Northeastern's defense when looking at them from your of-fensive perspective?

I haven't looked at all of it yet, but they play extremely aggressively. They look like they've got guys that can run very, very well. They give you very good looks to keep you guessing. They play hard and run to the football, so that's the biggest thing that jumps out at me right now.

2. All-American candidate Lang Campbell surpassed the 3,000-yard passing mark in only his 13th game as a starter. Can you talk about his proficiency at the quarterback position?

Lang is a very efficient quarterback. He runs the show out there the way I like a quarterback to do it. He is very much in control, and he makes very good decisions about what to do with the football and where to move it around. Even if his decisions seem a little bit off to me at the time, he usually has a very good reason for why he did what he did and he's usually right. Also he's a very fine athlete with good vision and a live arm He certainly has improved every year as a quarterback. He's playing at the level that I would expect him to be playing at now. 3. With the game well in hand early in the third quarter, what did you see from the guys that had an opportunity to get some time who normally aren't in the rotation?

It was good to get redshirt freshman Mike Potts, our backup quarterback, in for a lot of the second half. He made some really nice throws especially to sophomore receiver Cory Davis for a long pass and to sophomore wide receiver John Taylor, who's pushing for playing time, for a nice touchdown. Defensively, we got a number of people in, and these guys are practicing and putting in the time and effort on the practice field so it's good to get them in and see what they can do in a game. Certainly as the season wear's on, more and more of those guys are going to be playing because of whatever situation.

4. Can you talk about turnover margin and if that was a point of emphasis going into the season?

It always is a point of emphasis for us because I think it is the most telling stat if you go back and ask coaches after a ballgame. You don't want to give up the ball, and defensively, you want to find ways to get the ball. When teams are balanced and you're playing good teams, that usually will make the difference between winning and losing. So far as doing anything specific to prevent them or force them, no, but it's doing things the right way as far as fundamentals and techniques.

5. Can talk about quarterback Shaun Brady and what he brings to Northeastern?

He's a very efficient quarterback. He certainly has a knack for running the football, and he spreads the football around very well. He has great presence, he plays with a lot of confidence and even though it's a new staff and new coaches he certainly seems like he's under control. He doesn't force things, and he can keep you honest with the run.

6. Liam Ezekial has gotten all of the preseason ink for Northeastern. What kind of problems does he present?

He's a heck of a player. If you didn't know anything about anybody and you turned on a tape of Northeastern you would want to know who Ezekial was. He's all around the football, and he plays with a great deal of intensity. He's a heck of a linebacker.

7. When you put a game plan together can you avoid a guy like him?

I don't know if there's a way to avoid him. I haven't gotten that one figured out yet.



2004 Atlantic 10 Standings					
SOUTH	A-10	Overall			
Delaware	2-0	3-1			
William and Mary	1-0	2-1			
James Madison	1-0	2-1			
Richmond	1-0	2-2			
Villanova	0-1	3-1			
Towson	0-2	1-2			
NORTH	A-10	<u>Overall</u>			
NORTH Hofstra	A-10 1-0	Overall 2-1			
Hofstra	1-0	2-1			
Hofstra Northeastern	1-0 1-0	2-1 2-1			
Hofstra Northeastern Maine	1-0 1-0 0-0	2-1 2-1 2-1			
Hofstra Northeastern Maine New Hampshire	1-0 1-0 0-0 0-1	2-1 2-1 2-1 3-1			

AROUND THE ATLANTIC 10 THIS WEEK

Saturday, October 2	
*Northeastern at William and Mary	1:00 pm
*Maine at Delaware	12:00 pm
Brown at Rhode Island	12:00 pm
Massachusetts at Boston College	1:00 pm
Cornell at Towson	1:00 pm
*Hofstra at James Madison	6:00 pm
*New Hampshire at Villanova	6:00 pm
*Atlantic 10 conference game	

W&M's Atlantic 10 Ranking

Total Offense	6th	339.3
Passing Offense	4th	225.7
Rushing Offense	10th	113.7
Scoring Offense	T-4th	29.7
Pass Efficiency	5th	140.7
Third-down Conversion	5th	42.0
Total Defense	9th	332.7
Passing Defense	6th	161.7
Rushing Defense	11th	171.0
Scoring Defense	9th	20.7
Pass Defense Efficiency	5th	100.4
Interceptions	T-5th	4
Turnover Margin/game	1st	2.00
Kickoff Returns	7th	21.3
Kickoff Coverage	2nd	13.8
Penalties	3rd	50.3

W&M INDIVIDUALS IN THE A-10 TOP 10

Pass Yds/Game	Campbell	4th	210.0
Total Offense	Campbell	3rd	234.0
Pass Efficiency	Campbell	6th	140.7
Punting	Mesi	5th	38.4
Scoring	Kuehn	6th	7.7
Scoring (TDs)	Smith	T-9th	6.0
Scoring (Kick)	Kuehn	1st	7.7
Receptions/Game	Thompson	T-6th	4.33
Rec. Yds/Game	Thompson	8th	68.0
Punt Return Avg.	Shaw	T-9th	6.0
FG/Game	Kuehn	1st	1.33
PAT Pct.	Kuehn	T-1st	100.0
Fumbles Recov.	Tra. McLaurin	T-2nd	2
Fumbles Forced	Cason	T-6th	1
	Wheeling	T-6th	1
	Pendleton	T-6th	1
	O'Connor	T-6th	1
Passes Defended	Miller	10th	3

W&M GAME NOTES vs. #16 Northeastern Oct. 2, 2004

Blown Away: With the 2004 hurricane season producing one misery after another in the southeastern US, the severe weather the Williamsburg area experienced last season is tame by comparison. Never the less, few associated with the 2003 Tribe program will forget the dizzying days just before, and after, the team's September visit to Northeastern. With the evacuation of the campus just three days before the scheduled departure to the Boston area, the team practiced just twice with the full roster (Monday and Tuesday). After an abbreviated Wednesday practice with the travel squad, the program bunkered down for the thrashing that Hurricane Isabel brought to the area on Thursday evening.

Only a tremendously coordinated effort by the team's coaches and travel administrators got the team on its charter late on Friday afternoon. The team arrived too late for a Friday practice. Saturday, the Tribe was handed its second thrashing in less than 48 hours, delivered by another powerful force, the Northeastern football program.

The Huskies 48-14 victory was the most decisive win in the series since the first game between the two schools (a 53-6 Tribe win in 1993). In fact, the game stands as the Tribe's most lopsided loss to a conference foe since joining the league in 1993.

Honorary Alumni?: The Huskies program was probably begging to feel like alumni, as it has played in the Tribe's Homecoming contest three times in its last four visits to Williamsburg (2002, 2000 and 1996).

In what can be considered a small consolation, this season's match up occurs on the College's Family Weekend.

Setting the Stage: With a win on Saturday over 16th-ranked Northeastern, the Tribe can reach several team milestones. The following are some of the more interesting possibilities if the Tribe were to pull off the upset.

With a win over Northeastern, the Tribe would have ...

• It's best start since going 3-1 over the first four games of the 2001 season.

• A six-game conference winning streak

(dating back to last season) it's -longest since winning five-straight in 2001.

• Two wins over top-15 teams in its last three games.

• Defeated two ranked opponents in the same season for the first time since 2001.

• Extended its record over the Huskies to 6-0 in Zable Stadium.

• Its 60th win as a A10/Yankee Conference team, a total that would move head coach Jimmye Laycock within one of fourthplace on the conference's all-time victory list (Jim Reid, UMass/Richmond, 61).

• A crucial win as it prepares to play three of its next four games on the road (at Liberty, vs. URI, at Delaware and at Towson).

On the Defensive: After starting the season with a difficult task at Division I-A North Carolina, the Tribe's defensive unit has come together and put together two very solid, back-to-back outings. In limiting the then 10th-ranked University of New Hampshire to just 226 total yards and VMI to a meager 197 yards, W&M defensive coordinator Jim Pletcher's charges have provided the back bone for a pair of wins.

The following is a quick point-bypoint look at some of what the College's defenders have accomplished over the first three games of the season.

The Tribe Defense has ...

• Created eight turnovers (four fumbles and four interceptions). Of those eight turnovers, six have turned into Tribe scoring drives (three each vs. North Carolina and VMI). For a closer look, please see the Tribe's season scoring drives on page 19.

• Not allowed a touchdown over the last seven quarters of action (last touchdown yielded came on opening drive of game vs. UNH). One has to go back to the 1995 season to find the last time W&M was so stingy, when the Tribe blanked Northeastern and New Hampshire in back-to-back contests.

• Yielded less than 250 yards of total offense in consecutive games. The last time this feat was accomplished by the Tribe came in the 1996 season, when the Tribe featured the nation's second-best defensive corps (in terms of total yardage

allowed/gm) and limited four-straight opponents to under 250 yards of offense. • Allowed only three plays of 15 yards, or more, in last two games (23-yard completion vs. VMI, 24-yard run and 21-yard pass vs. UNH).

• Yielded just over 5.0 yds/pass attempt to opposing offenses in last two game (50 attempts have produced just 251 passing yards and no touchdowns).

Take It Away: The Tribe defense forced four turnovers in the season-opening loss at North Carolina on Sept. 4, a feat that had not been accomplished since a season-opening loss to Division I-A Indiana in 2002. W&M ensured it would not be another two years before it happened again, forcing VMI into four turnovers in Saturday's 42-6 win. Sophomore linebacker Ryan Nickell had two interceptions, while James Miller also picked off a pass and Jonas Watson recovered a fumble forced by Larry Pendelton.

Youth is Serving: As promising as the 2004 defensive unit seems to be through the first three games, one has to wonder what the future could hold as only four seniors appear among the top 22 players (with DT Mike McCarthy as the only starter) on the defensive two-deep for this week's game with Northeastern.

THE LAST MEETING

No. 4 Northeastern 48, William & Mary 14

BOSTON, MA (9/20/03) - Just days after Hurricane Isabel affected life in and around the Williamsburg area, the W&M football squad ran into another power, this time the force of No. 4 Northeastern. The Huskies broke open a close game in the third quarter and pulled away for a 48-14 win over the Tribe.

W&M spotted NU a 3-0 advantage but took the lead when junior quarterback Lang Campbell connected with senior All-America candidate Rich Musinski on a 25-yard touchdown pass with just over eight minutes remaining in the first quarter.

W&M closed a 17-6 halftime margin to within three points at 17-14 in the third quarter on a TD pass from Campbell to Danny Wade. That's when Northeastern did its own imitation of Hurricane Isabel, as the Huskies scored on a seven-yard run by Anthony Riley, and added a safety and two more touchdown runs in the third quarter to take a 41-14 lead into the final stanza.

				•			F . 1		
			1	2	3	4	Final		
Willi	am and M	ary	6	0	8	-	14		
North	heastern		10	7	24	7	48		
Scor	ing Sumn	nary							
Qtr	Team	Score						Time	
1st	NU	FG Kes	sic 36					12:56	
	W&M	Musins	ki 25 p	ass f	rom			8:16	
		ell (Tea	am ru	ish fa	ailed)			
	NU	Gale 2	run (K	esic l	kick)			0:42	
2nd	NU	Harris 4	Harris 41 run (Kesic kick)						
3rd	W&M	Wade 9	pass fr	om (amp	bell		10:54	
		(Campl	sell rur	ı)					
	NU	Riley 7	Riley 7 run (Kesic kick)						
	NU	Team s	Team safety						
	NU	Harris	Harris 1 run (Mitchell pass)						
	NU	Hopkin	Hopkins 6 run (Kesic kick)						
4th	NU	Gyles 7	run (ŀ	Kesic	kick)		8:53	



Special Order: Many have called foot-

ball the ultimate team game, and the 2004

edition of the College's gridders certainly

seem have taken to the team concept. The

Tribe's defense and offense have all made

major contributions in the team's first two

victories on the season, but it has been the

team's specialty units that have turned in

coverage unit, led by fearless sophomore

linebacker Leonard Muldrow and redshirt

freshman T.J. O'Neil, have limited oppo-

nents to just under 14 yards a kick return and is ranked second in the conference.

Against VMI, the College allowed the

Keydets just 12.6 yds/kick return. On the

season, the Tribe has allowed only one re-

Returning all-conference punter Mike

turn of greater than 25 yards (vs. UNC).

Mesi has continued to be a valuable as-

set in helping turn field position into the

Tribe's advantage. He'll enter this week-

end's action, coming off one of his better

afternoons, as he averaged 44.0 yds/punt

on six attempts vs. VMI, including his

career best effort of 64 yards. While his

season average of 38.4 yds/attempt is off

his career average of 40.1, he was one of

the team's MVP's in the upset of New

Hampshire, as he managed to bludgeon a

rain and mud soaked ball seven times for

33.6 yds/attempt. Going hand-in-hand

Through three games, the Tribe's kick

the most impressive performances.

John Pitts brings in a pass at Northeastern last season.



LAST WEEK'S RESULTS - SEPT. 25 William & Mary 42, VMI 6 *Northeastern 27, Towson 3 *Hofstra 62, Rhode Island 43 *Delaware 21, Massachusetts 7 West Virginia 45, James Madison 10 Lafayette 21, Richmond 16 New Hampshire 45, Dartmouth 24 Villanova 16, Pennsylvania 13

A-10 WEEKLY AWARDS - (9/26/04) Offensive - Bobby Seck, Hofstra Defensive - Gavin Potter, Northeastern Rookie - Charles Sullivan, Hofstra Special Teams - Christian Koegel, UMass

A-10 IN THE NATIONAL POLL - (SEPT. 27) Sports Network Top 25

- 4. Delaware (1)
- 8. Maine (2)
- 10. Villanova

Former members in italics

- 12. New Hampshire
- 16. Northeastern
- 19. Massachusetts
- 25. James Madison

TOP 10 CAREER A-10 COACHING VICTORIES									
1. Bill Bowes (UNH, 1972-98)97									
2. "Tubby" Raymond (UD, 1966-01)89									
3. Andy Tally (VI	U , 1985-)	78							
4. Jim Reid (UMas	s, 1986-91, UR, 95-	03)61							
5. Jimmye Laycoc	ek (W&M, 1993-)59							
6. Tom Jackson (U	JC, 1983-93)	42							
7. Hal Westerman	(UM, 1951-66)	41							
Vic Fusia (UMas									
9. Jack Cosgrove									
10. Bob Griffin (U Acitve C	JRI, 1976-92)	37							
Acitve Co	oaches in Bold								
ALL-TIME CONFER									
Team		Pct.							
	103-44-0	.701							
William & Mary	59-32-0	.648							
Massachusetts	197-116-4	.628							
Villanova	78-54-0	.591							
Connecticut									
New Hampshire									
Hofstra	14-14-0	.500							
James Madison		.489							
	143-177-7	.448							
	59-87-0	.404							
Northeastern		.402							
Rhode Island		.360							
	27-63-2	.304							
Towson	0-2-0	.000							

Game Four - Northeastern at William and Mary - October 2, 2004 - 1:00 p.m.

MEDIA CENTER

WILLIAM AND MARY ON THE RADIO Stretching over 150 miles across Virginia, the William and Mary radio network is the gateway to all of the Tribe's football action over the air. Veteran broadcast team Jay Colley (play-by-play) and Bob Sheeran (color) will once again relay the excitement of Tribe football over the airways on Saturdays. In addition to your local stations, all Tribe football and men's basketball games can be heard via the W&M athletics web site, www.TribeAthletics.com.

	W&M Radio	Network Affiliates
WMBG WSRV	740 AM	Williamsburg
WSRV	92.3 FM	Williamsburg
WBRG	1050 AM	Lynchburg
WTOX	1480 AM	Richmond

You can also catch head coach Jimmye Laycock each Tuesday morning from 7:45 a.m. to 8:00 a.m. on Mornings with Big Al on Richmond's WXGI ESPN 950 AM and Thursday afternoons with Bob Sheeran from 12:30 p.m. to 1 p.m. on Williamsburg's WMBG 740 AM live from the Backfin Restaurant in Williamsburg.

A-10 COACHES CONFERENCE CALL

Every Monday, the A-10 will conduct a teleconference from 10 a.m.-12:10 p.m. (eastern time) with each of its head football coaches. Each coach will have a ten-minute slot to discuss his team and answer questions from the media. Members of the media are strongly encouraged to participate. For the access number, call Pete Clawson (757) 221-3369. Below is the schedule:

10:00	Atlantic 10 Update
10:10	Dave Clawson, Richmond
10:20	Jimmye Laycock, W&M
10:30	Andy Talley, Villanova
10:40	Rocky Hager, Northeastern
10:50	Mickey Matthews, JMU
11:00	Jack Cosgrove, Maine
11:10	Don Brown, Massachusetts
11:20	Tim Stowers, Rhode Island
11:30	K.C. Keeler, Delaware
11:40	Sean McDonnell, UNH
11:50	Joe Gardi, Hofstra

12:00 Gordy Combs, Towson

W&M WEEKLY PRESS CONFERENCE

A press conference with head coach Jimmye Laycock will be held Tuesday's prior to a Saturday game at noon at the Hospitality House in Williamsburg. Interviews with players will follow the luncheon. Please confirm your attendance with Pete Clawson at least 24 hours in advance at (757) 221-3369 or pmclaw@wm.edu.

A-10 PRESS BOX PHONE NUMBERS

Delaware	302-831-6199/302-831-2186
Hofstra	516-463-5247
James Madison	540-568-6521
Maine	207-581-1049
Massachusetts	413-545-3550
New Hampshire	603-862-2585
Northeastern	617-566-5956
Rhode Island	401-874-4616
Richmond	804-355-6110
Towson	410-704-3102
Villanova	610-519-5290
William & Mary	757-221-3414

with Mesi's strong left leg is an aggressive coverage team that is led by starting wideout/gunner **Dominique Thompson**, TE **Matt Trinkle**, **Thad Wheeler** and **Travis McLaurin**. McLaurin, Trinke and Wheeler all have three tackles on punt coverage this season. This unit is limiting opposing returners to less than four yards a punt return.

While the loss of solid return specialist and starting wide receiver Josh Lustig has created a void, several talented athletes have stepped up and continued the standout work Lustig had started on the kick return. The Tribe is averaging better than 21 yards a return on the season and has consistently put the offense in solid starting field position.

King of Consistency: While all areas of the Tribe's specialty units have been worthy of note, none has been more outstanding than the field goal unit led by two-time all-conference kicker Greg Kuehn. This past weekend, Kuehn put himself in the Tribe's record books when he fired true on his first of six successful extra point attempts on the afternoon. His first attempt marked the 51st-straight conversion for the junior, breaking former all-American Brett Sterba's school-record of 50, set between the 1999 and 2000 seasons. Kuehn has now booted 56 consecutive extra points and has not missed a point after since the 2002 season (vs. NE).

The College's success in the kicking game has been well documented over the years, as a Tribe place kicker has been named to the all-conference team in each of the last seven years. Kuehn has earned the honor each of the past two years and seems to be on track for a third in 2004. He earned him the Atlantic 10's Special Teams Player of the Week honors by producing all the team's points in a rain swept win at UNH (9/18). This effort also pushed his career field goal total to 31, making him only the fourth place kicker in school history to pass the 30 field goal mark. The game stands as the fourth time Kuehn has connected on three field goals, with the last time coming in a 37-24 victory over Rhode Island on Oct. 25th of last season.

Kuehn is poised to break into the A10's all-time top 10 for career field goals as he is currently just three FGs from Villanova's Mark Kiefer's career total of 34 (1994-97, see complete listing on page

11).

The Tribe's school record for career field goals is held by current NFL standout, Steve Christie, who hammered out 57 career three-pointers. Two-time allconference performer, Brian Shallcross is second with 48 treys, while former All-American Brett Sterba sits in third with 46. Shallcross and Sterba currently hold the first and second positions on the A10's career field goal chart, respectively.

With at least eight games remaining in his junior season, Kuehn seems on track to make a run at Christie's career mark, as he'll enter Saturday's game averaging better than one FG/start (31 FGs in 23 career games). For perspective's sake, Christie and Shallcross entered their senior seasons with 36 and 33 field goals, respectively.

Not in a Giving Mood: While the W&M defense has been aggressively forcing handouts from opposing offenses this season (in the form of turnovers), the Tribe offense has been particularly stingy on returning the favor. Through three games, the College has coughed up just one offensive giveaway (a botched snap at UNH) and one fumbled punt. The result has been a league best turn over ratio of +6 (+2.0/game). The next closest competition in this front is upcoming opponent, Northeastern, who has encountered just four miscues on the year (three INTs and a fumble), while producing eight takeaways (+4). William and Mary remains the only team in the conference not to have thrown an interception.

Ball Hogs: Certainly, there are many positives to be gained by not turning the ball over, but one of the greatest in the season's early (and hottest) months is the simple fact it keeps the offense on the field and the defense rested. The Tribe is one of the league's finest at controlling the clock and currently averages better than 33 minutes a game in possession time.

In the win over New Hampshire, William and Mary's offense used up nearly 20 minutes of the second half clock (19:09) and kept the explosive Wildcat offense sitting in the one place it had no chance of striking a decisive blow, the bench. Against VMI, the Tribe scored only one TD in the third quarter, but it came after a punishing 10-play, 5:37 drive. Overall, Virginia Military's defense was on the field for nearly 10 minutes (9:38) in the third quarter.

Campbell Keys Offense: With the Tribe centering its attack on establishing a running game, All-American candidate, QB Lang Campbell's numbers were less than eye-catching (by his standards), as he was an efficient 11 for 15 for 160 yards and two scores in leading the College to a 42-6 win over Virginia Military. After suffering third down sacks on the Tribe's initial two possessions, Campbell led the Tribe to the endzone on four of its next five possessions in what turned out to be a 28-point second quarter that effectively put the game out of reach. Just as an exclamation point to his afternoon, he took the Tribe on a 10-play, 5:37 scoring drive to start the third quarter, and end his afternoon.

Despite the limited work, Campbell still managed to break the 3,000-yard barrier for his career, as his 20-yard completion to redshirt freshman wide out Joe Nicholas in the first quarter pushed him over the milestone. The following is a point-by-point look at some of what Campbell has achieved in just 13 career starts.

• He currently is in ninth-place on the College's all-time top 10 passing yardage listing, with 3,116 (just edging Dave Murphy's ninth-place total of 3,087 set in 18 starts between the 1980 and 1983 seasons). He needs 246 yards to move into eighth place (3,361, Dan Darragh, 1965-67) (for a complete listing see page 10).

• Now tied for eighth-place on the College's all-time TD pass listing (28), just and five scoring connections from seventh (see listing on page 10).

• Currently second on the College's alltime completion percentage listing (.626, 242 of 387 attempts).

• Needs just 175 yards of total offense to move into the College's all-time top 10. He has amassed 3,537 (3,087 passing, 401 rushing) for his career (see chart on page 10).

• With 10 more completions, he will move into the College's all-time top 10 in that area as well, pushing past John Brosnahan's two-year total of 251 rolled up between the 1987-88 seasons. He still remains more than 50 attempts from the Tribe's top 10 in that category.

Command Performance: One of the biggest positives Campbell brings the Tribe offense is his complete familiarity and control of all the subtleties of the intricate Tribe attack. Aside from the obvious statistics, such as passing yards and completion percentage, some more subtle numbers make a case for him being one of the best signal callers in the nation, especially in terms of decision-making.


One of the most telling numbers is his ability to avoid interceptions. He currently is the only signal caller ranked in the national top 25 in pass efficiency (with more than 50 attempts) not to have thrown at least one pick on the season. He has not been intercepted in his last 119 attempts, and only once in over his last 190 attempts. He carries a career TD to INT ratio of 1 to 4 (28 TDs to 7 INTs).

While his lack of interceptions speaks for his decision-making abilities, an-

other stat that shows his field vision is the fact that he averages completions to over seven different receivers for his 13 career starts. He has never connected with less than six receivers in any career start.

His ability to maneuver the offense is especially telling when it comes to finishing drives. In 13 ventures into the opponent's red zone this season, Campbell and the offense has converted nine of the opportunities into TDs, while the final four visits resulted in field goals.

All this being said, Saturday's match up with Northeastern should prove to be an outstanding test of his skills, as the Huskies roll into Williamsburg as the league's best pass defense. NU has allowed only 24 completions (for 250 yards) in the first three games and has not yielded a touchdown via the air. For good measure, the crew from Boston also tied for the conference lead in interceptions with six. Last season against the Huskies, Campbell had what arguably could be called his most difficult afternoon as a starter as he threw a pair of interceptions in completing 13 of his 25 attempts for just 175 yards.



Jonas Watson registers a sack vs. VMI on Saturday.

bell is currently third in the conference in total offense, averaging 234.0 yds/game, and fourth in passing yards with an average of 210.0 yds/game. He is the only QB in the league with more than 20 attempts not to have thrown an interception.

Making Their Mark: Defense isn't the only side of the ball receiving contributions from players who are underclassman. Five offensive players have made their first career receptions (for the College) so far this season (redshirt freshman receiver Joe Nicholas, sophomore running backs Elijah Brooks and LeVince Parrott and sophomore receivers John Taylor and Corey Davis). Nicholas and Davis are not only new to catching passes but even lining up at the receiver position, as Nicholas is a converted defensive back and Davis a converted quarterback.

Three of these players, Nicholas, Brooks and Taylor, found the endzone for the first time in a Tribe uniform against VMI. Nicholas and Taylor were on the receiving end of touchdown passes while Kent State transfer Brooks notched his first score on a six yard, second quarter run.

Among his Peers: On the season, Camp-

O'Connor is Overpowering: Junior defensive end **Adam O'Connor** has been wreaking havoc on opposing offensive lines through the season's first three games and Saturday's win over VMI was no different. O'Connor recorded five tackles in the game, but more importantly registered a sack, forced fumble and three quarterback hurries.

On the season, O'Connor has 11 total tackles, 1.5 sacks and five quarterback hurries to his credit. He tallied half of a sack with **Jonas Watson** at UNC, in addition to a pair of quarterback hurries. At UNH, he registered three tackles and consistently pressure freshman quarterback Ricky Santos into hurried throws and swatted one Santos pass down at the line of scrimmage.

We Got Next: If all-conference linebacker Travis McLaurin and Chris Ndubueze were the team's leading tacklers with only six stops, you might assume it was a long day for the Green and Gold defense, however that was not the case Saturday against VMI. With a comfortable second-half lead, defensive coordinator Jim Pletcher was able to dip into his defensive depth chart and rest the regulars.

Among those to take advantage of increased playing time were linebacker **T.J. O'Neil** (five tackles), **William Turner** (four tackles), **Cedric Slye** (two tackles, PBU), **Craig Patterson** (two tackles, PBU) and Watson.

Though his playing time has been limited in the early going, when Watson has seen the field he has produced. In a reserve role, Watson has tallied six total tackles, including 3.5 in the opposing backfield for a total loss of 18 yards and 1.5 sacks for a total loss of 15 yards.

Fool Me Once...: Sophomore linebacker Ryan Nickell recorded the first two interceptions of his career Saturday against VMI, but more intriguing was the fact they came on consecutive VMI offensive plays from scrimmage. The first came with just under five minutes remaining in the second quarter after O'Connor hurried VMI quarterback Josh Lyle's throw, and two plays later W&M converted the turnover into seven points on Campbell's first TD pass of the game. On the Keydets' ensuing possession, Lyles lofted a pass to his left on the first play from scrimmage, which Nickell corralled in midair for his second pick. Three plays later, the Tribe led 28-3 on another Campbell TD pass.

Backing the Line: While Nickell's performance Saturday garnered much of the attention, fellow linebackers Travis McLaurin, Chris Ndubueze and T.J. O'Neil each had solid performances Ndubueze and against the Keydets. McLaurin each recorded a team-high six tackles in the contest, which marked the second-straight game that Ndubueze has led or tied for the team-lead in tackles. At UNH, the all-conference candidate made a career-high 16 tackles, and Ndubueze now ranks second on the team with 25 total stops this season, just one behind James Miller.

McLaurin, a preseason all-conference selection, is third on the squad with 21 total tackles, including 13 solo stops, and is tied for second in the league with two fumble recoveries, which both came in the season-opening loss at Division I-A North Carolina.

O'Neil has made the most of his limited playing time this season and has shown great potential in the linebacking corps. O'Neil was in on five stops against the Keydets Saturday, bringing his season total to 11.

No Fly Zone: Perhaps even more impressive than the play of the Tribe's linebackers, has been the consistent effort from the secondary. The W&M defensive backs have put together back-to-back outstanding performances against UNH and VMI. After surrendering 234 passing yards to UNC in the opener, the secondary's play over the last two games has been a major factor in limiting the Wildcats and Keydets to an average of 125.5 yards through the air.

Free safety James Miller is the team's leading tackler with 26 total stops on the year, and he recorded his first interception of the season in Saturday's victory. Junior corner Stephen Cason has continued to shake off the rust from missing last season and has provided some big plays in the Tribe's first three games, including a forced fumble against the Tar Heels.

High School Connections: William and Mary senior defensive tackle Mike Mc-Carthy attended Mechanicsburg, PA's Cumberland Valley High School with Northeastern senior tight end Kevin Law-



The Tribe Club and the William and Mary Alumni Association are hosting pre-game tailgate parties at a number of W&M away game this season. Here is a list of tailgates where you can join fellow alumni and friends on the road in support of Tribe football.



Liberty - Oct. 9 At Wingate Inn Parking Lot 5 p.m. - Kickoff (7 p.m.)

Delaware - Oct. 23 W&M Tent on Practice Field 11:00 a.m. - Kickoff (1 p.m.)

Towson - Oct. 30 Auburn Pavilion 4:00 p.m. - Kickoff (6 p.m.)



James Madison - Nov. 13 Softball Field/Convo 10:30 a.m. - Kickoff (12 p.m.)

To register for any tailgate log on to www.wmalumni.com or call 757-221-1174. To order your game tickets call the W&M Ticket Office at 757-221-3340.



Dominique Thompson has led the Tribe in receiving the last two weeks.

THE TRIBE IN 2004

Overall:2-1
At home:1-0
Away:1-1
On grass:2-1
On turf:0-0
A-10 overall:1-0
A-10 home:0-0
A-10 road:1-0
By Month:
September:2-1
October:0-0
November:0-0
December:0-0
When scoring first1-1
When opponent scores first1-0
When scoring 20+ points1-1
When scoring less than 20 points1-0
When leading at half1-1
When trailing at half1-0
When tied at half0-0
When leading after 3 qtrs1-1
When trailing after 3 qtrs0-0
When tied after 3 qtrs0-0
When out-passing opponent2-1
When out-rushing opponent1-0
When out-gaining opp. (total off.)2-0
With 35+ passing attempts0-1
With less than 35 passing attempts2-0
With 30+ rushing attempts2-1
With less than 30 rush attempts0-0
When leading TOP2-1
When trailing TOP0-0
With an individual 100-yd rusher0-0
With an individual 200-yd passer0-1
With an individual 100-yd receiver0-1
With opponent 100-yd rusher0-1
With opponent 200-yd passer0-1
With opponent 100-yd receiver0-0
When leading turnover ratio1-1
When trailing turnover ratio1-0
_



lor. W&M linebacker Chris Ndubueze and tailback Elijah Brooks were teammates of NU linebacker Rold Louis and running back Anthony Riley at DeMatha High School in Maryland. Gaithersburg High School in Gaithersburg, MD is the alma mater of NU's Richard Orah and W&M's Richard Riley. W&M offensive tackle Michael Grenz and NU freshman linebacker Chris Zambelli are both products of Wayne Hills High in Wayne, NJ.

State Lines: The Huskies' roster features only one student-athlete from the Old Dominion, sophomore reserve punter and wide receiver Jared White, who hails from Daleville, VA and Lord Botetourt High. Similarly, the Tribe roster has only one entry from Massachusetts, redshirt freshman linebacker **T.J. O'Neil**, a product of Tabor Academy in Duxbury, MA.

Coaching Connections: Between 1981 and 1983, current Tribe defensive coordinator **Jim Pletcher** held the same title and coached the defensive backs at Northeastern. In 1981, one of his Huskie defenders led the nation in interceptions, and in 1982, NU had the country's best pass defense and was ranked 12th in the nation in total defense.

Pletcher also served an 11-year stint from 1985 to 1995 as the defensive coordinator at James Madison, where firstyear NU offensive coordinator Eddie Davis spent the previous five seasons.



Joe Nicholas scored his first career TD Saturday against VMI.

CAMPBELL/SMITH/KUEHN CAREER WATCH

W&M Career Passing Yards

		ii cei i assing tatus	
1.	9,805	Dave Corley, Jr.	1999-02
2.	8,249	Stan Yagiello	1981-85
3.	7,295	Mike Cook	1995-98
4.	7,025	Chris Hakel	1988-91
5.	5,705	Shawn Knight	1991-94
6.	4,536	Chris Garrity	1979-81
7.	4,019	Tom Rozantz	1975-78
8.	3,361	Dan Darragh	1965-67
9.	3,136	Lang Campbell	2001-
10.	3,087	Dave Murphy	1980-83
Wð	&M Ca	reer Total Offense	Yards
1.	10,948	8 Dave Corley, Jr.	1999-02
2.	8,168	Stan Yagiello	1981-85
3.	7,245	Mike Cook	1995-98
4.	7,058	Chris Hakel	1988-91
5.	6,408	Shawn Knight	1991-94
6.	5,385	Tom Rozantz	1975-78
7.	4,589	Bill Deery	1972-74
8.	4,320	Chris Garrity	1979-81
9.	3,749	Derek Fitzgerald	1992-95
10.	3,707	Dan Darragh	1965-67
(Ca	mpbell	I - 3,537 career total	offense)

W&M Career Passing Touchdowns

1.	73	Dave Corley, Jr.	1999-02
2.	62	Mike Cook	1995-98
3.	51	Stan Yagiello	1982-85
4.	46	Shawn Knight	1991-94
5.	43	Chris Hakel	1988-91
6.	36	Buddy Lex	1946-49
7.	30	Dan Darragh	1965-67
8.	28	Lang Campbell	2001-
9.	27	Chris Garrity	1979-81
10.	25	John Brosnahan	1985-88

W&M Career Rushing Yards

	control trabining fur as	
1.	3,744 Derek Fitzgerald	1992-95
2.	3,543 Robert Green	1988-90
3.	2,949 Troy Keen	1992-95
4.	2,750 Alvin Porch	1994-97
5.	2,534 Tyrone Shelton	1987-90
6.	2,404 Jim Kruis	1975-77
7.	2,401 Bill Deery	1972-74
8.	2,216 Hameen Ali, III	1997-00
9.	2,171 Phil Mosser	1970-71
10	. 2,135 Michael Clemons	1983-86
(S1	mith - 1,899 career rushing y	ds)
At	lantic 10 Career Field Goal	s
1.	48 Brian Shallcross, W&M	1994-97
2.	46 Brett Sterba, W&M	1997-00
3.	44 Brandon Hanes, NU	1994-97
4.	41 Rob Courter, UR	1987-90
5.	39 John Coursey, JMU	1993-96

- 6. 38 Casey Hannon, VU 1998-01
- 38 Matt Walker, URI 1995-98
- 8. 36 Domingo Carlos, UC 1981-83
- 9. 35 Todd Jagoutz, Maine 1997-00
- 10.34 Mark Kiefer, VU 1994-97
- (Kuehn 31 career field goals)

	William and Mary Football						
		ALP	HAB	ETI	CA	L ROSTER	
No.	Name	Cl.	Pos.	Ht.	Wt.	High School	Hometown
36	Allen, Kevin	Fr.	DB	6-3	187	Highland Springs	Richmond, VA
64	Bowles, Jason	RF	DL	6-3	240	Phoebus	Hampton, VA
40	Bratton, Adam	Jr.	TE	6-4	250	Montoursville	Montoursville, PA
9	Brooks, Elijah	So.	TB	5-9	205	DeMatha	Largo, MD
42	Brown, Jerrett	Fr.	DB	6-0	185	Hopewell	Hopewell, VA
84	Burrow, Brandon	RF	DB	5-9	175	Colonial Heights	Colonial Heights, VA
12	Campbell, Lang	Sr.	QB	6-3	205	Handley	Winchester, VA
22	Cason, Stephen	Jr.	DB	6-0	202	James River	Richmond, VA
67	Cochran, Brent	RF	OL	6-4	280	South Lakes	Reston, VA
32	Coley, Delmus	So.	RB	5-9	195	Floyd Kellam	Virginia Beach, VA
37	Cox, Derek	Fr.	WR/DB	6-1	165	J.H. Rose	Winterville, NC
41	Cramer, Alex	RF	DB	5-11	180	Frank W. Cox	Virginia Beach, VA
15	Davis, Corey	So.	WR	6-1	190	Deep Creek	Chesapeake, VA
81	Ely, Mark	RF	WR	5-11	180	Unionville	Kennett Square, PA
43	Faha, Chris	Jr.	FB	6-2	210	Good Counsel	Silver Springs, MD
62	Falbo, Graham	RF	OL	6-0	240	Westfield	Centreville, VA
79	Grant, Michael	Fr.	OL/DL	6-5	270	Notre Dame	Wrightstown, NJ
75	Grenz, Michael	Jr.	OL	6-3	282	Wayne Hills	Wayne, NJ
95	Griffin, Jr., Jerome	Jr.	DL	6-3	240	Crestwood	Sumter, SC
76	Haley, Michael	Fr.	OL/DL	6-1	240	Great Bridge	Chesapeake, VA
51	Harrell, Wade	Sr.	DL	6-3	240	Smithfield	Smithfield, VA
53	Hiteshaw, Luke	Fr.	OL/DL	6-1	265	Mount St. Joseph	Baltimore, MD
28	Holmes, DeBrian	Fr.	RB	5-10	180	Woodside	Fort Eustis, VA
88	Holston, Nathan	So.	WR	6-0	190	Monacan	Richmond, VA
48	Horvath, Ryan	RF	FB	6-1	220	Midlothian	Midlothian, VA
80	Houff, David	Fr.	RB/LB	6-1	195	Blacksburg	Blacksburg, VA
17	Jackson, Paris	RF	WR	6-1	200	Westfield	Centreville, VA
92	Jones, Ryan	RF	DL	6-3	240	Blacksburg	Blacksburg, VA
96	Kelly, Justin	Sr.	DL	6-2	260	Lafayette	Williamsburg, VA
<u>45</u>	Kimber, Chris	Jr.	DB	6-2	212	Watkins Mill	Gaithersburg, MD
25	Kuehn, Greg	Jr.	РК	6-3	200	Potomac Falls	Potomac Falls, VA
61	Larkins, Josh	Fr.	OL/DL	6-1	285	Toms River North	Toms River, NJ
63	Lumm, Ryan	Jr.	OL	6-3	270	Santa Margarita	Mission Viejo, CA
33	Lustig, Josh	Sr.	WR	5-9	175	Cathedral Prep	Erie, PA
86	Mack, Elliott	Fr.	WR	5-11	185	Delbarton	Irvington, NJ
66	Maddux, Mark	Fr.	DL	6-2	260	Benedictine	Midlothian, VA
16	Marianacci, Joe	Fr.	WR	6-1	180	Wyoming Area	West Pittston, PA
56	Mazur, Danny	RF	LB	6-0	217	Middleton	Middleton, WI
99	McCarthy, Mike	Sr.	DL	6-3	270	Cumberland Valley	Mechanicsburg, PA
52	McLaurin, Travis	Jr.	LB	5-11	240	Thomas McKean	Wilmington, DE
23	McLaurin, Trevor	So.	RB	5-11	225	Thomas McKean	Wilmington, DE
13	Mesi, Mike	Sr.	Р	6-0	195	Monmouth Regional	Eatontown, NJ
21	Miller, James	Jr.	DB	6-1	195	Lake Taylor	Norfolk, VA
87	Mitchell, Trey	Fr.	PK	5-10	165	Radford	Radford, VA
<u>68</u>	Morris, Cody	So.	OL	6-4	285	Hazelton Area	Jeansville, PA
4	Muldrow, Leonard	So.	LB	5-9	180	Ocean Lakes	Virginia Beach, VA
59	Mulloy, Patrick	Jr.	OL	6-4	300	Salesianum	West Chester, PA
82	Muro, Evan	Fr.	OL/DL	6-6	235	Warwick	Newport News, VA
54	Ndubueze, Chris	Jr.	LB	6-1	237	DeMatha	Lanham, MD
- •							,

No.	Name	Cl.	Pos.	Ht.	Wt.	High School	Hometown
57	Neely, Brian	So.	OL	6-4	290	Lee Davis	Mechanicsville, VA
27	Nicholas, Joe	RF	WR	6-3	205	Hazelton Area	Sugarloaf, PA
55	Nickell, Ryan	So.	LB	6-2	210	Tabb	Yorktown, VA
90	O'Brien, Eric	Fr.	DL	6-2	250	Delone Catholic	Abbottstown, PA
97	O'Connor, Adam	Jr.	DL	6-7	275	Ragsdale	Greensboro, NC
39	O'Neil, T.J.	RF	LB	6-1	220	Tabor Academy	Duxbury, MA
72	Oliver, Justin	RF	OL	6-4	295	Gettysburg	Fairfield, PA
46	Otey, Matt	RF	RB	5-11	220	Hershey	Hershey, PA
38	Page, David	RF	DB	5-9	180	Cardinal Mooney	Sarasota, FL
26	Parrott, LeVince	So.	FB	5-10	215	Lafayette	Williamsburg, VA
6	Patterson, Corey	Sr.	DB	5-11	190	New Kent	New Kent, VA
5	Patterson, Craig	Sr.	DB	5-11	202	New Kent	New Kent, VA
58	Pendleton, Larry	Jr.	DL	6-3	285	Booker T. Washington	
98	Phillips, Brett	Fr.	WR	6-2	185	Seattle Prep	Seattle, WA
18	Phillips, Jacob	Fr.	QB	6-3	195	Bath County	Warm Springs, VA
<u>10</u> 19	Pitts, Jr., John	Sr.	WR	6-3	215	East Forsyth	Kernersville, NC
10	Potts, Michael	RF	QB	6-4	215	Middletown	Middletown, DE
91	Pritchard, Blair	So.	K	5-11	209	Atlee	Mechanicsville, VA
74	Pugh, Brandon	RF	DL	6-3	205	Indian River	Chesapeake, VA
<u>50</u>	Reyher, Todd	Fr.	LB/RB	6-0	205	Lafayette	Williamsburg, VA
<u>50</u> 65	Ridjaneck, Matt	Jr.	OL	6-5	265	Center	Monaca, PA
24	0	JI. So.	DB	6-1	203 175		
	Riley, Richard					Gaithersburg	Gaithersburg, MD
44	Rutter, Josh	Fr.	LB	6-2	210	Francis Scott Key	Union Bridge, MD
70	Shafran, Jonathan	Fr.	OL/DL	6-3	270	Langley	Great Falls, VA
35	Shaw, Jonathan	Jr.	DB	6-0	190	Lake Brantley	Altamonte Springs, FL
47	Shepherd, Marcus	RF	LB	5-11	200	Parkdale	Landover, MD
60	Skibinski, Ryan	Fr.	OL/DL	6-1	250	Jefferson Forest	Lynchburg, VA
31	Slye, Cedric	So.	DB	5-10	182	St. John's	Washington, D.C.
2	Smith, Jon	Sr.	RB	6-1	220	Country Day	Cincinnati, OH
<u>98</u>	Spencer, Christopher	Fr.	DB	5-7	155	Mt. Vernon	Alexandria, VA
71	Stewart, Brad	RF	OL	6-3	280	Bethel Park	Bethel Park, PA
29	Stout, Zachary	So.	DB	5-10	185	Lee Davis	Mechanicsville, VA
14	Taylor, Christian	So.	QB	6-4	210	Grafton	Yorktown, VA
11	Taylor, John	So.	WR	6-3	210	St. Albans	Washington, D.C.
<u>49</u>	Thomas, Jeff	Fr.	LB/RB	6-1	225	Lee Davis	Mechanicsville, VA
3	Thompson, Dominique	Sr.	WR	6-1	190	Riverside	Durham, NC
89	Tomon, Cody	Fr.	WR	6-0	185	St. Ignatius	Bricksville, OH
85	Trinkle, Matt	So.	TE	6-5	249	Allentown C. Catholic	Whitehall, PA
83	Troester, Jordan	So.	TE	6-3	225	New Kent	Providence Forge, VA
<u>69</u>	Turner, William	RF	LB	6-1	220	Franklin County	Wirtz, VA
30	Viola, Tony	RF	RB	6-1	230	Stonewall Jackson	Broadway, VA
93	Watson, Jonas	Jr.	DL	6-2	240	Bethel	Hampton, VA
34	Wheeler, Thad	Jr.	LB	6-1	215	Sequoyah	Canton, GA
8	Wheeling, Alan	So.	DB	5-9	170	Pulaski County	Dublin, VA
77	Williamson, Brian	So.	DL	6-4	240	Whiteville	Nakina, NC
78	Witham, Matthew	Sr.	OL	6-6	330	Tatnall School	Newark, DE
94	Wright, Josh	So.	DL	6-2	235	Amherst County	Madison Heights, VA
- 1				~ #		- innerse Soundy	, ,,,,,,,,,,,,,,,,,,,,,,,,,,,,,,

Chris Faha - FAY Greg Kuehn - KEEN Joe Marianacci - mary-uh-notch-ee Danny Mazur - MAH-zer William and Mary Pronunciation Guide

Mike Mesi - ME-see Chris Ndubueze - N-do-bwee-zee Matt Otey - O-tee

Cody Tomon - TAH-mon

Jordan Troester - TRO-ster Tony Viola - VEE-ola Matthew Witham - WITH-um

WILLIAM AND MARY FOOTBALL NUMERICAL ROSTER

2	Smith, JohnRB	
3	Thompson, DominiqueWR	
4	Muldrow, LeonardLB	
5	Patterson, CraigDB	
6	Patterson, CoryDB	
8	Wheeling, AlanDB	
9	Brooks, ElijahTB	
10	Potts, MichaelQB	
11	Taylor, JohnWR	
12	Campbell, LangQB	
13	Mesi, MikeP	
14	Taylor, ChristianWR	
15	Davis, CoreyQB	
16	Marianacci, JoeWR	
17	Jackson, ParisWR	
18	Phillips, JacobQB	
19	Pitts, JohnWR	
21	Miller, JamesDB	
22	Cason, StephenDB	
23	McLaurin, TrevorRB	
24	Riley, RichardDB	
25	Kuehn, GregPK	
26	Parrott, LeVinceFB	
27	Nicholas, JoeWR	
28	Holmes, DeBrianWR	
29	Stout, ZacharyDB	
30	Viola, TonyRB	
31	Slye, CedricDB	
32	Coley, DelmusRB	
33	Lustig, JoshWR	
34	Wheeler, ThadLB	
35	Shaw, JonathanDB	
36	Allen, KevinDB	

37	Cox, DerekWR/DB
38	Page, DavidDB
39	O'Neill, T.JLB
40	Bratton, AdamTE
41	Cramer, AlexDB
42	Brown, JerrettDB
43	Faha, ChrisFB
44	Rutter, JoshLB
45	Kimber, ChrisDB
46	Otey, MattRB
47	Shepherd, MarcusLB
48	Horvath, RyanFB
49	Thomas, JeffLB/RB
50	Reyher, ToddLB/RB
51	Harrell, WadeDL
52	McLaurin, TravisLB
53	Hiteshew, LukeOL/DL
54	Ndubueze, ChrisLB
55	Nickell, RyanLB
56	Mazur, DannyLB
57	Neely, BrianOL
58	Pendleton, LarryDL
59	Mulloy, PatrickOL
60	Skibinski, RyanOL/DL
61	Larkins, JoshOL/DL
62	Falbo, GrahamOL
63	Lumm, RyanOL
64	Bowles, JasonDL
65	Ridjaneck, MattOL
66	Maddux, MarkDL
67	Cochran, BrentOL
68	Morris, CodyOL
69	Turner, WilliamLB

70	Shafran, Jonathan	OL/DL
71	Stewart, Brad	OL
72	Oliver, Justin	OL
74	Pugh, Brandon	DL
75	Grenz, Michael	OL
76	Haley, Michael	OL/DL
77	Williamson, Brian	DL
78	Witham, Matthew	OL
79	Grant, Michael	OL/DL
80	Houff, David	RB/LB
81	Ely, Mark	WR
82	Muro, Evan	OL/DL
83	Troester, Jordan	TE
84	Burrow, Brandon	DB
85	Trinkle, Matt	TE
86	Mack, Elliott	.WR/DB
87	Mitchell, Trey	PK
88	Holston, Nathan	WR
89	Tomon, Cody	WR
90	O'Brien, Eric	DL
91	Pritchard, Blair	K
92	Jones, Ryan	DL
93	Watson, Jonas	DL
94	Wright, Josh	DL
95	Griffin, Jerome	DL
96	Kelly, Justin	DL
97	O'Connor, Adam	DL
98	Spence, Christopher	DB
98a	Phillips, Brett	WR
99	McCarthy, Mike	DL

WILLIAM AND MARY FOOTBALL 2004 GAME-BY-GAME STARTERS

	UNC	UNH	VMI	Northeastern	Liberty	URI	Delaware	Towson	Villanova	JMU	Richmond
QB	Campbell	Campbell	Campbell		· ·						
TB	Smith	Smith	Smith								
FB	Trinkle*	Nicholas [^]	Nicholas [^]								
WR	Lustig	Lustig	Pitts								
WR	Thompson	Thompson	Thompson								
TE	Bratton	Bratton	Bratton								
LT	Witham	Witham	Witham								
LG	Lumm	Lumm	Lumm								
С	Mulloy	Mulloy	Mulloy								
RG	Morris	Morris	Morris								
RT	Grenz	Grenz	Grenz								
DE	Watson	Wright	Wright								
DE	O'Connor	O'Connor	O'Connor								
DT	McCarthy	McCarthy	McCarthy								
DT	Kelly	Pendleton	Pendleton								
LB	Ndubueze	Ndubueze	Ndubueze								
LB	McLaurin	McLaurin	McLaurin								
LB	Nickell	Nickell	Nickell								
S	Shaw	Shaw	Shaw								
S	Miller	Miller	Miller								
CB	Wheeling	Wheeling	Wheeling								
CB	Riley	Riley	Riley								

*Started with two tight ends and no FB. ^Started with 3 receivers and no FB.

TEAM

Shut out an opponent
Was shut out0-14, at Delaware, 11/1/97
Consecutive shutoutsat NU(32-0), at UNH(39-0), 1995
Scored 90+ points95-0, vs. Bridgewater, 1931
Scored 80-89 points81-0, vs. Bridgewater, 1930
Scored 70-79 points77-0, vs. Bridgewater, 1932
Scored 60-69 points
Scored 50-59 points59-21, vs. Richmond, 11/22/03
Consecutive50+gamesatN'eastern(53), vs.Nova(51), 1993
Consecutive40+gamesvs.VMI(62),vs.Delaware(45),2002
Passed for 400+ yards426, vs. N'Eastern, 10/28/00
Passed for 300-399 yards322, at UNC, 9/4/04
Passed for 200-299 yards222, vs. Richmond, 11/15/03
Rushed for 400+ yards433, vs. Villanova, 10/23/99
Rushed for 300-399 yards
Rushed for 200-299 yards
Rushed/Passed for 200+ yardsvs. UNH, 11/15/03
(268 rush, 276 pass)
Had 600+ yards of total offense
Had 500-599 yards of total offense558, vs. UNH, 11/15/03
Had two players rush for 100 yardsvs. URI, 10/7/95
Troy Keen (158) and Derek Fitzgerald (140)
• •
Held opp. under 50 rush yards
Held opp. under 50 pass yards
Heldopp.under100yardstotaloffense82,atBucknell,9/21/96
Allowed 600+ yards of total offense638, at WMU, 9/6/03
Allowed 500-599 yards total offense575, at UNC, 9/4/04
Was held under 50 rush yards48, at UMass, 10/11/03
Was held under 50 pass yards30, vs. Boston, 9/19/92
Was held under 100 yards total offenseNone post 1981
Blocked a puntat Hofstra, 10/12/02
Blocked a field goalvs. Hofstra, 43-yard att., 11/1/03
Returned a blocked punt for TDat URI, 12 yds, 9/7/96
Had a punt blockedat UNC, 9/4/04
Had a blocked punt returned for TDvs. Villanova, 11/11/00
Returned a punt for TDat Richmond, 69 yds, 11/22/03
Returned a kickoff for TDat N'eastern, 96 yds, 9/16/95
Returned an interception for TDat UR, 77 yds, 11/22/03
Returned a fumble for TDat URI, 0 yds, 10/25/03
Had a punt returned for TDvs. JMU, 70 yds, 10/18/03
Had a kickoff returned for TDat URI, 93 yds, 10/25/03
Hadanint.returnedforTDvs.N'eastern,21yds,10/26/96
Had a fumble returned for TDvs. JMU, 46 yds, 10/11/97
Recorded a safetyat N'eastern, 10/9/97
Surrendered a safetyat N'eastern, 9/20/03
Scored a defensive TDat Richmond, 11/22/03
Scored a special teams TDat Richmond, 11/22/03
Scored defensive and special teams TDat UR, 11/22/03
Won in overtime
Lost in overtime
Lost in Overtime

INDIVIDUAL

Passed for 400+yds426, D. Corley vs. N'eastern, 10/28/00
Passed for 300-399 yds322, L. Campbell, at UNC, 9/4/04
Passed for 200-299 yds222, L. Campbell, at UR, 11/22/03
Passed for 6 TDsS. Knight, vs. Maine, 11/6/93
Passed for 5 TDsNone
Passed for 4 TDsD. Corley, vs. VU, 10/9/99
Passed for 3 TDsL. Campbell, vs. UNH, 11/15/03
Passed for 2 TDsL. Campbell, vs. VMI, 9/25/04
Completed 30+passes
Completed 20-29 passes23, L. Campbell, at UNC, 9/4/04
QB pass/rush for 100 ydsD. Corley, at VU, 11/11/00
(247 pass, 107 rush)
QB had 2 pass/2 rush TDsL. Campbell, at UNC, 9/4/04
(2 pass, 2 rush)
QB had pass and rush TDsL. Campbell, vs. VMI, 9/14/02
(1 pass, 1 rush)
Rushed for 200+ yards201, A. Porch, at UConn, 10/18/97
Rushed for 150-199 yards198, J. Smith, at UNH, 10/19/02
Rushed for 100-149 yards122, D. Coley, vs. UNH, 11/15/03
Two players rush for 100 yardsvs. URI, 10/7/95
(Troy Keen (158) and Derek Fitzgerald (140))
Had 30+ carries
Had 20-29 carries23, J. Smith, at UNH, 9/18/04
Rushed for 4 TDsBlocker-Bodley, vs. VMI, 10/2/93
Rushed for 3 TDsJ. Smith, vs. VMI, 9/14/02
Rushed for 2 TDsJ. Smith, vs. VMI, 9/25/04
Had 200+ yards rec240, D. Conklin, at VMI, 9/13/97
Had 150-199 yds rec191, R. Musinski, at URI, 10/23/03
Had 100-149 yds rec112, J. Lustig, at UNC, 9/4/04
Had 10+ receptions13, R. Musinski, at URI, 10/25/03
Had 4 TD receptionsV. Ragazzo, vs. WFU, 11/1/49
Had 3 TD receptionsR. Musinski, at Delaware, 10/4/03
Had 2 TD receptionsR. Musinski, at URI, 10/25/03
Ret. a KO for TDM. McCain, 96 yds, at N'eastern, 9/16/95
Ret. a punt for TDM. Bobo, 69 yds, at UR, 11/21/03
Ret. a blocked punt for TDS. McDermott, at URI, 9/7/96
Blocked a FGB. Parker, 43-yard att., vs. Hofstra, 11/1/03
Blocked a puntS. Cason, at Hofstra, 10/12/02
Ret. a fumble for TDA. O'Connor, 0 yds, at URI, 10/25/03
Ret. an INT for TDJ. Miller, 77 yds, at UR, 11/21/03
Made 4 FGsB. Sterba, vs. N'eastern, 10/28/01
Made 3 FGsG. Kuehn, at UNH, 9/18/04
Kicked a 50+ FG51, G. Kuehn, vs. UD, 9/28/02
Kicked a 40-49 FG45, G. Kuehn, at URI, 10/25/03
2-point runL. Campbell, vs. Hofstra, 11/1/03
2-point receptionR. Musinski, vs. Hofstra, 11/1/03

Bold - Occurred this season.

2004 WILLIAM AND MARY SINGLE GAME HIGHS

INDIVIDUAL GAME HIGHS TEAM GAME HIGHS Pass Attempts: 41, L. Campbell at UNC, Sept. 4 Pass Attempts: 41, at UNC, Sept. 4 Pass Completions: 23, L. Campbell at UNC, Sept. 4 Pass Completions: 23, at UNC, Sept. 4 Passing Yards: 322, L. Campbell at UNC, Sept. 4 Passing Yards: 322, at UNC, Sept. 4 Passing TDs: 2, L. Campbell at UNC, Sept. 4; L. Campbell vs. Passing TDs: 2, at UNC, Sept. 4 VMI, Sept. 25 Yards Per Pass: 14.0, at UNC, Sept. 4 Rushing Attempts: 23, J. Smith at UNH, Sept. 18 Rushing Attempts: 48, at UNH, Sept. 18 Rushing Yards: 63, J. Smith at UNH, Sept. 18 Rushing Yards: 123, at UNH, Sept. 18 Rushing TDs: 2, L. Campbell at UNC, Sept. 4; J. Smith, vs. Rushing TDs: 3, at UNC, Sept. 4; vs. VMI, Sept. 25 VMI, Sept. 25 Yards Per Rush: 3.9, at UNC, Sept. 4: Receptions: 6, J. Lustig & D. Thompson at UNC, Sept. 4 Total Yards: 442, at UNC, Sept. 4 Receiving Yards: 112, J. Lustig at UNC, Sept. 4 Receiving TDs: 1, J. Lustig at UNC Sept. 4; J. Nicholas vs. Points Scored: 42, vs. VMI, Sept. 25 VMI, Sept. 25; J. Taylor vs. VMI Sept. 25; Touchdowns Scored: 6, vs. VMI, Sept. 25 D. Thompson at UNC, Sept. 4 & vs. VMI, Sept. 25 Field Goals Made: 3, at UNH, Sept. 18 Total Offensive Yards: 357, L. Campbell at UNC, Sept. 4 Field Goals Attempted: 3, at UNH, Sept. 18 All-Purpose Yards: 247, J. Lustig at UNH, Sept. 4 PATs Attempted: 6, at VMI, Sept. 25 Total Points: 12, L. Campbell at UNC, Sept. 4; J. Smith vs. VMI PATs Made: 6, vs. VMI, Sept. 25 Sept. 25 Punts: 7, at UNC, Sept. 4 & at UNH, Sept. 18 Points Kicking: 9, G. Kuehn at UNH, Sept. 18 Punting Yards: 264, vs. VMI, Sept. 25 Points Rushing: 12, L. Campbell at UNC, Sept. 4; J. Smith vs. Punting Average: 44.0, vs. VMI, Sept. 25 VMI, Sept. 25 Punt Returns: 6, vs. VMI, Sept. 25 Points Receiving: 6, J. Lustig; D. Thompson at UNC Sept. 4 & vs. VMI, Sept. 25; J. Nicholas, J. Taylor vs. VMI, Sept. 25 Punt Return Yards: 36, vs. VMI, Sept. 25 Field Goals Made: 3, G. Kuehn at UNH, Sept. 18 Kickoff Returns: 6, at UNC, Sept. 4 Field Goals Attempted: 3, G. Kuehn at UNH, Sept. 18 Kickoff Return Yards: 135, at UNC, Sept. 4 PATs Attempted: 6, G. Kuehn vs. VMI, Sept. 25 Kickoff Return Average: 22.7, vs. VMI, Sept. 25 PATs Made: 6, G. Kuehn vs. VMI, Sept. 25 Interceptions: 3, vs. VMI, Sept. 25 Punts: 7, M. Mesi at UNH, Sept. 18 Interception Yards: 37, at UNC, Sept. 4 Punting Yards: 264, M. Mesi vs. VMI, Sept. 25 Forced Fumbles: 3, at UNC, Sept. 4 Punting Average: 44.0, M. Mesi vs. VMI, Sept. 25 Fumble Return Yards: 33, at UNC, Sept. 4 Punt Returns: 6, J. Shaw vs. VMI, Sept. 25 Forced Turnovers: 4, at UNC, Sept. 4; vs. VMI, Sept. 25 Punt Return Yards: 36, J. Shaw vs. VMI, Sept. 25 Turnovers: 1, at UNH, Sept. 18; vs. VMI, Sept. 25 Kickoff Returns: 6, J. Lustig at UNC, Sept. 4 Kickoff Return Yards: 135, J. Lustig at UNC, Sept. 4 Sacks: 2, at UNH, Sept. 18; vs. VMI, Sept. 25 Kickoff Return Average: 28.0, E. Brooks vs. VMI, Sept. 25 First Downs: 21, at UNC, Sept. 4 Interceptions: 2, R. Nickell vs. VMI, Sept. 25 Third Down Conversion %: .571 (8-for-14), vs. VMI, Sept. 25 Interception Yards: 37, W. Harrell at UNC, Sept. 4 Fourth Down Conversion %: 1.000 (2-for-2), at UNH, Sept. 18 Tackles: 16, C. Ndubueze at UNH, Sept. 18 Penalties: 6, at UNH, Sept. 18; vs. VMI, Sept. 25 Solo Tackles: 10, C. Ndubueze at UNH, Sept. 18 Penalty Yards: 56, vs. VMI, Sept. 25 Tackles for loss: 2.5, R. Nickell at UNC, Sept. 4 Possession Time: 35:13, at UNH, Sept. 18 Sacks: 1.0, J. Wright & L. Pendleton at UNH, Sept. 18; J. Wat son & A. O'Connor vs. VMI, Sept. 25 Pass Breakups: 1, seven times; most recent - A. Wheeling, C. Slye, J. Miller, Cra. Patterson vs. VMI, Sept. 25

Opponent	Rushes	Rush. Yds	Receptions	Rec. Yds.	Tackles	TFLs	Sacks
at UNC	9, Brooks, Sn	hith 45, Brooks	6, Lustig, Thompson	112, Lustig	15, Miller	2.5, Nickell	0.5, Watson, O'Connor
at UNH	23, Smith	63, Smith	3, Lustig, Thompson	55, Thompson	16, Ndubueze	1.0, (6 players)	1.0, Wright, Pendleton
VMI	15, Smith	52, Smith	4, Thompson	66, Thompson	6, McLaurin, Ndubueze	2.0, Watson	1.0, O'Connor, Watson
NU							
at LU							
URI							
at UD							
at TU							
VU							
at JMU							
UR							

2004 WILLIAM AND MARY WEEKLY I FADERS

2004 Opponent Single Game Highs

INDIVIDUAL GAME HIGHS	TEAM GAME HIGHS
Pass Attempts: 24, D. Durant (UNC), Sept. 4; J. Lyles (VMI), Sept. 25	Pass Attempts: 39, VMI, Sept. 25
Pass Completions: 14, D. Durant (UNC), Sept. 4	Pass Completions: 19, VMI, Sept. 25
Passing Yards: 234, D. Durant (UNC), Sept. 4	Passing Yards: 234, UNC, Sept. 4
Passing TDs: 2, D. Durant (UNC), Sept. 4	Passing TDs: 2, UNC, Sept. 4
Rushing Attempts: 15, J. Lewis (UNC), Sept. 4	Yards Per Pass: 16.7, UNC, Sept. 4
Rushing Yards: 133, R. McGill (UNC), Sept. 4	Rushing Attempts: 45, UNC, Sept. 4
Rushing TDs: 3, R. McGill (UNC), Sept. 4	Rushing Yards: 321, UNC, Sept. 4
Receptions: 6, A. Bowman (UNC), Sept. 4	Rushing TDs: 5, UNC, Sept. 4
Receiving Yards: 65, J. Phillips (UNC), Sept. 4	Yards Per Rush: 7.6, UNC, Sept. 4:
Receiving TDs: 1, A. Bowman (UNC) & D. Mitchell (UNC), Sept. 4	Total Yards: 575, UNC, Sept. 4
Total Offensive Yards: 244, D. Durant (UNC), Sept. 4	Points Scored: 49, UNC, Sept. 4
All Purpose Yards: 133, R. McGill (UNC), Sept. 4	Touchdowns Scored: 7, UNC, Sept. 4
Total Points: 18, R. McGill (UNC), Sept. 4	Field Goals Made: 2, VMI, Sept. 25
Points Kicking: 7, C. Barth (UNC), Sept. 4	Field Goals Attempted: 2, VMI, Sept. 25; UNH, Sept. 18
Points Rushing: 18, R. McGill (UNC), Sept. 4	PATs Attempted: 7, UNC, Sept. 4
Points Receiving: 6, A. Bowman (UNC) & D. Mitchell (UNC), Sept. 4	PATs Made: 7, UNC, Sept. 4
Field Goals Made: 2, B. Way (VMI), Sept. 25	Punts : 7, UNH, Sept. 18; VMI, Sept. 25
Field Goals Attempted: 2, C. McCormack (UNH), Sept. 18;	Punting Yards: 313, VMI, Sept. 25
B. Way (VMI), Sept. 25	Punting Average: 44.7, VMI, Sept. 25
PATs Attempted: 7, C. Barth (UNC), Sept. 4	Punt Returns: 7, UNC, Sept. 4 & UNH, Sept. 18
PATs Made: 7, C. Barth (UNC), Sept. 4	Punt Return Yards: 63, UNC, Sept. 4
Punts: 7, A. Peters (VMI), Sept. 25	Kickoff Returns: 5, UNC, Sept. 4; VMI, Sept. 25
Punting Yards: 313, A. Peters (VMI), Sept. 25	Kickoff Return Yards: 66, UNH, Sept. 18
Punting Average: 44.7, A. Peters (VMI), Sept. 25	Kickoff Return Average: 22.0, UNH, Sept. 18
Punt Returns: 5, J. Pollack (UNC), Sept. 4	Interceptions: n/a
Punt Return Yards: 47, J. Pollack (UNC), Sept. 4	Interception Yards: n/a
Kickoff Returns: 4, D. Bailey (UNH), Sept. 18	Forced Fumbles: n/a
Kickoff Return Yards: 66, D. Bailey (UNH), Sept. 18	Fumble Return Yards: n/a
Kickoff Return Average: 22.0, D. Bailey (UNH), Sept. 18	Forced Turnovers: 1, UNH, Sept. 18; VMI, Sept. 25
Interceptions: n/a	Turnovers: 4, UNC, Sept. 4; VMI, Sept. 25
Interception Yards: n/a	Sacks: 4, UNH, Sept. 18
Tackles: 14, F. Sparkman (UNC), Sept. 4	First Downs: 23, UNC, Sept. 4
Solo Tackles: 9, C. Graham (UNH), Sept. 18 Tackles for loss: 3.0, B. Flenory (UNH), Sept. 18	Third Down Conversion %: .833 (10-for-12), UNC, Sept. 4
Sacks: 2.0, B. Flenory (UNH), Sept. 18	Fourth Down Conversion %: .500 (1-2), UNH, Sept. 18 Penalties: 8, VMI, Sept. 25
Pass Breakups: 2, M. Rutberg, (UNH), Sept. 18	Penalty Yards: 66, VMI, Sept. 25
1 ass breakups. 2, 11. Ruberg, (01111), sept. 10	Possession Time: 28:19, UNC, Sept. 4
	1 05505500 1 mile, 20.17, 0100, 50pt. 7

W&M LONGEST PLAYS OF THE SEASON

Rushing: 21 yds, L. Campbell at UNH, Sept. 18
Rushing TD: 6 yds, E. Brooks vs. VMI, Sept. 25
Pass: 47 yds, L. Campbell to D. Thompson at UNH, Sept. 18
Passing TD: 46 yds, L. Campbell to J. Lustig at UNC, Sept. 4
Punt Return: 15 yds, J. Shaw vs. VMI, Sept. 25
Kickoff Return: 32 yds, J. Lustig at UNC, Sept. 4
INT Return: 37 yds, W. Harrell at UNC, Sept. 4
Punt: 64, M. Mesi vs. VMI, Sept. 25
Field Goal: 35 yds, G. Kuehn at UNH, Sept. 18
Drive: 88 yds, 8 plays, 1:34, TD, at UNC, Sept. 4

OPPONENT LONGEST PLAYS OF THE SEASON

Rushing: 49 yds, R. McGill (UNC), Sept. 4 Rushing TD: 12 yds, J. Lewis (UNC), Sept. 4 Pass: 38 yds, D. Durant to J. Pollack (UNC), Sept. 4 Passing TD: 29 yds, D. Durant to D. Mitchell (UNC), Sept. 4 Punt Return: 21 yds, J. Pollack (UNC), Sept. 4 Kickoff Return: 32 yds, M. Mason (UNC), Sept. 4 INT Return: n/a Punt: 62 yds, A. Peters (VMI), Sept. 25 Field Goal: 39 yds, B. Way (VMI), Sept. 25 Drive: 95 yds, 14 plays, 5:37, TD, (UNC), Sept. 4

WILLIAM AND MARY SINGLE-GAME RECORDS

INDIVIDUAL RECORDS

SCORING

Most Points 36, Bill Palese vs. Bridgewater, 1931

Most Touchdowns

6, Bill Palese vs. Bridgewater, 1931

Most PATs

8, Terry Regan vs. Davidson, 1972 8, Greg Kuehn vs. VMI, 2002

Most Field Goals

Chris Dawson vs. Lehigh, 1992
 Brian Shallcross vs. VU, 1995
 Brett Sterba vs. Northeastern, 2000

TOTAL OFFENSE

Most Yards 454, David Corley vs. N'eastern, 2000

RUSHING

Rush Attempts 37, Wes Meeteer vs. Davidson, 1969 37, Troy Keen vs. Northeastern, 1994 37, Derek Fitzgerald vs. Penn, 1995

Rushing Yards

257, Phil Mosser vs. Ohio Wesl., 1970

PASSING Pass Attempts 52, Mike Cook vs. UNH, 1998

Completions 35, Dave Murphy vs. Rutgers, 1983

Passing Yards 426, David Corley vs. N'eastern, 2000

Touchdown Passes 6, Shawn Knight vs. Maine, 1993

RECEIVING *Receptions* 13, Rich Musinski vs. URI, 2003 13, Glen Bodnar vs. Colgate, 1984

Receiving Yards 240, Dave Conklin vs. VMI, 1997

TD Receptions

4, Vito Ragazzo vs. WFU, 1949 4, Corey Ludwig vs. Maine, 1993

SACKS 3.5, Luke Cullinane vs. VU, 1996

INTERCEPTIONS 4, Jack Bruce vs. Richmond, 1947

INDIVIDUAL LONG PLAYS

Rush from scrimmage 95 yds, John Truehart vs. Elon, 1934

Pass Completion 87 yds, Dan Henning to Tom Scott vs. Navy, 1961

Punt

77 yds, Russell Brown, 197277 yds, Joe Agee, 197577 yds, Jack Freeman, 1942

Punt Return 101 yds, Dale Worrall vs. Bridgewater, 1932

Kickoff Return 100 yds, Dick Pawlewicz vs. UVA, 1974

Run With Fumble 91 yds, Meb Davis vs. Columbia, 1926

Run with Interception 93 yds, Marvin Graham vs. Virginia Tech, 1946

Field Goal 53 yds, Steve Christie vs. ETSU, 1987 53 yds, Steve Christie vs. UVA, 1988 53 yds, Brett Sterba vs. Delaware, 2000

TEAM RECORDS

Most Points Scored 95, vs. Bridgewater, 1931

Most Points Allowed 93, by Delaware, 1915

Most Yards Gained 681, vs. Richmond, 1991

Most Plays 100, vs. Virginia Tech, 1971

Rushing Yards 453, vs. Ohio Wesleyan, 1970 433, vs. Villanova, 1993 419, vs. Delaware, 1973 417, vs. Richmond, 1974 413, vs. VMI, 1993

Pass Attempts 55, vs. Virginia Tech, 1971

Pass Completions 35, vs. Rutgers, 1983

Passing Yards 498, vs. VMI, 1997

426, vs. Viiii, 1997 426, vs. Northeastern, 2000 414, vs. Miami (Ohio), 1982 412, vs. JMU, 1985 403, vs. East Carolina, 1981

First Downs 36, vs. VMI, 1991 36, vs. VMI, 1993

Most Interceptions 6, vs. Wake Forest, 1947

Best Defense Against the Run

-39 yds, vs. Colgate, 1988 -39 yds, vs. Villanova, 1996 -11 yds, Quantico, 1967 -6 yds, vs. Villanova, 1993

Best Defense Against the Pass

9 yds, vs. UMass, 1995
 9 yds, vs. East Carolina, 1980
 9 yds, vs. Appalachian State, 1976
 10 yds, vs. Furman, 1999
 11 yds, vs. VMI, 1993

William and Mary All-Time Offensive Performances

Note: This is corrected information from page 82 of the William and Mary football media guide. Changes were made in all three categories.

Top Passing Performances

- 426, Dave Corley vs. NU, 10/28/00 1.
- 406, Stan Yagiello vs. JMU, 9/28/95 2.
- 401, David Murphy at Marshall, 11/5/83 3.
- 399, Chris Garrity at ECU, 11/14/81 4.
- 5. 385, Greg DeGennaro at Bucknell, 9/20/86
- 383, Kenny Lambiotte vs. Colgate, 9/6/86 6
- 7. 381, Mike Cook at N. Iowa, 12/7/96*
- 8. 373, M. Cook vs. UNH, 10/24/98
- 9 360, D. Murphy vs. Rutgers, 10/22/83
- 10. 352, M. Cook at Ga. Southern, 9/6/97
- 11. 346, D. Corley vs. VMI, 9/14/02
- 12. 345, Chris Hakel vs. Delaware, 9/14/91 345, S. Yagiello vs. Norfolk St., 9/14/85
- 14. 339, M. Cook vs. Hampton, 10/31/98
- 15. 329, C. Garrity vs. Richmond, 11/21/81
- 16. 326, D. Corley vs. Delaware, 9/28/02
- 17. 325, M. Cook vs. VMI, 9/14/96
- 325, C. Hakel at Virginia, 9/29/90
- 19. 324, C. Hakel at Lehigh, 11/2/91 324, C. Hakel at UNC, 10/5/91

Most 200-yard Passing Games

1.	31	David Corley	1998-2002
2.	24	Chris Hakel	1987-1991
3.	22	Mike Cook	1994-1998
4.	20	Stan Yagiello	1982-1985
5.	13	Shawn Knight	1990-1994
6.	8	Lang Campbell	2001-present
6. 7.	-	Lang Campbell Kenny Lambiotte	2001-present 1985-1986
	-	U	-
	7	Kenny Lambiotte	1985-1986
7.	7 7 6	Kenny Lambiotte David Murphy	1985-1986 1981-1983

Top Rushing Performances

- 1. 257, Phil Mosser at Ohio Wes., 10/3/70
- 219, Derek Fitzgerald vs. Penn., 10/14/95 2.
- 201, Alvin Porch at UConn., 10/18/97 3.
- 4. 198, Jon Smith at UNH, 10/19/02
- 189, D. Fitzgerald at NU, 9/16/95 5. 189, D. Fitzgerald vs. Villanova, 10/23/93
- 7. 186, A. Porch vs. Boston, 9/27/97
- 8. 183, A. Porch vs. Delaware, 11/2/96
- 9. 181, Robert Green at Navy, 9/21/91
- 10. 180, R. Green at Citadel, 9/8/90
- 11. 177, Tyrone Shelton vs. ETSU, 11/4/89 177, Hameen Ali vs. Delaware, 10/10/98
- 13. 173, A. Porch vs. Richmond, 11/15/97
- 14. 172, Bill Bowman vs. WFU, 9/19/53
- 15. 171, Jim Kruis vs. Navv. 10/16/76
- 16. 170, Troy Keen at Furman, 9/17/94
- 17. 165, R. Green vs. VMI, 10/13/90
- 18. 164, T. Shelton at Furman, 11/3/90
- 164, Keith Fimian vs. Virginia, 9/18/76
- 20. 159, A. Porch vs. JMU, 10/11/97

Most 100-yard Rushing Games

1991-1995

1988-1991

1993-1997

1975-1977

1992-1995

1987-1990

1983-1986

1996-2000

2000-present

- 1. 19 Derek Fitzgerald 2. 15 Robert Green
- 3. 14 Alvin Porch
- 4. 11 Jim Kruis
- 5. 10 Troy Keen
- 9 6. Tyrone Shelton
- 7. 7 Michael Clemons
- 8. 5 Hameen Ali, III
- 9. 4 Jon Smith
- 4 Komlan Lonegran 1998-2001 11. 3 Delmus Coley 2003-present

- **Top Receiving Performances**
- 1. 240, David Conklin at VMI, 9/13/97
- 226, Mike Sutton at Marshall, 11/5/83 2.
- 211, Kurt Wrigley vs. UR, 11/21/81 3.
- 4 198, Ron Gilliam vs. JMU, 9/28/85
- 5. 195, Chris Rosier at UConn., 10/18/97
- 6 194, Rich Musinski vs. Delaware, 9/28/02
- 7 191, R. Musinski at URI, 10/25/03
- 8. 184, C. Rosier at Maine, 10/7/00
- 9. 183, Glenn Bodnar at Colgate, 11/10/84
- 10. 182, Dave Szydlik vs. JMU, 9/28/85
- 11. 168, C. Rosier at JMU, 10/28/00
- 12. 164, R. Musinski vs. UNH, 9/29/01
- 13. 162, D. Conklin vs. UConn., 11/14/98
- 14. 161, R. Musinski at UMass, 9/1/01
- 15. 158, Harry Mehre vs. Lehigh, 9/17/88
- 16. 157, Corey Ludwig at Delaware, 9/11/93
- 17. 154, C. Ludwig at Lehigh, 11/2/1991
- 18. 152, D. Conklin at N. Iowa, 12/7/96*
- 19. 151, R. Musinski at App. State, 12/1/01*
- 20. 150, C. Rosier at Hampton, 10/31/98

Most 100-yard Receiving Games

1.	21	Rich Musinski	1999-2003
2.	12	David Conklin	1995-1999
3.	8	Chris Rosier	1996-2000
	8	Mark Compher	1987-1990
5.	7	Josh Whipple	1992-1996
6.	6	Ron Gilliam	1983-1985
	6	Corey Ludwig	1989-1993
8.	5	Terry Hammons	1991-1995
	5	Mike Sutton	1981-1983
10.	4	Harry Mehre	1985-1988
	4	Jeff Sanders	1982-1984
	4	Dave Szydlik	1984-1987
	4	Mike Tomlin	1990-1994
	4	Kurt Wrigley	1980-1982

William and Mary Season Performances

Top Passing Performances

1.	322	Lang Campbell vs. UNC	Sept. 4
2.	160	Lang Campbell vs. VMI	Sept. 25
3.	148	Lang Campbell vs. UNH	Sept. 18

Top Rushing Performances

10	p Kus	aning remominances	
1.	63	Jon Smith, vs. UNH	Sept. 18
2.	52	Jon Smith, vs. VMI	Sept. 25
3.	45	Elijah Brooks vs. UNC	Sept. 4
4.	42	Lang Campbell vs. UNH	Sept. 18
5.	38	Trevor McLaurin vs. VMI	Sept. 25
6.	35	Lang Cambell vs. UNC	Sept. 4
7.	28	Elijah Brooks vs. VMI	Sept. 25
8.	24	Jon Smith vs. UNC	Sept. 4
9.	13	Dom. Thompson vs. UNC	Sept. 4
10	. 10	Elijah Brooks vs. UNH	Sept. 18

Top Receiving Performances

1.	112	Josh Lustig vs. UNC	Sept. 4
2.	83	Dom. Thompson vs. UNC	Sept. 4
3.	66	Dom. Thompson vs. VMI	Sept. 25
4.	55	Dom. Thompson vs. UNH	Sept. 18
5.	51	Josh Lustig vs. UNH	Sept. 18
6.	48	Joe Nicholas vs. UNC	Sept. 4
7.	47	Joe Nicholas vs. VMI	Sept. 25
8.	40	Corey Davis vs. VMI	Sept. 25
9.	29	John Pitts vs. VMI	Sept. 25
10.	28	John Pitts vs. UNC	Sept. 4

1

200-yard Passing Games 1

Lang Campbell


100-yard Rushing Games

100-yard Receiving Games

Josh Lustig

2004 William and Mary Scoring Drives/Plays

Opponent	Obtained	Plays	Yards	ТОР	Result	Quarter	Play
North Carolina	Fumble	3	62	0:58	TD	First	Lustig 46-yard pass from Campbell
North Carolina	Kickoff	12	73	5:56	TD	First	Campbell 5-yard run
North Carolina	Fumble	4	4	1:40	TD	Second	Campbell 1-yard run
North Carolina	Interception	4	-2	1:37	FG	Second	Kuehn 21-yard field goal
North Carolina	Kickoff	10	80	4:22	TD	Third	Smith 2-yard run
North Carolina	Punt	8	88	1:34	TD	Fourth	Thompson 6-yard pass from Campbell
New Hampshire	Missed FG	13	67	5:12	FG	Second	Kuehn 27-yard field goal
New Hampshire	Punt	8	28	4:20	FG	Third	Kuehn 35-yard field goal
New Hampshire	Punt	10	64	4:34	FG	Fourth	Kuehn 21-yard field goal
VMI	Punt	10	63	4:00	TD	Second	Smith 2-yard run
VMI	Fumble	6	31	1:59	TD	Second	Brooks 6-yard run
VMI	Interception	2	34	0:34	TD	Second	Thompson 13-yard pass from Campbell
VMI	Interception	3	30	1:00	TD	Second	Nicholas 27-yard pass from Campbell
VMI	Kickoff	10	57	5:37	TD	Third	Smith 4-yard run
VMI	Punt	11	84	5:41	TD	Fourth	Taylor 4-yard pass from Potts



Sophomore linebacker Ryan Nickell corrals his second interception of the game in Saturday's 42-6 win over VMI.

TRIBE FOOTBALL HONOR ROLL

<u>A-10 Offensive Player of the Week</u> Lang Campbell, Sr., QB - Sept. 5

I-AA.org Weekly All-Star Lang Campbell, Sept. 5

Don Hansen National Offensive Co-Player of the Week Lang Campbell, Sept. 5

A-10 Special Teams Player of the Week Greg Kuehn, Sept. 19

Atlantic 10 Preseason Honors First Team Offense: Lang Campbell, QB Adam Bratton, TE

First Team Defense: Travis McLaurin, LB

Second Team Specialists: Michael Mesi, P Greg Kuehn, PK

I-AA.org Preseason Honors Honorable Mention All-America: Lang Campbell, QB

Don Hansen's Football Gazette I-AA Preseason Top 40: William & Mary #38



Sophomore Elijah Brooks scores his first TD in the Green and Gold Saturday against VMI.

	WILLIAM AN					
	WM In	WM	WM	WM FGs	WM No	WM RZ
Opponent	Red Zone	TDs	FGs	Missed	Score	Score %
North Carolina	5	4	1	0	0	100.0
New Hampshire	3	0	3	0	0	100.0
VMI	5	5	0	0	0	100.0
Northeastern						
Liberty						
Rhode Island						
Delaware						
Towson						
Villanova						
James Madison						
Richmond						
	13	9	4	0	0	100.0
SEASON		-		-	0	100.0
	Орј	ponents		ed-Zone		
SEASON	Opp . In	ponents Opp.	in the R Opp.	ed-Zone Opp. FGs	Opp. No	Opp. RZ
SEASON Opponent	Opp . In Red Zone	ponents Opp. TDs	in the R Opp. FGs	ed-Zone	Opp. No Score	Opp. RZ Score %
SEASON Opponent North Carolina	Opp. In Red Zone 6	ponents Opp.	in the R Opp.	ed-Zone Opp. FGs	Opp. No	Opp. RZ <u>Score %</u> 100.0
SEASON Opponent North Carolina New Hampshire	Opp. In Red Zone 6 2	Opp. TDs 6 1	in the R Opp. FGs 0 0	ed-Zone Opp. FGs <u>Missed</u> 0 1	Opp. No Score	Opp. RZ <u>Score %</u> 100.0 .500
SEASON Opponent North Carolina New Hampshire	Opp. In Red Zone 6	onents Opp. TDs 6	in the R Opp. FGs 0	ed-Zone Opp. FGs Missed 0	Opp. No Score 0	Opp. RZ <u>Score %</u> 100.0
SEASON Opponent North Carolina New Hampshire VMI	Opp. In Red Zone 6 2	Opp. TDs 6 1	in the R Opp. FGs 0 0	ed-Zone Opp. FGs <u>Missed</u> 0 1	Opp. No Score 0 1	Opp. RZ <u>Score %</u> 100.0 .500
SEASON Opponent North Carolina New Hampshire VMI Northeastern Liberty	Opp. In Red Zone 6 2	Opp. TDs 6 1	in the R Opp. FGs 0 0	ed-Zone Opp. FGs <u>Missed</u> 0 1	Opp. No Score 0 1	Opp. RZ <u>Score %</u> 100.0 .500
SEASON Opponent North Carolina New Hampshire VMI Northeastern Liberty	Opp. In Red Zone 6 2	Opp. TDs 6 1	in the R Opp. FGs 0 0	ed-Zone Opp. FGs <u>Missed</u> 0 1	Opp. No Score 0 1	Opp. RZ <u>Score %</u> 100.0 .500
SEASON Opponent North Carolina New Hampshire VMI Northeastern Liberty Rhode Island	Opp. In Red Zone 6 2	Opp. TDs 6 1	in the R Opp. FGs 0 0	ed-Zone Opp. FGs <u>Missed</u> 0 1	Opp. No Score 0 1	Opp. RZ <u>Score %</u> 100.0 .500
SEASON Opponent North Carolina New Hampshire VMI Northeastern Liberty Rhode Island Delaware	Opp. In Red Zone 6 2	Opp. TDs 6 1	in the R Opp. FGs 0 0	ed-Zone Opp. FGs <u>Missed</u> 0 1	Opp. No Score 0 1	Opp. RZ <u>Score %</u> 100.0 .500
SEASON	Opp. In Red Zone 6 2	Opp. TDs 6 1	in the R Opp. FGs 0 0	ed-Zone Opp. FGs <u>Missed</u> 0 1	Opp. No Score 0 1	Opp. RZ <u>Score %</u> 100.0 .500
SEASON Opponent North Carolina New Hampshire VMI Northeastern Liberty Rhode Island Delaware Towson	Opp. In Red Zone 6 2	Opp. TDs 6 1	in the R Opp. FGs 0 0	ed-Zone Opp. FGs <u>Missed</u> 0 1	Opp. No Score 0 1	Opp. RZ <u>Score %</u> 100.0 .500
SEASON Opponent North Carolina New Hampshire VMI Northeastern Liberty Rhode Island Delaware Towson Villanova	Opp. In Red Zone 6 2	Opp. TDs 6 1	in the R Opp. FGs 0 0	ed-Zone Opp. FGs <u>Missed</u> 0 1	Opp. No Score 0 1	Opp. RZ Score % 100.0 .500

Game Four - Northeastern at William and Mary - October 2, 2004 - 1:00 p.m.

2004 WILLIAM AND MARY GAME-BY-GAME RESULTS

UNC 49, W&M 38

CHAPEL HILL, NC (9/4/04) -- Despite career days from Lang Campbell and Josh Lustig and four first-half turnovers, the Tar Heels used three fourth-quarter TDs from Ronnie McGill to rally past the Tribe, 49-38, at Kenan Stadium.

Campbell had the Divison I-A North Carolina defense on its "heels" most of the afternoon, throwing for a career-high 322 yards and two TDs, including a 46-yard strike to Lustig to open the scoring. Lustig hauled in a career-best 112 yards on six catches. Campbell added a pair of rushing TDs in the first half and Greg Kuehn booted a 21-yard FG as time expired, as the Tribe built a 10-point halftime lead.

Stephen Cason and Alan Wheeling each forced a fumble in the first half, Travis McLaurin recovered two fumbles in the first half, including one he returned 33 yards and Wade Harrell returned his third-career interception 37 yards to set up Keuhn's FG, as W&M forced four turnovers in a game for the first time since 2002 (IU). James Miller, who also recovered a fumble, led the Tribe with 15 tackles.

Dominique Thompson, a NC native, caught six passes for 83 yards and a TD, while Jon Smith added a 2-yard TD run.

		2						
****	134		1	2	3	4	Final	
	am and Maı 1 Carolina	ry	14 7	10 7	7 14	7 21	38 49	
Coord	na Cumuna							
	ing Summa Team	Score						Time
1st	W&M	Lustig 46	pas	s fron	n Ca	mphe	11	12:29
		(Kuehn ki				r		
	UNC	Lewis 12	run	(Bart	h kio	ck)		6:46
a 1	W&M	Campbell	5 r	un (K	uehr	h kick))	0:50
2nd	UNC W&M	Scott 8 ru					``````````````````````````````````````	13:07 7:35
	W&M	Campbell FG Kuehi	1^{1}_{121}	un (K	uem	I KICK	,	0:00
3rd	UNC	Bowman			om	Durar	nt	11:49
		(Barth kic		L				
	W&M	Smith 2 r						7:27
	UNC	Mitchell 2	29 p	oass fr	om l	Duran	t	1:50
4th	UNC	(Barth kic		(Deart	h 1.1.	-1-)		13:32
401	UNC	McGill 4 McGill 10						13:32
	UNC	McGill 7						6:57
	W&M	Thompson					obell	0:00
		(Kuehn ki	ck)					
			v	V&M			UNC	
	Downs			1			23	
	es - Yards			1-120			45-34	
	`mp-Int Yards			1-23-0 22	J		24-14- 234	·1
	Offense			42			234 575	
	Plays			2			69	
Fumb	oles - Lost		0	-0			3-3	
	own Conv.			-16			10-12	
Penal	ties - Yards s by - Yards			-45			3-20	
	of Possessi			-1 1:41			0-0 28:19	
Rush		IOII	5	1.41			20.19	
W&N	A: Brooks 9	-45, Camp	bell	6-35	(2 T)	D), Sn	nith 9-24	4 (TD),
Thon	npson 1-13,	Parrott 1-4	, N	IcLau	rin 5	-1.		
UNC	: McGill 13			Lewis	15-1	125 (T	D), Sco	tt 11-
Passi		Durant 6-13						
	IIg A: Campbel	1 23-41-0 3	322	(2 TD)	n			
	: Durant 14							
Rece				<i>'</i>				
W&N	A: Lustig 6-							
		2-28, Brat kle 1-6, Pa			McI	Laurin	1-12, B	rooks
UNC	: Bowman (8-65	Holle	-v 2-35	
one		-38, Mitch						
Defe	nse							
	A: Miller 1	5 (8 solo,	FR	, BrU	(p),	Tra. 1	McLauri	in 7 (2
FR),	Cas	on 6 (FF, P	BU), Nicl	kell (5(2T)	FL), O'(Connor
3 (INT)		sack, 2 Q	ыЦ), wat	son	5 (0.5	sack),	namen
	ndance: 43,	500						
	/		- Ta	me I	Fou	ır - Ì	North	easter
		```	Ju			- 1	, 01 110	

### W&M 9, #10 UNH 7

DURHAM, NH (9/18/04) - All-conference kicker Greg Kuehn connected on field goals of 27, 35 and 21 yards and the Tribe defense held the Wildcats' high-powered offense in check, as W&M won its conference-opener, 9-7, over 10th-ranked New Hampshire at rained-soaked Cowell Stadium.

Playing in heavy rains from the remnants of Hurricane Ivan, W&M held UNH to 226 offensive yards, nearly 150 below its average, after yielding 575 yard to North Carolina two weeks prior. It was the fewest yards allowed by a W&M defense since yielding 141 to Massachusetts in the 2001 season-opener.

All-American candidate Lang Campbell and the Tribe offense were efficient in the treacherous conditions, as Campbell threw for 148 vards on 11 for 23 passing and ran for 42 yards on 14 attempts. With 148 passing yards, he moved into 10th place on the W&M career passing list. Senior Jon Smith churned out 63 vards on 23 carries.

Kuehn kicked three field goals for the fourth time in his career, with the last coming in a win over Rhode Island on Oct. 25, 2003.

Chris Ndubueze paced the defense with a career-high 16 tackles, including 10 solo stops. Junior Larry Pendleton tallied seven tackles and a sack, while sophomore Josh Wright, who made his first career start, also recorded a sack.

The win gave W&M its first victory over a ranked opponent since knocking off 15th-ranked Northeastern in Williamsburg on Oct. 26, 2002.

William and Ma #10 New Hamp		<b>1</b> 0 7	<b>2</b> 3 0	<b>3</b> 6 0	<b>4</b> 0 0	Final 9 7	
Scoring Summa Qtr Team 1st UNH 2nd W&M 3rd W&M W&M	ary Score Harvey FG Kuel FG Kuho FG Kuel	nn 27 en 35	McC	orm	ack l	kick)	<b>Time</b> 5:48 0:00 9:41 3:06
First Downs Rushes - Yards Att-Cmp-Int Pass Yards Total Offense Total Plays Fumbles - Lost 3rd Down Conv Penalties - Yard Sacks by - Yard Time of Possess <b>Rushing</b>	s s	13 48 23 14 27 71 2- 5- 6-: 2-	-123 -11-0 8 1 1 16 50			UNH 13 42-12 21-12 103 226 63 1-0 5-16 2-25 4-18 24:47	3 -0
W&M: Smith 2: 3-9, Parrott 1-2, UNH: Harvey 2 2-1. <b>Passing</b> W&M: Campbe UNH: Santos 21 <b>Receiving</b> W&M: Thomps	Thompso 8-75 (TD) 11 23-11-0 1-12-0 103	n 1-(- , Sant 148.	1). os 9-	35, 1	МсС	oy 3-12,	, Bailey
Weder: Holps Brooks 1-8, Trin UNH: Kreider Bailey 1-5, Harv <b>Defense</b> W&M: Ndubue (4 solo, TFL), R (sack), Kelly 5 ( Attendance: 3,	ikle 1-5. 4-27, Wil vey 1-3. ze 16 (10 s iley 7 (TF TFL), Wr	liams solo). L), M	3-38 Mille cCart	, Di r 9 ( hy 7	ner 5 sol	2-21, B	all 1-9, .aurin 8

W&M 42, VMI 6 WILLIAMSBURG (9/25/04) - All-American candidate Lang Campbell threw for 137 yards and a pair of touchdowns in the first half to surpass the 3,000-yard mark for his career, as W&M used four second-quarter touchdowns and another outstanding defensive effort to knock off state-rival VMI, 42-6, in front of 8,101 fans at Zable Stadium.

Plaving on his 23rd birthday, Campbell went over the 3,000-yard plateau in the first quarter and went on to complete 11-of-15 passes for 160 yards to move into ninth place (3,136) on the College's career passing yards lists. With two TD passes, Campbell also moved into eighth place (28) on the career list at W&M.

The Tribe defense forced four turnovers for the second time this season (UNC) and held the Keydets to 197 total yards, the first time a W&M defense surrendered fewer than 200 total yards since a season-opening win at UMass in 2001 (146). Dating back to a 9-7 win at UNH on Sept. 18, W&M has not allowed a touchdown for over seven consecutive quarters, a feat that has not been accomplished since 1995.

Sophomore linebacker Ryan Nickell recorded interceptions on consecutive VMI offensive plays from scrimmage, while all-conference linebacker Travis McLaurin and Chris Ndubueze each had six tackles and defensive end Adam O'Connor recorded five stops, a sack and three quarterback hurries.

Senior tailback Jon Smith led the Tribe ground game with 52 yards and two TDs, as he inched closer to 2,000 rushing yards for his career (1,899).

VMI			<b>1</b> 0	2 6	<b>3</b> 0		Final 6	
	am & Mary		0	28	7	7	42	
VV 1111			0	20	'	'	42	
Scor	ing Summa	rv						
	Team	Šcore						Time
2nd	W&M	Smith 2 ru						14:56
	W&M	Brooks 6		(Kueł	ın ki	ck)		12:42 7:35
	VMI		FG Way 28					
	W&M	Thompson			fron	ı Ca	mpbell	3:58
	337.0 3.4	(Kuehn ki				-	1 11	0.50
	W&M	Nicholas 2 (Kuehn ki			om (	am	pbell	2:52
	VMI	FG Way 3						0:42
3rd	W&M	Smith 1 ru		Kuehr	ı kic	k)		9:23
4th	W&M	Taylor 4 p					ehn kick	) 6:20
-	-			V&M			VMI	
	Downs			9			15 31-49	
	ies - Yards							2
	Cmp-Int				39-19	-3		
	Yards			07			148 197	
	Offense			05 8			70	
	Plays bles - Lost			o -1			2-1	
	Dies - Lost Down Conv.			-1 -14			2-1 3-17	
	lties - Yards			-14 -56			8-66	
	s by - Yards			-22			3-22	
Time	s by - rarus of Possessi	on		-22 3:10			26:50	
Rust		on	5	5.10			20.50	
	M: Smith 15	5-52 (2 TF	0.1	McL a	ırin	8-38	Brooks	12-28
	, Parrott 2							
115		.,		,			-,	r
	: Hollingsw	orth 10-19.	Mi	zzer 9	-14.	Jack	son 4-12	2. Lyles
	Poldiak 5-3.				,			-,,
Pass	ing							
	M: Campbel						-4-0 47	(TD).
VMI	VMI: Lyles 24-9-3 64, Poldiak 15-10-0 84.							
Rece	eiving							

W&M: Thompson 4-66 (TD), 2-47 (TD), Davis 2-40, Pitts 2-29, McLaurin 2-6, Parrott 1-13, Taylor 1-4 (TD), Brooks 1-2. VMI: Burden 5-57, Jackson 4-25, Gilliland 2-22, Monteleone

2-15. Defense

W&M: McLaurin 6 (4 solo, TFL), Ndubueze 6 (3 solo), O'Connor 5 (sack, FF, 3 QBH), Cason 3 (TFL), Muldrow 3 (.5 TFL), Waston, 2 (sack, 2 TFL, FR), Nickell 2 (2 INT), Miller 2 (INT, PBU), Williamson 1 (.5 TFL). Attendance: 8,101

### WILLIAM AND MARY FOOTBALL HONORS CANDIDATES

LANG CAMPBELL QB, Senior Winchester, VA / Handley

Campbell, an All-American candidate, was a third team all-conference performer in 2003 and was named to the preseason First Team All-Atlantic 10 squad this year. Campbell earned A-10 Offensive Player of the Week honors for his efforts at UNC, where he completed 23 of 41 passes for a career-high 322 yards and two TD passes. In addition, Campbell added a pair of rushing TDs and was the Tribe's second-leading rusher with 35 yards on six carries. Please see page 3 for more on Lang Campbell.

### Campbell's 2004 Statistics

Att-Comp-Int	Pct	Yds	TD	Lng	Avg/G	Eff
79-45-0	.570	630	4	47	210.0	140.6

**GREG KUEHN** PK, Junior Potomac Falls, VA / Potomac Falls

Kuehn is a two-time all-conference performer and has led the Tribe in scoring in each of the last two seasons. A preseason Second Team All-Atlantic 10 selection, Kuehn connected on a 21-yard field goal at UNC as time expired in the first half. At UNH, he provided all of W&M's scoring with field goals of 27, 35 and 21 yards. He ranks seventh in the league in total scoring and is first among kickers.

Kuehn's 2004 Statistics											
FGM	FGA	Pct	Lng	XPM	XMA	Pts					
4	5	.800	35	11	11	23					

### PATRICK MULLOY OL, Junior West Chester, PA / Salesianum

Mulloy has started most of the last two seasons and will anchor the offensive line at the center position. One of the top returning blockers in the league, Mulloy is the team's strongest lineman with 440 lb. bench press. After missing the first three games of 2003, Mulloy returned to start the final seven and played a major role in the offense's late-season surge. Mulloy, along with the rest of the offensive line, had a solid effort at UNC against a bigger Tar Heel defensive front, as the W&M o-line did not allow a sack.

### TRAVIS McCLAURIN LB, Junior Wilmington, DE / Thomas McKean

McLaurin was a Third Team All-Atlantic 10 performer in 2003 after recording 120 total tackles, which ranked second on the team. A preseason first team all-conference selection, McLaurin was the Tribe's second-leading tackler at UNC, making seven stops. He also recovered two Tar Heel fumbles, including one he returned 33 yards to set up a Tribe TD. At UNH, he made eight tackles, including one for a loss.

McClaurin's 2004 Statistics										
UA	AT	TT	TFL/Yds	TPG	Sacks	FR	Int			
13	8	21	2/4	7.0	0.0	2	0			

ADAM O'CONNOR DL, Junior Greensboro, NC / Ragsdale

O'Connor was a standout performer last fall in his first season as a starter for the Tribe and is an all-conference candidate entering the 2004 campaign. O'Connor has been a dominant pass rusher this season with 1.5 sacks and five quarterback hurries through three games. He forced a fumble and registerd one of his sacks against VMI Saturday.

	O'Connor's 2004 Statistics										
UA	AT	TT	TFL/Yds	Sacks/Yds	QBH	FF					
8	3	11	2.5/-11	1.5/-9	5	1					

### MATTHEW WITHAM OL, Senior Newark, DE / Tatnall School

Witham is the Tribe's biggest offensive lineman and has started every game over the last two seasons (21). He participated in 605 snaps in 2003, the most on the offensive line. Witham was named the coaching staff's offensive player of the week for his efforts in the 59-21 win over Richmond in the season finale. Witham and the rest of the offensive line were key components of Campbell's outstanding performance at UNC. The o-line was again solid in terrible field conditions at UNH. ADAM BRATTON TE, Junior Montoursville, PA / Montoursville

Bratton was named to the preseason first team all-conference squad and is poised for a breakout season after a solid spring game and off-season workouts. He caught seven passes for 77 yards in 2003. At UNC, Bratton got off on the right foot, catching one pass for 18 yards.

	1	Bratton	's 2004 S	Statistics
<b>Rec</b> 1	Yds	Avg	Lng	TD
1	18	18.0	18	0

JAMES MILLER DB, Junior Norfolk, VA / Lake Taylor

Miller has evolved into one of the Tribe's top defensive contributors. He had a 15-tackle effort at UNC in the seasonopener in which he also broke up a pass and recovered a fumble. Against UNH, Miller was the Tribe's second-leading tackler with nine total stops. He recorded his first INT of the season against VMI on Saturday.

Miller's 2004 Statistics										
UA	AT	TT	TFL/Yds	TPG	Sacks	FR	Int			
15	11	26	0/0	8.7	0.0	1	1			

### **CHRIS NDUBUEZE** LB, Junior Lanham, MD / DeMatha

Ndubueze was one of the Tribe's top defenders in 2003 and is emerging as a potential all-conference performer. He recorded a career-high 16 tackles in the Tribe's win at New Hampshire, including 10 solo stops. Ndubueze is the team's second-leading tackler with 25 stops on the year

	Ndubueze's 2004 Statistics										
UA	AT	TT	TFL/Yds 0/0	TPG	Sacks	FR	Int				
14	11	25	0/0	8.3	0.0	0	0				

### QUARTERBACK CLUB PLAYERS OF THE WEEK

### For the Week of Sept. 25, vs. VMI

### OFFENSE

JON SMITH, SR., TB



Smith was the Tribe's leading rusher against VMI, racking up 52 yards on 15 carries, and scored a pair of touchdowns. He moved closer to 2,000 career rushing yards, as he now only needs 101 (1,899). He averaged 3.5 yards per attempt against the Keydets and had a long of nine yards.

### DEFENSE


RYAN NICKELL, SO., LB



Nickell recorded the first two interceptions of his career on consecutive VMI offensive plays from scrimmage in the second quarter that led to two short W&M scoring drives. He was also in on two tackles.

### SPECIAL TEAMS

MIKE MESI, SR., P



Mesi averaged 44.0 yards per punt on six kicks Saturday, totaling 264 yards on the afternoon. He booted a career-long of 64 yards on his first punt of the game and dropped one kick inside the Keydets' 20yard line.

### **Previous Winners:**

North Carolina - Sept. 4 Lang Campbell, Sr., Quarterback 23-41-0, 322 yds, 2 TD; 6 att., 35 yds, 2 TD

<u>New Hampshire - Sept. 18</u> Cody Morris, So., Lineman

### **Previous Winners:**

North Carolina - Sept. 4 James Milller, Jr., S 15 TT, 8 UT, FR, BrUP

<u>New Hampshire - Sept. 18</u> Chris Ndubueze, Jr., LB 16 total tackles, 10 solo

### **Previous Winners:**

North Carolina - Sept. 4 Josh Lusitg, Sr. WR/KR 6 ret., 135 yds, 22.5 avg; 6 rec., 112 yds, TD

<u>New Hampshire - Sept. 18</u> Greg Kuehn, Jr. PK 27, 35, and 21-yard FGs in 9-7 win.

### 2004 William and Mary Football William & Mary Combined Team Statistics (as of Sep 27, 2004) All games

RECORD: ALL GAN CONFERI	MES ENC	Е	• • •	•••	••	(2 (1	ERA 2-1- -0-	-0) -0)	(	HOME (1-0- (0-0-	-0) (1 -0) (1	WAY -1-0	0)	_	(0- (0-	TRA 0-0 0-0	)		
NON-CON	NFE	REN	CE.	•••	••	(1	1-	-0)		(1-0-	-0) (0	-1-	0)		(0-	0-0	)		
DATE		ONENI				W/I		SCORE			TEAM STATISTIC					WM			OPP
Sep 04, 2004 at				 na		 I		 38-49	43500		FIRST DOWNS					53			51
*Sep 18, 2004 at						W		9-7	3512		Rushing					19			25
Sep 25, 2004	VMI					W	4	<b>12-6</b>	8101		Passing					33			20
* denotes confer	rence	game	2								Penalty					1			6
	an				Nat	3			<b>3</b> / C		RUSHING YARDAG Yards gained					341 124			513 579
RUSHING		Att G			Net	Avg	TDI	long	Avg/G		Yards gained Yards lost r					±24 83		5	66
Jon Smith	3	47	147	10	137	2.9	3	11	45.7		Rushing Atte	-			-	L24		1	L18
Elijah Brooks	3	25	91	8	83	3.3	1	12	27.7		Average Per	-			:	2.8		4	1.3
Lang Campbell	3	24	110	38	72	3.0	2	21	24.0		Average Per (	Jame	• • • • •		11	3.7		171	0
Trevor Mclaurin		16	50	2	48	3.0	0		16.0		TDs Rushing.					6			6
Levince Parrott	3	4	13	0	13	3.2	0	7	4.3		PASSING YARDAG					577			185
Domin. Thompson Team	3 3	3 4	13 0	16 4	-3 -4	-1.0 -1.0	0 0		-1.0 -1.3		Att-Comp-Int				87-49	9-0 7.8	5	84-45	5.8
Michael Potts	3 1	1	0	* 5	-4 -5	-5.0	0		-1.3		Average Per 1 Average Per (					7.0 3.8			).8
Total	-	124	424	83	341	2.8	6		113.7		Average Per (				22			161	
Opponents	3	118	57 <b>9</b>	66	513	4.3	6	49	171.0		TDs Passing.					5			2
											TOTAL OFFENSE.	• • • • • •	• • • • •		10	018		9	998
PASSING	GP		c At	t-Cmp	-Int	Pct	Yds	TD	Lng Avg/	G	Total Plays.					211			202
<b>A</b> 11									48.010	-	Average Per	-				1.8			1.9
Lang Campbell Michael Potts		140.6		79-45 8-4-(		57.0 50.0	630 47	4 1	47 210. 32 47.		Average Per ( KICK RETURNS:				339 11-2			332 13-1	
Total		140.6		87-49		56.3	677		47 225.		PUNT RETURNS:					-35		14-	
Opponents		100.4		84-45		53.6	485		38 161.		INT RETURNS: #					-37			)-0
											FUMBLES-LOST				:	3-2		e	5-4
RECEIVING	GP	No.	Yds	Avg	TD :	Long A	wg/G				PENALTIES-YARD	3	• • • • •		17-3	L51		13-1	
											PUNTS-AVG				20-30		1	16-37	
Domin. Thompson			204	15.7	2	47	68.0				TIME OF POSSES				33			26:	
Josh Lustig Joe Nicholas	2 3		163 104	18.1 14.9	1 1		81.5 34.7				3RD-DOWN CONVER 4TH-DOWN CONVER				21,	1/4		18/	/45 L/3
John Pitts	3	6	77	12.8	0		25.7				TII-DOWN CONVE	COTONO	••••			1/1		-	./ 5
Elijah Brooks	3	3	20	6.7	0	10	6.7				INTERCEPTIONS	No.	Yds	Avg	TD I	long			
Trevor Mclaurin	3	3	18	6.0	0	12	6.0												
Corey Davis	1	2	40	20.0	0	32	40.0				Ryan Nickell	2				0			
Levince Parrott		2	18	9.0	0	13	6.0				Wade Harrell	1				37			
Matt Trinkle Adam Bratton	3 2	2 1	11 18	5.5 18.0	0 0	6 18	3.7 9.0				James Miller Total	1				0 37			
John Taylor	2	1	4	4.0	1	4	2.0				Opponents					0			
Total	-	49	677	13.8	5		25.7				opponencert			0.0	Ŭ	Ŭ			
Opponents	3	45	485	10.8	2	38 1	.61.7				PUNTING	No.	Yds	Avg	Long	J TB	FC	120	Blko
FIELD GOALS	FGM-	FGA	Pct	01-19	20-2	9 30-3	89 40-	-49 5	0-99 Lg	Blk	Mike Mesi		729						(
Greg Kuehn	 4-	5 6	0 0	0-0	3-3	 1-1	0-		 0-0 35	0	Team Total	1 . 20				) 0 1_0		0 2	1 1
steg Kueini		5 6	0.0	0-0	5-5	1-1	. 0	-1	0-0 35	U	Opponents							4	(
SCORING	TΠ	FGs				v Pass		9 Saf	Points		PUNT RETURNS		Yds		TD 1	ong			
														-		-			
Greg Kuehn				11 0.		0 0-0		0	23		Jonathan Shaw	6				15			
Jon Smith		0-0	0-			0 0-0		0	18		Josh Lustig			-1.0		0			
Lang Campbell Domin. Thompson		0-0	0-			0 0-0 0 0-0		0 0	12 12		Total Opponents		35 78		0 0	15 21			
Jomin. Thompson Joe Nicholas		0-0	0- 0-			0 0-0 0 0-0			12		opponents	. 14	78	5.0	U	41			
Elijah Brooks		0-0	0-			0 0-0			6		KICK RETURNS	No.	Yds	Ava	TD I	long			
John Taylor		0-0	0-			0 0-0		0	6										
Josh Lustig		0-0	0-			0 0-0			6		Josh Lustig			22.5		32			
Total						0 0-0		0	89		Domin. Thompson			15.0		18			
Opponents	8	2-4	8-	8 0.	-0	0 0-0	) 0	0	62		Stephen Cason			26.0		26			
SCORE BY QUARTE	RS	1st	2n	d 3ro	1 4t	h 1	otal				Elijah Brooks Total					28 32			
											Opponents	. 13	179	13.8	0	32			
Villiam & Mary. Opponents						4 - 1 -	89 62				ALL PURPOSE	GR	ush	Rec	PR I	COR	IR	Tot	Avg
TOTAL OFFENSE				Pass	Tota	l Avg/	'G				Josh Lustig	2			-1	 L35	0	 297	
		-									Domin. Thompson			204	0	45		246	
Lang Campbell	3	103	72	630	70	2 234.	0				Jon Smith	3	137	0	0	0	0	137	45
Jon Smith	3		137			7 45.					Elijah Brooks				0	28		131	
	3	25	83	0	8	3 27.	7				Joe Nicholas	2	0	104	0	0	0	104	34
Elijah Brooks Frevor Mclaurin			48			8 16.					Total				35 2			1324	

### 2004 William and Mary Football

### William & Mary Overall Team Statistics (as of Sep 27, 2004) All games

TEAM STATISTICS	WM	OPP
SCORING	89	62
Points Per Game	29.7	20.7
FIRST DOWNS	53	51
Rushing	19	25
Passing	33	20
Penalty	1	6
RUSHING YARDAGE	341	513
Yards gained rushing	424	579
Yards lost rushing	83	66
Rushing Attempts	124	118
Average Per Rush	2.8	4.3
Average Per Game	113.7	171.0
TDs Rushing	6	6
PASSING YARDAGE	677	485
Att-Comp-Int	87-49-0	84-45-4
Average Per Pass	7.8	5.8
Average Per Catch	13.8	10.8
Average Per Game	225.7	161.7
TDs Passing	5	2
TOTAL OFFENSE	1018	998
Total Plays	211	202
Average Per Play	4.8	4.9
Average Per Game	339.3	332.7
KICK RETURNS: #-YARDS	11-234	
PUNT RETURNS: #-YARDS	7-35	
INT RETURNS: #-YARDS	4-37	0-0
KICK RETURN AVERAGE	21.3	13.8
PUNT RETURN AVERAGE	5.0	5.6
INT RETURN AVERAGE	9.2	0.0
FUMBLES-LOST	3-2	
PENALTIES-YARDS	17-151	
Average Per Game	50.3	37.0
PUNTS-YARDS	20-729	
Average Per Punt	36.5	37.6
Net punt average		35.4
TIME OF POSSESSION/GAME	33:21	26:39
3RD-DOWN CONVERSIONS 3rd-Down Pct	21/50 42%	
4TH-DOWN CONVERSIONS	42%	40% 1/3
4th-Down Pct	100%	33%
SACKS BY-YARDS	5-41	7-40
MISC YARDS	33	0 <u>+</u> -1
TOUCHDOWNS SCORED	11	8
FIELD GOALS-ATTEMPTS	4-5	-
PAT-ATTEMPTS	11-11	
ATTENDANCE	8101	
Games/Avg Per Game	1/8101	
Neutral Site Games	_,	0/0
SCORE BY QUARTERS 1st 2nd	3rd 4th	Total
William & Mary 14 41	20 14 -	89
Opponents 14 13	14 21 -	62
		~=

### 2004 William and Mary Football William & Mary Overall Individual Statistics (as of Sep 27, 2004) All games

RUSHING	GP	Att	Gain	Loss	Net	Avg	TD	Long	Avg/G
Jon Smith	3	47	147	10	137	2.9		11	45.7
Elijah Brooks	3	25	91	8	83	3.3	1	12	27.7
Lang Campbell	3	24	110	38	72	3.0	2	21	24.0
Trevor Mclaurin	3	16	50	2	48	3.0	0	13	16.0
Levince Parrott	3	4	13	0	13	3.2	0	7	4.3
Domin. Thompson	3	3	13	16	-3	-1.0	0	13	-1.0
Team	3	4	0	4	-4	-1.0	0	0	-1.3
Michael Potts	1	1	0	5	-5	-5.0	0	0	-5.0
Total	3	124	424	83	341	2.8	6	21	113.7
Opponents	3	118	579	66	513	4.3	6	49	171.0
PASSING	GP	Ef:	fic A	tt-Cmp	-Int	Pct	Yds	5 TD	Lng Av

FASSING	Gr	BILIC	Acc-cmp-inc	FCC	Tub	10	ung Avg/G	,
Lang Campbell	3	140.66	79-45-0	57.0	630	4	47 210.0	)
Michael Potts	1	140.60	8-4-0	50.0	47	1	32 47.0	)
Total	3	140.65	87-49-0	56.3	677	5	47 225.7	
Opponents	3	100.40	84-45-4	53.6	485	2	38 161.7	'

RECEIVING	GP	No.	Yds	Avg	TD	Long	Avg/G
Domin. Thompson	3	13	204	15.7	2	47	68.0
Josh Lustig	2	9	163	18.1	1	46	81.5
Joe Nicholas	3	7	104	14.9	1	27	34.7
John Pitts	3	6	77	12.8	0	21	25.7
Elijah Brooks	3	3	20	6.7	0	10	6.7
Trevor Mclaurin	3	3	18	6.0	0	12	6.0
Corey Davis	1	2	40	20.0	0	32	40.0
Levince Parrott	3	2	18	9.0	0	13	6.0
Matt Trinkle	3	2	11	5.5	0	6	3.7
Adam Bratton	2	1	18	18.0	0	18	9.0
John Taylor	2	1	4	4.0	1	4	2.0
Total	3	49	677	13.8	5	47	225.7
Opponents	3	45	485	10.8	2	38	161.7

PUNT RETURNS	No.	Yds	Avg	TD	Long
Jonathan Shaw	6	36	6.0	0	15
Josh Lustig	1	-1	-1.0	0	0
Total	7	35	5.0	0	15
Opponents	14	78	5.6	0	21
INTERCEPTIONS	No.	Yds	Avg	TD	Long
Ryan Nickell	2	0	0.0	0	0
Wade Harrell	1	37	37.0	0	37
James Miller	1	0	0.0	0	0
Total	4	37	9.2	0	37
Opponents	0	0	0.0	0	0
KICK RETURNS	No.	Yds	Avg	TD	Long
KICK RETURNS					
	6	135	22.5	0	32
Josh Lustig	6 3	135 45	22.5 15.0	0 0	32 18
Josh Lustig Domin. Thompson	6 3 1	135 45 28	22.5 15.0 28.0	0 0 0	32 18 28
Josh Lustig Domin. Thompson Elijah Brooks	6 3 1 1	135 45 28 26	22.5 15.0 28.0 26.0	0 0 0 0	32 18 28 26
Josh Lustig Domin. Thompson Elijah Brooks Stephen Cason	6 3 1 1 1	135 45 28 26 234	22.5 15.0 28.0 26.0	0 0 0 0 0	32 18 28 26 32
Josh Lustig Domin. Thompson Elijah Brooks Stephen Cason Total	6 3 1 1 1	135 45 28 26 234	22.5 15.0 28.0 26.0 21.3	0 0 0 0 0	32 18 28 26 32
Josh Lustig Domin. Thompson Elijah Brooks Stephen Cason Total	6 3 1 1 11 13	135 45 28 26 234 179	22.5 15.0 28.0 26.0 21.3 13.8	0 0 0 0 0	32 18 28 26 32 32
Josh Lustig Domin. Thompson Elijah Brooks Stephen Cason Total Opponents	6 3 1 11 13 No.	135 45 28 26 234 179 Yds	22.5 15.0 28.0 26.0 21.3 13.8 Avg	0 0 0 0 0 0 TD	32 18 28 26 32 32 32 Long
Josh Lustig Domin. Thompson Elijah Brooks Stephen Cason Total Opponents FUMBLE RETURNS	6 3 1 11 13 No.	135 45 28 26 234 179 Yds	22.5 15.0 28.0 26.0 21.3 13.8 Avg	0 0 0 0 0 0 TD	32 18 28 26 32 32 32 Long
Josh Lustig Domin. Thompson Elijah Brooks Stephen Cason Total Opponents FUMBLE RETURNS	6 3 1 11 13 No.	135 45 28 26 234 179 Yds 	22.5 15.0 28.0 26.0 21.3 13.8 Avg 33.0	0 0 0 0 0 TD	32 18 28 26 32 32 Long 33
Josh Lustig Domin. Thompson Elijah Brooks Stephen Cason Total Opponents FUMBLE RETURNS	6 3 1 11 13 No. 1 1	135 45 28 26 234 179 Yds  33 33	22.5 15.0 28.0 26.0 21.3 13.8 Avg 33.0	0 0 0 0 0 TD 0 0	32 18 28 26 32 32 32 Long 33 33

### 2004 William and Mary Football William & Mary Overall Individual Statistics (as of Sep 27, 2004) All games

	PATs										
SCORING	TD	FGs	Kick	Rush	Rcv	Pass	DXP	Saf	Points		
Greg Kuehn	0	4-5	11-11	0-0	0	0-0	0	0	23		
Jon Smith	3	0-0	0-0	0-0	0	0-0	0	0	18		
Domin. Thompson	2	0-0	0-0	0-0	0	0-0	0	0	12		
Lang Campbell	2	0-0	0-0	0-0	0	0-0	0	0	12		
John Taylor	1	0-0	0-0	0-0	0	0-0	0	0	6		
Elijah Brooks	1	0-0	0-0	0-0	0	0-0	0	0	6		
Josh Lustig	1	0-0	0-0	0-0	0	0-0	0	0	6		
Joe Nicholas	1	0-0	0-0	0-0	0	0-0	0	0	6		
Total	11	4-5	11-11	0-0	0	0-0	0	0	89		
Opponents	8	2-4	8-8	0-0	0	0-0	0	0	62		

TOTAL OFFENSE	G	Plays	Rush	Pass	Total	Avg/G
Lang Campbell	3	103	72	630	702	234.0
Jon Smith	3	47	137	0	137	45.7
Elijah Brooks	3	25	83	0	83	27.7
Trevor Mclaurin	3	16	48	0	48	16.0
Michael Potts	1	9	-5	47	42	42.0
Levince Parrott	3	4	13	0	13	4.3
Domin. Thompson	3	3	-3	0	- 3	-1.0
Team	3	4	-4	0	-4	-1.3
Total	3	211	341	677	1018	339.3
Opponents	3	202	513	485	998	332.7

FIELD GOALS	FGM-FGA Pct	01-19 20-2	29 30-39 4	<b>10-49 50</b>	-99 Lg :	Blk
Greg Kuehn	4-5 80.0	0-0 3-3	3 1-1	0-1 0	-0 35	0
FG SEQUENCE	William	& Mary	OPPON	IENTS		
North Carolina	49,(21)		-			
New Hampshire	(27),(3	5),(21)	41,38	3		
VMI	-		(28),	(39)		

Numbers in (parentheses) indicate field goal was made.

PUNTING	No.	Yds	Avg I	ong	тв	FC I	120 E	lkd
Mike Mesi	19	729	38.4	64	0	2	2	0
Team	1	0	0.0	0	0	0	0	1
Total	20	729	36.5	64	0	2	2	1
Opponents	16	601	37.6	62	0	3	4	0
KICKOFFS	No.	Yds	Avg	TB	OB			
Greg Kuehn	15	839	55.9	2	0			
Total	15	839	55.9	2	0			

Opponents..... 13 766 58.9 2 0

### 2004 William and Mary Football William & Mary Overall Individual Statistics (as of Sep 27, 2004) All games

ALL PURPOSE		Rush						Avg/G
Josh Lustig			163	-1				148.5
Domin. Thompson		-3		0	45	0	246	82.0
Jon Smith	3	137	0	0	0	0	137	45.7
Elijah Brooks	3	83	20	0	28	0	131	43.7
Joe Nicholas	3	0	104	0	0	0	104	34.7
John Pitts	3	0	77	0	0	0	77	25.7
Lang Campbell	3	72	0	0	0	0	72	24.0
Trevor Mclaurin	3	48	18	0	0	0	66	22.0
Corey Davis	1	0	40	0	0	0	40	40.0
Wade Harrell	2	0	0	0	0	37	37	18.5
Jonathan Shaw	3	0	0	36	0	0	36	12.0
Levince Parrott	3	13	18	0	0	0	31	10.3
Stephen Cason	3	0	0	0	26	0	26	8.7
Adam Bratton	2	0	18	0	0	0	18	9.0
Matt Trinkle	3	0	11	0	0	0	11	3.7
John Taylor	2	0	4	0	0	0	4	2.0
Team	3	-4	0	0	0	0	-4	-1.3
Michael Potts	1	-5	0	0	0	0	-5	-5.0
Total	3	341	677	35	234	37	1324	441.3
Opponents	3	513	485	78	179	0	1255	418.3

### 2004 William and Mary Football William & Mary Overall Defensive Statistics (as of Sep 27, 2004) All games

						-Sacks-							
DEFENSIVE LEADERS	GP	Solo	Ast	Total	TFL/Yds	No-Yds	Int-Yds	BrUp	QBH	Rcv-Yds	FF	Kick	Saf
21 James Miller	3	15	11	26	•	•	1-0	2	•	1-0	•	•	•
54 Chris Ndubueze	3	14	11	25	•	•							
52 Travis Mclaurin	3	13	8	21	2.0-4	•				2-33			
22 Stephen Cason	3	11	1	12	1.0-4	•		1			1		
97 Adam O'Connor	3	8	3	11	2.5-11	1.5-9		1	5		1		
39 T J. O'Neill	3	7	4	11		•							
58 Larry Pendleton	3	5	5	10	1.0-9	1.0-9					1		
4 Leonard Muldrow	3	4	6	10	0.5-1	•							
96 Justin Kelly	3	6	4	10	1.0-2	•							
55 Ryan Nickell	3	4	5	9	2.5-4	•	2-0						
24 Richard Riley	3	7	2	9	1.0-1	•							
99 Mike Mccarthy	3	5	3	8	1.0-1	•	•		•	•		•	•
35 Jonathan Shaw	3	4	4	8		•							
8 Alan Wheeling	3	8	•	8		•	•	1	•	•	1	•	•
94 Josh Wright	3	3	3	6	1.5-9	1.0-8			1				
93 Jonas Watson	3	4	2	6	3.5-18	1.5-15	•		•	1-0	•	•	•
34 Thad Wheeler	3	3	3	6	•	•	•		•	•	•	•	•
5 Craig Patterson	2	2	4	6	•	•	•	1	•	•	•	•	•
85 Matt Trinkle	3	2	2	4	•	•	•		•	•	•	•	•
69 William Turner	1	3	1	4	•	•	•		•	•	•	•	•
26 Levince Parrott	3	3	•	3	•	•	•		•	•	•	•	•
31 Cedric Slye	1	2	•	2	•	•	•	1	•	•		•	•
3 Domin. Thompson	3	1	1	2	•	•	•		•	•		•	•
38 David Page	2	2	•	2	•	•	•		•	•		•	•
95 Jerome Griffin	3	1	1	2	•	•	•		•	•		•	•
92 Ryan Jones	1	1	1	2	•	•	•		•	•		•	•
19 John Pitts	3	•	1	1	•	•	•		•	•	•	•	•
30 Tony Viola	3	•	1	1	•	•	•		•	•	•	•	•
29 Zachary Stout	2	1	•	1	•	•	•		•	•	•	•	•
77 Bri. Williamson	2	•	1	1	0.5-1	•	•		•	•	•	•	•
40 Adam Bratton	2	•	1	1	•	•	•		•	•	•	•	•
51 Wade Harrell	2	•	•	•	•	•	1-37	•	•	•	•	•	•
Total	3	139	89	228	18-65	5-41	4-37	7	6	4-33	4	•	•
Opponents	3	-	-	-	-	7-40	•	10	11	2-0	•	1	•