Coach Laycock has fared well in the "Oldest Rivalry in the South" compiling an 18-6 record against the University of Richmond, including a streak of nine consecutive wins from 1989 until 1997.

Silver Linings

Nick Rogers Fullback



2003 Box Scores

William and Mar

WMU 56. W&M 24

KALAMAZOO, MI (9/6/03) -- Chad Munson threw for 450 yards and six touchdowns as the Broncos spoiled Lang Campbell's debut as W&M's starting quarterback in a 56-24 win.

Campbell played well for W&M, completing 18 of 31 passes for 181 yards and three scores, including two to Steven Hargrove. Rich Musinski had eight catches for 101 yards, leaving him six short of tying Jerry Rice's I-AA record for 100-yard games in a career.

Defensively, the Tribe was led by linebackers Paul Carpenter and Travis McLaurin, who each had 14 tackles on the evening. Senior corner Billy Parker had a 27-yard fumble return and linebacker Chris Outlaw contributed a 68-yard interception return for the Tribe defense.

Fullback Nick Rogers had a one-yard TD catch for the Tribe, while sophomore kicker Greg Kuehn nailed a 33-yard field goal and converted all three of his PAT attempts.

	am and Ma ern Michiga	/	1 14 7	2 0 28	3 7 7	4 3 14	Final 24 56	
Scori	ing Summa	urv						
Qtr	Team	Score						Time
1 st	W&M	Hargrove	26 t	bass fr	om (Camp	bell	5:41
	WMU	(Kuehn ki Jennings (ick)					4:46
	W IVIC	(Menchin			111 14	101150	,,,,,,,,,,,,,,,,,,,,,,,,,,,,,,,,,,,,,,,	4.40
	W&M	Hargrove	8 pa	ass from	m C	ampt	oell	2:28
2nd	WMU	Reed 1 ru	n (N	Aench	inge	r kick	c)	12:43
	WMU	Mosley 7	pass	from	Mu	nson	<i>,</i>	7:33
		(Menchin	ger	kick)				
	WMU	Devree 11 (Menchin	Das	s fron	n Mu	insor	I	4:55
	WMU	Jennings	gei 17 n	ass fro	m N	lunse	n	2:10
		(Menchin				141100		2.10
3rd	W&M	Rogers 1	pass		Cam	pbell		6:52
	WMU	(Kuehn ki Thomas 4		uss from	m M	unso	n	1:00
		(Menchin						
4th	WMU	Walker 8 (Menchin			Mur	ison		11:26
	W&M	FG Kueh						5:01
	WMU	Marks 5 r			hing	er kio	ck)	2:40
					0			
				V&M			WMU	J
	Downs		2				26	
	es - Yards			2-158			31-14	
	Imp-Int			2-19-	1		39-27	-1
Pass				91			489	
	Offense			49			638	
	Plays		7				70	
	oles - Lost			-0			4-2	
ord L	Down Conv	.		-17			8-12	
	ties - Yards			-26			10-67	
	by - Yards			-16			4-21	
	of Possessi	on	3	2:34			27:26	
Rush	ung M. Usasaa	10 59 Sm	.:.h	11 51	Ca	low 7	10	
Com	v_1 : Hargrow	re 10-58, Sn Musinski 1-	11	Doger	, C0	1Cy / · 7	-1),	
McL	1_{-14}	Thompson 1	-(-3)	5 5-7	,		
W/M	U. Reed 18.	-86, Marks	5-30). 2 Muu	n	6-14	Drach	1_9
** 1*1	Jennings 1		<i>J-J</i> 2	2, IVIUI	13011	0-1-1	, Diacii	1-),
Passi	no	1-0.						
		ell 18-31-1	191	(3 TD) I (wrer	ce 1-1 0	
WM	U. Munson	24-35-0 45	i) (6	(JTD)	Dra	ch 3	4-1 39	•
Rece		21 55 0 15	10 (0	, 10),	1010	un 5	1157.	
W&I	M: Musinsk	ti 8-101, Ha	rgro	ve 3-4	1 (2	TD)	. Wade 2	2-19.
	Smith 2-1	5, Coley 2- 5-139 (TD	5. Ti	inkle	1-9,	Roge	rs 1-1.	
WM	U: Thomas	5-139 (TD), M	osley	4-56	(TD), Chest	nut
	4-50, Jenr	nings 3-126	(27	ΓD), Ι	Devre	ee 3-2	29 (TD),	,
		22 (TD), Re						
Defe	nse			-				
W&I		in 14 (2 TF					14 (FF, s	ack),
		Parker 3 (FR), O	utlaw	2 (II	NT).		
Atter	ndance: 25,	316						

W&M 34, VMI, 24

LEXINGTON, VA (9/13/03) -- Redshirt freshman Matt Trinkle caught his first career touchdown pass with 9:20 remaining in the fourth quarter to break a 24-24 tie, and William and Mary held on for a 34-24 victory over VMI before a crowd of 7,125 at Alumni Memorial Field.

The Tribe captured its 18th consecutive victory over the Keydets, though VMI gave W&M quite a test in the 60th-straight meeting between the squads.

Quarterback Lang Campbell tossed three touchdown passes, while linebacker Travis McLaurin paced the defense with a 28-yard fumble return for a touchdown and a blocked field goal. Also, defensive end Adam O'Connor had two tackles for loss, a sack, a forced fumble and a fumble recovery in his first career start.

Steven Hargrove, who came in as the Atlantic 10's leader in all-purpose yards, caught his third touchdown pass of the season and racked up 146 all-purpose yards to remain tops in the conference.

			1	2	3	4	Final	
Willi	am and Ma	ry	3	7		10	34	
VMI			0	10	7	7	24	
Scor	ing Summa	ry						T *
	Team W/8-1/	Score	20					Time
1st		FG Kueh			1.:	-1-)		0:00
2nd	VMI VMI	Mizzer 5			ре кі	ск)		10:06 5:14
	W&M	FG Sharp Wade 10			Can	mbol	1	2:00
	w celvi	(Kuehn k		nom	Can	ipbei	1	2:00
3rd	W&M	McLaurin		fumb	le ret	urn		14:20
510	w cervi	(Kuehn k		iunio	ic ici	um		14.20
	VMI	Mizzer 19		(Sha	rne l	rick)		12:30
	W&M	Hargrove					bell	8:10
	weetti	(Kuehn k		2455 11	0111	Jamp	Joen	0.10
4th	VMI	Wilson 1		n (Sha	arne	kick)		13:35
	W&M	Trinkle 2	pass	from	Can	npbel	1	9:20
		(Kuehn k				-r		,
	W&M	FG Kueh						2:05
			V	V&M			VMI	
	Downs			4			19	
Rush	es - Yards		4	1-139)		41-14	1
	Cmp-Int		2	4-12-	2		27-14	-1
	Yards			67			219	
	Offense			06			360	
	Plays			5			68	
	bles - Lost		1				4-2	
	Down Conv.			-16			4-12	
	lties - Yards			-54			4-27	
	s by - Yards			-26			4-31	
	e of Possessio	on	3	2:18			27:42	
Rush					_			
W&	M: Campbe					ers 4	-26, Smi	th
		grove 5-15.						
VMI	: Mizzer 22			nelling	g 6-2	4, Gi	een 5-2,	
		Wilson 7-(-	15).					
Passi		11 12 2/ 2		(2 TT				
	M: Campbe		16/	(311))			
VMI	Wilson 14	-2/-1 219.						
	iving M. Musinala	452 U.m	~*~~	. 2 6 2	(TT) w	do 2 12	(TD)
wa	M: Musinsk	Smith 1-9,	giovi Tri:-	t 9-09 Jela 1	2 (1L 2 (T	יז, wa רח'	aue 2-13	(1D),
VMI	Burden 3-2	77 Snelling	3_2	$6 C_{2}$	-2 (1 rlson	3_33	Price 2	-42
v 1911	Mizzer 2	9, Fox 1-1	; <i>5-</i> 5 7	u, Ca	115011	5-55	, 11100 2	- <u>1</u> ∠,
Defe		, FOX 1-1	4.					
	M: Bobo 8,	Nickell 6 (ack)	Lew	is 6 (3 TF	$1)$ $0^{\circ}C$	onnor
		O (3	men)	, LUW	-001	~ + +	_,, U U	

5 (2 TFL, FF, FR, sack), McLaurin 3 (FR, TD, blocked FG), Parker 2 (INT) Attendance: 7,125

No. 4 NU 48.

BOSTON, MA (9/20/03) - Just days after Hurricane Isabel affected life in and around the Williamsburg area, the W&M football squad ran into another power, this time the force of No. 4 Northeastern. The Huskies broke open a close game in the third quarter and pulled away for a 48-14 win over the Tribe.

W&M spotted NU a 3-0 lead but took the lead when junior quarterback Lang Campbell connected with senior All-America candidate Rich Musinski on a 25-yard touchdown pass with just over eight minutes remaining in the first quarter.

W&M closed a 17-6 halftime margin to within three points at 17-14 in the third quarter on a TD pass from Campbell to Danny Wade. That's when Northeastern did its own imitation of Hurricane Isabel, as the Huskies scored on a seven-yard run by Anthony Riley, and added a safety and two more touchdown runs in the third quarter to take a 41-14 lead into the final stanza.

2 4 Em.1

				1	2	3	4	Final	
		am and M	ary	6	0	8	0	14	
	Nort	heastern		10	7	24	7	48	
		ing Summ	ary						····
e	Qtr	Team NU	Score						Time
0 6	1st	W&M	FG Ke	sic 56 ski 25 pa	f		·	hall	12:56 8:16
4		w celvi		rush fail		om c	Janip	oben	0:10
0		NU		run (Ke		ich)			0:42
0	2nd	NU		41 run (k)		5:57
0	3rd	W&M		9 pass fr					10:54
-				bell run		·····r			
0		NU		run (Ke		ick)			8:19
0		NÜ	Team s			,			6:35
		NU	Harris	1 run (N	Mitch	nell p	ass)		3:36
5		NU	Hopki	ns 6 run	(Kes	sic ki	ck)		0:12
0	4th	NU	Gyles 7	7 run (K	esic l	kick)			8:53
-									
5	Einer	D			&M			NU	
		Downs es - Yards		17	-106			26 65-36	6
		Cmp-Int			-13-			15-8-0	
	Pass			17		2		147	5
		Offense		28				513	
		Plays		54				80	
		bles - Lost		4-				0-0	
	3rd I	Down Con	v.	3-	10			8-14	
		lties - Yards		3-	20			10-85	
		s by - Yards		2-				1-4	
		e of Possess	ion	22	:55			37:05	
	Rush	ung M: Coley 9	70 Uara		7 D.		6 15	MaLaur	
	wa		-/0, 11arg pbell 4-3						
	NU	Harris 14-							
			h 3-14, H						
			son 1-4,						,
	Passi								
		M: Campb					wren	nce 0-2-0	0.
		Brady 7-14	í-0 142, (Cassidy 1	1-1-0	15.			
		iving			1	50 (D: 0	25
	w&	M: Wade 5						, Pitts 2	35,
	NILL.	Mitchell 4	5, Bratton						
	NU:	Gyles 1-		1-30, F	arks	1-10	, 11a	1115 1-1)	,
	Defe		·.						
		M: Bobo 1	2. Outlaw	v 11. Ca	rpen	ter 1	1. M	Laurin	10.
		Ndubuez	e 8, McC	Carthy 5	(sack), W	right	4 (2 TF	L,
		sack).					U		





Fribe Football '0'

2003 Box Scores

No. 4 UD 41, W&M 27

NEWARK, DE (10/4/03) - Traditionally, football contests between William and Mary and Delaware are fast-paced, high-scoring affairs that leave the fans of both squads on the edge of their seats. This year's game at Delaware Stadium was no different, as the two squads combined for over 800 yards of total offense, but in the end, the Blue Hens were too much for the Tribe, as No. 4 Delaware prevailed 41-27 before a crowd of 20,485 fans under the lights.

Tribe junior quarterback Lang Campbell had an outstanding game in his fourth career start, completing 27 of 37 passes for 278 yards, all career-highs, plus three touchdowns. On the receiving end of nine of those passes was senior wideout **Rich Musinski**, who finished with 109 yards and three touchdowns. Musinski went over the 100-yard mark for the 18th time in his career, leaving him five short of tying Jerry Rice's I-AA record.

The Tribe hung in throughout the game but could not battle back to even the score.

Willi: Delav	am and Ma ware	ry	1 0 14	2 10 14	3 7 6	4 10 7	Final 27 41	
	i ng Summa Team UD	Score Crescion			om	Hall		Time 12:49
2nd	UD W&M	(Shushn Bleymai Musinsk	er 8 ru ti 8 pa	ın (Sh				1:31 13:51
	UD UD W&M	(Kuehn Jenkins Hall 15 FG Kue	2 run run (S hn 44	Shushi	man	kick)	9:05 0:49 0:00
3rd	W&M UD	Musinsk (Kuehn Bennett	kick)				bell	12:13 5:08
4th	W&M UD W&M	FG Kue Jenkins Musinsk (Kuehn	hn 31 9 run ci 9 pa	(Shus	hma	n kic		14:12 13:17 8:21
Einer	Downs		W 2	/&M			UD 20	
	es - Yards			5 3-96			20 50-20	1
	Cmp-Int			7-27-0)		19-11-	
Pass Y	Yards		2				236	
	Offense		32				437	
	Plays		70				69	
	oles - Lost		6-				3-1	
	Down Conv.			-12			8-16	
Penal	ties - Yards by - Yards		5- 0-	.55			6-45	
	of Possessio			9:47			3-17 30:13	
Rush		Л	2.	J.4/			50.15	
W&I	M: Rogers 9	-48. Cam	pbell	13-17	. Co	lev 4	-14.	
Harg NU:	rove 2-9, Sr Jenkins 18- (TD), Ble	nith 5-8. 71 (2 TD)), Ben	nett 1				1-57
NU:	M: Campbe Hall 11-18-	ll 27-37-0 0 236 (T) 278 (D), Lo	(3 TD ong 0-). 1-0	0.		
Recei				XX7 1		10 D	(20	c · 1
wœr	M: Musinsk 2-16, Har Thompsor	grove 2-1						Smith
	Ingram 3-9 Crescione	7, Bleyma	ier 2-4 er 1-1	48, Lo 9, The	ng 2 oma	2-7, C s 1-1)'Neill 1- 0.	-32,
Defe W&I	nse M: McLauri FR), Outl	n 12, Car aw 6 (FF)	penter , O'C	r 11, I onnor	ewi 5 (s 6, Ε ΓFL)	Bobo 6 (F	ΈF,

No. 7 UMass 24, W&M 14

WILLIAMSBURG, VA (10/11/03) - Entering the fourth quarter facing a 17-0 deficit, William and Mary forced a pair of turnovers and converted them into two touchdowns, but the Tribe comeback fell short, as W&M fell to UMass, 24-14, in its home opener at Zable Stadium.

W&M got on the scoreboard when quarterback Lang Campbell hit Steven Hargrove for a 51-yard score to make the margin 17-7 in favor of the Minutemen. That score came immediately after a fumble recovery by the Tribe. On the next UMass possession, sophomore linebacker Travis McLaurin intercepted a Jeff Krohn pass, setting up a touchdown run by senior Nick Rogers to close the gap to 17-14.

However, W&M could not take the lead, as UMass scored another TD and later picked off a Campbell pass in the end zone to ensure the victory, as the Minutemen improved to 4-0 in league play this season.

Campbell threw for 265 yards in the losing effort for W&M, while McLaurin and fellow linebacker **Paul Carpenter** combined for 32 tackles. The Tribe recovered two fumbles and picked off two passes on the afternoon.

Massachusetts William and Mat	1 10 ry 0	_	7	4 7 14	Final 24 14		
Scoring Summa Qtr Team 1st UMass UMass 3rd UMass 4th W&M W&M UMass	Score Demers 1 run FG Torres 29 Demers 1 run Hargrove 51 (Kuehn kick) Rogers 14 run	Demers 1 run (Torres kick) G Torres 29 Demers 1 run (Torres kick) Iargrove 51 pass from Campbell					
UMass: Demers TM 2-(-4) Passing W&M: Campbe UMass: Krohn 2 Receiving W&M: Wade 8- Musinski NU: Stewart 5-5 Howard 3 2-9, Opie Defense W&M: Carpent Ndubueze	2 2 3 3 3 3 3 3 3 3 3 4 4 5 0 0 0 0 1 2 1, Coley 4-(- 26-171 (2 TD)) , Howard 1-(-(0 11 23-29-1 265 3-3-22 242 (T. 30, Jargrove 5 3-30, Coley 2-7 2 (TD), Baylar 3-0, Demers 3- 1-5.	1), Mu , Bayl: 5). (TD). D). -91 (T 7, Rogg k 4-22 26, O), McI iley 9	5-12 sins ark 2 D), ers 1 , Pee wurr	ki 2-1 21-77 Pitts -5, L ebler ni 2-2 in 13	(-6). , Krohn 3-50, ustig 1-2 3-72, 26, Londo (TFL, sa	6 -1 3-8,	
Attendance: 4,80							

JMU 24, W&M 17

WILLIAMSBURG, VA (10/18/03) - James Madison used a pair of big plays in the first half that resulted in two scores and controlled possession for a majority of the second half to hold off William and Mary, 24-17, before a crowd of 8,038 at Zable Stadium.

Despite the loss, it was an eventful day for the Tribe, as senior wideout **Rich Musinski** broke another school record. This time, he passed Dave Conklin to become the school's all-time leader in receptions. Musinski finished the game with 10 catches for 137 yards.

Tribe sophomore **Greg Kuehn** nailed two early field goals on the ends of a Dukes touchdown to make the early score 7-6. Then, JMU's Cortez Thompson ran a punt back 70 yards for a score, giving JMU a 14-6 advantage.

W&M tied the game when junior wideout **Dominique Thompson** caught his first career TD pass in the second quarter and quarterback **Lang Campbell** added the two-point conversion. But JMU bounced back to score a TD late in the half for a 21-14 lead. Kuehn nailed another field goal on the last play of the half to make it 21-17, but the only scoring left to be done in the game was a 26-yard field goal by JMU's David Rabil late in the contest.

James Madison William and Ma		1 14 6	2 7 11	3 0 0	4 3 0	Final 24 17	
Scoring Summa Qtr Team Ist W&cM JMU W&cM JMU 2nd W&cM JMU W&cM 4th JMU	ry Score FG Kuehi Banks 1 ri FG Kuehi Thompsoi (Rabil kic Thompsoi (Campbel Fenner 11 FG Kuehi FG Rabil	un (n 32 n 70 k) n 8 j l rus rur n 49	Rabil I punt pass fro sh) n (Rabi	retui om (rn Camp	obell	Time 11:18 9:59 7:45 2:07 12:41 0:32 0:00 1:07
Passing W&M: Campbe JMU: LeZotte 8 Receiving W&M: Musinsk Hargrove 1 1-8. JMU: Banks 3-2 Defense W&M: Carpent 11 (TFL,	on 1-41, Camp log 2-(-1). 138 (TD), otte 9-(-32) ll 22-37-0 2 -9-0 113. i 9-117, Waa 2-11, Brattou 4, Tolley 2- er 16 (FF), FR), Pendle w 4 (sack).	2 2 3 2 3 6 0 6 4 5 2 2 bell Fenn 5. 258 de 3- 6 258 224, 1 224, 1 24, 1	-0 -13 -35 -38 6:13 5-35, ner 14 (TD). -40, Ro 15, Sm Harrise Laurin) .75 (ogers ith 1 on 2	TD) 3-38 -14, ² -12, ² (TFL	, Bransfo , Coley 2 Thompso Boxley 8 , sack), 1	ord 2-15, on -53. Miller







2003 Box Scores

William and Mar

W&M 37, URI 24

KINGSTON, RI (10/25/03) - A steady dose of offensive firepower and a key defensive touchdown late in the game led William and Mary past Rhode Island, 37-24, in Atlantic 10 Football action at Meade Stadium.

The win broke a four-game losing streak for W&M. Senior wideout Rich Musinski led the way by snagging a career-high 13 passes for 191 yards, going over the 100-yard mark for the 20th time in his career and keeping alive his pursuit of Jerry Rice's I-AA record of 23 career 100-yard games.

The victory was clinched for the Tribe on a key defensive play late in the game. Trailing 30-17 after a field goal by Tribe sophomore Greg Kuehn, URI immediately got back into the game on a 97-yard kick return for a score with just over eight minutes left. After the Rams defense held, URI took to the field trailing by six points and trying to rally to stun the Tribe.

But URI's chances ended when the W&M defense scored its second touchdown of the season, as an option pitch by the Rams' quarterback went awry, and W&M sophomore defensive end Adam O'Connor fell on the ball for the score.

	Final 37 24
	Time
	6:43
	4:19
	0:17
	13:46
	6:26
(Kuehn kick)	
	4:49
	ell 2:52
	8:35
	8:20
	3:38
(Kuehn kick)	
W&M	URI
29	20
48-203	49-259
29-19-0	18-10-2
274	77
477	336
77	67
0-0	2-1
	6-14
11-74	3-24
2-21	2-10
on 36:41	23:19
	Campbell
le 1-5, TM 1-(-1).	2.05 (775)
	ry 3 17 7 10 10 0 7 7 Fy Score Green 36 run (Laisle kick) FG Kuehn 45 FG Laisle 35 Smith 20 pass from Campbell (Kuehn kick) FG Kuehn 24 Musinski 9 pass from Campbel (Kuehn kick) Williams 29 run (Laisle kick) Musinski 11 pass from Campbe (Kuehn kick) FG Kuehn 21 Williams 93 kickoff return (Laisle kick) O'Connor 0 fumble recovery (Kuehn kick) W& M 29 48-203 29-19-0 274 477 77 0-0 6-14 11-74 2-21 on 36:41 i-104, Rogers 7-35, Smith 9-34, le 1-5, TM 1-(1).

URI: Ham 22-97, Green 6-86 (TD), Williams 12-85 (TD), Johnson 9-(-9)

Passing W&M: Campbell 19-29-0 274 (3 TD).

URI: Johnson 10-18-2 77.

Receiving W&M: Musinski 13-191 (2 TD), Smith 2-36 (TD), Bratton 1-18, Pitts 1-15, Coley 1-10, Wade 1-4. URI: Brown 4-40, Williams 2-19, Green 2-5, Horne 1-8.

Defense W&M: McLaurin 13, Miller 10 (2 TFL), Bobo 10 (PBU), Pendleton 10, O'Connor 8 (TFL, FF, FR, TD), Parker

Tribe Football

- 8 (INT).
- Attendance: 4,098

W&M 23, Hofstra 9

WILLIAMSBURG, VA(11/1/03) - Redshirt freshman tailback Delmus Coley rushed for a career-high 133 yards on 25 carries and scored twice in the second half as William and Mary rallied to defeat Hofstra, 23-9, before a Homecoming crowd of 9,051 at Zable Stadium.

The win also saw senior wideout Rich Musinski break the Atlantic 10's all-time receiving yardage record, as he made five receptions for 44 yards, including a 13-yard catch in the second quarter that broke Brian Forster's mark of 3,944 career receiving yards.

W&M trailed 9-0 with just under nine minutes remaining in the third quarter when junior quarterback Lang Campbell hit junior wideout Dominique Thompson on a 51-yard play-action pass to cut into the deficit.

On the Tribe's next possession, Coley broke free for a 49-yard run that brought the ball all the way down to the Hofstra five-yard line. Three plays later, Coley carried the ball in from the one-yard line to give the Tribe a 13-9 advantage. Campbell then carried the ball in for the two-point conversion to put the College up by six points.

Clinging to the six-point lead, Coley set the final margin when he went off left-tackle from 19 yards out to cap a five-play, 74-yard drive with just over 12 minutes remaining in the game. Musinski then caught a conversion pass from Campbell to make the final margin 23-9.

Hofs Willi	tra am and Ma	ry	1 3 0	2 3 0	3 3 15	4 0 8	Final 9 23	
Qtr 1st 2nd	ng Summa Team HU HU HU W&M W&M W&M	ry Score FG Onor FG Onor FG Onor Thompso (Kuehn k Coley 1 r Coley 19 (Musinsk	ato 1 ato 3 n 51 ick) un (C run	8 5 pass f Camp	bell r	un)		Time 9:41 8:35 11:04 8:23 3:45 12:30
Rush Att-C Pass Y Total Total Total Fuml 3rd I Penal Sacks Time Rush	Offense Plays bles - Lost Down Conv. ties - Yards by - Yards of Possessio ing	on	28 16 37 77 1 3 5 2 33	-219 -18-0 9 0 13 45 7 :57)		W&N 19 36-19 23-14 200 396 59 3-1 3-11 3-25 4-14 26:03	6 -0
HU: Passi W&I HU: Recei W&I	Dimmie 25 5-11, Wol ng M: Campbe English 18-	-12, Rogers -146, Cren man 1-4, Ii 11 14-23-0 2 28-0 160. i 5-44, Tho	s 1-2. shaw rby 1- 200 (' ompso	11-5 0, Er TD).	7, Pe nglisł 54, R	erry 1 1 5-(+	-12, Bul -11). s 2-23, C	kula

2-22, Wade 1-22, Trinkle 1-21, Lustig 1-14. HU: Bryant 6-51, Colston 5-63, Irby 3-15, Crenshaw 2-11,

Perry 1-11, Wolman 1-9. Defense

W&M: Carpenter 14, McLaurin 11 (TFL), Bobo 11 (TFL), Ndubueze 11 (TFL), Miller 9, O'Connor 7 (3 TFL, 2 sacks). Attendance: 9,051

W&M 38. UN

WILLIAMSBURG, VA(11/15/03) - Behind a balanced offensive attack and an opportunistic defense, William and Mary won its third-straight game with a 38-28 victory over New Hampshire before a crowd of 4,887 at Zable Stadium.

The first half was highlighted by an amazing performance by wide receiver Rich Musinski. Musinski had four catches for 117 yards in the first quarter alone before leaving with an injury. Even without Musinski, the passing game kept rolling. Lang Campbell hit junior John Pitts from 26 yards out to put W&M up 17-10 early in the second quarter.

With the game tied at the half, it was the play of redshirt freshman running back Trevor McLaurin that broke the game open in the second half. McLaurin tallied the first score of his career on a 22-yard run in the third quarter. He followed that up just over seven minutes later by catching an 11-yard score. And finally, late in the game McLaurin hit paydirt again, this time from two yards out to set the final margin.

New Hamps William and		1 2 10 7 7 10	3 4 0 11 14 7	Final 28 38	
Scoring Sur	nmary				
Qtr Team					Time
1st UNH					5:26
W&N	M Musinski	33 pass f	rom Cam	ıpbell	3:08
	(Kuehn ki		_		
UNH		pass fron	1 Granier	i	1:40
2 1 W/0-1	(McCorm				12.50
2nd W&N W&N			C	1	12:58 10:44
wœr	M Pitts 26 pa (Kuehn ki		Campbel	1	10:44
UNH			n Granier	i	4:19
erti	(McCorm		i Granier	•	1.17
3rd W&N			Kuehn ki	ick)	10:21
W&N					4:02
	(Kuehn ki	ick)			
4th UNH	I FG McCo	ormick 20	6		12:26
UNH			_		6:22
NWO A	(Kreider p	bass from	Granieri)	
W&N	M McLaurin	2 run (F	uehn kic	K)	2:06
		UNH		W&N	л
First Downs		21		24	1
Rushes - Yar		42-17	9	45-26	8
Att-Cmp-In		28-18		29-18	
Pass Yards		269		276	
Total Offens	se	448		544	
Total Plays		70		74	
Fumbles - L		2-0		2-2	
3rd Down C		8-16		8-15	
Penalties - Y Sacks by - Ya	ards	9-117		4-30	
		0-0 28:26		1-5	
Time of Pos				31:34	
W&M. Col	ey 22-122, Camp	nbell 7-6	5 McLau	rin 6-36 ()	2 TD)
Roger	rs 7-34, Thompso	on 1-15.	ΓM 2-(-4).).	. 10),
	inney 10-56, M				
	ey 9-32 (TD), B				
Passing		•			
	npbell 18-29-1 2				
	ieri 18-28-1 269	9 (2 TD)			
Receiving	5 70 (TD) M .	1.4.11	7 (TD) T	. 11 2 26	
wan: Pitts	5-79 (TD), Musi 3-16, McLaurin 1	(111 (TD)	/ (1D), 11	11 Brotto	, n 1 6
UNH. Baile	y 3-98 (2 TD), 1	Ball 3-19	Harvey	3-11 Stev	in 1-0. Jens
2-45.	Brown 2-24, W	illiams 2	-23. Dine	er 2-21.	ciio
	inney 1-28.		2, 2 11	,	
Defense	<i>,</i>				
W&M: Car	penter 13 (2 TF	L), McLa	urin 12,	Lewis 10,	
Shaw	9, Bobo 9 (INT), Miller	9 (2 TFI	.), Nickell	. 7 (2
TFL,					
Attendance	: 4,88/				



Tribe Football '04

2003 Box Scores

W&M 59. UR 21

RICHMOND, VA(11/22/03) - In the final game of the 2003 season, there was a bit of symmetry for the Tribe football team, as seniors scored the first and last touchdowns of the game, while a handful of underclassmen highlighted the middle of W&M's 59-21 victory over Richmond.

The Tribe scored touchdowns on offense, defense and special teams en route to reclaiming the I-64 Trophy before a crowd of 6,228 at UR Stadium. The win saw the Tribe's record end at 5-5 and capped a four-game winning streak to end the year.

Senior safety Marques Bobo ignited the Tribe with a 69-yard punt return to open the scoring. The Tribe took a 10-point lead into halftime after tailback Trevor McLaurin scored.

The Tribe defense then got on the board in the second half as sophomore James Miller scored on a 77-yard INT return. Finally, senior fullback Nick Rogers ended the scoring with a one yard plunge with 3:14 remaining.

		1	2	3	4	Final	
Willi	am and Ma	ary 14	10	14	21	59	
	mond	14	0	7	0	21	
Scori	ing Summa						
Qtr	Team	Score					Time
1st	W&M	Bobo 69 pur		'n			12:45
		(Kuehn kick)					
	UR	Schools 11 p	ass fro	m Ti	ıtt		5:50
	W/O M	(Fore kick)	(TZ 1	1.	1.		0.70
	W&M	Smith 1 run					0:42
	UR	Ouden 71 pa (Fore kick)	iss fror	n lu	tt		0:31
2nd	W&M	FG Kuehn 3	n				8:09
Zna	W&M	McLaurin 2			, Irial	0	3:13
3rd	W&M	Trinkle 6 pas					9:26
Jiu	wann	(Kuehn kick)		Cai	npbei	1	9.20
	W&M	Thompson 1		from	Can	nphell	3:24
	wann	(Kuehn kick)		non	i Can	ipoen	5.24
	UR	Edwards 21		are k	ick)		0:20
4th	W&M	Smith 4 run					12:26
	W&M	Miller 77 IN				1 kick)	7:24
	W&M	Rogers 1 run				,	3:14
		0					
			W&M	[UR	
	Downs		19			20	
	es - Yards		35-194			36-15	
	Cmp-Int		23-16-	0		36-19	-2
Pass Y			222			228	
	Offense		416			386	
	Plays		58			72	
	oles - Lost		1-0			1-0	
	Down Conv		5-9			4-14	
	ties - Yards		4-27			5-35	
	by - Yards		2-5			0-0	
	of Possessi	on .	25:21			34:39	
Rush W/87		in 8-53 (TD),	Smith	15 /	6 (2)	TD) Ca	mphell
wall		ompson 1-41, F					mpbell
UR.	Edwards 8.	.52 (TD) Willi	ame 9.	-39	Tutt 9	2-(-5).	ntzler

UR: Edwards 8-52 (TD), Williams 9-39, Tutt 9-29, Dantzler 7-28, Schools 1-5, Neuman 1-3, Ouden 1-2.

Passing W&M: Campbell 16-23-0 222 (2 TD). UR: Tutt 18-33-2 226 (2 TD), Richardson 1-2-0 2.

W&M: Musinski 6-76, Thompson 2-57 (TD), Hargrove 2-38, Bratton 2-18, Lustig 1-17, Trinkle 1-6 (TD), Smith 1-4. UR: Schools 8-89 (TD), Ouden 6-114 (TD), Ritch 2-18,


Dantzler 2-2, Wilson 1-5. Defense

W&M: Carpenter 14, McLaurin 11 (TFL), Outlaw 11, Pendleton 9 (sack), Miller 7 (2 INT, TD), Parker 3 (FF). Attendance: 6.228



W&M capped the season in style by winning its last four games, including a 59-21 win over Richmond in the season finale. In that contest, W&M scored touchdowns on offense (Jon Smith, above), defense (James Miller, below) and special teams (Marques Bobo, at right).







2004 Media Guide



2003 HONORS AND AWARDS

William and Mary

Marques Bobo Second-Team All-Atlantic 10 Preseason First-Team All-Atlantic 10

Lang Campbell Academic All-Atlantic 10 Third-Team All-Atlantic 10 Atlantic 10 Player of the Week- 10/5/03

Paul Carpenter First-Team All-State, Virginia Sports Information Directors Second-Team All-Atlantic 10 Preseason Second-Team All-Atlantic 10

Greg Kuehn Second-Team All-Atlantic 10

Travis McClaurin Third-Team All-Atlantic 10

Mike Mesi Third-Team All-Atlantic 10


Rich Musinski

First-Team All-American, AFCA First-Team All-State, Virginia Sports Information Directors First-Team All-Atlantic 10 Third-Team *Football Gazette* All-East Region Atlantic 10 Player of the Week- 10/26/03 Preseason First-Team All-Atlantic 10 **Billy Parker** First-Team All-Atlantic 10 Third-Team *Football Gazette* All-East Region Preseason First Team All-Atlantic 10

Corey Patterson Academic All-Atlantic 10

Jon Smith Preseason Second-Team All-Atlantic 10

Steve Stocki Second-Team All-Atlantic 10 Third-Team *Football Gazette* All-East Region



Offensive lineman Steve Stocki and quarterback Lang Campbell were two of the nine Tribe players to earn all-conference accolades at the end of the 2003 campaign.

Western Michigan

Offense - Lang Campbell Defense - Travis McLaurin Special Teams - Steven Hargrove

VMI

Offense - Nick Rogers Defense - Adam O'Connor Special Teams - Greg Kuehn and Mike Mesi

Northeastern Offense - Delmus Coley Defense - Paul Carpenter Special Teams - Mike Mesi

Delaware Offense - Lang Campbell Defense - Donté Lewis Special Teams - Dominique Thompson

Quarterback Club Players of the Week


Massachusetts Offense - Steven Hargrove Defense - Marques Bobo Special Teams - Trevor McLaurin

James Madison Offense - Steve Stocki Defense - James Miller Special Teams - Alan Wheeling

Rhode Island Offense - Rich Musinski Defense - Adam O'Connor Special Teams - Rich Musinski

Hofstra Offense - Patrick Mulloy Defense - Billy Parker Special Teams - Nick Rogers New Hampshire Offense - Lang Campbell Defense - Donté Lewis Special Teams - Leonard Muldrow

Richmond Offense - Matthew Witham Defense - James Miller




Tribe Football


Tribe Football '04

And and a second se		
TEAM STATISTICS	W&M	OPP
SCORING	287	299
Points Per Game	28.7	29.9
FIRST DOWNS	205	222
Rushing	85	121
Passing	107	87
Penalty	13	14
RUSHING YARDAGE	1526	2114
Yards gained rushing	1753	2361
Yards lost rushing	227	247
Rushing Attempts	357	476
Average Per Rush	4.3	4.4
Average Per Game	152.6	211.4
TDs Rushing	9	24
PASSING YARDAGE	2306	2180
Att-Comp-Int	288-183-7	251-156-9
Average Per Pass	8.0	8.7
Average Per Catch	12.6	14.0
Average Per Game	230.6	218.0
TDs Passing	22	12
TOTAL OFFENSE	3832	4294
Total Plays	645	727
Average Per Play	5.9	5.9
Average Per Game	383.2	429.4
KICK RETURNS: #-YARDS	45-838	45-958
PUNT RETURNS: #-YARDS	17-170	14-151
INT RETURNS: #-YARDS	9-356	7-21
KICK RETURN AVERAGE	18.6	21.3
PUNT RETURN AVERAGE	10.0	10.8
INT RETURN AVERAGE	39.6	3.0
FUMBLES-LOST	21-10	22-9
PENALTIES-YARDS	50-406	69-602
Average Per Game	40.6	60.2
PUNTS-YARDS	43-1731	40-1610
Average Per Punt	40.3	40.2
Net punt average	36.7	36.0
TIME OF POSSESSION/GAME	28:22	31:31
3RD-DOWN CONVERSIONS	52/128	62/142
3rd-Down Pct	41%	44%
4TH-DOWN CONVERSIONS	4/8	11/19
4th-Down Pct	50%	58%
SACKS BY-YARDS	23-139	19-106
MISC YARDS	55	18
TOUCHDOWNS SCORED	35	38

2003 STATISTICS

The Tribe averaged 4.3 yards per rush last season, with Nick Rogers' (right) 4.9 yards being the top average among players with at least 50 carries. Also, W&M caused nine fumbles, including Adam O'Connor's forced fumble against VMI (below).





ŧ.

Tribe Football

Silvar Lírrina

Jimmye Laycock holds a .644 winning percentage in Atlantic 10 play and has the most wins (159) of any

active coach in the conference. (See page 18)



2004 Media Guide



2003 STATISTICS

William and Mary


Avg/G

Avg/G

229.6 5.0 **230.6 218.0**

54.2 30.0 25.2 30.3 15.4 9.3 5.9 1.6 0.6 0.5 -5.5 **152.6** 211.4

RUSHING	GP	Att	Gain	Loss	Net	Avg	TD	Long
Delmus Coley	9	101	536	48	488	4.8	2	52
Lang Campbell	10	77	413	113	300	3.9	0	23
Nick Rogers	10	51	255	3	252	4.9	2	18
Jon Smith	7	64	222	10	212	3.3	2	21
Steven Hargrove	9	27	140	1	139	5.1	0	22
Trevor McLaurin	10	18	96	3	93	5.2	3	27
D. Thompson	9	3	56	3	53	17.7	0	41
Rich Musinski	10	6	29	13	16	2.7	0	12
Danny Wade	8	1	5	0	5	5.0	0	5
LeVince Parrott	2	1	1	0	1	1.0	0	1
TEAM	6	8	0	33	-33	-4.1	0	0
Total	10	357	1753	227	1526	4.3	9	52
Opponents	10	476	2361	247	2114	4.4	24	41
PASSING	GP	Effic	Att-Cm	p-Int	Pct	Yds	TD	Long
Lang Campbell	10	152.09	285-182	-7	63.9	2296	22	54
Ben Lawrence	2	61.33	3-1-0		33.3	10	0	10
Total	10	151.15	288-183	6-7	63.5	2306	22	54
Opponents	10	143.71	251-156	i-9	62.2	2180	12	80
DECERTING	CD	NT	37.1	•	TD	т	• 10	
RECEIVING	GP	No.	Yds	Avg	TD	Long	Avg/G	
Rich Musinski	10	63	888	14.1	7	54	88.8	
Rich Musinski Danny Wade	10 8	63 29	888 322	14.1 11.1	7 2	54 28	88.8 40.2	
Rich Musinski Danny Wade Steven Hargrove	10 8 9	63 29 17	888 322 259	14.1 11.1 15.2	7 2 4	54 28 51	88.8	
Rich Musinski Danny Wade Steven Hargrove John Pitts 7	10 8 9 16	63 29 17 244	888 322 259 15.2	14.1 11.1 15.2 1	7 2 4 32	54 28 51 34.9	88.8 40.2 28.8	
Rich Musinski Danny Wade Steven Hargrove John Pitts 7 Delmus Coley	10 8 9 16 9	63 29 17 244 14	888 322 259 15.2 80	14.1 11.1 15.2 1 5.7	7 2 4 32 0	54 28 51 34.9 16	88.8 40.2 28.8 8.9	
Rich Musinski Danny Wade Steven Hargrove John Pitts 7 Delmus Coley Nick Rogers	10 8 9 16 9 10	63 29 17 244 14 9	888 322 259 15.2 80 79	14.1 11.1 15.2 1 5.7 8.8	7 2 4 32 0 1	54 28 51 34.9 16 20	88.8 40.2 28.8	
Rich Musinski Danny Wade Steven Hargrove John Pitts 7 Delmus Coley Nick Rogers Jon Smith 7	10 8 9 16 9 10 8	63 29 17 244 14 9 85	888 322 259 15.2 80 79 10.6	14.1 11.1 15.2 1 5.7 8.8 1	7 2 4 32 0 1 20	54 28 51 34.9 16 20 12.1	88.8 40.2 28.8 8.9 7.9	
Rich Musinski Danny Wade Steven Hargrove John Pitts 7 Delmus Coley Nick Rogers Jon Smith7 Adam Bratton	10 8 9 16 9 10 8 7	63 29 17 244 14 9 85 7	888 322 259 15.2 80 79 10.6 77	14.1 11.1 15.2 1 5.7 8.8 1 11.0	7 2 4 32 0 1 20 0	54 28 51 34.9 16 20 12.1 18	 88.8 40.2 28.8 8.9 7.9 11.0 	
Rich Musinski Danny Wade Steven Hargrove John Pitts 7 Delmus Coley Nick Rogers Jon Smith 7 Adam Bratton Matt Trinkle	10 8 9 16 9 10 8 7 6	63 29 17 244 14 9 85 7 7	888 322 259 15.2 80 79 10.6 77 74	14.1 11.1 15.2 1 5.7 8.8 1 11.0 10.6	7 2 4 32 0 1 20 0 2	54 28 51 34.9 16 20 12.1 18 21	88.8 40.2 28.8 8.9 7.9 11.0 12.3	
Rich Musinski Danny Wade Steven Hargrove John Pitts 7 Delmus Coley Nick Rogers Jon Smith 7 Adam Bratton Matt Trinkle D. Thompson	10 8 9 16 9 10 8 7 6 9	63 29 17 244 14 9 85 7 7 6	888 322 259 15.2 80 79 10.6 77 74 125	14.1 11.1 15.2 1 5.7 8.8 1 11.0 10.6 20.8	7 2 4 32 0 1 20 0 2 3	54 28 51 34.9 16 20 12.1 18 21 51	88.8 40.2 28.8 8.9 7.9 11.0 12.3 13.9	the
Rich Musinski Danny Wade Steven Hargrove John Pitts 7 Delmus Coley Nick Rogers Jon Smith 7 Adam Bratton Matt Trinkle D. Thompson Josh Lustig	10 8 9 16 9 10 8 7 6 9 8	63 29 17 244 14 9 85 7 7 6 4	888 322 259 15.2 80 79 10.6 77 74 125 44	14.1 11.1 15.2 1 5.7 8.8 1 11.0 10.6 20.8 11.0	7 2 4 32 0 1 20 0 2 3 0	54 28 51 34.9 16 20 12.1 18 21 51 17	88.8 40.2 28.8 8.9 7.9 11.0 12.3 13.9 5.5	14
Rich Musinski Danny Wade Steven Hargrove John Pitts 7 Delmus Coley Nick Rogers Jon Smith 7 Adam Bratton Matt Trinkle D. Thompson Josh Lustig Zach Smith	10 8 9 16 9 10 8 7 6 9 8 3	63 29 17 244 14 9 85 7 7 6 4 2	888 322 259 15.2 80 79 10.6 77 74 125 44 18	14.1 11.1 15.2 1 5.7 8.8 1 11.0 10.6 20.8 11.0 9.0	7 2 4 32 0 1 20 0 2 3 0 0	54 28 51 34.9 16 20 12.1 18 21 51 17 9	88.8 40.2 28.8 8.9 7.9 11.0 12.3 13.9 5.5 6.0	110
Rich Musinski Danny Wade Steven Hargrove John Pitts 7 Delmus Coley Nick Rogers Jon Smith7 Adam Bratton Matt Trinkle D. Thompson Josh Lustig Zach Smith Trevor McLaurin	10 8 9 16 9 10 8 7 6 9 8 3 10	63 29 17 244 14 9 85 7 7 6 4 2 1	888 322 259 15.2 80 79 10.6 77 74 125 44 18 11	14.1 11.1 15.2 1 5.7 8.8 1 11.0 10.6 20.8 11.0 9.0 11.0	7 2 4 32 0 1 20 0 2 3 0 0 1	54 28 51 34.9 16 20 12.1 18 21 51 17 9 11	88.8 40.2 28.8 8.9 7.9 11.0 12.3 13.9 5.5 6.0 1.1	75%
Rich Musinski Danny Wade Steven Hargrove John Pitts 7 Delmus Coley Nick Rogers Jon Smith7 Adam Bratton Matt Trinkle D. Thompson Josh Lustig Zach Smith Trevor McLaurin Total	10 8 9 16 9 10 8 7 6 9 8 3 10 10 10	63 29 17 244 14 9 85 7 7 6 4 2 1 183	888 322 259 15.2 80 79 10.6 77 74 125 44 18 11 2306	14.1 11.1 15.2 1 5.7 8.8 1 11.0 10.6 20.8 11.0 9.0 11.0 12.6	7 2 4 32 0 1 20 0 2 3 0 0 1 22	54 28 51 34.9 16 20 12.1 18 21 51 17 9 11 54	88.8 40.2 28.8 8.9 7.9 11.0 12.3 13.9 5.5 6.0 1.1 230.6	75
Rich Musinski Danny Wade Steven Hargrove John Pitts 7 Delmus Coley Nick Rogers Jon Smith7 Adam Bratton Matt Trinkle D. Thompson Josh Lustig Zach Smith Trevor McLaurin	10 8 9 16 9 10 8 7 6 9 8 3 10	63 29 17 244 14 9 85 7 7 6 4 2 1	888 322 259 15.2 80 79 10.6 77 74 125 44 18 11	14.1 11.1 15.2 1 5.7 8.8 1 11.0 10.6 20.8 11.0 9.0 11.0	7 2 4 32 0 1 20 0 2 3 0 0 1	54 28 51 34.9 16 20 12.1 18 21 51 17 9 11	88.8 40.2 28.8 8.9 7.9 11.0 12.3 13.9 5.5 6.0 1.1	75
Rich Musinski Danny Wade Steven Hargrove John Pitts 7 Delmus Coley Nick Rogers Jon Smith7 Adam Bratton Matt Trinkle D. Thompson Josh Lustig Zach Smith Trevor McLaurin Total Opponents	10 8 9 16 9 10 8 7 6 9 8 3 10 10 10	63 29 17 244 14 9 85 7 7 6 4 2 1 183 156	888 322 259 15.2 80 79 10.6 77 74 125 44 18 11 2306 2180	14.1 11.1 15.2 1 5.7 8.8 1 11.0 10.6 20.8 11.0 9.0 11.0 12.6 14.0	7 2 4 32 0 1 20 0 2 3 0 0 1 22 12	54 28 51 34.9 16 20 12.1 18 21 51 17 9 11 54	88.8 40.2 28.8 8.9 7.9 11.0 12.3 13.9 5.5 6.0 1.1 230.6	25
Rich Musinski Danny Wade Steven Hargrove John Pitts 7 Delmus Coley Nick Rogers Jon Smith7 Adam Bratton Matt Trinkle D. Thompson Josh Lustig Zach Smith Trevor McLaurin Total	10 8 9 16 9 10 8 7 6 9 8 3 10 10 10	63 29 17 244 14 9 85 7 7 6 4 2 1 183	888 322 259 15.2 80 79 10.6 77 74 125 44 18 11 2306 2180 s Avg	14.1 11.1 15.2 1 5.7 8.8 1 11.0 10.6 20.8 11.0 9.0 11.0 12.6 14.0 TD	7 2 4 32 0 1 20 0 2 3 0 0 1 22	54 28 51 34.9 16 20 12.1 18 21 51 17 9 11 54	88.8 40.2 28.8 8.9 7.9 11.0 12.3 13.9 5.5 6.0 1.1 230.6	25



Redshirt freshman Delmus Coley led W&M with 488 yards rushing in 2003.



Junior running back Steven Hargrove is W&M's top returning receiver, as he caught 17 passes for 259 yards and four touchdowns in 2003.



Josh Lustig

Nick Rogers

Adam Bratton

Rich Musinski

Delmus Coley

Opponents

Rich Musinski

Marques Bobo

Opponents

PUNT RETURNS No.

John Pitts

Total

Total

13

3

1

1

1

1

45

45

Yds

13

4

17

14

269

36

6

20

0

8

838

958

20.7

12.0

6.0

20.0

0.0

8.0

18.6

21.3

Avg

103

67

170

151

0

0

0

0

0

0

0

1

TD

7.9

16.8

10.0

10.8

38

18

6

20

0

8

55

93

34

69

69

70

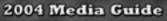
Long

0

1

1

1



Tribe Football '04


And in case of the local division of the loc	1.45	6 Y	100 C	DAT			
					``s		
SCORING	TD	FGs	Kick	Rush	Rcv	Pass	DXP
Greg Kuehn	0	13-18	30-30	0-0	0	0-0	0
Rich Musinski	7	0-0	0-0	0-0	1	0-0	0
Trevor McLaurin	4	0-0	0-0	0-0	0	0-0	0
Steven Hargrove	4	0-0	0-0	0-0	0	0-0	0
D. Thompson	3	0-0	0-0	0-0	0	0-0	0
Jon Smith	3	0-0	0-0	0-0	0	0-0	0
Nick Rogers	3	0-0	0-0	0-0	0	0-0	0
Delmus Coley	2	0-0	0-0	0-0	0	0-0	0
Matt Trinkle	2	0-0	0-0	0-0	0	0-0	0
Danny Wade	2	0-0	0-0	0-0	0	0-0	0
Adam O'Connor	1	0-0	0-0	0-0	0	0-0	0
Lang Campbell	0	0-0	0-0	3-3	0	1-1	0
John Pitts	1	0-0	0-0	0-0	0	0-0	0
Marques Bobo	1	0-0	0-0	0-0	0	0-0	0
James Miller	1	0-0	0-0	0-0	0	0-0	0
Travis McLaurin	1	0-0	0-0	0-0	0	0-0	0
Total	35	13-18	30-30	3-4	1	1-1	0
Opponents	38	10-15	35-35	0-1	2	2-2	0

TOTAL OFFEN	SE (3	Plays	R	ush	Pass		Total	Avg/G
Lang Campbell	1		362	30	00	2296		2596	259.6
Delmus Coley	9)	101		38	0		488	54.2
Nick Rogers	1	0	51		52	0		252	25.2
Jon Smith	7	7	64		2	0		212	30.3
Steven Hargrove	9)	27		39	0		139	15.4
Trevor McLaurin	. 1	0	18		3	0		93	9.3
D. Thompson	9)	3		3	0		53	5.9
Rich Musinski	1	0	6		5	0		16	1.6
Ben Lawrence	2	2	3			10		10	5.0
Danny Wade	8	3	1			0		5	0.6
LeVince Parrott	2	2	1			0		1	0.5
TEAM	1		1		2	0		-22	-22.0
Total	1	l O	645		526	2306		3832	383.2
Opponents	10		727		14	2180		4294	429.4
	Б	CM EC			20.20	20	20	40 44	0 I
FIELD GOALS	F	GM-FC			20-29			40-49	0
Greg Kuehn		13-18	1	2.2	3-3	6-	-8	4-7	49
PUNTING	No.	Yds	Avg		Long	ТВ	FC	I20	Blkd
Mike Mesi	42	1731	41.2		61	4	3	14	1
TEAM	1	0	0		0	0	0	0	0
Total	43	1731	40.3	3	61	4	3	14	1
Opponents	40	1610	40.2	2	54	0	2	9	0


2003 STATISTICS

Points

Saf



Punter Mike Mesi earned third-team allconference honors after averaging 41.2 yards per kick in 2003.



Placekicker Greg Kuehn led W&M in scoring with 69 points, including a perfect 30-for-30 in PATs. Kuehn earned second-team all-league honors for his efforts in 2003.



on page 82)

Tribe Football

A Tribe player has racked up over 100 yards receiving in a game 101 times, led by all-time leading receiver Rich Musinski with 21 100+ yard games. (See complete list







2003 STATISTICS

William and Mary

10.	Tackles			-Sacks- Pass Def-)ef	- Fumbles Blkd						
DEFENSIVE LEADERS	GP	Solo	Ast	Total	TFL/Yds	No-Yds	Int-Yds	BrUp	QBH	Rcv-Yds	FF	Kick	Saf
Paul Carpenter	10	60	63	123	4-11			2	ς.	1-0	2		•
Travis McLaurin	10	76	44	120	5-14	3.0-10	1-37	1	1	1-28	1	1	
Marques Bobo	10	56	30	86	1-2		1-0	1	1	2-0	2		
Chris Outlaw	10	34	35	69	2-4	1.0-3	1-68		2		1		•
Chris Ndubueze	10	35	31	66	4-17	2.5-16			1		1		
Adam O'Connor	10	32	23	55	12-52	6.0-35		2	28	2-0	2		
James Miller	8	35	20	55	6-20		2-139	4	1	1-0			
Donte Lewis	10	28	26	54	5-27	2.0-21		3	8		1		
Larry Pendleton	9	27	25	52	2-6	2.0-6			5				
Billy Parker	10	34	11	45	3-9		2-56	6		1-27	1		
Jonathan Shaw	9	28	14	42	1-1	1.0-12	1-37	2	1		1		
Corey Patterson	10	29	13	42	2-3			1					
Richard Riley	7	20	14	34				2		1-0	1	1	
Mike McCarthy	10	16	18	34	1-5	1.0-5		2	1			1	
Ryan Nickell	9	22	11	33	4-23	2.0-16		1	1				
Alan Wheeling	9	20	8	28			1-19	3			1		
Leonard Muldrow	9	14	12	26	2-6	1.5-6	•		1		1		
Brian Williamson	8	11	6	17		1.0-1			1				
Josh Wright	7	5	9	14	2-10	1.0-9							•
Dominique Thompson	9	6	6	12						1-0			
Justin Kelly	7	5	7	12	1-7	1.0-7							
Jonas Watson	6	3	4	7	•				1				
Trevor McLaurin	10	2	5	7									
Craig Patterson	3	5	1	6									
Josh Lustig	8	3	1	4									
Jerome Griffin	2		3	3									
Delmus Coley	9	1	1	2									
Nick Rogers	10	1	1	2									
Greg Kuehn	10	1	1	2									
Chris Kimber	1		1	1									
LeVince Parrott	2	1		1									
Rich Musinski	10	1		1									
Lang Campbell	10	1		1									
Matt Trinkle	6	1		1									
Danny Wade	8	1		1									
Adam Bratton	7	1		1									
Zachary Stout	2	1		1					•				
Total	10	616	444	1060	57-217	23-139	9-356	30	53	10-55	15	3	•
Opponents	10	348	380	728	65-176	19-106	7-21	28	•	10-18	14	1	1
INTERCEPTIONSNo.	Yds		vg	TD	Long	_							
James Miller	2	13	39	69.5	1	77	al a	100	-	1		-	

77 33
38
19
26
0
68
77
17



A young, aggressive Tribe defense steadily improved throughout the year. In a four-game winning streak that ended the 2003 season, the hard-hitting unit totaled 26 tackles for loss, eight sacks, five forced fumbles and five interceptions.



Tribe Football

2004 Media Guide

COC

98 570