

$\mathsf{STORIES}$

RICH'S RECORDS

Senior wideout Rich Musinski is 14 yards shy of the A-10's record for career receiving yards. See where Rich stands on school, league and national records.

Pages 3, 5

CAMPBELL IMPRESSES

W&M junior quarterback Lang Campbell has vaulted himself into the upper echelon of signal-callers in the Atlantic 10.

Page 6

HOME SWEET HOME

A trio of Tribe players have had outstanding past performances in W&M's annual Homecoming contest.

Page 8

TELEVISION BROADCAST

This week's contest will be broadcast on The Football Network. TFN's games are shown on Empire Sports Network, which is available for DirecTV's users on Channel 626. Bob Picozzi will provide the play-by-play, while Scott Brunner will be on color commentary.

LAYCOCK ON THE AIR

Tribe coach Jimmye Laycock guests each Monday from 4:10-4:20 p.m. on Sports Phone with Big Al Coleman on Richmond's WXGI-AM 950. The appearance is sponsored by Duane Ragsdale's Extra Attic. Laycock is also live on WMBG-AM 740 each Thursday at 12:30 from the Backfin Restaurant in Williamsburg.

Page 4

TRIBE

2003 WILLIAM AND MARY FOOTBALL

WILLIAM AND MARY (2-5, 1-4)

TRIBE

VS

HOFSTRA (1-7, 1-5)

PRIDE

Date	Opponent	Score/Time	Date	Opponent	Score/Time
Sept. 6	at Western Michigan	L, 56-24	Aug. 30	at Marshall	L, 45-21
Sept. 13	at VMI	W, 34-24	Sept. 6	Maine *	L, 44-21
Sept. 20	at No. 4 Northeastern *	L, 48-14	Sept. 13	Elon	L, 25-23
Sept. 27	Maine * #	Cancelled	Sept. 20	at James Madison *	L, 23-20
Oct. 4	at No. 4 Delaware *	L, 41-27	Sept. 27	Delaware *	L, 24-14
Oct. 11	No. 7 UMass *	L, 24-14	Oct. 11	Northeastern *	W, 24-14
Oct. 18	James Madison *	L, 24-17	Oct. 18	at Massachusetts *	L, 27-22
Oct. 25	at Rhode Island *	W, 37-24	Oct. 25	New Hampshire *	L, 38-17
Nov. 1	Hofstra (HC) *	12 p.m.	Nov. 1	at William and Mary	,
Nov. 15	New Hampshire *	1 p.m.	Nov. 8	Villanova *	7 p.m.
Nov. 22	at Richmond *	1 p.m.			
* - denotes	conference game		Nov. 15	at Rhode Island *	12 p.m.
	ed due to Hurricane Isabel		Nov. 22	at Liberty	1:30 p.m.

COACHES

Jimmve Lavcock (W&M, 1970)

W&M Record 156-110-2 (24th year) Overall Record 156-110-2 (24th year) vs. Hofstra 1-1 Joe Gardi (Maryland, 1960)

Hofstra Record 106-49-2 (15th year) Overall Record 106-49-2 (15th year) vs. W&M 1-1



INFORMATION



Hofstra (1-7, 1-5) at William and Mary (2-5, 1-4)

Kickoff - 12:00 p.m., Saturday, November 1, 2003

Site (capacity) - Zable Stadium, (13,259)

Radio Information - The Tribe Football Radio Network broadcasts on five stations across the Commonwealth. Jay Colley (play-by-play) and Bob Sheeran (color commentary) provide gameday analysis. For a complete listing of the Tribe Football Radio Network, see page two.

All-Time Series - The schools are tied, 1-1. The Tribe won last year, 16-3.

CONTACTS

W&M Sports Information

SID - Pete Clawson

Phone - (757) 221-3369

E-mail - pmclaw@wm.edu

Fax - (757) 221-3412

Web - www.TribeAthletics.com

Hofstra Sports Information

Assoc. AD/Comm. - Jim Sheehan

Phone - (516) 463-6764

E-mail - HPRJBS@hofstra.edu

Fax - (516) 463-5033

Web - www.hofstra.edu/Athletics

Atlantic 10 **TELECONFERENCE**

On every Monday during the season, the A-10 will conduct a teleconference featuring all of the league's coaches. Each coach will have a 10-minute slot to discuss his team and answer questions from the media. Members of the media are strongly encouraged to participate in the questioning. For more details, please contact W&M sports information director Pete Clawson at (757) 221-3369. The order of appearance is as follows:

10:00 a.m. - A-10 Update 10:10 a.m. - Jim Reid, UR 10:20 a.m. - Jimmye Laycock, W&M 10:30 a.m. - Andy Talley, VU 10:40 a.m. - Mark Whipple, UMass 10:50 a.m. - Mickey Matthews, JMU 11:00 a.m. - Jack Cosgrove, UM 11:10 a.m. - Don Brown, NU 11:20 a.m. - Tim Stowers, URI 11:30 a.m. - K.C. Keeler, UD 11:40 a.m. - Sean McDonnell, UNH 11:50 a.m. - Joe Gardi, HU

William and Mary ON THE RADIO

Catch W&M coach Jimmye Laycock each Monday from 4:10-4:20 p.m. on Sports Phone with Big Al Coleman on Richmond's WXGI-AM 950, sponsored by Duane Ragsdale's Extra Attic. Also, Laycock is live from the Backfin Restaurant on WMBG-AM 740 each Thursday at 12:30 p.m.

Stretching over 150 miles across Virginia, the William and Mary Radio Network is the gateway to all of the Tribe's football action over the air. In addition to the local stations, all Tribe football and men's basketball games can be heard via the W&M athletics web site, TribeAthletics.com.

> WMBG 740 AM - Williamsburg WSRV 92.3 FM - Williamsburg WCLM 1450 AM - Richmond WBRG 1050 AM - Lynchburg WPAK 1490 AM - Farmville

					111		<u> </u>	1. 1
		WILLIAM AND M	IARY					HOFSTRA
Offer						Offen		
WR	44	RICH MUSINSKI	SR	6-1	195	WR	89	MARQUES COLSTON
	3	Dominique Thompson	Jr	6-1	185		88	Charles Sullivan
LT	78	MATT WITHAM	JR	6-6	330	WR	12	ISAAC IRBY
	57	Brian Neely	RF	6-4	275		10	Devale Ellis
LG	63	RYAN LUMM	so	6-3	265	LT	52	JED PRISBY
	60	Stephen Ball	RF	6-3	280		64	Chris Durkin
C	59	PATRICK MULLOY		6-3	285	LG	68	NICK BROWN
	65	Matt Ridjaneck	So	6-5	265		69	Todd Rodgers
RG	61	STEVE STOCKI	SR	6-3	285	С	75	PATRICK O'BRIEN
	68	Cody Morris	Fr	6-3	275		73	Jeremy Hazen
RT	75	MICHEAL GRENZ	SO	6-3	282	RG	78	BRANDON NEWTON
an ve	79	Matt Morgan	So	6-6	325		68	Nick Brown
TE	40	ADAM BRATTON	so	6-3	245	RT	77	WILLIE COLON
XX/D	85	Matt Trinkle	RF	6-4	232	,,,,,	76	Phil Hall
WR	41	DANNY WADE	SR	6-5	210	WR	8	JAMAAL PERRY
	19	John Pitts	Jr	6-3	215	****	83	Brian Wolman
or	33	Josh Lustig	Jr	5-9	175	WR	9	RICKY BRYANT
QB	12	LANG CAMPBELL	JR	6-3	200	RB	85 22	Matt Thomson
TD	16 2	Ben Lawrence	So	5-10	180	KB	21	TREVOR DIMMIE
TB	1	JON SMITH	JR So	6-1 6-1	210 240	OP	19	Terry Crenshaw ANDREW ENGLISH
0.00	32	Steven Hargrove Delmus Coley	RF	5-9	195	QB	15	BOBBY SECK
or FB	24	NICK ROGERS	SR	5-11	220	or	13	DODD'I SECK
ГD	23	Trevor McLaurin	RF	5-11	195	Defen	100	
	23	Tievoi MeLaariii	IXI	5-11	173	LE	99	DANIEL GARAY
Defe	nse					22	87	Adam Dubiel
DE	97	ADAM O'CONNOR	SO	6-6	250	NT	71	EDWARD GREENE
	93	Jonas Watson	So	6-2	240		97	Mickey Keene
DT	58	LARRY PENDLETON		6-3	285	RE	94	STEPHEN BOWEN
	96	Justin Kelly	Jr	6-2	260		70	Randy Stephens
DT	99	MIKE MCCARTHY	JR	6-3	260	OLB	31	TYREE JOHNSON
	77	Brian Williamson	Fr	6-4	255		46	Justyn Davis
DE	90	DONTE LEWIS	SR	6-3	255	ILB	50	COLE HALEY
	94	Josh Wright	RF	6-2	227		54	D.J. Talvacchio
LB	37	PAUL CARPENTER	SR	6-1	210	ILB	56	GIAN VILLANTE
	54	Chris Ndubueze	So	6-1	237		44	Larry Kelly
LB	52	TRAVIS MCLAURIN		5-11	226	OLB	34	RENAULD WILLIAMS
_	53	Chris Outlaw	So	6-0	208		48	Cris Sebald
S	6	COREY PATTERSON		5-11	190	CB	13	DEWAYNE WHITAKER
	35	Jonathan Shaw	So	6-0	190		5	Prentice James
a	45	Chris Kimber	So	6-2	212	FS	30	CARLTON BARGMAN
S	9	MARQUES BOBO	SR	5-10	200	GG.	27	Sherief Little
C	45 21	Chris Kimber JAMES MILLER	So	6-2	212	SS	20 24	JAMES GLEE
S	5		SO	6-1 5-11	195 197	СВ	1	Michael Momo LE'VAR STARR
СВ	17	Craig Patterson BILLY PARKER	Jr SR	6-1	197 195	СВ	7	Michael Wynn
СВ	28	Cedric Slye	RF	5-10	182		,	whenaer wynn
СВ	36	RICHARD RILEY	RF	6-1	175	Speci	al Te	ams
or	8	ALAN WHEELING	RF	5-9	170	PK	6	CHRIS ONORATO
01	Ü	TIBLE TO THE STATE OF			2.0	P	26	NIALL DUGGAN
Speci	ial Te	ams				H	17	BOBBY DEPASQUALE
PK	25	GREG KUEHN	so	6-3	195	LS	87	ADAM DUBIEL
P	13	MIKE MESI	JR	6-0	190	KR	9	RICKY BRYANT
H	12	LANG CAMPBELL	JR	6-3	200	PR	9	RICKY BRYANT
LS	94	JOSH WRIGHT	RF	6-2	227			
KR	1	STEVEN HARGROVE	SO	6-1	240		_	Tribe_vsPrid
PR	44	RICH MUSINSKI	SR	6-1	195	H()V	V THEY MA
		Trihe vs. Prie	J .					tistias
1		iring ve Prid	10		1	1 200	< Vta	tietiee

TALE OF THE TAPE

Pos.	W&M	HU	Pos.
WR & TE	6-3, 218	6-0, 183	DB
Off. Backs	6-1, 210	6-1, 222	LB
OL & TE	6-4, 290	6-3, 269	DL
DL	6-3, 254	6-4, 297	OL & TE
LB	6-0, 218	5-11, 216	Off. Backs
DB	6-0, 188	6-0, 189	WR. & TE
l * A.,,,,,,,,,,,,,,,,,,,,,,,,,,,,,,,,,,,	nofloot those	of stantons on	1

- Averages reflect those of starters only

Battle to Watch: The teams come into this week's contest with similar statistics in many areas, so one place to look is the turnover battle. W&M is a +6 in turnovers in its past three games, while Hofstra comes into this weekend's clash with a -9 rating thus far on

ÄTCH UP

JR

Fr

SR

So

Fr

FR

Jr

JR

Jr

SR

SO

Fr

SR

So

SR

Fr

SR

RF

JR.

JR

So

SO

SO

So

SR

Fr

SO

FR

Sr

SR

Fr

FR

So

SR

JR

Jr

JR

JR

JR

SO

SR

SR

Jr

6-5

6-2

5-9

5-11 170

6-4

6-4

6-3

6-4

6-2

6-2

6-4

6-3

5-9

6-0

6-1

5-7

6-2

6-3

6-2

6-2

6-4

6-2

6-2

6-0

6-2

6-1

6-2

6-1

6-0

6-2

6-1

5-9

6-1

5-11 189

6-0

5-10 188

5-10 176

6-4

6-2

6-1

6-0

6-0

226

180

173

294

274

295 300

290

275

308

295

300

300

175

180

180

185

212

200

220

250

256

297

278

261

245

232

214

225

217

232

215

204

170

173

185

182

197

215

190

200

256

180

180

2003 Statistics		
Category	W&M	HU
Games Played	7	8
Scoring Offense	23.9	20.2
Rushing Offense	123.4	96.1
Pass Att-Cmp	213-135	286-151
Had Intercepted	6	18
Completion Percentage	63.4	52.8
Passing Offense	229.7	243.2
Total Offense per Game	353.1	339.4
Turnover Margin	+2	-9
3rd Down Efficiency	38.7	30.8
Scoring Defense	34.4	30.0
Rushing Defense	222.6	226.9
Passing Defense	217.6	178.2
Total Defense	440.1	405.1

2

Payton Award Candidate RICH MUSINSKI

Note of the Week: Musinski needs to average 73.3 yards in the three remaining games to become the third player in I-AA history with 4,000 career receiving yards, not counting the playoffs.

Position: Wide Receiver Year: Senior Size: 6-1, 195 Hometown: West Pittston, PA High School: Wyoming Area Major: Accounting

The school's all-time leader with 3,931 receiving yards ... Durable player who has not missed a start in his four seasons on the travel squad ... Has gone over the 100-yard mark a school-record 20 times in his 41 career games and needs three more 100-yard games to tie Jerry Rice's NCAA record ... Needs 14 yards to become the Atlantic 10's all-time leading receiver (3,944 yds, Brian Forster, URI 1983-87) ... Combines great hands, outstanding speed and athleticism to be one of the country's premier playmakers ... Fastest receiver in Tribe history to 1,000 yards (13 games), 2000 yards (23 games) and 3000 yards (31 games) ... Has at least one TD in 18 of the last 27 games ... Earned league Rookie of the Year honors in 2000 ... Set the school's single-season record for receiving yards (1,393) and yards per catch (23.6) in 2001 ... Converted 129 of his 170 receptions over past three seasons into first downs ... Personal: Son of Peter and Deborah Musinski ... Cousin, Bob Sura, played collegiate basketball for Florida State and now plays professionally with the NBA's Golden State Warriors ... Born October 12, 1980.

Musinski Musings

- W&M's all-time leader in recceptions, receiving yards and receiving touchdowns.
- Chosen to play in first-ever I-AA All-Star Game
- Broke Dave Conklin's school-record for career receptions (190) in the JMU game.
- Has gone over the 100-yard receiving mark 20 times in his 41 career games, leaving him four short of tying Jerry Rice's NCAA record
- Will become the A-10's all-time leader in receiving yards with 14 more yards this season
- Currently ranks seventh in NCAA I-AA history with 95.9 receiving yards per game in his career
- Sits in third place on W&M's career punt return yardage list with 528 yards
- Preseason All-America selection
- Rated the top receiver in I-AA by The Sports Network

Musinski Versus the Pride

W&M is 1-1 against Hofstra in Musinski's career. In his two games against the Pride, Musinski has averaged 2.5 catches for 82.5 yards per game. Overall, Musinski is averaging 33 yards per reception against Hofstra.

2001 - vs. Hofstra (L, 34-28)

2 receptions, 83 yards (TD); 2 rushes - 31 yards, 70 return yards, 184 all-purpose yards **2002 - vs. Hofstra (W, 16-3)**

3 receptions, 82 yards

Totals against Hofstra (2 games)

5 receptions, 165 yards (33-yard average)



Musinski's Career Statistics and 2003 Game-By-Game Statistics									
	Rec.	Yards	Avg.	TD	Long	PR	Yards	Avg.	TD
at Western Michigan	8	101	12.6	0	25	-	-	-	-
at VMI	4	53	13.3	0	42	1	2	2.0	0
at Northeastern	2	50	25.0	1	25	1	11	11.0	0
at Delaware	9	109	12.1	3	35	1	11	11.0	0
MASSACHUSETTS	3	30	10.0	0	14	3	9	3.0	0
JAMES MADISON	9	117	13.0	0	54	2	3	1.5	0
at Rhode Island	13	191	14.7	2	30	2	57	28.5	0
HOFSTRA	-	-	-	-	-	-	-	-	-
NEW HAMPSHIRE	-	-	-	-	-	-	-	-	-
at Richmond	-	-	-	-	-	-	-	-	-
2003 (7 games)	48	651	13.6	6	54	10	93	9.3	0
2002 (11 games)	58	1,140	19.7	9	80	18	127	7.1	0
2001 (12 games)	59	1,393	23.6	12	80	17	290	17.1	1
2000 (11 games)	44	747	17.0	3	86	7	18	2.6	0
Career (41 games)	209	3,931	18.8	30	86	52	528	10.2	1



The Jimmye Laycock Era (1980 - present)

155-110-2 (Career Record)					
Year	Record	Postseason			
1980	2-9-0				
1981	5-6-0				
1982	3-8-0				
1983	6-5-0				
1984	6-5-0				
1985	7-4-0				
1986	9-3-0	NCAA Playoffs			
1987	5-6-0				
1988	6-4-1	Epson Ivy Bowl			
1989	8-3-1	NCAA Playoffs			
1990	10-3-0	NCAA Playoffs			
1991	5-6-0				
1992	9-2-0	Epson Ivy Bowl			
1993	9-3-0	NCAA Playoffs			
1994	8-3-0				
1995	7-4-0				
1996	10-3-0	NCAA Playoffs			
1997	7-4-0				
1998	7-4-0				
1999	6-5-0				
2000	5-6-0				
2001	8-4-0	NCAA Playoffs			
2002	6-5-0				
2003	1-5-0				
Winning season	s in bold				

Lavcock at NCAA I-AA PLAYOFFS

1986 - Delaware - 17-51 (L)
1989 - Furman - 10-24 (L)
1990 - Massachusetts - 38-0 (W)
Central Florida - 38-52 (L)
1993 - McNeese State - 28-34 (L)
1996 - Jackson State - 45-6 (W)
Northern Iowa - 35-38 (L)
2001 - Appalachian State - 27-40 (L)

Lavcock vs. The Atlantic 10

zajeoen isi			,
TEAM	\mathbf{w}	L	T
Delaware	10	13	0
Hofstra	1	1	0
James Madison	11	12	0
Maine	5	1	0
Massachusetts	4	5	0
New Hampshire	7	2	0
Northeastern	8	2	0
Rhode Island	7	1	0
Richmond	17	6	0
Villanova	8	5	1

Tribe Head Coach JIMMYE LAYCOCK

Each week during the season, W&M coach **Jimmye Laycock** participates in the Atlantic 10 teleconference and gives his thoughts on the Tribe's most recent performance, plus a look ahead at the squad's next game.

- 1. Give a few comments on the team's 37-24 win on Saturday.
- A: I was very pleased with the way we played. We executed on both sides of the ball pretty well. There are some things we need to do better, but we made some strides defensively. Offensively, the running game also made some strides. I was especially pleased to see us bounce back from adversity after giving up a 93-yard kickoff return for a touchdown [in the fourth quarter to put the game at 30-24]. Our special teams made play, pinning Rhode Island deep [at its own 1-yard line] then the defense responded with a big play to seal the win [forced fumble recovered in the end zone by Adam O'Connor]. We traveled to play a very physical, very good team and played pretty well.
- 2. Can you discuss the performance of Rich Musinski [career high 13 catches for 191 yards and two score] and Lang Campbell [19 of 29 for 274 yards and two scores] against Rhode Island?
- A: I thought Lang did a really nice job. He did well in going to the right receivers when he should have. We weren't trying to force the ball to Rich, but it was more of a case of Lang reading the defense and making the right throw. Rich really caught the ball extremely well. Everything that was close to him was caught. And Lang continued to improve. This was probably one of his better games.
- 3. How happy were you with the improvement in the running game?
- A: I was really pleased with our balance offensively. Our ability to run the ball set up some throws for us. [Redshirt freshman] Delmus Coley stepped up for us and did a nice job[running for 104 yards on 24 carries}.
- 4. Defensively, who stood out for you?
- A: [Sophomore defensive end] Adam O'Connor had a good game. He played very hard and was productive [recovered a fumble for a TD, contributed seven total tackles, including one sack]. And [sophomore defensive tackle] Larry Pendleton on the inside, also played very well and has continued to improve. Marques Bobo and Billy Parker had fine games, as did James Miller at the safety position.
- 5. What are your thoughts on this week's opponent, Hofstra?

- A: They are a team with very good personnel. They have had turnover problems which has hurt them in some games, but that's the story a lot of times in this league. If you're on the wrong side of the turnover ratio, its tough to overcome in this league. From what I've seen on tape, they play very hard. It's going to be another transition for us defensively again defensively, as we are going to go from URI's option attacl to the spread offense that Hofstra runs.
- 6. Are you concerned about their quarterback situation, since they could start one of two players?
- A: It's always a concern of whom you're going to face. But you have to take care of yourself. We have to make sure we're solid in how we play.
- 7. Can you talk about their wide receivers?
- A: There's no doubt that they have talent. Last year we played them up there but the driving rain meant it wasn't a great game for either team to throw the football. But two years ago they played us down here and it looked like they had a NFL team out there. But we have a lot of respect for their wideouts and everything they do in the passing game.
- 8. How does it feel to get the team some confidence with a win?
- A: It's very important to get the winning feeling. Nothing beats winning. Our players were excited and felt they accomplished a good feat. Rhode Island is a very solid, well-coached team.

Laycock By The Numbers

- 156- wins by Laycock as head coach of the Tribe.
- 104 student-athletes coached by Laycock who have been named to the all-conference team since the Tribe started league play in 1993.
- 38 players who have played professionally after competing for Laycock at W&M.
- ${f 31}$ assistant coaches who have learned under Laycock's tutelage.
- 27 games won by Clemson in Laycock's three years as the team's offensive coordinator.
- 22 players who have received All-American status in Laycock's 21 years as head coach at W&M.
- 17 winning seasons for Laycock as the leader of the Tribe.12 letters won by Laycock at Loudoun Valley High School,
- as a member of the football, basketball and baseball teams. 10 – wins by Laycock's squads in both 1990 and 1996, a school-record.
- **6** undefeated seasons at Zable Stadium by Laycock's teams since 1983, with the last one coming in 1996.
- 6 NCAA playoff berths for Laycock-coached W&M teams
- $3-\mbox{different}$ decades that Laycock has been the leader of W&M football.
- 2 wins by Laycock's teams in the Epson Ivy Bowl in Japan.
- 1 Laycock's place on W&M's all-time coaching wins list.



FOOTBALL

	2003 Atlantic To Standings				
		A-10	Overall		
1.	Delaware	5-0	8-0		
	Massachusetts	5-0	7-1		

	Massachusetts	5-0	7-1
3.	Villanova	4-1	6-1
4.	Maine	4-2	5-3
5.	Northeastern	3-2	5-3
6.	James Madison	3-3	4-4
7.	Rhode Island	2-4	3-5
8.	William and Mary	1-4	2-5
	Richmond	1-4	2-5
10.	Hofstra	1-5	1-7

W&M's Atlantic 10 Ranking 2003 Statistics

1-5

3-6

18.3

New Hampshire

Kickoff Returns

2005 Sitilistics		
Total Offense	8th	353.1
Passing Offense	4th	229.7
Rushing Offense	10th	123.4
Scoring Offense	7th	23.9
Total Defense	10th	440.1
Passing Defense	7th	217.6
Rushing Defense	9th	222.6
Scoring Defense	10th	34.4
Interceptions	9th	6
Turnover Margin Per Game	5th	+0.29

W&M Individuals in the A-10 Top 10

2003 Statistics

	2005 Statistics		
Pass Yds/Game	Lang Campbell	2nd	228.3
Total Offense	Lang Campbell	3rd	251.0
Recep./Game	Rich Musinski	1st	6.86
Rec. Yds/Game	Rich Musinski	1st	93.0
All-Purp. Yds	Steven Hargrove	3rd	136.0
All-Purp. Yds	Rich Musinski	8th	109.7
Interceptions	Billy Parker	8th (tie)	2
Pass Efficiency	Lang Campbell	2nd	147.2
Punt Returns	Rich Musinski	8th	9.3
Kick Returns	Steven Hargrove	10th	20.4
Punting	Mike Mesi	2nd	41.1
Scoring	Greg Kuehn	3rd	7.0
FG/Game	Greg Kuehn	1st	1.57
FG Pct.	Greg Kuehn	4th	73.3
PAT Pct.	Greg Kuehn	1st (tie)	100.0
Tackles/Game	Travis McLaurin	1st	12.3
Tackles/Game	Paul Carpenter	6th	10.9
Sacks	Adam O'Connor	6th	4.0
Tackles for loss	Adam O'Connor	6th	9.0
Fumbles Recov.	Adam O'Connor	3rd (tie)	2
Forced Fumbles	Paul Carpenter	3rd (tie)	2

Atlantic 10 Teams in Action This Week

Saturday, November 1	
Hofstra at William and Mary *	12:00
Northeastern at Massachusetts *	12:30
Maine at Delaware *	1:00
Villanova at Richmond *	1:00
Rhode Island at James Madison *	1:30
* - Atlantic 10 Conference Game	

Did You Know?

This week represents W&M's first Homecoming game in November since the 1994 season.

Tribe TIDBITS

Homecoming History: This weekend's game will be the 75th Homecoming contest in Tribe history. W&M is 43-31 all-time on Homecoming, including wins in 13 of its past 15 games. Last year, W&M topped 13th-ranked Northeastern, 30-13, in the Homecoming game. This week's game will be W&M's first Homecoming contest to take place in the month of November since the 1994 contest, when W&M topped Maine, 17-0, on Nov. 5. W&M is 5-3 under head coach Jimmye Laycock and 14-11 overall in Homecoming games played in November.

Magnificent Musinski: As his senior season winds down, Tribe All-American WR Rich Musinski seems to be stepping up his level with every outing. Certainly this was the case in the Tribe's 37-24 win over Rhode Island last week as the 6-1, 195-pound West Pittston, PA native hauled in 191 yards and two scores on a careerhigh 13 receptions. His afternoon of work earned him the Atlantic 10 Co-Offensive Player of the Week honors (for games played on the weekend of Oct. 25th). To go with his league honor, Musinski's 13 catches tied the College's single game record, held for the last 20 years by Glen Bodnar, who pulled down 13 spirals in the College's 48-39 loss at Colgate in 1984. For good measure, his 191-yard afternoon is the seventhbest single game receiving yardage total in school

As one of the most brilliant four-year careers in school history winds down, Musinski is breaking a record of some variety on nearly every weekend of action. With just three games left in his career, the following are some cliff notes of what he has accomplished to this point and what is on the horizon.

The 2003 Season

- Leads the A-10 in receptions game (6.86) and is 12th nationally
- Leads A-10 in receiving yards per game (93.0) and is 21st nationally
- Second in league TD receptions (six)

More on the 2003 season: No Tribe receiver has ever lead the league in receptions per game ... If he maintains, or improves, current average of 6.86 receptions per game, he would set school's single season mark in category (record is 6.7 set by Chuck Albertson in 1966) ... Averaging better than seven catches, nearly 100 yards (99.4) and more than one TD per game in league play ... Has been over 100 receiving yards in four of seven games, including last two ... Has had eight or more receptions in four of seven games.

W&M Career Records

- School's record holder in receptions (209)
- Receiving yards (3,931)
- Receiving touchdowns (30)

- Average yards per reception (18.8 for players with more than 75 career catches).
- Most 100-yard receiving games in career (20)
- Consecutive games with at least two catches (41 every career start)
- Most 1,000-yard seasons (two 2001-02)

More on Musinski's Career: Currently third alltime in career punt return yardage (528 on 52 attempts; 10.2 yards per attempt) ... Team is 12-8 all-time when he breaks 100-yard barrier ... Has broken the 100-yards barrier 18 times in last 29 games ... An incredible 129 of his last 170 catches over past three seasons have gone for first downs (76.4 percent).

In the Atlantic 10 Record Books

- Needs just 14 more yards to pass Brian Forster (1983-87) as the league's top receiver (3,944)
- 209 career receptions ranks 8th all-time (Forster leads with 284)
- 30 career TDs receptions ranks eighth all-time
- 116.1 yards per game average in 2001 ranks as the fourth-best single season in A-10 history

More on Musinski in the A-10 Record Books:

Two-time first team all-conference selection – if selected to first team in 2003 will join only three other players in league history to have earned first team all-league honors three times in career (Bill Brooks, Boston U., and Dameon Reilly, URI; 1983-85; and Milt Morin, UMass, 1963-65) ... Named the league's Rookie of the Year in 2000.

In the NCAA Division I-AA Record Books

- Currently sits sixth all-time in career receiving yards (3,776) see chart below
- Career average of 94.4 ranks seventh all-time
- 20 career 100-yard receiving games places him three shy of equaling Jerry Rice's record of 23.
- With 224 more receiving yards over final three games, he will become just third player in I-AA history to reach the 4,000 yard barrier

More on Musinski in the NCAA Record Book:

His career yards per reception of 18.8 ranks him second among those listed on the top 10 in the all-time listing ... 101 more receiving yards will move him past current Miami Dolphins WR Dedric Ward into third place on the all-time NCAA career receiving yardage list.

Name	Yards	Avg.
1. Jerry Rice, Miss. Valley St.	4,693	15.6
2. Jacquay Nunnally, Fla A&M	4,239	13.4
3. Dedric Ward, Northern Iowa	3,876	22.0
4. Sean Morey, Brown	3,850	15.3
Kasey Dunn, Idaho	3,847	14.4
6. Rich Musinski, W&M	3,776	18.8
7. Eddie Berlin, Northern Iowa	3,735	15.0
8. David Benn, Lehigh	3,662	15.5
9. David Rhodes, Central Fla	3,618	17.0
10.Stephen Campbell, Brown	3,555	11.7

Tribe Football HONOR ROLL

The Sports Network
Preseason All-America Team
Rich Musinski - First Team WR

I-AA.org

Preseason All-America Team Rich Musinski - First Team WR

Don Hansen's Football Gazette Preseason All-America Team Rich Musinski - Second Team WR

Walter Payton Award Watch List Rich Musinski - Wide Receiver

Athlon Sports
Preseason All-America Team
Rich Musinski - Wide Receiver


Lindy's Magazine Preseason All-America Team Rich Musinski - First Team WR Billy Parker - Second Team CB

Atlantic 10 Preseason Honors
First Team Offense:
Rich Musinski - Wide Receiver
First Team Defense:
Marques Bobo - Defensive Back
Billy Parker - Defensive Back
Second Team Offense:
Jon Smith - Running Back
Second Team Defense:
Paul Carpenter - Linebacker

A-10 Offensive Player of the Week 10/4/03 - Lang Campbell, QB 10/25/03 - Rich Musinski, WR

A-10 Defensive Player of the Week 10/11/03 - Travis McLaurin, LB

TIDBITS



Junior quarterback Lang Campbell is among the league leaders in nearly every passing category

The Lang Legend Continues to Grow: Certainly, Musinki's continued success has been closely associated with the emergence of junior Tribe quarterback Lang Campbell, who has quickly established himself as one of the league's premier players in just his first season as the starter.

Last week's contest vs. URI quite possibly could have been the break out game for the Winchester, VA native, as he completed 19 of 29 passes for a career high 274 yards and two TDs. On the strength of this outing, Campbell comes into Saturday's contest with Hofstra, tied for the league lead in touchdown passes with 16, second in passing yds/gm (228.3), QB efficiency rating (147.2) and TD to INT ratio 2.7 to 1 (16 to 6), while his average of 251 yds/gm in total offense ranks third. Campbell's QB efficiency ranking ranks 12th nationally, while he 21st nationally in total offense.

Perhaps the most impressive portion of his game has been his uncanny accuracy. Through seven games, Campbell has completed 134 of his 210 attempts on the year (63.8%). Since throwing his second of two interceptions vs. Northeastern in the final drive of the third quarter in the season's third game, Campbell has completed a remarkable 69 percent of his passes over the next 17 quarters (73 of 105) since, with only one interception balanced against seven TD passes.

Over that same four-game span, Campbell is averaging 270 yards a game in the air and over 290 yards of total offense a per contest. In fact, his 274-yard outing vs. URI marked the fourth-straight week he threw for better than 250 yards, a feat not accomplished by a Tribe quarterback

since the 1990 season when 2004 W&M Hall of Fame Inductee Chris Hakel surpassed the 250-yard barrier five straight time between the season's sixth and 10th games

His command of the Tribe's attack is quantified by the fact that he averages completing passes to seven different receivers a game. This is in spite of the fact that he has one of the premier go-to players in the conference in All-American wideout Rich Musinski.

Not just a one-dimensional player, Campbell also is the squad's leading rusher from scrimmage on the season, gaining 262 yards on a team high 58 attempts. His net rushing total on the season is reduced to 159 when yards lost on sacks are factored in (-103 yards on 15 sacks).

Conversion Conversation: Through seven games on the season, the Tribe offense has established a very positive trend in having success in the opposition's red zone. Despite having its worst statistical afternoon of the season by "only" scoring on five of seven opportunities vs. the Rams. Even with the off-afternoon vs. the Rams, W&M has turned 19 of its 22 red zone chances into points (11 TDs, eight FGs).

On the Mark: Going hand-in-hand with the College's success in the red zone is the accuracy and strength of Tribe kicker Greg Kuehn right leg. Despite missing a pair of field goal attempts at Rhode Island (kicking into a stiff wind), Kuehn still managed to nailed three field goals on the afternoon. This effort came on the heels of the Potomac Falls, VA native record tying afternoon the week prior vs. JMU, when he tied a school-

W&M's NCAA Ranking 2003 Statistics Category Rank Rushing Off. 90 (123.4) Nicholls State (350.9) Passing Off. 38 (229.7) Valparaiso (323.8) Total Off. 62 (353.1) Harvard (495.8) Scoring Off. 66 (23.9) Southern Ill. (42.3) Rushing Def. 104 (222.6) Monmouth (66.1) Murray State (111.0) Pass Def. 85 (217.6) Total Def. 113 (440.1) Hampton (228.4) Scoring Def. 104 (34.4) Monmouth (6.0) 29 (35.4) Gardner-Webb (40.2) Net Punting Kickoff Returns 93 (18.3) Montana (30.6) TO Margin 46 (+0.29) Wofford (+1.88) Pass Eff. 15 (145.97) Harvard (171.99) Pass. Eff. Def. 116 (153.02) Hampton (87.21)

W&M Individuals in the NCAA Top 25

2003 Rankings						
Passing Efficiency	Lang Campbell	12th	147.16			
Total Offense	Lang Campbell	21st	251.0			
Receptions Per Game	Rich Musinski	12th	6.86			
Rec. Yards Per Game	Rich Musinski	21st	93.0			
Punting	Mike Mesi	22nd	41.13			
FG Per Game	Greg Kuehn	6th	1.57			

National Polls

Sports Network/CSTV							
Team	Record	Pts	Pvs				
1. McNeese State (80)	6-1	2,537	1				
2. Delaware (21)	8-0	2,465	3				
3. Southern Illinois (2)	8-0	2,346	4				
4. Massachusetts	7-1	2,247	5				
5. Wofford	7-1	2,089	6				
6. Northern Iowa	7-1	1,939	9				
7. Villanova	6-1	1,896	2				
Western Kentucky	6-2	1,862	8				
Bethune-Cookman	6-1	1,625	11				
10. Montana	6-2	1,585	12				
11. Pennsylvania	6-0	1,422	13				
12. Colgate	8-0	1,296	16				
13. Western Illinois	5-3	1,278	7				
14. Grambling State	6-2	1,277	15				
15. Northern Arizona	6-2	988	10				
16. Harvard	6-0	913	20				
17. Florida Atlantic	6-2	769	21				
18. Southern	7-1	729	14				
North Carolina A&T	7-1	716	23				
20. Furman	5-3	680	22				
21. Hampton	6-1	572	25				
22. Fordham	6-2	499	24				
23. Northwestern State	6-3	296	18				
24. Idaho State	5-3	294	17				
25. The Citadel	5-3	253	NR				

ESPN/USA Today Poll

McNeese State (31)	6-1	1,047	1
2. Delaware (9)	8-0	1,034	3
3. Southern Illinois (3)	8-0	959	4
4. Massachusetts	7-1	932	5
Wofford	7-1	897	6
Northern Iowa	7-1	814	9
Western Kentucky	6-2	779	8
8. Villanova	6-1	765	2
Bethune-Cookman	6-1	651	11
10. Montana	6-2	647	12
 Pennsylvania 	6-0	550	14
12. Western Illinois	5-3	540	7
13. Colgate	8-0	518	17
Grambling State	6-2	507	16
Northern Arizona	6-2	441	10
Florida Atlantic	6-2	372	19
17. Southern	7-1	330	13
18. Harvard	6-0	318	20
North Carolina A&T	7-1	294	23
20. Furman	5-3	266	22
21. Hampton	6-1	248	24
22. Fordham	6-2	184	25
23. Idaho State	5-3	156	15
24. Northwestern State	6-3	129	18
25. The Citadel	5-3	116	NF

TIDBITS

record for FGs in a half with three (last set in 2000 by Brett Sterba vs. Northeastern)

On the season, Kuehn has made 11 of 15 field goals and all 16 of his PAT attempts. He leads the league, and is sixth nationally, in field goals per game (1.57). Kuehn leads the Tribe, and is third in the league in scoring by averaging seven points per game (49 total).

When looking at the place kicking position for the College, there is certainly a legacy of success under Jimmye Laycock. In the previous 10 seasons the College has spent in the A10, a Tribe kicker has earned all-conference honors of some variety in six of those years. Steve Christie (1989) and Brett Sterba (1999) have earned All-America recognition at the position in recent years.

Just 17 games into his collegiate career, Kuehn's accomplishments already rank him amongst the College's best at his position, as he has converted 25 of his 36 career attempts (.694). With three games still remaining in his sophomore season, Kuehn's 25 FGs trails only Brett Sterba's 28 (between 1998-99) for the most by a Tribe kicker in his first two seasons as the starting kicker. Percentage wise, his 69.4 percent success rate would be third, behind Brian Morris (21 of 27, 77.7 percent, 1982-83) and Sterba (29 of 38, 76.3 percent).


A current NFL kicker with San Diego, Christie holds the Tribe's school record for career field goals with 57, acccumulated between the 1986 and 1989 seasons. Only two other players have kicked for all four seasons in a Tribe uniform; Brian Shallcross (1995-97) and Brian Morris (1982-85).

Cruising Corely: Redshirt freshman tailback Delmus Coley's 24-carry, 104-yard effort vs. URI marks the first time this season that a Tribe running back has broken the 100-yard rushing mark. In fact, his 24 carries is more than twice the number of carries that any W&M back this season has carried the ball in any one game (Jon Smith 11, two times, last coming vs. JMU). Smith was also the last Tribe running back to go over the 100-yard mark, when he rushed for 192 yards vs. JMU in the 10th game of the 2002 season (seven games prior to last weekend).

The standout afternoon spurred the College to a season-best 203 rushing yards and pushed his season rushing total to a team-high 233 yards (on 54 carries)

Rogers: Senior fullback **Nick Rogers** also played a major role in the Tribe's big day on the ground, as he served as a standout lead blocker and also proved to be his usual steady self when his number was called, as he carried seven times for 35 yards (5.0 yds/att).

Over the course of the first seven games, Rogers has proven to the squad's most consis-



Sophomore Adam O'Connor is one of the conference's top pass rushers

tent ball carrier and one of its most improved performers. He is currently second on the team in rushing yardage (196) and leads the team in yards per carry (5.0) and rushing TDs (one).

Putting his season accomplishments into perspective, coming into the year Rogers had a career rushing total of just 377 yards over 23 career games. He is just two yards shy of eclipsing his 11-game rushing total from a season ago (161 yards on 23 attempts).

In an interesting side note, Rogers remains the only Tribe ball-carrier to score in the last seven games, going back to last season (as his 38-yard TD scamper vs. James Madison was the last Tribe scoring run till Rogers hit paydirt two weeks ago vs. UMass).

The five-game stint without a rushing TD is the longest dry spell on the ground for the College in Laycock's 24-year tenure as the head coach

Outstanding O'Connor: Much like Rogers' contributions, the standout play of sophomore defensive end **Adam O'Connor** has been one of the more pleasant surprises on the season for the College. This past weekend vs. URI, O'Connor

Pronounciation Guide

Levern Belin - BEE-lin Greg Kuehn - KEEN Wayne Lineburg - Lin-uh-burg Andy Lovorn - LOW-vorn Marc Matthie - MATH-ee Mike Mesi - ME-see Rich Musinski - Mu-shin-skee

Chris Ndubueze - N-do-bwee-zee Jordan Troester - TRO-ster

TIDBITS

sealed the Tribe's 37-24 win by recovering an errant fourth-quarter Ram pitch attempt in the end zone. In addition to the touchdown, he also added seven tackles and a sack (-2 yards) to his afternoon's efforts.

A relative untested commodity coming into the season, the 6-6, 250-pound history major has quietly made a pitch for all-conference recognition over the past two weeks, which have seem him record 14 tackles (seven each vs. JMU and URI). On the season, he currently is tied for fourth in the league in both sacks (4.0) and tackles for losses (9.0). He has also contributed 13 quarterback hurries, by far the top mark on the squad.

O'Connor's consistently improving play has been indicative of the attacking style of defense the young W&M defense is looking to play. Tribe defensive coordinator Tom Clark and his staff came into 2003 looking to emphasize finding ways to pressure opposing QBs, and through seven games in 2003 it seems as if his off-season scheming is paying dividends. In just the past two weeks alone, the W&M defense has recorded seven sacks (five vs. JMU, two against URI) and seven other tackles for losses. On the season, the College has racked up 36 TFLs, including 16 sacks (-115 yards). The 16 sacks equals the squad's 11 game total from a season ago.

Hot Foot: If football officially recognized 'assists' as a statistical category, Tribe punter Mike Mesi and gunner/receiver Dominique Thompson would have received one for O'Connor's TD recovery vs. URI. Clinging to a six-point lead with just under five minutes to play in the contest, W&M was forced into a punting situation from its own 38-yard line. In the face a of an allout Ram punt rush, Mesi calmly stepped up and nailed a career best tying 61-yard punt that was downed by Thompson after a brilliant hustle play on the URI one-yard line. The Tribe defense picked up on the momentum the standout special team's play created and eventually converted a forced turnover into six points and effectively put game out of reach. For good measure, Mesi came out for his next punt and pinned the Rams on its own five-yard line.

On the season, the junior from Eatontown, NJ, is currently second in the league and 22^{nd} in the nation in punting, with an average of 41.1 yds/att.

Wade Watch: Senior WR Danny Wade seems to have saved his best performance for last, as he is having a career year in his senior season. With three games to play, Wade is second on the team in both receptions (28) and receiving yards (300). Both figures stand as career-highs for the Martinsville, VA native and, on his current pace, he seems a lock to surpass his entire career totals of 30 catches for 351 yards that he carried into this season.

Wade has been especially effective over the past four weeks, as he has brought down 19 receptions for 202 yards. One week after establishing a career high both in catches and yards at fourth-ranked Delaware (7 receptions for 78 yards), Wade broke both marks against the seventh-ranked Minutemen by turning in an eight catch, 80-yard afternoon.

Coming into this year, Wade's career-best for receptions and yards in a season was 24 for 279 yards (set last year).


On This Date: The 17th anniversary of one of the most memorable wins in Tribe football history falls on the same date as Saturday's game. On Nov. 1, 1986, W&M shocked the Virginia Cavaliers, 41-37, in Charlottesville. The Tribe stunned UVA and its Homecoming crowd as W&M quarterback Ken Lambiotte threw for 307 yards and three touchdowns. He also ran for a pair of scores in the upset.

Rising to the Occasion: A trio of Tribe standouts have excelled on Homecoming in the past few years. Senior wideout Rich Musinski had six catches for 132 yards and two scores last year against Northeastern. In 2001, Musinski caught eight passes for 144 yards and a score in the 42-20 win over Maine. And in 2000, Musinski had four catches for 75 yards in a 26-15 win over Northeastern. Musinski is averaging six catches for 117 yards and one touchdown on Homecoming. Junior tailback Jon Smith has also performed well, rushing for an average of 100 yards and one score in his two Homecoming games. Defensively, senior linebacker Paul Carpenter has recorded a total of 21 tackles in the previous two Homecoming contests.

On the Defensive: Several Tribe players turned in outstanding performances in last week's game against Rhode Island. The Tribe limited the Rams to just 336 yards of total offense, the second-best showing of the year by the W&M defenders.

Coming into the game against JMU two weeks ago, the Tribe was giving up an average of 487 yards per game of total offense. But in the contests against the Dukes and the Rams, the Tribe has given up just over 322 yards per game, a drop of 165 yards from the average of the first five weeks.

Leading the way are the Tribe's all-conference candidates at linebacker, **Paul Carpenter** and **Travis McLaurin**. McLaurin finished with the game against the Rams with 13 tackles, reaching double-digits in tackles for the seventh time in as many games this year. McLaurin recorded his 13 tackles on just 47 snaps against URI, meaning he made a tackle on one out of every 3.6 snaps he took. Carpenter's had 35 tackles in back-to-back games against UMass and JMU, the most for the Tribe in consecutive games since Marty



The return from injury of Patrick Mulloy (59) and Steve Stocki has solidified the offensive line.

Magerko recorded back-to-back 18-tackle showings in the 2001 season.

Continuing their strong play of late were a pair of youngsters from Norfolk, sophomore lineman Larry Pendleton and sophomore safety James Miller. One week after setting a careerhigh with 11 tackles, Pendleton made 10 stops against URI. Miller stepped up to become one of the team's top tacklers for the second-straight game. He made 10 tackles, all solo stops, plus recorded a pair of tackles for loss.

Making Progress: William and Mary's offense continued to show improvement in the win over Rhode Island. W&M averaged 6.2 yards per play against the Rams, topping the previous seasonbest of 6.0 yards per play that W&M achieved against both UMass and JMU. In each of the past three games, W&M has averaged more yards per play than the opposition. Also, the Tribe controlled the time of possession, holding the ball for eight minutes and 33 seconds, by far a longer edge than in any other game this season. The offensive upgrade is certainly helped by the presence of a pair of experienced players up front. Senior guard Steve Stocki and sophomore center Patrick Mulloy have each missed time this year due to injuries, but both have been healthy for the past two seasons.

William and Mary Football GAME-BY-GAME RESULTS

WMU 56, W&M 24

KALAMAZOO, MI (9/6/03) -- Chad Munson threw for 450 yards and six touchdowns as the Broncos spoiled Lang Campbell's debut as W&M's starting quarterback in a 56-24 win.

Campbell played well for W&M, completing 18 of 31 passes for 181 yards and three scores, including two to Steven Hargrove. Rich Musinski had eight catches for 101 yards, leaving him six short of tying Jerry Rice's I-AA record for 100-yard games in a career.

Defensively, the Tribe was led by linebackers Paul Carpenter and Travis McLaurin, who each had 14 tackles on the evening. Senior corner Billy Parker had a 27-yard fumble return and linebacker Chris Outlaw contributed a 68-yard interception return for the Tribe defense.

Fullback Nick Rogers had a one-yard TD catch for the Tribe, while sophomore kicker Greg Kuehn nailed a 33-yard field goal and converted all three of his PAT attempts.

		1	2	3	4	Final	
Willi	am and Ma	ary 14	0	7	3	24	
West	ern Michig	an 7	28	7	14	56	
Scor	ing Summ	arv					
Otr	Team	Score					Time
1st	W&M	Hargrove 26	pass f	rom	Cam	pbell	5:41
		(Kuehn kick				1	
	WMU	Jennings 61	pass fr	om l	Mun:	son	4:46
		(Menchinge					
	W&M	Hargrove 8		om C	Came	bell	2:28
2nd	WMU	Reed 1 run					12:43
		(Menchinge	r kick)				
	WMU	Mosley 7 pa		ı Mı	ınsoı	1	7:33
		(Menchinge				-	
	WMU	Devree 11 p		n M	unso	n	4:55
		(Menchinge					
	WMU	Jennings 17		om]	Miin	son	2:10
		(Menchinge				,011	2.10
3rd	W&M	Rogers 1 pa		Car	mphe	-11	6:52
J.u	*** 66111	(Kuehn kick			poc		0.02
	WMU	Thomas 44		m N	Anns	on	1:00
	********	(Menchinge		,111 1	iuii	OII	1.00
4th	WMU	Walker 8 pa		Mu	neor	,	11:26
7111	***************************************	(Menchinge		1710	11301	ı	11.20
	W&M	FG Kuehn 3					5:01
	WMU	Marks 5 run					2:40
	** 1*10						2.40
		(Menchinge	r kick)				

	W&M	WMU
First Downs	23	26
Rushes - Yards	42-158	31-149
Att-Cmp-Int	32-19-1	39-27-1
Pass Yards	191	489
Total Offense	349	638
Total Plays	74	70
Fumbles - Lost	1-0	4-2
3rd Down Conv.	7-17	8-12
Penalties - Yards	4-26	10-67
Sacks by - Yards	4-16	4-21
Time of Possession	32:34	27:26
Duching		

W&M: Hargrove 10-58, Smith 11-51, Coley 7-19, Campbell 8-14, Musinski 1-11, Rogers 3-7, McLaurin 1-1, Thompson 1-

WMU: Reed 18-86, Marks 5-32, Munson 6-14, Drach 1-9, Jennings 1-8.

W&M: Campbell 18-31-1 191 (3 TD), Lawrence 1-1 10. **WMU:** Munson 24-35-0 450 (6 TD), Drach 3-4-1 39.

W&M: Musinski 8-101, Hargrove 3-41 (2 TD), Wade 2-19,

W&M: Musinski 8-101, Hargrove 3-41 (2 1D), Wade 2-19, Smith 2-15, Coley 2-5, Trinkle 1-9, Rogers 1-1. **WMU:** Thomas 5-139 (TD), Mosley 4-56 (TD), Chestnut 4-50, Jennings 3-126 (2 TD), Devree 3-29 (TD), Walker 3-22 (TD), Reed 2-49, Johnson 2-7, Kiner 1-11.

W&M: McLaurin 14 (2 TFL, sack), Carpenter 14 (FF, sack), Bobo 8, Parker 3 (FR), Outlaw 2 (INT).

Attendance: 25,316

W&M 34, VMI, 24

LEXINGTON, VA (9/13/03) -- Redshirt freshman Matt Trinkle caught his first career touchdown pass with 9:20 remaining in the fourth quarter to break a 24-24 tie, and William and Mary held on for a 34-24 victory over VMI before a crowd of 7,125 at Alumni Memorial Field.

The Tribe (1-1, 0-0) captured its 18th consecutive victory over the Keydets, though VMI gave W&M quite a test in the 60th-straight meeting between the squads.

Quarterback Lang Campbell tossed three touchdown passes, while linebacker Travis McLaurin paced the defense with a 28-yard fumble return for a touchdown and a blocked field goal. Also, defensive end Adam O'Connor had two tackles for loss, a sack, a forced fumble and a fumble recovery in his first career start.

Steven Hargrove, who came in as the Atlantic 10's leader in all-purpose yards, caught his third touchdown pass of the season and racked up 146 all-purpose yards to remain tops in the conference.

			1	2	3	4	Final	
Willi	am and Ma	ary	3	7	14	0	34	
VMI		-	0	10	7	7	24	
Scor	ing Summ	ary						
Qtr	Team	Score						Time
1st	W&M	FG Kue	hn 36					0:00
2nd	VMI	Mizzer	5 run					10:06
		(Sharpe	kick)					
	VMI	FG Sha	rpe 36	,				5:14
	W&M	Wade 10			Can	npbe	11	2:00
		(Kuehn				•		
3rd	W&M	McLaur	in 28	fumb	le re	turn		14:20
		(Kuehn	kick)					
	VMI	Mizzer	19 rúr	ı				12:30
		(Sharpe	kick)					
	W&M	Hargrov	/e 48 t	oass f	rom	Cam	pbell	8:10
		(Kuehn						
4th	VMI	Wilson	11 run	ı				13:35
		(Sharpe	kick)					
	W&M	Trinkle	2 pass	fron	ı Caı	npbe	ell	9:20
		(Kuehn				•		
	W&M	FG Kue						2:05
1								

	W&M	VMI
First Downs	14	19
Rushes - Yards	41-139	41-141
Att-Cmp-Int	24-12-2	27-14-1
Pass Yards	167	219
Total Offense	306	360
Total Plays	65	68
Fumbles - Lost	1-0	4-2
3rd Down Conv.	5-16	4-12
Penalties - Yards	7-54	4-27
Sacks by - Yards	3-26	4-31
Time of Possession	32:18	27:42
D 1:		

W&M: Campbell 17-52, Coley 4-28, Rogers 4-26, Smith 9-21, Hargrove 5-15, TM 2-(-3). VMI: Mizzer 22-130 (2 TD), Snelling 6-24, Green 5-2, TM 1-

0, Wilson 7-(-15).

W&M: Campbell 12-24-2 167 (3 TD)
VMI: Wilson 14-27-1 219.

Receiving

W&M: Musinski 4-53, Hargrove 3-63 (TD), Wade 2-13 (TD), Pitts 1-27, Smith 1-9, Trinkle 1-2 (TD). VMI: Burden 3-77, Snelling 3-36, Carlson 3-33, Price 2-42,

Mizzer 2-19, Fox 1-12. Defense

W&M: Bobo 8, Nickell 6 (sack), Lewis 6 (3 TFL), O'Connor 5 (2 TFL, FF, FR, sack), McLaurin 3 (FR, TD, blocked FG), Parker 2 (INT)

Attendance: 7,125

No. 4 NU 48, W&M 14

BOSTON, MA (9/20/03) - Just days after Hurricane Isabel affected life in and around the Williamsburg area, the W&M football squad ran into another power, this time in the force of No. 4 Northeastern. The Huskies broke open a close game in the third quarter and pulled away for a 48-14 win over the Tribe.

W&M (1-2, 0-1) spotted NU a 3-0 lead but took the lead when junior quarterback Lang Campbell connected with senior All-America candidate Rich Musinski on a 25-yard touchdown pass with just over eight minutes remaining in the first quarter.

W&M closed a 17-6 halftime margin to within three points at 17-14 in the third quarter on a TD pass from Campbell to Danny Wade. That's when Northeastern (4-0, 1-0) did its own imitation of Hurricane Isabel, as the Huskies scored on a seven-yard run by Anthony Riley, and added a safety and two more touchdown runs in the third quarter to take a 41-14 lead into the final stanza.

			1	2	3	4	Final	
Willi	am and Ma	ary	6	0	8	0	14	
North	neastern	•	10	7	24	7	48	
Scori	ing Summ	arv						
	Team	Šcore						Time
1st	NU	FG Kes	ic 36					12:56
	W&M	Musinsl (Kuehn		ass f	rom	Cam	pbell	8:16
	NU	Gale 2 1 (Kesic l	un					0:42
2nd	NU	Harris 4	1 run					5:57
3rd	W&M	(Kesic l Wade 9	pass fr		Camp	bell		10:54
	NU	(Campb Riley 7)				8:19
		(Kesic l						
	NU	Team sa	ıfety					6:35
	NU	Harris 1	run					3:36
		(Mitche	ll pass)				
	NU	Hopkins	s 6 run					0:12
		(Kesic l	(ick					
4th	NU	Gyles 7						8:53
		(Kesic l	rick)					

	W&M	UD
First Downs	17	26
Rushes - Yards	29-106	65-366
Att-Cmp-Int	25-13-2	15-8-0
Pass Yards	175	147
Total Offense	281	513
Total Plays	54	80
Fumbles - Lost	4-3	0-0
3rd Down Conv.	3-10	8-14
Penalties - Yards	3-20	10-85
Sacks by - Yards	2-14	1-4
Time of Possession	22:55	37:05

Rushing W&M: Coley 9-70, Hargrove 5-37, Rogers 4-15, McLaurin 3-3, Campbell 4-3 (2 PT), Parrott 1-1, Musinski 2-(-1). **NU:** Harris 14-123, Gyles 12-83, Tim Gale 15-81, Riley 10-41, French 3-14, Hopkins 2-9, Mitchell 1-9, Brady 5-4, Johnson 1-4, TEAM 2-(-2).

Passing

W&M: Campbell 13-23-2 175 (2 TD), Lawrence 0-2-0 0.

NU: Brady 7-14-0 142, Cassidy 1-1-0 5.

Receiving W&M: Wade 5-66 (TD), Musinski 2-50 (TD), Pitts 2-35, Coley 2-5, Bratton 1-10, Z. Smith 1-9. NU: Mitchell 4-81, Riley 1-30, Parks 1-16, Harris 1-15, Gyles

Defense

W&M: Bobo 12, Outlaw 11, Carpenter 11, McLaurin 10, Ndubueze 8, McCarthy 5 (sack), Wright 4 (2 TFL, sack). Attendance: 4.921

William and Mary Football GAME-BY-GAME RESULTS

No. 4 UD 41, W&M 27

NEWARK, DE (10/4/03) - Traditionally, football contests between William and Mary and Delaware are fast-paced, high-scoring affairs that leave the fans of both squads on the edge of their seats. This year's game at Delaware Stadium was no different, as the two squads combined for over 800 yards of total offense, but in the end, the Blue Hens were too much for the Tribe, as No. 4 Delaware prevailed 41-27 before a crowd of 20,485 fans under the lights.

Tribe junior quarterback Lang Campbell had an outstanding game in his fourth career start, completing 27 of 37 passes for 278 yards, all career-highs, plus three touchdowns. On the receiving end of nine of those passes was senior wideout Rich Musinski, who finished with 109 yards and three touchdowns. Musinski went over the 100yard mark for the 18th time in his career, leaving him five short of tying Jerry Rice's I-AA record.

The Tribe (1-3, 0-2) hung in throughout the game but could not battle back to even the score, as the Blue Hens moved to 5-0 on the season.

		1 2 3 4	Final	
Willi	am and Ma	ry 0 10 7 10	27	
Dela	ware	14 14 6 7	41	
Scor	ing Summ	ary		
Qtr	Team	Score		Time
1st	UD	Crescione 23 pass from Hall		12:49
		(Shushman kick)		
	UD	Bleymaier 8 run		1:31
		(Shushman kick)		
2nd	W&M	Musinski 8 pass from Camp	bell	13:51
		(Kuehn kick)		
	UD	Jenkins 2 run		9:05
		(Shushman kick)		
	UD	Hall 15 run		0:49
		(Shushman kick)		
	W&M	FG Kuehn 44		0:00
3rd	W&M	Musinski 18 pass from Cam	pbell	12:13
		(Kuehn kick)		
	UD	Bennett 1 run		5:08
		(run failed)		
4th	W&M	FG Kuehn 31		14:12
	UD	Jenkins 9 run		13:17
		(Shushman kick)		
	W&M	Musinski 9 pass from Camp	bell	8:21
		(Kuehn kick)		

	W&M	UD
First Downs	23	20
Rushes - Yards	33-96	50-201
Att-Cmp-Int	37-27-0	19-11-0
Pass Yards	278	236
Total Offense	374	437
Total Plays	70	69
Fumbles - Lost	6-3	3-1
3rd Down Conv.	5-12	8-16
Penalties - Yards	5-55	6-45
Sacks by - Yards	0-0	3-17
Time of Possession	29:47	30:13
D I'		

Rushing
W&M: Rogers 9-48, Campbell 13-17, Coley 4-14, Hargrove

NU: Jenkins 18-71 (2 TD), Bennett 17-66 (TD), Hall 11-57 (TD), Bleymaier 1-8 (TD).

Passing

W&M: Campbell 27-37-0 278 (3 TD). **NU:** Hall 11-18-0 236 (TD), Long 0-1-0 0.

W&M: Musinski 9-109 (3 TD), Wade 7-78, Pitts 4-38, Smith 2-16, Hargrove 2-15, Bratton 1-10, Rogers 1-6, Thompson 1-

O. NU: Ingram 3-97, Bleymaier 2-48, Long 2-7, O'Neill 1-32, Crescione 1-23, Boler 1-19, Thomas 1-10.

W&M: McLaurin 12, Carpenter 11, Lewis 6, Bobo 6 (FF, FR), Outlaw 6 (FF), O'Connor 5 (TFL). Attendance: 20,485

No. 7 UMass 24, W&M 14

WILLIAMSBURG, VA (10/11/03) - Entering the fourth quarter facing a 17-0 deficit, William and Mary forced a pair of turnovers and converted them into two touchdowns, but the Tribe comeback fell short, as W&M fell to UMass, 24-14. in its home opener at Zable Stadium.

W&M got on the scoreboard when quarterback Lang Campbell hit Steven Hargrove for a 51-yard score to make the margin 17-7 in favor of the Minutemen. That score came immediately after a fumble recovery by the Tribe. On the next UMass possession, sophomore linebacker Travis McLaurin intercepted a Jeff Krohn pass, setting up a touchdown run by senior Nick Rogers to close the gap to 17-14.

However, W&M (1-4, 0-3) could not take the lead, as UMass scored another TD and later picked off a Campbell pass in the end zone to ensure the victory, as the Minutemen improved to 4-0 in league play this season.

Campbell threw for 265 yards in the losing effort for W&M, while McLaurin and fellow linebacker Paul Carpenter combined for 32 tackles. The Tribe recovered two fumbles and picked off two passes on the afternoon.

			1	2	3	4	Final	
Mass	achusetts		10	0	7	7	24	
Willi	am and Ma	ry	0	0	0	14	14	
Scori	ing Summa	ary						
Qtr	Team	Score						Time
1st	UMass	Demers	1 run					10:17
		(Torres k	rick)					
	UMass	FG Torre	es 29					2:28
3rd	UMass	Demers	1 run					8:00
		(Torres k	cick)					
4th	W&M	Hargrove	e 51 p	ass fi	om	Cam	pbell	14:38
		(Kuehn l	kick)					
	W&M	Rogers 1	4 run					7:57
		(Kuehn l	kick)					
	UMass	Stewart 2	23 pas	s fro	m K	rohn		4:23
			•					

	W&M	UMass
First Downs	26	17
Rushes - Yards	23-48	53-246
Att-Cmp-Int	32-23-2	29-23-1
Pass Yards	265	242
Total Offense	313	488
Total Plays	52	85
Fumbles - Lost	3-1	3-2
3rd Down Conv.	4-11	8-19
Penalties - Yards	5-60	11-95
Sacks by - Yards	0-0	1-7
Time of Possession	23:06	36:54

Rushing W&M: Rogers 6-31 (TD), Campbell 5-12, Smith 4-11, Hargrove 2-1, Coley 4-(-1), Musinski 2-(-6). UMass: Demers 26-171 (2 TD), Baylark 21-77, Krohn 3-8, TM 2-(-4), Jimmie Howard 1-(-6).

Passing
W&M: Campbell 23-29-1 265 (TD).
UMass: Krohn 23-32-2 242 (TD).

W&M: Wade 8-80, Hargrove 5-91 (TD), Pitts 3-50, Musinski 3-30, Coley 2-7, Rogers 1-5, Lustig 1-2.

NU: Stewart 5-52 (TD), Baylark 4-22, Peebler 3-72, Howard

-30, Demers 3-26, Owumi 2-26, London 2-9, Opie 1-5.

W&M: Carpenter 19 (TFL, FR), McLaurin 13 (TFL, sack), Ndubueze 10, Bobo 9, Riley 9 (FF, FR, 2 PBU), Parker 9, O'Connor 9 (TFL).

Attendance: 4,868

JMU 24, W&M 17

WILLIAMSBURG, VA (10/18/03) - James Madison used a pair of big plays in the first half that resulted in two scores and controlled possession for a majority of the second half to hold off William and Mary, 24-17, before a crowd of 8,038 at Zable Stadium.

Despite the loss, it was an eventful day for the Tribe, as senior wideout Rich Musinski broke another school-record. This time, he passed Dave Conklin to become the school's all-time leader in receptions. Musinski finished the game with 10 catches for 137 yards.

The Tribe took an early lead on a field goal by sophomore Greg Kuehn, and after a Dukes score, Kuehn converted another kick to close the gap to 7-6. Then, JMU's Cortez Thompson ran a punt back 70 yards for a score, giving JMU a 14-6 advantage.

W&M (1-5, 0-4) tied the game up when junior wideout Dominique Thompson caught his first career TD pass early in the second quarter and quarterback Lang Campbell scrambled in for the two-point conversion. But JMU (4-3, 3-2) bounced back to score a TD late in the half for a 21-14 lead. Kuehn nailed another field goal on the last play of the half to make it 21-17, but the only scoring left to be done in the game was a 26-yard field goal by JMU's David Rabil late in the contest.

			1	2	3	4	Final	
Jame	s Madison		14	7	0	3	24	
Willi	am and Ma	ary	6	11	0	0	17	
Scor	ing Summ	ary						
Qtr	Team	Score						Time
1st	W&M	FG Kue	hn 21					11:18
	JMU	Banks 1	run					9:59
		(Rabil k	ick)					
	W&M	FG Kue	hn 32					7:45
	JMU	Thomps	on 70	punt	retu	n		2:07
2nd	W&M				rom	Cam	pbell	12:41
	JMU							0:32
4th	JMU	FG Rab	il 26					1:07
2nd	JMU W&M	Banks 1 (Rabil k FG Kue	run cick) chn 32 son 70 cick) son 8 pell rus tick) chn 49	oass fi sh)			pbell	9:59 7:45

	W&M	JMU
First Downs	20	20
Rushes - Yards	25-114	58-196
Att-Cmp-Int	37-22-0	9-8-0
Pass Yards	258	113
Total Offense	372	309
Total Plays	62	67
Fumbles - Lost	0-0	2-1
3rd Down Conv.	6-13	5-12
Penalties - Yards	4-35	6-62
Sacks by - Yards	5-38	2-9
Time of Possession	26:13	33:47

Rushing

W&M: Smith 11-41, Campbell 5-35, Rogers 6-34, Hargrove

1-5, Coley 2-(-1). **JMU:** Banks 32-138 (TD), Fenner 14-75 (TD), Bransford 3-15, LeZotte 9-(-32)

Passing
W&M: Campbell 22-37-0 258 (TD).

JMU: LeZotte 8-9-0 113.

W&M: Musinski 9-117, Wade 3-40, Rogers 3-38, Coley 2-15, Hargrove 2-11, Bratton 1-15, Smith 1-14, Thompson 1-8. JMU: Banks 3-24, Tolley 2-24, Harrison 2-12, Boxley 8-53.

W&M: Carpenter 16 (FF), McLaurin 13 (TFL, sack), Miller 11 (TFL, FR), Pendleton 11, Bobo 9, O'Connor 6 (2 sacks), Shaw 4 (sack)

Attendance: 8,038

William and Mary Football GAME-BY-GAME RESULTS

W&M 37, URI 24

KINGSTON, RI (10/25/03) - A steady dose of offensive firepower and a key defensive touchdown late in the game led William and Mary past Rhode Island, 37-24, in Atlantic 10 Football action at Meade Stadium.

The win breaks a four-game losing streak for W&M, which improves to 2-5 on the season. Senior wideout Rich Musinski led the way by snagging a career-high 13 passes for 191 yards, going over the 100-yard mark for the 20th time in his career and keeping alive his pursuit of Jerry Rice's I-AA record of 23 career 100-yard games.

The victory was clinched late for the Tribe on a key defensive play late in the game. Trailing 30-17 after a field goal by Tribe sophomore Greg Kuehn, URI immediately got back into the game on a 97-yard kick return for a score with just over eight minutes left. After the Rams defense held, URI took to the field trailing by six points and trying to rally to stun the Tribe.

But URI's chances ended when the W&M defense scored its second touchdown of the season, as an option pitch by the Rams' quarterback went awry, and W&M sophomore defensive end Adam O'Connor fell on the ball for the score.

		1 2 3 4 Final	
Willi	am and Ma	ary 3 17 7 10 37	
Rhoc	le Island	10 0 7 7 24	
Scor	ing Summ	ary	
Qtr	Team	Šcore	Time
1st	URI	Green 36 run	6:43
		(Laisle kick)	
	W&M	FG Kuehn 45	4:19
	URI	FG Laisle 35	0:17
2nd	W&M	Smith 20 pass from Campbell	13:46
		(Kuehn kick)	
	W&M	FG Kuehn 24	6:26
	W&M	Musinski 9 pass from Campbell	0:28
		(Kuehn kick)	
3rd	URI	Williams 29 run	4:49
		(Laisle kick)	
	W&M	Musinski 11 pass from Campbell	2:52
		(Kuehn kick)	
4th	W&M	FG Kuehn 21	8:35
	URI	Williams 93 kickoff return	8:20
		(Laisle kick)	
	W&M	O'Connor 0 fumble recovery	3:38
		(Kuehn kick)	

	W&M	URI
First Downs	29	20
Rushes - Yards	48-203	49-259
Att-Cmp-Int	29-19-0	18-10-2
Pass Yards	274	77
Total Offense	477	336
Total Plays	77	67
Fumbles - Lost	0-0	2-1
3rd Down Conv.	6-14	6-14
Penalties - Yards	11-74	3-24
Sacks by - Yards	2-21	2-10
Time of Possession	36:41	23:19

Time of Possession 36.41 25.19 **Rushing W&M:** Coley 24-104, Rogers 7-35, Smith 9-34, Campbell 6-26, Wade 1-5, TM 1-(-1). **URI:** Ham 22-97, Green 6-86 (TD), Williams 12-85 (TD), Johnson 9-(-9)


Passing
W&M: Campbell 19-29-0 274 (3 TD).

URI: Johnson 10-18-2 77.

W&M: Musinski 13-191 (2 TD), Smith 2-36 (TD), Bratton 1-18, Pitts 1-15, Coley 1-10, Wade 1-4. URI: Brown 4-40, Williams 2-19, Green 2-5, Horne 1-8.

W&M: McLaurin 13, Miller 10 (2 TFL), Bobo 10 (PBU), Pendleton 10, O'Connor 8 (TFL, FF, FR, TD), Parker 8 (INT)

Attendance: 4.098



Above: W&M linebacker Travis McLaurin 13tackle afternoon vs. URI marked the sixth time in seven games that he has recorded double-digit tackles. In just his first season as a starter, the sophomore has emerged as one of the top defensive players in the Atlantic 10 Conference.

At Right: Junior wideout Dominique Thompson contributed a crucial special teams play vs. URI by downing a Mike Mesi punt on the Rams' oneyard line late in the game. The poor field position and a strong defensive effort by the Tribe eventually led to a forced fumble that the College's Adam O'Connor recovered for a decisive score.



William and Mary Football ALPHABETICAL ROSTER

No.	Name	Cl	Pos WR	Ht 6-0	Wt	High School Montoursville	Hometown
82 60	Baker, Eric Ball, Stephen	Fr RF	WK OL	6-0 6-3	185 280	Hylton	Montoursville, PA Dumfries, VA
9	Bobo, Marques	Sr	DB	5-10	200	Charlotte Latin	Charlotte, NC
64	Bowles, Jason	Fr	DL	6-3	240	Phoebus	Hampton, VA
40	Bratton, Adam	So	TE	6-3	245	Montoursville	Montoursville, PA
84	Burrow, Brandon	Fr	WR	5-9	175	Colonial Heights	Colonial Heights, VA
12	Campbell, Lang	Jr	QB	6-3	200	Handley	Winchester, VA
37	Carpenter, Paul	Sr	LB	6-1	210	Handley	Winchester, VA
22	Cason, Stephen	So	DB	6-0	202	James River	Richmond, VA
50	Clarke, Charlie	RF	LB	6-0	225	Highland Park	Highland Park, TX
73	Cochran, Brent	Fr	OL	6-4	280	South Lakes	Reston, VA
32	Coley II, Delmus	RF	RB	5-9	195	Floyd Kellam	Virginia Beach, VA
92	Daush, Bobby	RF	DL	6-2	240	Christian Brothers	Memphis, TN
15	Davis, Corey	RF	QB	6-1	190	Deep Creek	Chesapeake, VA
43	Faha, Chris	So	FB	6-1	210	Good Counsel	Silver Spring, MD
62	Falbo, Graham	Fr	OL	6-0	235	Westfield	Centreville, VA
75	Grenz, Michael	So	OL	6-3	282	Wayne Hills	Wayne, NJ
95	Griffin, Jr., Jerome	Jr	DL	6-3	240	Crestwood	Sumter, SC
1	Hargrove, Steven	So	RB	6-1	240	Woodberry Forest	Alexandria, VA
51	Harrell, Wade	Jr	DL	6-2	230	Smithfield	Smithfield, VA
88	Holston, Nathan	RF	WR	6-0	190	Monacan	Mechanicsville, VA
67	Horvath, Ryan	Fr	LB	6-1	210	Midlothian	Midlothian, VA
87	Jackson, Paris	Fr	WR	6-1	200	Westfield	Centreville, VA
7	Jacobs, John	Fr	QB	6-2	190	Gaithersburg	Gaithersburg, MD
70	Jones, Ryan	Fr	DL	6-3	240	Blacksburg	Blacksburg, VA
96	Kelly, Justin	Jr	DL	6-2	260	Lafayette	Williamsburg, VA
45	Kimber, Chris	So	DB	6-2	212	Watkins Mill	Gaithersburg, MD
25	Kuehn, Greg	So	K	6-2	195	Potomac Falls	Potomac Falls, VA
16	Lawrence, Ben	So	QB	5-10	180	Gloucester	Gloucester, VA
90	Lewis, Donté	Sr	DL	6-3	255	Eleanor Roosevelt	Bowie, MD
18	Lovorn, Andy	Jr So	WR	6-3	200	Myers Park	Charlotte, NC
63 33	Lumm, Ryan		OL WR	6-3 5-9	265	Santa Margarita	Mission Viejo, CA
99	Lustig, Josh McCarthy, Michael	Jr Jr	W K DL	5-9 6-3	175 260	Cathedral Prep Cumberland Valley	Erie, PA Mechanicsburg, PA
52	McLaurin, Travis	So	LB	5-11	226	Thomas McKean	Wilmington, DE
23	McLaurin, Trevor	RF	RB	5-11	195	Thomas McKean Thomas McKean	Wilmington, DE Wilmington, DE
13	Mesi, Mike	Jr	P/K	6-0	190	Monmouth Regional	Eatontown, NJ
21	Miller, James	So	DB	6-1	195	Lake Taylor	Norfolk, VA
79	Morgan, Matt	So	OL	6-6	325	Joe T. Robinson	Little Rock, AR
68	Morris, Cody	Fr	OL	6-3	275	Hazelton Area	Jeansville, PA
4	Muldrow, Leonard	RF	DB	5-9	175	Ocean Lakes	Virginia Beach, VA
59	Mulloy, Patrick	So	OL	6-3	285	Salesianum	West Chester, PA
44	Musinski, Rich	Sr	WR	6-1	195	Wyoming Area	West Pittston, PA
54	Ndubueze, Chris	So	LB	6-1	237	Dematha	Lanham, MD
57	Neely, Brian	RF	OL	6-4	275	Lee Davis	Mechanicsville, VA
27	Nicholas, Joseph	Fr	DB	6-3	205	Hazelton Area	Sugarloaf, PA
55	Nickell, Ryan	RF	LB	6-2	206	Tabb	Yorktown, VA
97	O'Connor, Adam	So	DL	6-6	250	Ragsdale	Greensboro, NC
39	O'Neill, T.J.	Fr	LB	6-1	220	Tabor Academy	Duxbury, MA
72	Oliver, Justin	Fr	OL	6-4	270	Gettysburg	Fairfield, PA
46	Otey, Matt	Fr	RB	5-11	190	Hershey	Hershey, PA
53	Outlaw, Chris	So	LB	6-0	208	Johnson County	Wrightsville, GA
38	Page, David	Fr	DB	5-9	180	Cardinal Mooney	Sarasota, FL
17	Parker, Billy	Sr	DB	6-1	195	Atlee	Mechanicsville, VA
26	Parrott, LeVince	RF	RB	5-9	170	Lafayette	Williamsburg, VA
6	Patterson, Corey	Jr	DB	5-11	190	New Kent	New Kent, VA
5	Patterson, Craig	Jr	DB	5-11	197	New Kent	New Kent, VA
81	Payne, Daniel	RF	WR	6-0	195	Cave Spring	Roanoke, VA
98	Pearce, B.J.	Fr	TE	6-3	235	Halifax County	Vernon Hill, VA
			DI	6-3	285	Booker T. Wash.	Norfolk, VA
58	Pendleton, Larry	So	DL				· ·
58 19	Pitts, Jr., John	Jr	WR	6-3	215	East Forsyth	Kernersville, NC
58 19 10	Pitts, Jr., John Potts, Michael	Jr Fr	WR QB	6-3 6-4	215 205	East Forsyth Middletown	Kernersville, NC Middletown, DE
58 19	Pitts, Jr., John	Jr	WR	6-3	215	East Forsyth	Kernersville, NC

65	Ridjaneck, Matt	So	OL	6-5	265	Center	Monaca, PA
36	Riley, Richard	RF	DB	6-1	175	Gaithersburg	Gaithersburg, MD
24	Rogers, Nick	Sr	FB	5-11	220	Garfield	Garrettsville, OH
56	Sharma, Atul	So	OL	6-3	290	Eleanor Roosevelt	Greenbelt, MD
35	Shaw, Jonathan	So	DB	6-0	190	Lake Brantley	Altamonte Springs, FL
47	Shepherd, Marcus	Fr	LB	5-11	200	Parkdale	Landover, MD
28	Slye, Cedric	RF	DB	5-10	182	St. Johns	Washington, DC
2	Smith, Jon	Jr	RB	6-1	210	Country Day	Cincinnati, OH
89	Smith, Zach	Sr	TE	6-2	250	Delone Catholic	Lineboro, MD
71	Stewart, Brad	Fr	OL	6-3	280	Bethel Park	Bethel Park, PA
61	Stocki, Steve	Sr	OL	6-3	285	Liberty	Bealeton, VA
29	Stout, Zachary	RF	DB	5-10	185	Lee-Davis	Mechanicsville, VA
14	Taylor, Christian	RF	QB	6-4	185	Grafton	Yorktown, VA
80	Taylor, John	RF	WR	6-1	180	St. Albans	Washington, DC
3	Thompson, Dominique	Jr	WR	6-1	185	Riverside	Durham, NC
85	Trinkle, Matt	RF	TE	6-4	232	Allentown Cent. Cath.	Whitehall, PA
83	Troester, Jordan	RF	TE	6-3	210	New Kent	Providence Forge, VA
69	Turner, William	Fr	LB	6-1	220	Franklin County	Wirtz, VA
30	Viola, Tony	Fr	RB	6-1	220	Stonewall Jackson	Broadway, VA
41	Wade, Danny	Sr	WR	6-5	210	Martinsville	Martinsville, VA
66	Walker, Jake	RF	OL	6-3	265	Lafayette	Ellisville, MO
93	Watson, Jonas	So	LB	6-2	240	Bethel	Hampton, VA
42	Wertman, Ryan	Jr	FB	6-1	200	Marian Catholic	Tamaqua, PA
34	Wheeler, Thad	Jr	LB	6-1	215	Sequoyah	Canton, GA
8	Wheeling, Alan	RF	DB	5-9	170	Pulaski County	Dublin, VA
77	Williamson, Brian	Fr	DL	6-4	255	Whiteville	Nakina, NC
78	Witham, Matthew	Jr	OL	6-6	330	Tatnall School	Newark, DE
94	Wright, Josh	RF	DL	6-2	227	Amherst County	Madison Heights, VA
48	Yocum, Nic	Fr	LB	6-1	205	State College	Boalsburg, PA

William and Mary Football NUMERICAL ROSTER

1	Hargrove, Steven	RB	35	Shaw, Jonathan	DB	67	Horvath, Ryan	LB
2	Smith, Jonathan	RB	36	Riley, Richard	DB	68	Morris, Cody	OL
3	Thompson, Dominique	WR	37	Carpenter, Paul	LB	69	Turner, William	LB
4	Muldrow, Leonard	DB	38	Page, David	DB	70	Jones, Ryan	DL
5	Patterson, Craig	DB	39	O'Neill, T.J.	LB	71	Stewart, Brad	OL
6	Patterson, Corey	DB	40	Bratton, Adam	TE	72	Oliver, Justin	OL
7	Jacobs, John	QB	41	Wade, Danny	WR	73	Cochran, Brent	OL
8	Wheeling, Alan	DB	42	Wertman, Ryan	FB	74	Pugh, Brandon	DL
9	Bobo, Marques	DB	43	Faha, Chris	FB	75	Grenz, Michael	OL
10	Potts, Michael	QB	44	Musinski, Rich	WR	77	Williamson, Brian	DL
12	Campbell, Lang	QB	45	Kimber, Chris	RB	78	Witham, Matthew	OL
13	Mesi, Michael	P/K	46	Otey, Matt	RB	79	Morgan, Matt	OL
14	Taylor, Christian	QB	47	Shepherd, Marcus	LB	80	Taylor, John	WR
15	Davis, Corey	QB	48	Yocum, Nic	LB	81	Payne, Daniel	WR
16	Lawrence, Ben	QB	50	Clarke, Charlie	LB	82	Baker, Eric	WR
17	Parker, Billy	DB	51	Harrell, Wade	DL	83	Troester, Jordan	TE
18	Lovorn, Andy	WR	52	McLaurin, Travis	LB	84	Burrow, Brandon	WR
19	Pitts, Jr., John	WR	53	Outlaw, Chris	LB	85	Trinkle, Matt	TE
21	Miller, James	DB	54	Ndubueze, Chris	LB	87	Jackson, Paris	WR
22	Cason, Stephen	DB	55	Nickell, Ryan	LB	88	Holston, Nathan	WR
23	McLaurin, Trevor	RB	56	Sharma, Atul	OL	89	Smith, Zach	TE
24	Rogers, Nick	FB	57	Neely, Brian	OL	90	Lewis, Donté	DL
25	Kuehn, Greg	K	58	Pendleton, Larry	DL	91	Pritchard, John	K
26	Parrott, LeVince	RB	59	Mulloy, Patrick	OL	92	Daush, Bobby	DL
27	Nicholas, Joseph	DB	60	Ball, Stephen	OL	93	Watson, Jonas	LB
28	Slye, Cedric	DB	61	Stocki, Steve	OL	94	Wright, Josh	DL
29	Stout, Zachary	DB	62	Falbo, Graham	OL	95	Griffin, Jr., Jerome	DL
30	Viola, Tony	RB	63	Lumm, Ryan	OL	96	Kelly, Justin	DL
32	Coley II, Delmus	RB	64	Bowles, Jason	DL	97	O'Connor, Adam	DL
33	Lustig, Josh	WR	65	Ridjaneck, Matt	OL	98	Pearce, B.J.	TE
34	Wheeler, Thad	LB	66	Walker, Jake	OL	99	McCarthy, Michael	DL

William and Mary Football GAME-BY-GAME STARTERS

WMU	VMI	NU	UD	UMASS	\mathbf{JMU}	URI	HU	UNH	UR
QB Campbell	Campbell	Campbell	Campbell	Campbell	Campbell	Campbell			
TB Smith	Smith	Hargrove	Smith	Smith	Smith	Smith			
FB Thompson *	Rogers	Rogers	Rogers	Rogers	Rogers	Rogers			
WR Musinski	Musinski	Musinski	Musinski	Musinski	Musinski	Lustig			
WR Wade	Lustig	Wade	Wade	Wade	Wade	Wade			
TE Smith	Smith	Smith	Bratton	Pitts (WR)	Bratton	Bratton			
LT Witham	Witham	Witham	Witham	Witham	Witham	Witham			
LG Lumm	Lumm	Lumm	Lumm	Lumm	Lumm	Lumm			
C Grenz	Grenz	Grenz	Mulloy	Mulloy	Mulloy	Mulloy			
RG Stocki	Stocki	Morris	Stocki	Stocki	Stocki	Stocki			
RT Morgan	Morgan	Morgan	Grenz	Grenz	Grenz	Grenz			
DE Watson	O'Connor	O'Connor	O'Connor	O'Connor	O'Connor	O'Connor			
DE Lewis	Lewis	Lewis	Lewis	Lewis	Lewis	Lewis			
DT McCarthy	McCarthy	McCarthy	McCarthy	McCarthy	McCarthy	McCarthy			
DT Kelly	Kelly	Kelly	Ndubueze!	Ndubueze	Pendleton	Pendleton			
LB Carpenter	Carpenter	Carpenter	Carpenter	Carpenter	Carpenter	Carpenter			
LB McLaurin	McLaurin	McLaurin	McLaurin	McLaurin	McLaurin	McLaurin			
S Shaw	Shaw	Ndubueze #	Co. Patterson	Co. Patterson	Co. Patterson	Co. Patterson			
S Cr. Patterson	Cr. Patterson	Co. Patterson	Cr. Patterson	Miller	Miller	Miller			
S Bobo	Bobo	Bobo	Bobo	Bobo	Bobo	Bobo			
CB Parker	Parker	Parker	Parker	Parker	Parker	Parker			
CB Riley	Wheeling	Riley	Riley	Riley	Riley	Wheeling			


^{* -} W&M started with a three-wide set and no FB; # - W&M started with three linebackers and four DBs; ! - W&M started with three linemen, three LBs and five DBs

Quarterback Club PLAYERS OF THE WEEK

Rhode Island - 10/25/03

Offense - WR Rich Musinski caught a career-best 13 balls for 191 yards. He went over the 100-yard mark for the 20th time in his career, leaving him three games short of Jerry Rice's I-AA record. **Defense** - DE Adam O'Connor recorded eight tackles, including a TFL. He also forced and recovered a fumble in the end zone for the clinching touchdown in the W&M win.

Special Teams - WR Rich Musinski ran back a pair of punts for 57 yards, including a return of 34 yards.



Previous Winners

Western Michigan

Offense - Lang Campbell Defense - Travis McLaurin

Special Teams - Steven Hargrove

VMI

Offense - Nick Rogers

Defense - Adam O'Connor

Special Teams - Greg Kuehn and Mike Mesi

Northeastern

Offense - TB Delmus Coley Defense - LB Paul Carpenter

Special Teams - P Mike Mesi

Delaware

Offense - Lang Campbell

Defense - Donté Lewis

Special Teams - Dominique Thompson

Massachusetts

Offense - Steven Hargrove

Defense - Marques Bobo

Special Teams - Trevor McLaurin

James Madison

Offense - Steve Stocki

Defense - James Miller

Special Teams - Alan Wheeling

Senior wideout Rich Musinski earned the coaching staff's Offensive and Special Teams Player of the Week honors for his play against Rhode Island.

2003 William and Mary Football William and Mary Overall Team Statistics (as of Oct 27, 2003) All games

TEAM STATISTICS	M&W	OPP
SCORING	167	241
Points Per Game	23.9	34.4
FIRST DOWNS	143	157
Rushing	55	84
Passing	77	61
Penalty	11	12
RUSHING YARDAGE	868	1558
Yards gained rushing	1047	1752
Yards lost rushing	179	194
Rushing Attempts	241	349
Average Per Rush	3.6	4.5
Average Per Game	124.0	222.6
TDs Rushing	1	22
PASSING YARDAGE	1608	1523
Att-Comp-Int	213-135-6	159-101-6
Average Per Pass	7.5	9.6
Average Per Catch	11.9	15.1
Average Per Game	229.7	217.6
TDs Passing	16	8
TOTAL OFFENSE	2476	3081
Total Plays	454	508
Average Per Play	5.5	6.1
Average Per Game	353.7	440.1
KICK RETURNS: #-YARDS	33-604	28-650
PUNT RETURNS: #-YARDS	11-92	12-147
INT RETURNS: #-YARDS	6-217	6-21
KICK RETURN AVERAGE	18.3	23.2
PUNT RETURN AVERAGE	8.4	12.2
INT RETURN AVERAGE	36.2	3.5
FUMBLES-LOST	15-7	18-9
PENALTIES-YARDS	39-324	50-405
Average Per Game	46.3	57.9
PUNTS-YARDS	33-1316	25-1020
Average Per Punt	39.9	40.8
Net punt average	35.4	37.1
TIME OF POSSESSION/GAME	28:40	
3RD-DOWN CONVERSIONS	36/93	
3rd-Down Pct	39%	
4TH-DOWN CONVERSIONS	1/5	
4th-Down Pct	20%	
SACKS BY-YARDS	16-115	
MISC YARDS	55	_
TOUCHDOWNS SCORED	19	32
FIELD GOALS-ATTEMPTS	11-15	
PAT-ATTEMPTS	16-16	
ATTENDANCE	12906	
Games/Avg Per Game	2/6453	5/12389
SCORE BY QUARTERS 1st 2nd	3rd 4th	
77:11:		1.67
William and Mary 32 45		
Opponents 65 66	58 52 -	241

2003 William and Mary Football William and Mary Overall Individual Statistics (as of Oct 27, 2003) All games

Delmus Coley 7 54 252 19 233 4.3 0 19 33.3 Rich Musinski 10 93 9.3 0 30 Nick Rogers 7 39 203 3 200 5.1 1 18 28.6 Marques Bobo 1 -1 -1 -1 0 0 0 0 0 0 0 0 0 0 0 0 0 0	RUSHING			Gain	Loss	Net	Avg	TD	Long	Avg	·/G	PUNT RETURNS	No.	Yds	Avg	TD	Long
Jon Smith 6 49 174 8 166 3.4 0 21 27.7 Total				252	19	233	4.3	0	19	33	.3	Rich Musinski	10	93	9.3	0	34
Lang Campbell	Nick Rogers	7	39	203	3	200	5.1	1	18	28	. 6	Marques Bobo	1	-1	-1.0	0	0
Steven Hargrove 7 25 126 1 125 5.0 0 22 17.9 Danny Wade 7 1 5 0 5 5.0 0 5 0.7 INTERCEPTIONS No. Yds Avg TD Long Received Hargrove 2 14 70 20.4 0 55 12.0 RECEIVING GP No. Yds Avg TD Long Avg/G Danny Wade 7 28 300 10.7 2 28 42.9 Steven Hargrove 7 15 221 14.7 4 51 31.6 John Shith 6 7 81 11.6 1 20 13.5 Danny Wade 7 9 42 4.7 0 14 6.0 John Smith 6 7 81 11.6 1 20 13.5 Danny Wade 7 9 42 4.7 0 14 6.0 John Smith 6 7 81 11.6 1 20 13.5 Danny Wade 7 9 42 4.7 0 14 6.0 John Smith 6 7 81 11.6 1 20 13.5 Danny Wade 7 9 42 4.7 0 14 6.0 John Smith 6 7 81 11.6 1 20 13.5 Danny Wade 7 9 42 4.7 0 14 8.2 John Smith 6 7 81 11.6 1 20 13.5 Danny Wade 7 9 42 4.7 0 14 8.2 John Smith 6 7 81 11.6 1 20 13.5 Danny Wade 7 1 2 18 9.0 0 9 6.0 D. Thompson 6 2 14 7.0 1 8 2.3 Matt Trinkle 3 2 11 5.5 1 9 3.7 Josh Lustig 5 1 2 2 0.0 0 2 0.4 Total 7 135 1608 11.9 16 54 229.7	Jon Smith	6	49	174	8	166	3.4	0	21	27	. 7	Total	11	92	8.4	0	34
Danny Wade 7 1 5 0 5 5.0 0 5 0.7 INTERCEPTIONS No. Yds Avg TD Long Rich Musinski 7 5 17 13 4 0.8 0 11 0.6	Lang Campbell	7	58	262	103	159	2.7	0	23	22	.7	Opponents	12	147	12.2	1	70
Rich Musinski 7 5 17 13 4 0.8 0 11 0.6 Trevor McLaurin 7 4 7 3 4 1.0 0 5 0.6 Billy Parker 2 56 28.0 0 3 3 LeVince Parrott 2 1 1 0 1 1.0 0 1 0.5 Jonathan Shaw 1 37 37.0 0 36 D. Thompson 6 1 0 3 -3 -3 -3.0 0 0 -0.5 TRAYS McLaurin 1 37 37.0 0 20 TEM 3 3 3 0 4 -4 -1.3 0 0 -1.3 TEAM 1 1 0 0 22 -22 -22.0 0 0 -22.0 Chris Outlaw 1 68 68.0 0 66 Total 7 241 1047 179 868 3.6 1 23 124.0 Total 6 217 36.2 0 66 Opponents 7 349 1752 194 1558 4.5 22 41 222.6 Opponents 7 349 1752 194 1558 4.5 22 41 222.6 Opponents 7 147.16 210-134-6 63.8 1598 16 54 228.3 Earl Campbell 7 147.16 210-134-6 63.8 1598 16 54 228.3 Steven Hargrove 2 3 470 20.4 0 55 Ben Lawrence 2 61.3 3 3-1-0 33.3 10 0 10 5.0 Opponents 7 153.04 159-101-6 63.4 1608 16 54 229.7 Nick Rogers 3 36 12.0 0 16 RECEIVING GP No. Yds Avg TD Long Avg/G Danny Wade 7 28 300 10.7 2 28 42.9 Steven Hargrove 7 15 221 14.7 4 51 31.6 John Pitts 1 0 0.0 0 0 Rich Musinski 7 48 651 13.6 6 54 93.0 Total 33 604 18.3 0 55 Danny Made 7 28 300 10.7 2 28 42.9 Steven Hargrove 7 15 221 14.7 4 51 31.6 John Pitts 6 11 165 15.0 0 32 27.5 Danny Made 7 8 6 11 16.6 1 20 13.5 Nick Rogers 7 6 50 8.3 1 20 7.1 Adam Bratton 5 4 53 13.2 0 18 10.6 Zach Smith 3 2 18 9.0 0 9 6.0 D. Thompson 6 2 14 7.0 1 8 2.3 Opponents 2 55 27.5 2 26 D. Thompson 6 2 14 7.0 1 8 2.3 Opponents 2 18 9.0 0 1 1 0 2 0 1.5 Total 2 55 27.5 2 26 D. Thompson 6 2 14 7.0 1 8 2.3 Opponents 2 18 9.0 0 1 1 0 2 0 1.5 Travis McLaurin 1 2 2 25.5 27.5 2 26 D. Thompson 6 2 14 7.0 1 8 2.3 Opponents 2 18 9.0 0 1 1 0 0 1 0 0 1 0 0 1 0 0 0 0 0 0 0	Steven Hargrove	. 7	25	126	1	125	5.0	0	22	17	. 9						
Trevor McLaurin 7 4 7 3 4 1.0 0 5 0.6 Billy Parker 2 56 28.0 0 33 LeVince Parrott 2 1 1 0 1 1.0 0 1 0.5 Jonathan Shaw 1 37 37.0 0 36 D. Thompson 6 1 0 3 -3 -3 0 0 0 -0.5 Travis McLaurin 1 37 37.0 0 36 TM 3 3 0 4 -4 -1.3 0 0 -1.3 Alan Wheeling 1 19 19.0 0 15 TEAM 1 1 0 22 -22 -22.0 0 0 -22.0 Chris Outlaw 1 68 68.0 0 66 Total	Danny Wade	7	1	5	0	5	5.0	0	5	0	.7	INTERCEPTIONS	No.	Yds	Avg	TD	Long
LeVince Parrott 2 1 1 0 1 1.0 0 1 0.5 Jonathan Shaw 1 37 37.0 0 30 0.7 1 1 1 0.5 Jonathan Shaw 1 37 37.0 0 30 0.7 1 1 1 0.5 Jonathan Shaw 1 37 37.0 0 30 0.7 1 1 1 0 3 -3 -3 -3 0 0 0 -0.5 Travis McLaurin 1 37 37.0 0 2 0 1 1 1 0 3 3 3 0 4 -4 -1.3 0 0 -1.3 Alan Wheeling 1 19 19.0 0 15 1 1 1 0 22 -22 -22.0 0 0 -22.0 Chris Outlaw 1 68 68.0 0 66 1 0 0 0 0 0 0 0 0 0 0 0 0 0 0 0 0	Rich Musinski	7	5	17	13	4	0.8	0	11	0	. 6						
D. Thompson 6 1 0 3 -3 -3 -3 0 0 0 -0.5 Travis McLaurin 1 37 37.0 0 26 TM 3 3 0 4 -4 -1.3 0 0 -1.3 Alan Wheeling 1 19 19.0 0 15 TEAM 1 1 0 22 -22 -22 -2.0 0 0 -22.0 Chris Outlaw 1 68 68.0 0 66 Total	Trevor McLaurin	. 7	4	7	3	4	1.0	0	5	0	. 6	Billy Parker	2	56	28.0	0	33
TM 3 3 3 0 4 -4 -1.3 0 0 -1.3 Alan Wheeling 1 19 19.0 0 15 TEAM 1 1 0 22 -22 -22.0 0 0 -22.0 Chris Outlaw 1 68 68.0 0 66 Total	LeVince Parrott	. 2	1	1	0	1	1.0	0	1	0	. 5	Jonathan Shaw	1	37	37.0	0	38
TEAM 1 1 0 22 -22 -22.0 0 0 -22.0 Chris Outlaw 1 68 68.0 0 68 Total	D. Thompson	6	1	0	3	-3	-3.0	0	0	-0	.5	Travis McLaurin	1	37	37.0	0	26
Total	TM	3	3	0	4	-4	-1.3	0	0	-1	.3	Alan Wheeling	1	19	19.0	0	19
Opponents 7 349 1752 194 1558 4.5 22 41 222.6 Opponents 6 21 3.5 0 17 PASSING GP Effic Att-Cmp-Int Pct Yds TD Lng Avg/G KICK RETURNS No. Yds Avg TD Long Avg/G Steven Hargrove 23 470 20.4 0 55 28 28 29.7 Nick Rogers 3 36 12.0 0 10 5.0 Josh Lustig 3 64 21.3 0 26 20 20 20 20 20 20 20 20 20 20 20 20 20	TEAM	1	1	0	22	-22	-22.0	0	0	-22	.0	Chris Outlaw	1	68	68.0	0	68
PASSING GP Effic Att-Cmp-Int Pct Yds TD Lng Avg/G KICK RETURNS No. Yds Avg TD Long Avg/G Steven Hargrove 23 470 20.4 0 55 Ben Lawrence 2 61.33 3-1-0 33.3 10 0 10 5.0 Josh Lustig 3 64 21.3 0 26 Total	Total	7	241	1047	179	868	3.6	1	23	124	.0	Total	6	217	36.2	0	68
Lang Campbell 7 147.16 210-134-6 63.8 1598 16 54 228.3 Steven Hargrove 23 470 20.4 0 55 Ben Lawrence 2 61.33 3-1-0 33.3 10 0 10 5.0 Josh Lustig 3 64 21.3 0 26 Total	Opponents	7	349	1752	194	1558	4.5	22	41	222	. 6	Opponents	6	21	3.5	0	17
Lang Campbell 7 147.16 210-134-6 63.8 1598 16 54 228.3 Steven Hargrove 23 470 20.4 0 55 Ben Lawrence 2 61.33 3-1-0 33.3 10 0 10 5.0 Josh Lustig 3 64 21.3 0 26 Total					-					Lng	Avg/G				-	TD	Long
Total 7 145.95 213-135-6 63.4 1608 16 54 229.7 Opponents 7 153.04 159-101-6 63.5 1523 8 61 217.6 RECEIVING GP No. Yds Avg TD Long Avg/G Rich Musinski 7 48 651 13.6 6 54 93.0 Danny Wade 7 28 300 10.7 2 28 42.9 Steven Hargrove 7 15 221 14.7 4 51 31.6 John Pitts 6 11 165 15.0 0 32 27.5 Delmus Coley 7 9 42 4.7 0 14 6.0 John Smith 6 7 81 11.6 1 20 13.5 Nick Rogers 7 6 50 8.3 1 20 7.1 Adam Bratton 1 6 6.0 0 6 RECEIVING GP No. Yds Avg TD Long Avg/G Delmus Coley 1 8 8.0 0 6 Total 33 604 18.3 0 55 Delmus Coley 7 9 42 4.7 0 14 6.0 John Smith 6 7 81 11.6 1 20 13.5 Nick Rogers 7 6 50 8.3 1 20 7.1 Adam Bratton 5 4 53 13.2 0 18 10.6 D. Thompson 6 2 14 7.0 1 8 2.3 Matt Trinkle 3 2 11 5.5 1 9 3.7 Josh Lustig 5 1 2 2.0 0 2 0.4 Total 7 135 1608 11.9 16 54 229.7										54	228.3					0	55
Opponents 7 153.04 159-101-6 63.5 1523 8 61 217.6 Rich Musinski 1 20 20.0 0 20 Adam Bratton 1 6 6.0 0 6 RECEIVING GP No. Yds Avg TD Long Avg/G Delmus Coley 1 8 8.0 0 8 8 8.0 0 7 8 8 8.0 0 8 8 8.0 0 8 8 8.0 0 8 8 8 8.0 0 8 8 8 8	Ben Lawrence	2	61	. 33	3-1-	-0	33.3	1	0 0	10	5.0	Josh Lustig	3	64	21.3	0	26
Adam Bratton 1 6 6.0 0 6 RECEIVING GP No. Yds Avg TD Long Avg/G	Total	7	145	. 95	213-13	35-6	63.4	160	8 16	54	229.7	Nick Rogers	3	36	12.0	0	18
RECEIVING GP No. Yds Avg TD Long Avg/G ———————————————————————————————————	Opponents	7	153	.04	159-10	1-6	63.5	152	3 8	61	217.6	Rich Musinski	1	20	20.0	0	20
John Pitts 1 0 0.0 0 0 Rich Musinski 7 48 651 13.6 6 54 93.0 Danny Wade 7 28 300 10.7 2 28 42.9 Steven Hargrove 7 15 221 14.7 4 51 31.6 John Pitts 6 11 165 15.0 0 32 27.5 Delmus Coley 7 9 42 4.7 0 14 6.0 Jon Smith 6 7 81 11.6 1 20 13.5 Nick Rogers 7 6 50 8.3 1 20 7.1 Adam Bratton 5 4 53 13.2 0 18 10.6 Zach Smith 3 2 18 9.0 0 9 6.0 D. Thompson 6 2 14 7.0 1 8 2.3 Matt Trinkle 3 2 11 5.5 1 9 3.7 Josh Lustig 5 1 2 2.0 0 2 0.4 Total												Adam Bratton	1	6	6.0	0	6
Rich Musinski 7 48 651 13.6 6 54 93.0 Danny Wade 7 28 300 10.7 2 28 42.9 Steven Hargrove 7 15 221 14.7 4 51 31.6 John Pitts 6 11 165 15.0 0 32 27.5 Delmus Coley 7 9 42 4.7 0 14 6.0 Jon Smith 6 7 81 11.6 1 20 13.5 Nick Rogers 7 6 50 8.3 1 20 7.1 Adam Bratton 5 4 53 13.2 0 18 10.6 Zach Smith 3 2 18 9.0 0 9 6.0 D. Thompson 6 2 14 7.0 1 8 2.3 Matt Trinkle 3 2 11 5.5 1 9 3.7 Josh Lustig 5 1 2 2.0 0 2 0.4 Total 7 135 1608 11.9 16 54 229.7	RECEIVING	GP	No.	Yds	Avo	J TD	Long .	Avg/	G			Delmus Coley	1	8	8.0	0	8
Danny Wade 7 28 300 10.7 2 28 42.9 Opponents 28 650 23.2 1 93 Steven Hargrove 7 15 221 14.7 4 51 31.6 John Pitts 6 11 165 15.0 0 32 27.5 Delmus Coley 7 9 42 4.7 0 14 6.0 Jon Smith 6 7 81 11.6 1 20 13.5 Nick Rogers 7 6 50 8.3 1 20 7.1 Adam Bratton 5 4 53 13.2 0 18 10.6 Zach Smith 3 2 18 9.0 0 9 6.0 D. Thompson 6 2 14 7.0 1 8 2.3 Matt Trinkle 3 2 11 5.5 1 9 3.7 Josh Lustig 5 1 2 2.0 0 2 0.4 Total 7 135 1608 11.9 16 54 229.7									-			John Pitts	1	0	0.0	0	0
Steven Hargrove 7 15 221 14.7 4 51 31.6 John Pitts 6 11 165 15.0 0 32 27.5 Delmus Coley 7 9 42 4.7 0 14 6.0 Jon Smith 6 7 81 11.6 1 20 13.5 Nick Rogers 7 6 50 8.3 1 20 7.1 Adam Bratton 5 4 53 13.2 0 18 10.6 Zach Smith 3 2 18 9.0 0 9 6.0 D. Thompson 6 2 14 7.0 1 8 2.3 Matt Trinkle 3 2 11 5.5 1 9 3.7 Josh Lustig 5 1 2 2.0 0 2 0.4 Total 7 135 1608 11.9 16 54 229.7	Rich Musinski	7	48	651	13.6	6	54	93.	0			Total	33	604	18.3	0	55
John Pitts 6 11 165 15.0 0 32 27.5 FUMBLE RETURNS No. Yds Avg TD Long Delmus Coley 7 9 42 4.7 0 14 6.0	Danny Wade	7	28	300	10.7	7 2	28	42.	9			Opponents	28	650	23.2	1	93
Delmus Coley 7 9 42 4.7 0 14 6.0 Jon Smith 6 7 81 11.6 1 20 13.5 Nick Rogers 7 6 50 8.3 1 20 7.1 Adam Bratton 5 4 53 13.2 0 18 10.6 Zach Smith 3 2 18 9.0 0 9 6.0 D. Thompson 6 2 14 7.0 1 8 2.3 Matt Trinkle 3 2 11 5.5 1 9 3.7 Josh Lustig 5 1 2 2.0 0 2 0.4 Total 7 135 1608 11.9 16 54 229.7	Steven Hargrove	. 7	15	221	14.7	7 4	51	31.	6								
Jon Smith 6 7 81 11.6 1 20 13.5 Travis McLaurin 1 28 28.0 1 28 Nick Rogers 7 6 50 8.3 1 20 7.1 Billy Parker 1 27 27.0 0 27 Adam Bratton 5 4 53 13.2 0 18 10.6 Adam O'Connor 0 0 0.0 1 0 25 25 27.5 2 28 D. Thompson 6 2 14 7.0 1 8 2.3 Opponents 2 55 27.5 2 28 Matt Trinkle 3 2 11 5.5 1 9 3.7 Josh Lustig 5 1 2 2.0 0 2 0.4 Total 7 135 1608 11.9 16 54 229.7	John Pitts	6	11	165	15.0	0	32	27.	5			FUMBLE RETURNS	No.	Yds	Avg	TD	Long
Nick Rogers 7 6 50 8.3 1 20 7.1 Billy Parker 1 27 27.0 0 27 Adam Bratton 5 4 53 13.2 0 18 10.6 Adam O'Connor 0 0 0.0 1 0 Zach Smith 3 2 18 9.0 0 9 6.0 Total	Delmus Coley	7	9	42	4.7	7 0	14	6.	0								
Adam Bratton 5 4 53 13.2 0 18 10.6 Adam O'Connor 0 0 0.0 1 0 Zach Smith 3 2 18 9.0 0 9 6.0 Total 2 55 27.5 2 28 D. Thompson 6 2 14 7.0 1 8 2.3 Opponents 2 18 9.0 0 13 Matt Trinkle 3 2 11 5.5 1 9 3.7 Josh Lustig 5 1 2 2.0 0 2 0.4 Total 7 135 1608 11.9 16 54 229.7	Jon Smith	6	7	81	11.6	5 1	20	13.	5			Travis McLaurin	1	28	28.0	1	28
Zach Smith 3 2 18 9.0 0 9 6.0 Total	Nick Rogers	7	6	50	8.3	3 1	20	7.	1			Billy Parker	1	27	27.0	0	27
D. Thompson 6 2 14 7.0 1 8 2.3 Opponents 2 18 9.0 0 11 Matt Trinkle 3 2 11 5.5 1 9 3.7 Josh Lustig 5 1 2 2.0 0 2 0.4 Total 7 135 1608 11.9 16 54 229.7	Adam Bratton	5	4	53	13.2	2 0	18	10.	6			Adam O'Connor	0	0	0.0	1	0
Matt Trinkle 3 2 11 5.5 1 9 3.7 Josh Lustig 5 1 2 2.0 0 2 0.4 Total 7 135 1608 11.9 16 54 229.7	Zach Smith	3	2	18	9.0	0	9	6.	0			Total	2	55	27.5	2	28
Josh Lustig 5 1 2 2.0 0 2 0.4 Total 7 135 1608 11.9 16 54 229.7	D. Thompson	6	2	14	7.0) 1	8	2.	3			Opponents	2	18	9.0	0	11
Total 7 135 1608 11.9 16 54 229.7	Matt Trinkle	3	2	11	5.5	5 1	9	3.	7								
Total 7 135 1608 11.9 16 54 229.7	Josh Lustig	5	1	2	2.0	0	2	0.	4								
Opponents 7 101 1523 15.1 8 61 217.6	_	7	135	1608	11.9	16	54	229.	7								
						. 8	61	217.	6								

2003 William and Mary Football William and Mary Overall Individual Statistics (as of Oct 27, 2003) All games

				PA	Ts -													
SCORING		FGs							Points		TOTAL OFFENSE		_			Total	-	
Greg Kuehn			16-16			0-0	0	0	49		Lang Campbell	7			1598			
Rich Musinski	6	0-0	0-0	0-0	0	0-0	0	0	36		Delmus Coley	7	54	233	0	233	33.	. 3
Steven Hargrove	4	0-0	0-0	0-0	0	0-0	0	0	24		Nick Rogers	7	39	200	0	200	28.	. 6
Nick Rogers	2	0-0	0-0	0-0	0	0-0	0	0	12		Jon Smith	6	49	166	0	166	27.	. 7
Danny Wade	2	0-0	0-0	0-0	0	0-0	0	0	12		Steven Hargrove	7	25	125	0	125	17.	. 9
Adam O'Connor	1	0-0	0-0	0-0	0	0-0	0	0	6		Ben Lawrence	2	3	0	10	10	5.	. 0
Matt Trinkle	1	0-0	0-0	0-0	0	0-0	0	0	6		Danny Wade	7	1	5	0	5	0.	.7
D. Thompson	1	0-0	0-0	0-0	0	0-0	0	0	6		Rich Musinski	7	5	4	0	4	0.	. 6
Jon Smith	1	0-0	0-0	0-0	0	0-0	0	0	6		Trevor McLaurin	7	4	4	0	4	0.	. 6
Travis McLaurin	1	0-0	0-0	0-0	0	0-0	0	0	6		LeVince Parrott	2	1	1	0	1	0.	. 5
Lang Campbell	0	0-0	0-0	2-2	0	0-0	0	0	4		D. Thompson	6	1	-3	0	-3	-0.	. 5
TEAM	0	0-0	0-0	0-1	0	0-0	0	0	0		TM	3	3	-4	0	-4	-1.	. 3
Total	19	11-15	16-16	2-3	0	0-0	0	0	167		TEAM	1	1	-22	0	-22	-22	. 0
Opponents	32	5-8	30-30	0-1	1	1-1	0	1	241		Total	7	454	868	1608	2476	353.	.7
											Opponents	7	508	1558	1523	3081	440	.1
											PUNTING				-	ng TB		
									0-99 Lg									
Wh-											Mike Mesi			41.		51 2 0 0		1:
Greg Kuehn	11	-15 /	3.3 0-	-0 .	3-3	4-5	4-	,	0-0 49	U	TM							
FG SEQUENCE		Will	iam and	d Mar	У	OPE	ONEN'	rs			Total Opponents					51 2 54 0	_	11
Western Michigan		(33)																
VMI			, (47)			40,	(36)											
Northeastern		48				(36),35											

PUNTING	No.	Yds	Avg	Long	ТВ	FC	120	Blkd
Mike Mesi	32	1316	41.1	61	2	2	11	1
TM	1	0	0.0	0	0	0	0	0
Total	33	1316	39.9	61	2	2	11	1
Opponents	25	1020	40.8	54	0	2	7	0

re broomer	WIIIIAM AND MALY	OFFORENTS
Western Michigan	(33)	-
VMI	(36), (47)	40, (36)
Northeastern	48	(36),35
Delaware	44,(44),(31)	-
Massachusetts	-	(29)
James Madison	(21), (32), (49)	(26)
Rhode Island	47, (45), (24), 37, (21)	(35),37

Numbers in (parentheses) indicate field goal was made.

2003 William and Mary Football William and Mary Overall Individual Statistics (as of Oct 27, 2003) All games

ALL PURPOSE		Rush	Rec	PR			Tot	Avg/G
Steven Hargrove			221	0	470	0		116.6
Rich Musinski	7	4	651	93	20	0	768	109.7
Danny Wade	7	5	300	0	0	0	305	43.6
Nick Rogers	7	200	50	0	36	0	286	40.9
Delmus Coley	7	233	42	0	8	0	283	40.4
Jon Smith	6	166	81	0	0	0	247	41.2
John Pitts	6	0	165	0	0	0	165	27.5
Lang Campbell	7	159	0	0	0	0	159	22.7
Chris Outlaw	7	0	0	0	0	68	68	9.7
Josh Lustig	5	0	2	0	64	0	66	13.2
Adam Bratton	5	0	53	0	6	0	59	11.8
Billy Parker	7	0	0	0	0	56	56	8.0
Jonathan Shaw	6	0	0	0	0	37	37	6.2
Travis McLaurin	7	0	0	0	0	37	37	5.3
Alan Wheeling	6	0	0	0	0	19	19	3.2
Zach Smith	3	0	18	0	0	0	18	6.0
Matt Trinkle	3	0	11	0	0	0	11	3.7
D. Thompson	6	-3	14	0	0	0	11	1.8
Trevor McLaurin	7	4	0	0	0	0	4	0.6
LeVince Parrott	2	1	0	0	0	0	1	0.5
Marques Bobo	7	0	0	-1	0	0	-1	-0.1
TM	3	-4	0	0	0	0	-4	-1.3
TEAM	1	-22	0	0	0	0	-22	-22.0
Total	7	868	1608	92	604	217	3389	484.1
Opponents	7	1558	1523	147	650	21	3899	557.0

2003 William and Mary Football William and Mary Overall Defensive Statistics (as of Oct 27, 2003) All games

			1		Tackles-	1	-Sacks-	lPass	s Def-	1	l-Fumble	49 – I	Blkd	
DE:	FENSIVE LEADERS	GP			Total	TFL/Yds	No-Yds				Rcv-Yds		Kick	Saf
52	Travis McLaurin	7	 55	31	86	3-10	3.0-10	1-37		1	1-28	1	1	
37	Paul Carpenter	7	40	42	82	2-4	•				1-0	2		
9	Marques Bobo	7	42	19	61	•	•		1	1	2-0	2		
53	Chris Outlaw	7	25	22	47	2-4	1.0-3	1-68		1		1		
54	Chris Ndubueze	7	26	19	45	2-11	1.0-10			1				
97	Adam O'Connor	7	25	17	42	9-44	4.0-29		1	15	2-0	2		
17	Billy Parker	7	25	8	33	1-1		2-56	5		1-27			
58	Larry Pendleton	6	19	14	33	1-5	1.0-5			3				
90	Donte Lewis	7	16	16	32	4-25	2.0-21		2	4				
21	James Miller	5	23	7	30	4-17			1		1-0			
6	Corey Patterson	7	17	12	29	1-1								
35	Jonathan Shaw	6	18	9	27	1-1	1.0-12	1-37	1	1		1		
36	Richard Riley	6	17	10	27				2		1-0	1	1	
99	Mike McCarthy	7	12	13	25	1-5	1.0-5		1	1				
55	Ryan Nickell	6	14	8	22	2-14	1.0-11			1				
8	Alan Wheeling	6	10	4	14	•		1-19	2			1		
4	Leonard Muldrow	6	10	3	13									
77	B. Williamson	7	8	4	12	•	1.0-1			1				
94	Josh Wright	5	4	5	9	2-10	1.0-9							
3	D. Thompson	6	3	3	6	•	•				1-0			
96	Justin Kelly	5	2	4	6	1-7	1.0-7							
23	Trevor McLaurin	7		5	5		•							
93	Jonas Watson	4	2	3	5	•	•			1				
	Josh Lustig	5	3	1	4	•	•							
5	Craig Patterson	1	4		4		•							
95	Jerome Griffin	2		3	3	•								
32	Delmus Coley	7	1	1	2	-	_	_		_	_	_		_
25	Greg Kuehn	7	1	1	2	-			_	_		_		
24	Nick Rogers	7	1	1	2	-			_	_		_		
12	-	7	1	_	1				_			_	-	
26	LeVince Parrott	2	1		_ 1		•		_	•		-		
41	Danny Wade	7	1		1	-			_	_		_		
29	Zachary Stout	2	1		1	-	-	-	_	_	-	_		
40	-	5	1	•	1	•	•			•		•		•
44		7	1	•	1	• -	•	• -	•	•	•	•	•	•
	Matt Trinkle	3	1	•	1	•	•	•	•	•	•	•	•	•
ا	Total	7	430	285	715	36-159	16-115	6-217	16	31	10-55	11	2	•
	Opponents	7	241	288	529	53-154	17-99	6-21	21	-	7-18	11	1	1
I	opponence	,		200	525	33 134	±, ,,	J 21		•	, 10		_	_