

Senior wideout Rich Musinski moved up in the NCAA I-AA record books. See where Rich stands on school, league and national records.

Pages 3, 5

SIGNAL-CALLING SUCCESS

W&M junior quarterback Lang Campbell has excelled in his first year as the Tribe's starter and is a strong candidate for postseason honors.

Page 6

TWIN KILLING

Twin brothers Travis and Trevor McLaurin are each making a significant impact for W&M, as evidenced last week when Travis made 12 tackles at linebacker and Trevor scored three times at running back in the win over UNH.

Page 8

SPLITTING THE UPRIGHTS

Sophomore placekicker Greg Kuehn has had an outstanding year and currently leads the Atlantic 10 in field goals per game, among other categories.

Page 9

LAYCOCK ON THE AIR

Tribe coach Jimmye Laycock guests each Monday from 4:10-4:20 p.m. on Sports Phone with Big Al Coleman on Richmond's WXGI-AM 950. The appearance is sponsored by Duane Ragsdale's Extra Attic. Laycock is also live on WMBG-AM 740 each Thursday at 12:30 from the Backfin Restaurant in Williamsburg.

Page 4



Date

Sept. 13

Sept. 20

Sept. 27

Oct. 4

Oct. 11

Oct. 18

Oct. 25

Nov. 1

Nov. 8

Nov. 15

Nov. 22

WILLIAM AND MARY (4-5, 3-4) **TRIBE** vs

RICHMOND (2-8, 1-7)

Score/Time

L, 44-14

L, 31-17

L, 17-13

L. 20-10

L. 34-14

W, 35-23

W, 35-25

L, 42-13

L, 30-17

L, 45-0

1 p.m.

Opponent

at Furman

at Maine *

Villanova *

at UMass *

VMI

at Delaware *

Rhode Island *

at James Madison *

New Hampshire *

at Northeastern *

William and Mary *

| Date | Opponent | Score/Time | | | |
|---------------------------------------|-------------------------|------------|--|--|--|
| Sept. 6 | at Western Michigan | L, 56-24 | | | |
| Sept. 13 | at VMI | W, 34-24 | | | |
| Sept. 20 | at No. 4 Northeastern * | L, 48-14 | | | |
| Sept. 27 | Maine * # | Cancelled | | | |
| Oct. 4 | at No. 4 Delaware * | L, 41-27 | | | |
| Oct. 11 | No. 7 UMass * | L, 24-14 | | | |
| Oct. 18 | James Madison * | L, 24-17 | | | |
| Oct. 25 | at Rhode Island * | W, 37-24 | | | |
| Nov. 1 | Hofstra (HC) * | W, 23-9 | | | |
| Nov. 15 | New Hampshire * | W, 38-28 | | | |
| Nov. 22 | at Richmond * | 1 p.m. | | | |
| * - denotes | s conference game | | | | |
| # - cancelled due to Hurricane Isabel | | | | | |



 Jimmye Laycock (W&M, 1970)

 W&M Record
 158-110-2 (24th year)

 Overall Record
 158-110-2 (24th year)

 vs. UR
 17-6

Jim Reid (Maine, 1973) Richmond Record 48-52-1 (9th year) Overall Record 84-81-3 (15th year) vs. W&M 3-5



William and Mary (4-5, 3-4) at Richmond (2-8, 1-7) Kickoff - 1:00 p.m., Saturday, November 22, 2003

Site (capacity) - UR Stadium, (21,319)

Radio Information - The Tribe Football Radio Network broadcasts on five stations across the Commonwealth. Jay Colley (play-by-play) and Bob Sheeran (color commentary) provide gameday analysis. For a complete listing of the Tribe Football Radio Network, see page two.

All-Time Series - W&M leads the series, 57-50-5. UR won last year, 35-13.



W&M Sports Information

SID - Pete Clawson **Phone** - (757) 221-3369 **E-mail** - pmclaw@wm.edu **Fax** - (757) 221-3412 **Web** - www.TribeAthletics.com UR Sports Information SID - Simon Gray Phone - (804) 289-8320 E-mail - sgray2@richmond.edu Fax - (804) 289-8820 Web - www.richmondspiders.com

Atlantic 10 **TELECONFERENCE**

Offense

LT 78

LG 63

С

RG 61

RT

WR 44

19

57

60

59

65

68

75

On every Monday during the season, the A-10 will conduct a teleconference featuring all of the league's coaches. Each coach will have a 10-minute slot to discuss his team and answer questions from the media. Members of the media are strongly encouraged to participate in the questioning. For more details, please contact W&M sports information director Pete Clawson at (757) 221-3369. The order of appearance is as follows:

10:00 a.m. - A-10 Update 10:10 a.m. - Jim Reid, UR 10:20 a.m. - Jimmye Laycock, W&M 10:30 a.m. - Andy Talley, VU 10:40 a.m. - Mark Whipple, UMass 10:50 a.m. - Mickey Matthews, JMU 11:00 a.m. - Jack Cosgrove, UM 11:10 a.m. - Don Brown, NU 11:20 a.m. - Tim Stowers, URI 11:30 a.m. - K.C. Keeler, UD 11:40 a.m. - Sean McDonnell, UNH 11:50 a.m. - Joe Gardi, HU

William and Mary **ON THE RADIO**

Catch W&M coach Jimmye Laycock each Monday from 4:10-4:20 p.m. on Sports Phone with Big Al Coleman on Richmond's WXGI-AM 950, sponsored by Duane Ragsdale's Extra Attic. Also, Laycock is live from the Backfin Restaurant on WMBG-AM 740 each Thursday at 12:30 p.m.

Stretching over 150 miles across Virginia, the William and Mary Radio Network is the gateway to all of the Tribe's football action over the air. In addition to the local stations, all Tribe football and men's basketball games can be heard via the W&M athletics web site, TribeAthletics.com.

> WMBG 740 AM - Williamsburg WSRV 92.3 FM - Williamsburg WCLM 1450 AM - Richmond WBRG 1050 AM - Lynchburg WPAK 1490 AM - Farmville

| | Ι |)EÍ | PTH | CH | 1 | | | |
|------------------|----|-----|-----|-------|----|--|--|--|
| WILLIAM AND MARY | | | | | | | | |
| | | | | Offen | se | | | |
| RICH MUSINSKI | SR | 6-1 | 195 | WR | 8 | | | |
| John Pitts | Jr | 6-3 | 215 | | 1 | | | |
| MATT WITHAM | JR | 6-6 | 330 | LT | 7 | | | |
| Brian Neely | RF | 6-4 | 275 | | 4 | | | |
| RYAN LUMM | SO | 6-3 | 265 | LG | 4 | | | |
| Stephen Ball | RF | 6-3 | 280 | | - | | | |
| PATRICK MULLOY | SO | 6-3 | 285 | C | 7 | | | |
| Matt Ridjaneck | So | 6-5 | 265 | | ŧ | | | |
| STEVE STOCKI | SR | 6-3 | 285 | RG | 7 | | | |
| Cody Morris | Fr | 6-3 | 275 | | 2 | | | |
| MICHEAL GRENZ | SO | 6-3 | 282 | RT | 2 | | | |

Tribe vs. Spiders

RT

| N1 | 15 | MICHEAL OKENZ | 50 | 0-5 | 202 |
|------------|----------|--------------------|------------|------|------|
| | 79 | Matt Morgan | So | 6-6 | 325 |
| TE | 40 | ADAM BRATTON | SO | 6-3 | 245 |
| | 85 | Matt Trinkle | RF | 6-4 | 232 |
| WR | 3 | DOMINIQUE THOMPSON | JR | 6-1 | 185 |
| | 33 | Josh Lustig | Jr | 5-9 | 175 |
| QB | 12 | LANG CAMPBELL | JR | 6-3 | 200 |
| | 16 | Ben Lawrence | So | 5-10 | 180 |
| TB | 2 | JON SMITH | JR | 6-1 | 210 |
| | 23 | Trevor McLaurin | RF | 5-11 | 195 |
| FB | 24 | NICK ROGERS | SR | 5-11 | 220 |
| | 26 | LeVince Parrott | RF | 5-9 | 170 |
| | | | | | |
| Defer | ıse | | | | |
| DE | 97 | ADAM O'CONNOR | SO | 6-6 | 250 |
| | 93 | Jonas Watson | So | 6-2 | 240 |
| DT | 58 | LARRY PENDLETON | SO | 6-3 | 285 |
| | 96 | Justin Kelly | Jr | 6-2 | 260 |
| DT | 99 | MIKE MCCARTHY | JR | 6-3 | 260 |
| | 77 | Brian Williamson | Fr | 6-4 | 255 |
| DE | 90 | DONTE LEWIS | SR | 6-3 | 255 |
| | 94 | Josh Wright | RF | 6-2 | 227 |
| LB | 37 | PAUL CARPENTER | SR | 6-1 | 210 |
| | 54 | Chris Ndubueze | So | 6-1 | 237 |
| LB | 52 | TRAVIS MCLAURIN | | 5-11 | 226 |
| | 53 | Chris Outlaw | So | 6-0 | 208 |
| S | 35 | JONATHAN SHAW | SO | 6-0 | 190 |
| | 6 | Corey Patterson | Jr | 5-11 | 190 |
| S | 9 | MARQUES BOBO | SR | 5-10 | 200 |
| | 45 | Chris Kimber | So | 6-2 | 212 |
| S | 21 | JAMES MILLER | SO | 6-1 | 195 |
| | 5 | Craig Patterson | Jr | 5-11 | 197 |
| CB | 17 | BILLY PARKER | SR | 6-1 | 195 |
| | 28 | Cedric Slye | RF | 5-10 | 182 |
| CB | 8 | ALAN WHEELING | RF | 5-9 | 170 |
| | 36 | Richard Riley | RF | 6-1 | 175 |
| <i>a</i> . | | | | | |
| Speci | | | a a | | 40.5 |
| PK | 25 | GREG KUEHN | SO | 6-3 | 195 |
| Р | 13 | MIKE MESI | JR | 6-0 | 190 |
| H | 12 | LANG CAMPBELL | JR | 6-3 | 200 |
| LS | 94 22 | JOSH WRIGHT | RF | 6-2 | 227 |
| KR | 33 | JOSH LUSTIG | JR | 5-9 | 175 |
| PR | 44 | RICH MUSINSKI | SR | 6-1 | 195 |

| Tribe vs. Spiders TALE OF THE TAPE | | | | | | |
|---------------------------------------|---------------|------------------|---------------|--|--|--|
| Pos. | W&M | UR | Pos. | | | |
| WR & TE | 6-3, 218 | 5-11, 185 | DB | | | |
| Off. Backs | 6-1, 210 | 6-1, 212 | LB | | | |
| OL & TE | 6-4, 290 | 6-3, 246 | DL | | | |
| DL | 6-3, 254 | 6-3, 276 | OL & TE | | | |
| LB | 6-0, 218 | 6-1, 217 | Off. Backs | | | |
| DB | 6-0, 188 | 6-2, 218 | WR. & TE | | | |
| *- Averages | reflect those | e of starters of | nly | | | |
| Battle to W | atch• W&M | has been outs | scored 154-94 | | | |

Battle to Watch: W&M has been outscored 154-94 in the first half of games, while bouncing back to outscore opponents 134-124 in the second half. Richmond, meanwhile, is being outscored 164-103 in the first half of games and 147-65 in the second half.

| RICHMOND | | | | | | | |
|----------|-----------------|-----------------|----------|-------------|------------|--|--|
| 06 | | RICHMOND | | | | | |
| Offen | | BOYD OUDEN | CD | 11 | 100 | | |
| WR | 82 11 | BOYD OUDEN | SR | 6-1 | 190 | | |
| T | | Harry Wilson | So | 6-2 | 185 | | |
| LT | 76 | JOE WILSON | SR | 6-3 | 290 | | |
| | 58 | John Gromin | So | 6-4 | 265 | | |
| LG | 51 | MICHAEL ROGERS | JR | 6-4 | 290 | | |
| | 56 | Ken Ralston | Jr | 6-4 | 270 | | |
| С | 73 | JON WILSON | SR | 6-1 | 265 | | |
| | 67 | Adam Packett | Fr | 6-4 | 285 | | |
| RG | 74 | ARTIE RAYNER | JR | 6-3 | 290 | | |
| | 77 | Judd Altman | Fr | 6-5 | 300 | | |
| RT | 75 | JOSH BURNETTE | SR | 6-3 | 270 | | |
| | 78 | Ben Von Schuch | Sr | 6-3 | 270 | | |
| TE | 84 | BEN TEUFEL | SO | 6-4 | 250 | | |
| | 87 | Tyree Spinner | So | 6-7 | 265 | | |
| WR | 3 | STACY TUTT | SO | 6-2 | 215 | | |
| | 13 | Jake Schools | Jr | 5-9 | 170 | | |
| FB | 4 | LEE WILLIAMS | SR | 5-10 | 220 | | |
| | 37 | Brandon Neuman | Jr | 5-10 | 220 | | |
| ТВ | 21 | DAVID EDWARDS | SR | 6-1 | 205 | | |
| 12 | 20 | Kenny Dantzler | Sr | 5-10 | 200 | | |
| QB | 9 | BRYSON SPINNER | SR | 6-3 | 225 | | |
| QD | 3 | Stacy Tutt | So | 6-2 | 215 | | |
| | 5 | Stacy Tull | 50 | 0-2 | 215 | | |
| Defen | 50 | | | | | | |
| Dejen | 42 | IKE SANNI | SR | 6-3 | 245 | | |
| DE | 42 57 | | Fr | 6 -4 | 245 240 | | |
| DT | | Ryan Cameron | | | | | |
| DT | 66 | CLIFTON COKER | JR | 6-2 | 255 | | |
| | 54 | Dan Mangiero | So | 6-0 | 255 | | |
| DT | 10 | BRIAN BURNETTE | so | 6-3 | 245 | | |
| | 63 | Ryan Beers | Fr | 6-1 | 250 | | |
| DE | 5 | JASON HOUSTON | SR | 6-3 | 240 | | |
| | 99 | David Gracia | So | 6-3 | 245 | | |
| OLB | 12 | ADAM GOLOBOSKI | | 6-0 | 205 | | |
| | 22 | Chaz Curtis | So | 6-2 | 225 | | |
| ILB | 27 | PHILLIP JANNEY | SR | 6-1 | 215 | | |
| | 33 | Lance Gray | Fr | 6-3 | 230 | | |
| OLB | 55 | KYLE KUPCHAK | SR | 6-1 | 215 | | |
| | 7 | Anthony Dabney | Fr | 6-0 | 205 | | |
| CB | 8 | CLEMENT JOHNSON | JR | 5-11 | 180 | | |
| | 6 | Damien McCallum | Fr | 5-11 | 170 | | |
| SS | 30 | DAVID FREEMAN | SO | 6-1 | 195 | | |
| | 25 | Antoine Newsome | Jr | 6-1 | 190 | | |
| FS | 44 | DANNY YOUNG | JR | 5-10 | 190 | | |
| | 18 | Sean Kelly | Fr | 5-11 | 190 | | |
| СВ | 1 | JOE MALLORY | SO | 5-9 | 175 | | |
| or | 6 | DAMIEN MCCALLUM | | 5-11 | 170 | | |
| ~ | | | | | | | |
| Speci | al Ter | IMS | | | | | |
| PK | ui 1ei 96 | JOSEPH FORE | so | 6-1 | 185 | | |
| гк Р | 90 98 | CHRIS RADFORD | so | 6-1 | 175 | | |
| r H | 98 3 | STACY TUTT | SO SO | 6-1 6-2 | 175 215 | | |
| | 3 54 | | | 6-2 6-0 | | | |
| LS | | DAN MANGEIRO | SO | | 255 | | |
| KR | 20 | KENNY DANTZLER | SR | 5-10 | 200 | | |
| PR | 11 | HARRY WILSON | SO | 6-2 | 185 | | |

| HOW THEY | Spiders MATC | H UP |
|-----------------------------|-----------------|---------|
| 2003 Statistics Category | W&M | UR |
| Games Played | 9 | 10 |
| Scoring Offense | 25.3 | 16.8 |
| Rushing Offense | 148.0 | 141.9 |
| Pass Att-Cmp | 265-167 | 300-168 |
| Had Intercepted | 7 | 13 |
| Completion Percentage | 63.0 | 56.0 |
| Passing Offense | 231.6 | 205.0 |
| Total Offense per Game | 379.6 | 346.9 |
| Turnover Margin | -1 | -9 |
| 3rd Down Efficiency | 39.5 | 43.6 |
| Scoring Defense | 30.9 | 31.1 |
| Rushing Defense | 217.3 | 242.0 |
| Passing Defense | 216.9 | 182.8 |
| Total Defense | 434.2 | 424.8 |

Payton Award Candidate RICH MUSINSKI

Note of the Week: Musinski needs 63 yards to become the third player in I-AA history to reach the 4,000-yard mark for his career, not counting playoff games.

Position: Wide Receiver Year: Senior Size: 6-1, 195 Hometown: West Pittston, PA High School: Wyoming Area Major: Accounting

The school's all-time leader with 4,092 receiving yards ... Durable player who has not missed a start in his four seasons on the travel squad ... Has gone over the 100-yard mark a school-record 21 times in his 43 career games, just three shy of Jerry Rice's NCAA record ... The Atlantic 10's all-time leader in receiving yards ... Combines great hands, outstanding speed and athleticism to be one of the country's premier playmakers ... Fastest receiver in Tribe history to 1,000 yards

... Fastest receiver in Tribe history to 1,000 yards (13 games), 2,000 yards (23 games), 3,000 yards (31 games) and 4,000 yards (43 games) ... Has at least one TD in 19 of the last 28 games ... Earned league Rookie of the Year honors in 2000 ... Set the school's single-season record for receiving yards (1,393) and yards per catch (23.6) in 2001 ... Converted 134 of his 179 receptions over past three-plus seasons into first downs ... **Personal:** Son of Peter and Deborah Musinski ... Cousin, Bob Sura, played collegiate basketball for Florida State and now plays professionally with the NBA's Golden State Warriors ... Born October 12, 1980.

Musinski Musings

• W&M's all-time leader in receptions, receiving yards and receiving touchdowns.

Chosen to play in first-ever I-AAAll-Star Game
Broke Dave Conklin's school-record for career receptions (190) in the JMU game.

• Has gone over the 100-yard receiving mark 21 times in his 43 career games, leaving him three

short of tying Jerry Rice's NCAA record • The Atlantic 10's all-time leader with 4,092 re-

ceiving yards in his career

• Currently ranks eighth in NCAA I-AA history with 95.2 receiving yards per game in his career • Sits in third place on W&M's career punt return yardage list with 538 yards


• Preseason All-America selection

• Rated the top receiver in I-AA by The Sports Network

Musinski Versus the Spiders

W&M is 1-2 against Richmond in Musinski's career. In his three games against the Spiders, Musinski has averaged three catches for 72.7 yards per game. Overall, Musinski is averaging 24.2 yards per reception against Richmond, including four scores among his nine receptions.

2000 - vs. Richmond (L, 21-18) 2 receptions, 31 yards **2001 - vs. Richmond (W, 23-20)** 4 receptions, 92 yards, 2 TDs **2002 - vs. Richmond (W, 34-27)** 3 receptions, 95 yards, 2 TDs **Totals against Richmond (3 games)** 9 receptions, 218 yards, 4 touchdowns



| | Rec. | Yards | Avg. | TD | Long | PR | Yards | Avg. | TD |
|---------------------|------|-------|------|----|------|----|-------|------|----|
| at Western Michigan | 8 | 101 | 12.6 | 0 | 25 | - | - | - | - |
| at VMI | 4 | 53 | 13.3 | 0 | 42 | 1 | 2 | 2.0 | 0 |
| at Northeastern | 2 | 50 | 25.0 | 1 | 25 | 1 | 11 | 11.0 | 0 |
| at Delaware | 9 | 109 | 12.1 | 3 | 35 | 1 | 11 | 11.0 | 0 |
| MASSACHUSETTS | 3 | 30 | 10.0 | 0 | 14 | 3 | 9 | 3.0 | 0 |
| JAMES MADISON | 9 | 117 | 13.0 | 0 | 54 | 2 | 3 | 1.5 | 0 |
| at Rhode Island | 13 | 191 | 14.7 | 2 | 30 | 2 | 57 | 28.5 | 0 |
| HOFSTRA | 5 | 44 | 8.8 | 0 | 16 | 2 | 12 | 6.0 | 0 |
| NEW HAMPSHIRE | 4 | 117 | 29.3 | 1 | 42 | 1 | -2 | -2.0 | 0 |
| at Richmond | - | - | - | - | - | - | - | - | - |
| 2003 (9 games) | 57 | 812 | 14.2 | 7 | 54 | 13 | 103 | 7.9 | C |
| 2002 (11 games) | 58 | 1,140 | 19.7 | 9 | 80 | 18 | 127 | 7.1 | 0 |
| 2001 (12 games) | 59 | 1,393 | 23.6 | 12 | 80 | 17 | 290 | 17.1 | 1 |
| 2000 (11 games) | 44 | 747 | 17.0 | 3 | 86 | 7 | 18 | 2.6 | C |
| Career (43 games) | 218 | 4,092 | 18.8 | 31 | 86 | 55 | 538 | 9.8 | 1 |



| | The Jimmye L (1980 - pr | | | | | | | |
|---------|----------------------------|---|--|--|--|--|--|--|
| | 157-110-2 (Career Record) | | | | | | | |
| Year | Record | Postseason | | | | | | |
| 1980 | 2-9-0 | 1 Oststason | | | | | | |
| 1981 | 5-6-0 | | | | | | | |
| 1982 | 3-8-0 | | | | | | | |
| 1983 | 6-5-0 | | | | | | | |
| 1984 | 6-5-0 | | | | | | | |
| 1985 | 7-4-0 | | | | | | | |
| 1986 | 9-3-0 | NCAA Playoffs | | | | | | |
| 1987 | 5-6-0 | - · · · · · · · · · · · · · · · · · · · | | | | | | |
| 1988 | 6-4-1 | Epson Ivy Bowl | | | | | | |
| 1989 | 8-3-1 | NCAA Playoffs | | | | | | |
| 1990 | 10-3-0 | NCAA Playoffs | | | | | | |
| 1991 | 5-6-0 | • | | | | | | |
| 1992 | 9-2-0 | Epson Ivy Bowl | | | | | | |
| 1993 | 9-3-0 | NCAA Playoffs | | | | | | |
| 1994 | 8-3-0 | - | | | | | | |
| 1995 | 7-4-0 | | | | | | | |
| 1996 | 10-3-0 | NCAA Playoffs | | | | | | |
| 1997 | 7-4-0 | • | | | | | | |
| 1998 | 7-4-0 | | | | | | | |
| 1999 | 6-5-0 | | | | | | | |
| 2000 | 5-6-0 | | | | | | | |
| 2001 | 8-4-0 | NCAA Playoffs | | | | | | |
| 2002 | 6-5-0 | | | | | | | |
| 2003 | 4-5-0 | | | | | | | |
| Winning | seasons in bold | | | | | | | |
| , | avecek at NCAA I | A A DI AVOFES | | | | | | |

Laycock at NCAA I-AA PLAYOFFS

| 1986 - Delaware - 17-51 (I | | | ,,,,,,,,,,,,,,,,,,,,,,,,,,,,,,,,,,,,,,, | | | |
|--|----------|----------|---|--|--|--|
| 1980 - Delawale - 17-51 (L) 1989 - Furman - 10-24 (L) | | | | | | |
| | | | | | | |
| 1990 - Massachusetts - 38- | · · · | | | | | |
| Central Florida - 38 | · · · | | | | | |
| 1993 - McNeese State - 28 | . , | | | | | |
| 1996 - Jackson State - 45-6 | 5 (W) | | | | | |
| Northern Iowa - 35- | -38 (L) | | | | | |
| 2001 - Appalachian State - | 27-40 (1 | L) | | | | |
| | | | | | | |
| Laycock vs. | The Atla | antic 1(| D | | | |
| TEAM | W | L | Т | | | |
| Delaware | 10 | 13 | 0 | | | |
| Hofstra | 2 | 1 | 0 | | | |
| James Madison | 11 | 12 | 0 | | | |
| Maine | 5 | 1 | 0 | | | |
| Massachusetts | 4 | 5 | 0 | | | |
| New Hampshire | 8 | 2 | 0 | | | |
| Northeastern | 8 | 2 | 0 | | | |
| Rhode Island | 8 | 1 | 0 | | | |
| Richmond | 17 | 6 | 0 | | | |
| Villanova | 8 | 5 | 1 | | | |
| | | | | | | |

Tribe Head Coach JIMMYE LAYCOCK

Each week during the season, W&M coach **Jimmye Laycock** participates in the Atlantic 10 teleconference and gives his thoughts on the Tribe's most recent performance, plus a look ahead at the squad's next game.

1. Can you talk about the win over UNH?

A: I saw a lot of things I liked. Offensively, I thought we were very balanced and did a pretty good job of moving the ball. Defensively, we looked good. We need to be a little more consistent in certain areas, but coming off of the open date, playing against a very good and physical New Hampshire team, I was pleased with the way we played.

2. Do you think you'd have more wins this year if the team would have been performing at its current level early in the season, or was that more of a case of the teams you were playing at that time?

A: I think we're playing better, and I think it's a mark of a younger team that we're improving as the season goes on and players are gaining more experience. I think our guys have really done a good job working at it and continuing to improve.

3. Can you comment on the improvements that Lang Campbell has been making at QB?

A: Well, Lang's been playing pretty well all year. When he makes a mistake, he learns from it and usually doesn't repeat it. He's been pretty good every game. He really is very comfortable with our offense and does a very good job out there. The key is to get the people around him playing well, too. He's been helped by the improved play on the offensive line.

4. What is the injury status of [redshirt freshman tailback] Delmus Coley?

A: He had knee surgery yesterday and he is out for this weekend's game.

5. What is [senior All-American WR] Rich Musinski's health situation?

A: He hurt himself [left hamstring] early in the second quarter and basically only played the first quarter. He had 117 yards and a touchdown in the first quarter and he's day-to-day. We'll see how he progresses later in the week.

6. What does the absence of Coley do for your tailback rotation?

A: We'll see how Jon Smith is this week. He probably could have played Saturday, but hopefully he's getting better [from a high ankle sprain suffered four weeks ago at URI]. [Sophomore tailback] Steven Hargrove will be back in the rotation, and I thought Trevor McLaurin did a pretty good job last week.

7. Can you talk about Trevor McLaurin's three-touchdown performance vs. URI?

A: We pressed him into duty last week [with all the injuries] and when he got in at tailback, he looked good so we kept giving him the ball. He did a pretty nice job in there.

8. What are your thoughts on the game with Richmond?

A: It's always a big game for us. It's a rivalry. It's a lot of excitement for our alumni. It's always a very physical game. We're just going to work hard and try to get better this week.

Laycock By The Numbers

| | L |
|---|---|
| 158– wins by Laycock as head coach of the Tribe. | |
| 104 - student-athletes coached by Laycock who have been named to the all-conference team | |
| since the Tribe started league play in 1993. | |
| 38 – players who have played professionally after competing for Laycock at W&M. | |
| 31 – assistant coaches who have learned under Laycock's tutelage. | |
| 27 – games won by Clemson in Laycock's three years as the team's offensive coordinator. | |
| 22 - players who have received All-American status in Laycock's 21 years as head coach at | |
| W&M. | |
| 17 – winning seasons for Laycock as the leader of the Tribe. | |
| 12 - letters won by Laycock at Loudoun Valley High School, as a member of the football, basket- | |
| ball and baseball teams. | |
| 10 – wins by Laycock's squads in both 1990 and 1996, a school-record. | |
| 6 - undefeated seasons at Zable Stadium by Laycock's teams since 1983, with the last one com- | |
| ing in 1996. | |
| 6 – NCAA playoff berths for Laycock-coached W&M teams. | l |
| 3 – different decades that Laycock has been the leader of W&M football. | l |
| 2 – wins by Laycock's teams in the Epson Ivy Bowl in Japan. | |
| 1 Lawcock's place on W&M's all time coaching wins list | |

1 - Laycock's place on W&M's all-time coaching wins list.



| F | 0 | 0 | Т | В | Α | L | L | |
|---|---|---|---|---|---|---|---|--|
| | | | | | | | | |

2003 Atlantic 10 Standings

| | | A-10 | Overall |
|-----|------------------|------|---------|
| 1. | Delaware | 7-1 | 10-1 |
| | Massachusetts | 7-1 | 9-2 |
| 3. | Maine | 5-3 | 7-4 |
| | Northeastern | 5-3 | 7-4 |
| | Villanova | 5-3 | 7-3 |
| 6. | James Madison | 4-4 | 6-5 |
| 7. | William and Mary | 3-4 | 4-5 |
| 8. | Rhode Island | 3-5 | 4-7 |
| 9. | New Hampshire | 2-6 | 4-7 |
| 10. | Hofstra | 2-7 | 2-9 |
| 11. | Richmond | 1-7 | 2-8 |

W&M's Atlantic 10 Ranking

| 2003 Statistics | | |
|--------------------------|------|-------|
| Total Offense | 7th | 379.1 |
| Passing Offense | 4th | 231.6 |
| Rushing Offense | 9th | 147.6 |
| Scoring Offense | 9th | 25.3 |
| Total Defense | 10th | 434.2 |
| Passing Defense | 8th | 216.9 |
| Rushing Defense | 9th | 217.3 |
| Scoring Defense | 8th | 30.9 |
| Interceptions | 10th | 7 |
| Turnover Margin Per Game | 6th | -0.11 |
| Kickoff Returns | 10th | 18.0 |

W&M Individuals in the A-10 Top 10

| | 2003 Statistics | | |
|------------------|-----------------|------------|-------|
| Pass Yds/Game | Lang Campbell | 2nd | 230.4 |
| Total Offense | Lang Campbell | 2nd | 259.2 |
| Recep./Game | Rich Musinski | 1st | 6.33 |
| Rec. Yds/Game | Rich Musinski | 2nd | 90.2 |
| All-Purp. Yds | Steven Hargrove | 5th | 122.7 |
| All-Purp. Yds | Rich Musinski | 9th | 105.7 |
| Pass Efficiency | Lang Campbell | 1st | 149.7 |
| Punt Returns | Rich Musinski | 8th | 7.9 |
| Punting | Mike Mesi | 2nd | 41.3 |
| Scoring | Greg Kuehn | 8th | 6.4 |
| FG/Game | Greg Kuehn | 1st | 1.33 |
| FG Pct. | Greg Kuehn | 3rd | 70.6 |
| PAT Pct. | Greg Kuehn | 1st (tie) | 100.0 |
| Tackles/Game | Travis McLaurin | 5th | 11.6 |
| Tackles/Game | Paul Carpenter | 6th | 11.1 |
| Sacks | Adam O'Connor | 5th | 6.0 |
| Tackles for loss | Adam O'Connor | 4th | 12.5 |
| Passes Def. | Billy Parker | 10th (tie) | 8 |
| | | | |

Atlantic 10 Teams in Action This Week

| Saturday, November 22 | |
|---------------------------------|-------|
| Maine at New Hampshire * | 12:00 |
| Northeastern at James Madison * | 12:00 |
| Rhode Island at Massachusetts * | 12:00 |
| William and Mary at Richmond * | 1:00 |
| Hofstra at Liberty | 1:30 |
| Delaware at Villanova * | 4:00 |
| - Atlantic 10 Conference Game | |

Did You Know?

W&M and Richmond have met on the football field every year since the 1944 season, and this year will mark the 60th-consecutive season that the game has been played.

Tribe TIDBITS

For Old Times' Sake: Saturday's game is the 113th meeting between William and Mary and Richmond in the latest installment of the Oldest Rivalry in the South. William and Mary leads the all-time series, 57-50-5. The first meeting between the in-state rivals was in 1898, when Richmond shut out W&M, 15-0. The Spiders defeated the Tribe, 35-13, in last year's game.

Storied Rivalry: Only three other Division I-AA series have a longer history than that of William and Mary vs. Richmond. In fact, the Spiders and the Tribe have met just as many times as the longest I-A series, Minnesota vs, Wisconsin. Saturday's game will be the 113th between the two squads. Here is a look at the longest series in Division I:

| Schools | Games | First Game |
|----------------------|-------|------------|
| Lafayette-Lehigh | 138 | 1884 |
| Yale-Princeton | 125 | 1873 |
| Yale-Harvard | 119 | 1875 |
| W&M-Richmond | 112 | 1898 |
| Minnesota-Wisconsin* | 112 | 1890 |
| *- I-A teams | | |

What's at Stake?: A few interesting scenarios could be in store for the Tribe faithful on Saturday. The following is a quick look at what is on the horizon:

With a Win ... The College will not only secure its 17th non-losing season in the 24 years that Head Coach Jimmye Laycock has been on the sidelines, but it will also perpetuate Laycock's remarkable achievement of never having a sub-.500 mark in his 11 years in the very difficult Atlantic 10 Football conference. The next closest team in the conference, over the same span, is Delaware, with two losing records (which have each come over the last two seasons prior to 2003).

With 430 Total Yards ... the College will have averaged better than 384 yds per game for the season, marking the 14th-straight year Laycock's squad has accomplished the feat. To average an even 400 for the year, the Tribe will have to record an improbable 584 total yards. Last season, W&M managed just 239 total yards vs. Richmond.

With Three TD Passes ... W&M QB Lang Campbell will push his season total to 23 and move into third place on the College's all-time single season record books. One more would put him into a tie for seventh second place (with Dave Corley, Jr., 2001-02), while two more would.

With 100 yards Receiving ... Tribe All-American receiver Rich Musinski will end his career with a remarkable 22 career 100-yard games in 44 career starts. If he were able to bring in 188 yards, he would break the 1,000-yard mark for the season and be the only player in school history with three 1,000-yard seasons to his credit.

Magnificent Musinski: With one game remaining in his storied collegiate career, Tribe All-American WR **Rich Musinski** owns every major receiving record in the College's books. The following are some cliff notes of what he has accomplished to this point, and what records are just on the horizon.

The 2003 Season

• Leads the A-10 in receptions game (6.33) and is 15^{th} nationally

• Second in A-10 in reception yards per game (90.22) and is 20th nationally

• Fourth in league in TD receptions (seven)

More on the 2003 season: No Tribe receiver has ever led the league in receptions per game ... Would need to bring in 10 receptions vs. Richmond to set the school's single-season mark in category (record is 6.7 set by Chuck Albertson in 1966) ... Averaging better than six catches (6.43), 94.0 yards and one TD per game in league play this season ... Has been over 100-yards in receiving five of nine games, including three of the last four ... Has had eight or more receptions in four of nine games.

W&M Career Records

- School's record holder in receptions (218)
- Receiving yards (4,092)
- Receiving touchdowns (31)
- Average yards per reception (18.8 for players with more than 75 career catches).
- Most 100-yard receiving games in career (21)
- Consecutive games with at least two catches
- (43 every career start)
- Most 1,000-yard seasons (two 2001-02)

More on Musinski's W&M career: Currently third all-time in career punt return yardage (538 on 55 attempts; 9.8 yards per attempt) ... Team is 13-8 all-time when he breaks 100-yard barrier ... Has broken the 100-yards barrier 19 times in last 31 games (over past two and half-seasons) ... An incredible 136 of his last 179 catches over past three seasons have gone for first downs (76.0 percent).

In the Atlantic 10 Record Books

All-time leader in career receiving yards (4,092)
218 career receptions ranks 8th all-time (Forster leads with 284)

• 31 career TDs receptions ranks tied for seventh all-time

• 116.1 yds per game average in 2001 ranks as the fourth-best single season in A10 history

Tribe Football HONOR ROLL

The Sports Network Preseason All-America Team Rich Musinski - First Team WR

I-AA.org Preseason All-America Team Rich Musinski - First Team WR

Don Hansen's Football Gazette Preseason All-America Team Rich Musinski - Second Team WR

Walter Payton Award Watch List Rich Musinski - Wide Receiver

Athlon Sports Preseason All-America Team Rich Musinski - Wide Receiver

Lindy's Magazine Preseason All-America Team Rich Musinski - First Team WR Billy Parker - Second Team CB

Atlantic 10 Preseason Honors First Team Offense: Rich Musinski - Wide Receiver First Team Defense: Marques Bobo - Defensive Back Billy Parker - Defensive Back Second Team Offense: Jon Smith - Running Back Second Team Defense: Paul Carpenter - Linebacker

A-10 Offensive Player of the Week 10/4/03 - Lang Campbell, QB 10/25/03 - Rich Musinski, WR 11/17/03 - Trevor McLaurin, FB

A-10 Defensive Player of the Week 10/11/03 - Travis McLaurin, LB

TIDBITS



Rich Musinski hauled in this touchdown pass in the first quarter of the week over UNH.

More on Musinski in the A-10 Record Books: Two-time first team all-conference selection (2001-02) – if selected to first team in 2003 will join only three other players in league history to have earned first team all-league honors three times in career (Bill Brooks, Boston U., and Dameon Reilly, URI; 1983-85; and Milt Morin, UMass, 1963-65) ... Can move into sixth-place in league's all-time receptions listing with one more catch, moving past Villanova's Brian Westbrook (219) ... Two more TD receptions will move him into sole possession of fourth place in league's all-time career TD receptions list ... Four more TDs will place him in third-place ... Named the league's Rookie of the Year in 2000.

In the NCAA Division I-AA Record Books

- Currently sits third all-time in career receiving yards (3,937) see chart below
- Career average of 93.7 ranks 8th all-time

• With just 63 more receiving yards vs. Richmond, he will become just third player in NCAA Division I-AA history to reach the 4,000-yard barrier

More on Musinski in the I-AA Record Books: His career yards per reception of 18.8 ranks him second among those listed on the top 10 in the all-time listing.

| Name | Yards | Avg. |
|---------------------------------|-------|------|
| 1. Jerry Rice, Miss. Valley St. | 4,693 | 15.6 |
| 2. Jacquay Nunnally, Fla A&M | 4,239 | 13.4 |

3. Rich Musinski, W&M 3,937 18.8

Counting on Campbell: Junior Tribe QB **Lang Campbell** continued his bid for all-conference honors by posting his sixth-straight 200-yard plus passing afternoon vs. UNH, throwing for 276 yards on 18 completions in 29 attempts in the College's 38-28 win over the Wildcats.

Over that same six-game span, Campbell is averaging 258 yards per game in the air and over 290 yards of total offense per contest.

Certainly, Campbell's all-conference case is made much stronger when you look at the numbers he's put up against A-10 competition. Campbell is averaging 274.1 total yards a game, 246.6 passing yards and has a 154.2 QB efficiency rating in seven league games, figures which all lead the league.

Perhaps the most impressive portion of his game has been his uncanny accuracy. Campbell has completed 166 of his 262 attempts on the year (63.4 %). Since throwing his second of two interceptions vs. Northeastern in the final drive of the third quarter in the season's third game, Campbell has completed a remarkable 67 percent of his passes over the next 21 quarters (105of 157) since, with only two interceptions balanced against 11 TD passes.

His 274-yard outing vs. URI marked the end of four straight weeks in which he threw for better than 250 yards, a feat not accomplished by a Tribe quarterback since the 1990 season when 2004 W&M Hall of Fame Inductee Chris Hakel surpassed the 250-yard barrier five straight time between the season's sixth and 10th games

His command of the Tribe's attack is quantified by the fact that he averages completing passes to seven different receivers per game. This is in spite of the fact that he has one of the premier go-to players in the conference in All-American wideout Rich Musinski.

Not just a one-dimensional player, Campbell also is the squad's second-leading rusher from scrimmage on the season, gaining 369 yards on 55 attempts. His net rushing total on the season is reduced to 259 when yards lost on sacks are factored in (-110 yards on 17 sacks).

Overall, Campbell comes into Saturday's contest with Richmond, leading the A-10 in QB efficiency rating (149.7) and ranked second in passing yards per game (230.4), total offense (259.2 yards per game) and TD to INT ratio 2.9 to 1 (20 to 7), while his 20 touchdown passes ranks third. Campbell's QB efficiency ranking ranks seventh nationally and his 259.2 yards per game in total offense ranks 17th.

Campbell in a Nut Shell: The following is a brief look at what could be ahead for Campbell as far as W&M single-season records are concerned:

• With 21 more completions, he will move into

W&M's NCAA Ranking

| 2003 Statistics | | | | | | | | |
|-----------------|-----------------|--------------|-------------------------|--|--|--|--|--|
| | Category | Rank | Leader | | | | | |
| | Rushing Off. | 64 (147.6) | Ga. Southern (335.6) | | | | | |
| | Passing Off. | 35 (231.6) | SE Louisiana (315.7) | | | | | |
| | Total Off. | 45 (379.1) | San Diego (483.3) | | | | | |
| | Scoring Off. | 62 (25.3) | Southern (41.5) | | | | | |
| | Rushing Def. | 109 (217.3) | Monmouth (61.7) | | | | | |
| | Pass Def. | 85 (216.9) | Furman (119.0) | | | | | |
| | Total Def. | 113 (434.2) | Monmouth (232.2) | | | | | |
| | Scoring Def. | 97 (30.9) | Monmouth (8.2) | | | | | |
| | Net Punting | 18 (36.5) | Gardner-Webb (39.5) | | | | | |
| | Kickoff Returns | 100 (18.1) | Montana (30.0) | | | | | |
| | TO Margin | 70 (-0.11) | Wofford (+1.64) | | | | | |
| | Pass Eff. | 8 (148.68) | San Diego (169.53) | | | | | |
| | Pass. Eff. Def. | 115 (148.80) | Bethune-Cookman (91.91) | | | | | |
| | | | | | | | | |


W&M Individuals in the NCAA Top 25

| 2003 Rankings | | | | | | | |
|---------------------|---------------|------|--------|--|--|--|--|
| Passing Efficiency | Lang Campbell | 7th | 149.70 | | | | |
| Total Offense | Lang Campbell | 17th | 259.22 | | | | |
| Receptions Per Game | Rich Musinski | 15th | 6.33 | | | | |
| Rec. Yards Per Game | Rich Musinski | 20th | 90.22 | | | | |
| Punting | Mike Mesi | 16th | 41.33 | | | | |
| FG Per Game | Greg Kuehn | 10th | 1.33 | | | | |

National Polls Sports Network/CSTV

| Team | Record | Pts | Pvs |
|---|-------------|------------|----------|
| 1. McNeese State (28) | 8-1 | 1,005 | 1 |
| 1. McNeese State (80) | 9-1 | 2,236 | 1 |
| 2. Wofford (6) | 10-1 | 2,230 | 4 |
| 3. Delaware (1) | 10-1 | 2,003 | 6 |
| 4. Montana (3) | 9-2 | 1,929 | 5 |
| 5. Southern Illinois | 10-1 | 1,720 | 2 |
| 6. Colgate | 11-0 | 1,661 | 7 |
| 7. Massachusetts | 9-2 | 1,650 | 3 |
| 8. Northern Iowa | 9-2 9-2 | 1,630 | 11 |
| 9. Penn | 9-2 | 1,509 | 8 |
| 10. Western Kentucky | 8-3 | 1,439 | 9 |
| 11. Western Illinois | 8-3 | 1,404 | 10 |
| 12. Grambling State | 9-2 | 1,404 | 12 |
| 13. North Carolina A&T | 10-1 | 1,228 | 14 |
| 14. Florida Atlantic | 8-2 | 994 | 15 |
| 15. Bethune-Cookman | 8-2 | 980 | 16 |
| 16. Southern | 8-2 10-1 | 939 | 17 |
| 17. Northern Arizona | 8-3 | 876 | 18 |
| 18. Villanova | 7-3 | 663 | 13 |
| 19. Jacksonville State | 7-3 | 537 | 21 |
| 20. Northern Colorado | 8-2 | 431 | 21 |
| 20. Northeastern | 8-2 7-4 | 431 380 | 22 |
| | 7-4 | 295 | 23 24 |
| Georgia Southern Maine | | | NR |
| | 7-4 | 268 | |
| 24. Idaho State | 7-4 | 208 | NR 10 |
| 25. Fordham | 8-3 | 197 | 19 |

TIDBITS



Lang Campbell has now thrown 20 touchdown passes on the season.

10th-place on completions list (10th-place currently held by Chris Garrity, 186 in 1981).

• Three more TD passes will move him into a third place tie (with two others, most recently Kenny Lambiotte in 1986).

• Currently ranks sixth all-time with a .634 completion percentage

• Vying to become the sixth W&M QB to win the league's efficiency title since W&M joined the conference 11 years ago.

More on Campbell: A W&M QB has earned allconference recognition of some kind in each of the past five seasons, and nine of the 11 years the College has been in the A-10 conference ... The Tribe's record for TD passes by a first-year starter is currently held by Kenny Lambiotte, who threw 23 in 11 games during the 1986 season.

Disappointment for Delmus: The Tribe's 38-28 win over New Hampshire was tempered by an injury to standout redshirt freshman Delmus Coley. Coley most likely ended his season after injuring his knee on what was the game's most decisive play. With the Tribe clinging to a 31-28 lead late in the fourth quarter, the College was faced with a fourth and inches at the New Hampshire 45-yard line and called Coley's number on a toss sweep. Coley rose to the challenge and shrugged off a would-be tackler behind the line of scrimmage and exploded down the left sideline for a game-breaking 43-yard run to the UNH one-yard line. Coley was injured when he was hit on his planted knee while carrying another defender towards the goal line.

The play moved Coley over the 100-yard rushing mark on the game, his third straight, as he ended with a game-high 122 yards on 22 carries.

Coley had stepped up into the featured role after an injury to junior starting tailback Jon Smith (high ankle sprain) three games ago vs. URI. The diminutive Virginia Beach native has hitched the Tribe's rushing attack to his 5-9, 195-pound frame over that span and has run for 359 yards on 68 carries (5.3 yards per carry).

With Smith in street clothes, and Hargrove hobbled, Coley was the featured back vs. Hofstra on an afternoon which saw the Tribe determined to establish a ground game. Sixty minutes and a career-high 25 carries later, Coley proved to be more than equal to the heavy load, as he ended the day with 133 yards and a pair of scores.

This performance came on the heels of a 24-carry, 104-yard effort vs. URI. His 24 carries vs. the Rams was more than twice the number of carries that any W&M back this season had carried the ball in any one game (Jon Smith 11, two times, last coming vs. JMU). Prior to the game with the Rams, Smith had been the last Tribe running back to go over the 100-yard mark, when he rushed for 192 yards vs. JMU in the 10th game of the 2002 season (seven games prior to the URI contest).

Despite the injury, Coley will likely still

Pronounciation Guide Levern Belin - BEE-lin Greg Kuehn - KEEN Wayne Lineburg - Lin-uh-burg Andy Lovorn - LOW-vorn Marc Matthie - MATH-ee Mike Mesi - ME-see Rich Musinski - Mu-shin-skee Chris Ndubueze - N-do-bwee-zee Jordan Troester - TRO-ster Matthew Witham - WITH-um

TIDBITS



Running back Trevor McLaurin was named the Atlantic 10's Rookie of the Week after scoring three touchdowns against New Hampshire in the 38-28 Tribe victory.

end the season as the College's leader in rushing yards (488) and attempts (101). If he does finish the season as the College's leading rusher, he will become just the fourth freshman to lead the team in rushing in Laycock's 24 seasons as the head coach (joining Robert Green, 1988, Derek Fitzgerald, 1993 and Jon Smith, 2001).

Standing In: The Tribe's offense established a season best 544 total yards vs. UNH, including a season best 268 rushing yards. While this output is impressive on its own merit, the production is made even more impressive in light of the fact that the team's offense was without the services of Musinski for the final three quarters, and two other starters and a key reserve (WR Danny Wade, TB Jon Smith and TB Steven Hargrove). The quartet combined for 1,439 yards of total offense on the season (better than 42 percent of the team's total output).

The Tribe didn't miss a beat, due to the standout play of **Lang Campbell** and **Delmus Coley**. Also making major contributions were

TB **Trevor McLaurin** (three TDs, 36 rushing yards and 11 yards receiving) and WR **John Pitts**, who set a career-highs in catches (five) and yards (79), and TE Matt Trinkle (three catches for 36 yards).

Matching McLaurin's: W&M's pair of identical twins, Travis and Trevor McLaurin, have been making significant contributions to the Tribe's cause this seaoson. Travis, a linebacker, has been one of the league's leading tacklers (ranking fifth with an average of 11.6 tackles per game), while Trevor earned the league's Rookie of the Week honors with his three-TD performance vs. UNH. Travis earned the league's Defensive Player of the Week honors after his 13-tackle afternoon vs. UMass.

Rushing On: After averaging only slightly better than 110.0 yards per game through the first six contests, the Tribe's offensive attack has slashed out 667 yards on the ground over the past three games (268 vs. UNH, 203 vs. URI and 196 vs. Hofstra). This effort, powered by Coley's emergence, has improved the team's rushing average from a season-worst 110.0 (coming into the URI game), to a seasonbest 148.0 yards per game.

Since coming into the league in 1993, the Tribe's worst single season rushing average was 135.3, set last season (1,487 yards over 11 games).

On the Rise: Going hand-in-hand with the increased run-production, the Tribe's total offense figures have also improved dramatically over the past three games. Coming off the loss to James Madison (10/25), the team was averaging just 332.5 yards a game in total offense, a figure which was about 70 yards off the average Laycock's team's have posted in the same span (403.4 yards over 114 games since joining the conference in 1993).

In the three games since JMU, the College has improved its total offense average to 379.6 yards per game, an amazing 47-yard improvement. For the record, the Tribe's worst output of total yards since joining the conference is 357.5 (set in 1995).

If Campbell and the Tribe's passing attack can maintain its current average of 231.6 yards per game, it will mark the eighth-straight year that the College has averaged better then 210 yards per game in the air. The last time the College didn't average better than 210 yards passing over a season was in 1995 (160.5 yards per game).

Wave That Flag: Discipline is certainly one trademark of Laycock's program, and this season is no different as the College currently is tops in the league with the fewest penalties (46) and penalty yards (42.1 yards per game – 379 penalty yards).

In fact, the Tribe has 16 fewer penalties and 79 less yards than the next closest league opponent (Richmond, 62 for 458 yards.

Two the Point: William and Mary has converted four two-point conversions in five attempts on the season, the top mark in the league. The team's only miss on the year came vs. Northeastern, when a misfired extra-point snap resulted in a failed scramble by Lang Campbell.

Conversion Conversation: Despite suffering a very uncharacteristic pair of turnovers in the redzone vs. UNH, the College still converted three of its five chances inside the Wildcat's 20-yards line into decisive scores (two TDs, FG). The afternoon moved the College's red zone conversion percentage to a very respectable .800 on the season (24 of its 30 red zone chances; 15 TDs, nine FGs).

On the Mark: Going hand-in-hand with the College's success in the red zone has been the

TIDBITS

accuracy and strength of Tribe kicker **Greg Kuehn** right leg. Kuehn has made 12 of 17 field goals and all 22 of his PAT attempts. He leads the league, and is 10th nationally, in field goals per game (1.33). Kuehn leads the Tribe, and is seventh in the league in scoring by averaging 6.44 points per game (58 total).

When looking at the place kicking position for the College, there is certainly a legacy of success under Jimmye Laycock. In the previous 10 seasons the College has spent in the A10, a Tribe kicker has earned all-conference honors of some variety in six of those years. Steve Christie (1989) and Brett Sterba (1999) have earned All-America recognition at the position in recent years.

Just 20 games into his collegiate career, Kuehn's accomplishments already rank him amongst the College's best at his position, as he has converted 26 of his 38 career attempts (.684). With one games still remaining in his sophomore season, Kuehn's 26 FGs trails only Brett Sterba's 28 (between 1998-99) for the most by a Tribe kicker in his first two seasons as the starting kicker. Percentage wise, his 68.4 percent success rate would be third, behind Brian Morris (21 of 27, 77.7 percent, 1982-83) and Sterba (29 of 38, 76.3 percent).


A current NFL kicker with San Diego, Christie holds the Tribe's school record for career field goals with 57, acccumulated between the 1986 and 1989 seasons. Only two other players have kicked for all four seasons in a Tribe uniform; Brian Shallcross (1995-97) and Brian Morris (1982-85).

Senior Citizen: After spending the better part of the last three seasons as a reserve, senior fullback Nick Rogers has started every game at fullback, making major contributions as a standout lead blocker and steady performer when his own number is called. Perhaps the team's most improved player, Rogers has proven to be one of the squad's most consistent ball carriers. He is currently third on the team in rushing yardage (236) and leads the team in yards per carry (5.0).

Putting his season accomplishments into perspective, coming into the year Rogers had a career rushing total of just 377 yards over 23 career games. He has already eclipsed his 11-game rushing total from a season ago (161 yards on 23 attempts) with one game remaining.

Wade Out: Much like Rogers, wideout Danny Wade had saved his best performance for last, as he was having a career year through the first eight games in his senior season. Unfortunately for the College, Wade's career is over, more-thanlikely, after he re-injured his shoulder on a diving reception in the team's Homecoming win over Hofstra. Fittingly, the catch went for 22 yards and a first down.

Currently, Wade is second on the team in



Sophomore placekicker Greg Kuehn leads the league in field goals per game (1.33).

both receptions (29) and receiving yards (322). Both figures stand as career-highs for the Martinsville, VA native.

Wade hads been especially effective over the past four weeks, as he has brought down 20 receptions for 220 yards. One week after establishing a career-high both in catches and yards at fourth-ranked Delaware (seven receptions for 78 yards), Wade broke both marks against the seventh-ranked Minutemen by turning in an eight catch, 80-yard afternoon.

Coming into this year, Wade's career-best for receptions and yards in a season was 24 for 279 yards (set last year).

Talented Mr. Thompson: One player who the Tribe's coaching staff will look to step up into the void left by the injury to Wade will be athletic junior receiver Dominique Thompson. Thompson displayed his big-play ability on the team's first scoring play vs. Hofstra, as he reeled in a career long 51-yard TD spiral from Campbell, easily out striding the Pride's defensive back to the ball and end zone.

While the Durham, NC native has only four catches on the year, to this point, two have gone for scores (as he also pulled down an acrobatic eight-yard scoring catch in the College's home loss to James Madison.

An explosive athlete, with an outstanding burst off the line of scrimmage, Thompson is also one of the team's best special team's players. In addition to his TD catch, vs. the Pride, Thompson also contributed four special team's tackles. This came one week removed from his sparkling hustle play on punt coverage vs. URI, when he ran down a 61-yard rocket off the foot of Tribe punter Mike Mesi and downed it on the Rams one-yard line, pinning URI against its own goal line with less than five minutes to play and the College clinging to a six-point lead.

Putting the Pressure On: The W&M defense recorded four five sacks and four other tackles for loss against Hofstra, continuing the team's trend of pressuring opponent signal callers. Leading the way, once again, was sophomore defensive end **Adam O'Connor**. The Greensboro, NC native made six tackles against the Dukes, including two-and-a-half sacks.

For the season, O'Connor ranks third the league with six sacks, and his 12.0 TFLs is fourthbest in the conference. He has also contributed an amazing 23 quarterback hurries, by far the top mark on the squad. His six sacks, through just eight games, is already the highest single-season total for a Tribe player since former standout Luke Cullinane recorded also recorded six in his senior season of 1997. Cullinane is also the last player to turn in more than six sacks on a year, as he established the school-record for sacks in a single season with 12 in 1996.

Specializing: Tribe junior punter **Mike Mesi** is proving to be one of the team's most consistent performers on the season. The junior punter currently is second in the conference and 16th in the nation with a 41.33 yards per attempt average.

An outstanding all-around athlete, Mesi, who came to the College as a quarterback, combines a strong leg with uncanny accuracy, as he has pinched the ball inside the opponent's 20yard line 13 times this season.

William and Mary Football GAME-BY-GAME RESULTS

WMU 56, W&M 24

KALAMAZOO, MI (9/6/03) -- Chad Munson threw for 450 yards and six touchdowns as the Broncos spoiled **Lang Campbell**'s debut as W&M's starting quarterback in a 56-24 win.

Campbell played well for W&M, completing 18 of 31 passes for 181 yards and three scores, including two to **Steven Hargrove**. **Rich Musinski** had eight catches for 101 yards, leaving him six short of tying Jerry Rice's I-AA record for 100-yard games in a career.

Defensively, the Tribe was led by linebackers **Paul Carpenter** and **Travis McLaurin**, who each had 14 tackles on the evening. Senior corner **Billy Parker** had a 27-yard fumble return and linebacker **Chris Outlaw** contributed a 68-yard interception return for the Tribe defense.

Fullback **Nick Rogers** had a one-yard TD catch for the Tribe, while sophomore kicker **Greg Kuehn** nailed a 33-yard field goal and converted all three of his PAT attempts.

| Willi | am and Ma | ry | 1 14 | 2 0 | 3 7 | 4 3 | Final 24 | |
|--|--------------------------|------------------------|-----------------|---------------|---------------|---------------|-------------|----------|
| West | ern Michig | an | 7 | 28 | 7 | 14 | 56 | |
| Scor | ing Summ | ary | | | | | | |
| Qtr | Team | Score | | | | | | Time |
| 1st | W&M | Hargrove (Kuehn k | | | rom | Carr | npbell | 5:41 |
| | WMU | Jennings (Menching) | 61 p | ass fr | om | Mun | son | 4:46 |
| | W&M | Hargrove | $\frac{1}{8}$ n | ass fro | om (| lamr | obell | 2:28 |
| 2nd | WMU | Reed 1 rt (Menchin | ın | | | | | 12:43 |
| | WMU | Mosley 7 (Menchin | / pas | s from | n Mu | insoi | n | 7:33 |
| | WMU | Devree 1 | 1 pa | ss froi | n M | unsc | on | 4:55 |
| | WMU | (Menchin Jennings | 17 p | ass fr | om | Mun | son | 2:10 |
| 3rd | W&M | (Menchin Rogers 1 | pass | from | Car | npbe | ell | 6:52 |
| | WMU | (Kuehn k Thomas | 44 pa | ass fro | om N | Auns | on | 1:00 |
| 4th | WMU | (Menchin Walker 8 | pass | s from | Mu | insor | ı | 11:26 |
| | W&M | (Menchin FG Kueh | | | | | | 5:01 |
| | | | | | | | | 2:40 |
| | WMU | Marks 5 (Menchin | | kick) | | | | 2:40 |
| | | | | V&M | | | WM | J |
| | Downs | | 2 | | | | 26 | |
| | es - Yards | | | 2-158 | | | 31-14 | |
| | Cmp-Int | | | 2-19-1 | l | | 39-27 | -1 |
| | Yards | | | 91 | | | 489 | |
| | Offense | | 3 | 49 | | | 638 | |
| | Plays | | 7 | 4 | | | 70 | |
| | oles - Lost | | 1 | -0 | | | 4-2 | |
| | Down Conv | | 7 | -17 | | | 8-12 | |
| Pena | lties - Yards | 3 | | -26 | | | 10-67 | |
| | s by - Yards | | | -16 | | | 4-21 | |
| Time Rush | of Possess | ion | 3 | 2:34 | | | 27:26 | |
| | M: Hargrov | e 10-58 S | mith | 11-5 | 1 C | olev | 7-19 C | mphell |
| | Musinski | | | | | | | |
| ŴŃ | U: Reed 18 ings 1-8. | 8-86, Marl | cs 5- | 32, M | luns | on 6 | -14, Dra | ich 1-9, |
| Passi | | | | | | | | |
| W& | M: Campbe | 11 18-31-1 | 191 | (3 TF |)). I | awre | ence 1-1 | 10. |
| | U: Munson | | | | | | | |
| | iving | | (| | | | | |
| W&M: Musinski 8-101, Hargrove 3-41 (2 TD), Wade 2-19, | | | | | | | | |
| Smit | h 2-15, Col U: Thomas | ey 2-5, Tri | nkle | 1-9, F | loge | ers 1- | ·1. | |
| WM | U: Thomas | 5-139 (TI | J), N | tosley | 4-5 | 06 (T | D), Che | stnut 4- |
| | ennings 3- | | | | | | כ), Walk | er 3-22 |
| | , Reed 2-49 | , Johnson | 2-7, | Kiner | 1-1 | 1. | | |
| Defe | | | ET - | a a la c | Car | | | 7 anala) |
| Bobo | M: McLau | 3 (FR), Ou | | | | pente | er 14 (Fi | , sack), |
| Atte | ndance: 25 | ,310 | | | | | | |
| | | | | | | | | |

W&M 34, VMI, 24

LEXINGTON, VA (9/13/03) -- Redshirt freshman **Matt Trinkle** caught his first career touchdown pass with 9:20 remaining in the fourth quarter to break a 24-24 tie, and William and Mary held on for a 34-24 victory over VMI before a crowd of 7,125 at Alumni Memorial Field.

The Tribe (1-1, 0-0) captured its 18th consecutive victory over the Keydets, though VMI gave W&M quite a test in the 60th-straight meeting between the squads.

Quarterback Lang Campbell tossed three touchdown passes, while linebacker Travis McLaurin paced the defense with a 28-yard fumble return for a touchdown and a blocked field goal. Also, defensive end Adam O'Connor had two tackles for loss, a sack, a forced fumble and a fumble recovery in his first career start.

Steven Hargrove, who came in as the Atlantic 10's leader in all-purpose yards, caught his third touchdown pass of the season and racked up 146 all-purpose yards to remain tops in the conference.

| Wil | liam and M | arv | 1 3 | 2 7 | 3 14 | 4 0 | Final 34 | |
|-----------|--|-----------------------|----------------|-------------|----------------|--------------------|----------------|-------------|
| VM | | | Ő | | | | 24 | |
| Sco | ring Summ | arv | | | | | | |
| Qtr | · Team | Šcore | | | | | | Time |
| 1st | | FG Kue | | | | | | 0:00 |
| 2nd | VMI | Mizzer : | | | | | | 10:06 |
| | | (Sharpe | | | | | | |
| | VMI | FG Sha | | | ~ | | | 5:14 |
| | W&M | Wade 10 |) pass | from | Can | npbe | 11 | 2:00 |
| 3rd | W&M | (Kuehn McLaur | | | la ra | harm | | 14:20 |
| 510 | w alvi | (Kuehn | | | ie ie | lui II | | 14.20 |
| | VMI | Mizzer | | | | | | 12:30 |
| | v IVII | (Sharpe | | | | | | 12.50 |
| | W&M | Hargrov | | | rom | Cam | phell | 8.10 |
| | | (Kuehn | kick) | pubb I | | cum | poon | 0.10 |
| 4th | VMI | Wilson | 11 rui | 1 | | | | 13:35 |
| | | (Sharpe | kick) | | | | | |
| | W&M | Trinkle | 2 pass | s fron | ı Car | npbe | ell | 9:20 |
| | | (Kuehn | kick) | | | | | |
| | W&M | FG Kue | hn 47 | | | | | 2:05 |
| | | | | | | | | |
| | (D | | | V&M | | | VMI | |
| | t Downs shes - Yards | | 1. | 4 1-139 | | | 19 | 1 |
| | -Cmp-Int | | | 4-12- | | | 41-14 27-14 | 1 |
| | s Yards | | | 4-12- 67 | 2 | | 219 | -1 |
| | al Offense | | 3 | 06 | | | 360 | |
| | al Plays | | 6 | 5 | | | 68 | |
| Fun | nbles - Lost | | 1. | 0 | | | 4-2 | |
| | Down Conv | | 5 | -16 -54 | | | 4-12 | |
| Pen | alties - Yard | s | 7 | -54 | | | 4-27 | |
| Sac | ks by - Yard | s | 3 | -26 | | | 4-31 | |
| | ne of Posses | sion | 3 | 2:18 | | | 27:42 | |
| Rus | shing | 11 15 50 | a 1 | | . n | | 1.0.0.0 | |
| w a | M: Campb Hargrove 5- | ell 17-52, | Cole | y 4-2 | 8, RC | ogers | 4-26, 8 | mith 9- |
| 21, VM | II: Mizzer 2 | 13, 1012 2120(2 T) | (-3). D) 6. | nallin | ~ 6) | | roon 5 C | TM 1 |
| | Vilson 7-(-1 | | <i>D</i>), S | nemi | g 0-2 | . 4 , U | 10eii 3-2 | ., 1 IVI 1- |
| | sing | - ,- | | | | | | |
| | M: Campb | ell 12-24-2 | 2 167 | (3 TI |)) | | | |
| | VMI: Wilson 14-27-1 219. | | | | | | | |
| | Receiving | | | | | | | |
| Wð | W&M: Musinski 4-53, Hargrove 3-63 (TD), Wade 2-13 (TD), | | | | | | | |
| | Pitts 1-27, Smith 1-9, Trinkle 1-2 (TD). | | | | | | | |
| | VMI: Burden 3-77, Snelling 3-36, Carlson 3-33, Price 2-42, | | | | | | | |
| | Mizzer 2-19, Fox 1-12. Defense | | | | | | | |
| | M: Bobo 8 | Nickell 6 | (cacl | | wie 6 | (3 T | FILO | Connor |
| 50 | 2 TFL, FF, F | R sack) | McL a | urin | 3 (FF | 2 TI | hlock | ed FG) |
| | ker 2 (INT) | it, suck), | | | 5 (11 | ·, 11 | , 010CK | cu i O), |
| | endance: 7. | 125 | | | | | | |
| 1 | | - | | | | | | |
| | | | | | | | | |
| 1 | | | | | | | | |

No. 4 NU 48, W&M 14

BOSTON, MA (9/20/03) - Just days after Hurricane Isabel affected life in and around the Williamsburg area, the W&M football squad ran into another power, this time in the force of No. 4 Northeastern. The Huskies broke open a close game in the third quarter and pulled away for a 48-14 win over the Tribe.

W&M (1-2, 0-1) spotted NU a 3-0 lead but took the lead when junior quarterback **Lang Campbell** connected with senior All-America candidate **Rich Musinski** on a 25-yard touchdown pass with just over eight minutes remaining in the first quarter.

W&M closed a 17-6 halftime margin to within three points at 17-14 in the third quarter on a TD pass from Campbell to **Danny Wade**. That's when Northeastern (4-0, 1-0) did its own imitation of Hurricane Isabel, as the Huskies scored on a seven-yard run by Anthony Riley, and added a safety and two more touchdown runs in the third quarter to take a 41-14 lead into the final stanza.

| | | | 1 | 2 | 3 | 4 | Final | | |
|--|--|---------------------|---------------|-------|--------|-------|--------------|----------|--|
| William and Mary 6 0 8 0 14 | | | | | | | | | |
| | heastern | | 10 | 7 | 24 | 7 | 48 | | |
| | Scoring Summary | | | | | | | | |
| Qtr | Team | Score | | | | | | Time | |
| 1st | NU | FG Kes | | | | ~ | | 12:56 | |
| | W&M | Musins | | ass f | rom | Cam | ipbell | 8:16 | |
| | NU | (Kuehn Gale 2 | | | | | | 0:42 | |
| | NU | (Kesic | | | | | | 0.42 | |
| 2nd | NU | Harris 4 | | | | | | 5:57 | |
| 2.114 | 110 | (Kesic | | | | | | 0.07 | |
| 3rd | W&M | Wade 9 | | om | Cam | obell | l | 10:54 | |
| | | (Campl | sell run |) | | | | | |
| | NU | Riley 7 | run | | | | | 8:19 | |
| | | (Kesic | | | | | | | |
| | NU | Team s | | | | | | 6:35 | |
| | NU | Harris | | | | | | 3:36 | |
| | | (Mitche | |) | | | | 0.10 | |
| | NU | Hopkin | | | | | | 0:12 | |
| 4th | NU | (Kesic I | | | | | | 8:53 | |
| 401 | NU | Gyles 7 (Kesic I | | | | | | 0.55 | |
| | | (Incole) | KICK) | | | | | | |
| | | | w | &M | | | UD | | |
| First | Downs | | 17 | | | | 26 | | |
| Rush | es - Yards | | 29 | -106 | 5 | | 65-36 | 6 | |
| | Cmp-Int | | 25 | -13- | 2 | | 15-8- | 0 | |
| | Yards | | 17 | | | | 147 | | |
| | Offense | | 28 | | | | 513 | | |
| | Plays | | 54 | | | | 80 | | |
| | bles - Lost | | 4-3 | | | | 0-0 | | |
| | Down Conv | | | | | | 8-14 | | |
| | lties - Yard s by - Yard | | | | | | 10-85 1-4 | | |
| | of Possess | | 2-14 22:55 | | | 37:05 | | | |
| Rust | | 51011 | 22 | .55 | | | 57.05 | | |
| | M: Coley 9 | 9-70 Har | orove 4 | 5-37 | Rog | ers | 4-15 M | cLaurin | |
| 3-3. | Campbell 4 | -3 (2 PT) | , Parro | tt 1- | 1. Mi | isins | ski 2-(-1 |). | |
| NU: | Harris 14- | 123, Gyle | es 12-8. | 3, Ti | m Ga | ale 1 | 5-81, R | iley 10- | |
| 41, F | rench 3-14, | Hopkins | 2-9, Mi | tche | 11 1-9 | , Bra | dy 5-4, J | Johnson | |
| 1-4, ' | TEAM 2-(- | | | | | | | | |
| Pass | | | | | | | | | |
| W& | M: Campb | ell 13-23- | 2 175 (| [2 TI |), L | awre | ence 0-2- | -0 0. | |
| NU: Brady 7-14-0 142, Cassidy 1-1-0 5. | | | | | | | | | |
| | Receiving | | | | | | | | |
| | W&M: Wade 5-66 (TD), Musinski 2-50 (TD), Pitts 2-35, Coley 2-5, Bratton 1-10, Z. Smith 1-9. | | | | | | | | |
| NU- | 2-5, Bratton 1-10, Z. Smith 1-9. NU: Mitchell 4-81, Riley 1-30, Parks 1-16, Harris 1-15, Gyles | | | | | | | | |
| 1-5. | | | | | | | | | |
| Defe | nse | | | | | | | | |
| | M: Bobo | 12, Outla | w 11, | Carr | oente | r 11 | , McLau | urin 10, | |
| | oueze 8, M | | | | | | | | |
| | ndance: 4, | | | | - | | | | |
| | | | | | | | | | |

William and Mary Football GAME-BY-GAME RESULTS

No. 4 UD 41, W&M 27

NEWARK, DE (10/4/03) - Traditionally, football contests between William and Mary and Delaware are fast-paced, high-scoring affairs that leave the fans of both squads on the edge of their seats. This year's game at Delaware Stadium was no different, as the two squads combined for over 800 yards of total offense, but in the end, the Blue Hens were too much for the Tribe, as No. 4 Delaware prevailed 41-27 before a crowd of 20,485 fans under the lights.

Tribe junior quarterback Lang Campbell had an outstanding game in his fourth career start, completing 27 of 37 passes for 278 yards, all career-highs, plus three touchdowns. On the receiving end of nine of those passes was senior wideout **Rich Musinski**, who finished with 109 yards and three touchdowns. Musinski went over the 100yard mark for the 18th time in his career, leaving him five short of tying Jerry Rice's I-AA record.

The Tribe (1-3, 0-2) hung in throughout the game but could not battle back to even the score, as the Blue Hens moved to 5-0 on the season.

| | | | 1 | 2 | 3 | 4 | Final | | |
|--|--|-------------------------------|------------------|----------------|------|--------|---------------|----------------------|--|
| | am and Ma | ry | 0 | 10 | 7 | 10 | 27 | | |
| Dela | | | 14 | 14 | 6 | 7 | 41 | | |
| Scoring Summary | | | | | | | | | |
| 1st | Team UD | Score | 22 | maaa f | | Hall | | Time 12:49 | |
| TSU | UD | Crescio | | | rom | пан | | 12:49 | |
| (Shushman kick) UD Bleymaier 8 run 1:31 | | | | | | | | | |
| | | (Shushi | nan ki | ck) | | | | | |
| 2nd | W&M | Musins (Kuehn | | ass fro | m C | amp | bell | 13:51 | |
| | UD | Jenkins (Shushi | | ck) | | | | 9:05 | |
| | UD | Hall 15 (Shushi | run | , | | | | 0:49 | |
| | W&M | FG Kue | | | | | | 0:00 | |
| 3rd | W&M | Musins | ki 18 p | | om | Cam | pbell | 12:13 | |
| | UD | (Kuehn Bennett (run fai | t 1 run | | | | | 5:08 | |
| 4th | W&M | FG Kue | | | | | | 14:12 | |
| | UD | Jenkins | | | | | | 13:17 | |
| | | (Shushi | nan ki | | | | | | |
| | W&M | Musins | | ass fro | m C | amp | bell | 8:21 | |
| | | (Kuehn | KICK) | | | | | | |
| | | | v | V&M | | | UD | | |
| First | Downs | | 2 | | | | 20 | | |
| | es - Yards | | 3 | 3-96 | | | 50-20 | 1 | |
| | Cmp-Int | | 37-27-0 | | | | 19-11 | -0 | |
| | Yards | | | | | | 236 | | |
| | Offense | | 374 437 | | | | | | |
| | Plays | | 70 69 6-3 3-1 | | | | | | |
| | bles - Lost Down Conv | | | | | | | | |
| | lties - Yards | | | -55 | | | 8-16 6-45 | | |
| | s by - Yards | | | -0 | | | | | |
| | of Possess | | | 9:47 | | | 30:13 | | |
| Rush | ning M: Rogers | 0.48 Ca | mphali | 1 1 3 1 | 7 0 | olav | л 1л н | ararova | |
| | Smith 5-8. | <i>J</i> - 4 0, Ca | mpoen | 115-1 | 7, C | oley | -, -, | argiove | |
| | Jenkins 18 | -71 (2 TI | D), Be | nnett | 17-0 | 56 (T | D), Hal | 1 11-57 | |
| | , Bleymaie | | | | | | ,,, | | |
| Pass | ing | | | | | | | | |
| | M: Campbe | | | | | 0 | | | |
| | Hall 11-18- iving | 0 230 (1 | D), L(| лıg 0- | 1-0 | 0. | | | |
| | Receiving W&M: Musinski 9-109 (3 TD), Wade 7-78, Pitts 4-38, Smith | | | | | | | | |
| | 2-16, Hargrove 2-15, Bratton 1-10, Rogers 1-6, Thompson 1- | | | | | | | | |
| 6. | 6. | | | | | | | | |
| NU: Cres | NU: Ingram 3-97, Bleymaier 2-48, Long 2-7, O'Neill 1-32, Crescione 1-23, Boler 1-19, Thomas 1-10. | | | | | | | | |
| Defe | Defense | | | | | | | | |
| W&l | M: McLaur aw 6 (FF), 0 | in 12, Ca Conno | rpente | r 11, L TL) | .ewi | s 6, E | Bobo 6 (I | F, FR), | |
| | ndance: 20 | | (11 | <i>ш</i>). | | | | | |
| Antonianico, 20,703 | | | | | | | | | |

No. 7 UMass 24, W&M 14

WILLIAMSBURG, VA (10/11/03) - Entering the fourth quarter facing a 17-0 deficit, William and Mary forced a pair of turnovers and converted them into two touchdowns, but the Tribe comeback fell short, as W&M fell to UMass, 24-14, in its home opener at Zable Stadium.

W&M got on the scoreboard when quarterback Lang Campbell hit Steven Hargrove for a 51-yard score to make the margin 17-7 in favor of the Minutemen. That score came immediately after a fumble recovery by the Tribe. On the next UMass possession, sophomore linebacker Travis McLaurin intercepted a Jeff Krohn pass, setting up a touchdown run by senior Nick Rogers to close the gap to 17-14.

However, W&M (1-4, 0-3) could not take the lead, as UMass scored another TD and later picked off a Campbell pass in the end zone to ensure the victory, as the Minutemen improved to 4-0 in league play this season.

Campbell threw for 265 yards in the losing effort for W&M, while McLaurin and fellow linebacker Paul Carpenter combined for 32 tackles. The Tribe recovered two fumbles and picked off two passes on the afternoon.

| | sachusetts | | 1 10 | 2 0 0 | 3 7 | 7 | Final 24 14 | | | | | |
|-------|---|--------------------------------|----------|--------------------|-----------------------|-------------|--------------------------|-----------|--|--|--|--|
| | am and Ma | | 0 | 0 | 0 | 14 | 14 | | | | | |
| Otr | Team | Score | | | | | | Time | | | | |
| 1st | UMass | Demers (Torres l | | | | | | 10:17 | | | | |
| 3rd | UMass UMass | FG Torr Demers | es 29 | | | | 2:28 8:00 | | | | | |
| 4th | W&M | (Torres l Hargrov | kick) | ass fr | om | Cam | pbell | 14:38 | | | | |
| | W&M | | - | 7:57 | | | | | | | | |
| | UMass | (Kuehn Stewart | | ss froi | m K | Irohn | L | 4:23 | | | | |
| End | W&M UMa | | | | | | | | | | | |
| | First Downs 26 17 Rushes - Yards 23-48 53-2 | | | | | | | | | | | |
| | es - Yards | | | | | | 53-24 | | | | | |
| Att-C | Cmp-Int Yards | | 32 26 | -23-2 | 5 | | 29-23 242 | -1 | | | | |
| | Offense | | 20 31 | | | | 242 488 | | | | | |
| | Plays | | 52 | | | | | | | | | |
| | bles - Lost | | 3- | | | | | 85 3-2 | | | | |
| | Down Conv | | 4- | | 8-19 | | | | | | | |
| | lties - Yard | | | 60 | | | | 11-95 | | | | |
| Sack | s by - Yards | 5 | 0- | | 1-7 | | | | | | | |
| | of Possess | | | :06 | | | | | | | | |
| Rusł | ning | | | | | | | | | | | |
| W& | M: Rogers | s 6-31 (T | D), C | Campl | bell | 5-1 | 2, Smit | h 4-11, | | | | |
| | rove 2-1, C | | | | | | | | | | | |
| UMa | ass: Demer | s 26-171 | (2 TD |), Bay | ylar | k 21 | -77, Kro | hn 3-8, | | | | |
| | 2-(-4), Jimn | nie Howa | :d 1-(- | 6). | | | | | | | | |
| Pass | | | | | | | | | | | | |
| | M: Campbe | | | | | | | | | | | |
| | ss: Krohn | 23-32-2 24 | 42 (TI | J). | | | | | | | | |
| | ving | 00 11- | ~ | 01.07 | | D :4 | 2 50 1 | r | | | | |
| 2 20 | M: Wade 8 | -80, Hargr | ove 5- | ·91 (1 | D), | Pitts | 3-30, M | IUSINSKI | | | | |
| 3-30, | , Coley 2-7. Stewart 5-5 | , Rogers 1 52 (TD) Γ | -3, LU | sug I | -2. | ooh! | - 272 | Howard | | | | |
| 3 30 | Demers 3- | $\frac{1}{26} (1D), E$ | ayıar | κ 4-22 6 Ι.c. | 2 , \mathbf{r} | r 2 0 | 0 Drive 1 | 5 | | | | |
| Defe | | 20, Owun | un 2-20 | 5, L0I | uo | u 2-9 | , Opic I | -5. | | | | |
| | M: Carpen | ter 19 (TF | I. FR | e) M | eL a | urin | 13 (TFI | sack) | | | | |
| Ndul | Sueze 10, H | Sobo 9. R | ilev 9 | (FF | FR | . 2 F | BU). P | arker 9. | | | | |
| | onnor 9 (TF | | -, / | (, | • | , | -,, - | | | | | |
| | ndance: 4,8 | | | | | | | | | | | |
| | , | | | | | | | | | | | |
| | | | | | | | | | | | | |
| | | | | | | | | | | | | |
| | | | | | | | | | | | | |
| | | | | | | | | | | | | |
| | | | | | | | | | | | | |
| | | | | | | | | | | | | |

JMU 24, W&M 17

WILLIAMSBURG, VA (10/18/03) - James Madison used a pair of big plays in the first half that resulted in two scores and controlled possession for a majority of the second half to hold off William and Mary, 24-17, before a crowd of 8,038 at Zable Stadium.

Despite the loss, it was an eventful day for the Tribe, as senior wideout **Rich Musinski** broke another school-record. This time, he passed Dave Conklin to become the school's all-time leader in receptions. Musinski finished the game with 10 catches for 137 yards.

The Tribe took an early lead on a field goal by sophomore **Greg Kuehn**, and after a Dukes score, Kuehn converted another kick to close the gap to 7-6. Then, JMU's Cortez Thompson ran a punt back 70 yards for a score, giving JMU a 14-6 advantage.

W&M (1-5, 0-4) tied the game up when junior wideout **Dominique Thompson** caught his first career TD pass early in the second quarter and quarterback **Lang Campbell** scrambled in for the two-point conversion. But JMU (4-3, 3-2) bounced back to score a TD late in the half for a 21-14 lead. Kuehn nailed another field goal on the last play of the half to make it 21-17, but the only scoring left to be done in the game was a 26-yard field goal by JMU's David Rabil late in the contest.

| James Madison William and M | lary | 1 14 6 | 2 7 11 | 3 0 0 | | Final 24 17 | | | | |
|--|-------------------|---------------|---------------------|--------------------|--------------|--------------------------|----------|--|--|--|
| Scoring Sum | | | | | | | - | | | |
| Qtr Team | Score | | | | | | Time | | | |
| 1st W&M | FG Ku | | | | | | 11:18 | | | |
| JMU | Banks | | | | | | 9:59 | | | |
| | (Rabil l | | | | | | | | | |
| W&M | FG Ku | | | | | | 7:45 | | | |
| JMU | Thomp | |) punt | retu | m | | 2:07 | | | |
| | (Rabil l | | | | | | | | | |
| 2nd W&M | Thomp | son 8 | pass fi | rom | Cam | pbell | 12:41 | | | |
| | (Campl | bell ru | sh) | | | | | | | |
| JMU | Fenner | 11 run | ่ | | | | 0:32 | | | |
| | (Rabil l | kick) | | | | | | | | |
| W&M | FG Ku | | | | | | 0:00 | | | |
| 4th JMU | FG Rat | | | | | | 1:07 | | | |
| iui viire | 10144 | | | | | | 1.07 | | | |
| | | v | V&M | | | JMU | | | | |
| First Downs | | 2 | | | | 20 | | | | |
| Rushes - Yards | | | 5-114 | | | 58-19 | 6 | | | |
| Att-Cmp-Int | | | 7-22-0 |) | | 9-8-0 | | | | |
| Pass Yards | | | 58 | , | 113 | | | | | |
| Total Offense | | | 72 | | 309 | | | | | |
| Total Plays | | 6 | | | 67 | | | | | |
| Fumbles - Los | t . | | -0 | | 2-1 | | | | | |
| 3rd Down Con | | | -13 | | | 5-12 | | | | |
| Penalties - Yar | | | -35 | | | 6-62 | | | | |
| Sacks by - Yar | | | -38 | | | 2-9 | | | | |
| Time of Posses | | | 6:13 | | | 33:47 | | | | |
| Rushing | 531011 | 2 | 0.15 | | | 55.47 | | | | |
| W&M: Smith | 11 41 Ca | mphal | 15 35 | Po | aare | 634 H | ararova | | | |
| 1-5, Coley 2-(- | | mpoer | 1 5-55 | , KO | gers | 0-54, 11 | argiove | | | |
| JMU: Banks 3 | 1). 22_138 (TT |)) Fer | nner 1 | 4-75 | (TT |)) Brand | ford 3 | | | |
| 15, LeZotte 9- | | <i>,</i> 1 Cl | mer I | -, J | (11 | , Dialis | 510IU 5- | | | |
| Passing | (-54). | | | | | | | | | |
| W&M: Camp | hell 22_27 | 0 258 | (TD) | | | | | | | |
| JMU: LeZotte | | | (1 D). | | | | | | | |
| Receiving | 0-9-0 113 | • | | | | | | | | |
| | ski 9_117 | Wada | 3-40 | Ro | oere | 3-38 C | olev 2 | | | |
| W&M: Musinski 9-117, Wade 3-40, Rogers 3-38, Coley 2- 15, Hargrove 2-11, Bratton 1-15, Smith 1-14, Thompson 1-8. | | | | | | | | | | |
| JMU: Banks 3-24, Tolley 2-24, Harrison 2-12, Boxley 8-53. | | | | | | | | | | |
| Defense | 27, 10HC | , 2-24 | , 11411 | 13011 | <u>~</u> -12 | , Donic | , 5-55. | | | |
| W&M: Carpe | nter 16 (E | E) M | J and | n 12 | (TE | I caele) | Millor | | | |
| 11 (TFL, FR), | Dendleton | 11 B | lobo 0 | $^{11}_{0}$ | Con | L, sack) | (acke) | | | |
| Shaw 4 (sack). | | п, п | 000 9 | , 0 | Con | 101 0 (2 | sacks), | | | |
| Attendance: 8.038 | | | | | | | | | | |
| Attenuance: o | ,030 | | | | | | | | | |

William and Mary Football GAME-BY-GAME RESULTS

W&M 37, URI 24

KINGSTON, RI (10/25/03) - A steady dose of offensive firepower and a key defensive touchdown late in the game led William and Mary past Rhode Island, 37-24, in Atlantic 10 Football action at Meade Stadium.

The win breaks a four-game losing streak for W&M, which improves to 2-5 on the season. Senior wideout **Rich Musinski** led the way by snagging a career-high 13 passes for 191 yards, going over the 100-yard mark for the 20th time in his career and keeping alive his pursuit of Jerry Rice's I-AA record of 23 career 100-yard games.

The victory was clinched late for the Tribe on a key defensive play late in the game. Trailing 30-17 after a field goal by Tribe sophomore **Greg Kuehn**, URI immediately got back into the game on a 97-yard kick return for a score with just over eight minutes left. After the Rams defense held, URI took to the field trailing by six points and trying to rally to stun the Tribe.

But URI's chances ended when the W&M defense scored its second touchdown of the season, as an option pitch by the Rams' quarterback went awry, and W&M sophomore defensive end Adam O'Connor fell on the ball for the score.

| ****** | | 1 2 3 4 Final | | | | | | | | | |
|--|--|---|---|--|--|--|--|--|--|--|--|
| Rhod | am and Ma le Island | 10 0 7 7 24 | | | | | | | | | |
| | ing Summa | | | | | | | | | | |
| | Team | Score | Time | | | | | | | | |
| 1st | URI | Green 36 run | 6:43 | | | | | | | | |
| | | (Laisle kick) | 4:19 | | | | | | | | |
| | W&M FG Kuehn 45 URI FG Laisle 35 | | | | | | | | | | |
| 2.1 | | | 0:17 | | | | | | | | |
| 2nd | W&M | Smith 20 pass from Campbell | 13:46 | | | | | | | | |
| | W&M | (Kuehn kick) FG Kuehn 24 | 6:26 | | | | | | | | |
| | | | 0:20 | | | | | | | | |
| | W&M Musinski 9 pass from Campbell (Kuehn kick) | | | | | | | | | | |
| 3rd | URI | Williams 29 run | 4:49 | | | | | | | | |
| Jiu | UKI | (Laisle kick) | 4.49 | | | | | | | | |
| | W&M | Musinski 11 pass from Campbell | 2:52 | | | | | | | | |
| | VV CCIVI | (Kuehn kick) | 2.32 | | | | | | | | |
| 4th | W&M | FG Kuehn 21 | 8:35 | | | | | | | | |
| τui | URI | Williams 93 kickoff return | 8:20 | | | | | | | | |
| | oni | (Laisle kick) | 0.20 | | | | | | | | |
| | W&M | O'Connor 0 fumble recovery | 3:38 | | | | | | | | |
| | W COM | (Kuehn kick) | 5.50 | | | | | | | | |
| | | (Hatelin hell) | | | | | | | | | |
| | | W&M URI | | | | | | | | | |
| First | Downs | 29 20 | | | | | | | | | |
| Rush | es - Yards | 48-203 49-2 | 59 | | | | | | | | |
| | Cmp-Int | 29-19-0 18-10 | | | | | | | | | |
| | | | | | | | | | | | |
| Pass | Yards | | - | | | | | | | | |
| | Yards Offense | 274 77 477 336 | | | | | | | | | |
| Total | Yards Offense | 274 77 | - | | | | | | | | |
| Total Total | Yards | 274 77 477 336 | | | | | | | | | |
| Total Total Fumb | Yards Offense Plays | 274 77 477 336 77 67 0-0 2-1 | | | | | | | | | |
| Total Total Fumb 3rd D Penal | Yards Offense Plays bles - Lost Down Conv. Ities - Yards | 274 77 477 336 77 67 0-0 2-1 6-14 6-14 8 11-74 3-24 | | | | | | | | | |
| Total Total Fumb 3rd D Penal | Yards Offense Plays bles - Lost Down Conv. Ities - Yards | 274 77 477 336 77 67 0-0 2-1 6-14 6-14 8 11-74 3-24 | | | | | | | | | |
| Total Total Fumb 3rd E Penal Sacks | Yards Offense Plays bles - Lost Down Conv. | $\begin{array}{cccccccccccccccccccccccccccccccccccc$ | | | | | | | | | |
| Total Total Fumb 3rd E Penal Sacks Time Rush | Yards Offense Plays bles - Lost Down Conv. Ities - Yards s by - Yards of Possess ing | $\begin{array}{cccccccccccccccccccccccccccccccccccc$ | 9 | | | | | | | | |
| Total Total Fumb 3rd E Penai Sacks Time Rush W&I | Yards Offense Plays bles - Lost Down Conv. lties - Yards s by - Yards of Possess ing M: Coley 2: | 274 77 477 336 77 67 0-0 2-1 . 6-14 6-14 s 11-74 3-24 s 2-21 2-10 ion 36:41 23:19 4-104, Rogers 7-35, Smith 9-34, Can | 9 | | | | | | | | |
| Total Total Fumb 3rd E Penai Sacks Time Rush W&I 26, W | Yards Offense Plays oles - Lost Jown Conv. Ities - Yards of Possess ing M: Coley 2: Vade 1-5, TI | 274 77 477 336 77 67 0-0 2-1 . 6-14 6-14 s 11-74 3-24 s 2-21 2-10 ion 36:41 23:19 4-104, Rogers 7-35, Smith 9-34, Can M 1-(-1). | 9 npbell 6- | | | | | | | | |
| Total Total Fumb 3rd E Penal Sack: Time Rush W&I 26, W URI: | Yards Offense Plays oles - Lost Jown Conv. Ities - Yards of Possess ing M: Coley 2. Vade 1-5, TI : Ham 22-9 | 274 77 477 336 77 67 0-0 2-1 . 6-14 6-14 s 11-74 3-24 s 2-21 2-10 ion 36:41 23:19 4-104, Rogers 7-35, Smith 9-34, Can | 9 npbell 6- | | | | | | | | |
| Total Total Fumb 3rd E Penal Sack: Time Rush W&I 26, W URI: Johns | Yards Offense Plays obles - Lost Down Conv. Ities - Yards of Possess: ing M: Coley 2. Vade 1-5, TJ : Ham 22-9 son 9-(-9) | 274 77 477 336 77 67 0-0 2-1 . 6-14 6-14 s 11-74 3-24 s 2-21 2-10 ion 36:41 23:19 4-104, Rogers 7-35, Smith 9-34, Can M 1-(-1). | 9 npbell 6- | | | | | | | | |
| Total Total Fumb 3rd E Penal Sacka Time Rush W&I 26, W URI: Johns Passi | Yards Offense Plays oles - Lost Down Conv. Ities - Yards of Possess ing M: Coley 2 Vade 1-5, TI : Ham 22-9 son 9-(-9) ing | 274 77 477 336 77 67 0-0 2-1 . 6-14 6-14 s 11-74 3-24 s 2-21 2-10 ion 36:41 23:19 4-104, Rogers 7-35, Smith 9-34, Can M 1-(-1). 77, Green 6-86 (TD), Williams 12-8 | 9 npbell 6- | | | | | | | | |
| Total Total Fumb 3rd E Penal Sacka Time Rush W&I 26, W URI: Johns Passi W&I | Yards Offense Plays oles - Lost Jown Conv. Ities - Vards of Possess ing M: Coley 2. Vade 1-5, TI : Ham 22-9 son 9-(-9) ing M: Campbe | 274 77 477 336 77 67 0-0 2-1 . 6-14 6-14 s 11-74 3-24 s 2-21 2-10 ion 36:41 23:19 4-104, Rogers 7-35, Smith 9-34, Can M 1-(-1). 97, Green 6-86 (TD), Williams 12-8 ell 19-29-0 274 (3 TD). | 9 npbell 6- | | | | | | | | |
| Total Total Fumb 3rd D Penai Sacka Time Rush W&I 26, W URI: Johns Passi W&I URI: | Yards Offense Plays oles - Lost Down Conv. Uties - Yards s by - Yards s by - Yards s by - Yards of Possess ing M: Coley 2. Vade 1-5, Tl : Ham 22-9 son 9-(-9) ng M: Campbe Johnson 10 | 274 77 477 336 77 67 0-0 2-1 . 6-14 6-14 s 11-74 3-24 s 2-21 2-10 ion 36:41 23:19 4-104, Rogers 7-35, Smith 9-34, Can M 1-(-1). 97, Green 6-86 (TD), Williams 12-8 ell 19-29-0 274 (3 TD). | 9 npbell 6- | | | | | | | | |
| Total Total Fumb 3rd E Penal Sacka Time Rush W&I 26, W URI: Johns Passi W&I URI: Rece | Yards Offense Plays bles - Lost Jown Conv. tites - Yards of Possess ing M: Coley 2. Vade 1-5, Tl : Ham 22-5 son 9-(-9) ing M: Campbe Johnson 11 iving | 274 77 477 336 77 67 0-0 2-1 . 6-14 6-14 s 11-74 3-24 s 2-21 2-10 ion 36:41 23:19 4-104, Rogers 7-35, Smith 9-34, Can M 1-(-1). 77, Green 6-86 (TD), Williams 12-8 ell 19-29-0 274 (3 TD). 0-18-2 77. |) 1pbell 6- 35 (TD), | | | | | | | | |
| Total Total Fumb 3rd E Penal Sacka Time Rush W&1 26, W URI: Johns Passi W&E URI: Rece W&1 | Yards Offense Plays oles - Lost Down Conv. tites - Yards of Possess sing M: Coley 2. Vade 1-5, TÌ : Ham 22-5 son 9-(-9) ng M: Campbe Johnson 10 iving M: Mi M: Musinsk | 274 77 477 336 77 67 0-0 2-1 . 6-14 6-14 s 11-74 3-24 s 2-21 2-10 ion 36:41 23:19 4-104, Rogers 7-35, Smith 9-34, Can M 1-(-1). 97, Green 6-86 (TD), Williams 12-8 ell 19-29-0 274 (3 TD). 0-18-2 77. si 13-191 (2 TD), Smith 2-36 (TD), B |) 1pbell 6- 35 (TD), | | | | | | | | |
| Total Total Fumi 3rd E Penai Sacka Time Rush W&I 26, W URI: Johns Passi W&I URI: Rece W &I 18, P | Yards Offense Plays oles - Lost Jown Conv. tiles - Yards of Possess ing W: Coley 2 Vade 1-5, TI Ham 22-5 son 9-(-9) ing W: Campbe Johnson II ving W: Musinski tits 1-15, C | 274 77 477 336 77 67 0-0 2-1 . 6-14 6-14 s 11-74 3-24 s 2-21 2-10 ion 36:41 23:19 4-104, Rogers 7-35, Smith 9-34, Can M 1-(-1). 97, Green 6-86 (TD), Williams 12-8 ell 19-29-0 274 (3 TD). 0-18-2 77. ci 13-191 (2 TD), Smith 2-36 (TD), B joley 1-10, Wade 1-4. |) 1pbell 6- 35 (TD), ratton 1- | | | | | | | | |
| Total Total Fumi 3rd L Penai Sacka Time Rush W&1 26, W URI: Passi W&1 URI: Rece W &1 18, P URI: | Yards Offense Plays oles - Lost Jown Conv. Ities - Yards of Possess ing 41 : Coley 2: Yade 1-5, TI Ham 22-9 son 9-(-9) ing 41 : Conpbel Johnson 11 iving 41 : Musinsh itts 1-15, C Brown 4-4 | 274 77 477 336 77 67 0-0 2-1 . 6-14 6-14 s 11-74 3-24 s 2-21 2-10 ion 36:41 23:19 4-104, Rogers 7-35, Smith 9-34, Can M 1-(-1). 97, Green 6-86 (TD), Williams 12-8 ell 19-29-0 274 (3 TD). 0-18-2 77. si 13-191 (2 TD), Smith 2-36 (TD), B |) 1pbell 6- 35 (TD), ratton 1- | | | | | | | | |
| Total Total Fumi 3rd E Penai Sacks: Time Rush W& l 26, W URI : Johns Passi W& l URI : Rece W& l 18, P URI : Defe | Yards Offense Plays oles - Lost bown Conv. tiles - Yards of Possess ing M: Coley 2. Jade 1-5, TI Ham 22-5 son 9-(-9) mg M: Campbe Johnson 10 WI: Campbe Johnson 11 Wing M: Musinshitts 1-15, C Brown 4-4 nse | 274 77 477 336 77 67 0-0 2-1 . 6-14 6-14 s 11-74 3-24 s 2-21 2-10 ion 36:41 23:19 4-104, Rogers 7-35, Smith 9-34, Can M 1-(-1). 97, Green 6-86 (TD), Williams 12-8 ell 19-29-0 274 (3 TD). 0-18-2 77. ki 13-191 (2 TD), Smith 2-36 (TD), B oley 1-10, Wade 1-4. 40, Williams 2-19, Green 2-5, Horne | 9 npbell 6- 35 (TD), ratton 1- 1-8. | | | | | | | | |
| Total Total Fumi 3rd D Penai Sacka Time Rush W&l 26, W URI: Johns Passi W&l URI: Rece W&l 18, P URI: Defec W&l | Yards Offense Plays oles - Lost Jown Conv. tiles - Yards of Possess ing W: Coley 2 Yade 1-5, TI Ham 22-5 son 9-(-9) ing W: Campbe Johnson H W: Masinski tits 1-15, C Brown 4-4 nse W: McLaun | 274 77 477 336 77 67 0-0 2-1 . 6-14 6-14 s 11-74 3-24 s 2-21 2-10 ion 36:41 23:19 4-104, Rogers 7-35, Smith 9-34, Can M 1-(-1). 97, Green 6-86 (TD), Williams 12-8 ell 19-29-0 274 (3 TD). 0-18-2 77. ki 13-191 (2 TD), Smith 2-36 (TD), B loley 1-10, Wade 1-4. 40, Williams 2-19, Green 2-5, Horne rin 13, Miller 10 (2 TFL), Bobo 10 | 9 npbell 6- 35 (TD), ratton 1- 1-8. 9 (PBU), | | | | | | | | |
| Total Total Fumi 3rd E Penal Sacko Time Rush W&I 26, W URI: Johns Passi W&I URI: Bohs URI: Defer W&I 18, P URI: Defer V&I 26, W E URI: Penal Sacko Time Passi V Bassi V V V Bassi V V V V V V V V V V V V V V V V V V | Yards Offense Plays oles - Lost Jown Conv. Ities - Yards of Possess ing W : Coley 2. Yade 1-5, TT 4 Ham 22-5 son 9-(-9) ing W : Coney 2. Yade 1-5, TT 4 Ham 22-5 son 9-(-9) ing W : Campbe Johnson 1 iving W : Musinski tits 1-15, C 4 Brown 4-4 nse W : McLaun leton 10, O' | 274 77 477 336 77 67 0-0 2-1 . 6-14 6-14 s 11-74 3-24 s 2-21 2-10 ion 36:41 23:19 4-104, Rogers 7-35, Smith 9-34, Can M 1-(-1). 97, Green 6-86 (TD), Williams 12-8 cell 19-29-0 274 (3 TD). 0-18-2 77. si 13-191 (2 TD), Smith 2-36 (TD), B ioley 1-10, Wade 1-4. 40, Williams 2-19, Green 2-5, Horne rin 13, Miller 10 (2 TFL), Bobo 10 'Connor 8 (TFL, FF, FR, TD), Parker | 9 npbell 6- 35 (TD), ratton 1- 1-8. 9 (PBU), | | | | | | | | |
| Total Total Fumi 3rd E Penal Sacko Time Rush W&I 26, W URI: Johns Passi W&I URI: Bohs URI: Defer W&I 18, P URI: Defer V&I 26, W E URI: Penal Sacko Time Passi V Bassi V V V Bassi V V V V V V V V V V V V V V V V V V | Yards Offense Plays oles - Lost Jown Conv. tiles - Yards of Possess ing W: Coley 2 Yade 1-5, TI Ham 22-5 son 9-(-9) ing W: Campbe Johnson H W: Masinski tits 1-15, C Brown 4-4 nse W: McLaun | 274 77 477 336 77 67 0-0 2-1 . 6-14 6-14 s 11-74 3-24 s 2-21 2-10 ion 36:41 23:19 4-104, Rogers 7-35, Smith 9-34, Can M 1-(-1). 97, Green 6-86 (TD), Williams 12-8 cell 19-29-0 274 (3 TD). 0-18-2 77. si 13-191 (2 TD), Smith 2-36 (TD), B ioley 1-10, Wade 1-4. 40, Williams 2-19, Green 2-5, Horne rin 13, Miller 10 (2 TFL), Bobo 10 'Connor 8 (TFL, FF, FR, TD), Parker | 9 npbell 6- 35 (TD), ratton 1- 1-8. 9 (PBU), | | | | | | | | |

W&M 23, Hofstra 9

WILLIAMSBURG, VA(11/1/03) - Redshirt freshman tailback **Delmus Coley** rushed for a career-high 133 yards on 25 carries and scored twice in the second half as William and Mary rallied to defeat Hofstra, 23-9, before a Homecoming crowd of 9,051 at Zable Stadium.

In addition to it being W&M's secondstraight victory, the win also saw senior wideout **Rich Musinski** break the Atlantic 10's all-time receiving yardage record, as he made five receptions for 44 yards, including a 13-yard catch in the second quarter that broke Brian Forster's mark of 3,944 career receiving yards.

W&M (3-5, 2-5) trailed 9-0 with just under nine minutes remaining in the third quarter when junior quarterback **Lang Campbell** hit junior wideout **Dominique Thompson** on a 51-yard play-action pass to cut into the deficit.

On the Tribe's next possession, Coley broke free for a 49-yard run that brought the ball all the way down to the Hofstra five-yard line. Three plays later, Coley carried the ball in from the oneyard line to give the Tribe a 13-9 advantage. Campbell then carried the ball in for the two-point conversion to put the College up by six points.

Clinging to the six-point lead, Coley set the final margin when he went off left-tackle from 19 yards out to cap a five-play, 74-yard drive with just over 12 minutes remaining in the game. Musinski then caught a conversion pass from Campbell to make the final margin 23-9.

| Hofstra William and M | 0.000 | 1 3 0 | 2 3 | 3 3 15 | 4 0 8 | Final 9 23 | | | | |
|---|--------------|-------------|---------------|---------------------|--------------------|------------------|----------|--|--|--|
| Scoring Sumn | | 0 | 0 | 15 | 0 | 23 | | | | |
| Qtr Team | Score | | | | | | Time | | | |
| 1st HU | FG Ono | rato 2 | 0 | | | | 9:41 | | | |
| 2nd HU | FG Ono | | | | | | 8:35 | | | |
| 3rd HU | FG Ono | | | | 11:04 | | | | | |
| W&M | Thomps | on 51 | pass | fron | ı Caı | mpbell | 8:23 | | | |
| | (Kuehn | kick) | | | | | | | | |
| W&M | Coley 1 | | | | | | 3:45 | | | |
| | (Kuehn | | | | | | | | | |
| 4th W&M | Coley 19 | | | | | | 12:30 | | | |
| | (Kuehn | kick) | | | | | | | | |
| | | н | T | | | W&N | л | | | |
| First Downs | | 24 | | | | 19 | 1 | | | |
| Rushes - Yards | | | 9-219 |) | | 36-19 | 6 | | | |
| Att-Cmp-Int | | | 3-18- | | | 23-14 | | | | |
| Pass Yards | | 16 | | | 200 | | | | | |
| Total Offense | | 37 | 79 | | 396 | | | | | |
| Total Plays | | 77 | | | | 59 | | | | |
| Fumbles - Lost | | 1- | | 3-1 | | | | | | |
| 3rd Down Con | | 3- | | 3-11 | | | | | | |
| Penalties - Yar | | 5- | 3-25 | | | | | | | |
| Sacks by - Yare Time of Posses | | 2- | 3:57 | | | 4-14 26:03 | | | | |
| Rushing | sion | 33 | 5:57 | | | 26:03 | | | | |
| W&M: Coley | 25 133 (2 1 | | amn | hall 7 | 35 | Hararoz | a 2 14 | | | |
| Musinski 1-12 | | | amp | ocn / | -55, | margiov | /C 2=14, | | | |
| HU: Dimmie 2 | | | z 11-4 | 57 P | errv | 1-12 Br | ıkula 5- | | | |
| 11, Wolman 1- | 4, Irby 1-0, | Engli | ish 5- | -(-11 |). | 2, 50 | intunu o | | | |
| Passing | , ., ., | 0 | | | | | | | | |
| W&M: Campl | bell 14-23-0 | 0 200 | (TD) | | | | | | | |
| HU: English 1 | 8-28-0 160 | | | | | | | | | |
| Receiving | | | | | _ | | | | | |
| W&M: Musinski 5-44, Thompson 2-54, Rogers 2-23, Coley | | | | | | | | | | |
| 2-22, Wade 1-22, Trinkle 1-21, Lustig 1-14. HU: Bryant 6-51, Colston 5-63, Irby 3-15, Crenshaw 2-11, | | | | | | | | | | |
| | | n 5-0. | 3, Irt | 5y 3- | 15, 9 | Crensnav | w 2-11, | | | |
| Perry 1-11, Wolman 1-9. Defense | | | | | | | | | | |
| | nter 14 M | eI ane | in 11 | (TF | L) I | Robo 11 | (TEL) | | | |
| W&M: Carpenter 14, McLaurin 11 (TFL), Bobo 11 (TFL), Ndubueze 11 (TFL), Miller 9, O'Connor 7 (3 TFL, 2 sacks). | | | | | | | | | | |
| Attendance: 9 | | ., c | , co | mor | , (5 | , 23 | acroj. | | | |

W&M 38, UNH 28

WILLIAMSBURG, VA(11/15/03) - Behind a balanced offensive attack and an opportunistic defense, William and Mary won its third-straight game with a 38-28 victory over New Hampshire before a crowd of 4,887 at Zable Stadium.

The game was tied at the half after a couple of costly turnovers by the Tribe. But the half was highlighted by an amazing performance by wide receiver **Rich Musinski**. In his final home game, Musinski had four catches for 117 yards in the first quarter alone before leaving with an injury. But even without Musinski, the passing game were not affected. **Lang Campbell** hit junior **John Pitts** from 26 yards out to put W&M up 17-10 early in the second quarter.

With the game tied at the half, it was the play of a redshirt freshman running back that broke the game open in the second half.Seeing his most extensive action of the season, **Trevor McLaurin** came through with the first score of his career on a 22-yard run in the third quarter. He followed that up just over seven minutes later by catching an 11-yard score. And finally, late in the game McLaurin hit paydirt again, this time from two yards out to set the final margin.

| | | 1 2 3 4 Final | | | | | | | | | |
|-------|----------------------------------|--|-----------|--|--|--|--|--|--|--|--|
| New | Hampshire | | | | | | | | | | |
| Willi | iam and Ma | | | | | | | | | | |
| Scor | ing Summ | | | | | | | | | | |
| | Team | Score | Time | | | | | | | | |
| 1st | UNH | FG McCormick 51 | 5:26 | | | | | | | | |
| 150 | W&M | Musinski 33 pass from Campbell | 3:08 | | | | | | | | |
| | ii ceili | (Kuehn kick) | 5.00 | | | | | | | | |
| | UNH | Bailey 80 pass from Granieri | 1:40 | | | | | | | | |
| | | (McCormick kick) | | | | | | | | | |
| 2nd | W&M | FG Kuehn 38 | 12:58 | | | | | | | | |
| | W&M Pitts 26 pass from Campbell | | | | | | | | | | |
| | (Kuehn kick) | | | | | | | | | | |
| | UNH Bailey 12 pass from Granieri | | | | | | | | | | |
| | | (McCormick kick) | | | | | | | | | |
| 3rd | W&M | McLaurin 22 run | 10:21 | | | | | | | | |
| | | (Kuehn kick) | | | | | | | | | |
| | W&M | McLaurin 11 pass from Campbell | 4:02 | | | | | | | | |
| | | (Kuehn kick) | | | | | | | | | |
| 4th | UNH | FG McCormick 26 | 12:26 | | | | | | | | |
| | UNH | Harvey 4 run | 6:22 | | | | | | | | |
| | | (Kreider pass from Granieri) | | | | | | | | | |
| | W&M | McLaurin 2 run | 2:06 | | | | | | | | |
| | | (Kuehn kick) | _ | | | | | | | | |
| | _ | UNH W&N | 4 | | | | | | | | |
| | Downs | 21 24 | 0 | | | | | | | | |
| | ies - Yards | 42-179 45-26 | | | | | | | | | |
| | Cmp-Int | 28-18-1 29-18 269 276 448 544 | -1 | | | | | | | | |
| | Yards Offense | 269 276 | | | | | | | | | |
| | l Plays | 446 544 | 544 74 | | | | | | | | |
| Fum | bles - Lost | 70 74 2-0 2-2 | | | | | | | | | |
| | Down Conv | | | | | | | | | | |
| | | s 9-117 4-30 | | | | | | | | | |
| Sack | lties - Yard s by - Yard | s 0-0 1-5 | | | | | | | | | |
| | of Possess | | | | | | | | | | |
| Rust | | 1011 20.20 31.34 | | | | | | | | | |
| W& | M: Colev 2 | 2-122, Campbell 7-65, McLaurin 6-36 | (2 TD). | | | | | | | | |
| Roge | ers 7-34. Th | nompson 1-15, TM 2-(-4). | | | | | | | | | |
| UNE | I: McKinne | ey 10-56, McCoy 9-46, Granieri 11-44, | Harvev | | | | | | | | |
| 9-32 | (TD), Bail | ey 2-3, TM 1-(-2). | - | | | | | | | | |
| Pass | ing | | | | | | | | | | |
| W& | M: Campb | ell 18-29-1 276 (3 TD). | | | | | | | | | |
| | | 18-28-1 269 (2 TD). | | | | | | | | | |
| | eiving | | | | | | | | | | |
| W& | M: Pitts 5- | 79 (TD), Musinski 4-117 (TD), Trink | le 3-36, | | | | | | | | |
| | | Laurin 1-11 (TD), Lustig 1-11, Bratton | | | | | | | | | |
| UNE | I: Bailey 3- | 98 (2 TD), Ball 3-19, Harvey 3-11, Ste | vens 2- | | | | | | | | |
| | | , Williams 2-23, Diner 2-21, McKinne | y 1-28. | | | | | | | | |
| Defe | | | | | | | | | | | |
| W& | M: Carpen | ter 13 (2 TFL), McLaurin 12, Lewis 10 | J, Shaw | | | | | | | | |
| | |), Miller 9 (2 TFL), Nickell 7 (2 TFL, s | sack) | | | | | | | | |
| Atte | ndance: 4, | 007 | | | | | | | | | |

William and Mary Football ALPHABETICAL ROSTER

| No. | Name | Cl | Pos | Ht | Wt | High School | Hometown |
|----------|-----------------------------------|----------|----------|------------|------------|-------------------------|---------------------------------|
| 82 | Baker, Eric | Fr | WR | 6-0 | 185 | Montoursville | Montoursville, PA |
| 60 | Ball, Stephen | RF | OL | 6-3 | 280 | Hylton | Dumfries, VA |
| 9 | Bobo, Marques | Sr | DB | 5-10 | 200 | Charlotte Latin | Charlotte, NC |
| 64 | Bowles, Jason | Fr | DL | 6-3 | 240 | Phoebus | Hampton, VA |
| 40 | Bratton, Adam | So | TE | 6-3 | 245 | Montoursville | Montoursville, PA |
| 84 | Burrow, Brandon | Fr | WR | 5-9 | 175 | Colonial Heights | Colonial Heights, VA |
| 12 | Campbell, Lang | Jr | QB | 6-3 | 200 | Handley | Winchester, VA |
| 37 | Carpenter, Paul | Sr | LB | 6-1 | 210 | Handley | Winchester, VA |
| 22 | Cason, Stephen | So | DB | 6-0 | 202 | James River | Richmond, VA |
| 50 | Clarke, Charlie | RF | LB | 6-0 | 225 | Highland Park | Highland Park, TX |
| 73 | Cochran, Brent | Fr | OL | 6-4 | 280 | South Lakes | Reston, VA |
| 32 | Coley II, Delmus | RF | RB | 5-9 | 195 | Floyd Kellam | Virginia Beach, VA |
| 92 | Daush, Bobby | RF | DL | 6-2 | 240 | Christian Brothers | Memphis, TN |
| 15 | Davis, Corey | RF | QB | 6-1 | 190 | Deep Creek | Chesapeake, VA |
| 43 | Faha, Chris | So | FB | 6-1 | 210 | Good Counsel | Silver Spring, MD |
| 62 | Falbo, Graham | Fr | OL | 6-0 | 235 | Westfield | Centreville, VA |
| 75 | Grenz, Michael | So | OL | 6-3 | 282 | Wayne Hills | Wayne, NJ |
| 95 | Griffin, Jr., Jerome | Jr | DL | 6-3 | 240 | Crestwood | Sumter, SC |
| 1 | Hargrove, Steven | So | RB | 6-1 | 240 | Woodberry Forest | Alexandria, VA |
| 51 | Harrell, Wade | Jr | DL | 6-2 | 230 | Smithfield | Smithfield, VA |
| 88 | Holston, Nathan | RF | WR | 6-0 | 190 | Monacan | Mechanicsville, VA |
| 67 | Horvath, Ryan | Fr | LB | 6-1 | 210 | Midlothian | Midlothian, VA |
| 87 | Jackson, Paris | Fr | WR | 6-1 | 200 | Westfield | Centreville, VA |
| 7 | Jacobs, John | Fr | QB | 6-2 | 190 | Gaithersburg | Gaithersburg, MD |
| 70 | Jones, Ryan | Fr | DL | 6-3 | 240 | Blacksburg | Blacksburg, VA |
| 96 | Kelly, Justin | Jr | DL | 6-2 | 260 | Lafayette | Williamsburg, VA |
| 45 | Kimber, Chris | So | DB | 6-2 | 212 | Watkins Mill | Gaithersburg, MD |
| 25 | Kuehn, Greg | So | K | 6-2 | 195 | Potomac Falls | Potomac Falls, VA |
| 16 | Lawrence, Ben | So | QB | 5-10 | 180 | Gloucester | Gloucester, VA |
| 90 | Lewis, Donté | Sr | DL | 6-3 | 255 | Eleanor Roosevelt | Bowie, MD |
| 18 | Lovorn, Andy | Jr | WR | 6-3 | 200 | Myers Park | Charlotte, NC |
| 63 | Lumm, Ryan | So | OL | 6-3 | 265 | Santa Margarita | Mission Viejo, CA |
| 33 | Lustig, Josh | Jr | WR | 5-9 | 175 | Cathedral Prep | Erie, PA |
| 99 | McCarthy, Michael | Jr | DL | 6-3 | 260 | Cumberland Valley | Mechanicsburg, PA |
| 52 | McLaurin, Travis | So | LB | 5-11 | 226 | Thomas McKean | Wilmington, DE |
| 23 | McLaurin, Trevor | RF | RB | 5-11 | 195 | Thomas McKean | Wilmington, DE |
| 13 | Mesi, Mike | Jr | P/K | 6-0 | 190 | Monmouth Regional | Eatontown, NJ |
| 21 | Miller, James | So | DB | 6-1 | 195 | Lake Taylor | Norfolk, VA |
| 79 69 | Morgan, Matt | So | OL | 6-6 | 325 | Joe T. Robinson | Little Rock, AR |
| 68 4 | Morris, Cody | Fr | OL | 6-3 | 275 | Hazelton Area | Jeansville, PA |
| 4 | Muldrow, Leonard | RF | DB OL | 5-9 | 175 285 | Ocean Lakes | Virginia Beach, VA |
| 59 | Mulloy, Patrick | So | | 6-3 | | Salesianum | West Chester, PA |
| 44 54 | Musinski, Rich Ndubueze, Chris | Sr | WR | 6-1 6-1 | 195 | Wyoming Area Dematha | West Pittston, PA Lanham, MD |
| 54 57 | Neely, Brian | So RF | LB OL | 6-4 | 237 275 | Lee Davis | Mechanicsville, VA |
| 27 | Nicholas, Joseph | Fr | DB | 6-3 | 275 | Hazelton Area | Sugarloaf, PA |
| 55 | Nickell, Ryan | RF | LB | 6-2 | 205 | Tabb | Yorktown, VA |
| 97 | O'Connor, Adam | So | DL | 6-6 | 250 | Ragsdale | Greensboro, NC |
| 39 | O'Neill, T.J. | Fr | LB | 6-1 | 220 | Tabor Academy | Duxbury, MA |
| 72 | Oliver, Justin | Fr | OL | 6-4 | 270 | Gettysburg | Fairfield, PA |
| 46 | Otey, Matt | Fr | RB | 5-11 | 190 | Hershey | Hershey, PA |
| 53 | Outlaw, Chris | So | LB | 6-0 | 208 | Johnson County | Wrightsville, GA |
| 38 | Page, David | Fr | DB | 5-9 | 180 | Cardinal Mooney | Sarasota, FL |
| 17 | Parker, Billy | Sr | DB | 6-1 | 195 | Atlee | Mechanicsville, VA |
| 26 | Parrott, LeVince | RF | RB | 5-9 | 170 | Lafayette | Williamsburg, VA |
| 6 | Patterson, Corey | Jr | DB | 5-11 | 190 | New Kent | New Kent, VA |
| 5 | Patterson, Craig | Jr | DB | 5-11 | 197 | New Kent | New Kent, VA |
| 81 | Payne, Daniel | RF | WR | 6-0 | 195 | Cave Spring | Roanoke, VA |
| 98 | Pearce, B.J. | Fr | TE | 6-3 | 235 | Halifax County | Vernon Hill, VA |
| 58 | Pendleton, Larry | So | DL | 6-3 | 285 | Booker T. Wash. | Norfolk, VA |
| 19 | Pitts, Jr., John | Jr | WR | 6-3 | 215 | East Forsyth | Kernersville, NC |
| 10 | Potts, Michael | Fr | QB | 6-4 | 205 | Middletown | Middletown, DE |
| 91 | Pritchard, John | RF | K | 5-11 | 209 | Atlee | Mechanicsville, VA |
| 74 | Pugh, Brandon | Fr | DL | 6-3 | 250 | Indian River | Chesapeake, VA |
| | | | | | | | |

| 65 | Ridjaneck, Matt | So | OL | 6-5 | 265 | Center | Monaca, PA |
|----|---------------------|----|----|------|-----|-----------------------|-----------------------|
| 36 | Riley, Richard | RF | DB | 6-1 | 175 | Gaithersburg | Gaithersburg, MD |
| 24 | Rogers, Nick | Sr | FB | 5-11 | 220 | Garfield | Garrettsville, OH |
| 56 | Sharma, Atul | So | OL | 6-3 | 290 | Eleanor Roosevelt | Greenbelt, MD |
| 35 | Shaw, Jonathan | So | DB | 6-0 | 190 | Lake Brantley | Altamonte Springs, FL |
| 47 | Shepherd, Marcus | Fr | LB | 5-11 | 200 | Parkdale | Landover, MD |
| 28 | Slye, Cedric | RF | DB | 5-10 | 182 | St. Johns | Washington, DC |
| 2 | Smith, Jon | Jr | RB | 6-1 | 210 | Country Day | Cincinnati, OH |
| 71 | Stewart, Brad | Fr | OL | 6-3 | 280 | Bethel Park | Bethel Park, PA |
| 61 | Stocki, Steve | Sr | OL | 6-3 | 285 | Liberty | Bealeton, VA |
| 29 | Stout, Zachary | RF | DB | 5-10 | 185 | Lee-Davis | Mechanicsville, VA |
| 14 | Taylor, Christian | RF | QB | 6-4 | 185 | Grafton | Yorktown, VA |
| 80 | Taylor, John | RF | WR | 6-1 | 180 | St. Albans | Washington, DC |
| 3 | Thompson, Dominique | Jr | WR | 6-1 | 185 | Riverside | Durham, NC |
| 85 | Trinkle, Matt | RF | TE | 6-4 | 232 | Allentown Cent. Cath. | Whitehall, PA |
| 83 | Troester, Jordan | RF | TE | 6-3 | 210 | New Kent | Providence Forge, VA |
| 69 | Turner, William | Fr | LB | 6-1 | 220 | Franklin County | Wirtz, VA |
| 30 | Viola, Tony | Fr | RB | 6-1 | 220 | Stonewall Jackson | Broadway, VA |
| 41 | Wade, Danny | Sr | WR | 6-5 | 210 | Martinsville | Martinsville, VA |
| 66 | Walker, Jake | RF | OL | 6-3 | 265 | Lafayette | Ellisville, MO |
| 93 | Watson, Jonas | So | LB | 6-2 | 240 | Bethel | Hampton, VA |
| 42 | Wertman, Ryan | Jr | FB | 6-1 | 200 | Marian Catholic | Tamaqua, PA |
| 34 | Wheeler, Thad | Jr | LB | 6-1 | 215 | Sequoyah | Canton, GA |
| 8 | Wheeling, Alan | RF | DB | 5-9 | 170 | Pulaski County | Dublin, VA |
| 77 | Williamson, Brian | Fr | DL | 6-4 | 255 | Whiteville | Nakina, NC |
| 78 | Witham, Matthew | Jr | OL | 6-6 | 330 | Tatnall School | Newark, DE |
| 94 | Wright, Josh | RF | DL | 6-2 | 227 | Amherst County | Madison Heights, VA |
| 48 | Yocum, Nic | Fr | LB | 6-1 | 205 | State College | Boalsburg, PA |
| | | | | | | | |

William and Mary Football NUMERICAL ROSTER

| 1 | Hargrove, Steven | RB | 35 | Shaw, Jonathan | DB | 67 | Horvath, Ryan | LB |
|----|---------------------|-----|----|------------------|----|----|----------------------|----|
| 2 | Smith, Jonathan | RB | 36 | Riley, Richard | DB | 68 | Morris, Cody | OL |
| 3 | Thompson, Dominique | WR | 37 | Carpenter, Paul | LB | 69 | Turner, William | LB |
| 4 | Muldrow, Leonard | DB | 38 | Page, David | DB | 70 | Jones, Ryan | DL |
| 5 | Patterson, Craig | DB | 39 | O'Neill, T.J. | LB | 71 | Stewart, Brad | OL |
| 6 | Patterson, Corey | DB | 40 | Bratton, Adam | TE | 72 | Oliver, Justin | OL |
| 7 | Jacobs, John | QB | 41 | Wade, Danny | WR | 73 | Cochran, Brent | OL |
| 8 | Wheeling, Alan | DB | 42 | Wertman, Ryan | FB | 74 | Pugh, Brandon | DL |
| 9 | Bobo, Marques | DB | 43 | Faha, Chris | FB | 75 | Grenz, Michael | OL |
| 10 | Potts, Michael | QB | 44 | Musinski, Rich | WR | 77 | Williamson, Brian | DL |
| 12 | Campbell, Lang | QB | 45 | Kimber, Chris | RB | 78 | Witham, Matthew | OL |
| 13 | Mesi, Michael | P/K | 46 | Otey, Matt | RB | 79 | Morgan, Matt | OL |
| 14 | Taylor, Christian | QB | 47 | Shepherd, Marcus | LB | 80 | Taylor, John | WR |
| 15 | Davis, Corey | QB | 48 | Yocum, Nic | LB | 81 | Payne, Daniel | WR |
| 16 | Lawrence, Ben | QB | 50 | Clarke, Charlie | LB | 82 | Baker, Eric | WR |
| 17 | Parker, Billy | DB | 51 | Harrell, Wade | DL | 83 | Troester, Jordan | TE |
| 18 | Lovorn, Andy | WR | 52 | McLaurin, Travis | LB | 84 | Burrow, Brandon | WR |
| 19 | Pitts, Jr., John | WR | 53 | Outlaw, Chris | LB | 85 | Trinkle, Matt | TE |
| 21 | Miller, James | DB | 54 | Ndubueze, Chris | LB | 87 | Jackson, Paris | WR |
| 22 | Cason, Stephen | DB | 55 | Nickell, Ryan | LB | 88 | Holston, Nathan | WR |
| 23 | McLaurin, Trevor | RB | 56 | Sharma, Atul | OL | 90 | Lewis, Donté | DL |
| 24 | Rogers, Nick | FB | 57 | Neely, Brian | OL | 91 | Pritchard, John | K |
| 25 | Kuehn, Greg | K | 58 | Pendleton, Larry | DL | 92 | Daush, Bobby | DL |
| 26 | Parrott, LeVince | RB | 59 | Mulloy, Patrick | OL | 93 | Watson, Jonas | LB |
| 27 | Nicholas, Joseph | DB | 60 | Ball, Stephen | OL | 94 | Wright, Josh | DL |
| 28 | Slye, Cedric | DB | 61 | Stocki, Steve | OL | 95 | Griffin, Jr., Jerome | DL |
| 29 | Stout, Zachary | DB | 62 | Falbo, Graham | OL | 96 | Kelly, Justin | DL |
| 30 | Viola, Tony | RB | 63 | Lumm, Ryan | OL | 97 | O'Connor, Adam | DL |
| 32 | Coley II, Delmus | RB | 64 | Bowles, Jason | DL | 98 | Pearce, B.J. | TE |
| 33 | Lustig, Josh | WR | 65 | Ridjaneck, Matt | OL | 99 | McCarthy, Michael | DL |
| 34 | Wheeler, Thad | LB | 66 | Walker, Jake | OL | | | |
| | | | | | | | | |

William and Mary Football GAME-BY-GAME STARTERS

| WMU | VMI | NU | UD | UMASS | JMU | URI | HU | UNH | UR |
|-----------------|---------------|---------------|---------------|---------------|---------------|---------------|---------------|---------------|----|
| QB Campbell | Campbell | Campbell | Campbell | Campbell | Campbell | Campbell | Campbell | Campbell | |
| TB Smith | Smith | Hargrove | Smith | Smith | Smith | Smith | Coley | Coley | |
| FB Thompson * | Rogers | |
| WR Musinski | Musinski | Musinski | Musinski | Musinski | Musinski | Lustig | Musinski | Musinski | |
| WR Wade | Lustig | Wade | Wade | Wade | Wade | Wade | Wade | Thompson | |
| TE Smith | Smith | Smith | Bratton | Pitts (WR) | Bratton | Bratton | Bratton | Bratton | |
| LT Witham | Witham | Witham | Witham | Witham | Witham | Witham | Witham | Witham | |
| LG Lumm | Lumm | Lumm | Lumm | Lumm | Lumm | Lumm | Lumm | Lumm | |
| C Grenz | Grenz | Grenz | Mulloy | Mulloy | Mulloy | Mulloy | Mulloy | Mulloy | |
| RG Stocki | Stocki | Morris | Stocki | Stocki | Stocki | Stocki | Stocki | Stocki | |
| RT Morgan | Morgan | Morgan | Grenz | Grenz | Grenz | Grenz | Grenz | Grenz | |
| DE Watson | O'Connor | |
| DE Lewis | Lewis | Lewis | Lewis | Lewis | Lewis | Lewis | Lewis | Lewis | |
| DT McCarthy | McCarthy | McCarthy | McCarthy | McCarthy | McCarthy | McCarthy | Pendleton | Pendleton | |
| DT Kelly | Kelly | Kelly | Ndubueze ! | Ndubueze | Pendleton | Pendleton | Ndubueze ! | Ndubueze ! | |
| LB Carpenter | Carpenter | Carpenter | Carpenter | Carpenter | Carpenter | Carpenter | Carpenter | Carpenter | |
| LB McLaurin | McLaurin | McLaurin | McLaurin | McLaurin | McLaurin | McLaurin | McLaurin | McLaurin | |
| S Shaw | Shaw | Ndubueze # | Co. Patterson | |
| S Cr. Patterson | Cr. Patterson | Co. Patterson | Cr. Patterson | Miller | Miller | Miller | Miller | Miller | |
| S Bobo | |
| CB Parker | Parker | Parker | Parker | Parker | Parker | Parker | Parker | Parker | |
| CB Riley | Wheeling | Riley | Riley | Riley | Riley | Wheeling | Riley | Wheeling | |
| | | | | | | | | | |

* - W&M started with a three-wide set and no FB; # - W&M started with three linebackers and four DBs; ! - W&M started with three linemen, three LBs and five DBs

Quarterback Club PLAYERS OF THE WEEK

New Hampshire - 11/15/03

Offense - QB Lang Campbell threw for a career-high 276 yards, plus three touchdowns. He also rushed seven times for 65 yards, giving him a total of 341 yards of offense on the day.

Defense - DE Donté Lewis made 10 tackles, including seven solo stops. He also recovered a fumble and batted down a pass.

Special Teams - DB Leonard Muldrow was credited with a special teams tackle and helped the Tribe hold UNH to an average of 13 yards per kickoff return.



Western Michigan

Offense - Lang Campbell Defense - Travis McLaurin Special Teams - Steven Hargrove

VMI Offense - Nick Rogers Defense - Adam O'Connor

Northeastern

Offense - TB Delmus Coley Defense - LB Paul Carpenter Special Teams - P Mike Mesi

Delaware

Offense - Lang Campbell Defense - Donté Lewis Special Teams - Dominique Thompson

Massachusetts Offense - Steven Hargrove Defense - Marques Bobo

Special Teams - Trevor McLaurin

James Madison Offense - Steve Stocki Defense - James Miller Special Teams - Alan Wheeling

Redshirt freshman Leonard Muldrow earned the coaching staff's Special Teams Player of the Week honor for his play against New Hampshire.

Previous Winners

Rhode Island Offense - Rich Musinski Defense - Adam O'Connor Special Teams - Rich Musinski

Hofstra

Offense - Patrick Mulloy Defense - Billy Parker Special Teams - Greg Kuehn and Mike Mesi Special Teams - Nick Rogers

William and Mary Football HONORS CANDIDATES

Marques Bobo

Safety Senior Charlotte. NC Charlotte Latin

Bobo has reached double-digits in tackles in three of W&M's nine games this year, and has recorded at least nine tackles in seven of the nine. He has made 81 tackles on the year, an average of nine per game, to rank third on the squad.

Greg Kuehn Placekicker Sophomore Potomac Falls, VA Potomac Falls

Adam O'Connor Defensive End Sophomore Greensboro, NC Ragsdale

Kuehn has been nearly flawless on the season, continuing to impress after a very solid freshman campaign. He ranks first in the A-10 in field goals per game and has missed just five field goals on the season, while being perfect on PATs.

O'Connor has been a force on the defensive front all year. Of his 53 tackles, 12 have resulted in a loss on the play. He has six sacks, while also pacing the Tribe with 23 quarterback hurries and adding two forced fumbles and two fumble recoveries.

| | | Bo | bo's 2003 Sta | tistics | | | Kuehn's 2003 Statistics | | | | | | | O'Connor's 2003 Statistics | | | | | | |
|----------|-----------------|-----------------|-----------------------|-------------------|----------------|----------------|-------------------------|------------------|--------------------|------------|---------------------|--------------|-----------------|----------------------------|-----------------|-------------------------|----------------------|------------------|-------------|--|
| UA 53 | AT 28 | TT 81 | TFL-Yds 1-2 | TPG 9.0 | FF 2 | FR 1 | FGM 12 | FGA 17 | Pct 70.6 | Long 49 | PAT 22-22 | Points 58 | UA 31 | AT 22 | TT 53 | TFL-Yds 12-52 | Sacks 6-35 | QBH 23 | FR 2 | |
| | | L | ang Cam | pbell | | | | | Trav | is McI | Laurin | | | |] | Billy Park | ker | | | |

Linebacker

Sophomore

Wilmington, DE

Thomas McKean

Lang Campbell Ouarterback Junior Winchester, VA Handley

Campbell has completed 63.4 percent of his passes while tossing 20 touchdowns with just seven interceptions in his first year as the Tribe's starting quarterback. He is among the league leaders in passing yards, efficiency and total offense.

| McLaurin has reached the double- |
|--|
| digit mark in tackles in each game |
| this year, including a 14-tackle show- |
| ing in the season opener against |
| Western Michigan. He also has con- |
| tributed three sacks, an interception |
| and a fumble recovery. |

| Campbell's 2003 Statistics | | | | | | | McLaurin's 2003 Statistics | | | | | | | | Parker's 2003 Statistics | | | |
|----------------------------|------|------|----|-----|-------|--------|----------------------------|----|-----|---------|------|-------|----|----|--------------------------|----|---------|-----|
| Att-Comp-Int | Pct | Yds | TD | Lng | Avg/G | Effic. | UA | AT | TT | TFL-Yds | TPG | Sacks | FR | UA | AT | TT | TFL-Yds | INT |
| 262-166-7 | 63.4 | 2074 | 20 | 54 | 230.4 | 149.70 | 69 | 40 | 109 | 4-11 | 12.1 | 3-10 | 1 | 31 | 11 | 42 | 3-59 | 2 |

| Paul Carpenter | Mike Mesi | Contraction of the local division of the loc |
|--------------------|-------------------|--|
| r auf Carpenter | WIIKE IVIESI | Note: |
| Linebacker | Punter | |
| Senior | Junior | |
| Winchester, VA | Eatontown, NJ | |
| Handley | Monmouth Regional | |

Carpenter is tied for the team lead with 109 tackles on the season. He also has recorded four TFLs and two forced fumbles. Carpenter has reached double-digits in tackles in all but two games this year, including a team-high 13 tackles against UNH.

Mesi has been an outstanding performer for the Tribe this year. He has averaged over 40 yards per punt while dropping 13 kicks inside the opposition's 20-yard line. His long punt is 61 yards, and his average per punt is ranked 16th in the nation.

Atlee Parker has been a steadying force for the Tribe in the defensive backfield. In addition to his 42 tackles (three TFLs), Parker leads the squad with two interceptions and five pass breakups, and has a fumble recov-

Cornerback

Senior

Mechanicsville, VA

| | | Par | ker's 2003 St | atistics | | |
|----|----|-----|---------------|----------|-----|----|
| UA | AT | TT | TFL-Yds | INT | PBU | FR |
| 31 | 11 | 42 | 3-59 | 2 | 5 | 1 |

ery as well.



Adam O'Connor (97) and Travis McLaurin (52)

Carpenter's 2003 Statistics Mesi's 2003 Statistics FR FC I20 UA AT ΤТ TFL-Yds TPG FF No. Yds. Avg. Long TB 54 109 4-11 39 1612 55 12.1 2 1 41.3 61 4 2 13

2003 William and Mary Football

William and Mary Overall Team Statistics (as of Nov 17, 2003) All games

| TEAM STATISTICS | | W& | м | OPP | | |
|--------------------------|------|----------|-------|----------|--|--|
| SCORING | | 22 | 8 | 278 | | |
| Points Per Game | | 25. | - | 30.9 | | |
| FIRST DOWNS | | 18 | | 202 | | |
| Rushing | | | | 113 | | |
| Passing | | 95 | | | | |
| Penalty | | 1 | | 77 12 | | |
| RUSHING YARDAGE | | 133 | | 1956 | | |
| Yards gained rushing | | 155 | 1 | 2195 | | |
| Yards lost rushing | | 21 | | 239 | | |
| Rushing Attempts | | 32 | | 440 | | |
| Average Per Rush | | 4. | | 4.4 | | |
| Average Per Game | | 148. | | 217.3 | | |
| TDs Rushing | | | 5 | 23 | | |
| PASSING YARDAGE | | 208 | - | 1952 | | |
| Att-Comp-Int | | -167- | | 5-137-7 | | |
| Average Per Pass | | 7. | | 9.1 | | |
| Average Per Catch | | 12. | | 14.2 | | |
| Average Per Game | | 231. | 6 | 216.9 | | |
| TDs Passing | | 2 | | 10 | | |
| TOTAL OFFENSE | | 341 | 6 | 3908 | | |
| Total Plays | | 58 | | 655 | | |
| Average Per Play | | 5. | | 6.0 | | |
| Average Per Game | | 379. | | 434.2 | | |
| KICK RETURNS: #-YARDS | | 41-74 | | 36-804 | | |
| PUNT RETURNS: #-YARDS | | 15-10 | | 14-151 | | |
| INT RETURNS: #-YARDS | | 7-21 | 7 | 7-21 | | |
| KICK RETURN AVERAGE | | 18. | 0 | 22.3 | | |
| PUNT RETURN AVERAGE | | 7. | 0 | 10.8 | | |
| INT RETURN AVERAGE | | 31. | 0 | 3.0 | | |
| FUMBLES-LOST | • | 20-1 | 0 | 21-9 | | |
| PENALTIES-YARDS | • | 46-37 | 9 | 64-567 | | |
| Average Per Game | | 42. | 1 | 63.0 | | |
| PUNTS-YARDS | | 0-161 | 2 | 34-1369 | | |
| Average Per Punt | • | 40. | 3 | 40.3 | | |
| Net punt average | | 36. | 5 | 37.2 | | |
| TIME OF POSSESSION/GAME | | 28:4 | | 31:11 | | |
| 3RD-DOWN CONVERSIONS | • | 47/11 | 9 | 58/128 | | |
| 3rd-Down Pct | • | 39 | ક | 45% | | |
| 4TH-DOWN CONVERSIONS | • | 4/ | 8 | 9/15 | | |
| 4th-Down Pct | | 50 | ୫ | 60% | | |
| SACKS BY-YARDS | • | 21-13 | 4 | 19-106 | | |
| MISC YARDS | • | 5 | 5 | 18 | | |
| TOUCHDOWNS SCORED | • | 2 | 7 | 35 | | |
| FIELD GOALS-ATTEMPTS | • | 12-1 | 7 | 10-14 | | |
| PAT-ATTEMPTS | | 22-2 | 2 | 32-32 | | |
| ATTENDANCE | • | 2684 | 4 | 61945 | | |
| Games/Avg Per Game | • | 4/671 | 1 | 5/12389 | | |
| SCORE BY QUARTERS 1st 2n | | 4th | Total | | | |
| | | | | | | |
| William and Mary 39 5 | | 62 63 | - 228 | | | |
| Opponents | 6 61 | | - 278 | | | |

2003 William and Mary Football

William and Mary Overall Individual Statistics (as of Nov 17, 2003) All games

| RUSHING | GP | Att | Gain | Loss | Net | Avg | TD | Long | Avg/G |
|-----------------|----|-----|------|------|------|-------|----|------|-------|
| Delmus Coley | 9 | 101 | 536 | 48 | 488 | 4.8 | 2 | 52 | 54.2 |
| Lang Campbell | 9 | 72 | 369 | 110 | 259 | 3.6 | 0 | 23 | 28.8 |
| Nick Rogers | 9 | 47 | 239 | 3 | 236 | 5.0 | 1 | 18 | 26.2 |
| Jon Smith | 6 | 49 | 174 | 8 | 166 | 3.4 | 0 | 21 | 27.7 |
| Steven Hargrove | 8 | 27 | 140 | 1 | 139 | 5.1 | 0 | 22 | 17.4 |
| Trevor McLaurin | 9 | 10 | 43 | 3 | 40 | 4.0 | 2 | 22 | 4.4 |
| Rich Musinski | 9 | 6 | 29 | 13 | 16 | 2.7 | 0 | 12 | 1.8 |
| D. Thompson | 8 | 2 | 15 | 3 | 12 | 6.0 | 0 | 15 | 1.5 |
| Danny Wade | 8 | 1 | 5 | 0 | 5 | 5.0 | 0 | 5 | 0.6 |
| LeVince Parrott | 2 | 1 | 1 | 0 | 1 | 1.0 | 0 | 1 | 0.5 |
| TM | 4 | 5 | 0 | 8 | -8 | -1.6 | 0 | 0 | -2.0 |
| TEAM | 1 | 1 | 0 | 22 | -22 | -22.0 | 0 | 0 | -22.0 |
| Total | 9 | 322 | 1551 | 219 | 1332 | 4.1 | 5 | 52 | 148.0 |
| Opponents | 9 | 440 | 2195 | 239 | 1956 | 4.4 | 23 | 41 | 217.3 |

| PASSING | GP | Effic | Att-Cmp-Int | Pct | Yds | TD | Lng Avg/G |
|---------------|----|--------|-------------|------|------|----|-----------|
| | | | | | | | |
| Lang Campbell | 9 | 149.70 | 262-166-7 | 63.4 | 2074 | 20 | 54 230.4 |
| Ben Lawrence | 2 | 61.33 | 3-1-0 | 33.3 | 10 | 0 | 10 5.0 |
| Total | 9 | 148.70 | 265-167-7 | 63.0 | 2084 | 20 | 54 231.6 |
| Opponents | 9 | 148.82 | 215-137-7 | 63.7 | 1952 | 10 | 80 216.9 |

| RECEIVING | GP | No. | Yds | Avg | TD | Long | Avg/G |
|-----------------|----|-----|------|------|----|------|-------|
| Rich Musinski | 9 | 57 | 812 | 14.2 | 7 | 54 | 90.2 |
| Danny Wade | 8 | 29 | 322 | 11.1 | 2 | 28 | 40.2 |
| John Pitts | 7 | 16 | 244 | 15.2 | 1 | 32 | 34.9 |
| Steven Hargrove | 8 | 15 | 221 | 14.7 | 4 | 51 | 27.6 |
| Delmus Coley | 9 | 14 | 80 | 5.7 | 0 | 16 | 8.9 |
| Nick Rogers | 9 | 8 | 73 | 9.1 | 1 | 20 | 8.1 |
| Jon Smith | 6 | 7 | 81 | 11.6 | 1 | 20 | 13.5 |
| Matt Trinkle | 5 | 6 | 68 | 11.3 | 1 | 21 | 13.6 |
| Adam Bratton | 6 | 5 | 59 | 11.8 | 0 | 18 | 9.8 |
| D. Thompson | 8 | 4 | 68 | 17.0 | 2 | 51 | 8.5 |
| Josh Lustig | 7 | 3 | 27 | 9.0 | 0 | 14 | 3.9 |
| Zach Smith | 3 | 2 | 18 | 9.0 | 0 | 9 | 6.0 |
| Trevor McLaurin | 9 | 1 | 11 | 11.0 | 1 | 11 | 1.2 |
| Total | 9 | 167 | 2084 | 12.5 | 20 | 54 | 231.6 |
| Opponents | 9 | 137 | 1952 | 14.2 | 10 | 80 | 216.9 |

| PUNT RETURNS | No. | Yds | Avg | TD | Long |
|-----------------|-----|-----|------|----|------|
| Rich Musinski | 13 | 103 | 7.9 | 0 | 34 |
| Marques Bobo | 2 | 2 | 1.0 | 0 | 3 |
| Total | 15 | 105 | 7.0 | 0 | 34 |
| Opponents | 14 | 151 | 10.8 | 1 | 70 |
| INTERCEPTIONS | | | - | | - |
| Billy Parker | 2 | | | | |
| Chris Outlaw | 1 | 68 | 68.0 | 0 | 68 |
| Marques Bobo | 1 | 0 | 0.0 | 0 | 0 |
| Jonathan Shaw | 1 | 37 | 37.0 | 0 | 38 |
| Alan Wheeling | 1 | 19 | 19.0 | 0 | 19 |
| Travis McLaurin | 1 | 37 | 37.0 | 0 | 26 |
| Total | 7 | 217 | 31.0 | 0 | 68 |
| Opponents | 7 | 21 | 3.0 | 0 | 17 |
| KICK RETURNS | No. | Yds | Avg | TD | Long |
| | | | | | |
| Steven Hargrove | 25 | 499 | 20.0 | 0 | 55 |
| Josh Lustig | 9 | 171 | 19.0 | 0 | 27 |
| Nick Rogers | 3 | 36 | 12.0 | 0 | 18 |
| Rich Musinski | 1 | 20 | 20.0 | 0 | 20 |
| Adam Bratton | 1 | 6 | 6.0 | 0 | 6 |
| John Pitts | 1 | 0 | 0.0 | 0 | 0 |
| Delmus Coley | 1 | 8 | 8.0 | 0 | 8 |
| Total | 41 | 740 | 18.0 | 0 | 55 |
| Opponents | 36 | 804 | 22.3 | 1 | 93 |
| FUMBLE RETURNS | No. | | Avg | | - |
| Billy Parker | 1 | | 27.0 | | |
| Travis McLaurin | 1 | 28 | 28.0 | 1 | 28 |
| Adam O'Connor | 0 | 0 | 0.0 | 1 | 0 |
| Total | 2 | 55 | 27.5 | 2 | 28 |
| Opponents | 2 | 18 | 9.0 | 0 | 11 |

2003 William and Mary Football

William and Mary Overall Individual Statistics (as of Nov 17, 2003) All games

| PATs | | | | | | | | | |
|------|---|--|---|--|--|---|---|---|--|
| TD | FGs | Kick | Rush | Rcv | Pass | DXP | Saf | Points | |
| | | | | | | | | | |
| 0 | 12-17 | 22-22 | 0-0 | 0 | 0-0 | 0 | 0 | 58 | |
| 7 | 0-0 | 0-0 | 0-0 | 1 | 0-0 | 0 | 0 | 44 | |
| 4 | 0-0 | 0-0 | 0-0 | 0 | 0-0 | 0 | 0 | 24 | |
| 3 | 0-0 | 0-0 | 0-0 | 0 | 0-0 | 0 | 0 | 18 | |
| 2 | 0-0 | 0-0 | 0-0 | 0 | 0-0 | 0 | 0 | 12 | |
| 2 | 0-0 | 0-0 | 0-0 | 0 | 0-0 | 0 | 0 | 12 | |
| 2 | 0-0 | 0-0 | 0-0 | 0 | 0-0 | 0 | 0 | 12 | |
| 2 | 0-0 | 0-0 | 0-0 | 0 | 0-0 | 0 | 0 | 12 | |
| 1 | 0-0 | 0-0 | 0-0 | 0 | 0-0 | 0 | 0 | 6 | |
| 0 | 0-0 | 0-0 | 3-3 | 0 | 1-1 | 0 | 0 | 6 | |
| 1 | 0-0 | 0-0 | 0-0 | 0 | 0-0 | 0 | 0 | 6 | |
| 1 | 0-0 | 0-0 | 0-0 | 0 | 0-0 | 0 | 0 | 6 | |
| 1 | 0-0 | 0-0 | 0-0 | 0 | 0-0 | 0 | 0 | 6 | |
| 1 | 0-0 | 0-0 | 0-0 | 0 | 0-0 | 0 | 0 | 6 | |
| 0 | 0-0 | 0-0 | 0-1 | 0 | 0-0 | 0 | 0 | 0 | |
| 27 | 12-17 | 22-22 | 3-4 | 1 | 1-1 | 0 | 0 | 228 | |
| 35 | 10-14 | 32-32 | 0-1 | 2 | 2-2 | 0 | 1 | 278 | |
| | 0 7 4 3 2 2 2 2 2 1 0 1 1 1 1 1 0 27 | 0 12-17 7 0-0 4 0-0 3 0-0 2 0-0 2 0-0 2 0-0 2 0-0 2 0-0 1 0-0 1 0-0 1 0-0 1 0-0 1 0-0 1 0-0 1 0-0 2 0-0 2 12-17 | TD FGs Kick 0 12-17 22-22 7 0-0 0-0 4 0-0 0-0 3 0-0 0-0 2 0-0 0-0 2 0-0 0-0 2 0-0 0-0 2 0-0 0-0 2 0-0 0-0 2 0-0 0-0 1 0-0 0-0 1 0-0 0-0 1 0-0 0-0 1 0-0 0-0 1 0-0 0-0 1 0-0 0-0 1 0-0 0-0 1 0-0 0-0 1 0-0 0-0 1 0-0 0-0 1 0-0 0-0 1 0-0 0-0 2 0-0 0-0 | TD FGs Kick Rush 0 12-17 22-22 0-0 7 0-0 0-0 0-0 4 0-0 0-0 0-0 3 0-0 0-0 0-0 2 0-0 0-0 0-0 2 0-0 0-0 0-0 2 0-0 0-0 0-0 2 0-0 0-0 0-0 2 0-0 0-0 0-0 2 0-0 0-0 0-0 2 0-0 0-0 0-0 1 0-0 0-0 0-0 1 0-0 0-0 0-0 1 0-0 0-0 0-0 1 0-0 0-0 0-0 1 0-0 0-0 0-0 1 0-0 0-0 0-0 1 0-0 0-0 0-0 1 0-0 0-0 0-0 | TD FGs Kick Rush Rev 0 12-17 22-22 0-0 0 7 0-0 0-0 0-0 1 4 0-0 0-0 0-0 1 4 0-0 0-0 0-0 0 3 0-0 0-0 0-0 0 2 0-0 0-0 0-0 0 2 0-0 0-0 0-0 0 2 0-0 0-0 0-0 0 2 0-0 0-0 0-0 0 2 0-0 0-0 0-0 0 2 0-0 0-0 0-0 0 1 0-0 0-0 0-0 0 1 0-0 0-0 0-0 0 1 0-0 0-0 0-0 0 1 0-0 0-0 0-0 0 1 0-0 0-0 0-0 0 < | TD FGs Kick Rush Rev Pass 0 12-17 22-22 0-0 0 0-0 7 0-0 0-0 0-0 1 0-0 4 0-0 0-0 0-0 1 0-0 3 0-0 0-0 0-0 0 0-0 2 0-0 0-0 0-0 0 0-0 2 0-0 0-0 0-0 0 0-0 2 0-0 0-0 0-0 0 0-0 2 0-0 0-0 0-0 0 0-0 2 0-0 0-0 0-0 0 0-0 2 0-0 0-0 0-0 0 0-0 2 0-0 0-0 0-0 0 0-0 1 0-0 0-0 0-0 0 0-0 1 0-0 0-0 0-0 0 0-0 1 0-0 0-0 | TD FGs Kick Rush Rcv Pass DXP 0 12-17 22-22 0-0 0 0-0 0 7 0-0 0-0 0-0 1 0-0 0 4 0-0 0-0 0-0 0 0-0 0 3 0-0 0-0 0-0 0 0-0 0 2 0-0 0-0 0-0 0 0-0 0 2 0-0 0-0 0-0 0 0-0 0 2 0-0 0-0 0-0 0 0-0 0 2 0-0 0-0 0-0 0 0-0 0 2 0-0 0-0 0-0 0 0-0 0 2 0-0 0-0 0-0 0 0-0 0 1 0-0 0-0 0-0 0 0-0 0 1 0-0 0-0 0-0 0 | TD FGs Kick Rush Rev Pass DXP Saf 0 12-17 22-22 0-0 0 0-0 0 0 7 0-0 0-0 0-0 1 0-0 0 0 4 0-0 0-0 0-0 0 0 0 0 3 0-0 0-0 0-0 0 0-0 0 0 2 0-0 0-0 0-0 0 0-0 0 0 2 0-0 0-0 0-0 0 0-0 0 0 2 0-0 0-0 0-0 0 0-0 0 0 2 0-0 0-0 0-0 0 0 0 0 2 0-0 0-0 0-0 0 0 0 0 2 0-0 0-0 0 0 0 0 0 1 0-0 0-0 | |

| TOTAL OFFENSE | G | Plays | Rush | Pass | Total | Avg/G |
|-----------------|---|-------|------|------|-------|-------|
| Lang Campbell | 9 | 334 | 259 | 2074 | 2333 | 259.2 |
| Delmus Coley | 9 | 101 | 488 | 0 | 488 | 54.2 |
| Nick Rogers | 9 | 47 | 236 | 0 | 236 | 26.2 |
| Jon Smith | 6 | 49 | 166 | 0 | 166 | 27.7 |
| Steven Hargrove | 8 | 27 | 139 | 0 | 139 | 17.4 |
| Trevor McLaurin | 9 | 10 | 40 | 0 | 40 | 4.4 |
| Rich Musinski | 9 | 6 | 16 | 0 | 16 | 1.8 |
| D. Thompson | 8 | 2 | 12 | 0 | 12 | 1.5 |
| Ben Lawrence | 2 | 3 | 0 | 10 | 10 | 5.0 |
| Danny Wade | 8 | 1 | 5 | 0 | 5 | 0.6 |
| LeVince Parrott | 2 | 1 | 1 | 0 | 1 | 0.5 |
| TM | 4 | 5 | -8 | 0 | -8 | -2.0 |
| TEAM | 1 | 1 | -22 | 0 | -22 | -22.0 |
| Total | 9 | 587 | 1332 | 2084 | 3416 | 379.6 |
| Opponents | 9 | 655 | 1956 | 1952 | 3908 | 434.2 |

| FIELD GOALS | FGM-FGA | Pct | 01-19 | 20-29 | 30-39 | 40-49 | 50-99 | Lg | Blk |
|-------------|---------|------|-------|-------|-------|-------|-------|----|-----|
| Greg Kuehn | 12-17 | 70.6 | 0-0 | 3-3 | 5-7 | 4-7 | 0-0 | 49 | 0 |

| FG SEQUENCE | William and Mary | OPPONENTS | | |
|------------------|--------------------------|-------------------|--|--|
| | | | | |
| Western Michigan | (33) | - | | |
| VMI | (36),(47) | 40,(36) | | |
| Northeastern | 48 | (36),35 | | |
| Delaware | 44,(44),(31) | - | | |
| Massachusetts | - | (29) | | |
| James Madison | (21),(32),(49) | (26) | | |
| Rhode Island | 47, (45), (24), 37, (21) | (35),37 | | |
| Hofstra | 30 | (20),(18),(35),43 | | |
| New Hampshire | (38) | (51),(26) | | |

Numbers in (parentheses) indicate field goal was made.

| PUNTING | No. | Yds | Avg 1 | Long | ΤB | FC | 120 | Blkd |
|-----------|-----|------|-------|------|----|----|-----|------|
| | | | | | | | | |
| Mike Mesi | 39 | 1612 | 41.3 | 61 | 4 | 2 | 13 | 1 |
| TM | 1 | 0 | 0.0 | 0 | 0 | 0 | 0 | 0 |
| Total | 40 | 1612 | 40.3 | 61 | 4 | 2 | 13 | 1 |
| Opponents | 34 | 1369 | 40.3 | 54 | 0 | 2 | 9 | 0 |

2003 William and Mary Football William and Mary Overall Individual Statistics (as of Nov 17, 2003)

All games

| ALL PURPOSE | G | Rush | Rec | PR | KOR | IR | Tot | Avg/G |
|-----------------|---|------|------|-----|-----|-----|------|-------|
| Rich Musinski | 9 | 16 | 812 | 103 | 20 | 0 | 951 | 105.7 |
| Steven Hargrove | 8 | 139 | 221 | 0 | 499 | 0 | 859 | 107.4 |
| Delmus Coley | 9 | 488 | 80 | 0 | 8 | 0 | 576 | 64.0 |
| Nick Rogers | 9 | 236 | 73 | 0 | 36 | 0 | 345 | 38.3 |
| Danny Wade | 8 | 5 | 322 | 0 | 0 | 0 | 327 | 40.9 |
| Lang Campbell | 9 | 259 | 0 | 0 | 0 | 0 | 259 | 28.8 |
| Jon Smith | 6 | 166 | 81 | 0 | 0 | 0 | 247 | 41.2 |
| John Pitts | 7 | 0 | 244 | 0 | 0 | 0 | 244 | 34.9 |
| Josh Lustig | 7 | 0 | 27 | 0 | 171 | 0 | 198 | 28.3 |
| D. Thompson | 8 | 12 | 68 | 0 | 0 | 0 | 80 | 10.0 |
| Chris Outlaw | 9 | 0 | 0 | 0 | 0 | 68 | 68 | 7.6 |
| Matt Trinkle | 5 | 0 | 68 | 0 | 0 | 0 | 68 | 13.6 |
| Adam Bratton | 6 | 0 | 59 | 0 | 6 | 0 | 65 | 10.8 |
| Billy Parker | 9 | 0 | 0 | 0 | 0 | 56 | 56 | 6.2 |
| Trevor McLaurin | 9 | 40 | 11 | 0 | 0 | 0 | 51 | 5.7 |
| Travis McLaurin | 9 | 0 | 0 | 0 | 0 | 37 | 37 | 4.1 |
| Jonathan Shaw | 8 | 0 | 0 | 0 | 0 | 37 | 37 | 4.6 |
| Alan Wheeling | 8 | 0 | 0 | 0 | 0 | 19 | 19 | 2.4 |
| Zach Smith | 3 | 0 | 18 | 0 | 0 | 0 | 18 | 6.0 |
| Marques Bobo | 9 | 0 | 0 | 2 | 0 | 0 | 2 | 0.2 |
| LeVince Parrott | 2 | 1 | 0 | 0 | 0 | 0 | 1 | 0.5 |
| TM | 4 | -8 | 0 | 0 | 0 | 0 | -8 | -2.0 |
| TEAM | 1 | -22 | 0 | 0 | 0 | 0 | -22 | -22.0 |
| Total | 9 | 1332 | 2084 | 105 | 740 | 217 | 4478 | 497.6 |
| Opponents | 9 | 1956 | 1952 | 151 | 804 | 21 | 4884 | 542.7 |

2003 William and Mary Football William and Mary Overall Defensive Statistics (as of Nov 17, 2003)

All games

| | | Tackles | | | | | Pass Def | | | | | | |
|--------------------|----|---------|-----|-------|---------|--------|----------|------|-----|---------|----|------|-----|
| DEFENSIVE LEADERS | GP | Solo | Ast | Total | TFL/Yds | No-Yds | Int-Yds | BrUp | QBH | Rcv-Yds | FF | Kick | Saf |
| 37 Paul Carpenter | 9 | 54 | 55 | 109 | 4-11 | | | 1 | • | 1-0 | 2 | | |
| 52 Travis McLaurin | 9 | 69 | 40 | 109 | 4-11 | 3.0-10 | 1-37 | 1 | 1 | 1-28 | 1 | 1 | |
| 9 Marques Bobo | 9 | 53 | 28 | 81 | 1-2 | | 1-0 | 1 | 1 | 2-0 | 2 | • | |
| 54 Chris Ndubueze | 9 | 32 | 27 | 59 | 3-13 | 1.5-12 | | | 1 | | 1 | • | |
| 53 Chris Outlaw | 9 | 31 | 27 | 58 | 2-4 | 1.0-3 | 1-68 | | 2 | | 1 | | |
| 97 Adam O'Connor | 9 | 31 | 22 | 53 | 12-52 | 6.0-35 | | 2 | 23 | 2-0 | 2 | | |
| 21 James Miller | 7 | 29 | 19 | 48 | 6-20 | | | 3 | 1 | 1-0 | | | |
| 90 Donte Lewis | 9 | 25 | 22 | 47 | 5-27 | 2.0-21 | | 3 | 7 | | 1 | | |
| 58 Larry Pendleton | 8 | 25 | 18 | 43 | 1-5 | 1.0-5 | | | 5 | | | | |
| 17 Billy Parker | 9 | 31 | 11 | 42 | 3-9 | • | 2-56 | 5 | | 1-27 | | | |
| 6 Corey Patterson | 9 | 27 | 13 | 40 | 2-3 | | | | | | | | |
| 35 Jonathan Shaw | 8 | 28 | 12 | 40 | 1-1 | 1.0-12 | 1-37 | 2 | 1 | | 1 | | |
| 36 Richard Riley | 7 | 20 | 14 | 34 | • | | | 2 | | 1-0 | 1 | 1 | |
| 99 Mike McCarthy | 9 | 15 | 17 | 32 | 1-5 | 1.0-5 | | 2 | 1 | | | 1 | |
| 55 Ryan Nickell | 8 | 20 | 11 | 31 | 4-23 | 2.0-16 | | | 1 | | | | |
| 8 Alan Wheeling | 8 | 14 | 6 | 20 | • | | 1-19 | 2 | | | 1 | | |
| 4 Leonard Muldrow | 8 | 12 | 7 | 19 | 2-6 | 1.5-6 | | | 1 | | 1 | | |
| 77 B. Williamson | 7 | 8 | 4 | 12 | | 1.0-1 | | | 1 | | | | |
| 3 D. Thompson | 8 | 6 | 4 | 10 | | | | | | 1-0 | | | |
| 94 Josh Wright | 6 | 4 | 6 | 10 | 2-10 | 1.0-9 | | | | | | | |
| 96 Justin Kelly | 6 | 4 | 6 | 10 | 1-7 | 1.0-7 | | | | | | | |
| 23 Trevor McLaurin | 9 | 2 | 5 | 7 | | | | | | | | | |
| 93 Jonas Watson | 5 | 3 | 3 | 6 | | | | | 1 | | | | |
| 5 Craig Patterson | 2 | 4 | | 4 | | | | | | | | | |
| 33 Josh Lustig | 7 | 3 | 1 | 4 | | | | | | | | | |
| 95 Jerome Griffin | 2 | | 3 | 3 | | | | | | | | | |
| 25 Greg Kuehn | 9 | 1 | 1 | 2 | _ | | | _ | | | - | _ | _ |
| 32 Delmus Coley | 9 | 1 | 1 | 2 | | | | | | | | | |
| 24 Nick Rogers | 9 | 1 | 1 | 2 | | | | | | | | | |
| 29 Zachary Stout | 2 | 1 | _ | 1 | _ | | | _ | | | - | _ | _ |
| 26 LeVince Parrott | 2 | 1 | | 1 | | | | | | | | | - |
| 40 Adam Bratton | 6 | 1 | | 1 | | | | | | | | | - |
| 85 Matt Trinkle | 5 | 1 | | 1 | - | | - | | | - | | | |
| 12 Lang Campbell | 9 | 1 | • | 1 | • | • | • | • | • | | • | • | • |
| 41 Danny Wade | 8 | 1 | • | 1 | • | • | • | • | • | • | • | • | • |
| 44 Rich Musinski | 9 | 1 | • | 1 | • | • | • | • | • | • | • | • | • |
| Total | 9 | 560 | 384 | 944 | 54-209 | 21-134 | 7-217 | 24 | 47 | 10-55 | 14 | 3 | • |
| Opponents | 9 | 315 | 348 | 663 | 63-174 | 19-106 | 7-21 | 27 | | 10-18 | 13 | 1 | 1 |
| | 2 | 510 | 540 | 000 | 00 1/1 | 10 100 | | ~ / | • | | | - | - |