

Senior wideout Rich Musinski broke the A-10's career receiving yardage record against Hofstra. See where Rich stands on school, league and national records. Pages 3, 5

COLEY'S CONTRIBUTIONS

W&M redshirt freshman tailback Delmus Coley rushed for over 100 yards for the second-straight game in the 23-9 victory over Hofstra and has proven that he has the ability to be the go-to guy in the Tribe backfield.

Page 6

SECOND HALF SUCCESS

The win over Hofstra was keyed by a resurgent Tribe offense in the second half, led by quarterback Lang Campbell and tailback Delmus Coley.

Page 8

DOMINANT THOMPSON

Junior wideout Dominique Thompson has excelled on special teams all year, and he showed his big play capability at wideout with a TD against Hofstra.

Page 9

LAYCOCK ON THE AIR

Tribe coach Jimmye Laycock guests each Monday from 4:10-4:20 p.m. on Sports Phone with Big Al Coleman on Richmond's WXGI-AM 950. The appearance is sponsored by Duane Ragsdale's Extra Attic. Laycock is also live on WMBG-AM 740 each Thursday at 12:30 from the Backfin Restaurant in Williamsburg.

Page 4



WILLIAM AND MARY (3-5, 2-4) NEW HAMPSHIRE (4-6, 2-5) TRIBE VS

Date	Opponent	Score/Time	Date	Opponent	S
Sept. 6	at Western Michigan	L, 56-24	Aug. 30	Central Conn. State	
Sept. 13	at VMI	W, 34-24	Sept. 6	at Central Michigan	
Sept. 20	at No. 4 Northeastern *	L, 48-14	Sept. 13	Villanova *	
Sept. 27	Maine * #	Cancelled	Sept. 20	at Rhode Island *	
Oct. 4	at No. 4 Delaware *	L, 41-27	Sept. 27	Dartmouth	
Oct. 11	No. 7 UMass *	L, 24-14	Oct. 4	at UMass *	
Oct. 18	James Madison *	L, 24-17	Oct. 11	Delaware *	
Oct. 25	at Rhode Island *	W, 37-24	Oct. 11 Oct. 18	at Richmond *	
Nov. 1	Hofstra (HC) *	W, 23-9	Oct. 18 Oct. 25	at Hofstra *	
Nov. 15	New Hampshire *	1 p.m.			
Nov. 22	at Richmond *	1 p.m.	Nov. 8	James Madison *	
* - denotes conference game			Nov. 15	at William and Mary	*
# - cancelle	d due to Hurricane Isabel		Nov. 22	Maine *	



Jimmye Laycock (W&M, 1970) W&M Record 157-110-2 (24th year) Overall Record 157-110-2 (24th year) vs. UNH 6-2

Sean McDonnell (UNH, 1978) Hofstra Record **Overall Record** vs. W&M

22-32 (5th year) 22-32 (5th year) 0-2

DCATS

Score/Time

W, 70-20

L, 40-33

L, 48-14

L, 55-40

W, 42-17

L. 44-30

L, 22-21

L, 35-23

W, 38-17

W, 20-17

1 p.m.

12 p.m.



New Hampshire (4-6, 2-5) at William and Mary (3-5, 2-4) Kickoff - 1:00 p.m., Saturday, November 15, 2003 Site (capacity) - Zable Stadium, (13,259)

Radio Information - The Tribe Football Radio Network broadcasts on five stations across the Commonwealth. Jay Colley (play-by-play) and Bob Sheeran (color commentary) provide gameday analysis. For a complete listing of the Tribe Football Radio Network, see page two.

All-Time Series - The schools are tied, 1-1. The Tribe won last year, 16-3.



W&M Sports Information

SID - Pete Clawson Phone - (757) 221-3369 E-mail - pmclaw@wm.edu Fax - (757) 221-3412 Web - www.TribeAthletics.com

UNH Sports Information SID - Scott Stapin Phone - (603) 862-3906 E-mail - smstapin@hopper.unh.edu Fax - (603) 862-3839 Web - www.unhwildcats.com

Atlantic 10 TELECONFERENCE

Offense

LT 78

LG 63

С

RG 61

RT

TE 40

WR

QB

ΤВ 32

FR

Defense

DE 97

DT 58

DT 99

DE 90

LB

LB 52

S

S

S

CB 17

CB 8

PK 25

Р

н

LS 94

KR 33

PR

WR 44

19

57

60

59

65

68

75

79

85

3

33

12

16

2

24

23

93

96

77

94

37

54

53

6

35

45

9

45

21

5

28

36

Special Teams

13

12

44

John Pitts

Brian Neely

Stephen Ball

RYAN LUMM

Matt Ridjaneck

Cody Morris

Matt Morgan

Matt Trinkle

Josh Lustig

Jon Smith

Ben Lawrence

STEVE STOCKI

PATRICK MULLOY

MICHEAL GRENZ

ADAM BRATTON

DOMINIQUE THOMPSON

LANG CAMPBELL

DELMUS COLEY

NICK ROGERS

Trevor McLaurin

Jonas Watson

Justin Kelly

Josh Wright

ADAM O'CONNOR SO

LARRY PENDLETON SO

MIKE MCCARTHY

PAUL CARPENTER

TRAVIS MCLAURIN

COREY PATTERSON JR

Brian Williamson

DONTE LEWIS

Chris Ndubueze

Chris Outlaw

Jonathan Shaw

Chris Kimber

Chris Kimber

Cedric Slye

Richard Riley

GREG KUEHN

JOSH WRIGHT

JOSH LUSTIG

RICH MUSINSKI

MIKE MESI

MARQUES BOBO

JAMES MILLER

BILLY PARKER

ALAN WHEELING

LANG CAMPBELL

Craig Patterson

On every Monday during the season, the A-10 will conduct a teleconference featuring all of the league's coaches. Each coach will have a 10-minute slot to discuss his team and answer questions from the media. Members of the media are strongly encouraged to participate in the questioning. For more details, please contact W&M sports information director Pete Clawson at (757) 221-3369. The order of appearance is as follows:

10:00 a.m. - A-10 Update 10:10 a.m. - Jim Reid, UR 10:20 a.m. - Jimmye Laycock, W&M 10:30 a.m. - Andy Talley, VU 10:40 a.m. - Mark Whipple, UMass 10:50 a.m. - Mickey Matthews, JMU 11:00 a.m. - Jack Cosgrove, UM 11:10 a.m. - Don Brown, NU 11:20 a.m. - Tim Stowers, URI 11:30 a.m. - K.C. Keeler, UD 11:40 a.m. - Sean McDonnell, UNH 11:50 a.m. - Joe Gardi, HU

William and Mary **ON THE RADIO**

Catch W&M coach Jimmye Laycock each Monday from 4:10-4:20 p.m. on Sports Phone with Big Al Coleman on Richmond's WXGI-AM 950, sponsored by Duane Ragsdale's Extra Attic. Also, Laycock is live from the Backfin Restaurant on WMBG-AM 740 each Thursday at 12:30 p.m.

Stretching over 150 miles across Virginia, the William and Mary Radio Network is the gateway to all of the Tribe's football action over the air. In addition to the local stations, all Tribe football and men's basketball games can be heard via the W&M athletics web site, TribeAthletics.com.

> WMBG 740 AM - Williamsburg WSRV 92.3 FM - Williamsburg WCLM 1450 AM - Richmond WBRG 1050 AM - Lynchburg WPAK 1490 AM - Farmville

Tribe vs. Pride DEPTH CHART WILLIAM AND MARY Offense 195 RICH MUSINSKI SR 6-1 WR 81 DAVID BAILEY 6-3 Jr MATT WITHAM JR 6-6 RF 6-4

SO

RF 6-3

SO

So 6-3

SR

Fr

SO

So 6-

SO 6-2

RF 6-4

JR

Jr

JR 6-3

RF 5-

Jr

SR

RF 5-

So

Jr

JR

Fr

SR 6-3

RF

SR

So 6-

SO 5-

So 6-

So 6-

So 6-2

SR 5-

So 6-2

SO 6-

Ir

SR

RF 5-

RF 5-9

RF 6-

so

JR 6-

JR

RF

JR

SR 6-

5-So

0-1	195	WK	91	DAVID DAILE I	JK	5-9
6-3	215		3	David Ball	Fr	6-3
6-6	330	TE	84	JON WILLIAMS	SO	6-3
6-4	275		87	Sean Lynch	Fr	6-2
6-3	265	LT	63	CHRISTIAN LEIBL-COTH		6-2
6-3	280		75	David Sundberg	So	6-4
6-3	285	LG	53	BRIAN BARBATO	SR	6-3
6-5	265	LG	76	Dan McLean	So	6-4
6-3	205 285	С	61	ADAM TRISCILA	SO	6-2
		C				6-2
6-3	275	DC	64	Nick Couturier	Fr	
6-3	282	RG	66	TIM CARIGNAN	so	6-4
6-6	325		72	Tim Schwab	So	6-1
6-3	245	RT	78	JONATHAN HART	SR	6-4
6-4	232		74	Will Yarborough	RF	6-4
6-1	185	WR	4	SHAUN DINER	JR	6-2
5-9	175		86	Aaron Brown	Fr	6-3
6-3	200	FB	85	JOE KREIDER	SO	6-0
5-10	180		34	Jon McCoy	So	5-11
5-9	195	RB	1	R.J. HARVEY	JR	5-9
6-1	210		20	Paul McKinney	So	5-11
5-11	220	QB	15	MIKE GRANIERI	JR	6-1
5-11	195	or	16	Matt Skoby	RF	6-4
			7	Hasan Noble	Jr	6-1
6-6	250	Defen	se			
6-2	240	DE	43	JARED PERKOSKI	JR	6-3
6-3	285	DL	93	Cory Dix	FR	6-4
6-2	260	DE	40	GEORGE PETERSON		6-3
6-2 6-3	260 260	DL	9 5	Adam Kok	Jr	6-4
6- 4	255	NG	93 73	JEREMY HINCMAN		6-4 6-4
	255 255	NG	73 67	Tim Beckett	So	0-4 6-1
6-3		DT				
6-2	227	DI	91	DEREK STANK	SO	6-5
6-1	210	I CD	68	Tucker Peterson	FR	6-2
6-1	237	LCB	9	GIOVANNI BENSON		5-9
5-11	226		37	Will Morey	RF	5-9
6-0	208	SS	33	BARON FLENORY	SO	6-0
5-11	190		14	Mark Rutberg	So	6-1
6-0	190	FS	22	AARON THOMAS	JR	5-11
6-2	212		45	Terrell Lewis	RF	6-1
5-10	200	RCB	8	COREY GRAHAM	FR	5-11
6-2	212		39	Shane Hall	Jr	5-10
6-1	195	LB	44	GEORGE YASSO	5R	6-2
5-11	197		2	Steve Kobzik	Sr	5-11
6-1	195	MLB	58	CHRIS ROBINSON	SR	6-3
5-10	182		90	Amir Saadah	Jr	6-2
5-9	170	LB	56	ALAN TALLMAN	SO	6-2
6-1	175		52	E.J. DeWitt	So	5-9
		Specie	al Tei	ams		
6-3	195	PK	99	CONNOR MCCORMICK	SO	5-10
6-0	190	P	19	JOSH POLGAR	SR	6-0
6-3	200	H	15	MIKE GRANIERI	JR	6-1
6-2	200	LS	15 42	DAVID WYMAN	SO	6-0
0-2 5-9	175	LS KR	42 1	R.J. HARVEY	JR	0-0 5-9
	•					
6-1	195	PR	9	GIOVANNI BENSON	50	5-9

NEW HAMPSHIRE

JR. 5-9 170

185

220

225

285

280

300

290

300

260

305

290

265

260

195

190

240

210

200

220

210

220

195

225

230

240

250

275

255

250

285

185

175

190

190

190

200

190

190

220

195

250

220

230

200

170

190

210

220

200

185

				, HO
	Tribe vs	. Wildcats		2003
TAL		THE 7	TAPE	Cat
Pos.	W&M	UNH	Pos.	Gan
WR & TE	6-3, 218	5-11, 190	DB	Scor
Off. Backs	6-1, 210	6-2, 233	LB	Rus
OL & TE	6-4, 290	6-4, 255	DL	Pass
DL	6-3, 254	6-3, 279	OL & TE	Had
LB	6-0, 218	5-11, 217	Off. Backs	Con
DB	6-0, 188	6-1, 195	WR. & TE	Pass
*- Averages	reflect those	of starters of	nly	Tota
Battle to Wa	atch: UNH's	s pass defense	e has recorded	Turr
16 intercepti	ons, second-	best in the con	nference. That	3rd I
will be a stif	ff challenge i	for Tribe qua	rterback Lang	Scor
Campbell, w	hose six inte	erceptions thi	s year are tied	Rusl
for the lowe	st total for a	iny starting si	ignal-caller in	Pass
the conferen	ice.			Tota

Tribe vs. Wildcats HOW THEY MATCH UP							
2003 Statistics							
Category	W&M	UNH					
Games Played	8	10					
Scoring Offense	23.8	33.1					
Rushing Offense	132.5	173.4					
Pass Att-Cmp	236-149	347-209					
Had Intercepted	6	9					
Completion Percentage	63.1	60.2					
Passing Offense	226.0	228.3					
Total Offense per Game	359.0	401.7					
Turnover Margin	+1	+4					
3rd Down Efficiency	37.5	39.1					
Scoring Defense	31.2	31.5					
Rushing Defense	222.1	206.8					
Passing Defense	210.4	209.8					
Total Defense	432.5	416.6					

Payton Award Candidate RICH MUSINSKI

Note of the Week: Musinski is 180 yards shy of becoming the third player in I-AA history to reach the 4,000-yard receiving mark in regular season contests only.

Position: Wide Receiver Year: Senior Size: 6-1, 195 Hometown: West Pittston, PA High School: Wyoming Area Major: Accounting

The school's all-time leader with 3,975 receiving yards ... Durable player who has not missed a start in his four seasons on the travel squad ... Has gone over the 100-yard mark a school-record 20 times in his 42 career games, just three shy of Jerry Rice's NCAA record ... The Atlantic 10's all-time leader in receiving yards ... Combines great hands, outstanding speed and athleticism to be one of the country's premier playmakers

... Fastest receiver in Tribe history to 1,000 yards (13 games), 2000 yards (23 games) and 3000 yards (31 games) ... Has at least one TD in 18 of the last 27 games ... Earned league Rookie of the Year honors in 2000 ... Set the school's single-season record for receiving yards (1,393) and yards per catch (23.6) in 2001 ... Converted 131 of his 175 receptions over past three-plus seasons into first downs ... **Personal:** Son of Peter and Deborah Musinski ... Cousin, Bob Sura, played collegiate basketball for Florida State and now plays professionally with the NBA's Golden State Warriors ... Born October 12, 1980.

Musinski Musings

• W&M's all-time leader in receptions, receiving yards and receiving touchdowns.

- Chosen to play in first-ever I-AAAll-Star Game
 Broke Dave Conklin's school-record for career
- receptions (190) in the JMU game.Has gone over the 100-yard receiving mark 20

times in his 41 career games, leaving him three short of tying Jerry Rice's NCAA record

• The Atlantic 10's all-time leader in receiving yards with 3,975

Currently ranks eighth in NCAA I-AA history with 94.6 receiving yards per game in his career
Sits in third place on W&M's career punt return yardage list with 540 yards

Preseason All-America selection

• Rated the top receiver in I-AA by The Sports Network

Musinski Versus the Wildcats

W&M is 2-0 against Hofstra in Musinski's career. In his two games against the Wildcats, Musinski has averaged 6.5 catches for 145.0 yards per game. Overall, Musinski is averaging 22 yards per reception against Hofstra.

2001 - vs. UNH (W, 38-28) 6 receptions, 164 yards, TD **2002 - vs. UNH (W, 34-27)** 7 receptions, 126 yards **Totals against UNH (2 games)** 13 receptions, 290 yards (22.3-yard average)



Musinski's Career Statistics and 2003 Game-By-Game Statistics									
	Rec.	Yards	Avg.	TD	Long	PR	Yards	Avg.	TD
at Western Michigan	8	101	12.6	0	25	-	-	-	-
at VMI	4	53	13.3	0	42	1	2	2.0	(
at Northeastern	2	50	25.0	1	25	1	11	11.0	(
at Delaware	9	109	12.1	3	35	1	11	11.0	(
MASSACHUSETTS	3	30	10.0	0	14	3	9	3.0	(
JAMES MADISON	9	117	13.0	0	54	2	3	1.5	(
at Rhode Island	13	191	14.7	2	30	2	57	28.5	(
HOFSTRA	5	44	8.8	0	16	2	12	6.0	(
NEW HAMPSHIRE	-	-	-	-	-	-	-	-	-
at Richmond	-	-	-	-	-	-	-	-	-
2003 (8 games)	53	695	13.1	6	54	12	105	8.8	(
2002 (11 games)	58	1,140	19.7	9	80	18	127	7.1	(
2001 (12 games)	59	1,393	23.6	12	80	17	290	17.1	
2000 (11 games)	44	747	17.0	3	86	7	18	2.6	(
Career (42 games)	214	3,975	18.6	30	86	54	540	10.0	



The Jimmye Laycock Era						
	(1980 - present)					
T 7	157-110-2 (Career Record)					
Year	Record	Postseason				
1980	2-9-0					
1981	5-6-0					
1982	3-8-0					
1983	6-5-0					
1984	6-5-0					
1985	7-4-0					
1986	9-3-0	NCAA Playoffs				
1987	5-6-0					
1988	6-4-1	Epson Ivy Bowl				
1989	8-3-1	NCAA Playoffs				
1990	10-3-0	NCAA Playoffs				
1991	5-6-0					
1992	9-2-0	Epson Ivy Bowl				
1993	9-3-0	NCAA Playoffs				
1994	8-3-0					
1995	7-4-0					
1996	10-3-0	NCAA Playoffs				
1997	7-4-0	•				
1998	7-4-0					
1999	6-5-0					
2000	5-6-0					
2001	8-4-0	NCAA Playoffs				
2002	6-5-0					
2003	3-5-0					
Winning sea	sons in bold					
-						

Laycock at NCAA I-AA PLAYOFFS 1986 - Delaware - 17-51 (L)

1989 - Furman - 10-24	(L)			
1990 - Massachusetts -	38-0 (W)			
Central Florida -	38-52 (L)			
1993 - McNeese State -	28-34 (L)			
1996 - Jackson State - 4	45-6 (W)			
Northern Iowa -	35-38 (L)			
2001 - Appalachian Sta	te - 27-40 (I	_)		
Laycock	vs. The Atla	ntic 1)	
TEAM	W	L	Т	
Delaware	10	13	0	
Hofstra	2	1	0	
James Madison	11	12	0	
Maine	5	1	0	
Massachusetts	4	5	0	
New Hampshire	7	2	0	
Northeastern	8	2	0	
Rhode Island	8	1	0	
Richmond	17	6	0	
Villanova	8	5	1	

Tribe Head Coach JIMMYE LAYCOCK

Each week during the season, W&M coach **Jimmye Laycock** participates in the Atlantic 10 teleconference and gives his thoughts on the Tribe's most recent performance, plus a look ahead at the squad's next game.

1. How was it having a bye week this late in the season?

A: Well, you're at the mercy of the schedule makers on when [the bye week] happens, but I wish we could have kept playing because we've been improving lately.

2. How much of an impact on your defense has come from forcing more pressure on the quarter-back?

A: Well, we need to make more things happen. We're still giving up a lot of yardage, but we're playing better in the red zone. We seem to be playing harder, but there is still room for improvement and we have to continue to work at it.

3. Can you talk about sophomore defensive end Adam O'Connor's play [six sacks, 12 TFLs, 18 QB hurries] this year?

A: Adam plays real hard. He's always played real tough and he is relentless. He gives us great effort on each snap. He's a player who didn't have a whole lot of experience coming into this year but he's gotten that as the year has gone on and now he's starting to make plays.

4. What are your thoughts on senior cornerback Billy Parker's play?

A: Billy's done a fine job for us. Sometimes, through no fault of his own, he's not as involved

in the action because of the makeup of the game. In certain situations, he may not get as much action on the corner. He's improved his tackling and his ability to take on the run. He's had a very good year.

5. What areas of the offense have you seen the most improvement on since the beginning of the season?

A: Our running game has showed the most improvement. We struggled there early for a lot of reasons. But I feel like we've improved with the cohesiveness of our offensive line that has allowed us to block better. And, certainly, the recent standout play of [redshirt freshman tailback] Delmus Coley has given us a spark in our running game.

6. What is the rotation and health of the tailbacks backs?

A: The one we're concerned about is [junior] Jon Smith. He's been nursing an injured [left] ankle for a few weeks. I would assume he'll be back [for this weekend's game vs. UNH], but we won't know until we start practicing this week. Right now Delmus is doing very well and we're going to start him this week.

7. What are your thoughts on UNH?

A: They have gotten better as the season has progressed. They play extremely hard on defense. Offensively, they really execute well. I can really appreciate how hard it is to execute well, and they do a good job of that.

Laycock By The Numbers

157– wins by Laycock as head coach of the Tribe.	
104 - student-athletes coached by Laycock who have been named to the all-conference team	
since the Tribe started league play in 1993.	
38 – players who have played professionally after competing for Laycock at W&M.	
31 – assistant coaches who have learned under Laycock's tutelage.	
27 – games won by Clemson in Laycock's three years as the team's offensive coordinator.	
22 - players who have received All-American status in Laycock's 21 years as head coach at	
W&M.	
17 – winning seasons for Laycock as the leader of the Tribe.	
12 - letters won by Laycock at Loudoun Valley High School, as a member of the football, basket-	
ball and baseball teams.	
10 – wins by Laycock's squads in both 1990 and 1996, a school-record.	
6 – undefeated seasons at Zable Stadium by Laycock's teams since 1983, with the last one com-	
ing in 1996.	
6 – NCAA playoff berths for Laycock-coached W&M teams.	
3 – different decades that Laycock has been the leader of W&M football.	
2 – wins by Laycock's teams in the Epson Ivy Bowl in Japan.	l

1 - Laycock's place on W&M's all-time coaching wins list.

DANTIC

FOOTBALL

2003 Atlantic 10 Standings

		A-10	Overall
1.	Massachusetts	7-0	9-1
2.	Delaware	6-1	9-1
3.	Villanova	5-2	7-2
4.	Maine	4-3	6-4
	Northeastern	4-3	6-4
6.	James Madison	4-4	5-5
7.	William and Mary	2-4	3-5
8.	New Hampshire	2-5	4-6
	Rhode Island	2-5	3-7
10.	Hofstra	2-6	2-8
11.	Richmond	1-6	2-7

W&M's Atlantic 10 Ranking

2003 Statistics		
Total Offense	8th	358.5
Passing Offense	4th	226.0
Rushing Offense	10th	132.5
Scoring Offense	9th	23.8
Total Defense	10th	432.5
Passing Defense	9th	210.4
Rushing Defense	10th	222.1
Scoring Defense	9th	31.3
Interceptions	10th	6
Turnover Margin Per Game	6th	+0.13
Kickoff Returns	10th	18.5

W&M Individuals in the A-10 Top 10

	2003 Statistics		
Pass Yds/Game	Lang Campbell	1st	224.8
Total Offense	Lang Campbell	3rd	249.0
Recep./Game	Rich Musinski	1st	6.62
Rec. Yds/Game	Rich Musinski	2nd	86.9
All-Purp. Yds	Steven Hargrove	5th	122.7
All-Purp. Yds	Rich Musinski	9th	104.5
Pass Efficiency	Lang Campbell	2nd	147.3
Punt Returns	Rich Musinski	7th	8.8
Punting	Mike Mesi	2nd	41.2
Scoring	Greg Kuehn	6th	6.2
FG/Game	Greg Kuehn	1st	1.38
FG Pct.	Greg Kuehn	2nd	68.8
PAT Pct.	Greg Kuehn	1st (tie)	100.0
Tackles/Game	Travis McLaurin	4th	12.0
Tackles/Game	Paul Carpenter	6th	11.4
Sacks	Adam O'Connor	3rd	6.0
Tackles for loss	Adam O'Connor	4th	12.0
Fumbles Recov.	Adam O'Connor	5th (tie)	2
Forced Fumbles	Paul Carpenter	6th (tie)	2
Passes Def.	Billy Parker	8th (tie)	8

Atlantic 10 Teams in Action This Week

Saturday, November 15	
Hofstra at Rhode Island *	12:00
Massachusetts at Delaware *	12:00
Richmond at Northeastern *	12:30
New Hampshire at William and Mary *	1:00
Charleston Southern at James Madison	1:30
* - Atlantic 10 Conference Game	

Did You Know?

• A W&M QB has earned all-conference recognition of some kind in each of the past five seasons, and nine of the 11 years that the College has been in the Atlantic 10.

Tribe TIDBITS

Magnificent Musinski: As his senior season winds down, Tribe All-American WR **Rich Musinski** seems to be stepping up his level with every outing. Once again, this was the case in the Tribe's 23-9 Homecoming win over Hofstra in the team's last outing as the 6-1, 195-pound West Pittston, PA native hauled in five receptions for 44 yards. His second catch of the game, a 13yard gain, moved him into first place in the Atlantic 10 Football Conference's career receiving yardage list.

As one of the most brilliant four-year careers in school history winds down, Musinski is breaking a record of some variety on nearly every weekend of action. With just two games left in his career, the following are some cliff notes of what he has accomplished to this point, and what records are just on the horizon.

The 2003 Season

• Leads the A-10 in receptions game (6.62) and is 11^{th} nationally

• Second in A-10 in receiving yards per game (86.9) and is 24th nationally

• Fourth in league in TD receptions (six)

More on the 2003 Season: No Tribe receiver has ever led the league in receptions per game ... By averaging seven receptions or better over the last two games, he would set school's singleseason mark in category (record is 6.7 set by Chuck Albertson in 1966) ... Averaging nearly seven catches (6.83), 90 yards and one TD per game in league play this season ... Has been over 100-yards in receiving four of eight games, including two of the last three ... Has had eight or more receptions in four of eight games.

W&M Career Records

- School's record holder in receptions (214)
- Receiving yards (3,975)
- Receiving touchdowns (30)
- Average yards per reception (18.6 for players with more than 75 career catches).
- Most 100-yard receiving games in career (20)
- Consecutive games with at least two catches (42 every career start)
- Most 1,000-yard seasons (two 2001-02)

More on his W&M career: Currently third alltime in career punt return yardage (540 on 54 attempts; 10.0 yards per attempt) ... Team is 12-8 all-time when he breaks 100-yard barrier ... Has broken the 100-yards barrier 18 times in last 30 games (over past two and half-seasons) ... An incredible 132 of his last 175 catches over past three seasons have gone for first downs (75.4 percent).

In the Atlantic 10 Record Books

All-time leader in career receiving yards (3,975)
214 career receptions ranks 8th all-time (Former

URI star Brian Forster leads with 284)

30 career TDs receptions ranks eighth all-time
116.1 yards per game average in 2001 ranks as the fourth-best single season in A-10 history

More on Musinski in the A-10 Record Books:

Two-time first team all-conference selection (2001-02) – if selected to first team in 2003 will join only three other players in league history to have earned first team all-league honors three times in career (Bill Brooks, Boston U., and Dameon Reilly, URI; 1983-85; and Milt Morin, UMass, 1963-65) ... Can move into sixth-place in league's all-time receptions listing with five more catches, moving past Dave Klemic (NU, 217) and Villanova's Brian Westbrook (219) ... Can move into sole possession of fourth place in league's all-time career TD receptions list with three more over final two games ... Five more TDs will place him in third-place ... Named the league's Rookie of the Year in 2000.

In the NCAA Division I-AA Record Books

• Currently sits sixth all-time in career receiving yards (3,820) – see chart below

• Career average of 94.4 ranks eighth all-time

• With 180 more receiving yards over final two games, he will become just third player in NCAA Division I-AA history to reach the 4,000-yard barrier

More on Musinski in the NCAA Record Books: His career yards per reception of 18.6 ranks him second among those listed on the top 10 in the all-time listing ... 57 more receiving yards will move him past current Miami Dolphins WR Dedric Ward into third-place on the all-time NCAA career receiving yardage list

Name	Yards	Avg.
1. Jerry Rice, Miss. Valley St.	4,693	15.6
2. Jacquay Nunnally, Fla A&M	4,239	13.4
3. Dedric Ward, Northern Iowa	3,876	22.0
4. Sean Morey, Brown	3,850	15.3
5. Kasey Dunn, Idaho	3,847	14.4
6. Rich Musinski, W&M	3,820	18.6
7. Eddie Berlin, Northern Iowa	3,735	15.0
8. David Benn, Lehigh	3,662	15.5
9. David Rhodes, Central Fla	3,618	17.0
10.Stephen Campbell, Brown	3,555	11.7

Campbell's Continued Success: Junior Tribe quarterback **Lang Campbell** came into the season touted, yet untested, replacement for all-time Tribe great QB Dave Corley, Jr. As the season is heading towards its conclusion, Campbell has performed to expectations, and beyond, as he has made a strong case for all-conference recognition in just his first season as a starter.

Campbell overcame a sluggish start (see Tale of Two Halves note to follow), to finish with another solid afternoon in the team's 23-9 Homecoming win over Hofstra, completing 14 of 23

Tribe Football HONOR ROLL

The Sports Network Preseason All-America Team Rich Musinski - First Team WR

I-AA.org Preseason All-America Team Rich Musinski - First Team WR

Don Hansen's Football Gazette Preseason All-America Team Rich Musinski - Second Team WR

Walter Payton Award Watch List Rich Musinski - Wide Receiver

Athlon Sports Preseason All-America Team Rich Musinski - Wide Receiver


Lindy's Magazine Preseason All-America Team Rich Musinski - First Team WR Billy Parker - Second Team CB

Atlantic 10 Preseason Honors First Team Offense: Rich Musinski - Wide Receiver First Team Defense: Marques Bobo - Defensive Back Billy Parker - Defensive Back Second Team Offense: Jon Smith - Running Back Second Team Defense: Paul Carpenter - Linebacker

A-10 Offensive Player of the Week 10/4/03 - Lang Campbell, QB 10/25/03 - Rich Musinski, WR

A-10 Defensive Player of the Week 10/11/03 - Travis McLaurin, LB

TIDBITS



Lang Campbell leads the conference in passing yards per game and is second in QB efficiency.

attempts for 200 yards and one score.

This performance came on the heels of what stands as the Winchester, VA native's best career start vs. URI, which saw him complete 19 of 29 passes for a career-high 274 yards and two TDs. On the strength of these outings, Campbell comes into Saturday's contest with New Hampshire, leading the A-10 in passing yards per game (224.8), and is second both QB efficiency rating (147.3) and TD to INT ratio 2.8 to 1 (17 to 6), while his average of 249.0 yards per game in total offense and 17 touchdown passes ranks third. Campbell's QB efficiency ranking ranks 10th nationally, while he sits at 21st nationally in total offense.

Perhaps the most impressive portion of his game has been his uncanny accuracy. Through seven games, Campbell has completed 148 of his 233 attempts on the year (63.5%). Since throwing his second of two interceptions vs. Northeastern in the final drive of the third quarter in the season's third game, Campbell has completed a remarkable 68 percent of his passes over the next 17 quarters (87 of 128) since, with only one interception balanced against eight TD passes.

Over that same five-game span, Campbell is averaging 256 yards a game in the air and over 279 yards of total offense a per contest.

His 274-yard outing vs. URI marked the end of four straight weeks in which he threw for better than 250 yards, a feat not accomplished by a Tribe quarterback since the 1990 season when 2004 W&M Athletics Hall of Fame inductee Chris Hakel surpassed the 250-yard barrier five straight times.

His command of the Tribe's attack is quantified by the fact that he averages completing passes to seven different receivers a game, in spite of the fact that he has one of the premier go-to players in the nation in All-American wideout Rich Musinski.

Not just a one-dimensional player, Campbell also is the squad's second-leading rusher from scrimmage on the season, gaining 304 yards on 63 attempts. His net rushing total on the season is reduced to 194 when yards lost on sacks are factored in (-110 yards on 17 sacks).

Campbell in a Nutshell: The following is a brief look at what could be ahead for Campbell in the remaining two games, as far as W&M single-season records are concerned:

• With 39 more completions, he will move into 10th-place on completions list (10th-place currently held by Chris Garrity, 186 in 1981).

• One more TD pass will place him in 10th-place tie (with three others, most recently Dave Corley with 18 in 1999 season) ... Four more TD passes will move him into fifth-place.

• Currently ranks sixth all-time with a .635 completion percentage

• Vying to become the sixth W&M QB to win the league's efficiency title since joining conference 11 years ago.

• A W&M QB has earned all-conference recognition of some kind in each of the past five seasons, and nine of the 11 years the College has been in the A-10 conference.

Cruising Coley: With injuries to junior starting tailback Jon Smith and sophomore Steven Hargrove, diminutive redshirt freshman tailback Delmus Coley has had to hitch Tribe's rushing attack to his 5-9, 195-pound frame over the past two games. The Virginia Beach native has only seemed to gain strength and confidence as he has taken the majority of the carries and snaps at the position that entered the season as the deepest on the Tribe's roster. Fortunately for the College's faithful, Coley has been equal to the challenge and has emerged as a legitimate workhorse with game-breaking speed.

With Smith in street clothes, and Hargrove hobbled, Coley was the featured back vs. Hofstra on an afternoon which saw the Tribe determined to establish a ground game. Sixty minutes and a career-high 25 carries later, Coley proved to be more than equal to the heavy load, as he ended the day with 133 yards and a pair of scores.

This performance came on the heels of a 24-carry, 104-yard effort vs. URI and marks the only two times this season that a Tribe running back has broken the 100-yard rushing mark. In fact, his 24 carries vs. the Rams was more than twice the number of carries that any W&M back

W&M's NCAA Ranking 2003 Statistics

	2005 Sians	ucs
Category	Rank	Leader
Rushing Off.	78 (132.5)	Nicholls State (333.3)
Passing Off.	38 (226.0)	Grambling (320.5)
Total Off.	64 (358.5)	San Diego (483.3)
Scoring Off.	67 (23.8)	Southern (43.2)
Rushing Def.	112 (222.1)	Monmouth (68.1)
Pass Def.	80 (210.4)	SW Missouri St. (119.4
Total Def.	113 (432.5)	Monmouth (224.5)
Scoring Def.	98 (31.3)	Monmouth (6.9)
Net Punting	21 (36.1)	Gardner-Webb (39.7)
Kickoff Returns	97 (18.5)	Montana (28.8)
TO Margin	54 (+0.13)	Wofford (+1.7)
Pass Eff.	12 (146.14)	San Diego (169.53)
Pass. Eff. Def.	114 (146.9)	SW Missouri St. (90.0)

W&M Individuals in the NCAA Top 25

2003 Rankings								
Passing Efficiency	Lang Campbell	10th	147.27					
Total Offense	Lang Campbell	21st	249.0					
Receptions Per Game	Rich Musinski	11th	6.6					
Rec. Yards Per Game	Rich Musinski	24th	86.88					
Punting	Mike Mesi	18th	41.16					
FG Per Game	Greg Kuehn	9th	1.38					
1	National Polls							

Network/CSTV

Sports Netv	VORK/CSIV		
Team	Record	Pts	Pvs
1. McNeese State (79)	8-1	2,422	1
2. Southern Illinois (13)	10-0	2,344	3
3. Massachusetts (3)	9-1	2,243	4
4. Wofford (3)	9-1	2,152	5
5. Montana	8-2	1,940	8
6. Delaware	9-1	1,868	2
7. Colgate	10-0	1,668	10
8. Penn	8-0	1,639	9
Western Kentucky	7-3	1,595	12
10. Western Illinois	7-3	1,503	11
11. Northern Iowa	8-2	1,461	6
12. Grambling State	8-2	1,392	13
13. Villanova	7-2	1,317	7
14. North Carolina A&T	9-1	1,249	14
Florida Atlantic	7-2	1,025	15
16. Bethune-Cookman	7-2	991	17
17. Southern	9-1	977	16
Northern Arizona	7-3	804	20
19. Fordham	8-2	748	19
20. Cal Poly	6-3	288	NR
21. Jacksonville State	6-3	286	NR
22. Northern Colorado	7-2	228	NR
23. Northeastern	6-4	217	NR
24. Georgia Southern	6-4	209	NR
25. Furman	5-4	141	18

ESPN/USA	Today Poll		
1. McNeese State (28)	8-1	1,005	1
2. Southern Illinois (9)	10-0	983	3
3. Massachusetts (1)	9-1	932	4
4. Wofford (3)	9-1	909	5
5. Montana	8-2	810	8
6. Delaware	9-1	777	2
Western Kentucky	7-3	661	9
8. Colgate	10-0	651	11
9. Pennsylvania	8-0	643	12
10. Western Illinois	7-3	642	10
11. Northern Iowa	8-2	606	6
12. Grambling State	8-2	576	13
Villanova	7-2	559	7
North Carolina A&T	9-1	512	14
Florida Atlantic	7-2	467	15
16. Southern	9-1	419	16
17. Bethune-Cookman	7-2	393	17
Northern Arizona	7-3	344	19
19. Fordham	8-2	263	21
20. Jacksonville State	6-3	123	NR
21. Cal Poly	6-3	115	NR
22. Northeastern	6-4	107	NR
Georgia Southern	6-4	93	NR
24. Alabama A&M	7-3	77	NR
25. Northern Colorado	7-2	71	NR

TIDBITS



Delmus Coley's running in the second half was a key to the Tribe's comeback win over Hofstra.

this season has carried the ball in any one game (Jon Smith 11, two times, last coming vs. JMU). Prior to the game with the Rams, Smith had been the last Tribe running back to go over the 100yard mark, when he rushed for 192 yards vs. JMU in the 10th game of the 2002 season (seven games prior to the URI contest).

With just two contests remaining, Coley leads the College in rushing yards (356), attempts (79) and rushing TDs (two). If he should finish the season as the College's leading rusher, he will become just the fourth freshman to lead the team in rushing in Laycock's 24 seasons as the head coach (joining Robert Green, 1988, Derek Fitzgerald, 1993, and Jon Smith, 2001).

In a side note, the lowest Tribe team-leading single-season rushing total for a season was 288 yards by Jeff Powell in 1982.

Rushing In: After averaging only slightly better than 110.0 yards per game through the first six contests, the Tribe's offensive attack has slashed out nearly 400 yards on the ground over the past two games (203 vs. URI and 196 vs. Hofstra). This effort, powered by Coley's emergence, has improved the team's rushing average from a season worst 110.0 (coming into the URI game), to 133.0 yards per game.

Since coming into the league in 1993, the Tribe's worst single season rushing average was 135.3, set last season (1,487 yards over 11 games).

On the Rise: Going hand-in-hand with the increased run-production, the Tribe's total offense figures have also improved dramatically over the past two games. Coming off the loss at James Madison (10/25), the team was averaging just 332.5 yards per game in total offense, a figure that is about 70 yards off the average Laycock's team's have posted in the same span (403.4 yards over 114 games since joining conference in 1993).

By maintaining, or bettering, its current 358.5 yards/game average, the College will better the lowest total offense average of any Laycock coached team in the same span (357.5 set in 1995).


If Campbell and the Tribe's passing attack can maintain its current average of 226 yards per game, it will mark the eighth-straight year that the College has averaged better then 210 yards per game in the air. The last time the College didn't average better than 210 yards passing over a season was in 1995 (160.5 yards per game).

Tale of Two Halves: Speaking of marked improvements, the Tribe's chalk talk at the half of the Homecoming win vs. Hofstra must have been something special, as the team rebounded from a 6-0 deficit over the first 30 minutes to record a 23-9 win. The 23-point outburst was not only the team's highest scoring half of the season, but possibly its best played on both sides of the ball.

Offensively, Campbell and Coley dominated

Pronounciation Guide Levern Belin - BEE-lin Greg Kuehn - KEEN Wayne Lineburg - Lin-uh-burg Andy Lovorn - LOW-vorn Marc Matthie - MATH-ee Mike Mesi - ME-see Rich Musinski - Mu-shin-skee Chris Ndubueze - N-do-bwee-zee Jordan Troester - TRO-ster Matthew Witham - WITH-um

Tribe TIDBITS



Senior FB Nick Rogers leads the Tribe with an average of 5.1 yards per carry.

the final two quarters, as Coley ripped off 116 of his 133 total rushing yards and Campbell threw for 123 of his 200 yards. Campbell completed all seven passes he attempted, including a 51yard strike to Dominique Thompson for the Tribe's first score of the game on the second possession of the half. The team's third possession of the half belonged to Coley, as he took the ball seven-straight times and moved the team 67 yards to paydirt, giving the team a 15-9 lead it would never relinquish with a one-yard TD run. This scoring scamper was set up by his career-best 49yard sprint (on a fourth and one), which set up the College at the Pride's five-yard line.

Wave That Flag: Discipline is certainly one trademark of Laycock's program, and this season is no different as the College currently is tops in the league with the fewest penalties (42) and penalty yards (43.6 yards per game – 349 total yards).

In fact, the Tribe has 13 fewer penalties and 71 less yards than the next closest league opponent (Richmond, 55 for 420 yards).

Two the Point: Fresh off two successful twopoint conversions in the win over Hofstra, William and Mary moved its team total to four twopointers on the season, the top mark in the league. The Tribe is now four of five on the year in twopoint conversion attempts, with its only miss coming vs. Northeastern, when a misfired extra point snap resulted in a failed scramble by Campbell.

Invading the Airways: After getting off to the difficult start vs. Division I-A Western Michigan, the Tribe's pass defense has been nothing short of sensational over the seven games since yielding 489 yards and six TDs to the Broncos in the season opener. W&M has allowed an average of just 170.6 yards per game and two touchdowns in the span, while gathering in five interceptions.

W&M's defense has allowed the fewest passing yards in conference play, as league opponents are averaging just 162.5 yards per game via the pass. The College has allowed just two receiving touchdowns in league play, which is five less scoring passes than the next closest conference defense (Maine, 7). **Conversion Conversation:** Despite missing one opportunity in the red zone vs. Hofstra (missed 30-yards field goal), the College still converted two of its three chances inside the Pride's 20-yards line into decisive second half TDs. The afternoon moved the College's red zone conversion percentage to a very respectable .840 on the season (21 of its 25 red zone; 13 TDs, eight FGs).

Senior Citizen: After spending the better part of the last three seasons as a reserve, senior fullback Nick Rogers has started every game at fullback, making major contributions as a standout lead blocker and steady performer when his own number is called. Perhaps the team's most improved player, Rogers has proven to the squad's most consistent ball carrier. He is currently second on the team in rushing yardage (202) and leads the team in yards per carry (5.1).

Putting his season accomplishments into perspective, coming into the year Rogers had a career rushing total of just 377 yards over 23 career games. He has already eclipsed his 11-game rushing total from a season ago (161 yards on 23 attempts) with two games remaining.

Tackle Time: W&M's duo of senior Paul Carpenter and sophomore Travis McLaurin lead a tough group of linebackers that have performed at a very consistent level all year for W&M. McLaurin is fourth in the league with 12.0 tackles per game, while Carpenter is sixth with 11.4 tackles per contest. The Tribe hasn't had a pair of players finish with over 10 tackles per game since the 2000 season, when Todd Greineder and Jimmy Cerminaro each accomplished the feat.

Talented Mr. Thompson: One player who the Tribe's coaching staff will look to step up into the void left by the injury to Wade will be athletic junior receiver Dominique Thompson. Thompson displayed his big-play ability on the team's first scoring play vs. Hofstra, as he reeled in a career long 51-yard TD spiral from Campbell, easily out striding past the Pride's defensive back to the ball and end zone.

While the Durham, NC native has only four catches on the year, to this point, two have gone for scores (as he also pulled down an acrobatic eight-yard scoring catch in the College's home loss to James Madison).

An explosive athlete with an outstanding burst off the line of scrimmage, Thompson is also one of the squad's best special teams players. In addition to his TD catch, vs. the Pride, Thompson also contributed four special teams tackles. This came one week removed from his sparkling hustle play on punt coverage against URI, when he ran down a 61-yard rocket off the foot of Tribe punter Mike Mesi and downed it on the Rams one-yard line, pinning URI against its own goal

Tribe TIDBITS

line with less than five minutes to play and the College clinging to a six-point lead.

Wade Out: Much like Rogers, wideout **Danny Wade** had saved his best performance for last, as he was having a career year through the first eight games in his senior season. Unfortunately for the College, Wade's season's is likely over after he re-injured his shoulder that had caused him to miss his sophmore season on a diving reception in the team's Homecoming win over Hofstra. Fittingly, the catch went for 22 yards and a first down.

Currently, Wade is second on the team in both receptions (29) and receiving yards (322). Both figures stand as career-highs for the Martinsville, VA native.

Wade had been especially effective over the past four weeks, as he has brought down 20 receptions for 220 yards. One week after establishing a career high both in catches and yards at fourth-ranked Delaware (7 receptions for 78 yards), Wade broke both marks against the seventh-ranked Minutemen by turning in an eight catch, 80-yard afternoon.

On the Mark: Going hand-in-hand with the College's success in the red zone has been the accuracy and strength of Tribe kicker **Greg Kuehn** right leg. Kuehn has made 11 of 16 field goals and all 17 of his PAT attempts. He leads the league, and is ninth nationally, in field goals per game (1.38). Kuehn leads the Tribe, and is fifth in the league in scoring by averaging 6.25 points per game (50 total).

When looking at the place kicking position for the College, there is certainly a legacy of success under Jimmye Laycock. In the previous 10 seasons the College has spent in the A10, a Tribe kicker has earned all-conference honors of some variety in six of those years. Steve Christie (1989) and Brett Sterba (1999) have earned All-America recognition at the position in recent years.

Just 18 games into his collegiate career, Kuehn's accomplishments already rank him amongst the College's best at his position, as he has converted 25 of his 37 career attempts (.676). With two games still remaining in his sophomore season, Kuehn's 25 FGs trails only Brett Sterba's 28 (between 1998-99) for the most by a Tribe kicker in his first two seasons as the starting kicker. Percentage wise, his 67.6 percent success rate would be third, behind Brian Morris (21 of 27, 77.7 percent, 1982-83) and Sterba (29 of 38, 76.3 percent).

A current NFL kicker with San Diego, Christie holds the Tribe's school record for career field goals with 57, acccumulated between the 1986 and 1989 seasons. Only two other players have kicked for all four seasons in a Tribe uniform; Brian Shallcross (1995-97) and Brian Morris (1982-85).



Cornerback Billy Parker has 40 tackles, three TFLs, two INTs and five pass breakups this year.

Corner Pocket: Senior cornerback Billy Parker has come on strong as of late in his final season. Parker earned the coaching staff's Defensive Player of the Week honor against Hofstra after recording seven tackles, including two TFLs, as the Tribe held the Pride to just 160 passing yards.

Putting the Pressure On: The W&M defense recorded five sacks and four other tackles for loss against Hofstra, continuing the team's trend of pressuring opponent signal callers. Leading the way, once again, was sophomore defensive end Adam O'Connor. The Greensboro, NC native and all-conference candidate made six tackles against the Pride, including three TFLs and two sacks.

For the season, O'Connor ranks third the league with six sacks, and his 12.0 TFLs is fourthbest in the conference. He has also contributed an amazing 18 quarterback hurries, by far the top mark on the squad. His six sacks, through just eight games, is already the highest single-season total for a Tribe player since former standout Luke Cullinane recorded also recorded six in his senior season of 1997. Cullinane is also the last player to turn in more than six sacks on a year, as he established the school-record for sacks in a single season with 12 in 1996.

Specializing: Tribe junior punter **Mike Mesi** is proving to be one of the team's most consistent performers on the season. The junior punter currently is second in the conference and 18th in the nation with a 41.16 yards per attempt average.

An outstanding all-around athlete, Mesi, who came to the College as a quarterback, combines a strong leg with uncanny accuracy, as he has pinched the ball inside the opponent's 20yard line 13 times this season.

William and Mary Football GAME-BY-GAME RESULTS

WMU 56, W&M 24

KALAMAZOO, MI (9/6/03) -- Chad Munson threw for 450 yards and six touchdowns as the Broncos spoiled **Lang Campbell**'s debut as W&M's starting quarterback in a 56-24 win.

Campbell played well for W&M, completing 18 of 31 passes for 181 yards and three scores, including two to **Steven Hargrove**. **Rich Musinski** had eight catches for 101 yards, leaving him six short of tying Jerry Rice's I-AA record for 100-yard games in a career.

Defensively, the Tribe was led by linebackers **Paul Carpenter** and **Travis McLaurin**, who each had 14 tackles on the evening. Senior corner **Billy Parker** had a 27-yard fumble return and linebacker **Chris Outlaw** contributed a 68-yard interception return for the Tribe defense.

Fullback **Nick Rogers** had a one-yard TD catch for the Tribe, while sophomore kicker **Greg Kuehn** nailed a 33-yard field goal and converted all three of his PAT attempts.

			1	2	3	4	Final	
	am and Ma		14		7		24	
	ern Michig		7	28	7	14	56	
	ing Summ							T .'
Qtr	Team	Score	26	c		~	1 11	Time
1st	W&M	Hargrov (Kuehn	kick)				•	5:41
	WMU	Jenning (Mench			om	Muns	son	4:46
	W&M	Hargrov	re 8 p	ass fro	om (Camp	bell	2:28
2nd	WMU	Reed 1 (Mench	run					12:43
	WMU	Mosley	7 pas	s fron	n Mı	insor	1	7:33
	WMU	(Mench Devree (Mench	11 pa	ss froi	n M	lunso	n	4:55
	WMU	Jenning (Mench	s 17 p	ass fr	om	Muns	son	2:10
3rd	W&M	Rogers	1 pass	s from	Ca	mpbe	211	6:52
	WMU	(Kuehn Thomas	s 44 pa	ass fro	om N	Auns	on	1:00
4th	WMU	(Mench Walker (Mench	8 pass	s from	Mu	inson	ı	11:26
	W&M	FG Kue						5:01
	WMU	Marks 5						2:40
		(Mench	inger	kick)				
First	Downs		v 2	V&M			WMU 26	J
	es - Yards			2-158			31-14	9
	Cmp-Int			2-19-			39-27	
	Yards		1	91			489	
	Offense			49			638	
	Plays		7				70	
	bles - Lost			-0			4-2	
	Down Conv			-17			8-12	
	lties - Yards s by - Yards			-26 -16			10-67 4-21	
	of Possess			2:34			27:26	
Rusł		1011	5	2.54			27.20	
W& 8-14,	M: Hargrov , Musinski 1							
(-3).	II. Dead 10	0 0 C M-	ulra E	22 1	I		14 D.	ah 1.0
	U: Reed 18	5-80, Ma	iks 5-	32, IV	uns	on 6	-14, Dra	icn 1-9,
Passi	ings 1-8.							
	M: Campbe	11 18-31-	1 191	(3 TT)) I	awre	ence 1-1	10
	U: Munson							
	iving				,			
W&1	W&M: Musinski 8-101, Hargrove 3-41 (2 TD), Wade 2-19,							le 2-19,
Smith 2-15, Coley 2-5, Trinkle 1-9, Rogers 1-1.								
WMU: Thomas 5-139 (TD), Mosley 4-56 (TD), Chestnut 4-						stnut 4-		
50, Jennings 3-126 (2 TD), Devree 3-29 (TD), Walker 3-22						er 3-22		
(TD), Reed 2-49, Johnson 2-7, Kiner 1-11. Defense								
		in 14 (2)	FFI /	ack)	Car	nont	or 14 (EL	F sack)
	M: McLaur 8, Parker 3					pente	л 14 (Г Г	, sack),
	ndance: 25		anaw	2 (11 1	·).			
		,						

W&M 34, VMI, 24

LEXINGTON, VA (9/13/03) -- Redshirt freshman **Matt Trinkle** caught his first career touchdown pass with 9:20 remaining in the fourth quarter to break a 24-24 tie, and William and Mary held on for a 34-24 victory over VMI before a crowd of 7,125 at Alumni Memorial Field.

The Tribe (1-1, 0-0) captured its 18th consecutive victory over the Keydets, though VMI gave W&M quite a test in the 60th-straight meeting between the squads.

Quarterback Lang Campbell tossed three touchdown passes, while linebacker Travis McLaurin paced the defense with a 28-yard fumble return for a touchdown and a blocked field goal. Also, defensive end Adam O'Connor had two tackles for loss, a sack, a forced fumble and a fumble recovery in his first career start.

Steven Hargrove, who came in as the Atlantic 10's leader in all-purpose yards, caught his third touchdown pass of the season and racked up 146 all-purpose yards to remain tops in the conference.

	Willi	am and Ma	ury	1 3	2 7			Final 34		
	VMI		-	0	10	7	7	24		
	Scoring Summary									
	Qtr	Team	Score						Time	
	1st	W&M	FG Kuel						0:00	
	2nd	VMI	Mizzer 5						10:06	
			(Sharpe							
		VMI	FG Shar	pe 36	5				5:14	
	W&M Wade 10 pass from Campbell 2:00									
	(Kuehn kick) 3rd W&M McLaurin 28 fumble return 14:20									
	3rd	W&M				le re	turn		14:20	
		VMI	(Kuehn						10.00	
		VIVII	Mizzer 1						12:30	
		MIC NA	(Sharpe	KICK)			C		9.10	
		W&M	Hargrov (Kuehn	e 48]	pass 1	rom	Cam	рвен	8:10	
	4th	VMI	Wilson 1						13:35	
	40	VIVII	(Sharpe						15:55	
		W&M	Trinkle	$\frac{KICK}{2}$	from	Cor	nnh	.11	9:20	
		W &IVI	(Kuehn			i Cai	npoe	:11	9:20	
		W&M	FG Kuel						2:05	
		vv œlvi	TO Kuci	uii 47					2.05	
				v	V&M			VMI	r	
	First	Downs		i.				19		
		es - Yards			- 1-139)		41-1	41	
		Cmp-Int		2	4-12-	2		27-1-		
	Pass	Yards				2		219		
		Offense		1 3	06			360		
		Plays		6				68		
		oles - Lost						4-2		
		Down Conv		5	-0 -16			4-12		
	Pena	lties - Yard	s	7	-54			4-27		
	Sack	s by - Yard	s	3	-26			4-31		
	Time	of Possess	sion		2:18			27:42	2	
	Rush	ning								
	W&1	M: Campb	ell 17-52,	Cole	y 4-2	8, Ro	ogers	4-26, 5	Smith 9-	
	21, H	largrove 5-	15, TM 2-	(-3).						
	VMI	: Mizzer 22	2-130 (2 T	D), Si	nellin	g 6-2	4, G	reen 5-	2, TM 1-	
1	0, Wi	ilson 7-(-15	5).							
	Passi									
1	W&1	M: Campb	ell 12-24-2	2 167	(3 TI	(נ				
		Wilson 1	4-27-1 219	1.						
		iving								
	W&	M: Musins	ki 4-53, Ha	argro	ve 3-6	3 (T	D), V	Vade 2-	13 (TD),	
	Pitts 1-27, Smith 1-9, Trinkle 1-2 (TD). VMI: Burden 3-77, Snelling 3-36, Carlson 3-33, Price 2-42,									
	VIVII	: Burden 3	-//, Snell	ing 3	-36, (aris	on 3	-35, Pri	ce 2-42,	
	Mizzer 2-19, Fox 1-12.									
	Defense W. M. Daho & Niekell 6 (and) Lewis 6 (2 TEL) O'Connor									
	W&M: Bobo 8, Nickell 6 (sack), Lewis 6 (3 TFL), O'Connor 5 (2 TFL, FF, FR, sack), McLaurin 3 (FR, TD, blocked FG),									
	J (2 Darly	1 FL, FF, F er 2 (INT)	к, sack), 1	VICLa	urm .	5 (FF	, 11	, DIOCI	(eu FU),	
		ndance: 7,	125							
	Aue	nuance. /,	123							

No. 4 NU 48, W&M 14

BOSTON, MA (9/20/03) - Just days after Hurricane Isabel affected life in and around the Williamsburg area, the W&M football squad ran into another power, this time in the force of No. 4 Northeastern. The Huskies broke open a close game in the third quarter and pulled away for a 48-14 win over the Tribe.

W&M (1-2, 0-1) spotted NU a 3-0 lead but took the lead when junior quarterback **Lang Campbell** connected with senior All-America candidate **Rich Musinski** on a 25-yard touchdown pass with just over eight minutes remaining in the first quarter.

W&M closed a 17-6 halftime margin to within three points at 17-14 in the third quarter on a TD pass from Campbell to **Danny Wade**. That's when Northeastern (4-0, 1-0) did its own imitation of Hurricane Isabel, as the Huskies scored on a seven-yard run by Anthony Riley, and added a safety and two more touchdown runs in the third quarter to take a 41-14 lead into the final stanza.

			1	2	3	4	Final	
Willi	am and Ma	arv	6	0		4	гша 14	
	heastern	u y	10	7		7	48	
	ing Summ	arv	10	'	21	'	10	
Otr	Team	Ścore						Time
1st	NU	FG Kes	ic 36					12:56
	W&M	Musins	ki 25 p	ass f	rom	Cam	pbell	8:16
		(Kuehn	kick)				-	
	NU	Gale 2						0:42
		(Kesic						
2nd	NU	Harris 4						5:57
3rd	W&M	(Kesic			C	- 1 11		10.54
Sra	W&M	Wade 9	pass n	om	Cam	pben		10:54
	NU	(Campl Riley 7)				8:19
	NO	(Kesic	tick)					0.19
	NU	Team s						6:35
	NU	Harris						3:36
		(Mitche)				
	NU	Hopkin						0:12
		(Kesic	kick)					
4th	NU	Gyles 7	run					8:53
		(Kesic	kick)					
			***		r		UD	
Einst	Downs		17 W	&M	L		UD 26	
	les - Yards			-106			20 65-36	6
	Cmp-Int			-10c			15-8-0	
Pass	Yards		17		2		147	0
	Offense		28				513	
	Plays		54				80	
	bles - Lost		4-3				0-0	
	Down Conv		3-				8-14	
Pena	lties - Yard s by - Yard	s	3-2				10-85	
			2-				1-4	
	of Possess	sion	22	:55			37:05	
Rush	ung M: Coley 9	0 70 Hor	arouo 4	27	Doc	ore	4 15 M	Jourin
33	Campbell 4	3 - 70, Hai (2 DT)	Darro	н 1	, κοε 1 Μ	icinc	4-15, 100	
NU:	Harris 14-	123 Gyle	s 12-8	Ti	m G	ale 1	5-81 Ri	lev 10-
41.F	rench 3-14,	Hopkins	2-9. Mi	tche	111-9	Bra	dv 5-4. J	ohnson
	TEAM 2-(-		- ,			, .		
Pass	ing							
W&	M: Campb	ell 13-23-	2 175 (2 TI	D), L	awre	ence 0-2-	0 0.
	Brady 7-14	4-0 142, C	Cassidy	1-1-	-0 5.			
	eiving Maxia 5		M	1.: 0	50/7	יוחי	D:4- 2 24	C-1-
	W&M: Wade 5-66 (TD), Musinski 2-50 (TD), Pitts 2-35, Coley							
2-5, Bratton 1-10, Z. Smith 1-9. NU: Mitchell 4-81, Riley 1-30, Parks 1-16, Harris 1-15, Gyles								
NU: Mitchell 4-81, Riley 1-30, Parks 1-16, Harris 1-15, Gyles 1-5.						, Gyics		
Defense								
	W&M: Bobo 12, Outlaw 11, Carpenter 11, McLaurin 10,							
Ndut	Ndubueze 8, McCarthy 5 (sack), Wright 4 (2 TFL, sack).							
Atte	ndance: 4,	921						

William and Mary Football GAME-BY-GAME RESULTS

No. 4 UD 41, W&M 27

NEWARK, DE (10/4/03) - Traditionally, football contests between William and Mary and Delaware are fast-paced, high-scoring affairs that leave the fans of both squads on the edge of their seats. This year's game at Delaware Stadium was no different, as the two squads combined for over 800 yards of total offense, but in the end, the Blue Hens were too much for the Tribe, as No. 4 Delaware prevailed 41-27 before a crowd of 20,485 fans under the lights.

Tribe junior quarterback Lang Campbell had an outstanding game in his fourth career start, completing 27 of 37 passes for 278 yards, all career-highs, plus three touchdowns. On the receiving end of nine of those passes was senior wideout **Rich Musinski**, who finished with 109 yards and three touchdowns. Musinski went over the 100yard mark for the 18th time in his career, leaving him five short of tying Jerry Rice's I-AA record.

The Tribe (1-3, 0-2) hung in throughout the game but could not battle back to even the score, as the Blue Hens moved to 5-0 on the season.

1 2 3 4 Final									
	am and Ma	ry	0	10	7	10	27		
Delaware 14 14 6 7 41									
	Scoring Summary Qtr Team Score Time								
1st	UD	Score	no 72	noce f		Uall		Time 12:49	
150	UD	Crescion			TOIL	пап		12.49	
	UD	(Shushman kick) Bleymaier 8 run 1:31							
2nd	W&M	(Shushn Musinsk	nan ki ci 8 pa	ick) iss fro	m C	Camp	bell	13:51	
	UD	(Kuehn Jenkins	kick)			-		9:05	
	02	(Shushn		ck)				2100	
	UD	Hall 15 (Shushn	run	ŕ				0:49	
	W&M	FG Kue						0:00	
3rd	W&M	Musinsk	ci 18 r	bass fr	om	Cam	nhell	12:13	
oru		(Kuehn	kick)			cum	poon		
	UD	Bennett (run fail						5:08	
4th	W&M	FG Kue						14:12	
	UD	Jenkins (Shushn		ck)				13:17	
	W&M	Musinsk	ci 9 pa		m C	Camp	bell	8:21	
		(Kuehn	kick)						
			v	V&M			UD		
First	Downs		2				20		
	es - Yards			3-96			50-20	1	
	Cmp-Int			7-27-0)		19-11		
	Yards			78			236		
Total	Offense		3	74			437		
	Plays		7				69		
	bles - Lost		6				3-1		
	Down Conv			-12			8-16		
	Ities - Yards			-55			6-45		
	s by - Yards of Possess			-0 9:47			3-17 30:13		
Rusł		1011	2.	2.47			50.15		
W&	M: Rogers	9-48, Car	npbel	1 13-1	7, C	oley	4-14, H	argrove	
	Smith 5-8. Jenkins 18	71 (2 TT	$\mathbf{D} \mathbf{P}_{2}$	nnatt	17	66 (T	רע. שיר (ת	11 11 57	
	, Bleymaie			meu	1/-	00 (1	<i>D</i>), на	u 11- <i>31</i>	
Pass		10(10).						
W&!	M: Campbe					0			
	Hall 11-18- iving	-0 230 (11	D), L(ng 0-	1-0	0.			
		ki 9-109 (3 TD)	Wad	e 7-	78 P	itts 4-38	Smith	
	W&M: Musinski 9-109 (3 TD), Wade 7-78, Pitts 4-38, Smith 2-16, Hargrove 2-15, Bratton 1-10, Rogers 1-6, Thompson 1-								
6.									
NU:	Ingram 3-9 cione 1-23,	97, Bleym	aier 2	2-48, 1	Lon	g 2-7	, O'Nei	11 1-32,	
Defe	nse								
	M: McLaur aw 6 (FF), 0				ewi	s 6, E	Bobo 6 (l	FF, FR),	
	ndance: 20		2 (11						

No. 7 UMass 24, W&M 14

WILLIAMSBURG, VA (10/11/03) - Entering the fourth quarter facing a 17-0 deficit, William and Mary forced a pair of turnovers and converted them into two touchdowns, but the Tribe comeback fell short, as W&M fell to UMass, 24-14, in its home opener at Zable Stadium.

W&M got on the scoreboard when quarterback Lang Campbell hit Steven Hargrove for a 51-yard score to make the margin 17-7 in favor of the Minutemen. That score came immediately after a fumble recovery by the Tribe. On the next UMass possession, sophomore linebacker Travis McLaurin intercepted a Jeff Krohn pass, setting up a touchdown run by senior Nick Rogers to close the gap to 17-14.

However, W&M (1-4, 0-3) could not take the lead, as UMass scored another TD and later picked off a Campbell pass in the end zone to ensure the victory, as the Minutemen improved to 4-0 in league play this season.

Campbell threw for 265 yards in the losing effort for W&M, while McLaurin and fellow linebacker Paul Carpenter combined for 32 tackles. The Tribe recovered two fumbles and picked off two passes on the afternoon.

Mass	sachusetts		1 10	2 0	3 7		Final 24	
	iam and Ma		0	0	0	14	14	
	ing Summ	ary Score						T
Qtr 1st	Team UMass	Demers (Torres						Time 10:17
3rd	UMass UMass	FG Tor Demers	res 29 s 1 run					2:28 8:00
4th	W&M	(Torres Hargro (Kuehn	ve 51 p	ass fr	om	Cam	pbell	14:38
	W&M	Rogers (Kuehn	14 rún					7:57
	UMass	Stewart		ss fro	m K	rohn	I	4:23
East	Damas			&M			UMa:	ss
	Downs les - Yards		26	-48			17	6
			23	-48 -23-2	,		53-24 29-23	
	Cmp-Int Yards		26				29-25)-1
	l Offense		31				488	
	l Plays		52				85	
Fum	bles - Lost		3-				3-2	
	Down Conv		4-				8-19	
Pena	Ities - Yard	\$	5-				11-95	
Sack	s by - Yard	s	0-	0			1-7	
	e of Possess		23	:06			36:54	
Rush								
	M: Roger						2, Smit	h 4-11,
Harg	rove 2-1, C	Coley 4-(-	1), Mu	sinski	i 2-(-6).		
	ass: Demer	s 26-171	(2 TD), Ba	ylar	k 21	-77, Kro	ohn 3-8,
	2-(-4), Jimr	me Howa	urd 1-(-	6).				
Pass		11 22 20	1 265					
	M: Campb ass: Krohn							
	eiving	25-52-22	242 (11	<i>,</i>).				
	M: Wade 8	-80 Haro	rove 5-	91 (Т	D)	Pitts	3-50 N	lusinski
3-30	, Coley 2-7	. Rogers	1-5. Lu	stig 1	-2	- 100		aomoni
NU:	Stewart 5-	52 (TD).	Bavlarl	k 4-22	2. P	eeble	r 3-72. I	Howard
3-30	, Demers 3	-26, Owu	mi 2-20	5, Loi	ndo	n 2-9	, Opie 1	-5.
Defe	nse							
W&	M: Carpen	ter 19 (T	FL, FR	t), M	cLa	urin	13 (TFL	., sack),
	bueze 10, 1		Riley 9	(FF,	FR	, 2 F	PBU), Pa	arker 9,
	onnor 9 (TH							
Atte	ndance: 4,	868						
1								

JMU 24, W&M 17

WILLIAMSBURG, VA (10/18/03) - James Madison used a pair of big plays in the first half that resulted in two scores and controlled possession for a majority of the second half to hold off William and Mary, 24-17, before a crowd of 8,038 at Zable Stadium.

Despite the loss, it was an eventful day for the Tribe, as senior wideout **Rich Musinski** broke another school-record. This time, he passed Dave Conklin to become the school's all-time leader in receptions. Musinski finished the game with 10 catches for 137 yards.

The Tribe took an early lead on a field goal by sophomore **Greg Kuehn**, and after a Dukes score, Kuehn converted another kick to close the gap to 7-6. Then, JMU's Cortez Thompson ran a punt back 70 yards for a score, giving JMU a 14-6 advantage.

W&M (1-5, 0-4) tied the game up when junior wideout **Dominique Thompson** caught his first career TD pass early in the second quarter and quarterback **Lang Campbell** scrambled in for the two-point conversion. But JMU (4-3, 3-2) bounced back to score a TD late in the half for a 21-14 lead. Kuehn nailed another field goal on the last play of the half to make it 21-17, but the only scoring left to be done in the game was a 26-yard field goal by JMU's David Rabil late in the contest.

Willi	s Madison am and Ma ing Summ	ıry	1 14 6	2 7 11	3 0 0		Final 24 17	
	Team							T
		Score	~ 1					Time
1st	W&M	FG Kuehr						11:18
	JMU	Banks 1 r						9:59
		(Rabil kic						
	W&M	FG Kuehr						7:45
	JMU	Thompson	n 70) punt	retu	rn		2:07
		(Rabil kic	k)					
2nd	W&M	Thompson		pass fr	rom	Cam	pbell	12:41
		(Campbel					P	
	JMU	Fenner 11						0:32
	JIVIO	(Rabil kic		1				0.52
	XY O M							0.00
	W&M	FG Kuehr		,				0:00
4th	JMU	FG Rabil	26					1:07
				V&M			JMU	
	Downs			0			20	
Rush	es - Yards			5-114			58-19	6
Att-0	Cmp-Int		3	7-22-0)		9-8-0	
	Yards		2	58			113	
Total	Offense			72			309	
	Plays		6				67	
	bles - Lost			-0			2-1	
	Down Conv	,		-13			5-12	
	lties - Yard			-35			6-62	
	s by - Yard			-35			2-9	
	of Possess	sion	2	6:13			33:47	
Rusi					_			
W&	M: Smith	1-41, Camp	bel	1 5-35	, Ro	gers	6-34, H	argrove
1-5,	Coley 2-(-1).						
		2-138 (TD),	Fei	nner 1	4-75	(TI)), Brans	sford 3-
15, L	eZotte 9-(-	32).						
Pass	ing							
		ell 22-37-0	258	(TD).				
JMI	LeZotte	8-9-0 113.						
	iving							
		ki 9-117 W	/ade	3-40	Ro	oers	3-38 C	olev 2-
	W&M: Musinski 9-117, Wade 3-40, Rogers 3-38, Coley 2-							
15, Hargrove 2-11, Bratton 1-15, Smith 1-14, Thompson 1-8. JMU: Banks 3-24, Tolley 2-24, Harrison 2-12, Boxley 8-53.								
	Defense W&M: Carpenter 16 (FF), McLaurin 13 (TFL, sack), Miller							
11.0	wi: Carpen	ter 10 (FF),		Lauri	113	CIF	L, Sack)	, winner
		Pendleton 1	I, E	5000 9	, 0	Con	nor 6 $(2$	sacks),
	v 4 (sack).							
Atte	ndance: 8,	038						

William and Mary Football GAME-BY-GAME RESULTS

W&M 37, URI 24

KINGSTON, RI (10/25/03) - A steady dose of offensive firepower and a key defensive touchdown late in the game led William and Mary past Rhode Island, 37-24, in Atlantic 10 Football action at Meade Stadium.

The win breaks a four-game losing streak for W&M, which improves to 2-5 on the season. Senior wideout **Rich Musinski** led the way by snagging a career-high 13 passes for 191 yards, going over the 100-yard mark for the 20th time in his career and keeping alive his pursuit of Jerry Rice's I-AA record of 23 career 100-yard games.

The victory was clinched late for the Tribe on a key defensive play late in the game. Trailing 30-17 after a field goal by Tribe sophomore **Greg Kuehn**, URI immediately got back into the game on a 97-yard kick return for a score with just over eight minutes left. After the Rams defense held, URI took to the field trailing by six points and trying to rally to stun the Tribe.

But URI's chances ended when the W&M defense scored its second touchdown of the season, as an option pitch by the Rams' quarterback went awry, and W&M sophomore defensive end Adam O'Connor fell on the ball for the score.

			1	2	3	4	Final	
Willi	am and Ma	ry	3	17	7	10	37	
	e Island		10	0	7	7	24	
	ng Summa							
	Team	Score						Time
1st	URI	Green 36						6:43
	MAC NA	(Laisle ki						4.10
	W&M URI	FG Kuehi FG Laisle						4:19 0:17
2nd	W&M	Smith 20		from	Car	mnha	11	13:46
Znu	wani	(Kuehn ki		sitom	Ca	mpoc	11	15.40
	W&M	FG Kuehi						6:26
	W&M	Musinski			om (amp	bell	0:28
		(Kuehn ki				- mp		0.20
3rd	URI	Williams		un				4:49
		(Laisle ki						
	W&M	Musinski	11 I	bass fr	om	Cam	obell	2:52
		(Kuehn ki	ck)					
4th	W&M	FG Kuehi	1 2 I					8:35
	URI	Williams	93 k	tickof	f ret	urn		8:20
		(Laisle ki						
	W&M	O'Connoi		umble	e rec	overy	/	3:38
		(Kuehn ki	ck)					
							UDI	
Einst	Deserve			V&M			URI	
	Downs es - Yards		2	9 8-203			20 49-25	0
	mp-Int			8-205 9-19-(18-10	
Pass	Mp-Int Varde			9-19-0 74	,		77	-2
	Offense		4				336	
	Plays		7				67	
	les - Lost		0				2-1	
	own Conv.			-14			6-14	
Penal	ties - Yards			1-74			3-24	
Sacks	s by - Yards		2	-21			2-10	
Time	of Possess	ion	3	6:41			23:19	
Rush								
W&I	A: Coley 2	4-104, Rog	ers '	7-35, 8	Smi	th 9-3	84, Camj	pbell 6-
26, W	/ade 1-5, T	M 1-(-1).					10.00	
		7, Green 6	-86	(TD)), W	illian	ns 12-8:	5 (TD),
Passi	on 9-(-9)							
		11 19-29-0	274	(2 TT				
URI	Johnson 1	0-18-277	274	(511	<i>)</i> .			
Rece		0-10-2 77.						
		ri 13-191 <i>(</i> 2	TD) Sm	ith 2	2-36 (TD) Br	atton 1-
18. P	itts 1-15. C	ti 13-191 (2 oley 1-10, ^v	Wad	le 1-4.			12), 21	
URI:	Brown 4-4	0, William	s 2-	19, Gi	reen	2-5.	Horne 1	-8.
Defe				, -		,		
W&I	M: McLau	rin 13, Mil	ler	10 (2	TF	L), B	obo 10	(PBU),
		Connor 8 (TFL	., FF, 1	FR,	TD),	Parker 8	(INT).
Atter	ndance: 4,0	98						

W&M 23, Hofstra 9

WILLIAMSBURG, VA(11/1/03) - Redshirt freshman tailback **Delmus Coley** rushed for a career-high 133 yards on 25 carries and scored twice in the second half as William and Mary rallied to defeat Hofstra, 23-9, before a Homecoming crowd of 9,051 at Zable Stadium.

In addition to it being W&M's secondstraight victory, the win also saw senior wideout **Rich Musinski** break the Atlantic 10's all-time receiving yardage record, as he made five receptions for 44 yards, including a 13-yard catch in the second quarter that broke Brian Forster's mark of 3,944 career receiving yards.

W&M (3-5, 2-5) trailed 9-0 with just under nine minutes remaining in the third quarter when junior quarterback **Lang Campbell** hit junior wideout **Dominique Thompson** on a 51-yard play-action pass to cut into the deficit.

On the Tribe's next possession, Coley broke free for a 49-yard run that brought the ball all the way down to the Hofstra five-yard line. Three plays later, Coley carried the ball in from the oneyard line to give the Tribe a 13-9 advantage. Campbell then carried the ball in for the two-point conversion to put the College up by six points.


Clinging to the six-point lead, Coley set the final margin when he went off left-tackle from 19 yards out to cap a five-play, 74-yard drive with just over 12 minutes remaining in the game. Musinski then caught a conversion pass from Campbell to make the final margin 23-9.

	tra am and Ma ing Summ		1 3 0	2 3 0		0	Final 9 23	
	Team	Score						Time
1st	HU	FG Ond	orato 2	0				9:41
		FG Ond						8:35
3rd	HU HU	FG Ond	orato 3	5				11:04
	W&M	Thomps	son 51	pass	fron	ı Ca	mpbell	8:23
		(Kuehn						
	W&M	Coley 1						3:45
		(Kuehn						
4th	W&M	Coley 1						12:30
		(Kuehn	kick)					
			н	T			W&N	л
First	Downs		24				19	
	es - Yards			-219)		36-19	6
	Cmp-Int			3-18-			23-14	
	Yards		16	50			200	
Total	Offense		37	9			396	
	Plays		77	7			59	
	bles - Lost		1-	3-1				
	Down Conv		3-				3-11	
	lties - Yard		5-	45			3-25	
	s by - Yard		2-	/			4-14	
	of Posses	sion	33	8:57			26:03	
Rush		5 122 (27		0.000.001	h 11 -	7 25	Honomor	a 2 14
	M: Coley 2 inski 1-12,			amp	ben i	-55,	nargrov	/e 2-14,
	Dimmie 2			, 11 4	57 D	orra	1 12 B	ukula 5
	Volman 1-4						1-12, Dt	ikuid J=
Passi		, 10, 1-0	, 2161	511 5	(11	/.		
	M: Campb	ell 14-23-	0 200	(TD)				
	English 18			()				
Rece	eiving							
	M: Musins						ers 2-23	, Coley
	, Wade 1-2							
	Bryant 6-		on 5-6.	3, Irt	oy 3-	15,	Crensha	w 2-11,
Perry	/ 1-11, Wol	man 1-9.						
Defe	nse M: Carper	tor 14 M	Jav	n 11	(TE	ירד	Dobo 11	(TEL)
	oueze 11 (7							
	ndance: 9.		u 9, c	, C01	mor	1 (5	11.1., 2 8	sacks).
Alle	nuance. 9,	0.51						



Top: Senior Rich Musinski broke the Atlantic 10's career receiving yardage list in the win over Hofstra.

Bottom: Dominique Thompson's 51-yard touchdown pass started the Tribe's rally en route to the 23-9 victory over the Pride.



William and Mary Football ALPHABETICAL ROSTER

No.	Name	Cl	Pos	Ht	Wt	High School	Hometown
82	Baker, Eric	Fr	WR	6-0	185	Montoursville	Montoursville, PA
60	Ball, Stephen	RF	OL	6-3	280	Hylton	Dumfries, VA
9	Bobo, Marques	Sr	DB	5-10	200	Charlotte Latin	Charlotte, NC
64	Bowles, Jason	Fr	DL	6-3	240	Phoebus	Hampton, VA
40	Bratton, Adam	So	TE	6-3	245	Montoursville	Montoursville, PA
84	Burrow, Brandon	Fr	WR	5-9	175	Colonial Heights	Colonial Heights, VA
12	Campbell, Lang	Jr	QB	6-3	200	Handley	Winchester, VA
37	Carpenter, Paul	Sr	LB	6-1	210	Handley	Winchester, VA
22	Cason, Stephen	So	DB	6-0	202	James River	Richmond, VA
50	Clarke, Charlie	RF	LB	6-0	225	Highland Park	Highland Park, TX
73	Cochran, Brent	Fr	OL	6-4	280	South Lakes	Reston, VA
32	Coley II, Delmus	RF	RB	5-9	195	Floyd Kellam	Virginia Beach, VA
92	Daush, Bobby	RF	DL	6-2	240	Christian Brothers	Memphis, TN
15	Davis, Corey	RF	QB	6-1	190	Deep Creek	Chesapeake, VA
43	Faha, Chris	So	FB	6-1	210	Good Counsel	Silver Spring, MD
62	Falbo, Graham	Fr	OL	6-0	235	Westfield	Centreville, VA
75	Grenz, Michael	So	OL	6-3	282	Wayne Hills	Wayne, NJ
95	Griffin, Jr., Jerome	Jr	DL	6-3	240	Crestwood	Sumter, SC
1	Hargrove, Steven	So	RB	6-1	240	Woodberry Forest	Alexandria, VA
51	Harrell, Wade	Jr	DL	6-2	230	Smithfield	Smithfield, VA
88	Holston, Nathan	RF	WR	6-0	190	Monacan	Mechanicsville, VA
67	Horvath, Ryan	Fr	LB	6-1	210	Midlothian	Midlothian, VA
87	Jackson, Paris	Fr	WR	6-1	200	Westfield	Centreville, VA
7	Jacobs, John	Fr	QB	6-2	190	Gaithersburg	Gaithersburg, MD
70	Jones, Ryan	Fr	DL	6-3	240	Blacksburg	Blacksburg, VA
96	Kelly, Justin	Jr	DL	6-2	260	Lafayette	Williamsburg, VA
45	Kimber, Chris	So	DB	6-2	212	Watkins Mill	Gaithersburg, MD
25	Kuehn, Greg	So	K	6-2	195	Potomac Falls	Potomac Falls, VA
16	Lawrence, Ben	So	QB	5-10	180	Gloucester	Gloucester, VA
90	Lewis, Donté	Sr	DL	6-3	255	Eleanor Roosevelt	Bowie, MD
18	Lovorn, Andy	Jr	WR	6-3	200	Myers Park	Charlotte, NC
63	Lumm, Ryan	So	OL	6-3	265	Santa Margarita	Mission Viejo, CA
33	Lustig, Josh	Jr	WR	5-9	175	Cathedral Prep	Erie, PA
99	McCarthy, Michael	Jr	DL	6-3	260	Cumberland Valley	Mechanicsburg, PA
52	McLaurin, Travis	So	LB	5-11	226	Thomas McKean	Wilmington, DE
23	McLaurin, Trevor	RF	RB	5-11	195	Thomas McKean	Wilmington, DE
13	Mesi, Mike	Jr	P/K	6-0	190	Monmouth Regional	Eatontown, NJ
21	Miller, James	So	DB	6-1	195	Lake Taylor	Norfolk, VA
79 69	Morgan, Matt	So	OL	6-6	325	Joe T. Robinson	Little Rock, AR
68 4	Morris, Cody	Fr	OL	6-3	275	Hazelton Area	Jeansville, PA
4	Muldrow, Leonard	RF	DB OL	5-9	175 285	Ocean Lakes	Virginia Beach, VA
59	Mulloy, Patrick	So		6-3		Salesianum	West Chester, PA
44 54	Musinski, Rich Ndubueze, Chris	Sr	WR	6-1 6-1	195	Wyoming Area Dematha	West Pittston, PA Lanham, MD
54 57	Neely, Brian	So RF	LB OL	6-4	237 275	Lee Davis	Mechanicsville, VA
27	Nicholas, Joseph	Fr	DB	6-3	275	Hazelton Area	Sugarloaf, PA
55	Nickell, Ryan	RF	LB	6-2	205	Tabb	Yorktown, VA
97	O'Connor, Adam	So	DL	6-6	250	Ragsdale	Greensboro, NC
39	O'Neill, T.J.	Fr	LB	6-1	220	Tabor Academy	Duxbury, MA
72	Oliver, Justin	Fr	OL	6-4	270	Gettysburg	Fairfield, PA
46	Otey, Matt	Fr	RB	5-11	190	Hershey	Hershey, PA
53	Outlaw, Chris	So	LB	6-0	208	Johnson County	Wrightsville, GA
38	Page, David	Fr	DB	5-9	180	Cardinal Mooney	Sarasota, FL
17	Parker, Billy	Sr	DB	6-1	195	Atlee	Mechanicsville, VA
26	Parrott, LeVince	RF	RB	5-9	170	Lafayette	Williamsburg, VA
6	Patterson, Corey	Jr	DB	5-11	190	New Kent	New Kent, VA
5	Patterson, Craig	Jr	DB	5-11	197	New Kent	New Kent, VA
81	Payne, Daniel	RF	WR	6-0	195	Cave Spring	Roanoke, VA
98	Pearce, B.J.	Fr	TE	6-3	235	Halifax County	Vernon Hill, VA
58	Pendleton, Larry	So	DL	6-3	285	Booker T. Wash.	Norfolk, VA
19	Pitts, Jr., John	Jr	WR	6-3	215	East Forsyth	Kernersville, NC
10	Potts, Michael	Fr	QB	6-4	205	Middletown	Middletown, DE
91	Pritchard, John	RF	K	5-11	209	Atlee	Mechanicsville, VA
74	Pugh, Brandon	Fr	DL	6-3	250	Indian River	Chesapeake, VA

65	Ridjaneck, Matt	So	OL	6-5	265	Center	Monaca, PA
36	Riley, Richard	RF	DB	6-1	175	Gaithersburg	Gaithersburg, MD
24	Rogers, Nick	Sr	FB	5-11	220	Garfield	Garrettsville, OH
56	Sharma, Atul	So	OL	6-3	290	Eleanor Roosevelt	Greenbelt, MD
35	Shaw, Jonathan	So	DB	6-0	190	Lake Brantley	Altamonte Springs, FL
47	Shepherd, Marcus	Fr	LB	5-11	200	Parkdale	Landover, MD
28	Slye, Cedric	RF	DB	5-10	182	St. Johns	Washington, DC
2	Smith, Jon	Jr	RB	6-1	210	Country Day	Cincinnati, OH
71	Stewart, Brad	Fr	OL	6-3	280	Bethel Park	Bethel Park, PA
61	Stocki, Steve	Sr	OL	6-3	285	Liberty	Bealeton, VA
29	Stout, Zachary	RF	DB	5-10	185	Lee-Davis	Mechanicsville, VA
14	Taylor, Christian	RF	QB	6-4	185	Grafton	Yorktown, VA
80	Taylor, John	RF	WR	6-1	180	St. Albans	Washington, DC
3	Thompson, Dominique	Jr	WR	6-1	185	Riverside	Durham, NC
85	Trinkle, Matt	RF	TE	6-4	232	Allentown Cent. Cath.	Whitehall, PA
83	Troester, Jordan	RF	TE	6-3	210	New Kent	Providence Forge, VA
69	Turner, William	Fr	LB	6-1	220	Franklin County	Wirtz, VA
30	Viola, Tony	Fr	RB	6-1	220	Stonewall Jackson	Broadway, VA
41	Wade, Danny	Sr	WR	6-5	210	Martinsville	Martinsville, VA
66	Walker, Jake	RF	OL	6-3	265	Lafayette	Ellisville, MO
93	Watson, Jonas	So	LB	6-2	240	Bethel	Hampton, VA
42	Wertman, Ryan	Jr	FB	6-1	200	Marian Catholic	Tamaqua, PA
34	Wheeler, Thad	Jr	LB	6-1	215	Sequoyah	Canton, GA
8	Wheeling, Alan	RF	DB	5-9	170	Pulaski County	Dublin, VA
77	Williamson, Brian	Fr	DL	6-4	255	Whiteville	Nakina, NC
78	Witham, Matthew	Jr	OL	6-6	330	Tatnall School	Newark, DE
94	Wright, Josh	RF	DL	6-2	227	Amherst County	Madison Heights, VA
48	Yocum, Nic	Fr	LB	6-1	205	State College	Boalsburg, PA

William and Mary Football NUMERICAL ROSTER

1	Hargrove, Steven	RB	35	Shaw, Jonathan	DB	67	Horvath, Ryan	LB
2	Smith, Jonathan	RB	36	Riley, Richard	DB	68	Morris, Cody	OL
3	Thompson, Dominique	WR	37	Carpenter, Paul	LB	69	Turner, William	LB
4	Muldrow, Leonard	DB	38	Page, David	DB	70	Jones, Ryan	DL
5	Patterson, Craig	DB	39	O'Neill, T.J.	LB	71	Stewart, Brad	OL
6	Patterson, Corey	DB	40	Bratton, Adam	TE	72	Oliver, Justin	OL
7	Jacobs, John	QB	41	Wade, Danny	WR	73	Cochran, Brent	OL
8	Wheeling, Alan	DB	42	Wertman, Ryan	FB	74	Pugh, Brandon	DL
9	Bobo, Marques	DB	43	Faha, Chris	FB	75	Grenz, Michael	OL
10	Potts, Michael	QB	44	Musinski, Rich	WR	77	Williamson, Brian	DL
12	Campbell, Lang	QB	45	Kimber, Chris	RB	78	Witham, Matthew	OL
13	Mesi, Michael	P/K	46	Otey, Matt	RB	79	Morgan, Matt	OL
14	Taylor, Christian	QB	47	Shepherd, Marcus	LB	80	Taylor, John	WR
15	Davis, Corey	QB	48	Yocum, Nic	LB	81	Payne, Daniel	WR
16	Lawrence, Ben	QB	50	Clarke, Charlie	LB	82	Baker, Eric	WR
17	Parker, Billy	DB	51	Harrell, Wade	DL	83	Troester, Jordan	TE
18	Lovorn, Andy	WR	52	McLaurin, Travis	LB	84	Burrow, Brandon	WR
19	Pitts, Jr., John	WR	53	Outlaw, Chris	LB	85	Trinkle, Matt	TE
21	Miller, James	DB	54	Ndubueze, Chris	LB	87	Jackson, Paris	WR
22	Cason, Stephen	DB	55	Nickell, Ryan	LB	88	Holston, Nathan	WR
23	McLaurin, Trevor	RB	56	Sharma, Atul	OL	90	Lewis, Donté	DL
24	Rogers, Nick	FB	57	Neely, Brian	OL	91	Pritchard, John	K
25	Kuehn, Greg	K	58	Pendleton, Larry	DL	92	Daush, Bobby	DL
26	Parrott, LeVince	RB	59	Mulloy, Patrick	OL	93	Watson, Jonas	LB
27	Nicholas, Joseph	DB	60	Ball, Stephen	OL	94	Wright, Josh	DL
28	Slye, Cedric	DB	61	Stocki, Steve	OL	95	Griffin, Jr., Jerome	DL
29	Stout, Zachary	DB	62	Falbo, Graham	OL	96	Kelly, Justin	DL
30	Viola, Tony	RB	63	Lumm, Ryan	OL	97	O'Connor, Adam	DL
32	Coley II, Delmus	RB	64	Bowles, Jason	DL	98	Pearce, B.J.	TE
33	Lustig, Josh	WR	65	Ridjaneck, Matt	OL	99	McCarthy, Michael	DL
34	Wheeler, Thad	LB	66	Walker, Jake	OL			

William and Mary Football GAME-BY-GAME STARTERS

WMUQBCampbellTBSmithFBThompson *WRMusinskiWRWadeTESmithLTWithamLGLummCGrenzRGStockiRTMorgan	VMI Campbell Smith Rogers Musinski Lustig Smith Witham Lumm Grenz Stocki Morgan	NU Campbell Hargrove Rogers Musinski Wade Smith Witham Lumm Grenz Morris Morgan	UD Campbell Smith Rogers Musinski Wade Bratton Witham Lumm Mulloy Stocki Grenz	UMASS Campbell Smith Rogers Musinski Wade Pitts (WR) Witham Lumm Mulloy Stocki Grenz	JMU Campbell Smith Rogers Musinski Wade Bratton Witham Lumm Mulloy Stocki Grenz	URI Campbell Smith Rogers Lustig Wade Bratton Witham Lumm Mulloy Stocki Grenz	HU Campbell Coley Rogers Musinski Wade Bratton Witham Lumm Mulloy Stocki Grenz	UNH
DEWatsonDELewisDTMcCarthyDTKellyLBCarpenterLBMcLaurinSShawSCr. PattersonSBoboCBParkerCBRiley	O'Connor Lewis McCarthy Kelly Carpenter McLaurin Shaw Cr. Patterson Bobo Parker Wheeling	O'Connor Lewis McCarthy Kelly Carpenter McLaurin Ndubueze # Co. Patterson Bobo Parker Riley			O'Connor Lewis McCarthy Pendleton Carpenter McLaurin Co. Patterson Miller Bobo Parker Riley	O'Connor Lewis McCarthy Pendleton Carpenter McLaurin Co. Patterson Miller Bobo Parker Wheeling	O'Connor Lewis Pendleton Ndubueze ! Carpenter McLaurin Co. Patterson Miller Bobo Parker Riley	

* - W&M started with a three-wide set and no FB; # - W&M started with three linebackers and four DBs; ! - W&M started with three linemen, three LBs and five DBs

Quarterback Club PLAYERS OF THE WEEK

Hofstra - 11/1/03

Offense - C Patrick Mulloy helped the Tribe gain over six yards per play, including 196 on the ground, its best showing of the year. **Defense** - CB Billy Parker had seven tackles, including TFLs, as W&M held Hofstra to just 160 passing yards.

Special Teams - FB Nick Rogers provided several great blocks on Tribe returns and kick attempts in the W&M victory.



Previous Winners

Rhode Island

Offense - Rich Musinski Defense - Adam O'Connor Special Teams - Rich Musinski

UR

VMI Offense - Nick Rogers

Special Teams - Steven Hargrove

Offense - Nick Rogers Defense - Adam O'Connor Special Teams - Greg Kuehn and Mike Mesi

Northeastern

Western Michigan

Offense - Lang Campbell

Defense - Travis McLaurin

Offense - TB Delmus Coley Defense - LB Paul Carpenter Special Teams - P Mike Mesi

Delaware

Offense - Lang Campbell Defense - Donté Lewis Special Teams - Dominique Thompson

Massachusetts Offense - Steven Hargrove Defense - Marques Bobo Special Teams - Trevor McLaurin

James Madison Offense - Steve Stocki Defense - James Miller Special Teams - Alan Wheeling

Sophomore center Patrick Mulloy earned the coaching staff's Offensive Player of the Week honor for his play against Hofstra.

William and Mary Football HONORS CANDID **NDIDATES**

Marques Bobo

Safety Senior Charlotte. NC Charlotte Latin

Bobo has reached double-digits in tackles in three of W&M's eight games this year, and has recorded at least nine tackles in six of the eight. He has made 72 tackles on the year, an average of nine per game, to rank third on the squad.

Greg Kuehn Placekicker Sophomore Potomac Falls, VA Potomac Falls

Kuehn has been nearly flawless on the season, continuing to impress after a very solid freshman campaign. He ranks first in the A-10 in field goals per game and has missed just five field goals on the season, while being perfect on PATs.

Adam O'Connor Defensive End Sophomore Greensboro, NC Ragsdale

O'Connor has been a force on the defensive front all year. Of his 49 tackles, 12 have resulted in a loss on the play. He has six sacks, while also pacing the Tribe with 18 quarterback hurries and adding two forced fumbles and two fumble recoveries.

Bobo's 2003 Statistics							Kuehn's 2003 Statistics						O'Connor's 2003 Statistics						
UA 48	AT 24	TT 72	TFL-Yds 1-2	-	FF 2	FR 2	FGM 11	FGA 16	Pct 68.8	Long 49	PAT 17-17	Points 50	UA 29	AT 20	TT 49	TFL-Yds 12-52	Sacks 6-35	QBH 18	FR 2
Lang Campbell					Travis McLaurin					Billy Parker									

Linebacker

Sophomore

Wilmington, DE

Thomas McKean

Lang Campbell Ouarterback Junior Winchester, VA Handley

Campbell has completed 63.5 percent of his passes while tossing 17 touchdowns with just six interceptions in his first year as the Tribe's starting quarterback. He is among the league leaders in passing yards, efficiency and total offense.

McLaurin has reached the doubledigit mark in tackles in each game this year, including a 14-tackle showing in the season opener against Western Michigan. He also has contributed three sacks, an interception and a fumble recovery.

Campbell's 2003 Statistics						McLaurin's 2003 Statistics							O'Connor's 2003 Statistics					
Att-Comp-Int	Pct	Yds	TD	Lng	Avg/G	Effic.	UA	AT	TT	TFL-Yds	TPG	Sacks	FR	UA	AT	TT	TFL-Yds	Sacks
233-148-6	63.5	1798	17	54	224.8	147.27	63	34	97	4-11	12.1	3-10	1	29	20	49	12-52	6-35

Paul Carpenter	Mike Mesi	E 1265
Linebacker	Punter	12.
Senior	Junior	50053 - T
Winchester, VA	Eatontown, NJ	A SHUM
Handley	Monmouth Regional	NOTES - HEAT DAME

Carpenter is second on the squad with 96 tackles in eight games (12.0 per game). He also has recorded two TFLs and is tied for third in the league with two forced fumbles. Carpenter has reached double-digits in tackles in all but two games this year.

Mesi has been an outstanding performer for the Tribe this year. He has averaged over 40 yards per punt while dropping 13 kicks inside the opposition's 20-yard line. His long punt is 61 yards, and his average per punt is ranked 18th in the nation.

Billy Parker Cornerback Senior Mechanicsville, VA Atlee

Parker has been a steadying force for the Tribe in the defensive backfield. In addition to his 40 tackles (three TFLs), Parker leads the squad with two interceptions and five pass breakups, and has a fumble recovery as well.

		O'Co	nnor's 2003 S	Statistics		
UA	AT	TT	TFL-Yds	Sacks	QBH	FR
29	20	49	12-52	6-35	18	2



Sophomore defensive end Adam O'Connor

Carpenter's 2003 Statistics Mesi's 2003 Statistics FR FC I20 UA AT ΤТ TFL-Yds TPG FF No. Yds. Avg. Long TB 48 48 12.0 37 1523 41.2 96 2-42 1 61 2 2 13

2003 William and Mary Football

William and Mary Overall Team Statistics (as of Nov 10, 2003) All games

TEAM STATISTICS	W&M	OPP
	190	
Points Per Game		
FIRST DOWNS	162	181
Rushing	65	102
Passing	85	67
Penalty	12	12
RUSHING YARDAGE	1064	1777
Yards gained rushing	1264	2000
Yards lost rushing	200	223
Rushing Attempts	277	398
Average Per Rush	3.8	4.5
Average Per Game	133.0	222.1
TDs Rushing	3	22
PASSING YARDAGE	1808	1683
Att-Comp-Int	236-149-6	187-119-6
Average Per Pass	7.7	9.0
Average Per Catch	12.1	14.1
Average Per Game	226.0	210.4
TDs Passing	17	8
TOTAL OFFENSE	2872	3460
Total Plays	513	585
Average Per Play	5.6	5.9
Average Per Game	359.0	432.5
KICK RETURNS: #-YARDS	37-684	31-739
PUNT RETURNS: #-YARDS	13-104	14-151
INT RETURNS: #-YARDS	6-217	6-21
KICK RETURN AVERAGE	18.5	23.8
PUNT RETURN AVERAGE	8.0	10.8
INT RETURN AVERAGE	36.2	3.5
FUMBLES-LOST	18-8	19-9
PENALTIES-YARDS	42-349	55-450
Average Per Game	43.6	56.2
PUNTS-YARDS	38-1523	30-1220
Average Per Punt	40.1	40.7
Net punt average	36.1	37.2
TIME OF POSSESSION/GAME	28:20	31:31
3RD-DOWN CONVERSIONS	39/104	50/112
3rd-Down Pct	38 %	45 %
4TH-DOWN CONVERSIONS	2/6	9/14
4th-Down Pct	33%	64 %
SACKS BY-YARDS	20-129	19-106
MISC YARDS	55	18
TOUCHDOWNS SCORED	22	32
FIELD GOALS-ATTEMPTS	11-16	8-12
PAT-ATTEMPTS	17-17	
ATTENDANCE	21957	
Games/Avg Per Game	3/7319	5/12389
SCORE BY QUARTERS 1st 2nd		
William and Mary3245Opponents6869		
Opponents 68 69	01 52 -	250

2003 William and Mary Football

William and Mary Overall Individual Statistics (as of Nov 10, 2003) All games

RUSHING	GP	Att	Gain	Loss	Net	Avg	TD	Long	Avg/G
Delmus Coley	8	79	399	33	366	4.6	2	49	45.8
Nick Rogers	8	40	205	3	202	5.1	1	18	25.2
Lang Campbell	8	65	304	110	194	3.0	0	23	24.2
Jon Smith	6	49	174	8	166	3.4	0	21	27.7
Steven Hargrove	8	27	140	1	139	5.1	0	22	17.4
Rich Musinski	8	6	29	13	16	2.7	0	12	2.0
Danny Wade	8	1	5	0	5	5.0	0	5	0.6
Trevor McLaurin	8	4	7	3	4	1.0	0	5	0.5
LeVince Parrott	2	1	1	0	1	1.0	0	1	0.5
D. Thompson	7	1	0	3	-3	-3.0	0	0	-0.4
TM	3	3	0	4	-4	-1.3	0	0	-1.3
TEAM	1	1	0	22	-22	-22.0	0	0	-22.0
Total	8	277	1264	200	1064	3.8	3	49	133.0
Opponents	8	398	2000	223	1777	4.5	22	41	222.1

PASSING	GP	Effic Att-Cmp-Int		Pct	Pct Yds		Lng Avg/G
Lang Campbell	8	147.27	233-148-6	63.5	1798	17	54 224.8
Ben Lawrence	2	61.33	3-1-0	33.3	10	0	10 5.0
Total	8	146.17	236-149-6	63.1	1808	17	54 226.0
Opponents	8	146.94	187-119-6	63.6	1683	8	61 210.4

RECEIVING	GP	No.	Yds	Avg	TD	Long	Avg/G
Rich Musinski	8	53	695	13.1	6	54	86.9
Danny Wade	8	29	322	11.1	2	28	40.2
Steven Hargrove	8	15	221	14.7	4	51	27.6
John Pitts	6	11	165	15.0	0	32	27.5
Delmus Coley	8	11	64	5.8	0	16	8.0
Nick Rogers	8	8	73	9.1	1	20	9.1
Jon Smith	6	7	81	11.6	1	20	13.5
D. Thompson	7	4	68	17.0	2	51	9.7
Adam Bratton	5	4	53	13.2	0	18	10.6
Matt Trinkle	4	3	32	10.7	1	21	8.0
Zach Smith	3	2	18	9.0	0	9	6.0
Josh Lustig	6	2	16	8.0	0	14	2.7
Total	8	149	1808	12.1	17	54	226.0
Opponents	8	119	1683	14.1	8	61	210.4

PUNT RETURNS	No.	Yds	Avg	TD	Long
Rich Musinski	12	105	8.8	0	34
Marques Bobo	1	-1	-1.0	0	0
Total	13	104	8.0	0	34
Opponents	14	151	10.8	1	70
INTERCEPTIONS					
Billy Parker		56			
Jonathan Shaw	1	37	37.0	0	38
Travis McLaurin	1	37	37.0	0	26
Alan Wheeling	1	19	19.0	0	19
Chris Outlaw	1	68	68.0	0	68
Total	6	217	36.2	0	68
Opponents	6	21	3.5	0	17
KICK RETURNS	No.		Avg		
Steven Hargrove	25	499	20.0	0	55
Josh Lustig	5	115	23.0	0	27
Nick Rogers	3	36	12.0	0	18
Rich Musinski	1	20	20.0	0	20
Delmus Coley	1	8	8.0	0	8
Adam Bratton	1	6	6.0	0	6
John Pitts	1	0	0.0	0	0
Total	37	684	18.5	0	55
Opponents	31	739	23.8	1	93
FUMBLE RETURNS	No.	Yds	Avg	TD	Long
Travis McLaurin	1	28	28.0	1	28
Billy Parker	1	27	27.0	0	27
Adam O'Connor	0	0	0.0	1	0
Total	2	55	27.5	2	28

2003 William and Mary Football William and Mary Overall Individual Statistics (as of Nov 10, 2003)

All games

	PATs										
SCORING	TD	FGs	Kick	Rush	Rcv	Pass	DXP	Saf	Points		
Greg Kuehn	0	11-16	17-17	0-0	0	0-0	0	0	50		
Rich Musinski	6	0-0	0-0	0-0	1	0-0	0	0	38		
Steven Hargrove	4	0-0	0-0	0-0	0	0-0	0	0	24		
Danny Wade	2	0-0	0-0	0-0	0	0-0	0	0	12		
D. Thompson	2	0-0	0-0	0-0	0	0-0	0	0	12		
Nick Rogers	2	0-0	0-0	0-0	0	0-0	0	0	12		
Delmus Coley	2	0-0	0-0	0-0	0	0-0	0	0	12		
Adam O'Connor	1	0-0	0-0	0-0	0	0-0	0	0	6		
Lang Campbell	0	0-0	0-0	3-3	0	1-1	0	0	6		
Matt Trinkle	1	0-0	0-0	0-0	0	0-0	0	0	6		
Jon Smith	1	0-0	0-0	0-0	0	0-0	0	0	6		
Travis McLaurin	1	0-0	0-0	0-0	0	0-0	0	0	6		
TEAM	0	0-0	0-0	0-1	0	0-0	0	0	0		
Total	22	11-16	17-17	3-4	1	1-1	0	0	190		
Opponents	32	8-12	30-30	0-1	1	1-1	0	1	250		

TOTAL OFFENSE	G	Plays	Rush	Pass	Total	Avg/G
Lang Campbell	8	298	194	1798	1992	249.0
Delmus Coley	8	79	366	0	366	45.8
Nick Rogers	8	40	202	0	202	25.2
Jon Smith	6	49	166	0	166	27.7
Steven Hargrove	8	27	139	0	139	17.4
Rich Musinski	8	6	16	0	16	2.0
Ben Lawrence	2	3	0	10	10	5.0
Danny Wade	8	1	5	0	5	0.6
Trevor McLaurin	8	4	4	0	4	0.5
LeVince Parrott	2	1	1	0	1	0.5
D. Thompson	7	1	-3	0	-3	-0.4
TM	3	3	-4	0	-4	-1.3
TEAM	1	1	-22	0	-22	-22.0
Total	8	513	1064	1808	2872	359.0
Opponents	8	585	1777	1683	3460	432.5

FIELD GOALS	FGM-FGA	Pct	01-19	20-29	30-39	40-49	50-99	Lg	Blk				
Greg Kuehn	11-16	68.8	0-0	3-3	4-6	4-7	0-0	49	0				
FG SEQUENCE	Wil	OPPC	OPPONENTS										
Western Michigan	n (33))			-	-							
VMI	(36)),(47)		40,	40,(36)							
Northeastern	48				(36)	(36),35							
Delaware	44,	(44),	(31)		-	-							
Massachusetts	-				(29)	(29)							
James Madison	(21)),(32),(49))	(26)								
Rhode Island	47,	(45),	(24),3	37,(21)) (35),37								
Hofstra	30				(20),(18),(35),43								

PUNTING No. Yds Avg Long TB FC I20 Blkd -----
 Mike Mesi
 37 1523
 41.2
 61
 2
 2
 13
 1

 TM
 1
 0
 0.0
 0
 0
 0
 0
 0
 Opponents..... 30 1220 40.7 54 0 2 9 0

Numbers in (parentheses) indicate field goal was made.

2003 William and Mary Football William and Mary Overall Individual Statistics (as of Nov 10, 2003) All games

ALL PURPOSE	G	Rush	Rec	PR	KOR	IR	Tot	Avg/G
Steven Hargrove	8	139	221	0	499	0	859	107.4
Rich Musinski	8	16	695	105	20	0	836	104.5
Delmus Coley	8	366	64	0	8	0	438	54.8
Danny Wade	8	5	322	0	0	0	327	40.9
Nick Rogers	8	202	73	0	36	0	311	38.9
Jon Smith	6	166	81	0	0	0	247	41.2
Lang Campbell	8	194	0	0	0	0	194	24.2
John Pitts	6	0	165	0	0	0	165	27.5
Josh Lustig	6	0	16	0	115	0	131	21.8
Chris Outlaw	8	0	0	0	0	68	68	8.5
D. Thompson	7	-3	68	0	0	0	65	9.3
Adam Bratton	5	0	53	0	6	0	59	11.8
Billy Parker	8	0	0	0	0	56	56	7.0
Travis McLaurin	8	0	0	0	0	37	37	4.6
Jonathan Shaw	7	0	0	0	0	37	37	5.3
Matt Trinkle	4	0	32	0	0	0	32	8.0
Alan Wheeling	7	0	0	0	0	19	19	2.7
Zach Smith	3	0	18	0	0	0	18	6.0
Trevor McLaurin	8	4	0	0	0	0	4	0.5
LeVince Parrott	2	1	0	0	0	0	1	0.5
Marques Bobo	8	0	0	-1	0	0	-1	-0.1
тм	3	-4	0	0	0	0	-4	-1.3
TEAM	1	-22	0	0	0	0	-22	-22.0
Total	8	1064	1808	104	684	217	3877	484.6
Opponents	8	1777	1683	151	739	21	4371	546.4

2003 William and Mary Football William and Mary Overall Defensive Statistics (as of Nov 10, 2003) All games

			-			-	-Sacks-	-		-	-	-		
DE	FENSIVE LEADERS	GP	Solo	Ast	Total	TFL/Yds	No-Yds	Int-Yds	BrUp	<u> </u>	Rcv-Yds	FF	Kick	Saf
52	Travis McLaurin	8	63	34	97	4-11	3.0-10	1-37	1	1	1-28	1	1	
37	Paul Carpenter	8	48	48	96	2-4			1		1-0	2		
9	Marques Bobo	8	48	24	72	1-2		•	1	1	2-0	2		
54	Chris Ndubueze	8	30	26	56	3-13	1.5-12			1	•			
53	Chris Outlaw	8	29	24	53	2-4	1.0-3	1-68		2		1		
97	Adam O'Connor	8	29	20	49	12-52	6.0-35		1	18	2-0	2		
17	Billy Parker	8	30	10	40	3-9		2-56	5		1-27			
21	James Miller	6	25	14	39	4-17			2	1	1-0			
58	Larry Pendleton	7	20	18	38	1-5	1.0-5			5				
90	_	8	18	19	37	5-27	2.0-21		2	6				
6	Corey Patterson	8	21	13	34	2-3								
36	Richard Riley	7	20	14	34				2		1-0	1	1	
35	Jonathan Shaw	7	21	10	31	1-1	1.0-12	1-37	1	1		1		
99	Mike McCarthy	8	14	15	29	1-5	1.0-5		2	1			1	
55	Ryan Nickell	7	15	9	24	2-14	1.0-11			1				
4	Leonard Muldrow	7	12	7	19	2-6	1.5-6			1		1		
8	Alan Wheeling	7	12	4	16			1-19	2			1		
77	B. Williamson	7	8	4	12		1.0-1			1				
94	Josh Wright	6	4	6	10	2-10	1.0-9							
96	Justin Kelly	6	4	6	10	1-7	1.0-7							
3	D. Thompson	7	6	4	10						1-0			
23	- Trevor McLaurin	8	1	5	6									
93	Jonas Watson	5	3	3	6					1				
33	Josh Lustig	6	3	1	4									
5	Craig Patterson	2	4		4									
95	Jerome Griffin	2		3	3									
32	Delmus Coley	8	1	1	2									
	Nick Rogers	8	1	1	2									
25	Greg Kuehn	8	1	1	2									
26	LeVince Parrott	2	1		1									
40	Adam Bratton	5	1		1									
44	Rich Musinski	8	1		1									
41	Danny Wade	8	1		1									
12	Lang Campbell	8	1		1									
	Zachary Stout	2	1		1									
	_ Matt Trinkle	4	1		1									
	Total	8	498	344	842	48-190	20-129	6-217	20	41	10-55	12	3	
	Opponents	8	273	316	589	57-166	19-106	6-21	24		8-18	12	1	1
				-			_				-			