

Senior wideout Rich Musinski beacame the school's all-time leader in touchdown catches (28) with his three-TD performance vs. Delaware this past Saturday. Page 3

OFFENSIVE HONORS

Junior quarterback Lang Campbell was named A-10 Offensive Player of the Week after completing 27 of 37 passes for 278 yards vs. the Blue Hens.

Page 5

PUNTING PRESTIGE

W&M punter, Mike Mesi, leads the league and is among the nation's best this season, averaging over 42 yards per attempt.

Page 7

TOP PERFORMERS

Each week, the W&M coaching staff chooses offensive, defensive and special teams players of the week. Lang Campbell, Donté Lewis and Dominique Thompson were this week's honorees. Page 11

LAYCOCK ON THE AIR

Tribe coach Jimmye Laycock guests each Monday from 4:10-4:20 p.m. on Sports Phone with Big Al Coleman on Richmond's WXGI-AM 950. The appearance is sponsored by Duane Ragsdale's Extra Attic. Laycock is also live on WMBG-AM 740 each Thursday at 12:30 from the Backfin Restaurant in Williamsburg.

Page 4

2003 WILLIAM AND MARY FOOTBALL

MASSACHUSETTS (4-1, 3-0) WILLIAM AND MARY (1-3, 0-2) **NRIBE** MINUTEMEN VS

Date	Opponent	Score/Time
Sept. 6	at Western Michigan	L, 56-24
Sept. 13	at VMI	W, 34-24
Sept. 20	at No. 4 Northeastern *	L, 48-14
Sept. 27	MAINE * #	Cancelled
Oct. 4	at No. 4 Delaware *	L, 41-27
Oct. 11	No. 7 UMass *	1 p.m.
Oct. 18	JAMES MADISON *	1 p.m.
Oct. 25	at Rhode Island *	12 p.m.
Nov. 1	Hofstra (HC) *	12 p.m.
Nov. 15	New Hampshire *	1 p.m.
Nov. 22	at Richmond *	1 p.m.
* - denotes	conference game	
# - cancelle	d due to Hurricane Isabel	





Jimmye Laycock (W&M, 1970) W&M Record 155-108-2 (24th year) Overall Record 155-108-2 (24th year) vs. UMass

Mark Whipple (Brown, 1979) UMass Record Overall Record vs. W&M

43-24 (6th year) 115-57 (16th year) 2 - 1



No. 7 Massachusetts (4-0, 3-1) at William and Mary (1-3, 0-2) Kickoff - 1:00 p.m., Saturday, October 11, 2003 Site (capacity) - Zable Stadium, (13,279)

Radio Information - The Tribe Football Radio Network broadcasts on five stations across the Commonwealth. Jay Colley (play-by-play) and Bob Sheeran (color commentary) provide gameday analysis. For a complete listing of the Tribe Football Radio Network, see page two.

All-Time Series - W&M and UMass have split the series, 4-4.



W&M Sports Information

SID - Pete Clawson Phone - (757) 221-3369 E-mail - pmclaw@wm.edu Fax - (757) 221-3412 Web - www.TribeAthletics.com

UMass Media Relations SID - Charlie Bare **Phone** - (413) 545-2439 E-mail - cbare@admin.umass.edu Fax - (413) 545-3550 Web - www.umassathletics.com

Atlantic 10 TELECONFERENCE

On every Monday during the season, the A-10 will conduct a teleconference featuring all of the league's coaches. Each coach will have a 10-minute slot to discuss his team and answer questions from the media. Members of the media are strongly encouraged to participate in the questioning. For more details, please contact W&M sports information director Pete Clawson at (757) 221-3369. The order of appearance is as follows:

10:00 a.m. - A-10 Update 10:10 a.m. - Jim Reid, UR **10:20 a.m. - Jimmye Laycock, W&M** 10:30 a.m. - Andy Talley, VU 10:40 a.m. - Mark Whipple, UMass 10:50 a.m. - Mickey Matthews, JMU 11:00 a.m. - Jack Cosgrove, UM 11:10 a.m. - Don Brown, NU 11:20 a.m. - Tim Stowers, URI 11:30 a.m. - K.C. Keeler, UD 11:40 a.m. - Sean McDonnell, UNH 11:50 a.m. - Joe Gardi, HU

William and Mary ON THE RADIO

Catch W&M coach Jimmye Laycock each Monday from 4:10-4:20 p.m. on Sports Phone with Big Al Coleman on Richmond's WXGI-AM 950, sponsored by Duane Ragsdale's Extra Attic. Also, Laycock is live from the Backfin Restaurant on WMBG-AM 740 each Thursday at 12:30 p.m.

Stretching over 150 miles across Virginia, the William and Mary Radio Network is the gateway to all of the Tribe's football action over the air. In addition to the local stations, all Tribe football and men's basketball games can be heard via the W&M athletics web site, TribeAthletics.com.

> WMBG 740 AM - Williamsburg WSRV 92.3 FM - Williamsburg WCLM 1450 AM - Richmond WBRG 1050 AM - Lynchburg WPAK 1490 AM - Farmville

Tribe vs. Minutemen DEPTH CHART

		WILLIAM AND M	ARY		
Offen					
WR	44	RICH MUSINSKI	SR	6-1	195
	3	Dominique Thompson	Jr	6-1	185
LT	78	MATT WITHAM	JR	6-6	330
• 0	57	Brian Neely	RF	6-4	275
LG	63	RYAN LUMM	SO	6-3	265
a	60	Stephen Ball	RF	6-3	280
С	59	PATRICK MULLOY	so	6-3	285
na	65	Matt Ridjaneck	So	6-5	265
RG	68	CODY MORRIS	FR	6-3	275
DT	61	Steve Stocki	Sr	6-3	285
RT	75 70	MICHEAL GRENZ	SO	6-3	282
T	79	Matt Morgan	So	6-6	325
ТЕ	89	ZACH SMITH	SR	6-2	250
wn	40	Adam Bratton	So	6-3	245
WR	41	DANNY WADE	SR	6-5	210
OD	19	John Pitts	Jr	6-3	215
OR	33	Josh Lustig	Jr JD	5-9	175
QB	12	LANG CAMPBELL	JR	6-3	200
ТВ	10 2	Ben Lawrence	So JR	5-10	180
IB		JON SMITH	-	6-1	210
OP	1	Steven Hargrove	So DE	6-1 5-9	240
OR	32 24	Delmus Coley NICK ROGERS	RF		195
FB	24 23		SR	5-11	220
	23	Trevor McLaurin	RF	5-11	195
Defer	nse				
DĚ	97	ADAM O'CONNOR	SO	6-6	250
	93	Jonas Watson	So	6-2	240
DT	58	LARRY PENDLETON	SO	6-3	285
	96	Justin Kelly	Jr	6-2	260
DT	99	MIKE MCCARTHY	JR	6-3	260
	74	Brandon Pugh	Fr	6-3	250
DE	90	DONTE LEWIS	SR	6-3	255
	94	Josh Wright	RF	6-2	227
LB	37	PAUL CARPENTER	SR	6-1	210
	54	Chris Ndubueze	So	6-1	237
LB	52	TRAVIS MCLAURIN	SO	5-11	226
	53	Chris Outlaw	So	6-0	208
S	35	JONATHAN SHAW	SO	6-0	190
	45	Chris Kimber	So	6-2	212
S	9	MARQUES BOBO	SR	5-10	200
	6	Corey Patterson	Jr	5-11	180
S	6	COREY PATTERSON	JR	5-11	180
	21	James Miller	So	6-1	195
СВ	17	BILLY PARKER	SR	6-1	195
	28	Cedric Slye	RF	5-10	182
СВ	36	RICHARD RILEY	RF	6-1	175
	8	Alan Wheeling	RF	5-9	170
Speci	al Ta	ame			
PK	ai 1e 25	GREG KUEHN	so	6-3	195
гк Р	25 13		JR	0-3 6-0	195
r H	13 12		JR JR	6-0 6-3	200
п LS	12 94		jk RF	6-3 6-2	200
LS KR	94 1	STEVEN HARGROVE		0-2 6-1	227 240
PR	1 44	RICH MUSINSKI	SR	0-1 6-1	240 195
1 1		KICH MUSHISKI	51	0-1	175
Ι.		Tribe vs. Minute	men		_
'	ľA	LE OF THE	ĽΤ	AP.	E
Pos.		W&M UMA	SS	Pos.	
Inn	0	E CO 010 E 10 1	00	DD	

		MASSACHUSET	TS		
Offen					
WR	6	JIMMIE HOWARD	SR	5-11	178
	81	Johnson Owumi	Sr	6-0	184
LT	74	ROB KANE	JR	6-4	298
	61	Tim McDermond	Sr	6-3	286
LG	66	CARMEN COLLINS	SR	6-4	307
	76	Brandon McAfee	Fr	6-2	287
С	62	ALEX MILLER	FR	6-2	312
	61	Tim McDermond	Sr	6-3	286
RG	73	DAVID THOMPSON	FR	6-3	310
	65	Charlie Shove	Sr	6-5	275
RT	77	COLIN STOETZEL	SO	6-6	272
	60	Mike Pearson	Fr	6-4	287
TE	82	SEAN YOUNG	JR	6-5	251
	83	Mike Douglas	So	6-2	246
ТВ	5	STEVE BAYLARK	SO	6-0	200
	44	Justin Montgomery	Fr	5-9	205
FB	40	RICH DEMERS	JR	6-1	230
	43	Steve Wysocki	Jr	6-1	260
OB	7	JEFF KROHN	SR	6-3	216
V D	18	Steve Howell	Jr	6-5	220
WR	11	JASON PEEBLER	JR	6-1	202
	9	Dominique Stewart	Jr	6-0	180
	,	Dominique Stewart	J1	0-0	100
Defen	150				
DEJER	56	DORAN DAVIS	SR	6-2	245
DE	50	Mike Haynes	Sr	6-2	232
NG	30 90	COLIN CHRISTOPHER		6-2 6-3	232 305
NG	90 85	Malik Hall	Sr	6-3 6-2	
DT	85 99	VALDAMAR BROWER			255
וע				6-5	258
	95 10	Keron Williams	So	6-1	234
OLB	10	JEREMY CAIN	SR	6-2	234
TT D	96	Charles Walker	Fr	6-1	205
ILB	51	SERGE TIKUM	SO	6-0	213
	35	L.A. Love	So	6-0	232
ILB	55	MARK KIMENER	SR	6-1	248
01 B	29	Brad Anderson	So	6-0	230
OLB	27	MIKE ZICCARDI	SR	6-0	222
~	58	Isaac Kaufman	So	5-11	208
CB	1	STEVE COSTELLO	JR	6-0	187
	26	Tracy Belton	Fr	5-11	175
SS	42	ANTON MCKENZIE	SR	5-11	210
	17	James Ihedigbo	Fr	6-1	185
FS	34	SHANNON JAMES	SO	5-10	189
	37	Ryan McHugh	Sr	6-1	185
СВ	8	LEROY BROOKS	JR	5-8	180
	24	Bobby Boyer	Jr	5-11	170
Speci					
PK	46	MICHAEL TORRES	FR	5-9	185
Р	13	CHRISTIAN KOEGEL		6-0	185
Н	12	SCOTT RATLIFF	SO	6-3	205
LS	10	JEREMY CAIN	SR	6-2	234
KR	6	JIMMIE HOWARD	SR	5-11	178
PR	1	STEVE COSTELLO	JR	6-0	187

Tribe vs. Minutemen HOW THEY MATCH UP

2003 Statistics		
Category	W&M	UMASS
Games Played	4	5
Scoring Offense	24.8	31.4
Rushing Offense	124.8	135.2
Pass Att-Cmp	118-71	157-86
Had Intercepted	5	7
Completion Percentage	60.2	54.8
Passing Offense	202.8	217.0
Total Offense per Game	327.5	352.2
Turnover Margin	-4	+5
3rd Down Efficiency	36.4	29.7
Scoring Defense	42.2	23.4
Rushing Defense	214.2	103.4
Passing Defense	272.8	241.4
Total Defense	487.0	344.8

Battle to Watch: UMass cornerback Steve Costello leads the league with three interceptions and will have to contend with QB Lang Campbell and possible match-ups with W&M All-American WR Rich Musinski.

5-10,192

6-1, 229

6-3, 269

6-4 292

6-1, 215

6-2, 210

DB

LB

DL

OL & TE

Off. Backs

WR. & TE

WR & TE

Off. Backs

OL & TE

DL

LB

DB

6-3, 218

6-1,210

6-4, 290

6-3.254

6-0, 218

6-0, 188

*- Averages reflect those of starters only

Payton Award Candidate RICH MUSINSKI

Note of the Week: Rich Musinski's last TD catch against Delaware was the 28th of his career, breaking the school-record.

Position: Wide Receiver Year: Senior Size: 6-1, 195 Hometown: West Pittston, PA High School: Wyoming Area Major: Accounting

The school's all-time leader with 3,593 receiving yards ... Durable player who has not missed a start in his four seasons on the travel squad ... Has gone over the 100-yard mark a school-record 18 times in his 38 career games and needs six more 100-yard games to break Jerry Rice's NCAA record ... Needs 352 yards to become the Atlantic 10's all-time leading receiver (3,944 yds, Brian Forster, URI 1983-87) ... Combines great hands, outstanding speed and athleticism to be one of the country's premier playmakers ... Fastest receiver in Tribe history to 1,000 yards (13 games), 2000 yards (23 games) and 3000 yards (31 games) ... Has at least one TD in 17 of the last 25 games ... Earned league Rookie of the Year honors in 2000 ... Set the school's singleseason record for receiving yards (1,393) and yards per catch (23.6) in 2001 ... Converted 113 of his 145 receptions over past three seasons into first downs ... Personal: Son of Peter and Deborah Musinski ... Cousin, Bob Sura, played collegiate basketball for Florida State and now plays professionally with the NBA's Golden State Warriors ... Born October 12, 1980.

Musinski Musings

• W&M's all-time leader in receiving yards and receiving touchdowns.

Chosen to play in first-ever I-AAAll-Star Game
Needs just 6 catches to break Dave Conklin's school record for receptions (190)

• Has gone over the 100-yard receiving mark 18 times in his 38 career games, leaving him six short of Jerry Rice's NCAA record

• Will become the A-10's all-time leader in receiving yards with 352 more yards this season

• Currently ranks seventh in NCAA I-AA history with 94.6 receiving yards per game in his career • Preseason All-America selection by The Sports Network, I-AA.org, Lindy's Magazine, Athlon Sports and Don Hansen's Football Gazette • Rated the top receiver in I-AA by The Sports

Network

Musinski Versus the Minutemen


William and Mary is 1-1 against UMass in Musinski's career. The Minutemen have been one of his favorite teams to play against, as his career-highs in catches, yards and TDs came against UMass in 2001, while the longest catch of his career was against the Minutemen in 2000. The 86-yarder in 2000 was the first catch of his illustrious career. Musinski has averaged seven catches for 132.5 yards and two scores against UMass.

2000 - vs. UMass (L, 36-16) 4 receptions - 104 yards, TD **2001 - vs. UMass (W, 31-10)** 10 receptions - 161 yards, 3 TD **Totals against UMass (2 games)** 14 receptions, 265 yards, 4 TDs



Musinski's Career Statistics and 2003 Game-By-Game Statistics									
	Rec.	Yards	Avg.	TD	Long	PR	Yards	Avg.	TD
at Western Michigan	8	101	12.6	0	25	-	-	-	-
at VMI	4	53	13.3	0	42	1	2	2.0	0
at Northeastern	2	50	25.0	1	25	1	11	11.0	0
at Delaware	9	109	12.1	3	35	1	11	11.0	0
MASSACHUSETTS	-	-	-	-	-	-	-	-	-
JAMES MADISON	-	-	-	-	-	-	-	-	-
at Rhode Island	-	-	-	-	-	-	-	-	-
HOFSTRA	-	-	-	-	-	-	-	-	-
NEW HAMPSHIRE	-	-	-	-	-	-	-	-	-
at Richmond	-	-	-	-	-	-	-	-	-
2003 (4 games)	23	313	13.6	4	42	3	24	8.0	0
2002 (11 games)	58	1,140	19.7	9	80	18	127	7.1	0
2001 (12 games)	59	1,393	23.6	12	80	17	290	17.1	1
2000 (11 games)	44	747	17.0	3	86	7	18	2.6	0
Career (38 games)	184	3,593	19.5	28	86	45	459	10.2	1

3



	The Jimmye Laycock Era (1980 - present)					
	155-108-2 (Career Record)					
Year Record Postseason						
1980	2-9-0					
1981	5-6-0					
1982	3-8-0					
1983	6-5-0					
1984	6-5-0					
1985	7-4-0					
1986	9-3-0	NCAA Playoffs				
1987	5-6-0					
1988	6-4-1	Epson Ivy Bowl				
1989	8-3-1	NCAA Playoffs				
1990	10-3-0	NCAA Playoffs				
1991	5-6-0	-				
1992	9-2-0	Epson Ivy Bowl				
1993	9-3-0	NCAA Playoffs				
1994	8-3-0					
1995	7-4-0					
1996	10-3-0	NCAA Playoffs				
1997	7-4-0	•				
1998	7-4-0					
1999	6-5-0					
2000	5-6-0					
2001	8-4-0	NCAA Playoffs				
2002	6-5-0	•				
2003	1-3-0					
Winning s	easons in bold					

Laycock at NCAA I-AA PLAYOFFS 1986 - Delaware - 17-51 (L)

- 1989 Furman 10-24 (L) 1990 - Massachusetts - 38-0 (W) Central Florida - 38-52 (L) 1993 - McNeese State - 28-34 (L) 1996 - Jackson State - 45-6 (W) Northern Iowa - 35-38 (L)
- 2001 Appalachian State 27-40 (L)

Laycock vs. The Atlantic 10

TEAM	W	L	Т
Delaware	10	13	0
Hofstra	1	1	0
James Madison	11	11	0
Maine	5	1	0
Massachusetts	4	4	0
New Hampshire	7	2	0
Northeastern	8	2	0
Rhode Island	7	1	0
Richmond	17	6	0
Villanova	8	5	1

Tribe Head Coach JIMMYE LAYCOCK

Each week during the season, W&M coach **Jimmye Laycock** participates in the Atlantic 10 teleconference and gives his thoughts on the Tribe's most recent performance, plus a look ahead at the squad's next game. Here's an excerpt of Laycock's comments from this week's teleconference:

1. What are your thoughts on the loss to Delaware?

A: I thought we played hard and I thought we competed. We played hard against Delaware. I thought we had a lot of energy out there, but we just didn't play as well as we needed to against a team of that caliber.

2. What did you think of Delaware?

A: They're very good on both sides of the ball. They played hard and executed well, and capitalized on our turnovers. When you lose the turnover battle against a good team, it's hard to offset that.

3. After the game Delaware Head Coach K.C. Keeler went out of his way to praise the performance of Lang Campbell, how did you rate Campbell's evening?

A: Honestly, he's not playing any differently than I expected. I'm not surprised he's playing well. He has practiced well, and he performed well in our scrimmages over the course of the off-season. He hasn't been in a lot of games for any extended period of time, but he has a very good understanding of our offense and uses good technique. He has a nice presence out there and he knows how to play. He's given us a lot with his ability to improvise and create things for us. He still can get better. He's good enough that he very seldom will make the same mistake twice. He knows what he did wrong before I even talk to him about. I'm very pleased with him.

4. How do you feel about finally playing a home game?

A: Hopefully we'll be able to take advantage of it. We're playing a very good team, so playing at home is a good thing. I think its better for our fans around here, because the people in the community finally get to go to a game.

5. What was it like to have the offensive line reasonably intact against Delaware?

A: We played better, but we can still improve. Hopefully we'll get some continuity up front and that usually allows a better chance to improve.

6. What are your thoughts on UMass?

A: Well we didn't play them last year, so it's a little different in preparing to play them. But in looking at them on film, they look extremely athletic. They're playing with a great deal of confidence. They have a good balance offensively. Their quarterback is playing very well. Defensively, they do a good job controlling the line of scrimmage. Just look at their game against Kansas State – even though they lost, they played very well in that game.

7. Does it make you feel better about the defense's struggles when you see that you've played against the conference's highest-scoring teams?

A: We have to get better. We have to do a better job of understanding the schemes. We're working at it, but we just have to keep going. Again, I am pleased with the effort the unit puts forth and I know our coaches are working hard on preparing the unit to get things turned around.

Laycock By The Numbers	
155 - wins by Laycock as head coach of the Tribe.	
104 – student-athletes coached by Laycock who have b	
named to the all-conference team since the Tribe sta	rtea
league play in 1993.	
38 - players who have played professionally after com	pet-
ing for Laycock at W&M.	
31 – assistant coaches who have learned under Layco	ck's
tutelage.	
27 – games won by Clemson in Laycock's three year	s as
the team's offensive coordinator.	
22 – players who have received All-American statu	s in
Laycock's 21 years as head coach at W&M.	
17 – winning seasons for Laycock as the leader of the Tr	
12 - letters won by Laycock at Loudoun Valley High Sch	
as a member of the football, basketball and baseball tea	
10 - wins by Laycock's squads in both 1990 and 199	6, a
school-record.	
6 - undefeated seasons at Zable Stadium by Laycock's te	ams
since 1983, with the last one coming in 1996.	
6 - NCAA playoff berths for Laycock-coached Wa	&М
teams.	
3 - different decades that Laycock has been the leader	r of
W&M football.	
2 - wins by Laycock's teams in the Epson Ivy Bow	1 in
Japan.	
1-Laycock's place on W&M's all-time coaching wins	list.



FOOTBALL

2003 Atlantic 10 Standings

			~ "
		A-10	Overall
1.	Delaware	3-0	5-0
	Massachusetts	3-0	4-1
	Villanova	3-0	5-0
4.	Maine	3-1	4-2
5.	Northeastern	2-1	4-2
	Rhode Island	2-1	3-2
7.	James Madison	1-2	2-3
8.	William and Mary	0-2	1-3
9.	Hofstra	0-3	0-5
	New Hampshire	0-3	2-4
	Richmond	0-3	0-4

W&M's Atlantic 10 Ranking

9th	327.5
6th	202.8
9th	124.8
8th	24.8
11th	487.0
10th	272.8
8th	214.2
11th	42.2
10th	2
11th	-4
8th	19.0
	6th 9th 8th 11th 10th 8th 11th 10th 11th

W&M Individuals in the A-10 Top 10

	2003 Statistics		
Pass Yds/Game	Lang Campbell	5th	200.2
Total Offense	Lang Campbell	5th	221.8
Recep./Game	Rich Musinski	2nd	5.75
Rec. Yds/Game	Rich Musinski	5th	78.2
All-Purp. Yds	Steven Hargrove	3rd	147.0
Pass Efficiency	Lang Campbell	3rd	142.2
Kick Returns	Steven Hargrove	10th	20.6
Punting	Mike Mesi	1st	42.1
Scoring	Greg Kuehn	7th	6.2
Scoring	Rich Musinski	8th	6.0
Scoring (TDs)	Rich Musinski	3rd	6.0
Scoring (kick)	Greg Kuehn	5th	6.2
FG/Game	Greg Kuehn	1st	1.25
FG Percentage	Greg Kuehn	4th	71.4
PAT Percentage	Greg Kuehn	1st (tie)	100.0
Tackles/Game	Travis McLaurin	1st	11.5
Passes Def.	Billy Parker	5th (tie)	5


Atlantic 10 Teams in Action This Week

Saturday, October 11	
Delaware at New Hampshire *	12:00
Villanova at Rhode Island *	12:00
Massachusetts at William and Mary *	1:00
Northeastern at Hofstra *	1:30
Richmond at James Madison *	3:00

* - Atlantic 10 Conference Game

Did You Know?

Starting left tackle Matt Witham was born and raised in Belgium until he was five years old and is an English citizen.



Kudos for Campbell: In setting career-highs in completions (27), attempts (37) and yards (278) and tying his career-best for TDs (three) against Delaware, junior quarterback Lang Campbell earned the Atlantic 10 Football Conference's Offensive Player of the Week honors this past week.

With the effort, Campbell improved his already impressive quarterback efficiency rating to 142.25, which places him third in the A-10 and 15th-nationally. Campbell's quick ascension to one the elite signal-callers in the league comes after spending the last two seasons as the top backup to Tribe all-time great Dave Corley, Jr.. Much like his predecessor, Campbell has proven to be equally effective in the pocket or on the move. Through four games, he has amassed 163 yards on the ground, a number that would lead the College in rushing, were negative yardage for sacks not included in his season numbers (-77 yards).

Against Delaware, Campbell displayed an uncanny feel for the Tribe attack and cool in the pocket, as he was able to step around the intense blitzing pressure the Blue Hens sent at him for four quarters. Using a mixture of quick and medium routes, Campbell used eight different receivers to slice through the attacking Delaware unit.

With the three scoring passes, Campbell moved his season total to 11 through just four games. This figure marks the best start for any W&M quarterback, in terms of scoring passes, in Tribe history. For comparison sake, the following is the next three quickest starts through four games:

1. Campbell, 2002 - 11 TDs*

TIDBITS

- 2. David Corley, 1999 10 TDs*
- T3. Ken Lambiotte, 1986 9 TDs *#
- T3. Mike Cook, 1996 9 TDs*
- T3. Stan Yagiello, 1985 9 TDs
- * indicates first four starts of career

- Lambiotte threw nine TDs in first three games, then missed start in fourth game of season.

Fresh Horses: Going hand-in-hand with the standout play of Campbell was the strong effort by the College's offensive front, which did a commendable job of recognizing and picking up all the different blitz packages by the Blue Hens. The return of steady veterans **Patrick Mulloy** at center and **Steve Stocki** at right guard gave the unit a major boost. Mulloy had missed all of the first three games with a knee injury, while Stocki has missed the majority of the past two contests with a bruised back. The Tribe offense turned the increased horsepower into a season-best 374 to-tal yards (278 pass/96 rush) and 27points.

High Water: While on the subject of the offense front, the efforts of starters Michael Grenz, Ryan Lumm and Adam Bratton can receive special notice when seen in light of their respective current living conditions. The trio, along with reserve quarterback Ben Lawrence, were forced out of their off campus home after severe flooding damage caused by Hurricane Isabel and have yet to return. In fact, at the height of the storm's furry, the crew was forced to swim out of their front yard (which was under an estimated four to five feet of water) to the safety of higher ground.

Making History: Senior All-American wide receiver Rich Musinski turned in a command per-



Rich Musinski leads W&M in receiving yards with 313.

Tribe Football HONOR ROLL

The Sports Network Preseason All-America Team Rich Musinski - First Team WR

I-AA.org Preseason All-America Team Rich Musinski - First Team WR

Don Hansen's Football Gazette Preseason All-America Team Rich Musinski - Second Team WR

Walter Payton Award Watch List Rich Musinski - Wide Receiver

Athlon Sports Preseason All-America Team Rich Musinski - Wide Receiver

Lindy's Magazine Preseason All-America Team Rich Musinski - First Team WR Billy Parker - Second Team CB

Atlantic 10 Preseason Honors First Team Offense: Rich Musinski - Wide Receiver First Team Defense: Marques Bobo - Defensive Back Billy Parker - Defensive Back Second Team Offense: Jon Smith - Running Back Second Team Defense: Paul Carpenter - Linebacker

A-10 Offensive Player of the Week 10/4/03 - Lang Campbell, QB

Tribe TIDBITS



Junior WR John Pitts had a career-best four catches for 38 yards vs. Delaware

formance in front of four busloads of fans and family from his hometown of West Pittston, PA.With the over 240 faithful in attendance, Musinski pulled down a season best nine catches for 109 yards and a career-best tying three touchdowns.

His third and final TD of the evening moved him into sole possession of the College's all-time career record for scoring receptions with 28, moving him past Dave Conklin's former record of 27, amassed between the 1996-1999 seasons.

For good measure, the performance not only kept his chances of passing Jerry Rice's career record (23) for 100-yard games alive, but also moved him closer to passing Conklin's schoolrecord for catches in a career (190). The Wyoming Area High grad currently has 183 career grabs and needs just seven more to move past Conklin for the top spot.

Musinski entered the year as the team's alltime leader in receiving yards, a mark that he has pushed to 3,593 yards, a total that ranks him fourth all-time in the Atlantic 10 Football Conference. With just 352 more yards over the final six games, the accounting major will pass URI's Brian Forster's career conference record for receiving yardage (3,944 yards).

When taken as a whole, perhaps two of the more impressive of all his many accomplishments are the facts that he has never missed a start in his 38 career games and has made at least two catches in each one of them. Also impressive is the fact that of his 120 of his last 154 receptions (better than 77%) have resulted in first downs for the Tribe.

The following is a listing of the A10's top five receivers, in terms of yardage:

Brian Forster, Rhode Island (1983-87) – 3,944
 Brian Finneran, Villanova (1994-97) – 3,872
 Eddie Conti, Delaware (1994-98) – 3,737
 Rich Musinski, W&M (1999-) – 3,593

5. Bill Brooks, Boston University (1982-85) - 3,579

Helping Hands: Along with the continued great play of Musinski, two of his fellow wide outs, **Danny Wade** and **John Pitts** had breakout evenings vs. the Blue Hens. Wade, who stands 6foot-3, 210-pounds, and Pitts, a 6-foot-3, 215pound target, each registered career-best performances, as Wade brought down seven passes for 78 yards, while Pitts contributed four receptions for 38 yards.

Both players eclipsed their previous-best totals, which had each occured in the loss to Northeastern on Sept. 20. In that game, Wade had five catches for 66 yards, while Pitts brought down a pair of receptions for 35 yards.

Rockin' Rogers: There was nothing subtle about Nick Rogers' career-best nine-carry, 48-yard performance against the University of Delaware on Saturday evening. The 5-11, 220-pound senior fullback powered out his entire yardage total between the tackles and became the fourth player in as many games to lead the squad in rushing on the season. Not just a boon in the running game, Rogers also delivered a few clutch blocks on pass protection that enabled W&M to get into rhythm in the air attack.

Through four games, the kinesiology major from Garrettsville, OH is averaging nearly five yards per carry on 20 attempts (97 yards - 4.8 yards per attempt).

Twin Billing: Junior safeties Corey and Craig Patterson were both in the starting lineup against Delaware, marking the first game that they have both started. Also, the Tribe's other set of twins, Travis and Trevor McLaurin, combined on a tackle on a kickoff return, a fitting effort in a return to their home state from the Wilmington, DE natives.

W&M's NCAA Ranking 2003 Statistics

	2003 Statis	tics
Category	Rank	Leader
Rushing Off.	81 (124.8)	Nicholls State (390.4)
Passing Off.	56 (202.8)	Grambling St. (343.8)
Total Off.	76 (327.5)	Harvard (530.3)
Scoring Off.	59 (24.8)	Southern Ill. (47.2)
Rushing Def.	104 (214.3)	Delaware (68.4)
Pass Def.	115 (272.8)	Murray State (109.2)
Total Def.	118 (487.0)	Northwestern St.(226.5)
Scoring Def.	116 (42.3)	Southern (8.0)
Net Punting	18 (36.6)	Gardner-Webb (40.7)
Kickoff Returns	86 (19.0)	Montana (32.2)
TO Margin	95 (-1.0)	Southern (+2.8)
Pass Eff.	19 (140.22)	Yale (187.97)
Pass. Eff. Def.	119 (170.74)	S. Carolina St. (77.30)

W&M Individuals in the NCAA Top 25

1	2003 Rankings		
Passing Efficiency	Lang Campbell	15th	142.25
Field Goals Per Game	Greg Kuehn	14th (tie)	1.25
Punting	Mike Mesi	13th	42.05
All-Purpose Yards	Steven Hargrove	17th	147.0

National Polls

Sports Netw	ork/CSTV		
Team	Record	Pts	Pvs
1. McNeese State (74)	4-1	2,552	1
2. Western Illinois (18)	4-1	2,480	2
3. Villanova (9)	5-0	2,392	3
4. Delaware (1)	5-0	2,253	4
5. Furman (1)	4-1	2,127	7
6. Montana	4-1	2,033	8
Massachusetts	4-1	1,890	9
Southern Illinois	5-0	1,739	11
Western Kentucky (1)	3-2	1,626	6
10. Wofford	4-1	1,571	12
 Georgia Southern 	3-2	1,393	13
Northern Iowa	4-1	1,298	16
13. Bethune-Cookman	4-1	1,244	5
Northern Arizona	4-1	1,183	17
15. Penn	3-0	1,145	15
Grambling State	3-2	969	18
17. Colgate	5-0	919	19
18. Southern	5-0	791	22
19. Northeastern	4-2	748	10
20. Northwestern State	4-2	618	21
21. Maine	4-2	554	23
22. Idaho State	3-2	365	25
23. Harvard	3-0	289	NR
24. Cal Poly	3-2	277	20
25. Fordham	3-2	226	14

ESPN/USA Today Coaches Poll

Loi WOSA IOu	ay Coaches	1 011	
1. McNeese State (33)	4-1	1,082	1
2. Western Illinois (6)	4-1	1,048	2
3. Villanova (3)	5-0	1,008	3
4. Delaware	5-0	959	4
5. Furman (1)	4-1	909	6
6. Montana	4-1	834	8
7. Massachusetts	4-1	792	9
8. Southern Illinois	5-0	732	11
9. Western Kentucky (1)	3-2	688	5
10. Wofford	4-1	677	12
11. Georgia Southern	3-2	577	13
12. Bethune Cookman	4-1	518	7
13. Northern Iowa	4-1	501	15
14. Northern Arizona	4-1	466	18
15. Penn	3-0	446	17
16. Grambling State	3-2	428	16
17. Colgate	5-0	401	19
18. Southern	5-0	385	21
19. Northeastern	4-2	338	10
20. Northwestern State	4-2	255	22
21. Maine	3-2	219	23
22. Idaho State	3-2	167	25
23. Cal Poly	3-2	138	20
24. Harvard	3-0	137	NR
25. Fordham	3-2	96	14

Tribe TIDBITS



Junior punter Mike Mesi continues to excel, as he is ranked 13th-nationally with an average of 42.1 yds/att.

Mesi's Magic: Junior punter Mike Mesi continued his outstanding season in the game against Delaware. Despite punting just twice in the game, he still managed to boot a 48-yarder on one attempt and land his other kick inside the Delaware 20-yard line. Mesi now leads the conference and ranks 13th nationally with an average of 42.1 yards per punt. But it hasn't been just the distance that has been impressive — it is also his pinpoint accuracy, which has been witnessed by his seven punts downed inside opponent's 20yard lines. Of his seven inside the 20, three of those have been inside the 10. Mesi has earned the coaching staff's Special Teams Player of the Week honor twice this season.

Late Openers: With the cancellation of the scheduled home opener against Maine on Sept. 27, this week's game against Massachusetts is the first of the season for the Tribe at Zable Stadium. That marks the third-latest home opener in history for W&M, and the latest since 1975, when the Tribe also began on Oct. 11. The latest home opener in school history was in 1954, when the College's first game on Cary Field was Nov. 13 against West Virginia. The last time that W&M didn't have a home game until October was in 1987, when the Tribe christened its home slate with a 28-27 win over Lehigh on Oct. 3.

Like Old Times: In its long and storied football history, W&M has played a 10-game schedule on 26 different occasions. The Tribe hasn't had a 10-game regular season slate since 1969, but that will change this year, as the cancellation of the game against Maine means that W&M will play just 10 regular season games this year.

On Point: If William and Mary goes up by 10 points during a game, the Tribe wins almost 93 percent of the time. When holding a 10-point lead, W&M's record under head coach Jimmye Laycock is an incredible 132-10-1 (.927). For comparison, Pittsburgh Steelers coach Bill Cowher's team has gone 78-2-1 (.969) in games in which they led by 10 or more points, one of the top marks in the National Football League.

Special Success: A highlight in the early part of the season has been the play of specialists **Greg Kuehn** and **Mike Mesi** at kicker and punter, respectively. The pair of all-conference candidates are among the league and national leaders in their kicking categories. Kuehn has the conference lead and is ranked 14th in the nation with 1.25 field goals per game. Mesi has been nothing short of spectacular at punter, ranking tops in the league with an average of 42.1 yards per punt. That mark is good enough for 13th in the nation.

Getting on the Board: Under current head coach Jimmye Laycock, William and Mary has been very successful when being the first team to score. W&M's record under Laycock is 111-31-1 (.780) when putting points on the scoreboard before the opposition.

William and Mary Football GAME-BY-GAME RESULTS

WMU 56, W&M 24

KALAMAZOO, MI (9/6/03) -- Chad Munson threw for 450 yards and six touchdowns as the Broncos spoiled **Lang Campbell**'s debut as W&M's starting quarterback in a 56-24 win.

Campbell played well for W&M, completing 18 of 31 passes for 181 yards and three scores, including two to **Steven Hargrove**. **Rich Musinski** had eight catches for 101 yards, leaving him six short of tying Jerry Rice's I-AA record for 100-yard games in a career.

Defensively, the Tribe was led by linebackers **Paul Carpenter** and **Travis McLaurin**, who each had 14 tackles on the evening. Senior corner **Billy Parker** had a 27-yard fumble return and linebacker **Chris Outlaw** contributed a 68-yard interception return for the Tribe defense.

Fullback **Nick Rogers** had a one-yard TD catch for the Tribe, while sophomore kicker **Greg Kuehn** nailed a 33-yard field goal and converted all three of his PAT attempts.

West	am and Materia		1 14 7	$0 \\ 28$	3 7 7	3 14	24 56			
	ing Summ			20	,	•••	20			
Otr		Šcore						Time		
1st	W&M		ve 26 j	bass fr	om	Cam	pbell	5:41		
		(Kueh					1			
	WMU	Jennin	gs 61 p	ass fr	om	Muns	son	4:46		
			hinger							
	W&M	Hargro	ve 8 pa	ass fro	m (Camp	bell	2:28		
2nd	WMU	Reed 1						12:43		
			hinger							
	WMU		y 7 pas		ı Mı	insor	1	7:33		
			hinger			r				
	WMU	Devree	e 11 pa	s from	n M	unso	n	4:55		
	ND (11	(Menc	hinger	kick)				2 10		
	WMU		gs 17 p		om	Muns	son	2:10		
21	XX 0 M		hinger		C -		11	6.50		
3rd	W&M		s 1 pass	nom	Cal	npoe	11	6:52		
	WMU		1 kick) 1s 44 pa	ee fro	m N	Auna	0.0	1:00		
	VV IVIU		is 44 pa hinger		un l	nulls	011	1.00		
4th	WMU		8 pass		M	inson		11:26		
rui			hinger		1410			11.20		
	W&M		ehn 33					5:01		
	WMU	Marks						2:40		
			hinger	kick)				,		
			0	. /						
				8 & M			WM	U		
	Downs		2				26			
	ies - Yards			2-158			31-14			
Att-0	Cmp-Int			2-19-1			39-27	7-1		
	Yards		1				489			
	l Offense			49			638			
	l Plays		7- 1-	+			70			
	bles - Lost Down Conv			-0 -17			4-2 8-12			
	lties - Yard			-17			8-12	7		
r ena Sach	s by - Yard	5 6		-20 -16			4-21			
	e of Posses			2:34			27:26	i.		
Rusł			5.	u.94			27.20	,		
W&]	M: Hargro	ve 10-58	. Smith	11-5	1. C	olev	7-19. C	amphell		
W&M: Hargrove 10-58, Smith 11-51, Coley 7-19, Campbell										
8-14.	8-14, Musinski 1-11, Rogers 3-7, McLaurin 1-1, Thompson 1-									
8-14							11 0	ach 1-9,		
8-14. (-3).	U: Reed 1	8-86, Ma	arks 5-	32, M	luns	on 6	-14, Dra			
8-14 (-3). WM Jenni	U: Reed 1 ings 1-8.	8-86, M	arks 5-	32, M	luns	on 6	-14, Dra			
8-14 (-3). WM Jenni Pass	U: Reed 1 ings 1-8. ing									
8-14 (-3). WM Jenni Pass W&I	U: Reed 1 ings 1-8. ing M: Campb	ell 18-31	-1 191	(3 TE	9), L	awre	nce 1-1			
8-14 (-3). WM Jenni Pass W&I WM	U: Reed 1 ings 1-8. ing M: Campb U: Munson	ell 18-31	-1 191	(3 TE	9), L	awre	nce 1-1			
8-14 (-3). Jenni Pass W&l WM Rece	U: Reed 1 ings 1-8. ing M: Campb U: Munson siving	ell 18-31 1 24-35-(-1 191) 450 (6	(3 TE 5 TD),	0), I Dr	.awre ach 3	ence 1-1 -4-1 39			
8-14, (-3). Jenni Pass W&I WM Rece W&I	U: Reed 1 ings 1-8. ing M: Campb U: Munson eiving M: Musing	ell 18-31 n 24-35-(ski 8-101	-1 191) 450 (6 . Hargi	(3 TE 5 TD), rove 3), I Dr	awre ach 3 (2 T	nce 1-1 -4-1 39			
8-14 (-3). Jenni Pass W&! WM Rece W&! Smit	U: Reed 1 ings 1-8. ing M: Campb U: Munsor eiving M: Musins h 2-15, Co	ell 18-31 n 24-35-(ski 8-101 ley 2-5, 7	-1 191) 450 (6 , Hargi Frinkle	(3 TE 5 TD), rove 3 1-9, R	0), L Dr -41	awre ach 3 (2 T ers 1-	nce 1-1 -4-1 39 D), Waa 1.	de 2-19,		
8-14 (-3). Jenni Pass W&I WM Rece W&I Smit	U: Reed 1 ings 1-8. ing M: Campb U: Munson siving M: Musins h 2-15, Co U: Thoma	ell 18-31 n 24-35-(ski 8-101 ley 2-5, 7 s 5-139 (-1 191) 450 (6 , Hargi Trinkle TD), N	(3 TE 5 TD), 5 ove 3 1-9, R 1osley), I Dr -41 loge	awre ach 3 (2 T ers 1- 56 (T	nce 1-1 -4-1 39 D), Waa 1. D), Che	de 2-19, stnut 4-		
8-14, (-3). Jenni Pass W&I WM Rece W&I Smit WM 50, J	U: Reed 1 ings 1-8. ing M: Campb U: Munson civing M: Musins h 2-15, Co U: Thoma cennings 3-	ell 18-31 n 24-35-(ski 8-101 ley 2-5, 7 s 5-139 (126 (2 7	-1 191) 450 (6 , Hargi Trinkle TD), N D), De	(3 TE 5 TD), rove 3 1-9, R losley	0), L Dr -41 loge 4-5 3-29	awre ach 3 (2 T ers 1- 56 (T 9 (TI	nce 1-1 -4-1 39 D), Waa 1. D), Che	de 2-19, stnut 4-		
8-14, (-3). Jenni Pass W&! WM Rece W&! Smit Smit 50, J (TD)	U: Reed 1 ings 1-8. ing M: Campb U: Munson civing M: Musins h 2-15, Co U: Thoma cennings 3- o, Reed 2-4	ell 18-31 n 24-35-(ski 8-101 ley 2-5, 7 s 5-139 (126 (2 7	-1 191) 450 (6 , Hargi Trinkle TD), N D), De	(3 TE 5 TD), rove 3 1-9, R losley	0), L Dr -41 loge 4-5 3-29	awre ach 3 (2 T ers 1- 56 (T 9 (TI	nce 1-1 -4-1 39 D), Waa 1. D), Che	de 2-19, stnut 4-		
8-14, (-3). Jenni Pass W&! WM Rece W&! Smit 50, J (TD) Defe	U: Reed 1 ings 1-8. ing M: Campb U: Munson siving M: Musins h 2-15, Co U: Thoma ennings 3- o, Reed 2-4 nse	ell 18-31 n 24-35-(ski 8-101 ley 2-5, 7 s 5-139 (126 (2 7 9, Johnso	-1 191) 450 (d , Hargo Trinkle TD), N D), De on 2-7,	(3 TE 5 TD), rove 3 1-9, R Iosley vree Kiner), I Dr. -41 loge 4-5 3-29 1-1	awre ach 3 (2 T ers 1- 56 (T 9 (TE 1.	nce 1-1 -4-1 39 D), Waa 1. D), Che D), Wall	de 2-19, estnut 4- cer 3-22		
8-14, (-3). Jenni Pass W&I WM Rece W&I Smit 50, J (TD) Defe W&I	U: Reed 1 ings 1-8. ing M: Campb U: Munson civing M: Musins h 2-15, Co U: Thoma cennings 3- o, Reed 2-4	ell 18-31 n 24-35-(ski 8-101 ley 2-5, 1 s 5-139 (126 (2 1 9, Johnso rin 14 (2	-1 191) 450 (6) Hargi Trinkle TD), M D), De on 2-7, TFL, s	(3 TE 5 TD), cove 3 1-9, R Iosley vree Kiner ack),	0), L Dr -41 coge 4-5 3-29 1-1 Car	awre ach 3 (2 T ers 1- 56 (T 9 (TE 1.	nce 1-1 -4-1 39 D), Waa 1. D), Che D), Wall	de 2-19, estnut 4- cer 3-22		

W&M 34, VMI, 24

LEXINGTON, VA (9/13/03) -- Redshirt freshman **Matt Trinkle** caught his first career touchdown pass with 9:20 remaining in the fourth quarter to break a 24-24 tie, and William and Mary held on for a 34-24 victory over VMI before a crowd of 7,125 at Alumni Memorial Field.

The Tribe (1-1, 0-0) captured its 18th consecutive victory over the Keydets, though VMI gave W&M quite a test in the 60th-straight meeting between the squads.

Quarterback Lang Campbell tossed three touchdown passes, while linebacker Travis McLaurin paced the defense with a 28-yard fumble return for a touchdown and a blocked field goal. Also, defensive end Adam O'Connor had two tackles for loss, a sack, a forced fumble and a fumble recovery in his first career start.

Steven Hargrove, who came in as the Atlantic 10's leader in all-purpose yards, caught his third touchdown pass of the season and racked up 146 all-purpose yards to remain tops in the conference.

Willi	am and M	arv	1 3	2 7	3 14	4 0	Final 34	
VMI			0	10	7	7	24	
Scor	ing Summ	ary						
Qtr	Team	Score						Time
1st	W&M	FG Kueh		,				0:00
2nd	VMI	Mizzer 5						10:06
		(Sharpe l						
	VMI	FG Shar			~			5:14
	W&M	Wade 10			i Can	npbe	11	2:00
2.1	W/ONA	(Kuehn k	(ick)	£1	1			14.20
3rd	W&M	McLauri (Kuehn k			ne re	turn		14:20
	VMI	Mizzer 1						12:30
	VIVII	(Sharpe l						12.50
	W&M	Hargrove	- 48 i	nass f	rom	Cam	nhell	8:10
	in centr	(Kuehn k	rick)	P u 00 I	iom	Cum	poen	0.10
4th	VMI	Wilson 1						13:35
		(Sharpe l	kick)					
	W&M	Trinkle 2	pas	s fron	n Cai	npbe	ell	9:20
		(Kuehn k	(ick)			1		
	W&M	FG Kueh	ın 47					2:05
_	_			V&M			VMI	
	Downs		1.				19	
	es - Yards		4	1-139)		41-14	
Att-0	Cmp-Int			4-12-	2		27-14	-1
Pass	Yards			67			219	
	Offense			06			360	
	Plays		6				68	
	bles - Lost		1.	-0 -16			4-2 4-12	
Dopo	Down Conv	/. lo	7	-54			4-12	
Sack	lties - Yard s by - Yard	6	3	-34 -26			4-27	
	of Posses			2:18			27:42	,
Rusi		31011	5	2.10			27.42	, ,
W&	M: Camph	ell 17-52, 0	Cole	v 4-2	8 R	ogers	4-26 8	mith 9-
21. F	Hargrove 5	15, TM 2-((-3).	,	.,		. 20, 2	
VMI	: Mizzer 2	2-130 (2 TI)). Si	nellin	g 6-2	24. G	reen 5-2	2. TM 1-
0, W	ilson 7-(-1	5).	,,		0	, -		
Pass	ing	,						
W&	M: Campb	ell 12-24-2	167	(3 TI	D)			
VM	Wilson 1	4-27-1 219						
Rece	iving							_
		ki 4-53, Ha				D), V	Vade 2-1	.3 (TD),
Pitts	1-27, Smit	h 1-9, Trinl	kle 1	-2 (T	D).	~		a 16
		3-77, Snelli	ng 3	-36, 0	arls	on 3	-33, Pri	ce 2-42,
	er 2-19, Fo	ox 1-12.						
Defe		Niekoll 6	(0001	d I a	wie 4	: (2 7		Connor
5 (2)	TEL EE E	, Nickell 6 R, sack), M	(SaCh), Le	W18 C 2 (FI	רכוי דד כ	$(\Gamma L), U$	ad EG)
	1 FL, FF, f er 2 (INT)	IN, SACK), N	NULa	uuuu	5 (11	、 , 11	<i>J</i> , <i>DIOCK</i>	cu ru),
	ndance: 7.	125						
1								

No. 4 NU 48, W&M 14

BOSTON, MA (9/20/03) - Just days after Hurricane Isabel affected life in and around the Williamsburg area, the W&M football squad ran into another power, this time in the force of No. 4 Northeastern. The Huskies broke open a close game in the third quarter and pulled away for a 48-14 win over the Tribe.

W&M (1-2, 0-1) spotted NU a 3-0 lead but took the lead when junior quarterback **Lang Campbell** connected with senior All-America candidate **Rich Musinski** on a 25-yard touchdown pass with just over eight minutes remaining in the first quarter.

W&M closed a 17-6 halftime margin to within three points at 17-14 in the third quarter on a TD pass from Campbell to **Danny Wade**. That's when Northeastern (4-0, 1-0) did its own imitation of Hurricane Isabel, as the Huskies scored on a seven-yard run by Anthony Riley, and added a safety and two more touchdown runs in the third quarter to take a 41-14 lead into the final stanza.

W/;11;	om and Ma		1 6	2 0	3 8	4 0	Final	
	am and Ma heastern	uy	10	7	24	7	48	
	ing Summ	ary						
Qtr	Team	Šcore						Time
1st	NU	FG Kesi						12:56
	W&M	Musinsk		ass f	rom	Cam	ıpbell	8:16
		(Kuehn l						0.40
	NU	Gale 2 ru						0:42
2nd	NU	(Kesic ki						5.57
200	NU	Harris 41 (Kesic ki						5:57
3rd	W&M	Wade 9 p		rom	Cam	nheli	1	10:54
510	wam	(Campbe	ll run	1)	Cam	poen	L	10.54
	NU	Riley 7 r	un	-)				8:19
		(Kesic ki						
	NU	Team sat						6:35
	NU	Harris 1	run					3:36
		(Mitchel						
	NU	Hopkins		I				0:12
		(Kesic ki						0.50
4th	NU	Gyles 7 1						8:53
		(Kesic ki	ICK)					
			w	&M	r		UD	
First	Downs		17				26	
	es - Yards			-106	5		65-36	6
	Cmp-Int			5-13-			15-8-	
	Yards		17	15			147	
	Offense		28				513	
Total	Plays		54				80	
	oles - Lost		4-				0-0	
	Down Conv		3-				8-14	
	lties - Yard			20			10-85	
	s by - Yard		2-				1-4	
	of Possess	1011	22	2:55			37:05	
Rusł W&	M: Coley 9	-70 Haro	rove	5-37	Roc	rere	4-15 M	-I aurin
3-3 (Campbell 4	-3 (2 PT)	Parro	ott 1-	$1 M_1$	isins	ki 2-(-1))
NU:	Harris 14-	123. Gyles	12-8	3. Ti	m G	ale 1	5-81. R	ilev 10-
41, F	rench 3-14,	Hopkins 2	-9, M	itche	111-9	, Bra	dy 5-4, J	ohnson
1-4, '	ГЕАМ 2-(-	2).						
Pass								
W&	M: Campb	ell 13-23-2	2 175	(2 TI	D), L	awre	ence 0-2-	-0 0.
	Brady 7-14	I-0 142, Ca	assidy	1-1-	-0 5.			
	iving M: Wade 5-	66 (TD) N	/	1.: 2	50 (T		D:440 2 24	Color
					50(1	D),	i nus 2-3.	, coley
	2-5, Bratton 1-10, Z. Smith 1-9. NU: Mitchell 4-81, Riley 1-30, Parks 1-16, Harris 1-15, Gyles							
1-5.		or, mey i	. 50,1	. ura		, III		., 0,105
Defe	nse							
W&	M: Bobo	2, Outlaw	v 11,	Car	pente	r 11	, McLau	ırin 10,
Ndut	oueze 8, Mo	Carthy 5 ((sack)	, Wr	ight 4	4 (2 '	TFL, sac	k).
Atte	ndance: 4,9	921						

William and Mary Football GAME-BY-GAME RESULTS

No. 4 UD 41, W&M 27

NEWARK, DE (10/4/03) - Traditionally, football contests between William and Mary and Delaware are fast-paced, high-scoring affairs that leave the fans of both squads on the edge of their seats. This year's game at Delaware Stadium was no different, as the two squads combined for over 800 yards of total offense, but in the end, the Blue Hens were too much for the Tribe, as No. 4 Delaware prevailed 41-27 before a crowd of 20,485 fans under the lights.

Tribe junior quarterback **Lang Campbell** had an outstanding game in his fourth career start, completing 27 of 37 passes for 278 yards, all career-highs, plus three touchdowns. On the receiving end of nine of those passes was senior wideout **Rich Musinski**, who finished with 109 yards and three touchdowns. Musinski went over the 100yard mark for the 18th time in his career, leaving him five short of tying Jerry Rice's I-AA record.

The Tribe (1-3, 0-2) hung in throughout the game but could not battle back to even the score, as the Blue Hens moved to 5-0 on the season.

			1	2	3		Final	
	am and Ma	ıry	0	10	7		27	
Dela			14	14	6	7	41	
	ing Summa							
	Team	Score	~~			TT 11		Time
1st	UD	Crescio			rom	Hall		12:49
	UD	(Shushr						1:31
	UD	Bleyma (Shushr						1.51
2nd	W&M	Musinsl			m	'amn	ball	13:51
Znu	W CON	(Kuehn			in c	amp	UCII	15.51
	UD	Jenkins						9:05
	0D	(Shushr		ick)				2.05
	UD	Hall 15		ick)				0:49
	02	(Shushr		ick)				0.17
	W&M	FG Kue						0:00
3rd	W&M	Musinsl			om	Cam	phell	12:13
		(Kuehn					F	
	UD							
		(run fail						
4th	W&M	FG Kue						14:12
	UD	Jenkins	9 run					13:17
		(Shushr	nan ki	ick)				
	W&M	Musinsl	ki 9 pa	ass fro	m C	lamp	bell	8:21
		(Kuehn	kick)			•		
-	-			V&M			UD	
	Downs		2				20	
	es - Yards			3-96			50-20	
	Cmp-Int			7-27-()		19-11	-0
	Yards			78			236	
	Offense			74			437	
	Plays		7				69	
	oles - Lost			-3			3-1	
	Down Conv			-12			8-16	
	Ities - Yards			-55			6-45	
	s by - Yards			-0			3-17	
	of Possess	ion	2	9:47			30:13	
Rush		0.40 C		1 1 2 1	7 0	-1	4 1 4 TT	
	M: Rogers Smith 5-8.	9-48, Car	npoei	113-1	7, C	oley	4-14, H	argrove
		71 (2 TI		maatt	17	<i>сс (</i> 1	D) Hal	1 1 1 57
	Jenkins 18 Bleymaier			mett	1/-	00 (1	<i>D</i>), па	1 11-37
Passi		1 1-0 (ID).					
	M: Campbe	11 27 37	0 270	(3 TF))			
	VI: Campbe					0		

NU: Hall 11-18-0 236 (TD), Long 0-1-0 0.


Receiving

W&M: Musinski 9-109 (3 TD), Wade 7-78, Pitts 4-38, Smith 2-16, Hargrove 2-15, Bratton 1-10, Rogers 1-6, Thompson 1-6

NU: Ingram 3-97, Bleymaier 2-48, Long 2-7, O'Neill 1-32, Crescione 1-23, Boler 1-19, Thomas 1-10.

Defense

W&M: McLaurin 12, Carpenter 11, Lewis 6, Bobo 6 (FF, FR), Outlaw 6 (FF), O'Connor 5 (TFL). Attendance: 20,485



Senior fullback Nick Rogers had a career day vs. Delaware, as he powered out nine carries for 48 yards. His 48 yards led the team on the evening, making him the fourth player to lead the team in rushing in as many games.

William and Mary Football ALPHABETICAL ROSTER

No.	Name	Cl	Pos	Ht	Wt	High School	Hometown
82	Baker, Eric	Fr	WR	6-0	185	Montoursville	Montoursville, PA
60	Ball, Stephen	RF	OL	6-3	280	Hylton	Dumfries, VA
9	Bobo, Marques	Sr	DB	5-10	200	Charlotte Latin	Charlotte, NC
64	Bowles, Jason	Fr	DL	6-3	240	Phoebus	Hampton, VA
40	Bratton, Adam	So	TE	6-3	245	Montoursville	Montoursville, PA
84	Burrow, Brandon	Fr	WR	5-9	175	Colonial Heights	Colonial Heights, VA
12	Campbell, Lang	Jr	QB	6-3	200	Handley	Winchester, VA
37	Carpenter, Paul	Sr	LB	6-1	210	Handley	Winchester, VA
22	Cason, Stephen	So	DB	6-0	202	James River	Richmond, VA
50	Clarke, Charlie	RF	LB	6-0	225	Highland Park	Highland Park, TX
73	Cochran, Brent	Fr	OL	6-4	280	South Lakes	Reston, VA
32	Coley II, Delmus	RF	RB	5-9	195	Floyd Kellam	Virginia Beach, VA
92	Daush, Bobby	RF	DL	6-2	240	Christian Brothers	Memphis, TN
15	Davis, Corey	RF	QB	6-1	190	Deep Creek	Chesapeake, VA
43	Faha, Chris	So	FB	6-1	210	Good Counsel	Silver Spring, MD
62	Falbo, Graham	Fr	OL	6-0	235	Westfield	Centreville, VA
75	Grenz, Michael	So	OL	6-3	282	Wayne Hills	Wayne, NJ
95	Griffin, Jr., Jerome	Jr	DL	6-3	240	Crestwood	Sumter, SC
1	Hargrove, Steven	So	RB	6-1	240	Woodberry Forest	Alexandria, VA
51	Harrell, Wade	Jr	DL	6-2	230	Smithfield	Smithfield, VA
88	Holston, Nathan	RF	WR	6-0	190	Monacan	Mechanicsville, VA
67	Horvath, Ryan	Fr	LB	6-1	210	Midlothian	Midlothian, VA
87	Jackson, Paris	Fr	WR	6-1	200	Westfield	Centreville, VA
7	Jacobs, John	Fr	QB	6-2	190	Gaithersburg	Gaithersburg, MD
70	Jones, Ryan	Fr	DL	6-3	240	Blacksburg	Blacksburg, VA
96	Kelly, Justin	Jr	DL	6-2	260	Lafayette	Williamsburg, VA
45	Kimber, Chris	So	DB	6-2	212	Watkins Mill	Gaithersburg, MD
25	Kuehn, Greg	So	Κ	6-2	195	Potomac Falls	Potomac Falls, VA
16	Lawrence, Ben	So	QB	5-10	180	Gloucester	Gloucester, VA
90	Lewis, Donté	Sr	DL	6-3	255	Eleanor Roosevelt	Bowie, MD
18	Lovorn, Andy	Jr	WR	6-3	200	Myers Park	Charlotte, NC
63	Lumm, Ryan	So	OL	6-3	265	Santa Margarita	Mission Viejo, CA
33	Lustig, Josh	Jr	WR	5-9	175	Cathedral Prep	Erie, PA
99	McCarthy, Michael	Jr	DL	6-3	260	Cumberland Valley	Mechanicsburg, PA
52	McLaurin, Travis	So	LB	5-11	226	Thomas McKean	Wilmington, DE
23	McLaurin, Trevor	RF	RB	5-11	195	Thomas McKean	Wilmington, DE
13	Mesi, Mike	Jr	P/K	6-0	190	Monmouth Regional	Eatontown, NJ
21	Miller, James	So	DB	6-1	195	Lake Taylor	Norfolk, VA
79	Morgan, Matt	So	OL	6-6	325	Joe T. Robinson	Little Rock, AR
68	Morris, Cody	Fr	OL	6-3	275	Hazelton Area	Jeansville, PA
4	Muldrow, Leonard	RF	DB	5-9	175	Ocean Lakes	Virginia Beach, VA
59	Mulloy, Patrick	So	OL	6-3	285	Salesianum	West Chester, PA
44	Musinski, Rich	Sr	WR	6-1	195	Wyoming Area	West Pittston, PA
54	Ndubueze, Chris	So	LB	6-1	237	Dematha	Lanham, MD
57	Neely, Brian	RF	OL	6-4	275	Lee Davis	Mechanicsville, VA
27	Nicholas, Joseph	Fr	DB	6-3	205	Hazelton Area	Sugarloaf, PA
55	Nickell, Ryan	RF	LB	6-2	206	Tabb	Yorktown, VA
97	O'Connor, Adam	So	DL	6-6	250	Ragsdale	Greensboro, NC
39	O'Neill, T.J.	Fr	LB	6-1	220	Tabor Academy	Duxbury, MA
72	Oliver, Justin	Fr	OL	6-4	270	Gettysburg	Fairfield, PA
46	Otey, Matt	Fr	RB	5-11	190	Hershey	Hershey, PA
53	Outlaw, Chris	So	LB	6-0	208	Johnson County	Wrightsville, GA
38	Page, David	Fr	DB	5-9	180	Cardinal Mooney	Sarasota, FL
17	Parker, Billy	Sr	DB	6-1	195	Atlee	Mechanicsville, VA
26	Parrott, LeVince	RF	RB	5-9	170	Lafayette	Williamsburg, VA
6	Patterson, Corey	Jr	DB	5-11	190	New Kent	New Kent, VA
5	Patterson, Craig	Jr	DB	5-11	197	New Kent	New Kent, VA
81	Payne, Daniel	RF	WR	6-0	195	Cave Spring	Roanoke, VA
98	Pearce, B.J.	Fr	TE	6-3	235	Halifax County	Vernon Hill, VA
58	Pendleton, Larry	So	DL	6-3	285	Booker T. Wash.	Norfolk, VA
19	Pitts, Jr., John	Jr	WR	6-3	215	East Forsyth	Kernersville, NC
10	Potts, Michael	Fr	QB	6-4	205	Middletown	Middletown, DE
91	Pritchard, John	RF	ĸ	5-11	209	Atlee	Mechanicsville, VA
74	Pugh, Brandon	Fr	DL	6-3	250	Indian River	Chesapeake, VA
	-						

65	Ridjaneck, Matt	So	OL	6-5	265	Center	Monaca, PA
36	Riley, Richard	RF	DB	6-1	175	Gaithersburg	Gaithersburg, MD
24	Rogers, Nick	Sr	FB	5-11	220	Garfield	Garrettsville, OH
56	Sharma, Atul	So	OL	6-3	290	Eleanor Roosevelt	Greenbelt, MD
35	Shaw, Jonathan	So	DB	6-0	190	Lake Brantley	Altamonte Springs, FL
47	Shepherd, Marcus	Fr	LB	5-11	200	Parkdale	Landover, MD
28	Slye, Cedric	RF	DB	5-10	182	St. Johns	Washington, DC
2	Smith, Jon	Jr	RB	6-1	210	Country Day	Cincinnati, OH
89	Smith, Zach	Sr	TE	6-2	250	Delone Catholic	Lineboro, MD
71	Stewart, Brad	Fr	OL	6-3	280	Bethel Park	Bethel Park, PA
61	Stocki, Steve	Sr	OL	6-3	285	Liberty	Bealeton, VA
29	Stout, Zachary	RF	DB	5-10	185	Lee-Davis	Mechanicsville, VA
14	Taylor, Christian	RF	QB	6-4	185	Grafton	Yorktown, VA
80	Taylor, John	RF	WR	6-1	180	St. Albans	Washington, DC
3	Thompson, Dominique	Jr	WR	6-1	185	Riverside	Durham, NC
85	Trinkle, Matt	RF	TE	6-4	232	Allentown Cent. Cath.	Whitehall, PA
83	Troester, Jordan	RF	TE	6-3	210	New Kent	Providence Forge, VA
69	Turner, William	Fr	LB	6-1	220	Franklin County	Wirtz, VA
30	Viola, Tony	Fr	RB	6-1	220	Stonewall Jackson	Broadway, VA
41	Wade, Danny	Sr	WR	6-5	210	Martinsville	Martinsville, VA
66	Walker, Jake	RF	OL	6-3	265	Lafayette	Ellisville, MO
93	Watson, Jonas	So	LB	6-2	240	Bethel	Hampton, VA
42	Wertman, Ryan	Jr	FB	6-1	200	Marian Catholic	Tamaqua, PA
34	Wheeler, Thad	Jr	LB	6-1	215	Sequoyah	Canton, GA
8	Wheeling, Alan	RF	DB	5-9	170	Pulaski County	Dublin, VA
77	Williamson, Brian	Fr	DL	6-4	255	Whiteville	Nakina, NC
78	Witham, Matthew	Jr	OL	6-6	330	Tatnall School	Newark, DE
94	Wright, Josh	RF	DL	6-2	227	Amherst County	Madison Heights, VA
48	Yocum, Nic	Fr	LB	6-1	205	State College	Boalsburg, PA

William and Mary Football NUMERICAL ROSTER

1	Hargrove, Steven	RB	35	Shaw, Jonathan	DB	67	Horvath, Ryan	LB
2	Smith, Jonathan	RB	36	Riley, Richard	DB	68	Morris, Cody	OL
3	Thompson, Dominique	WR	37	Carpenter, Paul	LB	69	Turner, William	LB
4	Muldrow, Leonard	DB	38	Page, David	DB	70	Jones, Ryan	DL
5	Patterson, Craig	DB	39	O'Neill, T.J.	LB	71	Stewart, Brad	OL
6	Patterson, Corey	DB	40	Bratton, Adam	TE	72	Oliver, Justin	OL
7	Jacobs, John	QB	41	Wade, Danny	WR	73	Cochran, Brent	OL
8	Wheeling, Alan	DB	42	Wertman, Ryan	FB	74	Pugh, Brandon	DL
9	Bobo, Marques	DB	43	Faha, Chris	FB	75	Grenz, Michael	OL
10	Potts, Michael	QB	44	Musinski, Rich	WR	77	Williamson, Brian	DL
12	Campbell, Lang	QB	45	Kimber, Chris	RB	78	Witham, Matthew	OL
13	Mesi, Michael	P/K	46	Otey, Matt	RB	79	Morgan, Matt	OL
14	Taylor, Christian	QB	47	Shepherd, Marcus	LB	80	Taylor, John	WR
15	Davis, Corey	QB	48	Yocum, Nic	LB	81	Payne, Daniel	WR
16	Lawrence, Ben	QB	50	Clarke, Charlie	LB	82	Baker, Eric	WR
17	Parker, Billy	DB	51	Harrell, Wade	DL	83	Troester, Jordan	TE
18	Lovorn, Andy	WR	52	McLaurin, Travis	LB	84	Burrow, Brandon	WR
19	Pitts, Jr., John	WR	53	Outlaw, Chris	LB	85	Trinkle, Matt	TE
21	Miller, James	DB	54	Ndubueze, Chris	LB	87	Jackson, Paris	WR
22	Cason, Stephen	DB	55	Nickell, Ryan	LB	88	Holston, Nathan	WR
23	McLaurin, Trevor	RB	56	Sharma, Atul	OL	89	Smith, Zach	TE
24	Rogers, Nick	FB	57	Neely, Brian	OL	90	Lewis, Donté	DL
25	Kuehn, Greg	K	58	Pendleton, Larry	DL	91	Pritchard, John	K
26	Parrott, LeVince	RB	59	Mulloy, Patrick	OL	92	Daush, Bobby	DL
27	Nicholas, Joseph	DB	60	Ball, Stephen	OL	93	Watson, Jonas	LB
28	Slye, Cedric	DB	61	Stocki, Steve	OL	94	Wright, Josh	DL
29	Stout, Zachary	DB	62	Falbo, Graham	OL	95	Griffin, Jr., Jerome	DL
30	Viola, Tony	RB	63	Lumm, Ryan	OL	96	Kelly, Justin	DL
32	Coley II, Delmus	RB	64	Bowles, Jason	DL	97	O'Connor, Adam	DL
33	Lustig, Josh	WR	65	Ridjaneck, Matt	OL	98	Pearce, B.J.	TE
34	Wheeler, Thad	LB	66	Walker, Jake	OL	99	McCarthy, Michael	DL

William and Mary Football GAME-BY-GAME STARTERS

	WMU	VMI	NU	UD	UMASS	JMU	URI	HU	UNH	UR
QB	Campbell	Campbell	Campbell	Campbell						
TB	Smith	Smith	Hargrove	Smith						
FB	Thompson *	Rogers	Rogers	Rogers						
WI	R Musinski	Musinski	Musinski	Musinski						
WI	Wade	Lustig	Wade	Wade						
TE	Smith	Smith	Smith	Bratton						
LT	Witham	Witham	Witham	Witham						
LG	Lumm	Lumm	Lumm	Lumm						
С	Grenz	Grenz	Grenz	Grenz						
RG	Stocki	Stocki	Morris	Stocki						
RT	Morgan	Morgan	Morgan	Morgan						
DE	Watson	O'Connor	O'Connor	O'Connor						
DE	Lewis	Lewis	Lewis	Lewis						
DT	McCarthy	McCarthy	McCarthy	McCarthy						
DT	Kelly	Kelly	Kelly	Ndubueze !						
LB	Carpenter	Carpenter	Carpenter	Carpenter						
LB	McLaurin	McLaurin	McLaurin	McLaurin						
S	Shaw	Shaw	Ndubueze #	Co. Patterson						
S	Cr. Patterson	Cr. Patterson	Co. Patterson	Cr. Patterson						
S	Bobo	Bobo	Bobo	Bobo						
CB	Parker	Parker	Parker	Parker						
CB	Riley	Wheeling	Riley	Riley						

* - W&M started with a three-wide set and no FB; # - W&M started with three linebackers and four DBs; ! - W&M started with three linemen, three LBs and five DBs

Quarterback Club PLAYERS OF THE WEEK

Delaware - 10/4/03

Offense - QB Lang Campbell had a career day, completing 27 of 37 passes for 278 yards and three touchdowns.

Defense - DE Donté Lewis recorded six tackles, including four solo stops on the defensive line.

Special Teams - WR Dominique Thompson helped the Tribe force Delaware into bad field position with a great job of tackling downfield on kick returns, as UD began inside its own 30-yard line on six occasions.



Previous Winners

Western Michigan Offense - Lang Campbell Defense - Travis McLaurin Special Teams - Steven Hargrove

VMI

Offense - Nick Rogers Defense - Adam O'Connor Special Teams - Greg Kuehn and Mike Mesi

Northeastern Offense - TB Delmus Coley Defense - LB Paul Carpenter Special Teams - P Mike Mesi

Senior defensive end Donté Lewis earned Defensive Player of the Week honors against Delaware.

2003 William and Mary Football

William and Mary Overall Team Statistics (as of Oct 06, 2003) All games

TEAM STATISTICS				&M		OPP
SCORING				99		169
Points Per Game			24	. 8		42.2
FIRST DOWNS	••			77		91
Rushing				32		42
Passing				39		43
Penalty				6		6
RUSHING YARDAGE			4	99		857
Yards gained rushing			6	24		945
Yards lost rushing			1	25		88
Rushing Attempts	••		1	45		187
Average Per Rush			3	. 4		4.6
Average Per Game			124	. 8		214.2
TDs Rushing				0		16
PASSING YARDAGE			8	11		1091
Att-Comp-Int		1	18-71	-5	10	0-60-2
Average Per Pass			6	. 9		10.9
Average Per Catch			11	. 4		18.2
Average Per Game			202	. 8		272.8
TDs Passing				11		7
TOTAL OFFENSE			13	10		1948
Total Plays			2	63		287
Average Per Play				. 0		6.8
Average Per Game			327			487.0
KICK RETURNS: #-YARDS			23-4			15-346
PUNT RETURNS: #-YARDS			3-			8-68
INT RETURNS: #-YARDS			2-1			5-21
KICK RETURN AVERAGE			19			23.1
PUNT RETURN AVERAGE				. 0		8.5
INT RETURN AVERAGE				. 5		4.2
FUMBLES-LOST				-6		11-5
PENALTIES-YARDS			19-1			30-224
Average Per Game				. 8		56.0
PUNTS-YARDS			20-7			15-576
Average Per Punt				. 0		38.4
Net punt average				. 5		36.8
TIME OF POSSESSION/GAME			29:			30:35
3RD-DOWN CONVERSIONS			20/			28/54
3rd-Down Pct				6 %		52%
4TH-DOWN CONVERSIONS				/3		4/6
4th-Down Pct				, 3ક		67%
SACKS BY-YARDS				56		12-73
MISC YARDS				55		18
TOUCHDOWNS SCORED				12		23
FIELD GOALS-ATTEMPTS				-7		2-4
PAT-ATTEMPTS			10-			21-21
ATTENDANCE			_•	0		57847
Games/Avg Per Game			0	/0		/14462
SCORE BY QUARTERS 1st 2					Total	
William and Mary 23	17	36	23	-	99	
Opponents 31		44			169	

2003 William and Mary Football

William and Mary Overall Individual Statistics (as of Oct 06, 2003) All games

RUSHING	GP	Att	Gain	Loss	Net	Avg	TD	Long	Avg/G
Delmus Coley	4	24	136	5	131	5.5	0	19	32.8
Steven Hargrove	4	22	120	1	119	5.4	0	22	29.8
Nick Rogers	4	20	97	1	96	4.8	0	18	24.0
Lang Campbell	4	42	163	77	86	2.0	0	19	21.5
Jon Smith	3	25	84	4	80	3.2	0	21	26.7
Rich Musinski	4	3	16	6	10	3.3	0	11	2.5
Trevor McLaurin	4	4	7	3	4	1.0	0	5	1.0
LeVince Parrott	2	1	1	0	1	1.0	0	1	0.5
D. Thompson	3	1	0	3	-3	-3.0	0	0	-1.0
TM	2	2	0	3	-3	-1.5	0	0	-1.5
TEAM	1	1	0	22	-22	-22.0	0	0	-22.0
Total	4	145	624	125	499	3.4	0	22	124.8
Opponents	4	187	945	88	857	4.6	16	41	214.2

PASSING	GP	Effic	Att-Cmp-Int	Pct	Yds	TD	Lng Avg/G
Lang Campbell	4	142.25	115-70-5	60.9	801	11	48 200.2
Ben Lawrence	2	61.33	3-1-0	33.3	10	0	10 5.0
Total	4	140.19	118-71-5	60.2	811	11	48 202.8
Opponents	4	170.74	100-60-2	60.0	1091	7	61 272.8

RECEIVING	GP	No.	Yds	Avg	TD	Long	Avg/G
Rich Musinski	4	23	313	13.6	4	42	78.2
Danny Wade	4	16	176	11.0	2	28	44.0
Steven Hargrove	4	8	119	14.9	3	48	29.8
John Pitts	4	7	100	14.3	0	32	25.0
Jon Smith	3	4	31	7.8	0	10	10.3
Delmus Coley	4	4	10	2.5	0	6	2.5
Adam Bratton	3	2	20	10.0	0	10	6.7
Zach Smith	3	2	18	9.0	0	9	6.0
Matt Trinkle	3	2	11	5.5	1	9	3.7
Nick Rogers	4	2	7	3.5	1	6	1.8
D. Thompson	3	1	6	6.0	0	6	2.0
Total	4	71	811	11.4	11	48	202.8
Opponents	4	60	1091	18.2	7	61	272.8

PUNT RETURNS	No.	Yds	Avg	TD	Long
Rich Musinski	3	24	8.0	0	11
Total	3	24	8.0	0	11
Opponents	8	68	8.5	0	17
INTERCEPTIONS	No.	Yds	Avg	TD	Long
 Chris Outlaw				0	68
Billy Parker	1	33	33.0	0	33
_ Total	2	101	50.5	0	68
Opponents	5	21	4.2	0	17
KICK RETURNS	No.	Yds	Avg	TD	Long
Steven Hargrove	17	350	20.6	0	55
Josh Lustig	2	45	22.5	0	26
Nick Rogers	2	27	13.5	0	18
Delmus Coley	1	8	8.0	0	8
Adam Bratton	1	6	6.0	0	6
Total	23	436	19.0	0	55
Opponents	15	346	23.1	0	38
FUMBLE RETURNS	No.	Yds	Avg	TD	Long
Travis McLaurin	_				
Billy Parker	1	27			
Total		55			
Opponents	2	18	9.0	0	11

2003 William and Mary Football William and Mary Overall Individual Statistics (as of Oct 06, 2003) All games

				- PA	ľs				
SCORING	TD	FGs	Kick	Rush	Rcv	Pass	DXP	Saf	Points
Greg Kuehn	0	5-7	10-10	0-0	0	0-0	0	0	25
Rich Musinski	4	0-0	0-0	0-0	0	0-0	0	0	24
Steven Hargrove	3	0-0	0-0	0-0	0	0-0	0	0	18
Danny Wade	2	0-0	0-0	0-0	0	0-0	0	0	12
Matt Trinkle	1	0-0	0-0	0-0	0	0-0	0	0	6
Nick Rogers	1	0-0	0-0	0-0	0	0-0	0	0	6
Travis McLaurin	1	0-0	0-0	0-0	0	0-0	0	0	6
Lang Campbell	0	0-0	0-0	1-1	0	0-0	0	0	2
TEAM	0	0-0	0-0	0-1	0	0-0	0	0	0
Total	12	5-7	10-10	1-2	0	0-0	0	0	99
Opponents	23	2-4	21-21	0-1	1	1-1	0	1	169

TOTAL OFFENSE	G	Plays	Rush	Pass	Total	Avg/G
Lang Campbell	4	157	86	801	887	221.8
Delmus Coley	4	24	131	0	131	32.8
Steven Hargrove	4	22	119	0	119	29.8
Nick Rogers	4	20	96	0	96	24.0
Jon Smith	3	25	80	0	80	26.7
Rich Musinski	4	3	10	0	10	2.5
Ben Lawrence	2	3	0	10	10	5.0
Trevor McLaurin	4	4	4	0	4	1.0
LeVince Parrott	2	1	1	0	1	0.5
TM	2	2	-3	0	-3	-1.5
D. Thompson	3	1	-3	0	-3	-1.0
TEAM	1	1	-22	0	-22	-22.0
Total	4	263	499	811	1310	327.5
Opponents	4	287	857	1091	1948	487.0

FIELD GOALS	FGM-FGA Pc	: 01-19	20-29	30-39	40-49	50-99	Lg	Blk
Greg Kuehn	5-7 71.4	l 0−0	0-0	3-3	2-4	0-0	47	0
FG SEQUENCE	Willia	n and M	ary	OPPO	ONENTS			
Western Michiga	n (33)			-				
VMI	(36),(4	17)		40,	(36)			
Northeastern	48			(36)	,35			
Delaware	44,(44)	, (31)		-				

PUNTING	No.	Yds	Avg	Long	тв	FC I	[20]	Blkd
Mike Mesi	19	799	42.1	56	1	2	6	1
ТМ	1	0	0.0	0	0	0	0	0
Total	20	799	40.0	56	1	2	6	1
Opponents	15	576	38.4	53	0	2	3	0

Numbers in (parentheses) indicate field goal was made.

2003 William and Mary Football William and Mary Overall Individual Statistics (as of Oct 06, 2003) All games

ALL PURPOSE		Rush		PR	KOR	IR	Tot	Avg/G
Steven Hargrove	4	119	119	0	350	0	588	147.0
Rich Musinski	4	10	313	24	0	0	347	86.8
Danny Wade	4	0	176	0	0	0	176	44.0
Delmus Coley	4	131	10	0	8	0	149	37.2
Nick Rogers	4	96	7	0	27	0	130	32.5
Jon Smith	3	80	31	0	0	0	111	37.0
John Pitts	4	0	100	0	0	0	100	25.0
Lang Campbell	4	86	0	0	0	0	86	21.5
Chris Outlaw	4	0	0	0	0	68	68	17.0
Josh Lustig	2	0	0	0	45	0	45	22.5
Billy Parker	4	0	0	0	0	33	33	8.2
Adam Bratton	3	0	20	0	6	0	26	8.7
Zach Smith	3	0	18	0	0	0	18	6.0
Matt Trinkle	3	0	11	0	0	0	11	3.7
Trevor McLaurin	4	4	0	0	0	0	4	1.0
D. Thompson	3	-3	6	0	0	0	3	1.0
LeVince Parrott	2	1	0	0	0	0	1	0.5
TM	2	-3	0	0	0	0	-3	-1.5
TEAM	1	-22	0	0	0	0	-22	-22.0
Total	4	499	811	24	436	101	1871	467.8
Opponents	4	857	1091	68	346	21	2383	595.8

2003 William and Mary Football William and Mary Overall Defensive Statistics (as of Oct 06, 2003) All games

			-							I Enmble	- 1	D11-d	
DEFENSIVE LEADERS	GP	Solo		Total	TFL/Yds	-Sacks- No-Yds				Rcv-Yds			Saf
 52 Travis McLaurin	 4	 30	 17	 47	1-3	1.0-3			 1	 1-28		 1	
37 Paul Carpenter	4	20	24	44	1-2				_		1	_	
9 Marques Bobo	4	24	9	33		•	•	•	•	1-0	1	•	•
53 Chris Outlaw	4	14	16	30	1-3	1.0-3	1-68		1	_ •	1		
54 Chris Ndubueze	4	16	11	27	1-1								
97 Adam O'Connor	4	11	8	19	5-25	2.0-15	•	1	7	1-0	1		
55 Ryan Nickell	4	11	5	16	1-11	1.0-11	•		1				
90 Donte Lewis	4	7	9	16	2-4			1	4				
35 Jonathan Shaw	4	10	5	15	1-1			1	1		1		
17 Billy Parker	4	12	2	14	1-1		1-33	3		1-27			
99 Mike McCarthy	4	4	9	13	1-5	1.0-5							
6 Corey Patterson	4	10	3	13									
36 Richard Riley	4	10	2	12								1	
4 Leonard Muldrow	4	7	2	9									
8 Alan Wheeling	3	5	3	8		•					1		
58 Larry Pendleton	3	6	1	7	1-5	1.0-5			1				
94 Josh Wright	3	3	3	6	2-10	1.0-9							
77 B. Williamson	4	3	1	4		1.0-1			1				
3 D. Thompson	3	3	1	4		•				1-0			
93 Jonas Watson	2	2	2	4									
5 Craig Patterson	1	4		4	•	•							
21 James Miller	2	2	1	3	1-1		•						
95 Jerome Griffin	2		3	3	•	•							
96 Justin Kelly	3	1	2	3	1-7	1.0-7							
23 Trevor McLaurin	4		2	2		•							
12 Lang Campbell	4	1		1		•							
29 Zachary Stout	2	1		1		•							
33 Josh Lustig	2	1		1		•					•		
41 Danny Wade	4	1		1		•					•	•	
32 Delmus Coley	4	1		1		•					•		•
26 LeVince Parrott	2	1	•	1		•				•	•		
85 Matt Trinkle	3	1	•	1	•	•	•	•	•	•	•	•	•
44 Rich Musinski	4	1		1				•	•	•	•		
40 Adam Bratton	3	1	•	1	•	•	•	•	•	•	•	•	•
25 Greg Kuehn	4	1	•	1	•	•	•	•	•	•	•	•	•
Total	4	225	141	366	20-79	9-56	2-101	6	17	5-55	6	2	•
Opponents	4	136	170	306	29-96	12-73	5-21	11	•	6-18	8	1	1