



GAME DAY INFORMATION

WILLIAM AND MARY "TRIBE" (5-5, 3-4 A10) vs. #17 RICHMOND "SPIDERS" (7-3, 6-1 A10)

Kickoff: 1 p.m., Saturday, Nov. 19, 2005

Site: University of Richmond Stadium (21,319, natural grass)

TV: None

Radio: 12:30 p.m. - The Tribe Football Radio Network will broadcast today's game across the Commonwealth of Virginia. The veteran broadcast duo of Jay Colley (play-by-play) and Bob Sheeran (color) will call the action. For a complete listing of the Tribe Football Radio Network, see page six.

All-Time Series: W&M leads 59-50-5.

Last Meeting: W&M won, 38-14, on Nov. 20 last season.

FIRST AND 10

The "Oldest Rivalry in the South" is renewed on Saturday afternoon, as William and Mary makes the short trip up Interstate 64 to the University of Richmond Stadium to face the 17th-ranked Spiders at 1 p.m. Saturday's game will mark the 115th meeting in the series that dates back to 1898, the fourth-oldest rivalry in Division I-AA. W&M has come away victorious in its last three visits to UR Stadium, and the Tribe has won seven of the last eight meetings in the capital city. The College is coming off a 22-21 setback to Delaware last weekend, W&M's third consecutive loss overall and second-straight by a single point. Redshirt freshman quarterback Jake Phillips established career-highs for completions (24), attempts (34) and yards passing (289) and added a pair of 1-yard rushing scores, his seventh and eighth of the year, in the loss. Richmond is one of the Atlantic 10's hottest teams, as the Spiders have reeled off six consecutive victories to improve to 7-3 overall. UR has also won its last six A10 games, after dropping its season-opener to UMass back on Sept. 1. UR has already clinched the league's Southern Division title, and the Spiders can claim at least a share of the A10 Championship with a victory Saturday. Spiders' quarterback Stacy Tutt is the reigning A10 Offensive Player of the Week, after the senior passed for a pair of scores and rushed for two touchdowns in UR's 48-14 pounding of Towson on Saturday.

	William and M	ary		#17 Richmo	nd	
Date	Opponent	Score/Time	<u>Date</u>	Opponent	Score/Time	
Sept. 1	at Marshall	L, 24-36	Sept. 1	*MASSACHUSETTS	L, 6-19	
Sept. 10	at VMI	W, 41-7	Sept. 10	at Lafayette	L, 0-7	
Sept. 17	*at Rhode Island	L, 29-48	Sept. 17	*at Maine	W, 26-21	
Sept. 24	LIBERTY	W, 56-0	Sept. 24	at Vanderbilt	L, 13-37	
Oct. 8	*#1 NEW HAMPSHIRE	W, 42-10	Oct. 1	*VILLANOVA	W, 38-20	
Oct. 15	*at Northeastern	W, 44-41 (2 OT)	Oct.8	*DELAWARE	W, 20-10	
Oct. 22	*TOWSON	W, 44-13	Oct. 15	*HOFSTRA	W, 43-37 (2 OT)	
Oct. 29	*at Villanova	L, 21-35	Oct. 22	*at James Madison	W, 18-15	
Nov. 5	*JAMES MADISON	L, 29-30	Nov. 5	VMI	W, 38-3	
Nov. 12	*DELAWARE	L, 21-22	Nov. 12	*at Towson	W, 48-21	
Nov. 19	*at #17 Richmond	1:00 PM	Nov. 19	*WILLIAM AND MAR	Y 1:00 PM	
*A10 conference game			*A10 Con	*A10 Conference Game		

HEAD COACHES

Jimmye Laycock (W&M, 1970)Dave Clawson (Williams, 1989)W&M Record175-118-2 (26th year)UR Record10-11 (Second year)Career Record175-118-2 (26th year)Career Record40-39 (Seventh year)vs. UR19-6vs. W&M0-1

MEDIA CONTACTS

W&M Sports Information

SID - Pete Clawson
Phone - (757) 221-3369
Email - pmclaw@wm.edu
Fax - (757) 221-3412
Web - www.TribeAthletics.com

UR Sports Information

SID - Scott Meyer Phone - (804) 287-6313 Email - smeyer@richmond.edu

Fax - (804) 289-8820

Web - www.richmondspiders.com

IN THE SPOTLIGHT

THIS WEEK'S FEATURED ATHLETE:

#22 STEPHEN CASON SENIOR, DEFENSIVE BACK

Senior Stephen Cason will be playing his final collegiate game Saturday in front of a hometown crowd. To read about Stephen off the field, see the question and answer feature on page 12.

TABLE OF CONTENTS

W&M Quick Facts......2 Depth Charts.....2 How They Stack Up2 Tale of the Tape2 Statistical Leaders.....2 Head Coach Jimmye Laycock......3 Atlantic 10 Information4 Team Notes......4 The Last Meeting......5 More Atlantic 10 Information.....5 W&M Media Information6 National Rankings......8 Greg Kuehn Career Records Watch.....11 In the Spotlight: Stephen Cason12 The Tribe in 200512 W&M Alphabetical Roster13 W&M Numerical Roster.....15 2005 Game-by-game Starters.....15 The Last Time It Happened16 W&M Single-Game Highs17 Opponent Single-Game Highs18 W&M Single-Game Records......19 All-time Offensive Performances......20 W&M Scoring Drives Chart.....21 W&M in the Red-Zone22 Tribe Honor Roll22 2005 Game-by-Game Results23 Quarterback Club Players of the Week26



2005 Statistics......27



OFFE	NSE	. VVILLIA	VI C	1 V 17	VI V I	
WR	33	Josh Lustig	SR	5-9	175	
	2	Elliott Mack	RF	6-0	188	
LT	67	Brent Cochran	SO	6-5	300	
	70	Jonathan Shafran	RF	6-3	280	
LG	75	Michael Grenz	SR	6-3	285	
	65	Matt Ridjaneck	SR	6-4	275	
C	59	Patrick Mulloy	SR	6-4	315	
_	51	Tim Kelley	SO	6-2	290	
RG	68	Cody Morris	JR	6-4	285	
	53	Luke Hiteshew	RF	6-1	287	
RT	71	Brad Stewart	SO	6-3	300	
111	79	Michael Grant	RF	6-5	305	
TE	85	Matt Trinkle	JR	6-5	260	
	83	Jordan Troester	JR	6-3	225	
WR	27	Joe Nicholas	SO	6-3	211	
••••	3	Joe Marianacci	RF	6-1	186	
QB	18	Jake Phillips	RF	6-3	208	
QD	10	Mike Potts	SO	6-4	224	
ТВ	9	Elijah Brooks	JR	5-9	210	
	28	DeBrian Holmes	RF	5-9	180	
FB	46	Matt Otey	SO	5-11	230	
	45	Graham Falbo	SO	6-0	250	
DEFE						
DE	94	Josh Wright	JR	6-3	246	
	95	Jerome Griffin	SR	6-1	240	
DT	97	Adam O'Connor	SR	6-8	275	
	77	Brian Williamson	JR	6-3	281	
DT	58	Larry Pendleton	SR	6-3	285	
	57	Brian Neely	JR	6-4	298	
DE	93	Jonas Watson	SR	6-2	228	
	95	Jerome Griffin	SR	6-1	240	
ILB	34	Thad Wheeler	SR	6-1	216	
o	39	T.J. O'Neill	SO	6-1	238	
OLB	44	Josh Rutter	RF	6-3	228	
	23	Trevor McLaurin	JR	5-11	230	
OLB	55	Ryan Nickell	JR	6-2	210	
CD	50	Todd Reyher	RF	6-0	214	
CB	22	Stephen Cason	SR	6-0	210	
	8	Alan Wheeling	JR	5-9	180	
SS	35	Jonathan Shaw	SR	6-0	198	
	29	Zach Stout	JR	6-0	190	
FS	21	James Miller	SR	6-1	200	
	36	Kevin Allen	RF	6-2	195	
CB	37	Derek Cox	RF	6-1	180	
	24	Richard Riley	JR	6-2	185	
SDEC	<i>ΙΔΙ</i> Τ	EAMS				
		Greg Kuehn	SR	6-3	215	
HO	14	Christian Taylor	JR	6-5	205	
no P	91	Blair Pritchard	JR	5-11	230	
r LS	34	Thad Wheeler	SR	6-1	216	
LJ	94	Josh Wright	JR	6-3	246	
SS	75	Michael Grenz	SR	6-3	285	
SS KR	75 33	Josh Lustig	SR	5-9	285 175	
IVU	22	Stephen Cason	SR	5-9 6-0	210	
	21	James Miller	SR	6-0 6-1	200	
DR	2 I	James Willer	SR	6-1 5-0	200 175	

HOW THEY STACK UP					
CATEGORY	W&M (A10)			UR (A10)	
Scoring Offense	35.1 (2)	~		25.0 (7)	
Rushing Offense	1173.4 (5)		~	177.0 (4)	
Passing Offense	231.7 (6)	~		204.0 (7)	
Had Intercepted	7 (3)	~		10 (6)	
Total Offense	405.1 (7)	~		381.0 (9)	
Turnover Margin	0.80 (2)	~		0.50 (4)	
3rd Down Effici.	43.8 (4)	~		38.6 (10)	
Scoring Defense	24.1 (7)		1	19.0 (3)	
Rushing Defense	156.7 (7)		~	124.9 (4)	
Passing Defense	226.5 (9)		~	225.4 (8)	
Total Defense	383.2 (8)		~	350.3 (4)	
Net Punting	35.9 (3)		~	36.4 (2)	
Penalties	29.4 (1)	~		52.2 (7)	

33 Josh Lustig

•			MOND		1	1
	OFF					1
	WR	:NSE 4	: Matt Hale	le.	6-2	105
ı	VVI	4 19	Danny Desriveaux	Jr Jr	5-9	195 195
ı	LT	64	Tyler Webb	So	6-6	305
ı	LI	76	Aaron Miller	RF	6-4	300
ı	LG	53	Tim Silver	So	6-4	315
ı	LG	75	Evan Lehner	RF	6-5	295
ı	С	52	Derek Stoudt	So	6-3	295
ı	C	72	John DeWald	So	6-1	300
ı	RG	58	John Gromin	Sr	6-4	285
ı	NG	68	Matt Stein	So	6-4	265
ı	RT	77	Jodd Altman	Jr	6-5	320
ı	ΝI	67	Adam Packett	Jr	6-4	290
ı	TE	88	Ben Teufel	Sr	6-4	260
ı	IL.	82	Joe Stewart	RF	6-3	240
ı	WR	14	Arman Shields	So	6-2	185
ı	VVII	11	Harry Wilson	Sr	6-2	210
ı	FB	15	John Crone	RF	5-11	240
ı	10	30	David Freeman	Sr	6-1	210
ı	ТВ	25	Tim Hightower	So	6-1	220
ı	10	32	Josh Vaughan	Fr	6-1	220
ı	QB	3	Stacy Tutt	Sr	6-2	235
ı	QD	17	Levi Brown	Fr	6-4	215
ı		17	LEVIDIOWII		0 4	213
ı	DEF	NSF	:			
ı	DE	99	David Gracia or	Sr	6-3	230
ı	02	57	Ryan Cameron	Jr	6-4	225
ı	DT	54	Dan Mangiero	Sr	6-0	265
ı		63	Ryan Beers	Jr	6-1	255
ı	DT	91	Johnny Campbell	Jr	6-4	265
ı		50	Pete Parziale	Jr	6-3	250
ı	DE	8	Sherman Logan	So	6-4	220
ı		13	Lawerence Sidbury Jr.	RF	6-4	215
ı	OLB	10	Adam Goloboski	Jr	6-0	200
ı		7	Anthony Dabney	Jr	6-0	210
ı	ILB	33	Lance Gray	Jr	6-3	247
ı		22	Chaz Curtis	Sr	6-2	215
ı	OLB	42	Brian Burnette	Sr	6-3	220
ı		18	Sean Kelly	Jr	5-11	220
ı	CB	1	Joe Mallory	Sr	5-9	180
ı		29	Travis Warren	RF	5-10	180
ı	FS	5	Stephen Howell	So	6-1	190
ı		43	Andrew Harris	So	6-3	200
ı	SS	2	Ryan Mace	Jr	5-11	185
ı		37	Micah Womack	Jr	6-4	215
ı	CB	6	Damien McCallum	Jr	5-11	185
ı		26	Seth Willaims	FR	5-10	190
ı						
ı	SPEC	IAL	TEAMS			
	PK	20	Joseph Fore	Sr	6-1	200
	Р	31	Chris Radford	Sr	6-1	185
	KO	20	Joseph Fore	Sr	6-1	200
	KR	14	Arman Smith	So	6-2	185
		6	Damien McCallum	Jr	5-11	185
	PR	2	Ryan Mace	Jr	5-11	200
	LS	83	Jeff Ritch	Sr	6-3	200
	Н	3	Stacy Tutt	Sr	6-2	235

TALE OF THE TAPE TRIBE VS. SPIDERS				
Pos.	W&M	UR	Pos.	
WR & TE	6-2/224	5-11/194	DB	
OF Backs	6-1/218	6-2/233	LB	
OL & TE	6-4/282	6-3/261	DL	
DL	6-4/272	6-5/297	OL/TE	
LB	6-2/218	6-1/232	OF Backs	
DB	6-0/195	6-2/213	WR/TE	
* Averages	reflect those	of starters only	y.	

TDIDE MILLOW EXPTS

IKIBE QUICK FACTS
COLLEGE INFORMATION Location:
FOOTBALL INFORMATION First Season:
2004 IN REVIEW Overall Record:

Final Ranking:No. 3 **TEAM LEADERS**

Home:7-1 Away:4-2 Postseason: NCAA Semifinals

WILLIAM AND MARY

Rushing - Brooks (197 att., 912 yds, 4.6 avg., 9 TD, 91.2 yds/g) Passing - Phillips (173-114-5, 1,486 yds, 11 TD, 165.1 yds/g) Receiving - Nicholas (47 rec., 693 yds, 14.7 avg., 5 TD, 77.0 yds/g) Punt Ret. - Lustig (16 for 108 yards, 6.8 avg., 21 long) Kick Ret. - Cason (19 for 439 yds, 23.1 avg., TD, 92 long) Kicking - Kuehn (13-21 FG, long 51; 42-43 PAT) Punting - Pritchard (39.6 avg., 64 long, 12 Inside-20) Tackles - Rutter (102 total, 42 solo) Sacks - Watson (6.0 for 36 yards) TFL - Watson (10.0 for 42 yards)

INT - Cason (4 for 82 yards, TD) Pass Brks - Cason, Miller, Shaw (4)

RICHMOND

Rushing - Tutt (125 att., 573 yds, 4.6 avg., 7 TD, 57.3 yds/g) Passing - Tutt (223-126-5, 1,767 yds, 14TD, 176.7 yds/g) Receiving - Shields (48 rec., 683 yds, 14.2 avg, 4 TD, 68.3 yds/g) Punt Ret. - Mace (17 for 97 yds, 5.7 avg., 17 long) Kick Ret. - Freeman (16 for 470 yds, 29.4 avg., 58 long) Kicking - Fore (13-17 FG, 44 long; 24-27 PAT) Punting - Radford (39.2 avg., 64 long, 15 ln-20) Tackles - Goloboski (92 total, 39 solo) Sacks - Logan (8.0 for 38 yards)

TFL - Logan (10.5 for 42 yards) INT - Gray, Mace, Harris (2) Pass Brks - McCallum (9)

TRIBE HEAD COACH

JIMMYE LAYCOCK



The following few quotes were taken from Laycock during Monday's Atlantic 10 football coaches conference call. For the complete transcript, log on to www. TribeAthletics.com.

Comments on the 22-21 loss to Delaware on Saturday.

It came down to the end. It

was a close one like all of our games against Delaware have been. They played hard. They hung in there and kept coming back. I don't think we took advantage of some scoring opportunities we could have had in the second half. They stayed with it and made plays down the stretch, and we did not.

Was there any hangover from the [30-29 loss to James Madison on Nov. 5]?

I don't think so. I think it was another tough game. Some parts of the game, we played very well, and other parts, we were not as good. I think our players practiced well during the week. We played alright, but we did not come up with a few plays here and there. It was a fine line. When you compete in this league, you better be cranking on all cylinders or you are taking a chance, and we were not clicking on all of them on Saturday.

Comments on Senior All-American place-kicker Greg Kuehn's three missed FGs.

I think that is one factor in the loss, but there were other things. I do not want to pin the whole loss on the fact that Greg missed some field goals. It is very uncharacteristic of him, obviously, missing three field goals, but it happens. There were a lot of other things we could have done to pull out a win. We just have to play a little bit better.

Is there any common denominator between the close games that you have lost this season, and why you have not lost them in the past?

I think it is a matter of making a play. That's all it comes down to, picking up one more first down here, and preventing another one there. That is usually what it comes down to. I have not analyzed it that closely, but one play, for or against you, can sometimes be the difference.

Does that make is it easier, or more difficult, of a loss when there are only one or two plays determining a game?

I don't think there is anything easy about taking a loss. I guess it makes it more difficult, because when it is a real close game like the ones we have had, it is obvious to point out a play that would have easily changed the outcome. Once you start doing that, you drive yourself crazy. You better get back to work and focus on the next game, and we have to focus on a very good team this week in Richmond.

Comments on the team morale after losing twostraight game by one point.

We did not get with the players yesterday, only the coaches met. The coaches are all professionals and understand the need to keep working hard. We evaluate what we did, and we look at the mistakes that were made. As we talk as a staff, it is not just the players we evaluate, it's coaches too. We have to do a better job coaching them and designing ways to help them improve.

Comments on this week's match-up with 17th-ranked Richmond.

I think Richmond is a very good football team. They play very hard. They are making plays on both sides of the ball. I think it is going to be a challenge for us to play with them. They are having a heck of a year, and are doing a good job.

Comments on UR's improvement from last season [3-8 in 2004].

They have good coaches and good players, and they are playing well. They are making plays. I am not surprised at all. I expected them to play well, and they have done a nice job.

In your consideration of scheduling Division I-A games, do you ever consider the effect they could have on your playoff situation?

Yes, but I also think about the experience it provides the student- athlete. [The experience] really overshadows it. I think it is an opportunity to play on the highest level, and I think that is something that our players have always looked forward to and realize that challenge. You still have the opportunity to make the playoffs, you still have opportunities to win other games, and you still have other ways to get into the playoffs. So, I do not look at it as something like that [hurts our playoff chances]. I look at the big picture. When our players come back 10 to 15 years later, they are going to be talking about the North Carolina game, the Virginia game, or the East Carolina game. Those are the things they are going to remember.

You have been involved in the Richmond rivalry [115th meeting] for a long time. What are your thoughts about the rivalry, and is there a game, or two, or a moment that sticks out in your mind?

There are a lot that stick out. It is something that I think is very good to have in college football, a big rivalry game at the end of the season. It is always something that you can point to and another reason to play hard at the end of the year, whether you are having a great season like Richmond, or you are having a struggle like we are. It is always something that the players can point to, and something that alumni and fans can point to. I think that is the great thing about college football, having the natural rivalry game at the end of the year.

What makes this such a good rivalry?

A lot of things. Obviously, we have been playing for a long time and we are so close. I think we are a very similar type of program and a very similar type of school. All of those factors go into it.

THE JIMMYE LAYCOCK ERA

(1980-present)

175-118-2 (Career Record)				
Record	Postseason			
2-9				
5-6				
3-8				
6-5				
6-5				
7-4				
9-3	NCAA Playoffs			
5-6				
6-4-1	Epson Ivy Bowl			
8-3-1	NCAA Playoffs			
10-3	NCAA Playoffs			
5-6				
9-2	Epson Ivy Bowl			
9-3	NCAA Playoffs			
8-3				
7-4				
10-3	NCAA Playoffs			
7-4				
7-4				
6-5				
5-6				
8-4	NCAA Playoffs			
6-5				
5-5				
11-3	NCAA Playoffs			
5-5				
	Record 2-9 5-6 3-8 6-5 7-4 9-3 5-6 6-4-1 8-3-1 10-3 5-6 9-2 9-3 8-3 7-4 10-3 7-4 7-4 6-5 5-6 8-4 6-5 5-5 11-3			

Winning Seasons in Bold

	LATCOCK IN I-AA PLATOFF3
1986	Delaware, 17-51 (L)
1989	Furman, 10-24 (L)
1990	Massachusetts, 38-0 (W)
	Central Florida, 38-52 (L)
1993	McNeese State, 28-34 (L)
1996	Jackson State, 45-6 (W)
	Northern Iowa, 35-38 (L)
2001	Appalachian State, 27-40 (L)
2004	Hampton, 42-35 (W)
	Delaware, 44-38 2 OT (W)
	James Madison, 34-48 (L)

LAYCOCK VS. THE ATLANTIC 10

Team	W	L	<u>T</u>
Delaware	11	15	0
Hofstra	2	1	0
James Madison	12	14	0
Maine	5	1	0
Massachusetts	4	5	0
New Hampshire	9	2	0
Northeastern	10	2	0
Rhode Island	9	2	0
Richmond	19	6	0
Towson	3	0	0
Villanova	9	6	1





2005 ATLANTIC 10 STANDINGS

2005 ATLANTIC	10 3 IANDING3			
SOUTH	A-10	Overall		
Richmond	6-1	7-3		
James Madison	4-3	6-4		
Towson	3-4	6-4		
William and Mary	3-4	5-5		
Delaware	2-5	5-5		
Villanova	2-5	4-6		
NORTH	A-10	Overall		
NORTH New Hampshire	A-10 6-1	Overall 9-1		
New Hampshire	6-1	9-1		
New Hampshire Massachusetts	6-1 6-1	9-1 7-3		
New Hampshire Massachusetts Hofstra	6-1 6-1 4-3	9-1 7-3 6-4		

AROUND THE ATLANTIC 10 THIS WEEK

Saturday, Nov. 19	
*W&M at Richmond	1 PM
*Maine at New Hampshire	12 PM
*Northeastern at Rhode Island	12 PM
*Delaware at Villanova	1 PM
*Massachusetts at Hofstra	1 PM
*Towson at James Madison	1:30 PM
*Atlantic 10 Conference Game	

.......

W&M'S ATLANTIC 10 RANKING				
Total Offense	7th	405.1		
Passing Offense	6th	231.7		
Rushing Offense	5th	173.4		
Scoring Offense	2nd	35.1		
Pass Efficiency	3rd	147.3		
Third-down Conversion	4th	43.8 (56-128)		
Fourth-down Conversion	2nd	72.7 (8-11)		
Red Zone Offense	1st	.872 (41-47)		
Sacks Against	7th	23		
Total Defense	8th	374.8		
Passing Defense	9th	225.4		
Rushing Defense	7th	156.7		
Scoring Defense	7th	24.2		
Pass Defense Efficiency	7th	124.3		
Sacks	10th	17		
Red Zone Defense	10th	.833 (25-30)		
Turnover Margin	2nd	0.80		
Net Punting	3rd	35.9		
Kickoff Returns	8th	18.4		
Punt Returns	6th	9.4		
Kickoff Coverage	11th	20.2		
Penalties	1st	29.4		
Field Goals	9th	.619		
PAT Kicking	2nd	.977		
Time of Possession	7th	30:00		

W&M INDIVIDUALS IN THE A-10 TOP 10

			•
Rushing	Brooks	4th	91.2
Passing Average	Phillips	10th	165.1
Pass Efficiency	Phillips	3rd	153.3
Receptions/Game	Nicholas	8th	5.22
Receiving Yards/Game	Nicholas	9th	77.0
All Purpose	Brooks	10th	108.0
Total Offense	Phillips	10th	185.7
Scoring	Kuehn	3rd	8.1
_	Brooks	8th	6.6
Scoring (Kick)	Kuehn	1st	8.1
Scoring (TDs)	Brooks	4th	6.6
Kick Retrun AVG	Cason	4th	23.1
Punt Return AVG	Lustig	8th	6.8
FG AVG	Kuehn	3rd	1.30
FG Pct.	Kuehn	1st	61.9
PAT Pct.	Kuehn	2nd	97.7
Punting	Pritchard	3rd	39.6
Interceptions	Cason	2nd	4
Tackles/Game	Rutter	6th	10.2
Sacks	Watson	4th	6.0
Tackles for loss	Watson	7th	10.0
Fumbles Forced	Watson	T-3rd	2
	Pendleton	T-3rd	2
	Nickell	T-3rd	2

WILLIAM AND MARY GAME NOTES

Game 11 - vs. Richmond - Nov. 19, 2005

TEAM NOTES

For Old Times' Sake: Saturday's game between William and Mary and Richmond will mark the 115th meeting between the two schools in the "Oldest Rivalry in the South." The Tribe leads the all-time series 59-50-5. The teams first met in 1898, when Richmond shut out W&M, 15-0. W&M took last year's meeting, 38-14, in Williamsburg. The Tribe's last visit to Richmond, saw the College end its 2003 season with a 59-21 win, marking the most lop-sided victory in the series history, since the Tribe's 49-7 victory in 1991.

Storied Rivalry: Only three other Division I-AA series have a longer history than that of William and Mary vs. Richmond. In fact, the Tribe and Spiders have met just as many times as the longest I-A series, Minnesota vs. Wisconsin. Saturday's game will be the 115th meeting between the schools.

Here is a look at the longest series in Division I.

Rivalry	Games	First Met
Lafayette-Lehigh	139	1884
Yale-Princeton	126	1873
Yale-Harvard	120	1875
W&M-Richmond	115	1898
*Minnesota-Wisconsin	114	1890
*I-A teams		

Fan Appreciation: By drawing 8,709 fans for Delaware this past Saturday, William and Mary ended the season averaging 9,162 fans over its five game home schedule. This figure is the top mark for the team since the 1997 saw the Tribe draw an average of 9,306 over five games. Included in the 2005 total was a near sellout of the season-home opener vs. Liberty (11,741) and a standing room only crowd of 12,287 for James Madison.

Razor's Edge: The Tribe has fallen in consecutive weeks by a single point (30-29 vs. James Madison; 22-21 vs. Delaware). The Tribe had lost a total of three one-point games in head coach Jimmye Laycock's previous 25 seasons at the helm of the program, with the last one coming in the 1991 season prior to this year. Overall, Laycock is 3-5 in games decided by a point.

A Win Over Richmond Would ...

- Secure the College's 19th winning season in the last 23 years.
- Stand as the 13th-straight year the Tribe has won at least four conference games and finished with no worse than a .500 league mark. Every other current A10 team has suffered at least one losing conference season since the Tribe joined the league in 1993.
- Extend the Tribe's winning streak at UR Stadium to four games. The Tribe's last loss in Richmond came in 1998, when the Spiders laid a decisive 42-17 loss on the College. That win broke what had been a nine game William and Mary winning streak in the series. Since that win, Richmond has won two of the last five games vs. the College (both wins have come in Williamsburg; 2000 and 2002).
- Count as Tribe Head Coach Jimmye Laycock's 20th win over the Spiders in 26 total contests. His 19 total wins over Richmond are the most he has recorded against any league opponent. The only program Laycock has authored more wins against is Virginia Military Institute (23).



Junior RB Elijah Brooks needs 88 yards rushing this weekend at Richmond to reach the 1,000-yard mark. He ranks fourth in the A10, averaging 91.2 yards per game.

Some History: Since the two teams started meeting as conference opponents in 1993, the Tribe holds a solid 9-3 overall record vs. Richmond. William and Mary has won five of the six conference games played at UR Stadium. In the 12 total games the two have played as A10 foes, the College has never scored less than 10 points, while scoring more than 21 on eight occasions. Conversely, the Spiders have failed to score 21 points eight times, and have been held to less than 10 in two contests.

This Saturday will be the fourth time in the previous 13 games vs. the College that Richmond has carried a national ranking into the contest (compared to seven times for W&M). The Spiders are 2-1 in those games, having won the past two. Richmond has capped both of its previous two playoff seasons with wins over the Tribe (1998 and 2000).

Swing Game: Richmond has had three opportunities in the last seven years (1999, 2000 and 2003) to relegate the Tribe to a losing season. William and Mary avoided the losing ledger on two of the three occasions (1999 and 2003).

Unusual: The Tribe is currently in the midst of a very uncharacteristic three-game losing skid. The Tribe has seen only two such streaks in the previous 12 seasons (1999 and 2003). While the Tribe did suffer through four consecutive losses in the 2003 season, one has to go back to 1982 to find the next W&M team which had lost four-straight.

The last time the College lost four-straight to end a season was 26 years ago, in Laycock's first year at the helm (1980).

Uncharacteristic: The Tribe's difficult 22-21 loss vs. Delaware last Saturday featured some unusual miscues by the College.

The team had a season-high six penalties, allowed a season-high tying five sacks (including the first safety since 2003) and failed to gain a turnover of any variety for the first time in 10 games. Also, the team came away empty of two of its final three red zone opportunities after having entered the game converting 38 of its previous 42 ventures inside the

opponent's 20-yard line into points of some variety (92%).

Milestone: The win over Towson stood as the 175th in Laycock's 26-year career at the top of the program.

In his 293 career games, Laycock currently sports a 175-117-2 record, making him the winningest coach in school history.

The College has now posted 23 consecutive seasons with five, or more, wins. While five wins may not sound all that impressive, consider that in just the last 12 years (since 1993), every current member of the Atlantic 10 has experienced at least one season of four or less wins.

A Winner: William and Mary Head Coach Jimmye Laycock enters this Saturday's contest as the A10's active career leader in conference winning percentage, sporting a mark of .648 (68-37). Delaware's K.C. Keeler is second, as he has fashioned a .636 winning clip (21-12) in his four seasons at the helm of the Blue Hen program.

Selfish: Despite being one season removed from setting the NCAA's 11-game single season record for fewest turnovers (7), the Tribe has actually improved its turnover margin from a season ago. The biggest factor for this has been a defense that is among the league's finest in forcing turnovers. Coming off a four turnover effort vs. James Madison, the team's 24 forced miscues already surpassed the team's 14-game total of 19 from a year ago. By allowing 16 turnovers, the Tribe is second in the conference, and tied for 15th nationally, with a +8 turnover margin, an average of 0.80 a game.

Poll Watching: On the heels of Saturday's loss to Delaware, W&M fell out of the Sports Network Top 25 for the first time this season. It snapped W&M's streak of 20 consecutive appearances in the poll

dating back to Oct. 4 of last season, including the 2004 final rankings and the 2005 preseason. The Tribe will face just its second ranked opponent of the season Saturday, in No. 17 UR. Last season, W&M went up against a ranked team eight times, posting a 6-2 ledger. With its 42-10 win over No. 1 New Hampshire on Oct. 8, the Tribe is now 7-2 in its last nine games vs. ranked opponents.

Did You Know?: W&M's four interception returns for touchdowns are the most in a season under Laycock, and the Tribe's four defensive touchdowns are the most scored in a season in Laycock's 26-year tenure.

W&M's previous season-high for touchdowns scored on interception returns was two (2002, 1995, 1994), while the Tribe notched three defensive touchdowns in a season on only two other occasions (2003, 1994).

Did You Also Know?: W&M's five non-offensive touchdowns, including Stephen Cason's kickoff return against UNH on Oct. 8, is the highest single-season total under Laycock.

In 2003, W&M scored four non-offensive touchdowns (three defensive, one punt return), and the Tribe also accomplished the feat in 1994, also on three defensive scores and one punt return for a touchdown.

TEAM OFFENSIVE NOTES

... And Counting: Through 10 games, William and Mary has scored an impressive 351 points. This marks just the seventh team in program history W&M has broke the 350 point barrier. Making the performance even more impressive is the fact the Tribe has become just the fourth team to accomplish the feat in 11 regular season games (also done in 1990, 1993 and 2004).

The only William and Mary team to score 400

THE LAST MEETING

#6 William and Mary 38, Richmond 14

WILLIAMSBURG, VA (11/20/04) - Paryton Award winning quarterback Lang Campbell threw for a then school-record 174 yards and three touchdowns in the third quarter, as sixth-ranked William and Mary defeated archrival Richmond, 38-14, in the 114th meeting between the schools.

With the victory, the Tribe earned a share of the Atlantic 10 Conference Championship and secured the league's automatic bid to the NCAA I-AA Playoffs.

The Tribe reeled off 24 straight points in the third period to turn a 14-point halftime lead into a 38-0 advantage heading into the final quarter.

Campbell completed 21 of 28 passes for 291 yards and four touchdowns, which matched his career-high set earlier this season at Delaware. His three third-quarter TD passes matched a W&M single-quarter record, also set at Delaware this season.

Junior tight end Adam Bratton caught two of Campbell's scoring passes in the third, and redshirt freshman Joe Nicholas pulled in his thid touchdown reception of the season in the frame.

Junior defensive end Jonas Watson led an inspired defensive effort for the Tribe, sacking UR quarterback Stacy Tutt twice. W&M recorded five sacks in the game and limited the Spiders to 150 yards through the air.

With 291 passing yards, Campbell established a W&M 11-game, regular season record with 3,037 passing yards, while also setting an 11-game, regular season record for total offense (3,238).

			1	2	3	4 F	ınaı	
Richn	nond		0	0	0	14	14	
#6 Wi	Iliam and Mary		7	7	24	0	38	
	_							
Scorii	ng Summary							
Qtr	Team	Score						Time
1st	W&M	Thompson 25	pass fi	rom (ampb	ell (Ku	iehn kick)	7:07
2nd	W&M	Smith 2 run (K	uehn	kick)				13:24
3rd	W&M	Bratton 17 pas	s fron	n Cam	pbell	(Kueh	n kick)	13:21
	W&M	Nicholas 5 pass	s from	Cam	pbell	(Kueh	n kick)	10:12
	W&M	Bratton 4 pass	from	Camp	bell (Kuehn	kick)	3:55
	W&M	FG Kuehn 44						0:18
4th	UR	Freeman 16 ru	n (Bal	l kick	:)			5:37
	UR	Little 7 pass fro	om Ri	chard	son (E	Ball kic	k)	0:05



W&M retained the I-64 Trophy for a second-straight season after beating UR, 38-14, in the '04 regular season finale.



A10 PREDICTED ORDER OF FINISH

NORTHERN	SOUTHERN
1. Massachusetts (12)	1. James Madison (16)
New Hampshire (14)	2. Delaware (6)
3. Hofstra (4)	3. William & Mary (6)
4. Maine	4. Villanova (2)
5. Northeastern	5. Richmond
6. Rhode Island	6.Towson
(first place	votes)

LAST WEEK'S RESULTS (11/12)

*Delaware 22, William and Mary 21 *Hofstra 20, Northeastern 17 *Maine 27, Rhode Island 24 (OT) *Richmond 48, Towson 14 *James Madison 28, Villanova 13 Army 34, Massachusetts 27 New Hampshire 56, Iona 0

LAST WEEK'S A10 PLAYERS OF THE WEEK

OFFENSE: Stacy Tutt, UR, QB
DEFENSE: John Mulhern, UD, LB
SPECIAL TEAMS: George Byrd, UMASS, LB
ROOKIES: Justin Barnes, JMU, DB &
Seth Williams, UR, CB

A 10 IN THE NATIONAL POLLS

Sports Network (11/14)	ESPN/USA Today (11/14)
1. New Hampshire	1. New Hampshire
7. Massachusetts	7. Massachusetts
17. Richmond	17. Richmond

TOP 10 CAREER A-10 COACHING VICTORIES

(Through 11/18)	
1. Bill Bowes (UNH, 1972-98)	97
2. "Tubby" Raymond (UD, 1966-01)	89
3. Andy Talley (VU, 1985-)	83
4. Jimmye Laycock (W&M, 1993-)	68
5. Jim Reid (UMass, 1986-91, UR, 95-03)	61
6. Jack Cosgrove (UM, 1993-)	46
6. Jack Cosgrove (UM, 1993-) 7. Tom Jackson (UC, 1983-93)	
	42
7. Tom Jackson (UC, 1983-93)	42 41
7. Tom Jackson (UC, 1983-93)	42 41 41
7. Tom Jackson (UC, 1983-93) 8. Hal Westerman (UM, 1951-66) Vic Fusia (UMass, 1961-70)	42 41 41

ALL-TIME CONFERENCE STANDINGS

ALL-TIME CONFERENCE STANDINGS				
(Through 11/18)			
<u>Team</u>	Conf. Record	Pct.		
Delaware	110-50-0	.688		
William & Mary	68-37-0	.648		
Massachusetts	207-119-4	.633		
Connecticut	158-115-10	.576		
Villanova	83-63-0	.568		
James Madison	55-51-0	.519		
New Hampshire	169-162-10	.510		
Hofstra	20-22-0	.476		
Boston U.	143-177-7	.448		
Maine	149-186-7	.446		
Richmond	67-94-0	.416		
Northeastern	41-65-0	.387		
Rhode Island	120-219-7	.357		
Vermont	27-63-2	.304		
Towson	3-12-0	.200		
Former members i	in italics			

MEDIA CENTER

WILLIAM AND MARY ON THE RADIO

Stretching over 150 miles across Virginia, the William and Mary radio network is the gateway to all of the Tribe's football action over the air. Veteran broadcast team Jay Colley (play-by-play) and Bob Sheeran (color) will once again relay the excitement of Tribe football over the airways on Saturdays. In addition to your local stations, all Tribe football and men's basketball games can be heard via the W&M athletics web site, www.TribeAthletics.com.

W&M Radio Network Affiliates

WMBG	740 AM	Williamsburg
WSRV	92.3 FM	Williamsburg
WBRG	1050 AM	Lynchburg
WTOX	1480 AM	Richmond

You can also catch head coach Jimmye Lay-cock each Tuesday morning from 7:40 a.m. to 8:00 a.m. on Mornings with Big Al on Richmond's WXGI ESPN 950 AM.

A-10 COACHES CONFERENCE CALL

Every Monday, the A-10 will conduct a teleconference from 10 a.m.-12:10 p.m. (eastern time) with each of its head football coaches. Each coach will have a ten-minute slot to discuss his team and answer questions from the media. Members of the media are strongly encouraged to participate. For the access number, call Pete Clawson (757) 221-3369.

W&M WEEKLY PRESS CONFERENCE

A press conference with head coach Jimmye Laycock will be held Tuesday's prior to a Saturday game at noon at the Hospitality House in Williamsburg. Interviews with players will follow the luncheon. Please confirm your attendance with Pete Clawson at least 24 hours in advance at (757) 221-3369 or pmclaw@wm.edu.

10:00	Atlantic 10 Update	
10:10	Dave Clawson, Richmond	
10:20	Jimmye Laycock, W&M	
10:30	Andy Talley, Villanova	
10:40	Rocky Hager, Northeastern	
10:50	Mickey Matthews, JMU	
11:00	Jack Cosgrove, Maine	
11:10	Don Brown, Massachusetts	
11:20	Tim Stowers, Rhode Island	
11:30	K.C. Keeler, Delaware	
11:40	Sean McDonnell, UNH	
11:50	Joe Gardi, Hofstra	
12:00	Gordy Combs, Towson	

A-10 PRESS BOX PHONE NUMBERS

Delaware	302-831-6199/302-831-2186
Hofstra	516-463-5247
James Madison	540-568-6521
Maine	207-581-1049
Massachusetts	413-545-3550
New Hampshire	603-862-2585
Northeastern	617-566-5956
Rhode Island	401-874-4616
Richmond	804-355-6110
Towson	410-704-3102
Villanova	610-519-5290
William & Mary	757-221-3414

points in an 11-game regular season was the 1993 squad (which tallied 414).

It All Adds Up: If the Tribe offense produces more than 350 total yards this weekend vs. Richmond, it will end the season averaging more than 400 total yards a game. This would make it the eighth team is the school's history to achieve the feat. All the previous seven have come in the previous 25 seasons that Jimmye Laycock has been the head coach.

Call It a Wash: The College is averaging exactly 30 minutes a game in time of possession, which obviously, means it has shared the ball equally with its opponents.

Impressive: In nearly 300 attempts (292) on the season, Tribe QBs have thrown just seven interceptions, compared to 18 touchdowns. Only Delaware (307 attempts, six Ints) has more passes with fewer interceptions.

Of the 1053 passes William and Mary quarter-backs have attempted over the last three seasons, only a total of 19 have been intercepted (2%, or one out of every 55 attempts). By contrast, those same 1053 attempts have generated 70 TDs (7%, or one out of 15 attempts).

In the Zone: One week removed from being six for six against James Madison in red zone scoring chances, the College was slightly off its game against the Blue Hens, as it ended the afternoon by scoring on just three of its five opportunities. As was covered previously, the Tribe misfired on two of its final three red zone opportunities. Despite the slight drop in production, the College remains the league's most efficient squad in converting inside the opponent's 20-yard line. After its effort vs. Delaware, the Tribe has now turned 41 of its 47 red zone opportunities (.872) into points, including 33 touchdowns.

The ability to find the end zone paid its largest dividends in the extra frames against Northeastern, as the Huskies were forced to settle for a field goal on its second of two overtime possessions, while the Tribe found the end zone on both.

There was a very similar pattern in the Tribe's success over then top-ranked UNH. The Wildcats came into the game featuring the league's stingiest red zone defense, but at the end of the day it was W&M's ability to finish drives, as five of six ventures inside the UNH 20 yielded touchdowns, and its defense's success in keeping New Hampshire out of the end zone, as UNH converted just two of its five opportunities, that helped pave the way for the upset.

Scoreboard Watching: By putting up 21 points against Delaware on Saturday, the Tribe's season scoring average sits at 35.1 points a contest. This average is second in the A10 behind New Hampshire's 40.7 average and is 15th nationally.

The Tribe has scored 40-plus points in all five of its victories on the season and has outscored its opposition by a count of 227 to 71 in those games.

Record Numbers: By scoring 44 points in the win over Towson on Oct. 22, the 2005 Tribe squad tied the school record for consecutive games with 40-plus points with four.

The record for 40-plus points in a season is six held by both the 1946 and 1993 squads. The Tribe currently has been over the 40-point barrier five times this season.

No team in the College's history has ever scored more points over the first six games of the season than the 280 put on the board this season.

The Tribe's record for single-season scoring av-



Sophomore WR Joe Nicholas pulled in eight catches for a season-high 121 yards Saturday vs. Delaware. It was his fourth 100-yard game of the season.

erage is 36.8, set in 1993. The College would have to score 54 points on Saturday vs. Richmond to tie the mark.

While on the Subject: Laycock has guided the Tribe to a total of 45 career 40-plus point outings in his 294 games as the College's head coach, a number that represents more than 15% of his total games.

By comparison, the College had seen only 12 total 40-plus point outings in the 30 seasons prior to Laycock taking the reigns of the program in 1980.

Did You Know?: Over the last 27 games, dating back to the last three games of the 2003 season, the Tribe has scored 35, or more, points 17 times. In this same span, the College's 9-7 win at New Hampshire in 2004 is the only game the team has failed to reach at least 21 points.

The Tribe's record over this span is 19-8.

For What Its Worth: The Tribe has scored points of some variety in 37 of the 43 total quarters on the season.

INDIVIDUAL OFFENSIVE NOTES

Last Kicks: Saturday will mark the end of one of the most successful kicking careers in the College's long football history, as senior All-American place-kicker Greg Kuehn will be making his final appearance in the Green and Gold. Certainly, last week's efforts vs. Delaware were very uncharacteristic of the three-time all-conference performer, who has been amongst the most reliable place-kickers in the nation the past four seasons.

Already the school's record holder for career points (342), the reigning league Special Teams Player of the Year has now converted 13 of his 21 field goal attempts on the season and is 4-for-5 from beyond 40 yards. His 13 field goals tie him for the second highest mark in the league, while his average of 8.1 points per game leads the league's kickers and is third among all A10 players.

For the Tribe faithful, nothing has become so automatically taken for granted than the point after touchdown, as Kuehn has all but taken the drama out of the task, hitting on 42 of his 43 attempts this season and an impeccable 165 of his 170 (98%) for his career.

The following are just some bullet point highlights of what has been a remarkable four-year career for the Potomac Fall, VA native.

- His 342 career points is the third-highest total among all kickers in NCAA Division I-AA history. He already is the A10's all-time leader in points by a kicker, surpassing former Tribe great Brian Shall-cross, who amassed 272 points between the 1994-97 seasons. The Tribe was not in a league during Christie's playing career, so he passed Christie's previous school career record of 279 points, set between the 1985-89 seasons, by hitting for three field goals at Rhode Island earlier this season.
- With 59 field goals in his 88 career attempts (67%), Kuehn is three FGs from gaining a share of seventh-place on the NCAA's career listings. The NCAA career record for field goals is 72, set by Nevada's Marty Zendejas' between the 1984-88 seasons.
- Kuehn already has become the Atlantic 10 Conference's all-time leader in career field goals this season, as his total of 59 broke Hofstra's Chris Onarato's one-year old record total of 50, set between the 2000-04 seasons.
- Kuehn has been strikingly consistent in his threeprevious years as the team's starting place-kicker, as he has never hit on less than 67% of his field goal attempts in any single season. He has a career conversion rate of .670 (59 of 88).
- His conversion rate on extra points is even more impressive, as he has knocked through 98% of his career attempts (165 of 170), including 145 of the last 147
- With 42 extra-points already this season, he moved his career total to 165 and is second on the league's all-time listings [former Delaware kicker Sean Leach holds the record with 167]. His fourth extra-point vs. VMI in the season's second game moved him past Shallcross and into first place on the Tribe's career PAT listings.
- He already is the College's career record holder for consecutive extra points, as he had run up 99-straight PATs without a miss until hitting the upright in the team's NCAA Quarterfinal win over Delaware.
- He has made three field goals in one game on three separate occasions this season and has accomplished the feat nine times on his career.

What to Watch: The next record that is within Kuehn's formidable reach is the Atlantic 10 Conference's career extra point mark, currently held by former Delaware standout Sean Leach (167). Kuehn needs just three more successful conversion attempts to surpass Leach's record total.

Chasing 1,000: With 43 yards vs. Delaware (on 12 carries), junior tailback Elijah Brooks pushed his season total to 912 yards. He sits just 88 yards from becoming the first Tribe back in eight years to break the 1,000-yard barrier. Hameen Ali ('01) is the last Tribe back to turn the trick, as he gained 1,022 over 11 games in 1998. Brooks' 912-yard 10-game total stands as the Tribe's highest single-season rushing total since Ali's breakout 1998 campaign.

Brooks is currently fourth in the league, with an average of 91.2 yards a game, while his 11 total touchdowns (nine rushing, two receiving) ties him for the third most in the conference.

Brooks earned the league's Player of the Week honors in the season's fourth week by rushing for 135 yards and four TDs on a career high 32 attempts vs. New Hampshire.

Brooks is also an extremely valuable asset in the passing game, as he has contributed 168 yards receiving on 19 catches this season and his average of 108.0 all-purpose yards a contest ranks him 10th in the league. **Did You Know?**: If Brooks is able to amass 171 rushing yards in the season ending contest at Richmond, he will move into the Tribe's all-time top 10 for single season rushing yards. He currently trails Ali's 11th-place total of 1,022 and Tyrone Shelton's 1,082-yard total, which places him in 10th in W&M history.

Hybrid Halfback: The Tribe has slowly worked redshirt freshman DeBrian Holmes into a larger role with the team's offense. This past weekend vs. Delaware, the speedy native of Fort Eustis, VA accounted for a career-high 154 all-purpose yards by doing a little bit of everything, as he ran for 66 (on just eight touches), gathered a career-high seven passes for 52 yards and returned two kickoffs for a total of 36 yards.

While Brooks has been the team's work horse (as he has accounted for .500 of the team's total carries – 197 of 396), Holmes has proven more than able in his limited opportunities to shine. The first extended look at Holmes the Tribe faithful received came in the team's Homecoming win over Towson, where Holmes rushed for a career high 76 yards on 13 attempts while subbing for a hobbled Brooks in the second half

For the season, Holmes is averaging an impressive 5.6 yards a carry over his 54 rushing attempts. He is currently second on the squad with 303 rushing yards and fourth with 534 all-purpose yards.

Filling You in On Phillips: Tribe redshirt freshman Jake Phillips established career highs in attempts (34), completions (24), yards (289) and tied his career high for rushing TDs (2) vs. Delaware. By also throwing a two-yard TD pass to fullback Matt Otey, Phillips has now thrown for at least one score in his last eight appearances. Despite being dropped a season-high five times by a relentless Blue Hen defense, Phillips still managed to finish with positive rushing yards, as he offset 28 yards lost on sacks by gaining 31 on his six remaining rushing attempts.

The following is a brief list of some of accomplishments of the Warm Springs, VA native to this point in the season:

- By reaching 11 TDs for the season, he joins David Corley, Jr. as just the second redshirt freshman to record double-digit TD passes in the 26 years Laycock has been at the helm of the Tribe program. Corley set the school's freshman record for TD connections at 18 during the 1999 season.
- Of his 11 TD passes this season, eight have been from 17 yards, or longer.
- His QB efficiency rating of 153.25 is currently third in the conference and 12th in the nation.
- His eight rushing touchdowns smashes the record for a Tribe freshman QBs (breaking Corley's record of four, set in 1999), and is the most for a freshman, at any position, since Jon Smith rushed for 13 scores during his redshirt freshman season in 2001.
- By being responsible for 19 total touchdowns in just nine appearances, he is sits four TDs from tying Dave Corely's school freshman record of 23 (18 passing, four rushing, one receiving).
- With 275 passing yards vs. Richmond, Phillips will break Corely's W&M freshman passing yardage record. Currently, Phillips has thrown for 1486 yards (on 114 completions and 173 attempts).
- His season completion percentage of .659 currently is the third best single-season total in school history (amongst quarterbacks with a minimum of 150 attempts).
- Phillips 270 positive rushing yards (without yards loss due to sacks) and 185 net yards ranks him third on the squad in both categories.
- Has earned the league's Rookie of the Week honor



Redshirt freshman TB DeBrian Holmes rushed for 66 yards on eight carries Saturday and added 52 yards receiving on seven receptions, both career-highs.

on two occasions this season (at VMI and at Northeastern) and has also been named league's Offensive Player of the Week (at Northeastern).

Special Day: Phillips earned the league's Offensive and Rookie of the Week honors for playing a critical role in helping the Tribe rally for a remarkable 21-point fourth quarter comeback in the Tribe's 44-41 double overtime win at Northeastern (Oct. 15).

With W&M trailing 31-10, Phillips entered the game with just under six minutes remaining in the third quarter and rallied the Tribe to a 44-41 double-overtime victory, throwing for four touchdowns and taking in the game-winning score from eight yards out in the second extra period.

Phillips completed his first eight throws and went on to complete 16-of-18 attempts for 231 yards and three touchdowns, all of which came in the fourth quarter, in regulation to force overtime, before tossing a 20-yard touchdown pass in the first overtime and running for the game-winner in the second extra frame. He finished the day 18-for-20 for 256 yards and four touchdowns, both career-highs, and added 32 yards rushing on nine attempts.

Phillips had scoring passes of 30, 22, 27 and 20 yards, becoming the first Tribe quarterback to throw for four touchdowns in a game since Lang Campbell ('05) accomplished the feat against Richmond in last year's regular season finale.

The performance was the third of four times this season that Phillips passed and ran for at least one score, having also done it against VMI, Liberty and Towson.

The following are just a few highlights from Phillips' performance at Northeastern.

- By completing 18 of his 20 total attempts (.900), he established the school's single-game record for completion percentage for a QB (with a minimum of 20 attempts).
- His 231 yards passing in the fourth quarter on 16for-18 passing smashes the school's single quarter record for passing yards, which was held by 2004 Payton Award winner, Lang Campbell, who passed for 159 yards in the first quarter of the Tribe's 31-28 loss at Delaware last season.
- With touchdown passes of 30, 22 and 27 yards in the fourth quarter, he became just the third quarterback in W&M history to throw for three TDs in

SPORTS NETWORK I-AA TOP 25 NOVEMBER 14, 2005

Table (First Diago Vatas)	2005 Daggerd	DD
Team (First Place Votes)	2005 Record	PR 1
1.New Hampshire (58)	9-1	1
2. Hampton (39)	10-0	2
3. Montana (3)	8-2	3
4. Furman	8-2	6
5. Texas State	8-2	7
6. Appalachian State (3)	7-3	8
7. Massachusetts	7-3	5
8. Georgia Southern	8-3	10
9. Coastal Carolina	9-1	9
10. Northern Iowa	7-3	14
11. Southern Illinois	7-3	4
12. Lehigh	8-2	13
13. Cal Poly	7-3	15
14. Grambling State	8-1	16
15. Youngstown State	8-3	19
16. South Carolina State	8-3	19
17. Richmond	7-3	18
18. Brown	8-1	20
19. Eastern Washington	6-4	21
20. North Dakota State	7-3	22
21. Eastern Illinois	8-2	23
22. Montana State	6-4	11
23. Western Kentucky	6-4	12
24. Illinois State	7-4	NR
25. Nicholls State	5-3	NR
25. Micholis State	5 5	1411

ESPN/USA TODAY I-AA TOP 25 NOVEMBER 14. 2005

Team (First Place Votes)	2005 Record	PR
1.New Hampshire (23)	9-1	1
2. Hampton (10)	10-0	2
3. Montana (2)	8-2	3
4. Furman	8-2	6
5. Texas State	8-2	8
6. Appalachian State	7-3	7
7. Massachusetts	7-3	5
8. Coastal Carolina	9-1	9
9. Georgia Southern	8-3	11
10. Northern Iowa	7-3	12
11. Southern Illinois	7-3	4
12. Lehigh	8-2	13
13. Cal Poly	7-3	15
14. Grambling State	8-1	16
15. South Carolina State	8-2	17
16. Youngstown State	8-3	21
17. Richmond	7-3	18
18. Eastern Washington	6-4	22
19. Brown	8-1	19
20. North Dakota State	7-3	20
21. Eastern Illinois	8-2	23
22. Montana State	6-4	10
23. Western Kentucky	6-4	14
24. Nicholls State	5-3	25
25. Illinois State	7-4	NR

W&M IN THE RANKINGS IN 2005

Week	Sports Network	ESPN- <i>USAToday</i>
Pre.	9	9
Sept. 5	11	
Sept. 12	7	7
Sept. 19	16	16
Sept. 26	19	17
Oct. 3	17	17
Oct. 10	11	11
Oct. 17	12	9
Oct. 24	9	8
Oct. 31	16	18
Nov. 7	24	24
Nov. 14	RV	RV
Nov. 21		
Final		

- a single quarter, matching the accomplishments of Campbell (vs. UD in '04) and Shawn Knight (vs. Maine in '93)
- The total of 256 passing yards ranks as the third highest single-game total for a freshman, trailing only a pair of gems by David Corley in 1999 (259 yards vs. James Madison and 258 yards vs. Villanova).
- Phillips' four TD passes also ties Corley for the Tribe's single-game record for a freshman, a feat Corley accomplished twice (as do his five total TDs responsible for).

Streak Stopped: Last Saturday's loss at James Madison saw a streak that stretched out over 10 seasons and 103 games come to an end when no Tribe running back caught a pass vs. the Dukes. It has been since the 10th game of the 1995 season (a 23-20 loss at Delaware) that a Tribe back has failed to make at least one reception.

Nicholas Nice: Sophomore receiver Joe Nicholas grabbed a season-high eight passes for 121 yards vs. Delaware. The performance stood as his fourth 100-yard afternoon of the season and sixth of his career. He currently is tied for sixth on the Tribe's all-time 100-yard receiving game listing and his next 100-plus yard afternoon will move him into fifth (see chart on page 20 of this release).

With 107 yards vs. Richmond, Nicholas will better his 14-game total of a season ago, when he established the school's freshman record for receiving yards with 799.

Overall, Nicholas leads the squad with 47 catches for 693 yards and five TDs. For his career, the Sugarloaf, PA native has brought down 113 passes for 1,492 yards and the 11 scores.

Mighty Mack: Redshirt freshman wide out Elliott Mack has steadily emerged as one of the team's better deep threats as the 2005 season has evolved. He had a breakout afternoon vs. Delaware, as he established career highs for catches (7) and yards (106).

For the season, his average of 18.6 yards a catch is the top mark amongst all Tribe players with 10, or more, catches. His 353 receiving yards ranks him second on the squad, while his 19 receptions sits as the team's fourth highest mark.

Did You Know?: The Tribe will not graduate a single player who threw a pass or gained a rushing yard this season. In fact, all of the team's 4051 yards of total offense returns for the 2005 season. The only players whom the Tribe will lose that advanced the football for the offense this season is senior receiver Josh Lustig (37 catches for 470 yards and three TDs) and senior tight end Adam Bratton (13 catches for 181 yards).

TEAM DEFENSIVE NOTES

Block Party: Sophomore defensive back Brandon Burrow's punt block against Delaware Saturday was the Tribe's third punt block of the season, which is the highest total recorded during Laycock's 26-year tenure.

Redshirt freshman Derek Cox registered the first punt block of the season at VMI back on Sept. 10, and junior Leonard Muldrow blocked a New Hampshire punt on Oct. 8.

Prior to this season, the most punts W&M had blocked under Laycock was two, accomplished in both 1984 and 1985.

By Chance: Despite having already been on the field for nearly 10 minutes in the fourth quarter Saturday, the Tribe defense, with the aid of two time outs, forced a Blue Hen turnover on downs in the



Senior DE Jerome Griffin makes a stop Saturday vs. Delaware. Griffin recorded a solo sack for a 6-yard loss on the Hens' first offensive snap.

final minute that at least gave W&M a chance to pull out a last-minute victory.

The late stand was actually the fifth Delaware drive that did not produce a first down against the Tribe defense, as W&M recorded four three-andouts over the course of the afternoon.

In total, the Tribe forced eight Delaware punts, an opponent season-high, on the afternoon, including the aforementioned punt that was blocked by Burrow, which gave W&M possession at the Blue Hen 10-yard line.

Four's Company: For the first time this season, W&M had four different players record double-digit tackles in a game Saturday against Delaware. Redshirt freshman linebacker Josh Rutter led the way with 14 stops, while seniors Stephen Cason (11), Jon Shaw (11) and Thad Wheeler (10) all reached double-figure tackles. It marked the first time the Tribe had four in double-digit tackles since a 27-24 win at JMU last season [Ndubueze (12), Miller (11), Cason (10), Nickell (10)].

W&M has twice had three players in doubledigit tackles, the last coming at Villanova on Oct. 29. Senior James Miller registered 16 total stops, while junior Ryan Nickell added 15 and Rutter finished with 12.

The Tribe first had three in double-digits at Northeastern with Shaw (11), Jonas Watson (10) and Rutter (10).

Air Traffic Control: Saturday's loss to Delaware marked just the second time this season W&M failed to intercept at least one pass. The only other game the Tribe did not record a pick was at Northeastern, a 44-41 double-overtime victory.

With three interceptions in the loss to JMU on Nov. 5, W&M brought its season total to 17, which is the highest total since the Tribe also picked off 17 passes in 2001. It was W&M's third game this season with three interceptions and second in as many weeks. The Tribe's three picks at Villanova on Oct. 29 brought its season total to 14, which eclipsed last season's entire total of 12. W&M's 17 interceptions are tied for the A10 lead with UNH and UMass, and the total ranks tied for seventh in Division I-AA.

The Tribe's 17 interceptions is the eighth-best single-season total in school history, dating back to 1948, which is as far as we could effectively research. The school record for interceptions in a season is 25,

set in 1972. Here is a list of the top-10 interception totals in school history, again dating back to 1948:

INT Total	Year(s)
25	1972
23	1948¹
22	1996*, 1951
20	1977
21	1995, 1952
19	1980, 1963
18	1981, 1979
17	2005, 2001*
16	1990*, 1986*
15	2002, 1994, 1992, 1970, 1964
14	1998, 1997, 1993*, 1987,
	1976, 1966, 1953
*NC	AA Playoffs, ¹Delta Bowl

Turning It Around: On its 17 interceptions this season, the Tribe has amassed 325 total return yards, led by Ryan Nickell's even 100. The Tribe's interception return total is the fourth-best mark dating back to 1948, which is again as far as effectively possible to research it. It's the third-best mark under Laycock, following 356 in 2003 and 346 in 1996. The school record for interception return yards is 437 in 1948.

Incase you were wondering, the NCAA I-AA record for interception returns yards in a season is 689, set by North Carolina A&T in 2001. Here is a breakdown of the College's top season interception return totals, again dating back to 1948:

Rk.	INT Yards (# INTs)	Year
1.	437 (23)	1948
2.	356 (18)	2003
3.	346 (22)	1996
4.	325 (17)	2005
5.	279 (14)	1966
6.	276 (21)	1995
7.	263 (17)	2001
8.	249 (16)	1990
9.	221 (19)	1963
10.	204 (15)	1992

Streak Snapped: W&M also failed to recover a fumble vs. Delaware Saturday, marking the first time this season the Tribe did not gain a turnover. W&M had gained at least one turnover in all nine games leading up to Saturday, its longest stretch of games with a forced turnover since the Tribe caused a turnover in 16 consecutive games from 2001 to 2003.

Spreading the Wealth: With redshirt freshman Derek Cox's pick vs. JMU, 10 different defenders have combined to tally the Tribe's 17 interceptions this season, which is the highest total number of players with at least one pick since 1993, when 10 different Tribe defenders also recorded an interception. Senior Stephen Cason added his team-leading fourth pick vs. JMU, while four other players (Jon Shaw, Kevin Allen, Ryan Nickell and James Miller) each have two. Miller also had an interception against the Dukes. Including Cox, six defenders have registered the first interception of their respective careers this season (Allen, T.J. O'Neill, Richard Riley, Jerome Griffin, Trevor McLaurin, Cox).

W&M also had 10 different players with an interception in 1990, and on only four other occasions, the Tribe has had at least eight different defenders with a pick. In fact, even in 1996, when W&M matched the second-best interception total in school history with 22, only seven different Tribe defenders recorded interceptions with Darren Sharper leading the way with 10.

Historically Speaking: With 24 total turnovers gained on the season, W&M has reached the 20-turnovers forced mark for the first time since 2002, when the Tribe gained 26 take-aways on 15 interceptions and 11 fumble recoveries. Under Laycock, W&M has failed to record at least 20 caused turnovers in a season only four times [2004 (19), 2003 (18), 2000 (18), 1992 (19)].

Table Setters: The Tribe was able to capitalize on two of the defense's turnovers for points vs. JMU, as W&M got a field goal after Cox's interception and scored a touchdown after Jerome Griffin forced a fumble. W&M has now directly, or indirectly, scored off 14 of its 24 caused turnovers this season. The Tribe returned two interceptions for touchdowns in the loss at Villanova, with Trevor McLaurin and James Miller turning the tricks in the second half.

The defense has provided four direct scores, all on interception returns, while the offense has taken advantage of gained turnovers on 10 occasions with six touchdowns and a pair of field goals.

Although turnovers on downs and a blocked punt aren't statistically recorded as forced turnovers, W&M has also gone on to score three touchdowns after the defense gained a W&M possession off downs, and the Tribe also scored a touchdown after Leonard Muldrow's blocked punt against IINH

The Tribe defense, or special teams, has "set the table" for at least one score, directly or indirectly, in every game this season.

Rare Occurrence: The Tribe's two defensive touchdowns in the 35-21 loss at Villanova marked just the second time in Laycock's 26-year tenure that W&M scored two defensive touchdowns in a game. The last time the Tribe scored twice on defense was on Sept. 3, 1994, in a 38-17 win at Rhode Island, when Stefon Moody returned a fumble two yards for a touchdown and Darren Sharper had a 34-yard interception return for a score.

In fact, the Villanova game also marked just the third time under Laycock that W&M was even involved in a game that featured two defensive touchdowns, with the only other occurrence coming in a 26-21 loss to JMU on Oct. 12, 1996, when Sharper returned an interception 88 yards for a touchdown, before JMU's Tony Jordan returned the favor in the third quarter with a 94-yard interception return for a score.

Point Producers: W&M's two defensive touchdowns at Villanova brought the Tribe's season total to four defensive scores, the highest single-season total recorded under Laycock.

The last time W&M scored three defensive touchdowns in a season was 2003, when Travis McLaurin and Adam O'Connor each scored on fumble recoveries and James Miller scored on an interception return. In 1994, the Tribe also scored three defensive touchdowns, which included Moody's and Sharper's touchdowns at URI, and another Sharper interception return for a touchdown at Villanova on Oct. 29.

W&M's four interception returns for touch-downs this season are a school record under Lay-cock, as the Tribe had previously scored on two interception returns in a season three other times (2002, 1995, 1994).

The NCAA I-AA record for interception returns for touchdowns in a season is seven, held by the 1985 Jackson State team and the 1996 Northeastern squad.



Redshirt freshman all-conference candidate Josh Rutter leads the Tribe with 102 total tackles on the season. He has five double-digit tackle games and ranks sixth in the A10 in tackles per game (10.2).

Here is a quick look at the Tribe's last 10 defensive touchdowns:

Date	Орр.	Score			
10/29/05	VU	J. Miller 80-yard INT return			
10/29/05	VU	Tre. McLaurin 14-yard INT return			
10/22/05	TU	R. Nickell 72-yard INT return			
9/10/05	VMI	S. Cason 57-yard INT return			
12/10/04	UD*	S. Cason 62-yard INT return			
11/22/03	UR	J. Miller 77-yard INT return			
10/25/03	URI	A. O'Connor fumble recovery in end zone			
9/13/03	VMI	Tra. McLaurin 28-yard fumble return			
10/12/02	Hof.	B. Parker 26-yard INT return			
9/28/02	UD	B. Parker 41-yard INT return			
12/1/01	ASU*	B. Parker 24-yard INT return			
*NCAA Playoffs					

Not That We Needed To Write It: But, obviously, with four interception returns for touchdowns being a school record under Laycock, W&M has never had four different players score on interception returns, or have four different players record a defensive touchdown for that matter, in a season.

The last time W&M had two different players return interceptions for touchdown in the same season was 1995, when Darren Sharper and Jim Simpkins each found the end zone on INT returns.

INDIVIDUAL DEFENSIVE NOTES

On the Campaign Trail: Senior Stephen Cason has continued to bolster his case for postseason recognition with another solid outing, as the all-conference corner recorded 11 total tackles against Delaware Saturday, including seven solo stops.

In has last two games, Cason has recorded 20 total tackles and an interceptions. Against JMU on Nov. 5, Cason finished with nine total tackles and an interception. Cason had four solo stops on the night and added an assist on a tackle behind the line of scrimmage. Cason returned his pick 25 yards, bringing his season total to 82 return yards on four interceptions.

Cason's career-high four interceptions lead the team and rank second in the Atlantic 10 and 16th in Division I-AA, while the total is the best for a Tribe defender since 2002 when Billy Parker recorded five interceptions.

Against top-ranked New Hampshire on Oct. 8, Cason, a second team All-Atlantic 10 selection in

2004, returned the opening kickoff 92 yards for a touchdown, his first career return for a TD. It bolstered his season average to 29.6 yards per kickoff return and earned A10 Special Teams Co-Player of the Week honors.

Defensively, Cason tallied a team-high nine total tackles against UNH, including six solo stops, and added his third interception of the season by picking off the league's top passer in the W&M end zone for a third-quarter touchback, as the Tribe held the nation's top offense scoreless in the second half.

Cason continued his solid play against Towson on Homecoming, recording five total tackles, four solos, and returning four kickoffs for 87 yards, including a long of 27 yards.

On the year, Cason has tallied two touchdowns, including a 57-yard INT return for a score at VMI on Sept. 10. Cason is fifth on the squad with 60 total tackles. He ranks fourth in the league in kickoff return average (23.1).

Running Mate: Joining Cason on the postseason awards campaign trail is redshirt freshman line-backer Josh Rutter, who has undoubtedly made a strong case for all-conference honors in his rookie season. Perhaps the most consistent producer on the defensive side of the ball this season, Rutter leads the team with 102 total tackles and has now recorded double-digit tackles in five games and led the Tribe in tackles in six contests, after registering a team-best 14 total stops vs. Delaware Saturday.

Rutter's 14 tackles were two shy of his season and career-high of 16 set in the season-opener at Marshall. He added a solo stop behind the line of scrimmage to bring his season TFL total to 6.5. Rutter is now averaging 10.2 tackles per game, which is tied for sixth in the A10. He is tied for fourth among the league's linebackers and leads all A10 rookies.

Against JMU, Rutter produced his fourth double-figure tackle game with 10 total stops, including five solos.

At Villanova, Rutter tallied 12 total tackles for his third double-digit performance. Against Towson on Oct. 22, Rutter led the team in tackles, tying Jon Shaw with seven total stops. Rutter also recovered a fumble in the victory, his second of the season.

After leading the squad in tackles in the first four games of the year, Rutter added a 10-tackles effort at Northeastern. It was the second time this season Rutter reached double-digit tackles, with the first coming in the season opener at Marshall where he registered a career-best 16 stops in his first collegiate game. Against UNH on Oct. 8, he finished with eight tackles, second on the team, recovered a fumble, the first of his career, and added one solo TFL for a loss of yard.

Rutter was the first Tribe defender, of any class, to lead the squad in tackles in four consecutive games since Martin Magerko ('01) did it over the first four games of 2001 against UMass (13), VMI (11), ECU (11) and UNH (15).

Career Fair: Another Tribe defender with a strong case for all-conference consideration is senior defensive end Jonas Watson, who ranks tied for fourth in the Atlantic 10 with 6.0 sacks and tied for seventh in the league in total tackles for loss with 10.0

With an assist on a tackle for loss against JMU, Watson established a career-high for TFLs in a season at 10.0, surpassing last season's total of 9.5. It was Watson's fifth consecutive game with at least a 1/2 TFL and seventh overall this season. Watson recorded six total tackles against Delaware Saturday, but saw his streak of games with a TFL come to an

end.

Perhaps his finest effort came at Northeastern, where Watson's carer-high 10 tackles against the Huskies matched his entire freshman season total and surpassed his sophomore year total of seven.

In his last five games, Watson has 29 total tackles, including 5.0 TFL, one sack, and a forced fumble. He leads all of the Tribe's defensive linemen with 47 total tackles on the season, which ranks sixth on the squad overall.

Finishing Strong: As his career winds down, senior free safety James Miller has continued to provide standout performances for the Tribe defense. Hampered by a wrist injury sustained against JMU, Miller shook off the pain and turned in a spirited effort, providing several big hits in the secondary and four total tackles on the afternoon against Delaware.

Against JMU on Nov. 5, Miller led the squad with 11 total tackles, his second-straight double-digit tackle outing and ninth-career, and recorded his second interception in as many games. Miller added a solo stop for loss and also intercepted the Dukes' two-point conversion attempt in the forth quarter that preserved a 29-27 Tribe lead at the time.

Miller broke out with a career-high 16 tackle performance at Villanova three weeks ago, which included an 80-yard interception return for a touchdown.

It was Miller's second-career interception return for a touchdown, with the first coming in the 2003 season finale at Richmond when Miller returned a pick 77 yards for a score at UR Stadium. Miller's return at Villanova was the longest INT return for a touchdown by a Tribe defender since Darren Sharper ran a pick back 88 yards for a score in a 26-21 loss to James Madison on Oct. 12, 1996. Miller now has seven career interceptions for 289 yards and two touchdowns.

Miller's previous career-best for tackles was 15, set in last year's opener at North Carolina. Miller also led the squad in tackles for the first time this season at Villanova, after pacing the defense on three different occasions in 2004. It also marked the eighth time in Miller's career he recorded double-digit tackles.

Miller ranks third on the squad with 62 total tackles this season, to go along with 2.5 TFL and four pass break-ups.

Getting Started: Redshirt freshman corner Derek Cox started his first game on Saturday vs. Delaware and turned in a solid performance, recording three total tackles on the afternoon to go along with a recovered blocked punt. Cox played his way into the starting line up with a tremendous performance against JMU on Nov. 5, as the rookie was steady in the secondary all night and recorded his first interception against the Dukes (see next note).

First Timers: Junior linebacker Trevor McLaurin, a converted running back, and senior defensive end Jerome Griffin each recorded the first interception of their respective careers at Villanova on Oct. 29, and redshirt freshman corner Derek Cox followed suit against JMU with the first interception of his career.

Cox picked off JMU quarterback Justin Rascati in the second quarter and pulled off a wild cross-field return for 19 yards. As previously mentioned, Cox is the sixth different Tribe defender to registered the first interception of their careers this season.

Griffin made an outstanding play on a deflected pass at the line of scrimmage at Villanova,



Redshirt freshman DB Derek Cox scoops up Brandon Burrow's blocked punt Saturday vs. Delaware. Cox made his first starter at corner and recorded three total tackles.

diving back to haul in the fluttering pass at the VU 29-yard line. $\,$

McLaurin gave the Tribe a spark it desperately needed in the third quarter, returning his INT 14 yards for a touchdown to score W&M's first points of the game and cut the deficit to 28-7.

McLaurin has steadily earned more playing time at outside linebacker, after moving over to the defensive side of the ball earlier this season. He's been a steady contributor on special teams as well covering kicks. McLaurin has 16 total tackles on the year after recording five stops against JMU.

Finishing Strong II: Another senior who is making his presence felt over his final games is defensive end Jerome Griffin, who, as mentioned, recorded his first interception against Villanova on Oct. 29. Saturday against Delaware, in his first start of the season, Griffin sacked UD quarterback Sonny Riccio on the Blue Hens' first snap from scrimmage, resulting in a 6-yard loss and eventual three-andout. Griffin finished with three total stops on the afternoon.

Griffin's efforts followed his outstanding game against JMU, as he was credited with three total tackles, a forced fumble and a pass break-up. Griffin's forced fumble on Rascati in the third quarter eventually led to the Tribe's final touchdown, and the pass break-up came on a Rascati pass Griffin batted down at the line of scrimmage. It was Griffin's third PBU of the season.

Road Blocks: Coming into the 2005 season, one of the few question marks surrounding the Tribe defense was at the tackle position, where W&M lost a pair of starters to graduation after the 2004 campaign. But, the solid play of senior Larry Pendleton and junior Brian Williamson, along with the entire tackle rotation, has sured up the position.

Pendleton matched his season-high with four total tackles against UD Saturday, the second time in as many week he has reached the mark. Pendleton has recorded at least one stop in all 10 games this season.

Williamson has posted nine total tackles in his last three games, including a season-high five stops at Villanova on Oct. 29. He added three against JMU, including a solo stop behind the line of scrimmage. Against Towson on Oct. 22, Williamson broke



Junior Blair Pritchard is third in the Atlantic 10 in punting, averaging 39.1 yards per punt. Pritchard has downed 12 punts inside the opponents' 20 this season, including six in his last three games.

through the line of scrimmage and turned in a solo sack in the fourth quarter for a 9-yard loss. He has at least a 1/2 TFL in three of his last four games for a season total of 3.5. Williamson is fourth among the squad's defensive linemen with 29 total tackles on the year.

Getting Stronger: Senior strong safety Jon Shaw continued his solid play with another good effort against UD on Saturday, finishing with a careerhigh tying 11 total tackles, including three solos. It was Shaw's second double-digit tackle game of the season.

In his last six games, Shaw has now recorded 52 total tackles, 24 solos, two fumble recoveries and three PBUs.

Against JMU, Shaw tallied six total stops a fumble recovery and a pass break-up. At Villanova, Shaw was credited with nine total tackles, including an assisted TFL. Against Towson on Oct. 22, Shaw tied Josh Rutter for the team lead with seven total tackles.

That came on the heels of a standout performance at Northeastern on Oct. 15, as Shaw led the squad with a career-high 11 total tackles. Shaw eclipsed his previous personal best of 10 tackles, which was set in the season-opening loss at Marshall. Before that, Shaw's personal best stood at nine tackles, set last season against Hampton in the first round of the NCAA I-AA Playoffs and again matched two weeks later in the semifinals against

Shaw was credited with eight solo tackles against the Huskies, in addition to 1.5 TFL and one pass break-up.

Precision Punting: With W&M's nearly flawless offensive performance against Towson on Oct. 22, junior punter Blair Pritchard received his second "off-week" of the season, as the Tribe did not punt vs. the Tigers. Pritchard was also not called to duty in the Tribe's 56-0 pasting of Liberty on Sept. 24, which was the first time that W&M did not punt in a game since a 49-6 victory over VMI on Oct. 2, 1993 in the Oyster Bowl at Foreman Field in Norfolk.

Pritchard, however, has been called in to work on a much more consistent basis in the last three weeks, as he punted seven times for 285 yards, both career-highs at Villanova, before punting five times for 182 yards against JMU. He averaged 40.7 yards per kick at VU, including a long of 47, and downed four punts inside the Wildcats' 20-yard line to earn the coaching staff's special teams player of the week award.

He punted three times for 108 yards Saturday vs. Delaware, an average of 36.0 yard per kick, and downed one inside the Blue Hens' 20-yard line. Pritchard has down pinned an opponent inside its 20 at least once in the last three games, including a season-high four times at Villanova on Oct. 29. On the year, Pritchard has downed 12 punts inside the 20.

Pritchard has been emerging as one of the league's top special teams weapons as a solid candidate for all-conference recognition, as he now ranks third in the Atlantic 10 in punting averaging (39.6). W&M's net punting average has improved to 35.9, which also ranks third in the A10.

Against UNH on Oct. 8, he punted six times for a then career-high 256 yards. His efforts were one of the main reasons UNH had an average starting field position at its own 28-yard line, as Pritchard downed three punts inside the Wildcat 20 and had another kick downed at the 20-yard line. Working in sloppy field conditions, Pritchard blasted a career-long punt of 64 yards and also uncorked a 57-yarder in the first half. For his efforts, Pritchard was named the coaching staff's special teams player of

Award Winning Performance, The Sequel: Linebacker Ryan Nickell was named the Atlantic 10 Defensive Player of the Week for his efforts in the Tribe's 44-13 win over Towson on Oct. 22, as the junior returned an interception 72 yards for a touchdown in the third quarter and twice sacked Towson quarterback Sean Schaefer, forcing fumbles on each hit, while adding a pair of pass break-ups and six total tackles.

At Villanova, Nickell continued his recent strong play with a career-best 15 total tackles, including five solos. He surpassed his previous career-high of 11, set in the NCAA quarterfinal victory over Delaware last season and reached double-digit tackles for just the third time in his career.

The 72-yard INT return against Towson was Nickell's second pick of the season and fourth career interception, and the first touchdown of his career.

Nickell was the second Tribe defender to earn Defensive Player of the Week honors this season, as senior Stephen Cason received the citation on Sept. 11 after returning an interception 57 yards for a touchdown at VMI. Nickell's score marked the first time W&M had two different players return an interception for a touchdown in a season since 1005

The Yorktown, Va., product leads the team with 100 interception return yards on the season, and his two picks are tied for second on the squad behind Cason's three. Nickell third on the squad 61 total tackles, which includes 5.5 TFL and two sacks.

Rare Gem: When Cason took the opening kick-off back for 92-yards and a score three weeks ago against UNH, he not only set the tone for what turned out to be a ground-breaking afternoon of football for the College, but also accomplished a feat that had never been done in Jimmye Laycock's 290 career games on the Tribe sideline. As far back as the Tribe Sports Information Staff could effectively research it, no Tribe player has returned the opening kickoff for a touchdown since Laycock took the helm in 1980.

GREG KUEHN RECORDS WATCH

NCAA Division I-AA Career Field Goals

Rk	No.	Player, School	Years
1.	72	Marty Zendejas, Nevada	1984-87
2.	71	Kirk Roach, Western Carolina	1984-87
3.	70	Tony Zendejas, Nevada	1981-83
	70	Chris Snyder, Montana	2000-03
5.	67	Scott Shields, Weber State	1995-98
6.	64	Brian Mitchell, Marshall/UNI	1987, 89-91
7.	62	Dave Ettinger, Hofstra	19949-97
8.	59	Greg Kuehn, W&M	2002-05
	59	Todd Kurz, Illinois State	1993-96
10.	57	Steve Christie, W&M	1986-89
	57	Jose Larios, McNeese State	1992-95

NCAA Division I-AA Career Scoring (Kick)

Rk	Pts.	Player, School	Years
1.	394	Chris Snyder, Montana	2000-03
2.	385	Marty Zendejas, Nevada	1984-87
3.	342	Greg Kuehn, W&M	2002-05
4.	335	Justin Langan, Western III.	2001-04
5.	326	Dave Ettinger, Hofstra	1994-97
6.	324	Brian Morgan, Grambling	2001-04
7.	322	Brian Mitchell, Marshall/UNI	1987, 89-91
	322	Scott Shields, Weber State	1995-98
9.	307	Thayne Doyle, Idaho	1988-91
10.	304	Jose Larios, McNeese State	1992-95

W&M CAREER FIELD GOALS

1. 59, Greg Kuehn, 2002-05

- 2. 57, Steve Christie, 1986-89
- 3. 48, Brian Shallcross, 1994-97
- 4. 46, Brett Sterba, 1998-2000
- 5. 30, Brian Morris, 1982-85
- 6. 26, Steve Libassi, 1976-79
- 7. 22, Chris Dawson, 1991-93
- 8. 17, Terry Regan, 1972-74
- 9. 14, Dan Mueller, 1988-91
- 10. 13, Laszlo Mike-Meyer, 1980-81

W&M CAREER FIELD GOAL PERCENTAGE

- 1. .807, Brett Sterba, 1998-2000
- 2. .778, Dan Mueller, 1988-91
- 3. .687, Steve Christie, 1986-89
- 4. **.670, Greg Kuehn, 2002**-05 (59-88)
- 5. .667, Brian Morris, 1982-85
- 6. .649, Brian Shallcross, 1994-97
- 7. .565, Laszlo Mike-Mayer, 1980-81
- 8. .553, Steve Libassi, 1976-79
- 9. .550, Chris Dawson, 1991-93

ATLANTIC 10 CAREER FIELD GOALS

1.	59	Greg Kuehn, W&M	2002-05
2.	50	Chris Onorato, HU	2001-04
3.	48	Brian Shallcross, W&M	1994-97
4.	46	Brett Sterba, W&M	1997-00
5.	44	Brandon Hanes, NU	1994-97
6.	41	Rob Courter, UR	1987-90
7.	39	John Coursey, JMU	1993-96
8.	38	Casey Hannon, VU	1998-01
	38	Matt Walker, URI	1995-98
10.	36	Domingo Carlos, UC	1981-83

IN THE SPOTLIGHT: STEPHEN CASON, SR., DB/KR

Place of birth: El Paso, Texas. I lived there for less than one year, then moved to South Boston, Virginia, then moved to Richmond, Virginia at the beginning of high school.

Favorite TV show: Desperate Housewives

Favorite Modern Invention: Madden NFL video game line

Favorite Teams to Use: Falcons, Broncos, and Titans

Last Book Read: The Bible

Favorite Web site: TribeAthletics.com

Hardest Class Taken and William and Mary: Finance with Professor O'Connell

Favorite Class at William and Mary: Sport and Gender

Last Thing Built from Scratch: A rap song

Best Non-Sports Related Skill: Being a good salesman

Last Thing Sold: Bought and sold a house, turned nice profit

Possible Career: Real Estate, similar job to former captain Wade Harrell ('05)

Which Teammate would you have fix your car?: [Junior full back] LeVince Parrott

Which Teammate would you have fix your computer?: [Junior linebacker] Ryan Nickel

Who on defense hits the hardest?: Any of the defensive backs

What is the Bird Gang?: It started as the name of the defensive backs, but then it was incorporated to include the entire defense. It symbolizes our unity and ferocity, similar to Alfred Hitchcock's *The Birds*.

Who is the founding member of the Bird Gang?: [Senior free safety] James Miller

Many players this year were split between you and [senior strong safety] Jon Shaw for being the best dressed. Who would you give the nod to: Shaw, but [redshirt freshman defensive back] Derek Cox is getting close.

Most Organized Locker of the defensive backs: [Junior] Alan Wheeling is a complete neat freak. He has all the products to keep everything super clean.

Who do you pattern your style of play after?: Champ Bailey, Deion Sanders

Who will have the most interesting job in 10 years and what will it be: [Sophomore wide receiver] Paris Jackson. He will probably be a stand-up comic or an actor some day.

Which foreign country would you want to visit and why?: France, because I want to see the beauty of it, and I know the language.


How do you feel about the increased student support at Zable Stadium over the last two years?: It has been phenomenal. It went from nothing when I got here [in 2001] to sell out crowds the last two years. It means a lot to the players because we feel we are playing for more than ourselves. It makes us play even better.

How does it feel playing your last collegiate game in your hometown:? It's going to be awe-some because a lot of family will be there. I know a lot of the guys on the Richmond team, and I have never played in UR Stadium [after missing entire 2003 season (W&M's last visit to Richmond)]. And, Richmond was my second choice when I was choosing colleges.

Cason ranks fifth on the squad this season with 60 total tackles and leads the team with four interceptions.

THE TRIBE IN 2005

Overall: 5-5 At home:.....3 - 2 Away:.....2 - 3 On grass:4 - 3 On turf:1 - 2 A-10 overall:3 - 4 A-10 home:2 - 2 A-10 road:1 - 2 By Month: September:2 - 2 October:3 - 1 November:0 - 2 December:0 - 0 When scoring first4 - 3 When opponent scores first1 - 2 When scoring 30+ points5 - 0 When scoring less than 30 points0 - 5 When leading at half......4 - 1 When trailing at half......0 - 3 When tied at half......1 - 1 When leading after 3 gtrs.....4 - 2 When trailing after 3 qtrs.....1 - 3 When tied after 3 gtrs......0 - 0 When out-passing opponent.....3 - 3 When out-rushing opponent.....4 - 1 When out-gaining opp. (total off.).....4 - 1 When out-gained by opp.....1 - 4 With 35+ passing attempts1 - 2 With less than 35 passing attempts.....4 - 3 With 30+ rushing attempts.....5 - 4 With less than 30 rush attempts0 - 1 When leading TOP.....3 - 2 When trailing TOP2 - 3 With an individual 100-yd rusher2 - 2 With an individual 200-yd passer4 - 3 With an individual 100-yd receiver3 - 1 With opponent 100-yd rusher1 - 4 With opponent 200-yd passer.....2 - 3 With opponent 100-yd receiver.....2 - 2



When leading turnover ratio.....4 - 3

When trailing turnover ratio.....1-2

2005 WILLIAM AND MARY ALPHABETICAL ROSTER

No.	Name	CI.	Pos.	Ht.	Wt.	High School	Hometown
41	Alexander, Sheldon	Fr.	WR	6-1	200	Woodberry Forest	Gordonsville, VA
36	Allen, Kevin	RF	DB	6-2	195	Highland Springs	Richmond, VA
16	Archer, R.J.	Fr.	QB	6-2	198	Albemarle	Earlysville, VA
86	Atchison, Andrew	So.	TE	6-7	235	Albemarle	Charlottesville, VA
88	Boykin, Obie	RF	DB	6-3	190	Surry County	Williamsburg, VA
40	Bratton, Adam	Sr.	TE	6-4	250	Montoursville	Montoursville, PA
9	Brooks, Elijah	Jr.	RB	5-9	210	DeMatha	Largo, MD
6	Burrow, Brandon	So.	DB	5-11	180	Colonial Heights	Colonial Heights, VA
49	Bynum, Raphael	 Fr.	FB/LB	5-9	230	North Stafford	Stafford, VA
	Canty, Major	Fr.	RB	5-11	205	Tennessee	Bristol, TN
22	Cason, Stephen	Sr.	DB	6-0	210	James River	Richmond, VA
67	Cochran, Brent	So.	OL	6-5	300	South Lakes	Reston, VA
32	Coley, Delmus		RB	5-8	195	Floyd Kellam	Virginia Beach, VA
37	Cox, Derek	RF	DB	6-1	185	J.H. Rose	Winterville, NC
15	Davis, Corey	Jr.	WR/P	6-1	195	Deep Creek	Chesapeake, VA
45	Falbo, Graham	So.	FB	6-0	250	Westfield	Centreville, VA
60	Ferebee, Melvin	<u></u>	DL	6-1	240	Hampton Roads Academy	Hampton, VA
73	Ferrante, John	Fr.	OL	6-6	305	Urbana	Frederick, MD
7 <u>5</u> 79	Grant, Michael	RF	OL	6-5	305	Notre Dame	Wrightstown, NJ
75 75	Grenz, Michael	Sr.	OL	6-3	285	Wayne Hills	Wayne, NJ
95	Griffin, Jr., Jerome	Sr.	DL	6-1	240	Crestwood	Sumter, SC
33 76	Haley, Michael	RF	OL	6-1	265	Great Bridge	Chesapeake, VA
43	Herbert, Cortenous	Fr.	DL	6-3	260	Northwest	Germantown, MD
53	Hiteshew, Luke	RF	OL	6-3 6-1	287	Mount St. Joseph	Baltimore, MD
28	Holmes, DeBrian	RF	RB	5-9	180	Woodside	Fort Eustis, VA
64	Horvath, Ryan	So.	OL NB	6-1	220	Midlothian	Midlothian, VA
80	Houff, David	<u></u>	WR	6-1	187	Blacksburg	Blacksburg, VA
78	Ilardo, Chris	Fr.	OL	6-3	280	St. Paul's School	Baltimore, MD
78 17	Jackson, Paris	So.	WR	6-2	200	Westfield	Centreville, VA
42	Johnson, Fred	<u></u>	DB	6-1	190	St. Christopher's	Richmond, VA
92	Jones, Ryan	So.	DL DL	6-3	252	Blacksburg	Blacksburg, VA
<u>92</u> 51	Kelley, Tim	So	OL	6-3 6-2	290	Watkins Memorial	Pataskala, OH
25	Kuehn, Greg	So Sr.	PK	6-3	215	Potomac Falls	Potomac Falls, VA
<u>23</u> 7	Lanning, Brian	Fr.	WR	6-0	180	Frederick	Frederick, MD
/ 99	Larkins, Josh	RF	DL	6-2	300	Toms River North	Toms River, NJ
		Fr.	LB	6-1	205		
<u>38</u>	Letcavage, Andrew					Mt. Carmel Area	Kulpmont, PA
<u>72</u>	Lissemore, Sean	Fr. Sr.	DL OL	6-4 6-3	245	Dumont Santa Margarita	Dumont, NJ
63	Lustin Josh	Sr	WR	5-9	280		Mission Viejo, CA
33	Lustig, Josh	RF	WR	6-0	175 188	Cathedral Prep Delbarton	Erie, PA Irvington, NJ
2	Mack, Elliott	RF	WR	6-0			West Pittston, PA
<u>3</u> 47	Marianacci, Joe McAulay, D.J.	Fr.	WR	5-11	186 170	Wyoming Area Westminster School	New Haven, CT
	McCutcheon, Thomas	Fr.	OL	6-5	330	Deep Creek	Chesapeake, VA
<u>62</u>	McLaurin, Travis	Sr.	LB	5-11	240	Thomas McKean	Wilmington, DE
<u>52</u>	McLaurin, Trevor		RB		230	Thomas McKean	Wilmington, DE Wilmington, DE
23	McMurrer, Peter	Jr.	LB	<u>5-11</u>	220	Centreville	Clifton, VA
<u>54</u>	Miller, James	Fr.		5-11			
<u>21</u>		Sr. RF	DB PK	6-1 5-10	200	<u>Lake Taylor</u> Radford	Norfolk, VA
87 10	Mitchell, Trey			<u>5-10</u>	165 209		Radford, VA
<u>19</u>	Molenaar, Brett	Fr.	QB	6-4	208	Coast Union	Cambria, CA
61	Moore, Christopher	Fr.	OL OI	6-1	260	Amherst County	Madison Heights, VA
<u>68</u>	Morris, Cody	Jr.	OL DB	6-4	285	Hazelton Area	Jeansville, PA
4	Muldrow, Leonard	Jr.	DB OI	5-9	180	Ocean Lakes	Virginia Beach, VA
<u>59</u>	Mulloy, Patrick	Sr.	OL	6-4	315	Salesianum	West Chester, PA
82	Muro, Evan	RF_	TE OI	6-6	246	Warwick	Newport News, VA
<u>56</u>	Muse, C.J.	Fr.	OL	6-4	310	Lexington Lea Davis	Lexington, SC
<u>57</u>	Neely, Brian	Jr.	DL	6-4	298	Lee Davis	Mechanicsville, VA

No.	Name	CI.	Pos.	Ht.	Wt.	High School	Hometown
27	Nicholas, Joe	So.	WR	6-3	211	Hazelton Area	Sugarloaf, PA
55	Nickell, Ryan	Jr.	LB	6-2	210	Tabb	Yorktown, VA
30	Nickerson, Matt	Fr.	RB	5-9	176	Woodson	Fairfax Station, VA
90	O'Brien, Eric	RF	DL	6-1	268	Delone Catholic	Abbottstown, PA
97	O'Connor, Adam	Sr.	DL	6-8	275	Ragsdale	Greensboro, NC
39	O'Neill, T.J.	So.	LB	6-1	238	Tabor Academy	Duxbury, MA
46	Otey, Matt	So.	FB	5-11	230	Hershey	Hershey, PA
13	Page, David	So.	DB	5-9	180	Cardinal Mooney	Sarasota, FL
26	Parrott, LeVince	Jr.	FB	5-10	225	Lafayette	Williamsburg, VA
84	Pate, Brian	Fr.	K/P	5-10	160	Massaponax	Fredericksburg, VA
58	Pendleton, Larry	Sr.	DL	6-3	285	Booker T. Washington	Norfolk, VA
81	Phillips, Brett	RF	WR	6-2	185	Seattle Prep	Seattle, WA
18	Phillips, Jacob	RF	QB	6-3	208	Bath County	Warm Springs, VA
48	Pigram, Michael	Fr.	RB/LB	5-10	218	Hopewell	Hopewell, VA
10	Potts, Michael	So.	QB	6-4	224	Middletown	Middletown, DE
91	Pritchard, Blair	Jr.	K/P	5-11	230	Atlee	Mechanicsville, VA
74	Pugh, Brandon	So.	DL	6-2	261	Indian River	Chesapeake, VA
96	Pulley, Daniel	Fr.	DL	6-3	262	Atlantic Shores Christian	Chesapeake, VA
50	Reyher, Todd	RF	LB	6-0	214	Lafayette	Williamsburg, VA
65	Ridjaneck, Matt	Sr.	OL	6-4	275	Center	Monaca, PA
24	Riley, Richard	Jr.	DB	6-2	185	Gaithersburg	Gaithersburg, MD
89	Robertson, Eric	Fr.	WR	6-2	180	Albemarle	Barboursville, VA
44	Rutter, Josh	RF	LB	6-3	228	Francis Scott Key	Union Bridge, MD
70	Shafran, Jonathan	RF	OL	6-3	255	Langley	Great Falls, VA
35	Shaw, Jonathan	Sr.	DB	6-0	198	Lake Brantley	Altamonte Springs, FL
31	Slye, Cedric	Jr.	DB	5-10	183	St. John's	Washington, D.C.
71	Stewart, Brad	So.	OL	6-3	300	Bethel Park	Bethel Park, PA
29	Stout, Zachary	Jr.	DB	6-0	190	Lee Davis	Mechanicsville, VA
14	Taylor, Christian	Jr.	QB	6-5	205	Grafton	Yorktown, VA
<u>11</u>	Taylor, John	Jr.	WR	6-3	210	St. Albans	Washington, D.C.
66	Tracy, Adrian	Fr.	LB	6-4	230	Potomac Falls	Sterling, VA
85	Trinkle, Matt	Jr.	TE	6-5	260	Allentown C. Catholic	Whitehall, PA
83	Troester, Jordan	Jr.	TE	6-2	240	New Kent	Providence Forge, VA
69	Turner, William	So.	LB	6-1	240	Franklin County	Wirtz, VA
98	Varno, Rob	Fr.	DE	6-5	210	Hoggard	Wilmington, NC
5	Viola, Tony	So.	RB	6-1	217	Stonewall Jackson	Broadway, VA
93	Watson, Jonas	Sr.	DL	6-2	228	Bethel	Hampton, VA
34	Wheeler, Thad	Sr.	LB	6-1	216	Sequoyah	Canton, GA
8	Wheeling, Alan	Jr.	DB	5-9	180	Pulaski County	Dublin, VA
77	Williamson, Brian	Jr.	DL	6-3	281	Whiteville	Nakina, NC
94	Wright, Josh	Jr.	DL	6-3	246	Amherst County	Madison Heights, VA
						-	-

2005 WILLIAM AND MARY NUMERICAL ROSTER

No	Name	Pos.	51	Kelley, Tim	OL
	Mack, Elliott			McLaurin, Travis	
	Marianacci, Joe			Hiteshew, Luke	
	Muldrow, Leonard			McMurrer, Peter	
	Viola, Tony			Nickell, Ryan	
	Burrow, Brandon			Muse, C.J	
	Lanning, Brian			Neely, Brian	
	Wheeling, Alan			Pendleton, Larry	
	Brooks, Elijah			Mulloy, Patrick	
	Potts, Michael			Ferebee, Melvin	
	Taylor, John			Moore, Christopher	
	Page, David			McCutcheon, Thomas	
	Taylor, Christian			Lumm, Ryan	
	Davis, Corey			Ryan Horvath	
	Archer, R.J			Ridjaneck, Matt	
	Jackson, Paris			Tracy, Adrian	
	Phillips, Jacob			Cochran, Brent	
	Molenaar, Brett			Morris, Cody	
	Miller, James			Turner, William	
				Shafran, Jonathan	
	Cason, Stephen				
	McLaurin, Trevor			Stewart, Brad	
	Riley, Richard			Lissemore, Sean	
	Kuehn, Greg			Ferrante, John	
	Parrott, LeVince			Pugh, Brandon	
	Nicholas, Joe		75	Grenz, Michael	OL
	Holmes, DeBrian			Haley, Michael	
	Stout, Zachary			Williamson, Brian	
	Nickerson, Matt			Ilardo, Chris	
	Slye, Cedric			Grant, Michael	
	Canty, Major		80	Houff, David	WR
	Coley, Delmus			Phillips, Brett	
	Lustig, Josh			Muro, Evan	
	Wheeler, Thad			Troester, JordanTroester, Jordan	
	Shaw, Jonathan			Pate, Brian	
	Allen, Kevin			Trinkle, Matt	
	Cox, Derek			Atchison, Andrew	
38	Letcavage, Andrew	LB		Mitchell, Trey	
39	O'Neill, T.J	LB	88	Boykin, Obie	DB
40	Bratton, Adam	TE	89	Robertson, Eric	WR
41	Alexander, Sheldon	WR	90	O'Brien, Eric	DL
42	Johnson, Fred	DB		Pritchard, BlairPritchard, Blair	
43	Herbert, Cortenous	DL	92	Jones, Ryan	DL
	Rutter, Josh			Watson, Jonas	
45	Falbo, Graham	FB	94	Wright, Josh	DL
	Otey, Matt			Griffin, Jerome	
	McAulay, D.J		96	Pulley, Daniel	DL
	Pigram, Michael		97	O'Connor, Adam	DL
	Bynum, Raphael			Varno, Rob	
	Reyher, Todd			Larkins, Josh	

2005 GAME-BY-GAME STARTERS

	Marshall	VMI	URI	Liberty	UNH	Northeasten	Towson	Villanova	JMU	Delaware	Richmond
QB	Potts	Phillips	Potts	Potts	Potts	Potts	Phillips	Phillips	Phillips	Phillips	
TB	Brooks	Brooks	Brooks	Brooks	Brooks	Brooks	Brooks	Brooks	Brooks	Brooks	
FB	Trinkle*	Trinkle*	Trinkle*	Trinkle*	Trinkle*	Trinkle*	Trinkle*	Trinkle*	Trinkle*	Mack^	
WR	Lustig	Lustig	Lustig	Lustig	Lustig	Lustig	Lustig	Lustig	Lustig	Lustig	
WR	Marianacci	Nicholas	Nicholas	Nicholas	Nicholas	Nicholas	Nicholas	Nicholas	Nicholas	Nicholas	
TE	Bratton	Bratton	Bratton	Bratton	Bratton	Bratton	Bratton	Bratton	Bratton	Trinkle	
LT	Grenz	Grenz	Cochran	Cochran	Cochran	Cochran	Cochran	Cochran	Cochran	Cochran	
LG	Lumm	Ridjaneck	Grenz	Grenz	Grenz	Grenz	Grenz	Grenz	Grenz	Grenz	
C	Mulloy	Mulloy	Mulloy	Mulloy	Mulloy	Mulloy	Mulloy	Mulloy	Mulloy	Mulloy	
RG	Morris	Morris	Morris	Morris	Morris	Morris	Morris	Morris	Morris	Morris	
RT	Stewart	Stewart	Stewart	Stewart	Stewart	Stewart	Stewart	Stewart	Stewart	Stewart	
DE	Wright	Wright	Wright	Wright	Watson	Watson	Wright	Watson	Watson	Watson	
DE	O'Connor	O'Connor	O'Connor	O'Connor	O'Connor	O'Connor	O'Connor	O'Connor	Wright	Griffin	
DT	Pendleton	Pendleton	Pendleton	Pendleton	Pendleton	Pendleton	Pendleton	Pendleton	Pendleton	Pendleton	
DT	Williamson	Williamson	Williamson	Williamson	Williamson	Williamson	Williamson	Williamson	O'Connor	O'Connor	
LB	Rutter	Rutter	Rutter	Rutter	Rutter	Rutter	Rutter	Rutter	Rutter	Rutter	
LB	Wheeler	Wheeler	Wheeler	O'Neill	Wheeler	O'Neill	Wheeler	O'Neill	O'Neill	Wheeler	
LB	Nickell	Nickell	Nickell	Nickell	Nickell	Nickell	Nickell	Nickell	Nickell	Nickell	
SS	Shaw	Shaw	Shaw	Shaw	Shaw	Shaw	Shaw	Shaw	Shaw	Shaw	
FS	Miller	Miller	Miller	Miller	Miller	Miller	Miller	Miller	Miller	Miller	
CB	Cason	Cason	Cason	Cason	Cason	Cason	Cason	Cason	Cason	Cason	
CB	Wheeling	Wheeling	Wheeling	Wheeling	Riley	Wheeling	Riley	Riley	Riley	Cox	
CD	wifeeling	wheeling	wifeeling	wifeeiifig	niley	wheeling	niley	niley	niley	COX	

^{*}Started with two tights ends and no FB. ^Started with three wide receivers and no FB.

THE LAST TIME IT HAPPENED IN TRIBE FOOTBALL

TE#	AM
Shut out an opponent	56-0, vs. Liberty, 9/24/05
Was shut out	0-14, at Delaware, 11/1/97
Consecutive shutouts	at NU (32-0), at UNH (39-0), 1995
Scored 90+ points	
Scored 80-89 points	
Scored 70-79 points	
Scored 60-69 points	
Scored 50-59 points	
Consecutive 50+ games	•
Consecutive 40+ games	
Passed for 400+ yards	
Passed for 300-399 yards	
Passed for 200-299 yards	
Rushed for 400+ yards	
Rushed for 300-399 yards	
Rushed for 200-299 yards	
Rushed/Passed for 200+ yards	
, , , , , , , , , , , , , , , , , , ,	(210 rush, 202 pass)
Had 600+ yds of total offense	
Had 500-599 yds of total offense	
Had two players rush for 100 yards .	
Had two players with 100+ rec. yds	
Held opp. under 50 rush yards	
Held opp. under 50 pass yards	
Held opp. under 100 yards total off	
Allowed 600+ yards of total off	
Allowed 500-599 yards total off	
Was held under 50 rush yards	
Was held under 50 pass yards	
Was held under 100 yards total offe	
Blocked a punt	
Blocked a field goal	
Had a field goal blockedat	
Returned a blocked punt for TD	
Had a punt blocked	
Had a blocked punt returned for TD	
Returned a punt for TD	
Returned a kickoff for TD	
Returned an INT for TD 2, at	t Villanova 14 & 80 vds 10/29/05
Returned a fumble for TD	
Had a punt returned for TD	
Had a kickoff returned for TD	vs HII 93 vds 11/27/04
Had an int. returned for TD	at Villanova 15 vds 10/29/05
Had a fumble returned for TD	
Recorded a safety	
Surrendered a safety	vs. IID 11/12/05
Scored a defensive TD	2 at Villanova 10/20/05
Scored a delensive 1D	
Scored defensive and special teams	
Won in overtime(2 OTs)	
Lost in overtime (2 O15)	
LOST III OVEI UITIE	, at Jivio, 11/10/02

Bold happened last season.

Bold Italic happened last game.

INDIVIDUAL

	INDIVIDUAL
Passed for 400+ yds	426, D. Corley vs. NU, 10/28/00
Passed for 300-399 yds	315, L. Campbell, vs. JMU, 12/10/04
Passed for 200-299 yds	289, J. Phillips, vs. UD, 11/12/05
Passed for 6 TDs	S. Knight, vs. Maine, 11/6/93
Passed for 5 TDs	None
Passed for 4 TDs	J. Phillips, at Northeastern, 10/15/05
Passed for 3 TDs	L. Campbell, vs. JMU, 12/10/04
Passed for 2 TDs	
Completed 30+ att	30, L. Campbell, vs. JMU, 12/10/04
Completed 20-29 att	24, J. Phillips, vs. UD, 11/12/05
QB pass/rush for 100 yds	
	(247 pass, 107 rush)
QB had 2 pass / 2 rush TDs	L. Campbell, at UNC, 9/4/04
·	(2 pass, 2 rush)
QB had pass and rush TDs	J. Phillips, vs. UD, 11/12/05
•	(1 pass, 2 rush)
Rushed for 200+ yds	201, A. Porch, at UConn, 10/18/97
	198, J. Smith, at UNH, 10/19/02
	135, E. Brooks vs. UNH, 10/8/05
	ardsvs. URI, 10/7/95
	(Troy Keen (158) and Derek Fitzgerald (140))
	eiving yds vs. UD, 11/12/05
,	Joe Nicholas (121) and Elliiott Mack (106)
Had 30+ carries	32, E. Brooks, vs. UNH, 10/8/05
	21, E. Brooks, vs. JMU, 11/5/05
	E. Brooks, vs. UNH, 10/8/05
Rushed for 3 TDs	E. Brooks, vs. Liberty, 9/24/05
	E. Brooks, vs. Liberty, 9/24/05
Rushed for 2 TDs	J. Phillips, vs. UD, 11/12/05
Rushed for 2 TDs Had 200+ yds rec	
Rushed for 2 TDs Had 200+ yds rec Had 150-199 yds rec	
Rushed for 2 TDs Had 200+ yds rec Had 150-199 yds rec Had 100-149 yds rec	
Rushed for 2 TDs Had 200+ yds rec Had 150-199 yds rec Had 100-149 yds rec	
Rushed for 2 TDs Had 200+ yds rec Had 150-199 yds rec Had 100-149 yds rec Had 10+ receptions	
Had 200+ yds rec Had 150-199 yds rec Had 100-149 yds rec Had 10+ receptions	
Had 200+ yds recHad 150-199 yds recHad 100-149 yds recHad 10+ receptionsHad 3 TD receptionsHad 3 TD receptionsHad 3 TD receptions	
Had 200+ yds rec Had 150-199 yds rec Had 100-149 yds rec Had 10+ receptions Had 3 TD receptions Had 2 TD receptions	
Had 200+ yds rec Had 150-199 yds rec Had 100-149 yds rec Had 10+ receptions Had 3 TD receptions Had 2 TD receptions	
Had 200+ yds recHad 150-199 yds recHad 150-199 yds recHad 100-149 yds recHad 10+ receptionsHad 4 TD receptionsHad 3 TD receptionsHad 2 TD receptionsHad TD Rushing/TD ReceptionsHad TD Rushing/TD ReceptionsHad TD Rushing/TD Receptions	
Had 200+ yds rec	
Had 200+ yds rec	
Rushed for 2 TDs	

Bold happened this season.

Bold italic happened last game.

WILLIAM AND MARY SINGLE-GAME HIGHS

INDIVIDUAL GAME HIGHS				
Pass Attempts:	34, J. Phillips vs. UD, 11/12			
	24, J. Phillips vs. UD, 11/12			
Passing TDs:	4, J. Phillips vs. NU, 10/15			
Rushing Attempts:	32, E. Brooks vs. UNH, 10/8			
Rushing Yards:	149, E. Brooks vs. Marshall, 9/1			
	4 , E. Brooks vs. UNH 10/8			
	rolas vs. UD, 11/12 ; J. Nicholas vs. LU 9/24			
	126, J. Lustig vs. NU, 10/15			
Receiving TDs:	2, J.Nicholas vs.NU,10/15			
Total Offensive Yards:	292, J.Phillips vs. UD, 11/12			
	176, E. Brooks vs. Marshall, 9/1			
Total Points:	24, E. Brooks vs. UNH, 10/8; vs. LU, 9/24			
	14, G. Kuehn vs.TU, 10/22			
	24, E. Brooks vs. UNH, 10/8			
	12, J. Nicholas vs. NU, 10/15			
	.3, G. Kuehn, three times - last v. JMU, 11/5			
Field Goals Attempted: 3	, G. Kuehn, four times - last v. UD, 11/12			
•	8, G. Kuehn vs. LU, 9/24			
	8, G. Kuehn vs. LU, 9/24			
	7, B. Pritchard vs. VU, 10/29			
	285, B. Pritchard vs. VU, 10/29			
	42.7, B. Pritchard vs. UNH, 10/8			
	. 3, four times, last- J. Lustig vs. U, 11/12			
	37, J. Lustig vs. VMI, 9/10			
	4, S. Cason vs.TU, 10/22			
	112, S. Cason vs. UNH, 10/8			
	56.0, S. Cason vs. UNH, 10/8			
	2, two times, last- J. Shaw vs. URI, 9/17			
	80, J. Miller vs. VU, 10/29			
	ller vs. VU, 10/29; J. Rutter vs. Marshall, 9/1			
	8, J. Shaw vs. NU, 10/15			
	3.0, J.Watson vs. NU, 10/15			
	2.0, R. Nickell vs. TU, 10/22			
	2, two times, last R. Nickell vs. TU, 10/22			
Bold - Happened Last Game				

TEAM GA	AME HIGHS
Pass Attempts:	37 vs. URI, Sept. 17
	27 vs. NU, Oct. 15
	359 vs. NU, Oct. 15
	5 vs. NU, Oct.15
Yards Per Completion:	13.7 vs. LU, Sept. 24
Rushing Attempts:	64 vs. LU, Sept. 24
Rushing Yards:	300 vs. LU, Sept. 24
Rushing TDs:	5 vs. LU, Sept. 24
Yards Per Rush:	7.9 vs. URI, Sept. 17
Total Yards:	635 vs. LU, Sept. 24
Points Scored:	56 vs. LU, Sept. 24
	8 vs. LU, Sept. 24
	92 vs. LU, Sept. 24
	3, three times, last vs. JMU, Nov. 5
	3, four times, last vs. UD, Nov. 12
	8 vs. LU, Sept. 24
	8 vs. LU, Sept. 24
	7 vs.VU, Oct. 29
	285 vs.VU, Oct. 29
3 3	42.7 vs. UNH, Oct. 8
	4, vs. UD, Nov. 12
	42, vs. UD, Nov. 12
	8 vs. URI, Sept. 17
	167 vs. URI, Sept. 17
	56.0 vs. UNH, Oct. 8
	.3, three times, last - vs. JMU, Nov. 5
•	94 vs.VU, Oct. 29
	4 vs.TU, Oct. 22
	0
	4, three times, last - vs. JMU, Nov. 5
	3 vs. Marshall, Sept. 1
	5 vs.Towson, Oct. 22
	35 vs. LU, Sept. 24
	77.8% vs. LU, Sept. 24
	. 100% 5 times- last- vs. JMU, Nov. 5
	7 vs.VMI, Sept. 10
	55 vs. TU, Oct. 22; VMI, Sept. 10
	40:57 vs. LU, Sept. 24

Bold - Happened Last Game

2005 TRIBE STATISTICAL LEADERS									
Opponent	Pass Att.	Pass Yards	Rushes	Rush. Yds	Receptions	Rec. Yds.	Tackles	TFLs	Sacks
at MU	30, Potts	164, Potts	28, Brooks	149, Brooks	4, Lustig	64, Bratton	16, Rutter	1.0, Wright, Watson	1.0, Watson
at VMI	21, Phillips	202, Phillips	18, Brooks	94, Brooks	7, Nicholas	107, Nicholas	9, Rutter	1.5, Watson, O'Con	nor 1.5, Watson
at URI	30, Potts	211, Potts	18, Brooks	110, Brooks	4, four players	76, Nicholas	9, Rutter	1.5, Wright	none
LU	25, Potts	226, Potts	22, Brooks	102, Brooks	8, Nicholas	110, Nicholas	7, Rutter	2.0, Nickell	1.5, Watson
UNH	19, Potts	127, Potts	32, Brooks	135, Brooks	5, Lustig	68, Lustig	9, Cason	1.0, Four players	1.0, Watson, Wright
at NU	20, Phillips	256, Phillips	24, Brooks	89, Brooks	7, Nicholas	126, Lustig	11, Shaw	3.0, Watson	1.0, Wheeler
TU	21, Phillips	202, Phillips	13, Holmes	76, Holmes	6, Nicholas	83, NIcholas	7, Rutter, Shaw	2.0, Nickell	2.0, Nickell
at VU	33, Phillips	137, Phillips	14, Brooks	78, Brooks	5, Lustig	92, Lustig	16, Miller	1.0, Riley	none
JMU	28, Phillips	202, Phillips	21, Brooks	92, Brooks	6, Lustig	76, Lustig	11, Miller	1.0, three players	none
UD	34, Phillips	289, Phillips	12, Brooks	66, Holmes	8, Nicholas	121, Nicholas	14, Rutter	1.0, three players	1.0, Griffin
at UR									

2005 OPPONENT SINGLE-GAME HIGHS

INDIVIDUA	L GAME HIGHS
Pass Attempts:	56, R. Santos (UNH),10/8
Pass Completions:	33, R. Santos (UNH), 10/8
	325, F. Jankowski (VU), 10/29
	3, twice, last - F. Jankowski (VU), 10/29
	39, M. Murray (NU), 10/15
Rushing Yards:	180, M. Murray (NU), 10/15
Rushing TDs:	3, J. Davis (URI), 9/17
	11, J. Dieser(VU), 10/29
Receiving Yards:	182, J. Dieser (VU), 10/29
	2, C. Parks (NU),10/15
Total Offensive Yards:	340, F. Jankowski (VU), 10/29
All Purpose Yards:	199, M. Gibson (VU), 10/29
Total Points:	18, J. Davis (URI), 9/17
Points Kicking:	11, M. Kesic (NU), 10/15
Points Rushing:	18, J. Davis (URI), 9/17
Points Receiving:	12, C. Parks (NU), 10/15
Field Goals Made:	2, twice, last - R. Halbruner (TU), 10/22
Field Goals Attempted:	3, M. Kesic (NU), 10/15
PATs Attempted:	7, C. Gallagher (URI), 9/17
PATs Made:	6, C. Gallagher (URI), 9/17
Punts:	8, N. Crouch (Liberty), 9/24
Punting Yards:	325, N. Crouch (Liberty), 9/24
	51.0, B. Giannecchini (URI), 9/17
Punt Returns:	3, twice, last - J. Outlaw (VU), 10/29
Punt Return Yards:	32,R. Chance (URI), 9/17
	6, E. Yancey (TU), 10/22
	141, R. Woodard (UD), 11/12
	28.2, R. Woodard (UD), 11/12
	2, R. Badger (VU), 10/29
Interception Yards:	27, J. Young (NU), 10/15
	14, K. Hull (VMI), 9/10
	11, E. McCollough (JMU) 11/5
	3.0, S. Marrella (URI), 9/17
Sacks: 2.0, th	ree times, last - T. Parks (UD), 11/12
Pass Breakups:	3. twice, last - T. LeZotte (JMU), 11/5

Bold - Happened Last Game

TEAM GAME HIGHS			
Pass Attempts:	56, UNH, 10/8		
Pass Completions:			
Passing Yards:			
Passing TDs:			
Yards Per Completion:	27.1, URI, 9/17		
Rushing Attempts:			
Rushing Yards:	361, URI, 9/17		
Rushing TDs:	5, URI, 9/17		
Yards Per Rush:	6.3, URI, 9/17		
Total Yards:	578, URI, 9/17		
Points Scored:			
Touchdowns Scored:	7, URI, 9/17		
Total Plays:			
Field Goals Made:			
Field Goals Attempted:	3, NU, 10/15		
PATs Attempted:			
PATs Made:			
Punts:			
Punting Yards:			
Punting Average:	42.0, URI, 9/17		
Punt Returns:			
Punt Return Yards:			
Kickoff Returns:			
Kickoff Return Yards:			
Kickoff Return Average:			
Interceptions:			
Interception Yards:			
Forced Fumbles:			
Fumble Return Yards:			
Forced Turnovers:			
Turnovers:4, J			
Sacks:			
First Downs:			
Third Down Conversion %:			
Fourth Down Conversion %:			
Penalties:			
Penalty Yards:			
Possession Time:	36:00, VU, 10/29		

Bold - Happened Last Game

W&M LONGEST PLAYS OF THE SEASON

Rush:	29, E. Mack vs. TU, Oct. 22
	29, J. Marianacci vs. LU, Sept. 24
Rushing TD:	15, E. Brooks vs. UNH, Oct. 8
Pass:	49, M. Potts to J. Nicholas at URI, Sept. 17
Passing TD:	49, M. Potts to J. Nicholas at URI, Sept. 17
Punt Return:	32*, L. Muldrow vs. UNH, Oct. 8
Kickoff Ret:	92, S. Cason vs. UNH, Oct. 8
INT Return:	80, J. Miller vs. VU, Oct. 29
Punt:	64, B. Pritchard vs. UNH, Oct. 8
Field Goal:	50 yds, G. Kuehn at URI, Sept. 17
Drive:	96 yds, 9 plays, 4:02, TD, at URI, Sept. 17

Bold - Happened Last Game *Blocked punt yardage

OPPONENT LONGEST PLAYS OF THE SEASON

Rush:	42, A. Banks (JMU), Nov. 5
Rushing TD:	42, A. Banks (JMU), Nov. 5
Pass:	70, A. Orio to C. Parks (NU), Oct. 15
Passing TD:	70, A. Orio to C. Parks (NU), Oct. 15
Punt Return:	25, R. Chance (URI), Sept. 17
Kickoff Return:	53,T. Green (VMI), Sept. 10
INT Return:	27, J. Young (NU), Oct. 15
Punt:	55, M. Henry (UNH), Oct. 8
	55, N. Crouch (LU), Sept. 24
Field Goal:	44 yds, P. Wantuck (JMU), Nov. 5
Drive:	94 yds, 9 plays, 2:51, TD, (VU), Oct. 29
Rold - Hannened Last Game	

WILLIAM AND MARY SINGLE-GAME RECORDS

INDIVIDUAL RECORDS

SCORING

Most Points

36, Bill Palese vs. Bridgewater, 1931

Most Touchdowns

6, Bill Palese vs. Bridgewater, 1931

Most PATs

8, Greg Kuehn vs. Liberty, 2005 8, Greg Kuehn vs. VMI, 2002

8, Terry Regan vs. Davidson, 1972

Most Field Goals

4, Chris Dawson vs. Lehigh, 1992

- 4, Brian Shallcross vs. VU, 1995
- 4, Brett Sterba vs. Northeastern, 2000

TOTAL OFFENSE

Most Yards

454, David Corley vs. Northeastern, 2000

RUSHING

Rush Attempts

37, Wes Meeteer vs. Davidson, 1969 37, Troy Keen vs. Northeastern, 1994 37, Derek Fitzgerald vs. Penn, 1995

Rushing Yards

257, Phil Mosser vs. Ohio Wesl., 1970

PASSING

Pass Attempts

53, Lang Campbell vs. UD, 2004 52, Mike Cook vs. UNH, 1998

Completions

35, Dave Murphy vs. Rutgers, 1983

Passing Yards

426, David Corley vs. Northeastern, 2000

Touchdown Passes

6, Shawn Knight vs. Maine, 1993

RECEIVING

Receptions

13, Rich Musinski vs. URI, 2003 13, Glen Bodnar vs. Colgate, 1984

Receiving Yards

244, Dominique Thompson at UD, 2004 240, Dave Conklin vs. VMI, 1997

TD Receptions

 $4, Dominique\,Thompson\,at\,UD, 2004$

4, Vito Ragazzo vs. WFU, 1949

4, Corey Ludwig vs. Maine, 1993

SACKS

3.5, Luke Cullinane vs. VU, 1996

INTERCEPTIONS

4, Jack Bruce vs. Richmond, 1947

INDIVIDUAL LONG PLAYS

Rush from scrimmage

95 yds, John Truehart vs. Elon, 1934

Pass Completion

87 yds, Lang Campbell to Dominique Thompson at Delaware, 2004 87 yds, Dan Henning to Tom Scott vs. Navy, 1961

Punt

77 yds, Russell Brown, 1972 77 yds, Joe Agee, 1975 77 yds, Jack Freeman, 1942

Punt Return

101 yds, Dale Worrall vs. Bridgewater, 1932

Kickoff Return

100 yds, Dick Pawlewicz vs. UVA, 1974

Run With Fumble

91 yds, Meb Davis vs. Columbia, 1926

Run with Interception

93 yds, Marvin Graham vs. Virginia Tech, 1946

Field Goal

53 yds, Steve Christie vs. ETSU, 1987 53 yds, Steve Christie vs. UVA, 1988 53 yds, Brett Sterba vs. Delaware, 2000

TEAM RECORDS

Most Points Scored

95, vs. Bridgewater, 1931

Most Points Allowed

93, by Delaware, 1915

Most Yards Gained

681, vs. Richmond, 1991

Most Plays

100, vs. Virginia Tech, 1971

Rushing Yards

453, vs. Ohio Wesleyan, 1970 433, vs. Villanova, 1993 419, vs. Delaware, 1973 417, vs. Richmond, 1974

Pass Attempts

413, vs. VMI, 1993

55, vs. Virginia Tech, 1971

Pass Completions

35, vs. Rutgers, 1983

Passing Yards

498, vs. VMI, 1997 426, vs. Northeastern, 2000 414, vs. Miami (Ohio), 1982 412, vs. JMU, 1985 403, vs. East Carolina, 1981

First Downs

36, vs. VMI, 1991 36, vs. VMI, 1993 **35, vs. Liberty, 2005**

Most Interceptions

6, vs. Wake Forest, 1947

Best Defense Against the Run

-39 yds, vs. Colgate, 1988 -39 yds, vs. Villanova, 1996

-11 yds, Quantico, 1967

-6 yds, vs. Liberty, 2005

-6 yds, vs. Villanova, 1993

Best Defense Against the Pass

9 yds, vs. UMass, 1995
9 yds, vs. East Carolina, 1980
9 yds, vs. Appalachian State, 1976
10 yds, vs. Furman, 1999
11 yds, vs. VMI, 1993

Active players in bold.

WILLIAM AND MARY ALL-TIME OFFENSIVE PERFORMANCES

TOP PASSING PERFORMANCES

- 426, Dave Corley vs. NU, 10/28/00
- 406, Stan Yagiello vs. JMU, 9/28/85
- 3. 401, David Murphy at Marshall, 11/5/83
- 4. 399, Chris Garrity at ECU, 11/14/81
- 385, Greg DeGennaro at Bucknell, 9/20/86
- 383, Kenny Lambiotte vs. Colgate, 9/6/86 6.
- 381, Mike Cook at N. Iowa, 12/7/96* 7.
- 8 378, L. Campbell vs. NU, 10/2/04
- 373, M. Cook vs. UNH, 10/24/98
- 10. 368, L. Campbell at LU, 10/9/04
- 11. 360, D. Murphy vs. Rutgers, 10/22/83
- 12. 355, L. Campbell at Delaware, 10/23/04
- 13. 352, M. Cook at Ga. Southern, 9/6/97
- 14. 346, D. Corley vs. VMI, 9/14/02
- 15. 345, Chris Hakel vs. Delaware, 9/14/91 345, S. Yagiello vs. Norfolk St., 9/14/85
- 17. 342, L. Campbell vs. Delaware, 12/4/04*
- 18. 339, M. Cook vs. Hampton, 10/31/98
- 19. 329, C. Garrity vs. Richmond, 11/21/81
- 20. 326, D. Corley vs. Delaware, 9/28/02

TOP RUSHING PERFORMANCES

- 1. 257, Phil Mosser at Ohio Wes., 10/3/70
- 219, Derek Fitzgerald vs. Penn., 10/14/95
- 201, Alvin Porch at UConn., 10/18/97
- 198, Jon Smith at UNH, 10/19/02
- 189, D. Fitzgerald at NU, 9/16/95 189, D. Fitzgerald vs. Villanova, 10/23/93
- 186, A. Porch vs. Boston, 9/27/97
- 183, A. Porch vs. Delaware, 11/2/96
- 181, Robert Green at Navy, 9/21/91
- 10. 180, R. Green at Citadel, 9/8/90
- 11. 177, Tyrone Shelton vs. ETSU, 11/4/89 177, Hameen Ali vs. Delaware, 10/10/98
- 13. 173, A. Porch vs. Richmond, 11/15/97
- 14. 172, Bill Bowman vs. WFU, 9/19/53
- 15. 171, Jim Kruis vs. Navy, 10/16/76
- 16. 170, Troy Keen at Furman, 9/17/94
- 17. 165, R. Green vs. VMI, 10/13/90
- 18. 164, T. Shelton at Furman, 11/3/90 164, Keith Fimian vs. Virginia, 9/18/76
- 20. 159, A. Porch vs. JMU, 10/11/97

TOP RECEIVING PERFORMANCES

- 244, Dom. Thompson at UD, 10/23/04
- 240, David Conklin at VMI, 9/13/97
- 226, Mike Sutton at Marshall, 11/5/83
- 221, Dom. Thompson at LU, 10/9/04
- 211, Kurt Wrigley vs. UR, 11/21/81
- 198, Ron Gilliam vs. JMU, 9/28/85
- 195, Chris Rosier at UConn., 10/18/97
- 194, Rich Musinski vs. Delaware, 9/28/02
- 191, R. Musinski at URI, 10/25/03
- 10. 185, D. Thompson vs. UD, 12/4/04*
- 11. 184, C. Rosier at URI, 10/7/00
- 12. 183, Glenn Bodnar at Colgate, 11/10/84
- 13. 182, Dave Szydlik vs. JMU, 9/28/85
- 14. 168, C. Rosier at JMU, 10/28/00
- 15. 164, R. Musinski vs. UNH, 9/29/01
- 16. 162, D. Conklin vs. UConn., 11/14/98
- 17. 161, R. Musinski at UMass, 9/1/01
- 18. 158, Harry Mehre vs. Lehigh, 9/17/88
- 19. 157, Corey Ludwig at Delaware, 9/11/93 157, Domin. Thompson vs. NU, 10/2/04

MOST 200-YARD PASSING GAMES

1.	31	David Corley	1998-2002
2.	24	Chris Hakel	1987-1991
3.	22	Mike Cook	1994-1998
4.	20	Stan Yagiello	1982-1985
5.	18	Lang Campbell	2001-2004
6.	13	Shawn Knight	1990-1994
7.	7	Kenny Lambiotte	1985-1986
	7	David Murphy	1981-1983
9.	6	Craig Argo	1986-1989
10.	. 5	Jake Phillips	2005-
11.	4	Chris Garrity	1979-1981

MOST 100-YARD RUSHING GAMES

1.	19	Derek Fitzgerald	1991-1995
2.	15	Robert Green	1988-1991
3.	14	Alvin Porch	1993-1997
4.	11	Jim Kruis	1975-1977
5.	10	Troy Keen	1992-1995
6.	9	Tyrone Shelton	1987-1990
7.	7	Michael Clemons	1983-1986
8.	5	Elijah Brooks	2004-
	5	Jon Smith	2001-2004
	5	Hameen Ali, III	1996-2000
11.	4	Komlan Lonegran	1998-2001
12.	. 3	Delmus Coley	2003-

MOST 100-YARD RECEIVING GAMES

1.	21	Rich Musinski	1999-2003
2.	12	David Conklin	1995-1999
3.	8	Chris Rosier	1996-2000
	8	Mark Compher	1987-1990
5.	7	Josh Whipple	1992-1996
6.	6	Joe Nicholas	2004-
	6	Ron Gilliam	1983-1985
	6	Corey Ludwig	1989-1993
	6	Dominique Thompson	2001-2004
10.	5	Terry Hammons	1991-1995
	5	Mike Sutton	1981-1983
12.	4	Harry Mehre	1985-1988
	4	Jeff Sanders	1982-1984
	4	Dave Szydlik	1984-1987
	4	Mike Tomlin	1990-1994
	4	Kurt Wrigley	1980-1982

WILLIAM AND MARY 2005 SEASON PERFORMANCES

Top Passing Performances

1.	289	Jake Phillips vs. UD	Nov. 12
2.	256	Jake Phillips vs. NU	Oct. 15
3.	226	Mike Potts vs. LU	Sept. 24
4.	211	Mike Potts vs. URI	Sept. 17
5.	202	Jake Phillips vs. JMU	Nov. 5
	202	Jake Phillips vs. TU	Oct. 22
	202	Jake Phillips vs. VMI	Sept. 10
8.	164	Mike Potts vs. MU	Sept. 1
9.	137	Jake Phillips vs. VU	Oct. 29
10	127	Mike Potts vs LINIH	Oct 2

200-yard Passing Games

- Jake Phillips
- Mike Potts

300-yard Passing Games

Top Rushing Performances

1.	149	Elijah Brooks vs. MU	Sept. 1
2.	135	Elijah Brooks vs. UNH	Oct. 8
3.	110	Elijah Brooks vs. URI	Sept. 17
4.	102	Elijah Brooks vs. LU	Sept. 24
5.	94	Elijah Brooks vs.VMI	Sept. 10
6.	92	Elijah Brooks vs. JMU	Nov. 5
7.	89	Elijah Brooks vs. NU	Oct. 15
8.	85	Tony Viola vs. LU	Sept. 24
9.	78	Elijah Brooks vs. VU	Oct. 29
10.	76	DeBrian Holmes vs. TU	Oct. 22

100-yard Rushing Games

Elijah Brooks

Top Receiving Performances

1.	126	Josh Lustig vs. NU	Oct. 15
2.	121	Joe Nicholas vs. UD	Nov. 12
3.	110	Joe Nicholas vs. LU	Sept. 24
4.	107	Joe Nicholas vs. VMI	Sept. 10
5.	106	Elliott Mack vs. UD	Nov. 12
6.	105	Joe Nicholas vs. NU	Oct. 15
7.	92	Josh Lustig vs. VU	Oct. 29
8.	83	Joe Nicholas vs.TU	Oct. 22
9.	76	Josh Lustig vs. JMU	Nov. 5
	76	Joe Nicholas vs. URI	Sept. 17

100-yard Receiving Games

- Joe Nicholas
- Josh Lustig
- Elliott Mack

TRIBE 2005 SCORING DRIVES CHART

Opponent	Obtained	Plays	Yards	TOP	Result	Quarter	Play
Marshall	Kickoff	5	42	1:05	FG	First	Kuehn 47-yard field goal
larshall	Interception	6	27	2:58	TD	Second	Otey fumble recovery in the end zone
1arshall	Kickoff	12	80	4:31	TD	Third	Potts 19-yard pass to Brooks
Marshall	Punt	11	62	5:40	TD	Third	Potts 18-yard pass to Viola
MI	Kickoff	14	87	5:55	TD	First	Phillips 1-yard run
MI	Punt	8	58	3:27	FG	Second	Kuehn 26-yard field goal
MI	Interception	0	0	0:00	TD	Second	Cason 57-yard INT return
MI	Punt	6	51	1:13	FG	Second	Kuehn 39-yard field goal
MI	Punt	4	44	0:47	TD	Third	Brooks 6-yard run
MI	Punt	10	55	4:05	TD	Fourth	Phillips 19-yard pass to Holmes
MI	Downs	10	63	5:11	TD	Fourth	McLaurin 1-yard run
node Island	Interception	5	44	0:49	TD	First	Brooks 2-yard run
node Island	Punt	8	96	4:02	TD	First	Nicholas 49-pass from Potts
node Island	Kickoff	7	26	3:12	FG	Second	Kuehn 50-yard field goal
node Island	Interception	8	64	1:18	FG	Second	Kuehn 35-yard field goal
	Kickoff	8	43	4:10	FG	Third	
node Island		8 5	43 64	2:02	TD		Kuehn 31-yard field goal
ode Island	Kickoff Punt					<u>Fourth</u> First	Mack 31-yard pass from Phillips
perty		10	69 72	4:03	TD TD		Brooks 1-yard run
perty	Punt	12	72 60	5:58	TD	Second	Trinkle 2-yard pass from Potts
perty	Downs	7	69	3:41		Second	Brooks 1-yard run
perty	Interception	3	55	0:52	TD	Second	Brooks 14-yard pass from Potts
perty	Kickoff	15	80	7:54	TD	Third	Brooks 1-yard run
perty	Punt	10	84	3:10	TD	Fourth	Phillips 5-yard run
perty	Punt	5	58	2:16	TD	Fourth	Mack 34-yard pass from Phillips
perty	Punt	9	57	4:40	TD	Fourth	C.Taylor4-yard run
w Hampshire	Kickoff	0	0	0:28	TD	First	Cason 92-yard kickoff return
ew Hampshire	Punt	7	59	2:44	TD	First	Brooks 7-yard run
ew Hampshire	Fumble	11	33	5:13	TD	Second	Lustig 9-yard pass from Potts
w Hampshire	Fumble	6	45	2:49	TD	Second	Brooks 1-yard un
ew Hampshire	Blocked Punt	2	21	0:46	TD	Third	Brooks 15-yard run
w Hampshire	Downs	6	44	2:58	TD	Fourth	Brooks 4-yard run
ortheastern	Kickoff	10	75	4:20	TD	First	Otey 3-yard pass from Potts
ortheastern	Fumble	4	4	1:33	FG	First	Kuehn 33-yard field goal
ortheastern	Punt	7	60	2:55	TD	Fourth	Nicholas 30-yard pass from Phillips
ortheastern	Punt	8	77	3:20	TD	Fourth	Mack 22-yard pass from Phillips
ortheastern	Punt	4	62	1:28	TD	Fourth	Lustig 27-yard pass from Phillips
ortheastern	Possession	3	25	0:00	TD	OT 1	Nicholas 20-yard pass from Phillips
ortheastern	Possession	7	25	0:00	TD	OT 2	Phillips 8-yard run
wson	Punt	11	76	5:16	TD	First	Nicholas 13-yard pass from Phillips
wson	Kickoff	8	42	3:22	FG	First	Kuehn 44-yard field goal
wson	Kickoff	8	40	3:40	FG	Second	Kuehn 48-yard field goal
wson	Punt	7	35	2:34	FG	Second	Kuehn 39-yard field goal
wson	Kickoff	15	74	6:21	TD	Third	Viola 1-yard run
wson	Fumble	3	16	1:02	TD	Third	Phillips 1-yard run
owson	Interception	0	0	0:00	TD	Third	Nickell 72-yard interception return
wson	Punt	9	87	5:07	TD	Fourth	Phillips 4-yard run
lanova	Interception	0	0	0:00	TD	Third	Tre. McLaurin 14-yard interception return
llanova	Punt	4	65	1:03	TD	Fourth	Lustig 37-yard pass from Phillips
lanova	Interception	0	0	0:00	TD	Fourth	Miller 80-yard interception return
mes Madison	Kickoff	9	68	3:36	FG	First	Kuehn 30-yard field goal
mes Madison	Punt	5	29	2:08	TD	Second	Holmes 14-yard run
mes Madison	Interception	7	32	2:26	FG	Second	Kuehn 26-yard field goal
mes Madison	Punt	12	70	2:06	TD	Second	Phillips 1-yard run
mes Madison	Punt	7	64	2:51	FG	Third	Kuehn 33-yard field goal
mes Madison	Fumble	7	49	3:20	TD	Fourth	Nicholas 17-yard pass from Phillips
	Punt	7	90	2:55	TD	First	Phillips 1-yard run
elaware							
elaware elaware	Kickoff	6	69	2:08	TD	Second	Phillips 1-yard run

TRIBE FOOTBALL HONOR ROLL

2005 SEASON

A10 Offensive Player of the Week
Elijah Brooks Oct. 8
Jake Phillips Oct. 15

A10 Defensive Player of the Week
Stephen Cason Sept. 10
Ryan Nickell Oct. 22

A10 Special Teams Player of the Week Stephen Cason Oct. 8

A10 Rookie of the Week Jake Phillips

Sept. 10 Oct. 15

College Sports Report

<u>I-AA Performer of the Week</u>

Jake Phillips Oct. 18

2005 PRESEASON

Preseason All-Atlantic 10 Cody Morris, OL Greg Kuehn, PK Stephen Cason, DB Adam O'Connor, DE

<u>Preseason All-America</u> Greg Kuehn - Second Team Offense Sports Network

Cody Morris - Third Team Offense *I-AA.org*

Preseason Team Rankings
Sports Network - No. 9
I-AA.org - No. 12
Sagarin - No. 7 in I-AA, No. 95 overall
Don Hansen - No. 9



Redshirt freshman Elliott Mack brings in one of seven catches Saturday vs. Delaware en route to a career-high 106 yards receiving.

a cureer might 100 ya						
	TRIBE	IN T	HE R	ED-ZO	NE	
	WM In	WM	WM	WM FGs	WM No	WM RZ
Opponent	Red Zone	TDs	FGs	Missed	Score	Score %
Marshall	4	3	0	0	1	.750
VMI	5	4	1	0	0	100.0
Rhode Island	3	1	2	0	0	100.0
Liberty	8	7	0	0	1	.875
New Hampshire	6	5	0	1	1	.833
Northeastern	5	3	1	1	1	.800
Towson	5	4	1	0	0	100.0
Villanova	0	0	0	0	0	.000
James Madison	6	3	3	0	0	100.0
Delaware	5	3	0	2	2	.600
Richmond						
SEASON	47	33	8	4	6	.872
	OPPO	NENTC	INITHE	RED-ZONE		
	Opp. In	Opp.		Opp. FGs	Opp. No	Opp. RZ
Opponent	Red Zone	TDs	Opp. FGs	Missed	Score	Score %
Marshall	3	2	1	0	0	100.0
VMI	1	1	0	Ö	0	100.0
Rhode Island	4	4	0	0	0	100.0
Liberty	0	0	0	0	0	.000
New Hampshire	5	1	1	0	3	.400
Northeastern	7	4	2	1	1	.857
Towson	2	0	2	0	0	100.0
Villanova	3	2	0	0	1	.667
James Madison	3	3	0	0	0	100.0
Delaware	2	2	0	0	0	100.0
Richmond						
SEASON	30	19	6	1	4	.833

MU 36, #9 W&M 24

HUNTINGTON, WV (9/1/05) -- Junior tailback Elijah Brooks ran for a career-high 149 yards, but Marshall used a game-breaking 70-yard fumble return for a touchdown late in the third quarter to rally for a 36-24 victory over William and Mary at Edwards Stadium.

The Tribe led 24-23 after a pair of touchdown tosses from sophomore quarterback Mike Potts, who was making his first-career start, in the third period and was on the move again deep in MU territory, when Herd linebacker Matt Coach picked up a Potts fumble and raced 70 yards for a touchdown.

After W&M's next drive stalled, the Herd put it away with an 11-play, 84-yard drive capped by Bernie Morris' third touchdown pass of the contest, a 12-yard hook-up with Hiram Moore.

Brooks gained 149 yards on 28 carries, surpassing his previous career mark of 120 set last season at Towson and hauled in a 19-yard scoring reception from Potts that pulled W&M with 23-17 at the 10:29 mark of the third.

After junior linebacker Ryan Nickell recovered a fumble at the Herd 30-yard line that was forced by senior defensive end Jonas Watson, Potts connected with redshirt freshman Tony Viola for an 18-yard touchdown pass, the first of Viola's career, to give W&M its first lead of the game.

Redshirt freshman linebacker Josh Rutter, in his first career start, paced the defense with 16 total tackles, while classmate Kevin Allen recorded the first interception of his career in the first half.

	1	2	3	4	Final
William and Mary	3	7	14	0	24
Marshall	10	13	6	7	36

Scoring Summary

Qtr	Team	Score	Time
1st	MU	FG O'Connor 28	13:37
	W&M	FG Kuehn 47	12:27
	MU	Bradshaw 5 run (O'Connor kick)	5:38
2nd	W&M	Otey 0 FR (Kuehn kick)	7:30
	MU	Bradshaw 52 pass from Morris (O'Connor kick)	5:38
	MU	Lauzon 25 pass from Morris (O'Connor kick)	1:32
3rd	W&M	Brooks 19 pass from Potts (Kuehn kick)	10:29
	W&M	Viola 18 pass from Potts (Kuehn kick)	3:03
	MU	Couch 70 fumble return (pass failed)	1:08
4th	MU	Moore 12 pass from Morris (O'Connor kick)	9:46

	W&M	MU
First Downs	21	24
Rushes - Yards	37-155	30-103
Att-Cmp-Int	35-181-1	40-26-1
Pass Yards	204	313
Total Offense	359	416
Total Plays	72	70
Fumbles - Lost	4-2	1-1
3rd Down Conv.	6-13	3-11
Penalties - Yards	4-18	1-5
Sacks by - Yards	1-2	2-11
Time of Possession	30:18	29:42

Rushing

W&M: Brooks 28-149, McLaurin 2-11, Phillips 1-6, Viola 1-3, McAulay 1--4, Potts 4--14, Otey 0-0 (TD).

MU: Bradshaw 15-72 (TD), Morris 7-23, Small 5-9, Morris 1-6.

Passing

W&M: Potts 30-16-1 164 (2 TD), Phillips 5-2-0 40.

MIJ: Morris 23-15-1 215 (3 TD). Skinner 17-11 98

Receiving

W&M: Lustig 4-44, Bratton 3-64, Brooks 3-27 (TD), Trinkle 3-12, Marianacci 2-27, Taylor 2-12, Viola 1-18 (TD)

MU: Hargrove 7-125, Bradshaw 6-73 (TD), Moore 5-56 (TD), Lauzon 5-55 (TD), Morris 1-12, Mullins 1-2, Skinner 1--10.

Defense

W&M: Rutter 16 (4 solo, .5 TFL), Shaw 10 (.5 TFL), Nickell 7 (FR), O'Neill 7, Miller 7, Wright 5 (TFL), Watson 1 (Sack, FF)

Attendance: 25,102

#11 W&M 41, VMI 7

LEXINGTON, VA (9/10/05) -- Redshirt freshman quarterback Jake Phillips threw for 202 yards and a touchdown and 11th-ranked William and Mary piled up 469 yards of total offense to down VMI, 41-7, in the 83rd all-time meeting between the state schools.

In his first-career start, Phillips completed 17 of 21 pass attempts and hit redshirt freshman tailback DeBrian Holmes for a 19-yard scoring play in the fourth quarter.

On the mark from the start, Phillips connected on all three of his throws for 33 yards on the Tribe's opening series, leading W&M on an 87-yard march that was capped by Phillips' 1-yard sneak on fourth-and-goal from the 1 to put W&M up 7-0.

Senior corner Stephen Cason pushed the lead to 17-0 in the second with a 57-yard interception return for a touchdown, his second pick of the contest.

After VMI trimmed the advantage to 17-7, senior place-kicker Greg Kuehn nailed a 39-yard field goal as time expired in the first half to give the Tribe a 20-7 advantage at the break. It was Kuehn's second field goal of the game, bringing his career total to 49, which ranks second on the W&M career list and the Atlantic 10 career list.

Junior running back Elijah Brooks led the Tribe ground game for the second-straight week with 94 vards on 18 carries, including a third-quarter 6-vard touchdown scamper that increased the lead to 27-7. Classmate Trevor McLaurin completed the Tribe's scoring with a 1-yard touchdown run with 2:12 remain-

	1	2	3	4	Final
William and Mary	7	13	7	14	41
VMI	0	7	0	0	7

Scori	ng Summary		
Qtr	Team	Score	Time
1st	W&M	Phillips 1 run (Kuehn kick)	9:05
2nd	W&M	FG Kuehn 26	10:41
	W&M	Cason 57 interception return (Kuehn kick)	7:14
	VMI	Ludden 18 pass from Wilson (Way kick)	4:31
	W&M	FG Kuehn 39	0:00
3rd	W&M	Brooks 6 run (Kuehn kick)	3:42
4th	W&M	Holmes 19 pass from Phillips (Kuehn kick)	11:15
	W&M	McLaurin 1 run (Kuehn kick)	2:12

	W&M	VMI
First Downs	25	17
Rushes - Yards	46-267	37-110
Att-Cmp-Int	21-17-1	30-18-2
Pass Yards	202	170
Total Offense	469	280
Total Plays	67	67
Fumbles - Lost	2-1	0-0
3rd Down Conv.	5-10	7-14
Penalties - Yards	7-55	1-5
Sacks by - Yards	3-18	0-0
Time of Possession	30:02	29:58

W&M: Brooks 18-94 (TD), Viola 10-65, McLaurin 7-53 (TD), Holmes 6-27, Phillips 4-19 (TD), Marianacci 1-9.

VMI: Mizzer 20-68, Hollingsworth 4-37, Jackson 6-21, Maleski 1-2, Wilson 6--18.

Passing

W&M: Phillips 21-17-1 202 (TD). VMI: Wilson 27-17-2 155 (TD), Allen 3-1-0 15.

Receiving

W&M: Nicholas 7-107, Holmes 3-28 (TD), Lustig 2-8, Bratton 1-26, Marianacci 1-11, Trinkle 1-10, Taylor 1-7, Brooks 1-5.

VMI: Burden 5-42, Mizzer 3-31, Price 3-23, Gilliland 3-15, Lloyd 2-26, Ludden 1-18 (TD), Fox 1-15.

Defense

W&M: Rutter 9 (4 solo, TFL), Watson 8 (1.5 sacks), Cason 7 (5 solo, 2 INT, TD), Larkins 7 (TFL), Wheeler 5 (TFL), O'Connor 4 (1.5 TFL, sack), Cox 3 (3 solo, blocked punt) Attendance: 7.140

URI 48, #7 W&M 29

KINGSTON, RI (9/17/05) -- Rhode Island senior quarterback Jayson Davis rushed for three touchdowns and passed for two more to lead the Rams to a 48-29 upset of seventh-ranked William and Mary at Meade

Davis ran for scores of 13, 10 and 2 yards, and completed 7-of-15 pass attempts for 197 yards, including touchdown passes of 43 and 41 yards to Keith Brown and Kyle Edwards, respectively., as URI piled up 578 yards of total offense.

W&M senior place-kicker Greg Kuehn became the College's all-time leading scorer with 11 points on the afternoon, kicking field goals of 50, 35 and 31 yards added two extra points. Kuehn surpassed Steve Christie's ('90) record of 278 career points and now holds the mark with 289. Kuehn also broke the Atlantic 10 career field goals record of 50, bringing his career total to 52.

Junior running back Elijah Brooks rushed for 110 yards on 18 carries, his second 100-yard rushing game of the season. Brooks became the first Tribe back to have two 100-yard games since Delmus Coley

Sophomore quarterback Mike Potts completed 20-of-29 attempts for 208 yards and a touchdown, a 49-yard scoring play to sophomore Joe Nicholas that gave W&M a 14-0 lead in the first guarter.

	1	2	3	4	Final
William and Mary	14	6	3	6	29
Rhode Island	7	14	13	14	48

Scoring Summary

Team	Score	Time
W&M	Brooks 2 run (Kuehn kick)	11:40
W&M	Nicholas 49 pass from Potts (Kuehn kick)	5:33
URI	Brown 43 pass from Davis (Gallagher kick)	3:43
URI	Davis 13 run (Gallagher kick)	14:48
URI	Davis 10 run (Gallagher kick)	12:03
W&M	FG Kuehn 50	8:44
W&M	FG Kuehn 35	1:06
URI	Casey 21 run (kick blocked)	11:10
W&M	FG Kuehn 31	6:51
W&M	Edwards 41 pass from Davis (Gallagher kick)	5:23
URI	Davis 2 run (Gallagher kick)	10:02
URI	Poole 1 run (Gallagher kick)	3:19
W&M	Mack 31 pass from Phillips (Kuehn kick)	1:12
	W&M W&M URI URI URI W&M W&M URI W&M URI W&M URI URI	W&M Brooks 2 run (Kuehn kick) W&M Nicholas 49 pass from Potts (Kuehn kick) URI Brown 43 pass from Davis (Gallagher kick) URI Davis 13 run (Gallagher kick) URI Davis 10 run (Gallagher kick) W&M FG Kuehn 50 W&M FG Kuehn 35 URI Casey 21 run (kick blocked) W&M FG Kuehn 31 W&M Edwards 41 pass from Davis (Gallagher kick) URI Davis 2 run (Gallagher kick) URI Poole 1 run (Gallagher kick)

	W&M	URI
First Downs	21	25
Rushes - Yards	30-109	57-361
Att-Cmp-Int	38-27-0	17-8-3
Pass Yards	295	217
Total Offense	404	578
Total Plays	68	74
Fumbles - Lost	2-1	2-0
3rd Down Conv.	2-12	8-13
Penalties - Yards	3-35	1-15
Sacks by - Yards	0-0	5-31
Time of Possession	30:10	29:50

W&M: Brooks 18-110 (TD), Holmes 4-22, Phillips 3--4, Potts 5--19. URI: Casey 14-144 (TD), Davis 17-71 (3 TD), Jones 5-55, Campbell 10-47, Poole 3-38 (TD), Brown 1-5, Roberson 2-2, West 1--1.

Passing

W&M: Potts 30-21-0 211 (TD), Phillips 8-6-0 84 (TD).

URI: Davis 15-7-2 197 (2 TD), Jones 1-0-1, Giannecchini 1-1-0 20.

Receiving

W&M: Nicholas 4-76 (TD), Bratton 4-51, Taylor 4-33, Mack 3-49 (TD), Brooks 3-34, Lustig 3-20, Trinkle 4-22, Marianacci 1-6, Holmes 1-4.

URI: Poole 3-51, Brown 2-81 (TD), Edwards 1-41 (TD), Bowers 1-24, Casey 1-20.

W&M: Rutter 9 (6 solo, TFL), Miller 6, Nickell 5, Shaw 5 (5 solo, 2 INT), Wright 4 (1.5 TFL), Riley 3 (INT), Pendleton 2 (FF, Blk)

#16 W&M 56, LU 0

WILLIAMSBURG (9/24/05) -- W&M found the end zone on eight of its 10 possessions and piled up 635 vards of total offense, to Liberty's 145, and shut out the Flames 56-0 at Zable Stadium.

The Tribe held Liberty to a net of minus-6 rushing yards and posted its first shutout since blanking VMI, 34-0, in 2001.

Junior Elijah Brooks paced the W&M ground attack, which rang up 335 rushing yards, with 102 yards on 22 carries, his 100-yard game of the season Brooks scored three rushing touchdowns, all on 1-yard runs, and added another receiving score to become the first Tribe player to score four touchdowns since Dominique Thompson at Delaware in 2004.

In his third career start, sophomore quarterback Mike Potts went for 226 yards and two touchdowns on 19-for-25 passing. Redshirt freshman Jake Phillips spelled Potts in the second half and completed 3-of-3 attempts for 74 yards, including a 34-yard touchdown toss to Elliott Mack. Phillips also ran three times for 16 vards and a score.

Sophomore Joe Nicholas paced the receiving corps with 110 yards on eight catches, his second 100-vard game in three tries. Brooks finished with three catches for 43 yards, while true freshman D.J. McAulay pulled in two balls for 49 yards.

For the fourth consecutive game, redshirt freshman linebacker Josh Rutter led the defense in tackles, recording seven total stops. Junior Ryan Nickell made five total tackles, including 2.0 TFL, and added an interception. Senior defensive end Jonas Watson registered 1.5 sacks and five total stops, while redshirt freshman free safety Kevin Allen picked off his second pass of the season.

> 2 3 4 Final

0 0 0

21 7 21

0

٥

Scoring Summary Time Team W&M Brooks 1 run (Kuehn kick) 4:18 W&M Trinkle 2 pass from Potts (Kuehn kick) 2nd 12:16 Brooks 1 run (Kuehn kick) W&M 3:24 W&M Brooks 14 pass from Potts (Kuehn kick) 1:06 3rd W&M Brooks 1 run (Kuehn kick) 7:06 W&M Phillips 5 run (Kuehn kick) 9:40 W&M Mack 34 pass from Phillips (Kuehn kick) W&M C. Taylor 4 run (Kuehn kick) 1:29 W&M LU

First Downs	35	7
Rushes - Yards	64-335	22-(-6)
Att-Cmp-Int	28-22-0	25-10-2
Pass Yards	300	151
Total Offense	635	145
Total Plays	92	47
Fumbles - Lost	1-1	0-0
3rd Down Conv.	14-18	2-12
Penalties - Yards	1-10	2-10
Sacks by - Yards	4-33	0-0
Time of Possession	40:57	19:03

Rushing

Liberty

William and Mary

W&M: Brooks 22-102 (3 TD), Viola 12-85, Marianacci 2-53, Holmes 13-52, Colev 6-18, Phillips 3-16 (TD), Potts 3-7, C. Taylor 1-4 (TD).

LU: Hamilton 3-10, Otah 6-9, Smith 2--3, Terrell 4--4, Farrel 7--18.

Passing

W&M: Potts 25-19-0 226 (2 TD), Phillips 3-3-0 74 (TD).

LU: Farrel 13-7-1 126, Smith 9-2-1 21, Terrell 3-1-0 4.

Receiving

W&M: Nicholas 8-110, Brooks 3-43 (TD), McAulay 2-49, Lustig 2-19, Trinkle 2-18 (TD), Bratton 2-15, Mack 1-34 (TD), Marianacci 1-6, Holmes 1-6. LU: Terrell 3-35, Williams 2-60, Turner 2-22, Hamilton 2-8, Jackson 1-26.

W&M: Rutter 7 (TFL), Nickell 5 (2 TFL, INT), Watson 5 (1.5 sacks), Cason 3 (.5 sack), Jones 3 (1.0 sack), O'Connor 2 (1 TFL, .5 sack), Griffin 2 (1 TFL), Allen 2 (INT). Attendance: 11,741

#17 W&M 42, #1 UNH 10

WILLIAMSBURG (10/8/05) -- Senior Stephen Cason returned the game's opening kickoff 92 yards for a touchdown, and W&M never looked back in upsetting top-ranked New Hampshire, 42-10, at Zable

Junior tailback Elijah Brooks churned out 135 yards and four touchdowns on a career-high 32 carries, and the Tribe held UNH's high-scoring offensive attack scoreless in the second half to pick up W&M's first win over a No. 1 team.

Brooks scored on a 7-yard run in the first quarter, and sophomore quarterback Mike Potts found senior Josh Lustig for a 9-yard touchdown pass on the first play of the second quarter to give W&M a 21-0 lead.

UNH responded with a quick five-play, 79-yard drive that resulted in a 5-yard touchdown run by John McCoy, but Brooks answered with a 1-yard scoring run with just over two minutes remaining in the half. Wildcats' kicker Connor McCormack hit a 33-yard field goal as time expired in the opening half to cut the deficit to 28-10, but that was a close as UNH would

Brooks scored a 15-yard scamper, that was set up by junior Leonard Muldrow's punt block, in the third quarter and plowed into the end zone from four yards out with 4:26 remaining to set the final margin.

W&M caused four turnovers in the game, including two interceptions, one each by Cason and sophomore T.J. O'Neill, and three times stopped UNH on fourth down conversion attempts.

Cason paced the unit with nine total tackles, and the pick was his third this season. O'Neill finished with eight total stops, including seven solo stops to go along with his first-career interception.

New I	-tampsnire		U	10	U	0	10	
Willia	m and Mary	14 14 7 7 42						
Scorir	ng Summary							
Qtr	Team	Score						Time
1st	W&M	Cason 92 kicko	ff re	turn (K	uehn	kick)		14:32
	W&M	Brooks 7 run (F	(ueh	n kick)				5:47
2nd	W&M	Lustig 9 pass fr	om	Potts (F	(uehn	kick)		14:51
	UNH	McCoy 5 run (N	AcCc	rmack	kick)			13:25
	W&M	Brooks 1 run (F	(ueh	n kick)				2:16
	UNH	FG 33 McCorma	ack					0:00
3rd	W&M	Brooks 15 run	(Kue	hn kick	:)			3:42
4th	W&M	Brooks 4 run (F	(ueh	ın kick)				4:26

	W&M	UNH
First Downs	13	23
Rushes - Yards	44-190	30-85
Att-Cmp-Int	19-11-0	56-33-2
Pass Yards	127	324
Total Offense	317	409
Total Plays	63	86
Fumbles - Lost	2-1	2-2
3rd Down Conv.	7-16	7-17
Penalties - Yards	3-40	4-21
Sacks by - Yards	2-7	1-1
Time of Possession	31:27	28:33

W&M: Brooks 32-135 (4 TD), Holmes 4-37, Marianacci 2-11, Viola 2-6, Potts 3-3. UNH: McCoy 16-65 (TD), Brown 2-11, Ward 1-4, Santos 9-4, LeVan 1-2.

Passing

W&M: Potts 19-11-0 127 (TD)

UNH: Santos 56-33-2 324.

Receiving

W&M: Lustig 5-68 (TD), Nicholas 2-36, Trinkle 2-9, Marianacci 1-11, Holmes 1-3. UNH: LeVan 7-54, McCoy 7-45, Ball 6-116, Brown 5-40, Ward 4-17, Williams 3-45, Boyle 1-7.

Defense

W&M: Cason 9 (6 solo, INT, PBU), O'Neill 8 (7 solo, INT, PBU), Shaw 8 (5 solo, FR), Rutter 8 (TFL, FR), Nickell 8 (TFL), Page 7 (6 solo), Watson 7 (FF, sack), Wright 6

Attendance: 4,149

#11 W&M 44, NU 41 (2 OT)

BROOKLINE, MA (10/15/05) -- Redshirt freshman quarterback Jake Phillips' 8-vard touchdown run in the second overtime gave the 11th-ranked Tribe a thrilling, 44-41, victory over Northeastern at Parsons Field.

Phillips entered the game in the third quarter with the Tribe trailing 31-10 and led a furious fourthquarter comeback, throwing for 231 yards and three touchdowns on 16-for-18 passing in regulation to force overtime.

In overtime, Phillips threw a 20-yard touchdown pass to sophomore Joe Nicholas in the first extra period and ran in the game-winning score from eight yards out in the second.

Phillips finished the game 18-for-20 through the air for 256 yards and four touchdowns, both career-highs, and added 32 yards rushing on nine attempts.

Nicholas hauled in seven receptions for 105 yards, including two of Phillips' touchdown passes, and senior Josh Lustig pulled in six balls for a W&M season-high 126 yards, including the game-tying 27yard touchdown reception with 1:43 remaining.

Senior Jon Shaw paced a Tribe defese, with 11 total tackles, that did not allow a first down and forced four Northeastern punts in the fourth quarter, aiding the dramatic rally. Senior Jonas Watson added a career-high 10 total stops, including seven solos and three tackles for loss. Redshirt freshman Josh Rutter finished 10 stops to give W&M three in double-digit

	1	2	3	4	0T1	0T2	Final
William and Mary	10	0	0	21	7	6	44
Northeastern	7	3	21	0	7	3	41

	J Summary		
Qtr	Team	Score	Time
1st	NU	Murray 1 run (Kesic kick)	11:04
	W&M	Otey 3 pass from Potts (Kuehn kick)	6:51
	W&M	FG Kuehn 33	5:11
2nd	NU	FG Kesic 26	4:59
3rd	NU	Parks 70 pass from Orio (Kesic kick)	11:59
	NU	Orio 10 run (Kesic kick)	6:06
	NU	Murray 10 run (Kesic kick)	5:35
4th	W&M	Nicholas 30 pass from Phillips (Kuehn kick)	11:59
	W&M	Mack 22 pass from Phillips (Kuehn kick)	6:05
	W&M	Lustig 27 pass from Phillips (Kuehn kick)	1:43
0T 1	W&M	Nicholas 20 pass from Phillips (Kuehn kick)	
	NU	Parks 9 pass from Orio (Kesic kick)	
OT 2	NU	FG Kesic 20	
	W&M	Phillips 8 run	

	W&M	NU
First Downs	21	17
Rushes - Yards	36-103	55-218
Att-Cmp-Int	35-27-1	17-11-0
Pass Yards	359	195
Total Offense	462	413
Total Plays	71	72
Fumbles - Lost	3-1	2-1
3rd Down Conv.	6-13	4-15
Penalties - Yards	3-18	2-15
Sacks by - Yards	1-4	4-22
Time of Possession	26:49	33:11

....

Rushing

W&M: Brooks 24-89, Phillips 9-32 (TD), Holmes 1-1, Potts 2--19. NU: Murray 39-176 (2 TD), Broomfield 7-25, French 3-9, Orio 6-8 (TD).

W&M: Phillips 20-18-0 256 (4TD), Potts 15-9-1 103 (TD).

NU: Orio 17-11-0 195 (2 TD).

Receiving

W&M: Nicholas 7-105 (2TD), Lustig 6-126 (TD), Brooks 5-34, Trinkle 4-43, Mack 2-31 (TD), Holmes 1-17, Otey 1-3 (TD), Marianacci 1-0.

NU: Parks 4-146 (2 TD), Graham 2-15, Riley 1-16, Broomfield 1-9, Hopkins 1-8, Ballantyne 1-1, Murray 1-0,

Defense

W&M: Shaw 11 (8 solo, 1.5 TFL, PBU), Watson 10 (7 solo, 3.0 TFL), Rutter 10 (TFL), Nickell 6, Miller 6, Cason 6, Wheeler 3 (sack).

#12 W&M 44, TU 13

WILLIAMSBURG (10/22/05) -- W&M reeled off 28 unanswered points and held Towson's high-scoring offense scoreless in the second half to pull away for a 44-13 victory in A10 action at Zable Stadium.

The Tribe forced two second-half turnovers, including junior linebacker Ryan Nickell's 72-yard interception return for a touchdown, and recorded four sacks in the final 30 minutes in holding the Tigers to 95 total yards after intermission.

Redshirt freshman quarterback Jake Phillips guided a nearly flawless offensive performance, throwing for 202 yards and a touchdown on 16-for-21 passing, as the Tribe scored on eight of its 10 possessions. Phillips added a pair of rushing scores and finished with 39 yards on 10 attempts.

Senior kicker Greg Kuehn connected on three field goals attempts in the first half, brining his career total to 56, one shy of the W&M career record. With 14 points on the day, Kuehn extended his school scoring record to 325 career points.

Redshirt freshman tailback DeBrian Holmes gained a career-high 76 yards rushing on 13 carries, as W&M grinded out 210 yards on the ground. Sophomore Tony Viola added 24 yards on five totes and scored on a 1-yard run in the third quarter, the first touchdown of his career.

Sophomore Joe Nicholas paced the receiving corps with 83 yards on six catches, including a 13-yard scoring reception from Phillips in the first guarter. Redshirt freshman Elliott Mack had three grabs for 65 vards.

	1	2	3	4	Final
Towson	7	6	0	0	13
William and Mary	10	6	21	7	44

Qtr	Team	Score	Time
1st	W&M	Nicholas 13 pass from Phillips (Kuehn kick)	7:10
	TU	Lee 22 pass from Schaefer (Halbruner kick)	3:22
	W&M	FG Kuehn 44	0:00
2nd	TU	FG Halbruner 30	10:39
	W&M	FG Kuehn 48	6:59
	W&M	FG Kuehn 39	3:10
3rd	W&M	Viola 1 run (Kuehn kick)	8:39
	W&M	Phillips 1 run (Kuehn kick)	6:10
	W&M	Nickell 72 interception return (Kuehn kick)	1:04
4th	W&M	Phillips 4 run (Kuehn kick	5:09

	W&M	TU
First Downs	24	20
Rushes - Yards	42-210	27-62
Att-Cmp-Int	21-16-0	37-24-1
Pass Yards	202	255
Total Offense	412	317
Total Plays	63	64
Fumbles - Lost	0-0	4-1
3rd Down Conv.	3-7	6-14
Penalties - Yards	5-55	6-56
Sacks by - Yards	5-26	1-6
Time of Possession	29:54	30:06

W&M: Holmes 13-76, Phillips 10-39 (2 TD), Mack 1-29, Viola 5-24 (TD), Coley 4-23. Brooks 8-20.

TU: Williams 16-77, Lee 1-3, King 1-1, Schaefer 8-(-9), Brown 1-(-10).

W&M: Phillips 21-16-0 202 TD.

TU: Schaefer 37-24-1 255 TD.

Receivina

W&M: Nicholas 6-83 (TD), Mack 3-65, Lustig 3-9, Brooks 1-14, Bratton 1-14, Marianacci 1-13. Trinkle 1-4.

TU: Lee 8-93 (TD), Yancey 6-63, Brown 6-60, Williams 2-18, Harrison 1-13, Alexander 1-8

Defense

W&M: Rutter 7 (FR), Shaw 7 (PBU), Nickell 6 (INT, TD, 2 sacks, 2 FF, 2 PBU), O'Connor (Sack, PBU), Miller 6 (.5 TFL), Williamson 3 (sack), Watson 2 (sack).

Attendance: 8,922

VU 35, #9 W&M 21

VILLANOVA, PA (10/29/05) -- Villanova built a 28-0 lead and withstood two Tribe interception returns for touchdowns to post a 35-21 upset win over W&M at Villanova Stadium.

Wildcats' quarterback Frank Jankowski threw for 325 yards and three touchdowns, and tailback Moe Gibson rushed for a career-high 176 yards and a touchdown as Villanova piled up 540 yards of total offense, to the Tribe's 232, to snap W&M's four-game winning streak.

Junior linebacker Trevor McLaurin returned an interception 14 vards for a touchdown to cut the Tribe's deficit to 21-7 in the third quarter, his first career pick and return for a score.

Redshirt freshman Jake Phillips hooked up with senior Josh Lustig on a 37-yard scoring pass to make it 28-14 midway through the fourth, before senior James Miller stepped in front of a Jankowski pass and raced 80 yards for a touchdown with 2:05 remaining to get W&M within a score.

After a failed onside kick attempt, W&M was able to force a Villanova punt, and the Tribe regained possession at its own 3-yard line with 1:32 left, but Phillips' second pass on the drive was intercepted and returned 15 yards for a touchdown by Rodney Badger to seal the Wildcats win.

Miller's and McLaurin's touchdowns gave W&M two non-offensive touchdowns in a game for the first time since the 2003 season finale at Richmond, when the Tribe had a defensive and special teams score. It was Miller's second-career interception return for a

Lustig finished with five grabs for 92 yards, and junior tailback Elijah Brooks added 78 yards rushing on 14 attempts.

			1	2	3	4	Final	
Williar	n and Mary		0	0	7	14	21	
Villand	ova	7 7 14 7 35						
Scorin	g Summary							
Qtr	Team	Score						Time
1st	VU	Outlaw 15 pass from Jankowski (Marcoux kick)						
2nd	VU	Ridley 14 pass from Jankowski (Marcoux kick)						
3rd	VU	Dieser 23 pass from Jankowski (Marcoux kick)						
	VU	Gibson 30	run (Mar	coux k	ick)			6:03
	W&M	Tre. McLau	rin 14 IN	T retu	rn (Ku	ehn ki	ck)	0:41
4th	W&M	Lustig 37 p	ass from	Philli	ps (Ku	ehn ki	ick)	7:41
	W&M	Miller 80 INT return (Kuehn kick)						
	VU	Badger 15 INT return (Marcoux kick)						

	W&M	VU
First Downs	15	28
Rushes - Yards	25-95	43-215
Att-Cmp-Int	33-13-2	36-25-3
Pass Yards	137	325
Total Offense	232	540
Total Plays	58	79
Fumbles - Lost	1-0	1-1
3rd Down Conv.	4-14	7-14
Penalties - Yards	2-20	8-86
Sacks by - Yards	0-0	3-19
Time of Possession	24:00	36:00

W&M: Brooks 14-78, Phillips 9-17, Holmes 1-5, Marianacci 1-(-5). VU: Gibson 34-176 (TD), May 4-20, Jankowski 3-15, Outlaw 1-6.

Passing

W&M: Phillips 33-13-2 137 TD. VU: Jankowski 35-25-3 325 TD.

Receiving

W&M: Lustig 5-92 (TD), Trinke 3-24, Brooks 3-11, Nicholas 1-8, Holmes 1-2. VU: Dieser 11-182 (TD), Outlaw 7-65 (TD), Ridley 4-56 (TD), Pol 2-13, Sheery 1-9.

Defense

W&M: Miller 16 (INT. TD), Nickell 15, Rutter 12, O'Connor 6 (FF. FR), Riley 5 (TFL), Tre. McLaurin 3 (INT, TD), Griffin 2 (INT).

Attendance: 6.207

JMU 30, #16 W&M 29

WILLIAMSBURG (11/5/05) -- James Madison's Paul Wantuck kicked a 44-yard field goal with three seconds remaining to give the Dukes a 30-29 victory over 16thranked William and Mary at sold out Zable Stadium.

In the first regular season night game in the 70-year history of Zable Stadium, JMU won its third consecutive game on the Tribe's home field and snapped W&M's 10-game, regular season home winning streak.

The Dukes gained possession after a W&M punt with 1:43 remaining, and JMU quarterback Justin Rascati moved JMU 53 yards on nine plays to set up Wantuck's game-winning kick.

W&M had taken a 29-21 lead with 13:31 remaining in the game on redshirt freshman Jake Phillips' 17-yard touchdown pass to sophomore Joe Nicholas, but the Dukes trimmed the lead to 29-27 on Rascati's 14-yard run with 4:39 on the clock.

Phillips threw for 202 yards and a touchdown on 15-for-28 passing and added 57 yards rushing and a touchdown on 15 attempts.

Senior place-kicker Greg Kuehn booted three field goals (30, 26, 33) to break the W&M career record for field goals, which now stands at 59. Kuehn surpassed Steve Christie's (1986-89) previous standard

Seniors James Miller and Stephen Cason, and redshirt freshman Derek Cox each had an interception for the Tribe, which recorded three picks in a game for the second time this season. Miller paced the defense with 11 total tackles, and redshirt freshman linebacker Josh Rutter added 10.

Willia	m and Mary		3	16	3	7	30							
Scorir	ng Summary													
Qtr	Team	Score						Time						
1st	W&M	FG Kuehn	FG Kuehn 30											
	JMU	Fenner 14	Fenner 14 run (Wantuck kick)											
2nd	W&M	Holmes 14	Holmes 14 run (Kuehn kick)											
	W&M	FG Kuehn	26					9:41						
	JMU	Banks 42	run (Wa	ntuck ki	ck)			5:37						
	W&M	Phillips 1	run (rusl	n failed)				0:00						
3rd	JMU	Banks 17	run (Wa	ntuck ki	ck)			9:52						
	W&M	FG Kuehn	33					3:04						

Rascati 14 run (pass failed)

FG Wantuck 44

Nicholas 17 pass from Phillips (Kuehn kick)

	W&M	JMU
First Downs	19	24
Rushes - Yards	40-166	44-259
Att-Cmp-Int	28-15-0	28-17-3
Pass Yards	202	136
Total Offense	368	395
Total Plays	68	72
Fumbles - Lost	3-2	1-1
3rd Down Conv.	6-16	7-14
Penalties - Yards	1-10	4-55
Sacks by - Yards	0-0	2-8
Time of Possession	28:06	31:54

Rushina

4th

W&M

JMU

JMU

James Madison

W&M: Brooks 21-92, Phillips 15-57 (TD), Holmes 4-17 (TD).

JMU: Banks 24-134 (2 TD), Rascati 8-65 (TD), Fenner 8-50 (TD), Hines 4-10.

Passing

W&M: Phillips 28-15-0 202 TD. JMU: Rascati 27-17-3 136.

Receiving

W&M: Lustig 6-76, Nicholas 4-47 (TD), Mack 3-68, Bratton 2-11.

JMU: Banks 6-44, Hinds 3-34, Hawkins 3-27, Boxley 2-12, Harris 2-11, Bransford

Defense

W&M: Miller 11 (INT, TFL), Rutter 10, Cason 9 (INT), Shaw 6 (FR), Williamson 3 (TFL), O'Connor 3 (TFL), Griffin 3 (FF), Cox 1 (INT).

Attendance: 12,287

13:31

4:39

0:03

UD 22, #24 W&M 21

WILLIAMSBURG (11/12/05) -- Delaware quarterback Sonny Riccio threw a 6-yard touchdown pass to Aaron Love with 4:17 remaining, and the Blue Hens turned away two late W&M possessions to knock off the 24th-ranked Tribe, 22-21, at Zable Stadium.

Despite out-gaining UD, 393-339, and forcing eight Blue Hen punts, W&M dropped its third consecutive game and the second-straight by a single point.

The Tribe took a 21-14 lead on redshirt freshman Jake Phillips' 2-yard scoring pass to sophomore Matt Otey with 11:30 remaining in third, but UD sacked Phillips for a safety early in the fourth to pull within 21-16, before Riccio's game-winner to Love.

Phillips set career-highs in pass attempts (34), completions (24) and passing yards (289) and added a pair of 1-yard rushing scores, his seventh and eighth of the season.

Sophomore wide receiver Joe Nicholas was Phillip's top target, hauling in eight catches for 121 yards, his fourth 100-yard game of the season. Redshirt freshman Elliott Mack tallied 106 yards receiving on seven grabs to give the Tribe two receivers over the 100-yard mark in a game for the second time in 2005.

Redshirt freshman DeBrian Holmes paced the Tribe ground attack with 66 yards on eight carries and added 52 yards receiving on a career-high seven receptions. Junior tailback Elijah Brooks churned out 43 yards rushing on 12 attempts.

Redshirt freshman linebacker Josh Rutter recorded 14 total tackles to lead the defensive effort, his fifth double-digit tackle game of the season. It also marked the sixth time Rutter has led the squad in tackles.

			- 1	2	3	4	rinai							
Delaw	/are		0	14	0	8	22							
Willia	m and Mary		7	7	7	0	21							
Scorin	g Summary													
Qtr	Team	Score	Score											
1st	W&M	Phillips 1	4:16											
2nd	UD	Cuff 1 run	(Hobby	kick)				3:41						
	W&M	Phillips 1	run (Kue	hn kick)			1:33						
	UD	Cauthen 2	21 pass fr	om Rice	cio (H	bby k	(ick)	0:59						
3rd	W&M	Otey 2 pa	ss from P	hillips ((Kueh	n kick)	11:30						
4th	UD	Team safe	ety					11:35						
	UD	Love 6 pa	4:17											

	W&M	UD
First Downs	22	19
Rushes - Yards	32-104	44-160
Att-Cmp-Int	34-24-2	29-17-0
Pass Yards	289	179
Total Offense	393	339
Total Plays	66	73
Fumbles - Lost	1-0	0-0
3rd Down Conv.	3-9	8-17
Penalties - Yards	6-33	3-30
Sacks by - Yards	1-6	5-28
Time of Possession	28:20	31:40

Rushing

W&M: Holmes 8-66, Brooks 12-43, Phillips 11-3 (2TD), Mack 1-(-8). UD: Cuff 28-101 (TD), Riccio 9-32, Jones 6-28.

Passing

W&M: Phillips 34-24-2 289 TD.

UD: Riccio 29-17-0 179 2 TD.


Receiving

W&M: Nicholas 8-121, Mack 7-106, Holmes 7-52, Lustig 1-8, Otey 1-2 (TD). UD: Cuff 5-49, Love 3-28 (TD), LaForgia 2-26, Selk 2-25, Jones 2-15, Michaud 2-15, Cauthen 1-21 (TD).

Defense

W&M: Rutter 14 (5 solo, TFL), Cason 11 (7 solo), Shaw 11, Wheeler 10, Wright 6 (TFL), Griffin 3 (sack, QBH), Burrow (Blocked punt).


Attendance: 8709



Sophomore Brandon Burrow blocks a Delaware punt Saturday in the third quarter. It was the Tribe's third punt block of the season, the most recorded under head coach Jimmye Laycock.



Sophomore OT Brad Stewart has started every game this season at right tackle.



Sophomore LB T.J. O'Neill breaks up a pass Saturday vs. Delaware. O'Neill has 46 tackles, an interception and three PBUs on the year.

QUARTERBACK CLUB PLAYERS OF THE WEEK

For the Week of: Nov. 14 - Delaware Game

OFFENSE



DEBRIAN HOLMES, RF, RB

Holmes rushed for 66 yards on just eight carries (8.2 yds/att.) ... Added seven catches for 52 yards, both career-highs ... Returned two kickoffs for a total of 36 yards, including a long of 22.

DEFENSE



JOSH RUTTER, RF, LB

Rutter recorded his fifth double-digit tackle game of the season with 14 total stops ... Made five solo stops, including a solo behind the line of scrimmage ... Marked sixth time this season Rutter led team in tackles.

SPECIAL TEAMS



BRANDON BURROW, SO, DB

Burrow blocked a third-quarter Delaware punt, the first of his career ... Tribe's third punt block of the season.

Previous Winners:

<u>Marshall - Sept. 1</u> Elijah Brooks, JR, RB 28 car., career-high 149 rush yards, 3 rec., 27 yards, TD

<u>VMI - Sept. 10</u> Pat Mulloy, SR, OL Tribe offense 469 total yards, 267 rushing.

<u>URI - Sept. 17</u> Elijah Brooks, JR, RB 18 car., 110 yards, TD, 3 rec., 34 yards

<u>Liberty - Sept. 24</u> Matt Trinkle, JR, TE 2 rec., 18 yards, TD

New Hampshire - Oct. 8 Elijah Brooks, JR, RB Career-high 32 carries, 135 yards, 4TD

Northeastern - Oct. 15 Jake Phillips, RF, QB 18-20-0, 256 yards, 4 TD, 9 rush, 32 yards, TD

Towson - Oct. 22 Cody Morris, JR, OL Tribe offense 413 total yards, 211 rushing

<u>Villanova - Oct. 29</u> Josh Lustig, SR, WR 5 receptions, 92 yards, TD

<u>James Madison - Nov. 5</u> Cody Morris, JR, OL Tribe offense 368 total yards, 166 rushing

<u>Delaware - Nov. 12</u> DeBrian Holmes, RF, RB 8 car., 66 yards; 7 rec., 52 yards, both career-highs

Previous Winners:

Marshall - Sept. 1 Richard Riley, SR, DB

<u>VMI - Sept. 10</u> Stephen Cason, SR, DB 2 INT, 57-yard INT for TD, 7 total tackles, 5 solos

<u>URI - Sept. 17</u> Jon Shaw, SR, SS 5 solo tackles, 2 interceptions

<u>Liberty - Sept. 24</u> Ryan Nickell, JR, LB 5 TT, 3 solo, 2.0 TFL, INT - 28 yards

New Hampshire - Oct. 8
Stephen Cason, SR, DB
9 TT, 6 solo, INT, PBU, 92-yard kickoff return for TD

Northeastern - Oct. 15 Jon Shaw, SR, SS 11 total tackles, 8 solo, 1.5 TFL, PBU

Towson - Oct. 22 Ryan Nickell, JR, LB 6 TT, 72-yard INT for TD, 2 sacks, 2 FF, 2 PBU

<u>Villanova - Oct. 20</u> James Miller, SR, FS 16 TT, 80-yard INT for TD

<u>James Madison - Nov. 5</u> James Miller, SR, FS 11 TT, 6 solo, TFL, INT, PBU

<u>Delaware - Nov. 12</u> Josh Rutter, RF, LB 14 TT, 5 solo, TFL

Previous Winners:

Marshall - Spet. 1 Josh Rutter, RF, LB 16TT, 4 solo

VMI - Sept. 10 Derek Cox, RF, DB Blocked punt, 3 solo tackles, PBU

<u>URI - Sept. 17</u> Blair Pritchard, JR, P 6 punts, 230 yards, 38.3 AVG, 47 long, 1 inside 20

<u>Liberty - Sept. 24</u> Zach Stout, JR, DB 1 TT

New Hampshire - Oct. 8 Blair Pritchard, JR, P 6 punts, 256 yards, 42.7 AVG, 64 long, 3 inside 20

Northeastern - Oct. 15 David Page, SO, DB 1 solo tackle, Forced Fumble

Towson - Oct. 22 Greg Kuehn, SR, PK 3-3 FG (44, 48, 39), 5-5 PAT

<u>Villanova - Oct. 29</u> Blair Pritchard, JR, P

7 punts for 285 yards, 40.7 AVG, 47 long, 4 inside 20

<u>James Madison - Nov. 5</u> Greg Kuehn, SR, PK 3-3 FG (30, 26, 33), Broke W&M career field goals record

<u>Delaware - Nov. 12</u> Brandon Burrow, SO, DB Blocked punt

2005 William and Mary Football William and Mary Overall Team Statistics (as of Nov 12, 2005) All games

TEAM STATISTICS	WM	OPP
SCORING	. 351	242
Points Per Game	. 35.1	24.2
FIRST DOWNS	. 216	204
Rushing	. 104	81
Passing		
Penalty		11
RUSHING YARDAGE		
Yards gained rushing		
Yards lost rushing		
Rushing Attempts		
Average Per Rush		
Average Per Game		
TDs Rushing		16
PASSING YARDAGE		
Att-Comp-Int		
Average Per Pass		
Average Per Catch		
Average Per Game		
TDs Passing		3826
TOTAL OFFENSE		704
Total Plays		
Average Per Game		382.6
KICK RETURNS: #-YARDS		
PUNT RETURNS: #-YARDS		
INT RETURNS: #-YARDS		
KICK RETURN AVERAGE		_
PUNT RETURN AVERAGE		
INT RETURN AVERAGE		6.1
FUMBLES-LOST		
PENALTIES-YARDS		_
Average Per Game		
PUNTS-YARDS		
Average Per Punt		
Net punt average		
TIME OF POSSESSION/GAME		
3RD-DOWN CONVERSIONS	. 56/128	59/141
3rd-Down Pct	. 44%	42%
4TH-DOWN CONVERSIONS	. 8/11	8/17
4th-Down Pct	. 73%	47%
SACKS BY-YARDS	. 17-102	23-126
MISC YARDS	. 0	80
TOUCHDOWNS SCORED	. 45	32
FIELD GOALS-ATTEMPTS	. 13-21	7-9
PAT-ATTEMPTS	. 42-43	27-29
ATTENDANCE	. 45808	43870
Games/Avg Per Game		5/8774
Neutral Site Games	•	0/0
SCORE BY QUARTERS 1st 2nd	d 3rd 4th 0	Total
SCORE BI QUARIERS ISC ZIN		- 10tai
William and Mary 75 9	76 97 3	13 - 351
Opponents 45 83		10 - 242
= =		

2005 William and Mary Football William and Mary Overall Individual Statistics (as of Nov 12, 2005) All games

RUSHING			Gain	Loss	Net	Avg	TD	Long	Avg	'G	PUNT RETURNS		Yds	Avg	TD	Loi
Elijah Brooks	10	197	940	28	912	4.6	9	28	91	2	Josh Lustig	16	108	6.8	0	
DeBrian Holmes	10	54	309	6	303	5.6	1	27	30	.3	Leonard Muldrow	1	32	32.0	0	
Jacob Phillips	9	65	270	85	185	2.8	8	17	20	6	Brandon Burrow	1	30	30.0	0	
Tony Viola	10	30	187	4	183	6.1	1	26	18	3	Total	18	170	9.4	0	2
Joe Marianacci	9	6	77	9	68	11.3	0	29	7	6	Opponents	16	128	8.0	0	:
Trevor McLaurin	10	9	64	0	64	7.1	1	17	6	4						
Delmus Coley	2	10	41	0	41	4.1	0	10	20	. 5	INTERCEPTIONS	No.	Yds	Avg	TD	Loi
Elliott Mack	9	2	29	8	21	10.5	0	29	2	. 3						
Chris.Taylor	9	1	4	0	4	4.0	1	4	0	4	Stephen Cason	4	82	20.5	1	!
Matt Otey	9	0	0	0	0	0.0	1	0	0	0	Kevin Allen	2	23	11.5	0	2
D.J. McAulay	8	1	0	4	-4	-4.0	0	0	-0	5	Ryan Nickell	2	100	50.0	1	7
TEAM	4	4	0	5	-5	-1.2	0	0	-1.	2	James Miller	2	80	40.0	1	8
Mike Potts	6	17	15	53	-38	-2.2	0	3	-6	3	Jonathan Shaw	2	12	6.0	0	1
Total	. 10	396	1936	202	1734	4.4	22	29	173	4	Richard Riley	1	-5	-5.0	0	
Opponents	. 10	389	1747	186	1561	4.0	16	42	156	1	Jerome Griffin	1	0	0.0	0	
											Derek Cox	1	19	19.0	0	1
PASSING	GP	Ef	Eic A	tt-Cmp	-Int	Pct	Yd	s TD	Lng	Avg/G	TJ O'Neill	1	0	0.0	0	
											Trevor McLaurin	1	14	14.0	1	1
Jacob Phillips	9	153	.25	173-11	4-5	65.9	148	6 11	47	165.1	Total	17	325	19.1	4	8
Mike Potts	6	138	.57	119-76	-2	63.9	83	1 7	49	138.5	Opponents	7	43	6.1	1	2
Total	. 10	147	.27	292-19	0-7	65.1	231	7 18	49	231.7						
Opponents	. 10	124	.27 3	15-189	-17	60.0	226	5 14	70	226.5	KICK RETURNS	No.	Yds	Avg	TD	Loi
								_								
RECEIVING		No.	Yds	Avg	TD	Long	Avg/	3			Stephen Cason	19	439	23.1		9
								-			DeBrian Holmes	6	119	19.8	0	2
Joe Nicholas	9	47		14.7		49					Tony Viola	5	44	8.8	0	1
Josh Lustig	10	37				45	47.				Michael Pigram	3	30	10.0	0	1
Matt Trinkle	10	20	142			20	14.				James Miller	2	63	31.5	0	3
Elliott Mack	9	19	353			47					Josh Lustig	2	49	24.5	0	3
Elijah Brooks	10	19				27					Matt Trinkle	1	6	6.0	0	
DeBrian Holmes	10	15	112			19	11.				Adam Bratton	1	4	4.0	0	
Adam Bratton	9	13				34	20.				Matt Otey	1	0	0.0		
Joe Marianacci	9	8	74			18	8.				Graham Falbo	1	0	0.0		
John Taylor	6	7				18	8.				Total	41	754	18.4		9
D.J. McAulay	8	2				39	6.				Opponents	52	1052	20.2	0	
Matt Otey	9	2	_			3	0.									
Tony Viola	10	1				18	1.				FUMBLE RETURNS	No.		Avg		
Total	. 10	190	2317	12.2	18	49	231.	7								
Opponents	. 10	189	2265	12.0	14	70	226.	5			Total	0	0	0.0	0	
											Opponents	3	80	26.7	1	7

2005 William and Mary Football William and Mary Overall Individual Statistics (as of Nov 12, 2005) All games

				- PAT	's													
SCORING									Points	TOTAL OFFENSE		lays F				Avg	/G	
Greg Kuehn			42-43						81	Jacob Phillips			185 1			185	.7	
Elijah Brooks	11	0-0	0-0	0-0	0	0-0	0	0	66	Elijah Brooks	10	197	912	0	912	91	. 2	
Jacob Phillips	8	0-0	0-0	0-1	0	0-0	0	0	48	Mike Potts	6	136	-38	831	793	132	. 2	
Joe Nicholas	5	0-0	0-0	0-0	0	0-0	0	0	30	DeBrian Holmes	10	54	303	0	303	30	. 3	
Josh Lustig	3	0-0	0-0	0-0	0	0-0	0	0	18	Tony Viola	10	30	183	0	183	18	. 3	
Elliott Mack	3	0-0	0-0	0-0	0	0-0	0	0	18	Joe Marianacci	9	6	68	0	68	7	.6	
Matt Otey	3	0-0	0-0	0-0	0	0-0	0	0	18	Trevor McLaurin	10	9	64	0	64	6	. 4	
DeBrian Holmes	2	0-0	0-0	0-0	0	0-0	0	0	12	Delmus Coley	2	10	41	0	41	20	.5	
Tony Viola	2	0-0	0-0	0-0	0	0-0	0	0	12	Elliott Mack	9	2	21	0	21	2	. 3	
Stephen Cason	2	0-0	0-0	0-0	0	0-0	0	0	12	Chris.Taylor	9	1	4	0	4	0	. 4	
Trevor McLaurin	2	0-0	0-0	0-0	0	0-0	0	0	12	D.J. McAulay	8	1	-4	0	-4	-0	.5	
James Miller	1	0-0	0-0	0-0	0	0-0	0	0	6	TEAM	4	4	-5	0	-5	-1	. 2	
Matt Trinkle	1	0-0	0-0	0-0	0	0-0	0	0	6	Total	10	688 1	L734 2	2317	4051	405	.1	
Ryan Nickell	1	0-0	0-0	0-0	0	0-0	0	0	6	Opponents	10	704 1	L561 2	2265	3826	382	.6	
Chris.Taylor	1	0-0	0-0	0-0	0	0-0	0	0	6									
Total	45	13-21	42-43	0-1	0	0-0	0	0	351									
Opponents	32	7-9	27-29	0-0	0	0-3	0	1	242									
										PUNTING	No.	Yds	Avç	, Lon	g TB	FC	120	Blkd
FIELD GOALS	FGM-	-FGA	Pct 01-	19 20	-29	30-39	40-	49 5	0-99 Lg Blk									
										Blair Pritchard	37	1464	39.6	6	4 2	5	12	0
Greg Kuehn	13-	-21 6	1.9 0-	-0 2	2-4	7-12	3-	4	1-1 51 1	Corey Davis	2	64	32.0) 3	8 0	0	0	0
										Total	39	1528	39.2	2 6	4 2	5	12	0
FG SEQUENCE			iam and	_			ONEN			Opponents	51	1772	34.7	6	0 2	14	14	3
Marshall		(47)				(28	,52			KICKOFFS	No.	Yds	zA s	g T	в ов			
VMI		(26)	,(39)			-												
Rhode Island		(51)	,(35),(31)		-				Greg Kuehn	64	3709	58.	. 0	8 5			
Liberty		39				-				Total	64	3709	58.	. 0	8 5			
New Hampshire		28				(33)			Opponents	46	2483	54.	0	4 2			
Northeastern		(33)	,36			(26),31	,(20)									
Towson		(44)	,(48),(39)		(30),(2	6)										
Villanova		39,3	9			-												
James Madison		(30)	,(26),((33)		(44)											

Numbers in (parentheses) indicate field goal was made.

27,35,46

DELAWARE

2005 William and Mary Football William and Mary Overall Individual Statistics (as of Nov 12, 2005) All games

ALL PURPOSE	G	Rush	Rec	PR	KOR	IR	Tot	Avg/G
Elijah Brooks	10	912	168	0	0	0	1080	108.0
Joe Nicholas	9	0	693	0	0	0	693	77.0
Josh Lustig	10	0	470	108	49	0	627	62.7
DeBrian Holmes	10	303	112	0	119	0	534	53.4
Stephen Cason	10	0	0	0	439	82	521	52.1
Elliott Mack	9	21	353	0	0	0	374	41.6
Tony Viola	10	183	18	0	44	0	245	24.5
Adam Bratton	9	0	181	0	4	0	185	20.6
Jacob Phillips	9	185	0	0	0	0	185	20.6
Matt Trinkle	10	0	142	0	6	0	148	14.8
James Miller	10	0	0	0	63	80	143	14.3
Joe Marianacci	9	68	74	0	0	0	142	15.8
Ryan Nickell	10	0	0	0	0	100	100	10.0
Trevor McLaurin	10	64	0	0	0	14	78	7.8
John Taylor	6	0	52	0	0	0	52	8.7
D.J. McAulay	8	-4	49	0	0	0	45	5.6
Delmus Coley	2	41	0	0	0	0	41	20.5
Leonard Muldrow	6	0	0	32	0	0	32	5.3
Brandon Burrow	10	0	0	30	0	0	30	3.0
Michael Pigram	10	0	0	0	30	0	30	3.0
Kevin Allen	10	0	0	0	0	23	23	2.3
Derek Cox	9	0	0	0	0	19	19	2.1
Jonathan Shaw	10	0	0	0	0	12	12	1.2
Matt Otey	9	0	5	0	0	0	5	0.6
Chris.Taylor	9	4	0	0	0	0	4	0.4
Richard Riley	10	0	0	0	0	-5	-5	-0.5
TEAM	4	-5	0	0	0	0	-5	-1.2
Mike Potts	6	-38	0	0	0	0	-38	-6.3
Total	10	1734	2317	170	754	325	5300	530.0
Opponents	10	1561	2265	128	1052	43	5049	504.9

2005 William and Mary Football William and Mary Overall Defensive Statistics (as of Nov 12, 2005) All games

			1	ackles		-Sacks-	Pass	Def-		-Fumble	es-	Blkd	
DEFENSIVE LEADERS	GP			Total			int-Yds						Saf
44 Josh Rutter	10	42	60	102	6.5-6	•	•	1	•	2-0	•	•	•
35 Jonathan Shaw	10	35	39	74	3.5-10	•	2-12	4	•	2-0	•	•	•
55 Ryan Nickell	10	31	34	65	5.5-20	2.0-11	2-100	2	•	1-0	2	•	•
21 James Miller	10	26	36	62	2.5-2	•	2-80	4	•	•	•		•
22 Stephen Cason	10	34	26	60	1.5-9	0.5-8	4-82	4	•	•	•		•
93 Jonas Watson	10	17	30	47	10.0-42	6.0-36			1	•	2		•
39 TJ O'Neill	10	19	27	46	0.5-1	•	1-0	3		•	•		•
94 Josh Wright	10	19	22	41	5.0-22	1.0-7	•	1	2	•	•		•
97 Adam O'Connor	10	12	19	31	5.5-26	2.5-18	•	1	3	1-0	2		•
77 Bri.Williamson	10	11	18	29	3.5-11	1.0-9	•	1					
58 Larry Pendleton	10	5	23	28	•	•	•				2	1	
8 Alan Wheeling	10	17	10	27	•	•	•						
34 Thad Wheeler	7	6	18	24	1.5-5	1.0-4							
13 David Page	10	14	4	18		•					1		
23 Trevor McLaurin	10	9	8	17	0.5-1	•	1-14						
24 Richard Riley	10	9	7	16	1.0-3	•	15	2					
95 Jerome Griffin	10	3	11	14	2.0-7	1.5-7	1-0	3	2		1		
48 Michael Pigram	10	7	7	14		•				1-0			
37 Derek Cox	9	9	4	13			1-19	1			1	1	
36 Kevin Allen	10	7	5	12		-	2-23	1			-	_	
6 Brandon Burrow	10	4	6	10		-		_				1	
69 Will. Turner	10	5	4	9		_						_	
57 Brian Neely	9	2	6	8		_			·				•
99 Josh Larkins	4	1	6	7	0.5-1	_			·				•
29 Zachary Stout	9	3	3	6		_			·				•
74 Brandon Pugh	4		5	5	0.5-1	0.5-1	Ī	·	·		·		
50 Todd Reyher	9	:	5	5	0.5 ±	0.5 ±	•	2	•	•	•	•	•
47 D.J. McAulay	8	1	3	4	•	•	•	-	•	•	•	•	•
4 Leonard Muldrow	6	2	2	4	•	•	•	•	•	•	•	1	•
25 Greg Kuehn	10	2	1	3	•	•	•	•	•	•	•	_	•
92 Ryan Jones	1		3	3	1.0-1	1.0-1	•	•	•	•	•	•	•
85 Matt Trinkle	10	2	1	3	1.0 1	1.0 1	•	•	•	•	•	•	•
11 John Taylor	-6	1	1	2	•	•	•	•	•	•	•	•	•
83 Jordan Troester	9	1	_	1	•	•	•	•	•	•	•	•	•
9 Elijah Brooks	10	1	•	1	•	•	•	•	•	•	•	•	•
33 Josh Lustig	10	1	•	1	•	•	•	•	•	•	•	•	•
91 Blair Pritchard	8	1	•	1	•	•	•	•	•	•	•	•	•
	9	1	•	1	•	•	•	•	•	•	•	•	•
2 Elliott Mack	_	_	4 E 4		F1 160	17 100	17 205	•	٠	7.0	11	•	•
Total	10	360	454	814	51-168	17-102	17-325	30	8	7-0	11	4	•
Opponents	10	392	366	758	51-197	23-126	7-43	33	11	9-80	12	1	1