7 Conference Titles • 12 Postseason Appearances • 7 NCAA Playoff Berths • 512 Victories • 66 All-Americans



Game Day Information

WILLIAM AND MARY "TRIBE" (0-1, 0-1 CAA) at VMI "KEYDETS" (1-0, 0-0 BIG SOUTH) Kickoff: 1 p.m., Saturday, Sept. 8, 2007

Site: Alumni Memorial Field at Foster Stadium (10,000, natural grass)

Radio: 12:30 p.m. - The Tribe Football Radio Network will broadcast today's game across the Commonwealth of Virginia. The veteran broadcast duo of Jay Colley (play-by-play) and Bob Sheeran (color) will call the action. The broadcast can also be heard live online at www.TribeAthletics.com. For a complete listing of the Tribe Football Radio Network, see the next page.

All-Time Series: W&M leads, 49-33-2. The series is tied in Lexington, 16-16-1. **Last Meeting**: W&M won, 38-6, last year in Williamsburg on Sept. 23.

First and 10

The Tribe travels to historic Lexington, Va. on Saturday to face the Virginia Military Institute in a 1 p.m. kickoff. Saturday's game will mark the 85th meeting in the rivalry, as the two schools have met at least once in each of the last 63 seasons. The Tribe has won 21 consecutive games in the series and holds a 49-33-2 all-time edge over the Keydets. W&M is looking to bounce back from a 49-31 season-opening loss to Delaware on Thursday, while VMI opened its season on Saturday with a 20-0 victory over Division II Lock Haven. The Keydets' win snapped a 10-game losing streak, which occurred over the final 10 games of 2006. Saturday's game marks the first of two-straight against Big South opponents, as the Tribe will host Liberty on Sept. 15. W&M is 7-0 all-time against the Big South. Tribe quarterback Jake Phillips will look to build on his record-setting performance against Delaware, as the junior signal-caller set school single-game records for passing yards (433) and total offense (462). VMI counters with a running option attack that piled up 397 yards on the ground against Lock Haven. VMI linebacker Joe Taylor, the Big South Defensive Player of the Week, collected 12 tackles in helping the Keydets post the shutout victory.

2007 Tribe's Schedule

| Date | Opponent | Score/Tim |
|----------|-----------------------|-----------|
| Aug. 30 | #19 DELAWARE* | L/49-3 |
| Sept. 8 | at VMI | 1 p.n |
| Sept. 15 | LIBERTY | 7 p.r |
| Sept. 22 | at Virginia Tech | 1:30 p.r |
| Sept. 29 | TOWSON* | 1 p.r |
| 0ct. 6 | at Villanova* | 6 p.r |
| 0ct. 13 | at Maine* | 3 p.r |
| 0ct. 27 | MASSACHUSETTS* | 1 p.r |
| Nov. 3 | at Hofstra* | 1 p.r |
| Nov. 10 | JAMES MADISON* | 7 p.r |
| Nov. 17 | at Richmond* | Noc |
| *CAA Foo | tball conference game | |
| | | |

2007 Keydets' Schedule

| /Time | Date | Opponent | Score/Time |
|--------|-----------|----------------------|------------|
| 49-31 | Sept. 1 | LOCK HAVEN | W/20-0 |
| l p.m. | Sept. 8 | WILLIAM AND MARY | 1 p.m. |
| 7 p.m. | Sept. 15 | at James Madison | 6 p.m. |
| 0 p.m. | Sept. 22 | at Lehigh | 1 p.m. |
| 1 p.m. | Sept. 29 | at Robert Morris | 1 p.m. |
| 6 p.m. | 0ct. 13 | PRESBYTERIAN | 1 p.m. |
| 3 p.m. | 0ct. 20 | GARDNER-WEBB* | 1 p.m. |
| 1 p.m. | 0ct. 27 | at Coastal Carolina* | 7 p.m. |
| 1 p.m. | Nov. 3 | CHARLESTON SOUTHERN* | 1 p.m. |
| 7 p.m. | Nov. 10 | at Liberty* | 1 p.m. |
| Noon | Nov. 17 | THE CITADEL | Noon |
| | *Big Sout | h conference game | |
| | | | |

The Coaches

| Літтуе Laycock | |
|-------------------|-------------------------|
| Alma Mater, Year: | William and Mary, 1970 |
| W&M Record: | 178-128-2 (28th season) |
| Career Record: | Same |
| Career vs. VMI | 24-3 |

Jim Reid Alma Mater, Year: VMI Record: Career Record: Career vs. W&M:

Maine, 1973 2-10 (Second season) 86-92-3 (17th Season) 3-8 RYAN JONES #92, SENIOR, DEFENSIVE TACKLE

Senior defensive tackle Ryan Jones is this week's featured player: "In The Spotlight". (Page 10)

Table of Contents

| Media Information | 2 |
|--|--|
| W&M Football Radio Network | 2 |
| W&M Sports Information Staff | 2 |
| Projected Depth Charts | 3 |
| Tale of the Tape | |
| This Week's Opponent: VMI | 4 |
| W&M Football Quick Facts | 4 |
| W&M Football Game Notes | 5 |
| The Tribe in 2007 | 5 |
| Scouting the 2007 Opponents | |
| CAA Football Information | 6 |
| National Rankings | |
| Tribe Football Record Watch | 8 |
| Tribe Football Quick Hitters | 8 |
| Head Coach Jimmye Laycock | |
| In The Spotlight: Ryan Jones | 10 |
| | |
| W&M Football Rosters1 | 1-12 |
| W&M Football Rosters1 Game-by-Game Starters | I-12 13 |
| W&M Football Rosters1 Game-by-Game Starters Tribe in the Red Zone | I-12 13 13 |
| W&M Football Rosters1 Game-by-Game Starters Tribe in the Red Zone W&M Single-Game Highs | I-12 13 13 14 |
| W&M Football Rosters17 Game-by-Game Starters Tribe in the Red Zone W&M Single-Game Highs Opponent Single-Game Highs | I-12 13 13 14 15 |
| W&M Football Rosters1 Game-by-Game Starters Tribe in the Red Zone W&M Single-Game Highs Opponent Single-Game Highs Long Plays of the Season | I-12 13 13 14 15 15 |
| W&M Football Rosters | I-12 13 13 14 15 15 16 |
| W&M Football Rosters | I-12 13 13 14 15 15 16 17 |
| W&M Football Rosters | I-12 13 13 14 15 15 16 17 18 |
| W&M Football Rosters | I-12 13 14 15 15 16 17 18 19 |
| W&M Football Rosters | I-12 13 13 14 15 15 15 15 16 17 18 19 20 |
| W&M Football Rosters | I-12 13 13 14 15 15 15 15 16 17 18 19 20 21 |



Game 2 • William and Mary at VMI • Sept. 8, 2007 • 1 p.m. • Foster Stadium

Media Information

W&M Media Relations Staff Pete Clawson (Primary Football Contact) Assistant A.D., Media Relations (0) 757-221-3369 (E) pmclaw@wm.edu

Mark Hoskins (Secondary Football Contact) Assistant to the Director (0) 757-221-3344 (E) mjhosk@wm.edu

Kris Sears (Associate SID) (0) 757-221-3368 (E) kasear@wm.edu

Rob Turner (Associate SID) (0) 757-221-3370 (E) rrturn@wm.edu

Jake Skipper (Intern) (0) 757-221-3344 (E) jcskip@wm.edu

Zable Stadium Press Box Phone: 757-221-3414 Sports Information Fax: 757-221-3412 Web Site: www.TribeAthletics.com Mailing Address: 751 Ukrop Way

Williamsburg, VA 23185

Weekly CAA Football Coaches Call

Every Monday from Aug.27-Nov. 19, the CAA Football coaches will holds a teleconference for the media from 10:00-12:10pm (eastern time). Each coach will have a 10-minute slot to discuss his team and answer questions from the media. Members of the media are strongly encouraged to participate in the questioning. For the access number and password contact Scott Meyer in the CAA office at (804) 754-1616, x20.

- 10:00 CAA Football update
- 10:10 Dave Clawson, Richmond
- 10:20 Jimmye Laycock, William & Mary
- 10:30 Andy Talley, Villanova
- 10:40 Rocky Hager, Northeastern
- 10:50 Mickey Matthews, James Madison
- 11:00 Jack Cosgrove, Maine
- 11:10 Don Brown, Massachusetts
- 11:20 Tim Stowers, Rhode Island
- 11:30 K.C. Keeler, Delaware
- 11:40 Sean McDonnell, New Hampshire
- 11:50 Dave Cohen, Hofstra
- 12:00 Gordy Combs, Towson

A-10 Press Box Phone Numbers

| Delaware | 302-831-6199/302-831-2186 |
|------------------|---------------------------|
| Hofstra | 516-463-5247 |
| James Madison | 540-568-6521 |
| Maine | 207-581-1049 |
| Massachusetts | 413-545-3550 |
| New Hampshire | 603-862-2585 |
| Northeastern | 617-566-5956 |
| Rhode Island | 401-874-4616 |
| Richmond | 804-355-6110 |
| Towson | 410-704-3102 |
| Villanova | 610-519-5290 |
| William and Mary | 757-221-3414 |

Interviews

All requests for interviews must be directed through the Sports Information Office. Players are available Monday morning until noon Thursday. Please call either Pete Clawson, or Mark Hoskins, with interview requests.

Weekly Press Conference

A press conference with head coach Jimmye Laycock will be held every Tuesday at noon at the Hospitality House in Williamsburg. Lunch is served around noon, followed by opening remarks and a question and answer session with Coach Laycock. Interviews with selected players will follow the luncheon. Please confirm your attendance with Pete Clawson in the Sports Information Office at least 24 hours in advance.

Game Credentials

Please make all press and photo requests at least one week in advance. Tickets and parking passes can be mailed with one week's notice. If not, tickets can be picked up, with proper credentials, at the Will Call Window at Zable Stadium on the morning of the game. **PARKING PASSES CANNOT BE LEFT AT WILL CALL**

Press Parking

Parking for members of the working press is available just southeast of Zable Stadium in front of the University Center. Parking is limited and media members are encouraged to arrive early.

Photographers

Please observe the NCAA rules, which prohibit photographers between the 25 yard lines.

Press Box Services

Located atop the East grandstand of Zable Stadium at Cary field, the press box officially opens two hours prior to kickoff. Pregame notes, flip cards and programs will be available prior to the start. Complete halftime statistics, as well as final team and individual statistics, are available immediately following the game.

Radio

Visiting radio lines may be rented through the Sports Information Office at a cost of \$75 per line. The radio booth for the visiting team is located at the south end of the press box on the lower level. Radio stations should make arrangements with the Sports Information Office at least a month in advance. Requests for the line will be honored on a first-come, first-served basis.

Visiting Film Crews

Space will be allotted in the West Press Box for film and video crews of visiting teams' coaches' shows. We will provide two spots per team.

Post-Game Procedures

Head coach Jimmye Laycock and the visiting coach will be available about 10 minutes after the game in an interview area located directly below the press box. Individual W&M players' names should be given to Pete Clawson during the fourth quarter and they will be made available in the interview room.

The William and Mary Football Radio Network

The W&M Athletics Department is in its second year of a partnership for the Tribe Radio Network with local stations, 92.3 FM "The Tide" and 107.9 FM "WBACH", as the network's Co-Flagships.

"We are extremely excited to be teaming up with Tribe Athletics," said Tom Davis, the President of Davis Media LLC." We look forward to enhancing the broadcasts and broadening the reach of the games to the many fans throughout Tidewater Virginia."

The partnership provides the College with solid coverage of the peninsula, as the station's combined footprint reaches from eastern areas of Richmond to the western parts of Norfolk. Tribe fans in Richmond will also be able to catch the action on 1450AM WCLM, which returns for its third season as an affiliate. Also, as usual, long-standing network member WBRG, AM 1050 of Lynchburg is back to carry all the action for 2007.

In addition to the radio coverage, all broadcasts can be heard live on the web at www.TribeAthletics.com, free of charge.

The College's long-standing broadcast team of team of Jay Colley and Bob Sheeran remain in place to deliver all the action of Tribe football over the airwaves.

| iates |
|-------|
| g |
| g |
| |
| |
| |



Offensive Depth Chart: VMI Game

| | | o bopin onaria | | | | |
|------|-----|--------------------|------|------|-----|--|
| Pos. | No. | Name | Elg. | Ht. | Wt. | Notes |
| WR | 2 | Elliott Mack | JR | 6-0 | 200 | Had four catches for 53 yards vs. Delaware |
| | 16 | RJ Archer | SO | 6-2 | 222 | Recorded five grabs for 58 yards vs. Delaware |
| LT | 67 | Brent Cochran | SR | 6-5 | 306 | Two-year returning starter with 21-straight starts |
| | 63 | Keith Hill | RF | 6-4 | 312 | Redshirted last season and a member of scout team |
| LG | 79 | Michael Grant | JR | 6-5 | 287 | Made first career start at guard against Delaware |
| | 72 | Justin Oliver | SR | 6-4 | 286 | Started 11 games at guard last season after missing all of '05 |
| С | 53 | Luke Hiteshew | JR | 6-1 | 290 | Started first career game at center against Delaware |
| | 75 | Eric O'Brien | JR | 6-1 | 262 | Moved to offensive line from defensive line during '06 spring practice |
| RG | 56 | C.J. Muse | SO | 6-4 | 310 | Made first-career start at right guard at Delaware last year |
| | 51 | Tim Kelley | SR | 6-2 | 300 | Reserve center last season with action in three games |
| RT | 71 | Brad Stewart | SR | 6-3 | 300 | Started every game over the last two seasons at tackle |
| | 77 | Jake Marcey | FR | 6-4 | 280 | True freshman member of the travel squad |
| TE | 86 | Drew Atchison | SR | 6-7 | 250 | Career-high 139 yards receiving and a touchdown against Delaware |
| | 98 | Rob Varno | SO | 6-5 | 225 | Mainly saw special teams action in '06 |
| WR | 81 | Cameron Dohse | RF | 6-0 | 186 | Saw first career action vs. Delaware, will make first start @ VMI |
| | 15 | Chase Hill | RF | 6-2 | 195 | Converted from QB in spring |
| QB | 11 | Jake Phillips | JR | 6-3 | 219 | Set school record with 433 yards passing against Delaware |
| | 10 | Mike Potts | SR | 6-4 | 226 | Completed 57.4% of attempts in '06 with 10 touchdown passes |
| ТΒ | 8 | DeBrian Holmes | JR | 5-9 | 195 | Led the Tribe with 53 yards rushing in loss to Delaware |
| | 25 | Courtland Marriner | RF | 5-9 | 180 | Redshirted in '06 and scout team running back |
| FB | 45 | Graham Falbo | SR | 6-0 | 235 | Saw first game action since 2005 season vs. Delaware |
| | 46 | Matt Otey | SR | 5-11 | 230 | Tallied a 10-yard reception in the loss to Delaware |
| | | | | | | , , |

-)

Defensive Depth Chart: VMI Game

| | | o bopai onai a | | uuiiio | , | |
|------|-----|-------------------|------|--------|-----|--|
| Pos. | No. | Name | Elg. | Ht. | Wt. | Notes |
| DE | 97 | Adrian Tracy | SO | 6-4 | 245 | Led all A-10 rookies with 15.5 tackles for loss and 6.0 sacks in 2006 |
| | 58 | Bryan Jean-Pierre | RF | 6-3 | 245 | Saw first collegiate snaps at defensive end against Delaware, 2 TT |
| DT | 93 | Sean Lissemore | SO | 6-4 | 271 | Recorded the team's only quarterback sack against Delaware |
| | 69 | Carl Watts | RF | 6-3 | 255 | Saw first collegiate game action vs. Delaware |
| DT | 92 | Ryan Jones | SR | 6-3 | 258 | Made first career start in the season opener against Delaware |
| | 66 | Derek Toon | RF | 6-3 | 280 | Saw first collegiate action against Delaware with three tackles |
| DE | 95 | C.J. Herbert | SO | 6-3 | 262 | Recorded five tackles, with two solos, in first start at defensive end |
| | 40 | Mike Stover | FR | 6-3 | 255 | One of two true freshman defenders likely to see game action |
| MLB | 44 | Josh Rutter | JR | 6-3 | 230 | Collected 11 total tackles, with three solos, against Delaware |
| | 50 | Todd Reyher | JR | 6-0 | 227 | Primarily saw special teams action in '06 with three tackles |
| WLB | 21 | Michael Pigram | JR | 5-10 | 220 | Led defense with 13 total tackles, including five unassisted, vs. UD |
| | 13 | Evan Francks | RF | 5-11 | 210 | Saw first collegiate action against Delaware, recording one stop |
| SLB | 39 | T.J. O'Neill | SR | 6-1 | 231 | Registered six assisted tackles against Delaware |
| | 35 | Ryan Horvath | SR | 6-1 | 225 | Forced a fumble and made six total tackles against Delaware |
| CB | 9 | Max Harris | SO | 5-10 | 189 | Made first career start at corner against Delaware and had three stops |
| | 38 | Terrell Wells | FR | 5-10 | 180 | Returned a fumble 28 yards for a fourth-quarter touchdown vs. UD |
| SS | 6 | David Caldwell | SO | 5-11 | 205 | Made second career start against Delaware and finished with five stops |
| | 22 | David Houff | JR | 6-1 | 200 | Recorded 20 unassisted stops and an interception in 2006 |
| FS | 17 | Robert Livingston | SO | 6-3 | 220 | Tallied 10 total tackles, including five unassisted, in Tribe debut |
| | 26 | Michael Alvarado | RF | 6-0 | 198 | Recorded three total tackles in first collegiate game against Delaware |
| CB | 37 | Derek Cox | JR | 6-1 | 193 | Broke up one pass and recorded six total stops against Delaware |
| | 24 | Ben Cottingham | RF | 5-9 | 162 | Walk-on player who red shirted 2006 season |
| (OR) | 42 | Fred Johnson | SO | 6-1 | 195 | Appeared in 11 games last year, primarily on special teams |
| | | | | | | |

Special Teams Depth Chart: VMI Game

| Pos. | No. | Name | Elg. | Ht. | Wt. | Notes |
|-------|-----|--------------------|------|------|-----|--|
| PK/KO | 80 | Brian Pate | SO | 5-9 | 175 | Connected on first career field goal attempt (20 yards) against UD |
| | 87 | David Miller | RF | 6-0 | 170 | Redshirted and member of travel squad last season |
| Р | 87 | David Miller | RF | 6-0 | 170 | Averaged 42.0 yards over two punts against Delaware |
| | 80 | Brian Pate | SO | 5-9 | 175 | Spring walk-on special teams player |
| KR | 25 | Courtland Marriner | RF | 5-9 | 181 | Ran back six kicks for 137 yards vs. Delaware |
| | 6 | David Caldwell | So | 5-11 | 205 | Averaged 22.8 yards over 16 returns in '06 |
| PR | 37 | Derek Cox | JR | 6-1 | 193 | Averaged 7.6 yards a return for 17 attempts in '06 |

Depth Charts

| VMI | Offe | nse Depth Chart | | | |
|-----|------|----------------------|-----|------|-----|
| WR | 18 | Rick Goodwin | JR | 6-2 | 190 |
| | 80 | Mario Scott | RF | 5-10 | 175 |
| TE | 90 | Travis Ludden | JR | 6-3 | 240 |
| | 89 | Josh Favaro | RF | 6-3 | 230 |
| LT | 77 | Steven Hite | FR | 6-4 | 250 |
| | 74 | Kyle Johnson | SO | 6-3 | 255 |
| LG | 71 | Robert Brown | SR | 6-6 | 300 |
| | 56 | Gerard Payne | JR | 6-1 | 280 |
| C | 55 | George Handler | SO | 6-3 | 255 |
| | 60 | James Boatwright | FR | 6-0 | 245 |
| RG | 63 | Bo Wren | FR | 6-0 | 260 |
| | 70 | Mike Watson | SR | 6-4 | 280 |
| RT | 73 | Jeff Marcey | JR | 6-4 | 275 |
| | 82 | Andrew Gore | SO | 6-3 | 225 |
| QB | 1 | Joey Robinson | SO | 6-1 | 195 |
| | 14 | Kyle Hughes | SO | 6-2 | 190 |
| RB | 32 | Howard Abegesah | SO | 6-0 | 210 |
| | 24 | Zach Collins | SO | 5-10 | 185 |
| SB | 28 | Tim Maypray | SO | 5-8 | 150 |
| | 9 | Michael Rainey-Wiles | FR | 5-9 | 170 |
| SB | 22 | Nat Jackson | SR | 5-11 | 200 |
| | 34 | Gabe Itoka | FR | 5-6 | 180 |
| WR | 85 | Brian Barnson | FR | 5-10 | 170 |
| | 6 | Ryan Mingus | JR | 6-2 | 180 |
| VMI | Nefr | ense Depth Chart | | | |
| DE | 88 | Tommy Lloyd | SR | 6-5 | 250 |
| | 83 | Nick Mims | SO | 6-3 | 250 |
| DT | 75 | Robbie Appel | JR | 6-3 | 265 |
| | 50 | Josh Wine | FR | 6-0 | 255 |
| NT | 51 | Ben Brandt | RF | 6-1 | 250 |
| | 91 | Frank Keeney | RF | 6-3 | 240 |
| DE | 84 | Damiso Alexander | RF | 6-3 | 235 |
| | 44 | Andy Viola | JR | 6-0 | 220 |
| MLB | 17 | Patrick McKinney | SO | 6-3 | 220 |
| | 45 | Jack Curtis | RF | 6-0 | 212 |
| WLB | 35 | Jacob Rochester | JR | 5-10 | 200 |
| | 45 | Jack Curtis | RF | 6-0 | 212 |
| SLB | 20 | Joe Taylor | SO | 5-11 | 180 |
| | 36 | Mike Louthan | RF | 6-0 | 190 |
| CB | 3 | Marcus Brown | SR | 6-0 | 185 |
| | 5 | Bryant Youngblood | SO | 5-10 | 170 |
| CB | 29 | Christian Kelly | SO | 5-10 | 175 |
| | 7 | John Keilty | RF | 6-0 | 175 |
| FS | 21 | Keith Taylor | JR | 6-1 | 190 |
| | 5 | Bryant Youngblood | SO | 5-10 | 170 |
| SS | 19 | Levi Swindell | SO | 5-11 | 185 |
| | 42 | Chi-Chi Ezekwe | SR | 6-5 | 205 |
| VMI | Sne | cial Teams Depth Ch | art | | |
| РК | 40 | Patrick Sweeney | FR | 6-3 | 190 |
| | 47 | Eric Church | FR | 6-2 | 220 |
| Р | 14 | Kyle Hughes | SO | 6-2 | 190 |
| | 61 | Alex Ray | FR | 6-0 | 220 |
| KR | 28 | Tim Maypray | SO | 5-8 | 150 |
| | 9 | Michael Rainey-Wiles | FR | 5-9 | 170 |
| PR | 28 | Tim Maypray | SO | 5-8 | 150 |
| | | • | | | |

Tale of the Tape

| Tribe vs. Keydets | | | | | | | | | | |
|-------------------|--------------------|--------------|----------|--|--|--|--|--|--|--|
| Pos. | W&M | VMI | Pos. | | | | | | | |
| WR & TE | 6-3/218 | 6-0/184 | DB | | | | | | | |
| OF Backs | 6-4/291 | 6-0/200 | LB | | | | | | | |
| OL & TE | 6-0/216 | 6-3/250 | DL | | | | | | | |
| DL | 6-4/259 | 6-3/263 | OL/TE | | | | | | | |
| LB | 6-1/227 | 5-11/189 | OF Backs | | | | | | | |
| DB | 6-0/202 | 6-1/200 | WR/TE | | | | | | | |
| * Averages r | eflect those of st | arters only. | | | | | | | | |

Game 2 • William and Mary at VMI • Sept. 8, 2007 • 1 p.m. • Foster Stadium

This Week's Opponent

All-Time Series With VMI

Series Record: W&M leads, 49-33-2 Series Record in Williamsburg: W&M leads, 22-9 Series Record in Lexington: Series tied, 16-16-1 First Meeting: Oct. 28, 1905; VMI won, 23-0, in Lexington.

Last 10 Series Meetings

| Year | Date | Result | VMI Score | W&M Score | Location |
|------|--------------|--------|-----------|-----------|----------------|
| 1997 | Sept. 13 | Won | | 41 | Lexington, Va. |
| 1998 | Sept. 12 | Won | 0 | 49 | Williamsburg |
| 1999 | Oct. 23 | Won | | | Lexington, Va. |
| 2000 | Sept. 9 | Won | | 55 | Williamsburg |
| 2001 | Sept. 8 | Won | 0 | | Lexington, Va. |
| 2002 | Sept. 14 | Won | | 62 | Williamsburg |
| | | | | | Lexington |
| | • | | | | Williamsburg |
| | | | | | Lexington, Va. |
| | • | | | | Williamsburg |
| | | | | | 5 |

VMI Series Notes

Serious History

Few schools can boast such long and storied histories as the College of William and Mary (founded in 1693) and the Virginia Military Institute (founded in 1839). This same history can be applied to the football programs, as each has sponsored a team for the better part of the last century. The two schools have met on the gridiron 84 times, including at least once a year for the last 63 seasons.

The 63 consecutive games played streak is tied for the ninth longest, uninterrupted series currently being contested in the FCS ranks. The other is the College's rivaly with Richmond. The Tribe has won 21-consecutive games in the VMI series, which stands as the second longest winning streak in an active uninterrupted series, the longest being Grambling's 30-straight wins over Prairie View.

Connections

Current assistant head coach and offensive line coach Bob Solderitch had a two-year stint as an assistant at VMI (1994-95), overseeing both the offensive and defensive lines.

VMI assistant Greg Shockley is in third season in Lexington, after spending the 2004 season as tight ends and special teams coach at W&M.

Senior running back Tony Viola's brother, Andy, is a junior defensive end for VMI, while freshman offensive lineman Jake Marcey's older brother, Jeff, is an offensive lineman as well for the Keydets.

The Last Meeting - William and Mary 38, VMI 6

WILLIAMSBURG (9/23/06) -- Elijah Brooks rushed for 146 yards and three touchdowns to lead the Tribe past state-rival VMI, 38-6, at Zable Stadium.

W&M posted its 21st consecutive victory over VMI and snapped a six-game losing streak that dated back to the 2005 season.

Brooks recorded his sixth-career 100-yard rushing game and scored three rushing touchdowns for the third time, as W&M ran for a season-high 262 yards. DeBrian Holmes added 59 yards rushing on only five carries, and the Tribe held a 472-243 advantage in total offense.

Barrett Way kicked a pair of field goals for VMI, hitting from 26 and 40 yards for the Keydets' only points of the game.

Jake Phillips completed 10 of 17 passing attempts for 111 yards, and Mike Potts threw for 99 yards and two touchdowns, on just 3-of-4 passing, after entering the contest in the third quarter.

Joe Nicholas led the Tribe receiving corps with 78 yards on three grabs, including a 54-yard scoring reception from Potts in the fourth quarter. Elliott Mack added 54 yards on three catches and had a 32-yard touchdown reception from Potts in the third quarter.

Redshirt freshman Adrian Tracy led the Tribe defense with nine stops, including 2.5 tackles for loss, all sacks, and forced a fumble, while Richard Riley added two unassisted stops behind the line of scrimmage. Trevor McLaurin had an interception, and T.J. O'Neill and Ryan Jones each recovered fumbles for the Tribe, which forced multiple turnovers for third time in three games. True freshman Max Harris had a pair of unassisted stops and forced a fourth-quarter VMI fumble.

| | 1 | 2 | 3 | 4 | Final | |
|------------------|----|---|----|---|-------|--|
| VMI | 3 | 0 | 0 | 3 | 6 | |
| William and Mary | 14 | 7 | 10 | 7 | 38 | |



Richard Riley celebrates after his 5-yard tackle for loss in the second quarter vs. VMI.

Statistical Breakdown

| | W&M | VMI |
|--------------------|---------|-------|
| SCORING | 31 | 20 |
| Points per Game | 31.0 | 20.0 |
| FIRST DOWNS | 26 | 18 |
| Rushing | 7 | 17 |
| Passing | 17 | 1 |
| Penalty | 2 | 0 |
| RUSHING YARDAGE | 109 | 397 |
| Yards Gained | 128 | 417 |
| Yards Lost | 19 | 20 |
| Rushing Attempts | 33 | 59 |
| Average per Rush | 3.3 | 6.7 |
| Average per Game | 109.0 | 397.0 |
| Rushing Touchdowns | 1 | 3 |
| PASSING YARDAGE | 433 | 42 |
| Att-Comp-Int | 42-26-0 | 5-4-0 |
| Average per Pass | 10.3 | 8.4 |
| Average per Catch | 16.7 | 10.5 |
| Average per Game | 433.0 | 42.0 |
| Passing Touchdowns | 2 | 0 |
| TOTAL OFFENSE | 542 | 439 |
| Total Plays | 75 | 64 |
| Average per Play | 7.2 | 6.9 |
| Average per Game | 542.0 | 439.0 |

.....

Tribe Quick Facts

| Location: Williamsburg, Va. |
|--|
| Founded: |
| Enrollment: |
| Colors: Green, Gold and Silver |
| President: |
| Chancellor: Sandra Day O'Connor |
| Athletics Director: Terry Driscoll |
| Stadium: Walter J. Zable Stadium at Cary Field |
| Capacity: |
| Surface: FieldTurf Pro |
| NCAA Affiliation: Division I FCS |
| Conference: CAA Football Conference |
| 2006 Record: |
| Ticket Information: (757) 221-3340 |
| Website:www.TribeAthletics.com |

Kevdet Ouick Facts

| Location: | Lexington, Va. |
|---------------------|-------------------------------|
| Founded: | |
| | |
| Colors: | Red, White and Yellow |
| Superintendent: | General J.H. Binford Peay III |
| Athletics Director: | Donny White |
| Stadium: | Foster Stadium |
| Capacity: | |
| Surface: | Natural Grass |
| NCAA Affiliation: | Division I FCS |
| Conference: | Big South Conference |
| 2006 Record: | 1-10 (0-4, BSC) |
| Website: | www.vmikeydets.com |
| | Wade Branner |
| Office Phone: | (540) 464-7515 |
| | BrannerWH@vmi.edu |



Great Interest

W&M averaged better than 10,000 fans a contest during the 2006 season and opened the 2007 campaign by attracting a near sell-out crowd of 11,639.

Five of the last six home crowds have been over the fivefigure mark with the lone exception being the 2006 season finale against Richmond, which drew 9,423.

A Win Over VMI Would:

- Extend the Tribe's win streak in the series to 22.
- Give W&M 50 all-time victories over VMI.
- Be W&M's 17th in Lexington (16-16-1).
- Snap the Tribe's current three-game losing streak.
- Extend W&M's record against Big South teams to a perfect 8-0.

 Move Laycock's all-time record against Jim Reid to 9-3. Reid spent nine seasons as the head coach of Richmond, where his teams went 3-6 vs. Laycock's charges between the 1995 and 2003 seasons. Reid also was the head coach at Massachusetts from 1986 to 1991, which included a 1990 NCAA Playoff loss to William and Mary.



D.J. McAulay recorded career-highs in receptions (7) and receiving yards (162) against Delaware on Thursday.

Playing At Home and Early

For the second-straight season, the College will have three home games before Oct. 1. Last year, the Tribe entertained three opponents in consecutive weeks in September, marking the first time since 1993 that W&M played three home games in the month of September.

Additionally, with last week's early contest against Delaware, and the bye week not occurring until Oct. 20, the Tribe will play five total games before Oct. 1. The last time W&M played as many games prior to Oct. 1 was in 1997.

Tribe Talk

Local fans can catch the Prudential McCardle Coach's Show with head coach Jimmye Laycock on Wednesday nights this fall, as flagship station, 92.3 FM The Tide, will air the show live from the Backfin Restaurant. The show will air starting at 7 p.m. and fans and alumni are invited to attend the event, which will take place on the deck at the Backfin. The show, which is co-hosted by the radio voices of Tribe football, Jay Colley and Bob Sheeran, will consist of Q&A's with Laycock about upcoming opponents, current events with the program and a review of the previous week's action. Questions from the audience are welcomed, or you can email them to ron@tideradio.com. The Backfin is located on 3701 Strawberry Plains Rd, Williamsburg, VA (757-565-5430).

Offensive Notes

Offensive Awakening

The Tribe offense made a strong debut against Delaware, as the unit rolled up 542 total yards and 24 of the team's 31 points, with no turnovers. The 542-yard effort stands as the most total yardage a William and Mary team has produced in a season opener during the 28-year Laycock era.

One of the unit's goals of the offseason was to improve from a 2006 season which saw the offense produce uncharacteristically low numbers, as the team averaged 19 points and 339.4 yards per game. If the early returns are any indication, the offseason hard work has paid dividends.

Just once in the last 23 games, dating back to the 2005 season opener, has the College recorded more total yardage, a 630-yard production in the win at Towson last season. In fact, last season the College reached the 400-yard mark of total offense just twice, which included a 472-yard effort vs. VMI.

Hand in Hand

One specific offensive area that was challenged for improvement in the offseason was the wide receiving corps. Despite the absence of projected senior starter Joe Nicholas, who missed the opener with an injured knee, the Tribe's receivers had a standout evening, as starting wide outs D.J. McAulay, Elliott Mack and R.J. Archer combined for 16 receptions and 273 yards. McAulay led the way with a career best 162 yards on seven receptions and a touchdown. Add in the efforts of senior tight end Drew Atchison and his six-catch, 139-yard afternoon and the early returns on the receiving outfit are positive. Atchison also brought in a 50-yard touchdown reception.

McAulay and Atchison's 100-yard performances in the season opener already equaled the total number of 100yard receiving efforts the squad had all of last season, which both came at Towson where Archer and Nicholas had 122 and 104 yards, respectively.

Game Notes

The Tribe in 2007

| | m 2007 | |
|---|--------------------------------------|--|
| Overall: | 0-0 At home: 0 - 1 Away: 0 - 0 | |
| | On grass: 0 - 0 On turf: 0 - 0 | |
| | At night: 0 - 1 | |
| | CAA Football overall: 0 - 1 | |
| | CAA Football home:0 - 1 | |
| By Month: | CAA Football road:0-0 | |
| , | August: 0 - 1 | |
| | September: 0 - 0 | |
| | October:0 - 0 | |
| | November: 0 - 0 | |
| When scorin | g first 0 - 1 | |
| When oppon | ient scores first 0 - 0 | |
| When leadin | g at half0 - 0 | |
| When trailin | g at half 0 - 1 | |
| | thalf0-0 | |
| | g after 3 qtrs0 - 0 | |
| | g after 3 qtrs 0 - 1 | |
| When tied after 3 qtrs 0 - 0 | | |
| When out-pa | assing opponent0 - 1 | |
| When out-rushing opponent 0 - 0 | | |
| When out-gaining opp. (total off.) 0 - 1 | | |
| | ained by opp0 - 0 | |
| When leadin | g TOP0 - 1 | |
| When trailin | g TOP0 - 0 | |
| | vidual 100-yd rusher | |
| | vidual 200-yd passer | |
| With opponent 100-yd rusher 0 - 1 With opponent 200-yd passer 0 - 1 | | |
| | g turnover ratio0 - 1 | |
| when cauli | | |

When trailing turnover ratio.....0-0 Scouting 2007 Opponents This Week

DELAWARE (1-0, 1-0), vs. West Chester, 7 p.m. Last Week: W, at William and Mary, 49-31 LIBERTY (1-0), vs. Shippensburg, 7 p.m. Last Week: W, vs. Tusculum, 38-14 VIRGINIA TECH (1-0), at LSU, 9:15 p.m. Last Week: W, vs. East Carolina, 17-7 TOWSON (1-0), at Morgan State, 4 p.m. Last Week: W, vs. Cen. Connecticut State, 20-10 VILLANOVA (0-1), at Lehigh, 1 p.m. Last Week: L, at Maryland, 31-14 MAINE (0-1), at Connecticut, 7 p.m. Last Week: W, vs. Monmouth, 21-14 MASSACHUSETTS (1-0), at Colgate, 1 p.m. Last Week: W, vs. Holy Cross, 40-30 HOFSTRA (0-0), vs. Furman, 7 p.m. Last Week: n/a JAMES MADISON (0-1), vs. New Hampshire, 3:30 p.m. Last Week: L, at North Carolina, 37-14 RICHMOND (0-1), at Northeastern, 12:30 p.m. Last Week: L, at Vanderbilt, 41-17


Game Notes

More on McAulay

While McAulay's 162-yard receiving effort ties him for the 16th-best single game effort in school history, it stands as the best for a Tribe receiver in a season opener. The junior bested the previous record, held by Rich Musinski, who posted an 161-yard evening in the team's lid lifter of the 2001 season at UMass. Musinski went on to post one of the most remarkable single-season efforts in school history, as he finished with 1,393 yards in 12 games that season.

McAulay also established a career-high with seven receptions. The seven receptions are the most for a Tribe receiver in a game since Nicholas had eight grabs, for 121 yards, against Delaware in 2005, a span of 14 games.

Unfortunately, McAulay will not get the opportunity to follow up his standout effort this weekend at VMI, as he sustained a serious knee injury that will force him to miss the rest of the season. If there is a bright side to the incident, McAulay has yet to use a redshirt season and will have two years of football eliqibility remaining.



Jake Phillips set school records for passing yards (433) and total offensive yards (462) against Delaware.

Atchison Involved

The coaching staff has made a point of concentrating some schemes that would take more advantage of the impressive physical skills that 6-7, 250-plus pound tight end Andrew Atchison brings to the table, especially in the passing game. The plan was made a reality on Thursday evening, as the senior from Charlottesville was one of the team's most effective offensive weapons. His 139-yards receiving effort stands as the best single-game performance for a Tribe tight end since Glenn Bodnar set the school's position record with a 183-yard performance vs. Colgate in 1983.

Atchison's six-receptions are the most for a Tribe tight end since the 1999 season, when current Denver Bronco, Mike Leach, brought down seven spirals for 64 yards in a 30-20 loss to James Madison.

Archer Impressive

After seeing action in all 11 games of the 2006 season as a wide receiver, sophomore R.J. Archer concentrated his entire spring, summer and the great majority of fall camp competing for the starting quarterback position. While he was the dark horse in a race that featured two other talented and game-tested players, Archer's athletic ability and strong arm kept him very much in the conversation until game week preparations began, and Jake Phillips was named the starter.

In what is a great testament to his athletic ability and willingness to compete and contribute, Archer made the switch back to wide receiver in earnest just days before Thursday's opening kickoff. With a late camp injury preventing projected senior starter Joe Nicholas from suiting up, Archer stepped right back into the starting line-up and made his eighth-straight start at wide out. Despite throwing far more passes than he caught over the last eight months, Archer didn't miss a beat as he contributed five receptions for 58 yards.

Archer has now caught at least one pass in all 12 of his career appearances and has caught more than two in eight-straight contests. He has been especially effective over his last four starts at the position. Beginning with his career high six-grab, 122-yard effort in the win at Towson last season, Archer has 19 catches for 303 yards in the span.

Archer ended the 2006 season as the team's second leading receiver, with 30 catches for 489 yards.

Record Setting Performance

After the Tribe conducted an intense and lengthy competition for the starting job at quarterback, junior Jake Phillips emerged from the battle as the week one starter and quickly produced a statement game by throwing for a school-record 433 yards and two scores against Delaware.

Phillips, who is coming off a season that saw him battle injuries and inconsistency, appeared to have complete command of the Tribe attack, completing 26 of 41 attempts (63.4 %). He saw the field well all evening, as he completed a career high 26 passes to seven different receivers. The Warm Springs, Va. native also showed good feel in the pocket, as he was able to avoid pressure and extend plays with his feet, ending the game with 42 rushing yards gained, which does not count yardage lost on sacks, and an additional rushing touchdown. Phillips' final tally of 29 yards rushing gave him 462 yards of total offense, which also established a school single-game record.

With the 433-yard effort, Phillips now has 2,760 career passing yards and sits just 328 away from breaking into the College's all-time top 10. Dave Murphy (1980-83) currently holds the 10th position with 3,087 yards.

Tailback Talk

Junior tailback DeBrian Holmes turned in a solid effort in his first career start. He toted the ball a career high 17 times for 53 yards. The 53-yard effort stands as his second-best game as a collegian, trailing only a 73-yard performance vs. Towson in '05. He also contributed two receptions for 20 yards and was solid in pass protection.

CAA FOOTBALL CONFERENCE

| FUIDIA | | | | | | |
|-----------------------------|-----|---------|-----|-----|--|--|
| 2007 CAA Football Standings | | | | | | |
| South | CAA | Overall | Н | A | | |
| Delaware | 1-0 | 1-0 | 0-0 | 1-0 | | |
| Towson | 0-0 | 1-0 | 1-0 | 0-0 | | |
| Richmond | 0-0 | 0-1 | 0-0 | 0-1 | | |
| James Madison | 0-0 | 0-1 | 0-0 | 0-1 | | |
| Villanova | 0-0 | 0-1 | 0-0 | 0-1 | | |
| William and Mary | 0-1 | 0-1 | 0-1 | 0-0 | | |
| | | | | | | |
| North | CAA | Overall | Н | Α | | |
| Massachusetts | 0-0 | 1-0 | 1-0 | 0-0 | | |
| Maine | 0-0 | 1-0 | 1-0 | 0-0 | | |
| Hofstra | 0-0 | 0-0 | 0-0 | 0-0 | | |
| New Hampshire | 0-0 | 0-0 | 0-0 | 0-0 | | |
| Rhode Island | 0-0 | 0-1 | 0-1 | 0-0 | | |
| Northeastern | 0-0 | 0-1 | 0-0 | 0-1 | | |
| | | | | | | |

Around CAA Football This Week

| Saturday, Sept. 8 | Time/TV |
|---------------------------|-------------------------|
| *Richmond at Northeastern | 12:30 p.m. |
| *New Hampshire at JMU | 3:30 p.m. <i>(CN8)</i> |
| William and Mary at VMI | 1 p.m. |
| Villanova at Lehigh | 1 p.m. |
| Rhode Island at Army | 1 p.m. (ESPN Classic) |
| UMass at Colgate | 1 p.m. (Time Warner TV) |
| Towson at Morgan State | 4 p.m. |
| West Chester at Delaware | 7 p.m. |
| Furman at Hofstra | 7 p.m. |
| Maine at Connecticut | 7 p.m. |

Last Week's CAA Football Results

Delaware 49, William and Mary 31 Towson 20, Central Connecticut State 10 North Carolina 37, James Madison 14 Maryland 31, Villanova 14 Massachusetts 40, Holy Cross 30 Northwestern 27, Northeastern 0 Vanderbilt 41, Richmond 17 Maine 21, Monmouth 14 Fordham 27, Rhode Island 23

Last Week's CAA Football Players of the Week

Offense: Omar Cuff, Delaware, RB Defense: Brian Bradford, Towson, LB Special Teams: Courtney Robinson, UMass, KR Rookie: Justin Rogers, Richmond, KR

National Rankings

CAA Football in the National Polls

| Sports Network (Preseason) | FCS Coaches (Preseason) |
|----------------------------|-------------------------|
| Massachusetts (3) | Massachusetts (3) |
| New Hampshire (6) | New Hampshire (5) |
| James Madison (8) | James Madison (7) |
| Delaware (19) | Delaware (21) |

Sports Network FCS Preseason Top 25

| sports network rCs rieseas | 5011 10p 25 | |
|----------------------------|-------------|------------|
| Team (First Place Votes) | 2006 Record | Final Rank |
| 1. Appalachian State (67) | 14-1 | 1 |
| 2. Montana (3) | 12-2 | 3 |
| 3. Massachusetts | 13-2 | 2 |
| 4. North Dakota State | 10-1 | 5 |
| 5. Youngstown State | 11-3 | 4 |
| 6. New Hampshire (1) | 9-4 | 6 |
| 7. Illinois State | 9-4 | 8 |
| 8. James Madison | 9-3 | 9 |
| 9. Northern Iowa | 7-4 | 17 |
| 10. McNeese State | 7-5 | 21 |
| <u>11. Furman</u> | 8-4 | 12 |
| 12. Southern Illinois | 9-4 | 7 |
| 13. Portland State | 7-4 | 19 |
| 14. Wofford | 7-4 | 23 |
| <u>15. Cal Poly</u> | 7-4 | 16 |
| 16. Hampton | 10-2 | 11 |
| 17. Eastern Illinois | 8-5 | 15 |
| 18. Sam Houston State | 6-5 | NR |
| 19. Delaware | 5-6 | NR |
| 20. South Dakota State | 7-4 | 22 |
| 21. Montana State | 8-5 | 10 |
| 22. Tennessee-Martin | 9-3 | 13 |
| 23. Coastal Carolina | 9-3 | 14 |
| 24. Yale | 8-2 | 25 |
| 25. South Carolina State | 7-4 | NR |
| | | |

AFCA FCS Coaches Preseason Top 25

| Team (First Place Votes) | 2006 Record | PTS |
|---------------------------|-------------|-----|
| 1. Appalachian State (27) | 14-1 | 699 |
| 2. Montana | 12-2 | 656 |
| 3. Massachusetts (1) | 13-2 | 612 |
| 4. North Dakota State | 10-1 | 609 |
| 5. New Hampshire | 9-4 | 559 |
| 6. Youngstown State | 11-3 | 550 |
| 7. James Madison | 9-4 | 477 |
| 8. Illinois State | 9-4 | 471 |
| 9. Northern Iowa | 7-4 | 424 |
| 10. Furman | 8-4 | 416 |
| 11. Southern Illinois | 9-4 | 406 |
| 12. McNeese State | 7-5 | 365 |
| 13. Portland State | 7-4 | 313 |
| 14. Cal Poly | 7-4 | 302 |
| 15. Wofford | 7-4 | 265 |
| <u>16. Hampton</u> | 10-2 | 242 |
| 17. Eastern Illinois | 8-5 | 203 |
| 18. Tennessee-Martin | 9-3 | 202 |
| 19. South Dakota State | 7-4 | 198 |
| 20. Coastal Carolina | 9-3 | 191 |
| 21. Delaware | 5-6 | 172 |
| 22. Montana State | 8-5 | 168 |
| 23. Sam Houston State | 6-5 | 130 |
| 24. Yale | 8-2 | 76 |
| 25. Princeton | 9-1 | 50 |

Offensive Experience

Aside from Holmes, the only other member of the Tribe offense who took the field as a first-time starter on Thursday was junior guard Michael Grant.

Taking it a step further, redshirt freshman tailback Courtland Marriner was the only player for the Tribe's offense to touch the ball for the first time in game action, as the speedster carried the ball four times for 21 yards and returned six kickoffs for 137 yards. Fellow redshirt freshman Cameron Dohse was the only other member of the Tribe's offense to see the field for the first time. Contrast this number to the College's defensive unit, which featured four firsttime starters and an additional six players who were seeing their first collegiate action.

Defensive Notes

first time.

Youth Movement on Defense

A look at the Tribe's roster reveals only three seniors on the defensive side of the ball, while a glance at the two deep shows eight redshirt or true freshman and an additional eight redshirt or true sophomores. In last week's season-opener against Delaware,

four defensive players made their first career start for the Tribe, while an additional six saw the playing field for the

Six of those sophomores started the season-opener, including free safety Robert Livingston, tackle Sean Lissemore and corner Max Harris, who all started for the first time. The other to make his first career start was senior tackle Ryan Jones. The six players to see their first collegiate snaps were redshirt freshmen Evan Francks (LB), Michael Alvarado (DB), Bryan Jean-Pierre (DL), Derek Toon (DL) and Carl Watts (DL) and true freshman Terrell Wells (DB). Wells had one of the defensive highlights of the night, scoring on a 28-yard fumble recovery in the fourth quarter.

Secondary Overhaul

True sophomore David Caldwell also had a first of sorts as well in the opener Thursday, making his start at strong safety. Caldwell started one game at corner for the Tribe in 2006. Caldwell's new position is one of several aspects to a near total overhaul of the defensive backfield. With Livingston and Harris each making their first career starts, junior co-captain Derek Cox was the lone returning veteran in the secondary against Delaware.

Livingston was one of three for the Tribe with double-digit tackles against the Blue Hens, recording 10 total stops with five unassisted. Cox broke up a pass and collected three tackles, and Caldwell finished with five stops. Harris recorded three tackles, including an assist behind the line of scrimmage.

Going to the Well(s)

When true freshman corner Terrell Wells scooped and scored from 28-yards out on a fourth-quarter fumble recovery, it marked the Tribe's first defensive touchdown since the 2005 season when former linebacker Trevor McLaurin and safety James Miller each scored on second half interception returns at Villanova, a span of 14 games.

With the score, Wells became the first true freshman to score a touchdown for the Tribe since the 1992 season. The last William and Mary true freshman to reach the end zone was former all-conference tailback Troy Keen. Keen, who was a key reserve on the '92 squad, found paydirt six times that season and went on to have one of the finest playing careers in school history. Keen finished as the school's third all-time leading rusher (2,949 yards) and the second all-time leader in touchdowns scored (42, trailing only 'Flyin' Jack Cloud's all-time record of 43).

Return of Rutter a Welcome Sight

Junior linebacker Josh Rutter returned to the field against Delaware for the first time since missing the final eight games of 2006 with a knee injury. Rutter collected 11 total tackles against the Blue Hens and showed the hard hitting, play-making ability that enabled him to lead all league freshmen in tackles as a redshirt rookie in 2005 with 109. Rutter entered the 2006 season looking to challenge for postseason honors before sustaining a season-ending knee injury in the third game against VMI. After sitting out contact drills in the spring, Rutter returned to full-speed practice in camp and will look to regain his all-conference caliber form this fall.

Horvath Starts Senior Season Strong

Senior linebacker Ryan Horvath challenged for a starting role through fall camp and his performance in the season opener Thursday will likely keep his name in consideration. Horvath, who has primarily seen playing time on special teams the past two seasons, recorded six total tackles, including four unassisted, with one emphatic stop behind the line of scrimmage against the Blue Hens. He also forced the fourth-quarter fumble that was recovered and returned for a touchdown by Wells.



Courtland Marriner returned six kickoffs for 137 yards against Delaware and rushed for 21 yards on four attempts.

Game Notes

Pigram Tops in Tackles vs. Delaware

Junior linebacker Michael Pigram collected a game-high 13 total tackles in the loss to Delaware on Thursday. Pigram, who started all 11 games at outside linebacker last season as a true sophomore, started the 2007 campaign strong with five solo tackles, including an unassisted tackle for loss. After collecting 14 tackles and a fumble recovery as a true freshman in 2005, Pigram was third on the team last year with 69 total stops, including 38 unassisted tackles and 4.5 stops behind the line of scrimmage. The hard-hitting backer also led the team with three forced fumbles in 2006.

Cox The Leader in the Secondary

Junior Derek Cox was one of the team's most consistent contributors last season, recording 59 total tackles to rank fifth on the team. Cox led the squad with 41 unassisted stops and nine pass break-ups, while adding an interception.

Cox's 2007 debut was solid, recording six total tackles with three solo stops. He also broke up one pass in coverage.

Cox was named a team co-captain during spring practice and has been one of the key leaders for both defense and entire team through the offseason. As a junior, Cox is the most experienced player in the secondary, having played in 22 career contests.

Tribe Quick Hitters from Delaware Game

• Sophomore place-kicker Brian Pate connected on his first career field goal attempt vs. Delaware, a 20-yarder. He finished 1-for-2 on field goals and 4-for-4 on point-after attempts.

• Sophomore punter David Miller saw his first collegiate action Thursday as well, averaging 42.0 yards on two punts, including a long of 44 yards.

• Quarterback Jake Phillips set single-game records for passing yards (433) and total offense (462) against Delaware, surpassing the previous records of 426 passing yards and 454 yards of total offense held by David Corley in the same game against Northeastern in 2000.

• Wide receiver D.J. McAulay and tight end Drew Atchison each recorded career highs in receiving yards with 162 and 139, respectively. The pair each caught a touchdown pass from Phillips as well.

• Sophomores Robert Livingston collected 10 total tackles in his first collegiate start.

• Sophomore David Caldwell made his first start at strong safety, after starting one game at corner last year.

• True freshman Terrell Wells returned a fumble 28-yards for a touchdown in his collegiate debut, becoming the first Tribe true freshman to score a touchdown since Troy Keen in 1992.

• Sophomore defensive tackle Sean Lissemore recorded the team's only quarterback sack in his first career start.

Josh Rutter recorded 11 total tackles in his return as the team's starting middle linebacker.

Tribe Record Watch

| 100 | iciluowii keceptiolis | |
|-----|-----------------------------|----|
| 1. | Rich Musinski, 2000-03 | 31 |
| 2. | Dave Conklin, 1996-99 | 27 |
| 3. | Harry Mehre, 1985-88 | 26 |
| 4. | Mike Tomlin, 19991-94 | 20 |
| 5. | Joe Nicholas, 2004- | 19 |
| | Chris Rosier, 1997-2000 | 19 |
| 7. | Vito Ragazzo, 1948-50 | 18 |
| 8. | Josh Whipple, 1994-96 | 17 |
| 9. | Dominique Thompson, 2001-04 | 16 |
| 10. | Kurt Wrigley, 1980-82 | 15 |
| | | |

Receptions

| 1. | Rich Musinski, 2000-03 | 223 |
|-----|------------------------------|-----|
| 2. | Dave Conklin, 1996-99 | 190 |
| 3. | Jeff Sanders, 1981-84 | 175 |
| 4. | Chris Rosier, 1997-00 | 174 |
| 5. | Michael Clemons, 1983-86 | 172 |
| 6. | Harry Mehre, 1985-88 | 161 |
| 7. | Joe Nicholas, 2004 | 159 |
| 8. | Glenn Bodnar, 1982-84 | 145 |
| 9. | Kurt Wrigley, 1980-82 | 141 |
| 10. | Terry Hammons, 1991, 1993-95 | 140 |
| | Corey Ludwig, 1990-93 | 140 |
| | | |

Receiving Yards

| 1. Rich Musinski, 2000- 03 | 4168 |
|----------------------------------|------|
| 2. Dave Conklin, 1996-99 | 3269 |
| 3. Chris Rosier, 1997-00 | 2884 |
| 4. Harry Mehre, 1985-88 | 2748 |
| 5. Jeff Sanders, 1981-84 | 2352 |
| 6. Corey Ludwig, 1990-93 | 2349 |
| 7. Terry Hammons, 1991, 1993-95 | 2134 |
| 8. Joe Nicholas, 2004- | 2127 |
| 9. Dominique Thompson, 2001-2004 | 2123 |
| 10. Mike Tomlin, 1991-94 | 2054 |
| | |

Career 100-Yard Receiving Games

| 1. | Rich Musinski, 1999-2003 | 21 |
|----|--------------------------|----|
| 2. | David Conklin, 1995-1999 | 12 |
| 3. | Chris Rosier, 1996-2000 | 8 |
| | Mark Compher, 1987-1990 | 8 |
| 5. | Joe Nicholas, 2004- | 7 |
| | Josh Whipple, 1992-1996 | 7 |

William and Mary Head Coach Jimmye Laycock



28th Season Career Record: 178-128-2 (.581)

Comments From Monday's CAA Football Coaches Conference Call:

Q: Give us your general thoughts on the team's performance vs. Delaware:

A: As I look back on it, I think the play of [junior quarterback] Jake Phillips, and the offense in general, was kind of lost in the game. I was very disappointed in losing the game and very disappointed in the amount of points we allowed – but it wasn't like Delaware didn't earn [the points]. They were pretty good.

Offensively, we played pretty well. We didn't take advantage of some opportunities in the red zone, but 542 yards and 433 of it throwing, I thought was pretty good for our opening game, so far as execution. I think our performance was kind of lost in the shuffle with all the yards and points [seven touchdowns] that Omar Cuff got.

Q: Talk a little more about Phillips' performance. Is it safe to say he's your starter moving forward?:

A: There is no question at all Jake is our starter. We were kind of forced to take one of the other quarterbacks, [sophomore] R.J. Archer and move him in less than a week to receiver because we didn't know whether we'd get [senior starting WR] Joe Nicholas back [from a pre-season knee injury]. So we moved R.J. back to wide out [a position he started at last season for the final eight games]. Jake will be our starting quarterback [against VMI]. He played very well. He was very much in control. I thought his decision making was excellent. He improved on his scrambling technique and made plays when [the blocking] broke down. I think the biggest [improvement] was his ability to make the proper decisions.

Q: Touching on some of his targets, [senior] Drew Atchison had 139 yards receiving out of the tight end spot. Talk a little bit about his performance:

A: Drew has to be a big part of our passing game because of his size [6-7, 250-plus pound] and catching ability. I think he can play better than he did against Delaware, and he played pretty well. But he had a couple more opportunities to make plays that he missed. He's going to be a big part of our offense and he'll continue to improve. [Thursday] was his first game as a true starter, so hopefully he'll continue to get better.

Q: Coach, you travel to VMI this weekend. What have you seen from Coach Reid's team at VMI thus far?:

A: Well, we know VMI always plays hard, especially [at home]. I've been here enough years to know how difficult a place it is to play when you go to Lexington with the corps and everyone behind them. It's a heck of an environment. We've got to make a quick turnaround and get ready for that option offense. It's something we don't see very often and, again, we have a very young defense. After what we saw Thursday night against Delaware, it's going to be tough for them to regroup, get better, and focus in on the option.

Q: We talked a little bit about Joe Nicholas missing last week. Any update to his injury or any injuries, in general, to report for your team?:

A: Talking about Joe first, I don't know if he'll be back this week [for VMI]. We're kind of taking [the injury] day-by-day. He has not practiced with us for a while. He's getting better. We didn't practice yesterday, and we'll go tonight and see how he moves. Tomorrow we'll see how he moves and determine if he's getting any better.

As for other injuries, the big one we've got is [junior WR] D.J McAulay, who is out for the year. He sustained a knee injury Thursday night against Delaware and the MRI confirmed that it was a MCL. It's going to require surgery, so he's going to be gone for the season. [His injury] is really a shame because D.J. had, I thought, the best game of his career Thursday night against Delaware. He really started coming into his own and was playing well. We're going to really miss him.

Q: Talk a little about how you approach the opening game of the season being a conference game. And then how do you rebound from such a tough outcome?:

A: The most important game is the next game. That's the approach that I think most coaches would take. We opened up with a really good opponent Thursday night. Whether it was conference or non-conference, they were very good and I thought their offensive line, their running back were both very good. [Delaware] controlled the line of scrimmage and that was the difference in the game. That and our inability to control them on some screen passes. We played a very good team in our first game. Now we've got to get ready and look at this one as the most important game.

The Laycock File

Head Coach Jimmye Laycoc

Hometown: Hamilton, VA Alma Mater: William and Mary (1970) Graduate Degree: Clemson (1972)

Winningest Active NCAA FCS Coaches

| | (By Victories - Through 9/2/07) | |
|----|--|-----|
| 1. | Mike Kelly (Dayton, 26 seasons) | 236 |
| 2. | Bob Ford (Albany, 38) | 217 |
| 3. | Joe Taylor (Hampton, 24) | 191 |
| 4. | Al Bagnoli (Penn, 25) | 190 |
| 5. | Jerry Moore (Appalachian State, 25) | 182 |
| 6. | Walt Hameline (Wagner, 26) | 180 |
| 7. | Jimmye Laycock (W&M, 27) | 178 |
| 8. | Rob Ash (Drake, 27) | 177 |
| 9. | Andy Talley (Villanova, 27) | 175 |
| 10 | $\mathbf{D} \in \mathbf{D}^*$ $\mathbf{L} = \mathbf{L} = (\mathbf{C} + \mathbf{L} = 10)$ | 157 |

10. Pete Richardson (Southern, 19) 157

Division I Coaches Most Years at Current Schools

- 1. Joe Paterno (Penn State, 1966-2006) 41
- 2. Bob Ford (Albany, 1973-2006) 34
- 3. Bobby Bowden (Florida State, 1976-2006) 31
- 4. Jimmye Laycock (W&M, 1980-2006) 27

Career CAA Football Coaching Victories

| 4. | Jimmye Laycock* (W&M, 1993-) | 69 |
|----|-------------------------------|----|
| 3. | Andy Talley* (VU, 1985-) | 88 |
| 2. | "Tubby" Raymond (UD, 1966-01) | 89 |
| 1. | Bill Bowes (UNH, 1972-98) | 97 |

5. Jim Reid (UMass, 1986-91, UR, 95-03)

Laycock in the NCAA Playoffs

| | Luyovon m | | | | |
|------------------|---------------|------------------------------|--|--|--|
| Year | Round | Opponent, Result | | | |
| 1986 | First Round | Delaware, 17-51 (L) | | | |
| 1989 | First Round | Furman, 10-24 (L) | | | |
| 1990 First Round | | Massachusetts, 38-0 (W) | | | |
| | Quarterfinals | Central Florida, 38-52 (L) | | | |
| 1993 | First Round | McNeese State, 28-34 (L) | | | |
| 1996 | First Round | Jackson State, 45-6 (W) | | | |
| | Quarterfinals | Northern Iowa, 35-38 (L) | | | |
| 2001 | First Round | Appalachian State, 27-40 (L) | | | |
| 2004 | First Round | Hampton, 42-35 (W) | | | |
| | Quarterfinals | Delaware, 44-38, 2 OT (W) | | | |
| | Semifinals | James Madison, 34-48 (L) | | | |
| | | | | | |

Laycock vs. CAA Football

| Team | W | L | T | |
|---------------|----|----|---|--|
| Delaware | 11 | 17 | 0 | |
| Hofstra | 2 | 2 | 0 | |
| James Madison | 12 | 15 | 0 | |
| Maine | 5 | 2 | 0 | |
| Massachusetts | 4 | 6 | 0 | |
| New Hampshire | 9 | 2 | 0 | |
| Northeastern | 10 | 2 | 0 | |
| Rhode Island | 9 | 2 | 0 | |
| Richmond | 19 | 8 | 0 | |
| Towson | 4 | 0 | 0 | |
| Villanova | 9 | 7 | 1 | |
| | | | | |

61

In the Spotlight

Ryan Jones, Senior, Defensive Tackle

Where are you from?:

About 20 minutes outside of Blacksburg, Va., from a little community called McCoy. It used to be coal mining community down by the river.

What brought you to William and Mary?:

A chance to play football and good academics.

Being a senior, who walked onto the program, you had to work extremely hard to earn the scholarship and playing time you have had in your time here. How did it feel for you to be able to walk out there on Thursday night, in front of a packed house, and make your first career start?:

It was amazing. A lot of hard work paid off. I was really excited.

What do you think was the hardest part of being a walk-on and earning your stripes?:

Well, first off, I felt good about the opportunity the staff gave me to play here. I loved the fact that they did set aside scholarships

every year for people who would come and just work hard – work their way to earn a scholarship. I mean not everyone's ready for one right out of high school. People develop at different rates. That was a huge plus that I was given a chance to earn one even after I didn't get one initially."

Was there ever a time here in your five years that you felt like you weren't going to make it?:

Not really. Football has always been really important. I wasn't always sure how much I'd actually get to play here. But it was important to me to be a part of the team and learning from being around the game at this level. I want to coach some day, so the more information I can gather from coaches around me and players and situations, the better. College football is a very unique experience and is something many people never get to experience. I always knew I'd stick it out, but I didn't know how it'd end up.

What's your major?:

I'm an economics major and a math minor.

What are your general future plans?:

Well, I got engaged after the game on Thursday night. So next summer, there will probably be a wedding. I'd like to move back to the Blacksburg area, whether it be Roanoke or somewhere around there. I'm trying to move into investment banking and eventually getting into coaching as soon I can. I worked this summer with Chesapeake Bank as a teller and through some networking met some people. This spring, I'll probably have an internship with the Chesapeake investment group.

That must of have been a very big evening for you. Who did you ask and how did you propose?:

Cassidy Harris. She's a former track and field athlete from William and Mary. She graduated two years ago. After the game I had one of my roommates and his girlfriend help me and set up a little situation on the Crim Dell Bridge for me. So after the game, we were walking to my car and took a little bypass and stopped off there. I will never forget that night – the only way it could have been more memorable is if we would have won.

Getting engaged on the Crim Dell Bridge is very old school William and Mary.:

Yes. We had never walked across it together before Thursday night.

Did your William and Mary connections play a part helping you get a job?:

I think they probably did. At my year end meeting with Coach Laycock this past spring, I told him I was looking at banks for jobs. I had looked at a few and he suggested I go to the people at Chesapeake. I went there that day and got a job.

What was the hardest class you've taken at William and Mary?:

Econometrics ... It got into the whys and hows certain economic trends are started.

What was the last book you've read?:

Measure of a Man, an autobiography of Sidney Poitier. It was very interesting to see how he came up through the world, dealing with the issues of his time. He dealt with some very difficult issues to get to be the successful person he is today.

What do you do for fun, when you have a day off?:

I enjoy hunting and fishing. I will go and do some trap shooting, when possible. But, another, newer interest is photography. I got a camera last year and I've really gotten into taking scenic photography. I'll take pictures of birds and other animals.

What is the most interesting summer job you've ever had?:

Well, prior to this summer, when I stayed here for summer workouts, I've gone home and worked construction jobs. I've been a member of a welding crew and the other I had was working with an outfit that poured concrete as part of industrial projects. Both of those jobs made me realize that I wasn't really interested in making a living in construction.



Game 2 • William and Mary at VMI • Sept. 8, 2007 • 1 p.m. • Foster Stadium

| 16 Archer, R.J. QB So. (R) 6-2 222 Earlysville, Va. Albemarle 7 Callahan, Mike RF 5-11 31 Boykin, Obie WR Jr. (R) 6-3 212 Williamsburg, Va. Surry County 11 Philips, Jake Jr. 6-3 90 Brooks, Sean DL Jr. (R) 6-4 220 Poquoson, Va. Poquoson 10 Potts, Michael Sr. 6-4 6 Callahan, Mike QB Fr. (R) 5-11 105 Montrolair, N.J. Lawrenceville School 18 Schmand, Terrance Fr. 6-3 7 Callahan, Mike QB Fr. (R) 5-11 175 Montrolair, N.J. Lawrenceville School 18 Schmand, Terrance Fr. 6-3 7 Callahan, Mike QB Fr. (R) 5-11 173 Nofolk, Va. Booker T. Washington 18 Schmand, Terrance Fr. 6-3 8 Conyers, Terreon WR Fr. (R) 5-9 162 Abingdon, Md. Edgewood 25 Marriner, Courtland RF | . . |
|--|--------------|
| 65Allison, KyleDLFr. (R)6-2297Burke, Va.Lake Braddock Secondary26Alvarado, MichaelDBFr. (R)6-0198Gaithersburg, Md.Gaithersburg16Archer, R.J.QBSo. (R)6-2222Earlysville, Va.Albemarle16Archer, R.J.So.6-231Boykin, ObieWRJr. (R)6-3212Williamsburg, Va.Surry County11Phillips, JakeJr.6-390Brooks, SeanDLJr. (R)6-3212Williamsburg, Va.Surry County10Potts, MichaelSr.6-46Caldwell, DavidDBSo.5-11205Montclair, N.J.Lawrenceville School18Schmand, TerranceFr.6-37Callahan, MikeQBFr. (R)5-11195Mountville, Pa.Hempfield10Potts, MichaelSr.6-47Cochran, BrentOLSr. (R)5-11173Norfolk, Va.South LakesTailbacks (7)8Holmes, DeBrianJr.5-924Cottingham, BenDBFr. (R)5-9162Abingdon, Md.Edgewood25Marriner, CourtlandRF5-932Degnan, DustinFBFr. (R)6-0235Earlysville, Va.Albemarle33Schonder, ThomasRF5-1134Dewispelaere, NickLBFr. (R)6-0235Earlysville, Va.Lancaster Catholic24 <t< td=""><td></td></t<> | |
| 26 Alvarado, Michael DB Fr. (R) 6-0 198 Gaithersburg, Md. Gaithersburg 16 Archer, R.J. QB So. (R) 6-2 222 Earlysville, Va. Albemarle 16 Archer, R.J. QB So. (R) 6-2 222 Earlysville, Va. Albemarle 17 Callahan, Mike RF 5-11 31 Boykin, Obie WR Jr. (R) 6-3 212 Williamsburg, Va. Surry County 11 Philips, Jake Jr. 6-3 90 Brooks, Sean DL Jr. (R) 6-4 220 Poquoson, Va. Poquoson 10 Potts, Michael Sr. 6-4 6 Caldwell, David DB So. 5-11 205 Montclair, N.J. Lawrenceville School 18 Schmad, Terrance Fr. 6-3 7 Callahan, Mike QB Fr. (R) 5-11 175 Mountville, Pa. Booker T. Washington 18 Schonda 7 Callahan, Mike Schores 5-9 | |
| 16 Archer, R.J. QB So. (R) 6-2 222 Earlysville, Va. Albemarle 7 Callahan, Mike RF 5-11 31 Boykin, Obie WR Jr. (R) 6-3 212 Williamsburg, Va. Surry County 11 Philips, Jake Jr. 6-3 90 Brooks, Sean DL Jr. (R) 6-4 220 Poquoson, Va. Poquoson 10 Potts, Michael Sr. 6-4 6 Callahan, Mike QB Fr. (R) 5-11 105 Montclair, N.J. Lawrenceville School 18 Schmand, Terrance Fr. 6-3 7 Callahan, Mike QB Fr. (R) 5-11 195 Mountville, Pa. Hempfield 67 Cochran, Brent OL Sr. (R) 6-5 306 Reston, Va. South Lakes Tailbacks (7) 8 Conyers, Terreon WR Fr. (R) 5-9 162 Abingdon, Md. Edgewood 25 Marriner, Courtland RF 5-9 32 Degnan, Dustin FB Fr. 6-0 235 Earlysville, Va. Albemarle <t< td=""><td>222</td></t<> | 222 |
| 86Atchison, AndrewTESr.6-7250Charlottesville, Va.Albemarle19Mangas, D.J.Fr.6-131Boykin, ObieWRJr. (R)6-3212Williamsburg, Va.Surry County11Phillips, JakeJr.6-390Brooks, SeanDLJr. (R)6-4220Poquoson, Va.Poquoson10Potts, MichaelSr.6-46Caldwell, DavidDBSo.5-11205Montclair, N.J.Lawrenceville School18Schmand, TerranceFr.6-37Callahan, MikeQBFr. (R)5-11195Mountville, Pa.Hempfield18Schmand, TerranceFr.6-36Cotran, BrentOLSr. (R)6-5306Reston, Va.South Lakes18Schmand, TerranceFr.6-324Cottingham, BenDBFr. (R)5-9162Abingdon, Md.Edgewood25Marriner, CourtlandRF5-937Cox, DerekDBJr. (R)6-1193Greenville, N.C.J.H. Rose30Nickerson, MattSo.5-932Degnan, DustinFBFr.6-0235Earlysville, Va.Albemarle38Riggins, TerrenceFr.6-13Dill, MarshallWRFr. (R)5-10186Woodbridge, Va.C.D. Hylton33Schonder, ThomasRF5-1136Downey, NickDBFr.6-0235 <td></td> | |
| 31 Boykin, Obie WR Jr. (R) 6-3 212 Williamsburg, Va. Surry County 11 Phillips, Jake Jr. 6-3 0 90 Brooks, Sean DL Jr. (R) 6-4 220 Poquoson, Va. Poquoson 10 Potts, Michael Sr. 6-4 6 Caldwell, David DB So. 5-11 205 Montclair, N.J. Lawrenceville School 18 Schmand, Terrance Fr. 6-3 7 Callahan, Mike QB Fr. (R) 5-11 195 Mountville, Pa. Hempfield 67 Cochran, Brent OL Sr. (R) 6-5 306 Reston, Va. South Lakes Tailbacks (7) 88 Conyers, Terreon WR Fr. (R) 5-9 162 Abingdon, Md. Edgewood 25 Marriner, Courtland RF 5-9 37 Cox, Derek DB Jr. (R) 6-1 193 Greenville, N.C. J.H. Rose 30 Nickerson, Matt So. 5-9 32 Degnan, Dustin FB Fr. (R) 6-0 215 Virginia Beach, Va. | 185 |
| 90Broks, SeanDLJr. (R)6-4220Poquoson, Va.PoquosonIn PoquosonIn Potts, MichaelSr.6-46Caldwell, DavidDBSo.5-11205Montclair, N.J.Lawrenceville SchoolIn Potts, MichaelSr.6-47Callahan, MikeQBFr. (R)5-11195Mountville, Pa.HempfieldIn Potts, MichaelSr.6-467Cochran, BrentOLSr. (R)6-5306Reston, Va.South LakesIn Potts, MichaelSr.6-488Conyers, TerreonWRFr. (R)5-11173Norfolk, Va.Booker T. Washington8Holmes, DeBrianJr.5-924Cottingham, BenDBFr. (R)6-1193Greenville, N.C.J.H. Rose30Nickerson, MattSo.5-932Degnan, DustinFBFr.6-0235Earlysville, Va.Albernarle33Schonder, ThomasRF5-113Dill, MarshallWRFr. (R)5-10186Woodbridge, Va.C.D. Hylton5Viola, TonySr.6-136Downey, NickDBFr.6-0235Centreville, Va.Lancaster CatholicFullbacks (4)32Degnan, DustinFr.6-045Falbo, GrahamFBSr. (R)6-0235Centreville, Va.Westfield32Degnan, DustinFr.6-0 | 219 |
| 7 Callahan, Mike QB Fr. (R) 5-11 195 Mountville, Pa. Hempfield 67 Cochran, Brent OL Sr. (R) 6-5 306 Reston, Va. South Lakes 88 Conyers, Terreon WR Fr. (R) 5-11 173 Norfolk, Va. Booker T. Washington 8 Holmes, DeBrian Jr. 5-9 24 Cottingham, Ben DB Fr. (R) 5-9 162 Abingdon, Md. Edgewood 25 Marriner, Courtland RF 5-9 37 Cox, Derek DB Jr. (R) 6-1 193 Greenville, N.C. J.H. Rose 30 Nickerson, Matt So. 5-9 32 Degnan, Dustin FB Fr. 6-0 215 Virginia Beach, Va. Floyd Kellam 33 Schonder, Thomas RF 5-11 34 Dewispelaere, Nick LB Fr. (R) 5-10 186 Woodbridge, Va. C.D. Hylton 5 Viola, Tony Sr. 6-1 35 Dohse, Cameron WR Fr. 6-0 285 Gibbsboro, N.J. | 226 |
| 67 Cochran, Brent OL Sr. (R) 6-5 306 Reston, Va. South Lakes Tailbacks (7) 88 Conyers, Terreon WR Fr. (R) 5-11 173 Norfolk, Va. Booker T. Washington 8 Holmes, DeBrian Jr. 5-9 24 Cottingham, Ben DB Fr. (R) 5-9 162 Abingdon, Md. Edgewood 25 Marriner, Courtland RF 5-9 37 Cox, Derek DB Jr. (R) 6-1 193 Greenville, N.C. J.H. Rose 30 Nickerson, Matt So. 5-9 32 Degnan, Dustin FB Fr. 6-0 215 Virginia Beach, Va. Floyd Kellam 33 Schonder, Thomas RF 5-11 54 Dewispelaere, Nick LB Fr. (R) 5-10 186 Woodbridge, Va. C.D. Hylton 5 Viola, Tony Sr. 6-1 31 Dohse, Cameron WR Fr. (R) 6-0 186 Clifton, Va. Centreville <td< td=""><td>205</td></td<> | 205 |
| 88Conyers, TerreonWRFr. (R)5-11173Norfolk, Va.Booker T. Washington8Holmes, DeBrianJr.5-924Cottingham, BenDBFr. (R)5-9162Abingdon, Md.Edgewood25Marriner, CourtlandRF5-937Cox, DerekDBJr. (R)6-1193Greenville, N.C.J.H. Rose30Nickerson, MattSo.5-932Degnan, DustinFBFr.6-0235Earlysville, Va.Albemarle38Riggins, TerrenceFr.6-154Dewispelaere, NickLBFr. (R)6-0215Virginia Beach, Va.Floyd Kellam33Schonder, ThomasRF5-113Dill, MarshallWRFr. (R)5-10186Woodbridge, Va.C.D. Hylton5Viola, TonySr.6-181Dohse, CameronWRFr. (R)6-0186Clifton, Va.Centreville28Woolfolk, RyanFr.5-1157Donker, DanOLFr.6-3285Gibbsboro, N.J.Eastern55-1136Downey, NickDBFr.5-10175Lancaster, Pa.Lancaster CatholicFullbacks (4)42Pegnan, DustinFr.6-045Falbo, GrahamFBSr. (R)6-0235Centreville, Va.Westfield32Degnan, DustinFr.6-0 | |
| 24Cottingham, BenDBFr. (R)5-9162Abingdon, Md.Edgewood25Marriner, CourtlandRF5-937Cox, DerekDBJr. (R)6-1193Greenville, N.C.J.H. Rose30Nickerson, MattSo.5-932Degnan, DustinFBFr.6-0235Earlysville, Va.Albemarle38Riggins, TerrenceFr.6-154Dewispelaere, NickLBFr. (R)6-0215Virginia Beach, Va.Floyd Kellam33Schonder, ThomasRF5-113Dill, MarshallWRFr. (R)5-10186Woodbridge, Va.C.D. Hylton5Viola, TonySr.6-181Dohse, CameronWRFr. (R)6-0186Clifton, Va.Centreville28Woolfolk, RyanFr.5-1157Donker, DanOLFr.6-3285Gibbsboro, N.J.Eastern28Woolfolk, RyanFr.5-1136Downey, NickDBFr.5-10175Lancaster, Pa.Lancaster CatholicFullbacks (4)42Pegnan, DustinFr.6-045Falbo, GrahamFBSr. (R)6-0235Centreville, Va.Westfield32Degnan, DustinFr.6-0 | |
| 37 Cox, Derek DB Jr. (R) 6-1 193 Greenville, N.C. J.H. Rose 30 Nickerson, Matt So. 5-9 32 Degnan, Dustin FB Fr. 6-0 235 Earlysville, Va. Albemarle 38 Riggins, Terrence Fr. 6-1 54 Dewispelaere, Nick LB Fr. (R) 6-0 215 Virginia Beach, Va. Floyd Kellam 33 Schonder, Thomas RF 5-11 3 Dill, Marshall WR Fr. (R) 5-10 186 Woodbridge, Va. C.D. Hylton 5 Viola, Tony Sr. 6-1 81 Dohse, Cameron WR Fr. (R) 6-0 186 Clifton, Va. Centreville 28 Woolfolk, Ryan Fr. 5-11 57 Donker, Dan OL Fr. 6-3 285 Gibbsboro, N.J. Eastern 28 Woolfolk, Ryan Fr. 5-10 175 Lancaster, Pa. Lancaster Catholic Fullbacks (4) 32 Degnan, Dustin Fr. 6-0 45 Falbo, Graham FB Sr. (R) 6-0 | 190 |
| 32Degnan, DustinFBFr.6-0235Earlysville, Va.Albemarle38Riggins, TerrenceFr.6-154Dewispelaere, NickLBFr.(R)6-0215Virginia Beach, Va.Floyd Kellam33Schonder, ThomasRF5-113Dill, MarshallWRFr.(R)5-10186Woodbridge, Va.C.D. Hylton5Viola, TonySr.6-181Dohse, CameronWRFr.(R)6-0186Clifton, Va.Centreville28Woolfolk, RyanFr.5-1157Donker, DanOLFr.6-3285Gibbsboro, N.J.Eastern28Woolfolk, RyanFr.5-1136Downey, NickDBFr.5-10175Lancaster, Pa.Lancaster CatholicFullbacks (4)32Degnan, DustinFr.6-045Falbo, GrahamFBSr. (R)6-0235Centreville, Va.Westfield32Degnan, DustinFr.6-0 | 181 |
| 54 Dewispelaere, Nick LB Fr. (R) 6-0 215 Virginia Beach, Va. Floyd Kellam 33 Schonder, Thomas RF 5-11 3 Dill, Marshall WR Fr. (R) 5-10 186 Woodbridge, Va. C.D. Hylton 5 Viola, Tony Sr. 6-1 81 Dohse, Cameron WR Fr. (R) 6-0 186 Clifton, Va. Centreville 28 Woolfolk, Ryan Fr. 5-11 57 Donker, Dan OL Fr. 6-3 285 Gibbsboro, N.J. Eastern 28 Woolfolk, Ryan Fr. 5-10 175 Lancaster, Pa. Lancaster Catholic Fullbacks (4) 45 Falbo, Graham FB Sr. (R) 6-0 235 Centreville, Va. Westfield 32 Degnan, Dustin Fr. 6-0 | 191 215 |
| 3 Dill, Marshall WR Fr. (R) 5-10 186 Woodbridge, Va. C.D. Hylton 5 Viola, Tony Sr. 6-1 81 Dohse, Cameron WR Fr. (R) 6-0 186 Clifton, Va. Centreville 28 Woolfolk, Ryan Fr. 5-11 57 Donker, Dan OL Fr. 6-3 285 Gibbsboro, N.J. Eastern 28 Science Fullbacks (4) 36 Downey, Nick DB Fr. 5-10 175 Lancaster, Pa. Lancaster Catholic Fullbacks (4) 45 Falbo, Graham FB Sr. (R) 6-0 235 Centreville, Va. Westfield 32 Degnan, Dustin Fr. 6-0 | |
| 81 Dohse, Cameron WR Fr. (R) 6-0 186 Clifton, Va. Centreville 28 Woolfolk, Ryan Fr. 5-11 57 Donker, Dan OL Fr. 6-3 285 Gibbsboro, N.J. Eastern 36 Downey, Nick DB Fr. 5-10 175 Lancaster, Pa. Lancaster Catholic Fullbacks (4) 32 Degnan, Dustin Fr. 6-0 235 Centreville, Va. Westfield 32 Degnan, Dustin Fr. 6-0 245 Centreville, Va. Westfield 32 Degnan, Dustin Fr. 6-0 245 Centreville, Va. Westfield 32 Degnan, Dustin Fr. 6-0 | 216 |
| 57Donker, DanOLFr.6-3285Gibbsboro, N.J.Eastern36Downey, NickDBFr.5-10175Lancaster, Pa.Lancaster CatholicFullbacks (4)45Falbo, GrahamFBSr. (R)6-0235Centreville, Va.Westfield32Degnan, DustinFr.6-0 | |
| 45 Falbo, Graham FB Sr. (R) 6-0 235 Centreville, Va. Westfield 32 Degnan, Dustin Fr. 6-0 | |
| , , , , , , , , , , , , , , , , , , , | |
| 13 Francks, Evan LB Fr. (R) 5-11 210 Medford, N.J. Shawnee 45 Falbo, Graham Sr. 6-0 | 235 |
| | |
| | 218 |
| 55 Hally, Zach DE Fr. 6-3 235 Herndon, Va. Chantilly 46 Otey, Matt Sr. 5-11 | 231 |
| 9 Harris, Max DB So. 5-10 189 Marietta, Ga. Sprayberry 95 Herbert, C.J. DL So. (R) 6-3 262 Germantown, Md. Northwest Tight Ends (4) | |
| | 250 |
| 5, , , , , , , , , , , , , , , , , , , | 255 |
| · · · · · · · · · · · · · · · · · · · | 242 |
| | 218 |
| 53 Hiteshew, Luke OL Jr. (R) 6-1 290 Baltimore, Md. Mount St. Joseph | |
| 43 Hobson, Jimmy FB Fr. (R) 5-11 218 Cincinnati, Ohio St. Xavier <u>Wide Receivers (9)</u> | |
| | 212 |
| 35 Horvath, Ryan LB Sr. (R) 6-1 225 Midlothian, Va. Midlothian 88 Convers, Terreon RF 5-11 | |
| |) 186 186 |
| | 100 |
| | |
| 92 Jones, Ryan DL Sr. (R) 6-3 258 Blacksburg, Va. Blacksburg 4 McAulay, D.J. So. 5-11 | |
| | |
| <u>93 Lissemore, Sean DL So. (R) 6-4 271 Dumont, N.J. Dumont</u> 89 Robertson, Eric RF 6-2 | 190 |
| 17 Livingston, Robert DB So. (R) 6-3 220 Hendersonville, N.C. The Hun School/WMU | |
| 2 Mack, Elliott WR Jr. (R) 6-0 200 Irvington, N.J. Delbarton Offensive Line (17) | |
| | |
| | |
| | 300 312 |
| | 290 |
| | |
| | |
| | 318 |
| | 293 |
| | 310 |
| | 262 |
| | |
| | |
| | |
| | 200 |
| | |
| 46 Otey, Matt FB Sr. (R) 5-11 231 Hershey, Pa. Hershey | |

Tribe Football Rosters

| | Tribe Foot | ibal | I Ro | St | ers | | | 6 | 1/ | | WESN | |
|-----------|-------------------|------|---------|------|-----|---------------------|---------------------------|------------|---------------------|-----|------|-------|
| No. | Name | Pos. | Elg. | Ht. | Wt. | Hometown | High School | Det | fensive Line (15) | | | |
| 68 | Pagliaro, James | DE | Fr. | 6-3 | 240 | Schnecksville, Pa. | Parkland | 65 | Allison, Kyle | RF | 6-2 | 297 |
| 80 | Pate, Brian | К | So. (R) | 5-9 | 175 | Fredericksburg, Va. | Massaponax | 90 | Brooks, Sean | Jr. | 6-4 | 220 |
| 11 | Phillips, Jake | QB | Jr. (R) | 6-3 | 219 | Warm Springs, Va. | Bath County | 95 | Herbert, C.J. | So. | 6-3 | 262 |
| 21 | Pigram, Michael | LB | Jr. | 5-10 | 220 | Hopewell, Va. | Hopewell | 91 | Hidalgo-Nice, Mitch | Fr. | 6-2 | 215 |
| 10 | Potts, Michael | QB | Sr. (R) | 6-4 | 226 | Middletown, Del. | Middletown | 58 | Jean-Pierre, Bryan | RF | 6-3 | 245 |
| 99 | Pradhanang, Ravi | DL | Fr. | 6-3 | 250 | Paramus, N.J. | St. Peter's Prep | 92 | Jones, Ryan | Sr. | 6-3 | 258 |
| 96 | Pulley, Daniel | DL | So. (R) | 6-3 | 281 | Chesapeake, Va. | Atlantic Shores Christian | 93 | Lissemore, Sean | So. | 6-4 | 271 |
| 76 | Raxter, Josh | 0L | Fr. (R) | 6-6 | 272 | Marietta, Ga. | Pope | 68 | Pagliaro, James | Fr. | 6-3 | 240 |
| 50 | Reyher, Todd | LB | Jr. (R) | 6-0 | 227 | Williamsburg, Va. | Lafayette | 99 | Pradhanang, Ravi | Fr. | 6-3 | 250 |
| 23 | Riggins, Terrence | RB | Fr. | 6-1 | 215 | Newport News, Va. | Denbigh | 96 | Pulley, Daniel | So. | 6-3 | 281 |
| 89 | Robertson, Eric | WR | So. (R) | 6-2 | 190 | Barboursville, Va. | Albemarle | 94 | Robertson, Harold | Fr. | 6-0 | 295 |
| 94 | Robertson, Harold | DL | Fr. | 6-0 | 295 | Richmond, Va. | Hermitage | 40 | Stover, Michael | Fr. | 6-3 | 235 |
| 34 | Rojas, Chris | LB | Fr. (R) | 5-11 | 200 | Lightfoot, Va. | Bruton | 66 | Toon, Derek | RF | 6-3 | 275 |
| 44 | Rutter, Josh | LB | Jr. (R) | 6-3 | 230 | Union Bridge, Md. | Francis Scott Key | 97 | Tracy, Adrian | So. | 6-4 | 245 |
| 64 | Ryan, Daniel | 0L | Fr. | 6-3 | 260 | Richmond, Va. | Douglas Freeman | 69 | Watts, Carl | RF | 6-3 | 255 |
| 18 | Schmand, Terrance | QB | Fr. | 6-3 | 205 | Buffalo, N.Y. | St. Joseph's Collegiate | | | | | |
| 33 | Schonder, Thomas | RB | Fr. (R) | 5-11 | 186 | Round Hill, Va. | Loudoun Valley | <u>Lin</u> | ebackers (12) | | | |
| 60 | Schrift, Mike | 0L | Fr. | 6-2 | 260 | Reading, Pa. | Muhlenburg | 41 | Alexander, Sheldon | So. | 6-1 | 217 |
| 48 | Steinman, Wes | LB | Fr. (R) | 6-2 | 215 | Wilmington, N.C. | Hoggard | 54 | Dewispelaeire, Nick | RF | 6-0 | 215 |
| <u>71</u> | Stewart, Brad | 0L | Sr. (R) | 6-3 | 287 | Bethel Park, Pa. | Bethel Park | 13 | Francks, Evan | RF | 5-11 | 210 |
| 40 | Stover, Michael | DE | Fr. | 6-3 | 235 | Millersville, Pa. | Penn Manor | 35 | Horvath, Ryan | Jr | 6-1 | 225 |
| 78 | Sutton, Chris | 0L | Fr. | 6-2 | 267 | Warrenton, Va. | Fauquier | 52 | Hyde, Marcus | Fr. | 6-3 | 225 |
| 66 | Toon, Derek | DL | Fr. (R) | 6-3 | 275 | Chester, Va. | Matoaca | 39 | O'Neill, T.J. | Jr | 6-1 | 231 |
| 97 | Tracy, Adrian | DL | So. (R) | 6-4 | 245 | Sterling, Va. | Potomac Falls | 21 | Pigram, Michael | So | 5-10 |) 220 |
| 49 | Trantin, Jake | LB | Fr. | 6-1 | 225 | Severn, Md. | Archbishop Spalding | 50 | Reyher, Todd | So | 6-0 | 227 |
| 98 | Varno, Rob | TE | So. (R) | 6-5 | 218 | Wilmington, N.C. | Hoggard | 34 | Rojas, Chris | RF | 5-11 | 200 |
| 5 | Viola, Tony | RB | Sr. (R) | 6-1 | 216 | Broadway, Va. | Stonewall Jackson | 44 | Rutter, Josh | So | 6-3 | 230 |
| 69 | Watts, Carl | DL | Fr. (R) | 6-3 | 255 | Midlothian, Va. | James River | 48 | Steinman, Wes | RF | 6-2 | 215 |
| 38 | Wells, Terrell | DB | Fr. | 5-10 | 180 | Louisa, Va. | Louisa County | 49 | Trantin, Jake | Fr. | 6-1 | 225 |
| 28 | Woolfolk, Ryan | RB | Fr. | 5-11 | 185 | Atlanta, Ga. | Holy Innocent | | | | | |
| | | | | | | | | Dot | Encive Packs (12) | | | |

Tribe Numerical Roster

| No. | Name Pos. | 34 | Rojas, Chris | 67 | Cochran, Brent OL |
|-----|------------------------|----|-----------------------|----|---------------------------|
| 2 | Mack, ElliottWR | 35 | Horvath, Ryan LB | 68 | Pagliaro, James DE |
| 3 | Dill, MarshallWR | 36 | Downey, Nick DB | 69 | Watts, Carl DL |
| 4 | McAulay, D.J | 37 | Cox, Derek DB | 71 | Stewart, Brad OL |
| 5 | Viola, Tony RB | 38 | Wells, Terrell DB | 72 | Oliver, Justin OL |
| 6 | Caldwell, David DB | 39 | O'Neill, T.JLB | 73 | Miller, Tyler OL |
| 7 | Callahan, MikeQB | 40 | Stover, Michael DE | 75 | O'Brien, Eric OL |
| 8 | Holmes, DeBrian RB | 41 | Alexander, Sheldon DB | 76 | Raxter, Joshua OL |
| 9 | Harris, Max DB | 42 | Johnson, Fred DB | 77 | Marcey, Jake OL |
| 10 | Potts, Michael QB | 43 | Hobson, Jimmy | 78 | Sutton, Chris OL |
| 11 | Phillips, Jake QB | 44 | Rutter, JoshLB | 79 | Grant, Michael OL |
| 13 | Francks, Evan LB | 45 | Falbo, Graham | 80 | Pate, Brian |
| 15 | Hill, ChaseWR | 46 | Otey, MattFB | 81 | Dohse, CameronWR |
| 16 | Archer, R.JQB | 47 | Newby, Mario DB | 82 | Muro, Evan |
| 17 | Livingston, Robert DB | 48 | Steinman, Wes LB | 83 | Hissong, Gareth |
| 18 | Schmand, Terrance QB | 49 | Trantin, JakeLB | 86 | Atchison, AndrewTE |
| 19 | Mangas, D.JQB | 50 | Reyher, ToddLB | 87 | Miller, DavidK/P |
| 21 | Pigram, MichaelLB | 51 | Kelley, Tim OL | 88 | Conyers, TerreonWR |
| 22 | Houff, David DB | 52 | Hyde, Marcus LB | 89 | Robertson, EricWR |
| 23 | Riggins, Terrence RB | 53 | Hiteshew, Luke OL | 90 | Brooks, Sean DL |
| 24 | Cottingham, Ben DB | 54 | Dewispelaere, Nick LB | 91 | Hidalgo-Nice, Mitchell DL |
| 25 | Marriner, Courtland RB | 55 | Hally, Zach DE | 92 | Jones, Ryan DL |
| 26 | Alvarado, Michael DB | 56 | Muse, C.J OL | 93 | Lissemore, Sean DL |
| 27 | Nicholas, JoeWR | 57 | Donker, Dan OL | 94 | Robertson, Harold DL |
| 28 | Woolfolk, Ryan RB | 58 | Jean-Pierre, Bryan DL | 95 | Herbert, C.J DL |
| 29 | Neal, James DB | 60 | Schrift, Mike OL | 96 | Pulley, Daniel DL |
| 30 | Nickerson, Matt RB | 62 | McCutcheon, Thomas OL | 97 | Tracy, Adrian DL |
| 31 | Boykin, Obie | 63 | Hill, Keith OL | 98 | Varno, Rob |
| 31a | O'Connor, Jake DB | 64 | Ryan, Daniel OL | 99 | Pradhanang, Ravi DE |
| 32 | Degnan, Dustin | 65 | Allison, Kyle DL | | |
| 33 | Schonder, Thomas RB | 66 | Toon, Derek DL | | |

Defensive Backs (13) 26 Alvarado, Michael RF 6-0 198 6 Caldwell, David So. 5-11 205 24 Cottingham, Ben RF 5-9 162 37 Cox, Derek Jr. 6-1 193 36 Downey, Nick Fr. 5-10 175 9 Harris, Max So. 5-10 189 22 Houff, David Jr. 6-1 200 42 Johnson, Fred So. 6-1 195 17 Livingston, Robert So. 6-3 220 29 Neal, James Fr. 5-9 180 47 Newby, Mario RF 6-0 190 31 O'Connor, Jake Fr. 6-0 185

| 38 | Wells, Terrell | Fr. | 5-10 | 180 |
|------------|----------------|-----|------|-----|
| <u>Spe</u> | ecialists (2) | | | |
| 87 | Miller, David | RF | 6-0 | 177 |
| 80 | Pate, Brian | So. | 5-9 | 175 |



Start Chart / Red Zone

Game-By-Game Starters

| | Delaware | VMI | Liberty | Va. Tech | Towson | Villanova | Maine | UMass | Hofstra | JMU | Richmond |
|----|------------|-----|---------|----------|--------|-----------|-------|-------|---------|-----|----------|
| QB | Phillips | | · | | | | | | | | |
| TB | Holmes | | | | | | | | | | |
| FB | Archer* | | | | | | | | | | |
| WR | McAulay | | | | | | | | | | |
| | Mack | | | | | | | | | | |
| TE | Atchison | | | | | | | | | | |
| LT | Cochran | | | | | | | | | | |
| | Grant | | | | | | | | | | |
| C | Hiteshew | | | | | | | | | | |
| | Muse | | | | | | | | | | |
| RT | Stewart | | | | | | | | | | |
| | | | | | | | | | | | |
| DE | Herbert | | | | | | | | | | |
| DE | Tracy | | | | | | | | | | |
| DT | Lissemore | | | | | | | | | | |
| DT | Jones | | | | | | | | | | |
| | 0'Neill | | | | | | | | | | |
| | Rutter | | | | | | | | | | |
| | Pigram | | | | | | | | | | |
| SS | - | | | | | | | | | | |
| FS | Livingston | | | | | | | | | | |
| CB | Harris | | | | | | | | | | |
| CB | Сох | | | | | | | | | | |

*W&M started with three wide receivers and no fullback.

Tribe in the Red Zone

| William and Ma | ry Offense In the Re | ed Zone | | | | |
|----------------|----------------------|---------|--------|--------------|-------------|------------|
| Opponent | WM In Red Zone | WM TDs | WM FGs | WM FG Missed | WM No Score | RZ Score % |
| Delaware | 5 | 2 | 1 | 1 | 0 | 60.0 |
| VMI | | | | | | |
| Liberty | | | | | | |
| Virginia Tech | | | | | | |
| Towson | | | | | | |
| Villanova | | | | | | |
| Maine | | | | | | |
| Massachusetts | | | | | | |
| Hofstra | | | | | | |
| James Madison | | | | | | |
| Richmond | | | | | | |
| | | | | | | |

Opponents in the Red Zone

| Opponent | Opp. in RZ | Opp. TDs | Opp. FGs | Opp. FG Missed | Opp. No Score | Opp Score % |
|----------------|------------|----------|----------|--|---------------|-------------|
| Delaware | <u> </u> | <u> </u> | <u> </u> | 0 <u>0000-000-000-000-000-000-000-000-000-</u> | 0 | 100.0 |
| | 0 | 0 | 0 | 0 | 0 | 100.0 |
| VMI | | | | | | |
| Liberty | | | | | | |
| Virginia Tech | | | | | | |
| Towson | | | | | | |
| Villanova | | | | | | |
| Maine | | | | | | |
| Massachusetts | | | | | | |
| <u>Hofstra</u> | | | | | | |
| James Madison | | | | | | |
| Richmond | | | | | | |

Game 2 • William and Mary at VMI • Sept. 8, 2007 • 1 p.m. • Foster Stadium

Tribe Single-Game Highs

Individual Single-Game Highs

| | | ioum omgio aumo mgno | |
|------------------------|---|-------------------------|--------------------------|
| | | | |
| Pass Completions: | | Pass Completions: | |
| Passing Yards: | | Passing Yards: | |
| Passing TDs: | | Passing TDs: | |
| Rushing Attempts: | 17, D. Holmes vs. Delaware, 8/30 | Yards Per Completion: | 16.7, vs. Delaware, 8/30 |
| Rushing Yards: | 53, D. Holmes vs. Delaware, 8/30 | Rushing Attempts: | |
| Rushing TDs: | | Rushing Yards: | |
| Receptions: | | Rushing TDs: | |
| Receiving Yards: | 161, D. McAulay vs. Delaware, 8/30 | Yards Per Rush: | |
| Receiving TDs: | 1, D. McAulay and D. Atchison vs. Delaware, 8/30 | Total Yards: | |
| Total Offensive Yards: | | Points Scored: | |
| All-Purpose Yards: | 158, C. Marriner vs. Delaware, 8/30 | TDs Scored: | |
| Total Points: | | Total Plays: | |
| Points Kicking: | | Field Goals Made: | |
| Points Rushing: | | Field Goals Attempted: | |
| Points Receiving: | 6, D. McAulay and D. Atchison vs. Delaware, 8/30 | PATs Attempted: | |
| Field Goals Made: | | PATs Made: | |
| Field Goals Attempted: | | Punts: | |
| PATs Attempted: | | Punting Yards: | |
| PATs Made: | | Punting Average: | |
| Punts: | | Punt Returns: | n/a |
| Punting Yards: | | Punt Return Yards: | n/a |
| Punting Average: | | Kickoff Returns: | |
| Punt Returns: | n/a | Kickoff Return Yards: | 155, vs. Delaware, 8/30 |
| Punt Return Yards: | n/a | Kickoff Return Average: | 19.4, vs. Delaware, 8/30 |
| Kickoff Returns: | 6, C. Marriner vs. Delaware, 8/30 | Interceptions: | n/a |
| Kickoff Return Yards: | 137, C. Marriner vs. Delaware, 8/30 | Interception Yards: | n/a |
| Kickoff Return Avg: | | Forced Fumbles: | 1, vs. Delaware, 8/30 |
| Interceptions: | n/a | Fumble Return Yards: | |
| Interception Yards: | n/a | Turnovers Gained: | 1, vs. Delaware, 8/30 |
| Tackles: | 13, M. Pigram vs. Delaware, 8/30 | Turnovers Lost: | n/a |
| Solo Tackles: | 5, M. Pigram and R. Livingston vs. Delaware, 8/30 | Sacks: | |
| | | Sacks Allowed: | |
| Sacks: | | First Downs: | |
| Pass Breakups: | | Third Down Conv. %: | |
| · | | | |
| | | B 1.1 | |

| rass Allempis. | |
|---------------------------|---------------------------|
| Pass Completions: | |
| Passing Yards: | |
| Passing TDs: | |
| Yards Per Completion: | 16.7, vs. Delaware, 8/30 |
| Rushing Attempts: | |
| Rushing Yards: | 109, vs. Delaware, 8/30 |
| Rushing TDs: | 1, vs. Delaware, 8/30 |
| Yards Per Rush: | |
| Total Yards: | 542, vs. Delaware, 8/30 |
| Points Scored: | |
| TDs Scored: | |
| Total Plays: | |
| Field Goals Made: | 1, vs. Delaware, 8/30 |
| Field Goals Attempted: | |
| PATs Attempted: | 4, vs. Delaware, 8/30 |
| PATs Made: | 4, vs. Delaware, 8/30 |
| Punts: | 2, vs. Delaware, 8/30 |
| Punting Yards: | |
| Punting Average: | 42.0, vs. Delaware, 8/30 |
| Punt Returns: | n/a |
| Punt Return Yards: | n/a |
| Kickoff Returns: | |
| Kickoff Return Yards: | 155, vs. Delaware, 8/30 |
| Kickoff Return Average: | 19.4, vs. Delaware, 8/30 |
| Interceptions: | n/a |
| Interception Yards: | n/a |
| Forced Fumbles: | 1, vs. Delaware, 8/30 |
| Fumble Return Yards: | |
| Turnovers Gained: | 1, vs. Delaware, 8/30 |
| Turnovers Lost: | n/a |
| Sacks: | 1, vs. Delaware, 8/30 |
| Sacks Allowed: | |
| First Downs: | |
| Third Down Conv. %: | |
| Fourth Down Conversion %: | |
| Penalties: | |
| Penalty Yards: | |
| Possession Time: | 30:05, vs. Delaware, 8/30 |
| | |

S M WEN

Team Single-Game Highs

Game-By-Game Individual Highs

| <u>Opponent</u> | Pass Att. | Pass Yards | Rushes | Rush. Yds | Receptions | Rec. Yds. | Tackles | TFLs | Sacks |
|---------------------|--------------|---------------|------------|------------|------------|--------------|------------|--------------------|----------------|
| Delaware | 42, Phillips | 433, Phillips | 17, Holmes | 53, Holmes | 7, McAulay | 162, McAulay | 13, Pigram | 1.0, Three players | 1.0, Lissemore |
| at VMI | | | | | | - | | | |
| Liberty | | | | | | | | | |
| <u>at VT</u> | | | | | | | | | |
| Towson | | | | | | | | | |
| <u>at Villanova</u> | | | | | | | | | |
| <u>at Maine</u> | | | | | | | | | |
| UMass | | | | | | | | | |
| <u>at Hofstra</u> | | | | | | | | | |
| JMU | | | | | | | | | |
| <u>at Richmono</u> | d | | | | | | | | |

Opponent Individual Single-Game Highs

71000

| Pass Attempts: | |
|-------------------------|---------------------------------------|
| Pass Completions: | |
| Passing Yards: | |
| Passing TDs: | |
| Rushing Attempts: | |
| Rushing Yards: | |
| Rushing TDs: | 6, 0. Cuff (UD), 8/30 |
| Receptions: | 5, K. Michaud (UD), 8/30 |
| Receiving Yards: | |
| Receiving TDs: | |
| Total Offensive Yards: | |
| All Purpose Yards: | |
| Total Points: | |
| Points Kicking: | |
| Points Rushing: | |
| Points Receiving: | |
| Field Goals Made: | n/a |
| Field Goals Attempted: | n/a |
| PATs Attempted: | |
| PATs Made: | |
| Punts: | |
| Punting Yards: | |
| Punting Average: | |
| Punt Returns: | |
| Punt Return Yards: | |
| Kickoff Returns: | 2, K. Michaud and A. Hicks (UD), 8/30 |
| Kickoff Return Yards: | |
| Kickoff Return Average: | |
| Interceptions: | n/a |
| Interception Yards: | n/a |
| Tackles: | |
| Solo Tackles: | 6, A. Hicks and E. Johnson (UD), 8/30 |
| Tackles for loss: | |
| Sacks: | |
| Pass Breakups: | |
| | |
| | |

Tribe Longest Plays of the Season

| Rush: 1 | 3, J. Phillips and D. Holmes vs. Delaware, 8/30 |
|----------------|---|
| Rushing TD: | 1, J. Phillips vs. Delaware, 8/30 |
| Pass: | 50, J. Phillips to D. Atchison vs. Delaware, 8/30 |
| Passing TD: | 50, J. Phillips to D. Atchison vs. Delaware, 8/30 |
| Punt Return: | n/a |
| Kickoff Ret: | |
| INT Return: | n/a |
| Fumble Return: | |
| Punt: | 44, D. Miller vs. Delaware, 8/30 |
| Field Goal: | |
| Drive: | 80, 20 plays, 8:23, FG, vs. Delaware, 8/30 |

Opponent Highs / Long Plays

Opponent Team Single-Game Highs (2006)

| Pass Attempts: 23, Delaware, 8/30 Pass Completions: 19, Delaware, 8/30 Passing Yards: 202, Delaware, 8/30 Passing TDs: 1, Delaware, 8/30 Yards Per Completion: 10.6, Delaware, 8/30 Rushing Attempts: 46, Delaware, 8/30 Rushing Yards: 281, Delaware, 8/30 Rushing Yards: 6, Delaware, 8/30 Rushing TDs: 6, Delaware, 8/30 Yards Per Rush: 61, Delaware, 8/30 Yards Per Rush: 61, Delaware, 8/30 Total Yards: 483, Delaware, 8/30 Points Scored: 49, Delaware, 8/30 Touchdowns Scored: 7, Delaware, 8/30 Total Plays: 69, Delaware, 8/30 Field Goals Made: n/a Field Goals Attempted: n/a PATS Attempted: 7, Delaware, 8/30 Punts: 2, Delaware, 8/30 Punting Yards: 98, Delaware, 8/30 Punting Average: 49.0, Delaware, 8/30 Punt Returns: 1, Delaware, 8/30 Punt Return Yards: 8, Delaware, 8/30 Rickoff Returns: 4, Delaware, 8/30 Kickoff Returns: 1 | | |
|---|---------------------------|-----------------------------|
| Passing Yards: 202, Delaware, 8/30 Passing TDs: 1, Delaware, 8/30 Yards Per Completion: 10.6, Delaware, 8/30 Rushing Attempts: 46, Delaware, 8/30 Rushing Yards: 281, Delaware, 8/30 Rushing TDs: 6, Delaware, 8/30 Yards Per Rush: 6.1, Delaware, 8/30 Yards Per Rush: 6.1, Delaware, 8/30 Total Yards: 443, Delaware, 8/30 Points Scored: 49, Delaware, 8/30 Touchdowns Scored: 7, Delaware, 8/30 Total Plays: 69, Delaware, 8/30 Field Goals Made: n/a Field Goals Attempted: n/a PATs Attempted: 7, Delaware, 8/30 Punts: 2, Delaware, 8/30 Punting Yards: 98, Delaware, 8/30 Punting Yards: 98, Delaware, 8/30 Punting Average: 49.0, Delaware, 8/30 Punt Returns: 1, Delaware, 8/30 Punt Returns: 1, Delaware, 8/30 Punt Return Yards: 13, Delaware, 8/30 Rickoff Return Average: 20.0, Delaware, 8/30 Kickoff Return Average: 1, Delaware, 8/30 Interceptions: </td <td></td> <td></td> | | |
| Passing TDs: 1, Delaware, 8/30 Yards Per Completion: 10.6, Delaware, 8/30 Rushing Attempts: 46, Delaware, 8/30 Rushing Yards: 281, Delaware, 8/30 Rushing TDs: 6, Delaware, 8/30 Yards Per Rush: 6.1, Delaware, 8/30 Yards Per Rush: 6.1, Delaware, 8/30 Total Yards: 483, Delaware, 8/30 Points Scored: 49, Delaware, 8/30 Touchdowns Scored: 7, Delaware, 8/30 Total Plays: 69, Delaware, 8/30 Field Goals Made: n/a Field Goals Attempted: n/a PATs Attempted: 7, Delaware, 8/30 Punts: 2, Delaware, 8/30 Punting Yards: 98, Delaware, 8/30 Punting Yards: 98, Delaware, 8/30 Punting Average: 49.0, Delaware, 8/30 Punt Return Yards: 1, Delaware, 8/30 Punt Return Yards: 1, Delaware, 8/30 Rickoff Return Yards: 1, Delaware, 8/30 Rickoff Return Yards: n/a Interceptions: n/a Interceptions: n/a Interceptions: n/a | Pass Completions: | |
| Yards Per Completion: 10.6, Delaware, 8/30 Rushing Attempts: 46, Delaware, 8/30 Rushing Yards: 281, Delaware, 8/30 Rushing TDs: 6, Delaware, 8/30 Yards Per Rush: 6.1, Delaware, 8/30 Total Yards: 483, Delaware, 8/30 Points Scored: 49, Delaware, 8/30 Touchdowns Scored: 7, Delaware, 8/30 Total Plays: 69, Delaware, 8/30 Total Plays: 69, Delaware, 8/30 Field Goals Made: n/a Field Goals Attempted: n/a PATS Attempted: 7, Delaware, 8/30 Puntis: 2, Delaware, 8/30 Puntis: 2, Delaware, 8/30 Punting Yards: 98, Delaware, 8/30 Punting Yards: 13, Delaware, 8/30 Punt Returns: 1, Delaware, 8/30 Punt Return Yards: 80, Delaware, 8/30 Kickoff Return Yards: 80, Delaware, 8/30 Kickoff Return Yards: 1, Delaware, 8/30 Miterceptions: n/a Interception Yards: n/a Interception Yards: n/a Torrovers Gained: n/a < | Passing Yards: | |
| Rushing Attempts: 46, Delaware, 8/30 Rushing Yards: 281, Delaware, 8/30 Rushing TDs: 6, Delaware, 8/30 Yards Per Rush: 6.1, Delaware, 8/30 Total Yards: 483, Delaware, 8/30 Points Scored: 49, Delaware, 8/30 Touchdowns Scored: 7, Delaware, 8/30 Touchdowns Scored: 7, Delaware, 8/30 Total Plays: 69, Delaware, 8/30 Field Goals Made: n/a Field Goals Attempted: n/a PATS Attempted: 7, Delaware, 8/30 Puntis: 2, Delaware, 8/30 Puntis: 2, Delaware, 8/30 Punting Yards: 98, Delaware, 8/30 Punting Average: 49.0, Delaware, 8/30 Punt Returns: 1, Delaware, 8/30 Punt Return Yards: 13, Delaware, 8/30 Kickoff Return Yards: 80, Delaware, 8/30 Kickoff Return Yards: n/a Interceptions: n/a Interception Yards: n/a Interception Yards: n/a Torcod Fumbles: 1, Delaware, 8/30 Sacks: 3, Delaware, 8/30 Sacks: </td <td>Passing TDs:</td> <td></td> | Passing TDs: | |
| Rushing Yards:281, Delaware, 8/30Rushing TDs:6, Delaware, 8/30Yards Per Rush:6.1, Delaware, 8/30Total Yards:483, Delaware, 8/30Points Scored:49, Delaware, 8/30Touchdowns Scored:7, Delaware, 8/30Total Plays:69, Delaware, 8/30Total Plays:69, Delaware, 8/30Field Goals Made:n/aField Goals Attempted:n/aPATs Attempted:7, Delaware, 8/30Punts:2, Delaware, 8/30Punts:2, Delaware, 8/30Punts:98, Delaware, 8/30Punting Yards:98, Delaware, 8/30Punting Yards:98, Delaware, 8/30Punt Returns:1, Delaware, 8/30Punt Returns:1, Delaware, 8/30Punt Return Yards:4, Delaware, 8/30Kickoff Return Yards:80, Delaware, 8/30Kickoff Return Yards:1, Delaware, 8/30Interceptions:n/aInterceptions:n/aIntrovers Gained:n/aInurnovers Gained:n/aIntrovers Lost:1, Delaware, 8/30Sacks:3, Delaware, 8/30Sacks:26, Delaware, 8/30First Downs:26, Delaware, 8/30First Downs:70.0, Delaware(1-1), 8/30Penalties:4, Delaware, 8/30Pantards:4, Delaware, 8/30Pantards:4, Delaware, 8/30Pantards:4, Delaware, 8/30Pantards:1, Delaware, 8/30Pantards:1, Delaware, 8/30Pantards:4, Delaware, 8/30 <td>Yards Per Completion:</td> <td> 10.6, Delaware, 8/30</td> | Yards Per Completion: | 10.6, Delaware, 8/30 |
| Rushing TDs: 6, Delaware, 8/30 Yards Per Rush: 6.1, Delaware, 8/30 Total Yards: 483, Delaware, 8/30 Points Scored: 49, Delaware, 8/30 Touchdowns Scored: 7, Delaware, 8/30 Touchdowns Scored: 7, Delaware, 8/30 Touchdowns Scored: 7, Delaware, 8/30 Total Plays: 69, Delaware, 8/30 Field Goals Made: n/a Field Goals Attempted: n/a PATs Attempted: 7, Delaware, 8/30 Putts: 2, Delaware, 8/30 Punts: 98, Delaware, 8/30 Punting Yards: 98, Delaware, 8/30 Punting Yards: 98, Delaware, 8/30 Punt Returns: 1, Delaware, 8/30 Punt Return Yards: 1, Delaware, 8/30 Punt Return Yards: 4, Delaware, 8/30 Kickoff Return Yards: 80, Delaware, 8/30 Kickoff Return Yards: 1, Delaware, 8/30 Interceptions: n/a Interception Yards: n/a Interception Yards: n/a Interception Yards: n/a Interception Yards: n/a Intercept | Rushing Attempts: | |
| Yards Per Rush:6.1, Delaware, 8/30Total Yards: | Rushing Yards: | |
| Total Yards: | Rushing TDs: | 6, Delaware, 8/30 |
| Points Scored:49, Delaware, 8/30Touchdowns Scored:7, Delaware, 8/30Total Plays:69, Delaware, 8/30Field Goals Made:n/aField Goals Attempted:n/aPATs Attempted:7, Delaware, 8/30PATs Made:7, Delaware, 8/30Puntis:2, Delaware, 8/30Puntis:98, Delaware, 8/30Punting Yards:98, Delaware, 8/30Punting Average:49.0, Delaware, 8/30Punt Returns:1, Delaware, 8/30Punt Returns:13, Delaware, 8/30Rickoff Return Yards:80, Delaware, 8/30Kickoff Return Yards:80, Delaware, 8/30Kickoff Return Yards:80, Delaware, 8/30Kickoff Return Yards:13, Delaware, 8/30Kickoff Return Yards:14, Delaware, 8/30Kickoff Return Yards:10, Delaware, 8/30Kickoff Return Yards:1, Delaware, 8/30Kickoff Return Average:1, Delaware, 8/30Kickoff Return Average:1, Delaware, 8/30Kickoff Return Yards:1, Delaware, 8/30Fumble Return Yards:1, Delaware, 8/30Furnovers Gained:1, Delaware, 8/30Sacks:3, Delaware, 8/30Sacks Allowed:1, Delaware, 8/30First Downs:26, Delaware, 8/30Furth Down Conversion %:70.0, Delaware(7-10, 8/30Penalties:4, Delaware, 8/30Penalties:4, Delaware, 8/30Penalties:4, Delaware, 8/30 | Yards Per Rush: | 6.1, Delaware, 8/30 |
| Touchdowns Scored: | Total Yards: | |
| Total Plays: | Points Scored: | |
| Field Goals Made:n/aField Goals Attempted:n/aPATs Attempted:7, Delaware, 8/30PATs Made:7, Delaware, 8/30Punts:2, Delaware, 8/30Punting Yards:98, Delaware, 8/30Punting Average:49.0, Delaware, 8/30Punt Returns:1, Delaware, 8/30Punt Returns:13, Delaware, 8/30Punt Returns:4, Delaware, 8/30Nickoff Return Yards:80, Delaware, 8/30Kickoff Return Yards:80, Delaware, 8/30Kickoff Return Yards:80, Delaware, 8/30Kickoff Return Yards:80, Delaware, 8/30Kickoff Return Yards:n/aInterceptions:n/aInterceptions:n/aInterceptions:n/aInterceptions:n/aForced Fumbles:n/aIurnovers Gained:n/aIurnovers Lost:1, Delaware, 8/30Sacks:3, Delaware, 8/30First Downs:26, Delaware, 8/30First Down Conversion %:70.0, Delaware (7-10), 8/30Fourth Down Conversion %:100.0, Delaware (1-1), 8/30Penalties:4, Delaware, 8/30Penalties:4, Delaware, 8/30Penalties:45, Delaware, 8/30 | Touchdowns Scored: | |
| Field Goals Attempted: n/a PATs Attempted: 7, Delaware, 8/30 PATs Made: 7, Delaware, 8/30 Punts: 2, Delaware, 8/30 Punting Yards: 98, Delaware, 8/30 Punting Varage: 98, Delaware, 8/30 Punting Average: 99, Delaware, 8/30 Punt Returns: 1, Delaware, 8/30 Punt Returns: 1, Delaware, 8/30 Rickoff Returns: 4, Delaware, 8/30 Kickoff Return Yards: 80, Delaware, 8/30 Kickoff Return Yards: 80, Delaware, 8/30 Kickoff Return Yards: 80, Delaware, 8/30 Kickoff Return Yards: n/a Interceptions: n/a Interceptions: n/a Forced Fumbles: n/a Furnovers Gained: n/a Turnovers Lost: 1, Delaware, 8/30 Sacks: 3, Delaware, 8/30 Sacks: 3, Delaware, 8/30 First Downs: 26, Delaware, 8/30 First Down Conversion %: 70.0, Delaware (7-10), 8/30 Fourth Down Conversion %: 100.0, Delaware (7-10), 8/30 Penalties: 4, Delaware, 8/30 <td>Total Plays:</td> <td> 69, Delaware, 8/30</td> | Total Plays: | 69, Delaware, 8/30 |
| PATs Attempted: 7, Delaware, 8/30 PATs Made: 7, Delaware, 8/30 Punts: 2, Delaware, 8/30 Punting Yards: 98, Delaware, 8/30 Punting Average: 49.0, Delaware, 8/30 Punt Returns: 1, Delaware, 8/30 Punt Returns: 1, Delaware, 8/30 Punt Returns: 1, Delaware, 8/30 Punt Return Yards: 4, Delaware, 8/30 Kickoff Return Yards: 80, Delaware, 8/30 Kickoff Return Yards: 80, Delaware, 8/30 Kickoff Return Yards: n/a Interceptions: n/a Interceptions: n/a Interception Yards: n/a Furnovers Gained: n/a Turnovers Lost: 1, Delaware, 8/30 Sacks: 3, Delaware, 8/30 Sacks Allowed: 1, Delaware, 8/30 First Downs: 26, Delaware, 8/30 Fourth Down Conversion %: 70.0, Delaware(1-1), 8/30 Penalties: 4, Delaware, 8/30 Pounter 100.0, Delaware(1-1), 8/30 Penalties: 4, Delaware, 8/30 | Field Goals Made: | n/a |
| PATs Made:7, Delaware, 8/30Punts:2, Delaware, 8/30Punting Yards:98, Delaware, 8/30Punting Average:49.0, Delaware, 8/30Punt Returns:1, Delaware, 8/30Punt Returns:13, Delaware, 8/30Vickoff Returns:4, Delaware, 8/30Kickoff Return Yards:80, Delaware, 8/30Kickoff Return Yards:80, Delaware, 8/30Kickoff Return Yards:80, Delaware, 8/30Kickoff Return Average:20.0, Delaware, 8/30Interceptions:n/aInterceptions:n/aInterception Yards:n/aForced Fumbles:1, Delaware, 8/30Fumble Return Yards:n/aTurnovers Gained:n/a1, Delaware, 8/30Sacks:Sacks:3, Delaware, 8/30Sacks:26, Delaware, 8/30First Downs:70.0, Delaware (7-10), 8/30Fourth Down Conversion %:100.0, Delaware(1-1), 8/30Penalties:4, Delaware, 8/30Penalties:45, Delaware, 8/30 | Field Goals Attempted: | n/a |
| Punts:2, Delaware, 8/30Punting Yards:98, Delaware, 8/30Punting Average:49.0, Delaware, 8/30Punt Returns:1, Delaware, 8/30Punt Returns:13, Delaware, 8/30Punt Return Yards:13, Delaware, 8/30Kickoff Returns:4, Delaware, 8/30Kickoff Return Yards:80, Delaware, 8/30Kickoff Return Vards:80, Delaware, 8/30Kickoff Return Average:20.0, Delaware, 8/30Interceptions:n/aInterceptions:n/aForced Fumbles:n/aInturnovers Gained:n/aTurnovers Lost:1, Delaware, 8/30Sacks:3, Delaware, 8/30First Downs:26, Delaware, 8/30First Downs:70.0, Delaware (7-10), 8/30Fourth Down Conversion %:100.0, Delaware(1-1), 8/30Penalties:45, Delaware, 8/30 | PATs Attempted: | |
| Punting Yards:98, Delaware, 8/30Punting Average:49.0, Delaware, 8/30Punt Returns:1, Delaware, 8/30Punt Return Yards:13, Delaware, 8/30Kickoff Return Yards:4, Delaware, 8/30Kickoff Return Yards:80, Delaware, 8/30Kickoff Return Yards:80, Delaware, 8/30Kickoff Return Average:20.0, Delaware, 8/30Interceptions:n/aInterceptions:n/aForced Fumbles:n/aForced Fumbles:n/aTurnovers Gained:n/aTurnovers Lost:1, Delaware, 8/30Sacks:3, Delaware, 8/30First Downs:26, Delaware, 8/30First Downs:70.0, Delaware (7-10), 8/30Fourth Down Conversion %:100.0, Delaware (1-1), 8/30Penalties:4, Delaware, 8/30Penalties:45, Delaware, 8/30 | PATs Made: | |
| Punting Average:49.0, Delaware, 8/30Punt Returns:1, Delaware, 8/30Punt Return Yards:13, Delaware, 8/30Kickoff Returns:4, Delaware, 8/30Kickoff Return Yards:80, Delaware, 8/30Kickoff Return Average:20.0, Delaware, 8/30Interceptions:n/aInterceptions:n/aInterception Yards:n/aForced Fumbles:1, Delaware, 8/30Furnovers Gained:n/aTurnovers Lost:1, Delaware, 8/30Sacks:3, Delaware, 8/30Sacks Allowed:1, Delaware, 8/30First Downs:26, Delaware, 8/30Fourth Down Conversion %:70.0, Delaware(7-10), 8/30Penalties:4, Delaware, 8/30Penalties:45, Delaware, 8/30 | Punts: | |
| Punt Returns:1, Delaware, 8/30Punt Return Yards:13, Delaware, 8/30Kickoff Returns:4, Delaware, 8/30Kickoff Return Yards:80, Delaware, 8/30Kickoff Return Average:20.0, Delaware, 8/30Interceptions:n/aInterceptions:n/aInterceptions:n/aForced Fumbles:1, Delaware, 8/30Fumble Return Yards:n/aTurnovers Gained:n/aTurnovers Lost:1, Delaware, 8/30Sacks:3, Delaware, 8/30Sacks Allowed:1, Delaware, 8/30First Downs:26, Delaware, 8/30Fourth Down Conversion %:100.0, Delaware(1-1), 8/30Penalties:4, Delaware, 8/30 | Punting Yards: | |
| Punt Return Yards:13, Delaware, 8/30Kickoff Returns:4, Delaware, 8/30Kickoff Return Yards:80, Delaware, 8/30Kickoff Return Average:20.0, Delaware, 8/30Interceptions:n/aInterceptions:n/aForced Fumbles:1, Delaware, 8/30Fumble Return Yards:n/aTurnovers Gained:n/a1, Delaware, 8/30Sacks:3, Delaware, 8/30Sacks:3, Delaware, 8/30Sacks:3, Delaware, 8/30First Downs:26, Delaware, 8/30Fourth Down Conversion %:100.0, Delaware(1-1), 8/30Penalties:4, Delaware, 8/30 | Punting Average: | 49.0, Delaware, 8/30 |
| Kickoff Returns:4, Delaware, 8/30Kickoff Return Yards:80, Delaware, 8/30Kickoff Return Average:20.0, Delaware, 8/30Interceptions:n/aInterceptions:n/aForced Fumbles:n/aForced Fumbles:n/aTurnovers Gained:n/aTurnovers Lost:1, Delaware, 8/30Sacks:3, Delaware, 8/30Sacks Allowed:1, Delaware, 8/30First Downs:26, Delaware, 8/30Third Down Conversion %:70.0, Delaware (7-10), 8/30Fourth Down Conversion %:4, Delaware, 8/30Penalties:4, Delaware, 8/30 | Punt Returns: | |
| Kickoff Return Yards:80, Delaware, 8/30Kickoff Return Average:20.0, Delaware, 8/30Interceptions:n/aInterception Yards:n/aForced Fumbles:1, Delaware, 8/30Fumble Return Yards:n/aTurnovers Gained:n/aTurnovers Lost:1, Delaware, 8/30Sacks:3, Delaware, 8/30Sacks Allowed:1, Delaware, 8/30First Downs:26, Delaware, 8/30Third Down Conversion %:70.0, Delaware(1-1), 8/30Penalties:4, Delaware, 8/30 | Punt Return Yards: | |
| Kickoff Return Average:20.0, Delaware, 8/30Interceptions:n/aInterception Yards:n/aForced Fumbles:1, Delaware, 8/30Fumble Return Yards:n/aTurnovers Gained:n/aTurnovers Lost:1, Delaware, 8/30Sacks:3, Delaware, 8/30Sacks:3, Delaware, 8/30Sacks Allowed:1, Delaware, 8/30First Downs:26, Delaware, 8/30Third Down Conversion %:100.0, Delaware(1-1), 8/30Penalties:4, Delaware, 8/30 | Kickoff Returns: | |
| Interceptions:n/aInterception Yards:n/aForced Fumbles:1, Delaware, 8/30Fumble Return Yards:n/aTurnovers Gained:n/aTurnovers Lost:1, Delaware, 8/30Sacks:3, Delaware, 8/30Sacks:3, Delaware, 8/30Sacks Allowed:1, Delaware, 8/30First Downs:26, Delaware, 8/30Third Down Conversion %:100.0, Delaware(1-1), 8/30Penalties:4, Delaware, 8/30 | Kickoff Return Yards: | |
| Interception Yards:n/aForced Fumbles:1, Delaware, 8/30Fumble Return Yards:n/aTurnovers Gained:n/aTurnovers Lost:1, Delaware, 8/30Sacks:3, Delaware, 8/30Sacks:3, Delaware, 8/30Sacks:1, Delaware, 8/30Sacks:26, Delaware, 8/30Third Down Conversion %:70.0, Delaware (7-10), 8/30Fourth Down Conversion %:100.0, Delaware(1-1), 8/30Penalties:4, Delaware, 8/30 | Kickoff Return Average: | |
| Forced Fumbles:1, Delaware, 8/30Fumble Return Yards:n/aTurnovers Gained:n/aTurnovers Lost:1, Delaware, 8/30Sacks:3, Delaware, 8/30Sacks:3, Delaware, 8/30Sacks Allowed:1, Delaware, 8/30First Downs:26, Delaware, 8/30Third Down Conversion %:70.0, Delaware (7-10), 8/30Fourth Down Conversion %:100.0, Delaware(1-1), 8/30Penalties:4, Delaware, 8/30 | Interceptions: | n/a |
| Fumble Return Yards:n/aTurnovers Gained:n/aTurnovers Lost:1, Delaware, 8/30Sacks:3, Delaware, 8/30Sacks Allowed:1, Delaware, 8/30First Downs:26, Delaware, 8/30Third Down Conversion %:70.0, Delaware (7-10), 8/30Fourth Down Conversion %:100.0, Delaware(1-1), 8/30Penalties:4, Delaware, 8/30 | Interception Yards: | n/a |
| Fumble Return Yards:n/aTurnovers Gained:n/aTurnovers Lost:1, Delaware, 8/30Sacks:3, Delaware, 8/30Sacks Allowed:1, Delaware, 8/30First Downs:26, Delaware, 8/30Third Down Conversion %:70.0, Delaware (7-10), 8/30Fourth Down Conversion %:100.0, Delaware(1-1), 8/30Penalties:4, Delaware, 8/30 | Forced Fumbles: | |
| Turnovers Lost: 1, Delaware, 8/30 Sacks: 3, Delaware, 8/30 Sacks Allowed: 1, Delaware, 8/30 First Downs: 26, Delaware, 8/30 Third Down Conversion %: 70.0, Delaware (7-10), 8/30 Fourth Down Conversion %: 100.0, Delaware(1-1), 8/30 Penalties: 4, Delaware, 8/30 Penalty Yards: 45, Delaware, 8/30 | Fumble Return Yards: | n/a |
| Sacks: 3, Delaware, 8/30 Sacks Allowed: 1, Delaware, 8/30 First Downs: 26, Delaware, 8/30 Third Down Conversion %: 70.0, Delaware (7-10), 8/30 Fourth Down Conversion %: 100.0, Delaware(1-1), 8/30 Penalties: 4, Delaware, 8/30 Penalty Yards: 45, Delaware, 8/30 | Turnovers Gained: | n/a |
| Sacks Allowed: 1, Delaware, 8/30 First Downs: 26, Delaware, 8/30 Third Down Conversion %: 70.0, Delaware (7-10), 8/30 Fourth Down Conversion %: 100.0, Delaware (1-1), 8/30 Penalties: 4, Delaware, 8/30 Penalty Yards: 45, Delaware, 8/30 | Turnovers Lost: | |
| First Downs: 26, Delaware, 8/30 Third Down Conversion %: 70.0, Delaware (7-10), 8/30 Fourth Down Conversion %: 100.0, Delaware (1-1), 8/30 Penalties: 4, Delaware, 8/30 Penalty Yards: 45, Delaware, 8/30 | Sacks: | |
| Third Down Conversion %: 70.0, Delaware (7-10), 8/30 Fourth Down Conversion %: 100.0, Delaware(1-1), 8/30 Penalties: 4, Delaware, 8/30 Penalty Yards: 45, Delaware, 8/30 | Sacks Allowed: | |
| Fourth Down Conversion %: 100.0, Delaware(1-1), 8/30 Penalties: 4, Delaware, 8/30 Penalty Yards: 45, Delaware, 8/30 | First Downs: | |
| Penalties:4, Delaware, 8/30Penalty Yards:45, Delaware, 8/30 | Third Down Conversion %: | 70.0, Delaware (7-10), 8/30 |
| Penalties:4, Delaware, 8/30Penalty Yards:45, Delaware, 8/30 | Fourth Down Conversion %: | 100.0 , Delaware(1-1), 8/30 |
| Penalty Yards: | | |
| Possession Time: | | |
| | Possession Time: | 29:55, Delaware, 8/30 |

Opponent Longest Plays of the Season

| Rush: | |
|-----------------|--|
| Rushing TD: | |
| Pass: | 32, J. Flacco to K. Michaud (UD), 8/30 |
| Passing TD: | 19, J. Flacco to O. Cuff (UD), 8/30 |
| Punt Return: | 13, A. Love (UD), 8/30 |
| Kickoff Return: | |
| INT Return: | n/a |
| Fumble Return: | n/a |
| Punt: | |
| Field Goal: | n/a |
| Drive: | |

Top Offensive Performances

Tribe's Top Offensive Performances

Top Passing Performances

| 1. | 433 | Jake Phillips vs. Delaware | Aug. 30 |
|-----------|-----|----------------------------|---------|
| <u>2.</u> | | | |
| <u>3.</u> | | | |
| 4. | | | |
| 5. | | | |
| <u>6.</u> | | | |
| 7. | | | |
| <u>8.</u> | | | |
| <u>9.</u> | | | |
| 10. | | | |

Top Rushing Performances

| 100 | nasinin | ig i criormaneco | |
|-----------|---------|-----------------------------|---------|
| 1. | 53 | DeBrian Holmes vs. Delaware | Aug. 30 |
| <u>2.</u> | 29 | Jake Phillips vs. Delaware | Aug. 30 |
| <u>3.</u> | 21 | C. Marriner vs. Delaware | Aug. 30 |
| 4. | 6 | D.J. McAulay vs. Delaware | Aug. 30 |
| 5. | | | |
| <u>6.</u> | | | |
| 7. | | | |
| <u>8.</u> | | | |
| <u>9.</u> | | | |
| 10. | | | |
| | | | |

100-yard Rushing Games

Top Receiving Performances

| 100 | neccen | ing i criormaneco | |
|-----|--------|-----------------------------|----------------|
| 1. | 162 | D.J. McAulay vs. Delware | <u>Aug. 30</u> |
| 2. | 139 | Drew Atchison vs. Delaware | Aug. 30 |
| 3. | 58 | R.J. Archer vs. Delaware | Aug. 30 |
| 4. | 53 | Elliott Mack vs. Delaware | Aug. 30 |
| 5. | 20 | DeBrian Holmes vs. Delaware | Aug. 30 |
| 6. | 10 | Matt Otey vs. Delaware | Aug. 30 |
| 7. | | • | |
| 8. | | | |
| 9. | | | |
| 10. | | | |

WEW

100-yard Receiving Games

- 1 D.J. McAulay
- 1 Drew Atchison

400-yard+ Passing Games

1 Jake Phillips

<u>300-yard + Passing Games</u>

1 Jake Phillips

200-yard+ Passing Games

1 Jake Phillips

Tribe's All-Time Top Offensive Performances

Top Passing Performances

- 1. 433, Jake Phillips vs. Delaware, 8/30/07
- 2. 426, Dave Corley vs. Northeastern, 10/28/00
- 3. 409, Mike Potts at Towson, 11/4/06
- 4. 406, Stan Yagiello vs. JMU, 9/28/85
- 5. 401, David Murphy at Marshall, 11/5/83
- 6. 399, Chris Garrity at ECU, 11/14/81
- 7. 385, Greg DeGennaro at Bucknell, 9/20/86
- 8. 383, Kenny Lambiotte vs. Colgate, 9/6/86
- 381, Mike Cook at N. Iowa, 12/7/96*
- 10. 378, Lang Campbell vs. Northeastern, 10/2/04
- 11. 373, Mike Cook vs. UNH, 10/24/98
- 11. 5/5, WIRE COOK VS. UNH, 10/24/96
- 12. 368, Lang Campbell at Liberty, 10/9/04
- 13. 360, Dave Murphy vs. Rutgers, 10/22/83
- 14. 355, Lang Campbell at Delaware, 10/23/04
- 15. 352, Mike Cook at Ga. Southern, 9/6/97
- 16. 346, Dave Corley vs. VMI, 9/14/02
- 345, Chris Hakel vs. Delaware, 9/14/91
 345, Stan Yagiello vs. Norfolk St., 9/14/85
- 19. 342, Lang Campbell vs. Delaware, 12/4/04*
- 20. 339, Mike Cook vs. Hampton, 10/31/98
- 21. 329, Chris Garrity vs. Richmond, 11/21/81
- 22. 326, Dave Corley vs. Delaware, 9/28/02

*NCAA Playoff Game

Top Rushing Performances

- 1. 257, Phil Mosser at Ohio Wes., 10/3/70
- 2. 219, Derek Fitzgerald vs. Penn., 10/14/95
- 3. 201, Alvin Porch at UConn., 10/18/97
- 4. 198, Jon Smith at UNH, 10/19/02
- 189, Derek Fitzgerald at NU, 9/16/95
 189, Derek Fitzgerald vs. Villanova, 10/23/93
- 7. 186, Alvin Porch vs. Boston, 9/27/97
- 8. 183, Alvin Porch vs. Delaware, 11/2/96
- 9. 181, Robert Green at Navy, 9/21/91
- 10. 180, Robert Green at Citadel, 9/8/90
- 11. 177, Tyrone Shelton vs. ETSU, 11/4/89 177, Hameen Ali vs. Delaware, 10/10/98
- 13. 173, Alvin Porch vs. Richmond, 11/15/97
- 14. 172, Bill Bowman vs. WFU, 9/19/53
- 15. 171, Jim Kruis vs. Navy, 10/16/76
- 16. 170, Troy Keen at Furman, 9/17/94
- 17. 165, Elijah Brooks at Towson, 11/4/06 165, Robert Green vs. VMI, 10/13/90
- 19. 164, Tyrone Shelton at Furman, 11/3/90 164, Keith Fimian vs. Virginia, 9/18/76
- 21. 159, Alvin Porch vs. JMU, 10/11/97

Top Receiving Performances

- 1. 244, Dominique Thompson at Delaware, 10/23/04
- 2. 240, David Conklin at VMI, 9/13/97
- 3. 226, Mike Sutton at Marshall, 11/5/83
- 4. 221, Dominique Thompson at LU, 10/9/04
- 5. 211, Kurt Wrigley vs. Richmond, 11/21/81
- 6. 198, Ron Gilliam vs. JMU, 9/28/85
- 7. 195, Chris Rosier at UConn., 10/18/97
- 8. 194, Rich Musinski vs. Delaware, 9/28/02
- 9. 191, Rich Musinski at URI, 10/25/03
- 10. 185, Dominique Thompson vs. UD, 12/4/04*
- 11. 184, Chris Rosier at URI, 10/7/00
- 12. 183, Glenn Bodnar at Colgate, 11/10/84
- 13. 182, Dave Szydlik vs. JMU, 9/28/85
- 14. 168, Chris Rosier at JMU, 10/28/00
- 15. 164, Rich Musinski vs. UNH, 9/29/01
- 16. *162, D.J. McAulay vs. Delaware, 8/30/07* 162, Dave Conklin vs. UConn., 11/14/98
- 17. 161, Rich Musinski at UMass, 9/1/01
- 18. 158, Harry Mehre vs. Lehigh, 9/17/88
- 157, Corey Ludwig at Delaware, 9/11/93
 157, D. Thompson vs. Northeastern, 10/2/04
 *NCAA Playoff Game



Scoring Drives Chart

| William and Mary Scoring Drives | | | | | | | | |
|---------------------------------|----------|-------|-------|------|--------|---------|-------------------------------------|--|
| Opponent | Obtained | Plays | Yards | TOP | Result | Quarter | Play | |
| Delaware | Punt | 20 | 80 | 8:23 | FG | First | Pate 20-yard field goal | |
| Delaware | Kickoff | 5 | 61 | 2:07 | TD | Thrid | Atchison 50-yard pass from Phillips | |
| Delaware | Kickoff | 3 | 54 | 0:33 | TD | Fourth | Phillips 1-yard run | |
| Delaware | Kickoff | 4 | 68 | 1:34 | TD | Fourth | McAulay 17-yard pass from Phillips | |
| Delaware | Fumble | 0 | 0 | 0:00 | TD | Fourth | Wells 28-yard fumble return | |

The Last Time It Happened

| Team Shut out an opponent .56-0, vs. Liberty, 9/24/05 Was shut out 0-14, at Delaware, 11/1/97 | QB had 2 pass / 2 rush TDs L. Campbell (2 pass, 2 rush), at North Carolina, 9/4/04 Opponent QB had 2 pass / 2 rush TDsJ. Davis (2 pass, 3 rush), at Rhode Island, 9/17/05 |
|---|--|
| Consecutive shutoutsat Northeastern (32-0), at New Hampshire (39-0), 1995 | Rushed for 200+ yards 201, A. Porch, at Connecticut, 10/18/97 Had an opponent rush for 200+ yards 244, O. Cuff vs. Delaware, 8/30/07 |
| Scored 60-69 points | Rushed for 100+ yards |
| Passed for 400+ yards 433, vs. Delaware, 8/30/07 Allowed 400+ passing yards 489, at Western Michigan, 9/5/03 | Two players rush for 100 yardsTroy Keen (158) and Derek Fitzgerald (140), vs. URI, 10/7/95 Two opponents rush for 100 yardsR. McGill (133) and J. Lewis (123), at UNC, 9/4/04 |
| Passed for 300+ yards 433, vs. Delaware, 8/30/07 Allowed 300+ passing yards 367, at Towson, 11/4/06 | Two players with 100 receiving ydsD. McAulay (162) and D. Atchison (139), vs. UD, 8/30/07 Two opponents with 100 receiving yardsD. Boler (155) and J. Long (108), at UD, 10/23/04 |
| Rushed for 400+ yards | Had 200+ yards receiving 244, D. Thompson, at Delaware, 10/23/04 Opponent had 200+ yards receiving 206, C. Adams, vs. Hofstra, 10/6/01 |
| Rushed for 300+ yards | Had 100+ receiving ydsD. McAulay (162) and D. Atchison (139), vs. UD, 8/30/07 Opponent had 100+ yards receiving106, A. Love, at Delaware, 11/11/06 |
| Had 600+ yds of total offense | Had 30+ carries 30, E. Brooks, vs. Villanova, 10/28/06 Opponent had 30+ carries 30, O. Cuff, vs. Delaware, 8/30/07 |
| Had 500-599 yds of total offense. 542, vs. Delaware, 8/30/07 Allowed 500-599 yards total off. 508, vs. Villanova, 10/28/06 | Rushed for 4+ touchdowns (4) E. Brooks, vs. New Hampshire, 10/8/05 Opponent rushed for 4+ touchdowns (6), 0. Cuff, vs. Delaware, 8/30/07 |
| Gained less than 100 yards total offense | Rushed for 3 touchdowns E. Brooks, vs. VMI, 9/23/06 Opponent rushed for 3 touchdowns (6), 0. Cuff, vs. Delaware, 8/30/07 |
| Gained less than 50 rush yards | Had 10+ receptions |
| Gained less than 50 pass yards | Had 3+ touchdown receptions |
| Intercepted five passes | Had TD Rushing/TD Receiving E. Brooks (3 rush, 1 receiving), vs. Liberty, 9/24/05 Opponent had TD Rushing/TD ReceivingO. Cuff (6 ru., 1 rec.), vs. Delaware, 8/30/07 |
| Scored a defensive touchdownvs. Delaware (fumble return), 8/30/07 Allowed a defensive touchdownat Villanova (INT return), 10/29/05 | Returned a kickoff for TD S. Cason, 92 yards, vs. New Hampshire, 10/8/05 Had a kickoff returned for TD J. Mathis, 93 yards, vs. Hampton, 11/27/04 |
| Scored a special teams touchdownvs. New Hampshire (Kickoff return), 10/8/05 Allowed a special teams touchdownvs. Hampton (Kickoff return), 11/27/04 | Returned a punt for TD M. Bobo, 69 yards, at Richmond, 11/21/03 Had a punt returned for TD C. Thompson, 70 yards, vs. James Madison, 10/18/03 |
| Scored defensive and special teams touchdowns at Richmond, 11/21/03 | Returned a blocked punt for TD S. McDermott, 12 yards, at Rhode Island, 9/7/96 Had a blocked punt returned for TD C. Curry, 0 yards, vs. Villanova, 11/11/00 |
| Recorded a safetyvs. Villanova, 11/6/04 Surrendered a safetyvs. Delaware, 11/12/05 | Blocked a field goalT. McLaurin, 35 att., at Liberty, 10/14/06 Had a field goal blockedB. Pritchard, 37-yards, vs. Richmond, 11/18/06 |
| Won in overtime | Blocked a punt B. Burrow, vs. Delaware, 11/12/05 Had a punt blocked |
| Individual Passed for 400+ yds | Returned a fumble for TD |
| Opponent passed for 400+ yards | Had 2+ interceptions 2, J. Shaw, at Rhode Island, 9/17/05 Opponent had 2+ interceptions 2, R. Badger, at Villanova, 10/29/05 |
| Passed for 300+ yards | Returned an INT for TD Tre. McLaurin (14 yards), J. Miller (80 yards), at Villanova, 10/29/05 Had an INT returned for TD R. Badger, 15 yards, at Villanova, 10/29/05 |
| Opponent passed for 200+ yards | Made 4 Field GoalsB. Sterba, vs. Northeastern, 10/28/01 Opponent made 4 Field Goals |
| Passed for 6 touchdowns | Made 3 Field GoalsB. Pritchard, at Towson, 11/4/06 Opponent made 3 Field Goals |
| Passed for 4+ touchdowns 4, J. Phillips, at Northeastern, 10/15/05 Opponent passed for 4+ touchdowns 4, S. Schaefer, at Towson, 11/4/06 Complete the labor wave in the labo | Kicked a 50+ yard Field Goal |
| Completed 30+ attempts | 2-point run |
| QB pass/rush for 100 yards D. Corley (247 pass, 107 rush), at Villanova, 11/11/00 Opponent QB pass/rush for 100 yards | 2-point reception J. Nicholas, vs. Northeastern, 10/2/04 Opponent 2-point reception |

Game 2 • William and Mary at VMI • Sept. 8, 2007 • 1 p.m. • Foster Stadium



Individual Records

Scoring Most Points 36, Bill Palese vs. Bridgewater, 1931

Most Touchdowns 6, Bill Palese vs. Bridgewater, 1931

Most PATs 8, Greg Kuehn vs. Liberty, 2005 8, Greg Kuehn vs. VMI, 2002 8, Terry Regan vs. Davidson, 1972

Most Field Goals 4, Chris Dawson vs. Lehigh, 1992 4, Brian Shallcross vs. VU, 1995 4, Brett Sterba vs. Northeastern, 2000

Total Offense Most Yards 462, Jake Phillips vs. Delaware, 2007 454, David Corley vs. Northeastern, 2000

Rushing Rush Attempts 37, Wes Meeteer vs. Davidson, 1969 37, Troy Keen vs. Northeastern, 1994 37, Derek Fitzgerald vs. Penn, 1995

Rushing Yards 257, Phil Mosser vs. Ohio Wesl., 1970

Passing Pass Attempts 53, Lang Campbell vs. UD, 2004 52, Mike Cook vs. UNH, 1998

Completions 35, Dave Murphy vs. Rutgers, 1983

Passing Yards 433, Jake Phillips vs. Delaware, 2007 426, David Corley vs. Northeastern, 2000

Touchdown Passes 6, Shawn Knight vs. Maine, 1993

Receiving Receptions 13, Rich Musinski vs. URI, 2003 13, Glen Bodnar vs. Colgate, 1984

Receiving Yards 244, Dominique Thompson at UD, 2004 240, Dave Conklin vs. VMI, 1997 *TD Receptions* 4, Dominique Thompson at UD, 2004 4, Vito Ragazzo vs. WFU, 1949 4, Corey Ludwig vs. Maine, 1993

Sacks 3.5, Luke Cullinane vs. VU, 1996

Interceptions 4, Jack Bruce vs. Richmond, 1947

Individual Long Plays Rush from scrimmage 95 yds, John Truehart vs. Elon, 1934

Pass Completion 87 yds, Lang Campbell to Dominique Thompson at Delaware, 2004 87 yds, Dan Henning to Tom Scott vs. Navy, 1961

Punt 77 yds, Russell Brown, 1972 77 yds, Joe Agee, 1975 77 yds, Jack Freeman, 1942

Punt Return 101 yds, Dale Worrall vs. Bridgewater, 1932

Kickoff Return 100 yds, Dick Pawlewicz vs. UVA, 1974

Run With Fumble 91 yds, Meb Davis vs. Columbia, 1926

Run with Interception 93 yds, Marvin Graham vs. Virginia Tech, 1946

Field Goal 53 yds, Steve Christie vs. ETSU, 1987 53 yds, Steve Christie vs. UVA, 1988 53 yds, Brett Sterba vs. Delaware, 2000

Single-Game Records

Team Records

Most Points Scored 95, vs. Bridgewater, 1931

Most Points Allowed 93, by Delaware, 1915

Most Yards Gained 681, vs. Richmond, 1991

Most Plays 100, vs. Virginia Tech, 1971

Rushing Yards 453, vs. Ohio Wesleyan, 1970 433, vs. Villanova, 1993 419, vs. Delaware, 1973 417, vs. Richmond, 1974 413, vs. VMI, 1993

Pass Attempts 55, vs. Virginia Tech, 1971

Pass Completions 35, vs. Rutgers, 1983

Passing Yards

498, vs. VMI, 1997 426, vs. Northeastern, 2000 414, vs. Miami (Ohio), 1982 412, vs. JMU, 1985 403, vs. East Carolina, 1981

First Downs 36, vs. VMI, 1991

36, vs. VMI, 1991 36, vs. VMI, 1993 35, vs. Liberty, 2005

Most Interceptions 6, vs. Wake Forest, 1947

Best Defense Against the Run -39 yds, vs. Colgate, 1988 -39 yds, vs. Villanova, 1996 -11 yds, Quantico, 1967 -6 yds, vs. Liberty, 2005 -6 yds, vs. Villanova, 1993

Best Defense Against the Pass

9 yds, vs. UMass, 1995 9 yds, vs. East Carolina, 1980 9 yds, vs. Appalachian State, 1976 10 yds, vs. Furman, 1999 11 yds, vs. VMI, 1993

Active players in bold.

2007 Game Results

Game 1 Delaware 49, William and Mary 31

Aug. 30 | Williamsburg, Va. | Zable Stadium | 7:30 p.m.

WILLIAMSBURG (8/30/07) -- Omar Cuff tied a NCAA FCS record with seven touchdowns, including six rushing, to lead the 19th-ranked Blue Hens past W&M, 49-31, in the inaugural CAA Football game at Zable Stadium.

Despite a school-record 433 passing yards from Tribe quarterback Jake Phillips, the Delaware stole the show with a powerful offensive attack. Cuff ran for a career-high 244 yards and school-record six touchdowns on 30 attempts and also set a school record with seven total touchdowns, which included a 19-yard scoring catch from Joe Flacco.

Flacco completed 19 of 23 attempts for 202 yards with the one scoring pass to Cuff.

Cuff's six rushing touchdowns, and seven overall, were both conference records.

Phillips connected on 26 of 41 attempts with two *Jake Phillips passed for a* touchdowns, surpassing the previous school record *school record 433 yards in the* of 426 passing yards set by David Corley, Jr. against *loss to Delaware*. Northeastern in 2000.

D.J. McAulay finished with seven receptions for a career-high 162 yards and a touchdown, and tight Drew Atchison finished with six catches for a career-best 139 yards and a score.

DeBrian Holmes rushed for 53 yards, and Phillips added 29 yards rushing and a touchdown. W&M finished with 542 total yards of offense.

Terrell Wells scored on a 28-yard fumble return for the Tribe in the fourth.

| Delav Willia | vare Im and Mary | | 1 0 3 | 2 21 0 | 3 7 7 | 4 21 21 | Final 49 31 | | | | |
|-----------------|---------------------|--|--|--------------|-------------|---------------|-------------------|--|--|--|--|
| Scorir | ng Summary | | | | | | | | | | |
| Otr | Team | Score | | | | | | | | | |
| 1st | W&M | FG Pate | 20 | | | | | | | | |
| 2nd | UD | Cuff 1 ru | ın (Str | iefsky | kick) | | | | | | |
| | UD | Cuff 38 I | run (S | triefsky | / kicł | () | | | | | |
| | UD | Cuff 1 run (Striefsky kick) | | | | | | | | | |
| 3rd | W&M | Atchisor | Atchison 50 pass from Phillips (Pate kick) | | | | | | | | |
| | UD | Cuff 2 run (Striefsky kick) | | | | | | | | | |
| 4th | UD | Cuff 20 run (Striefsky kick) | | | | | | | | | |
| | W&M | Phillips 1 run (Pate kick) | | | | | | | | | |
| | UD | Cuff 19 pass from Flacco (Striefsky kick) | | | | | | | | | |
| | W&M | McAulay 17 pass from Phillips (Pate kick) | | | | | | | | | |
| | UD | Cuff 10 run (Striefsky kick) Wells 28 fumble return (Pate kick) | | | | | | | | | |
| | W&M | wells 20 | | ne rett | irn (i | ale k | ICK) | | | | |
| | | | W | /&M | | | UD | | | | |
| First [| Downs | | 20 | 5 | | | 26 | | | | |
| | es – Yards | | | 8-109 | | | 46-281 | | | | |
| | mp-Int | | | 2-26-0 | | | 23-19-0 | | | | |
| Pass Y | | | 43 | | | | 202 | | | | |
| | Offense | | 54 | | | | 483 | | | | |
| Total | , | | | 5-69 | | | | | | | |
| | les - Lost | | | 0 | | | 1-1 | | | | |
| | own Conv. | | | 14 | | | 7-10 | | | | |
| | ties - Yards | | | -67 | | | 4-45 | | | | |
| | by - Yards | | | .7 | | | 3-13 | | | | |
| nme | of Possession | | 31 |):05 | | | 29:55 | | | | |

Rushing - W&M: Holmes 17-53, Phillips 11-29 (TD), Marriner 4-21, McAulay 1-6. UD: Cuff 30-244 (6 TD), Michaud 7-39, Broyles 6-8, TEAM 1-(-3), Flacco 2-(-7).

Passing - W&M: Phillips 41-26-0, 433, 2 TD. UD: Flacco 23-19-0, 202, TD.

Receiving - *W&M*: McAulay 7-162 (TD), Atchison 6-139 (TD), Archer 5-58, Mack 4-53, Holmes 2-20, Otey 1-10, Marriner 1-(-9). *UD*: Michaud 5-75, Cuff 4-52 (TD), Mackey 2-19, Baker 2-14, Heydt 2-12, Agnone 2-8, Crosby 1-14, Love 1-8.

Defense - W&M: Pigram 13 (5 solo, TFL), Rutter 11, Livingston 10 (5 solo), Horvath 6 (FF, TFL, 4 solo), Cox 6, Lissemore 3 (TFL, sack), Wells 1 (28-yard FR for TD).

Attendance: 11,639; Time: 3:22; Weather: 80, Partly Cloudy




Time 3:59 14:57 10:51 2:09 12:53 9:08 14:54 14:21 12:47 11:13 9:06 5:17 WEN



Quarterback Club Awards

2007 Quarterback Club Weekly Awards - Delaware 8/30


Offense



Jake Phillips, Jr. QB

Phillips passed for a school-record 433 yards, completing 26 of 41 attempts with two touchdowns and no interceptions against Delaware. He also rushed for 29 yards and a 1-yard touchdown.

Previous Winners <u>Delaware - Aug. 30</u> Jake Phillips, QB, Jr. Passed for school record 433 yards and two touchdowns.



Defense

Derek Cox, Jr., DB

Cox recorded six total tackles, including three solo stops, and a pass break-up against Delaware.

Previous Winners

<u>Delaware - Aug. 30</u> Derek Cox, DB, Jr. Recorded six total tackles, three solos, and one PBU.

Special Teams



Fred Johnson, So., DB

Johnson made a pair of tackles in kickoff return coverage against Delaware.

Previous Winners Delaware - Aug. 30 Fred Johnson, DB, So. Recorded two tackles in kickoff coverage.

2007 Tribe Football

William and Mary Overall Team Statistics (as of Aug 31, 2007) All games

| TEAM STATISTICS | WM | OPP |
|--------------------------|---------------------------|---------|
| SCORING | . 31 | 49 |
| Points Per Game | . 31.0 | 49.0 |
| FIRST DOWNS | . 26 | 26 |
| Rushing | . 7 | 18 |
| Passing | . 17 | 6 |
| Penalty | . 2 | 2 |
| RUSHING YARDAGE | . 109 | 281 |
| Yards gained rushing | . 128 | 304 |
| Yards lost rushing | . 19 | 23 |
| Rushing Attempts | | 46 |
| Average Per Rush | | 6.1 |
| Average Per Game | | 281.0 |
| TDs Rushing | | 6 |
| PASSING YARDAGE | | 202 |
| Att-Comp-Int | | 23-19-0 |
| Average Per Pass | | 8.8 |
| Average Per Catch | . 16.7 | 10.6 |
| Average Per Game | | 202.0 |
| TDs Passing | | 1 |
| TOTAL OFFENSE | | 483 |
| Total Plays | | 69 |
| Average Per Play | | 7.0 |
| Average Per Game | | 483.0 |
| KICK RETURNS: #-YARDS | | 4-80 |
| PUNT RETURNS: #-YARDS | | 1–13 |
| INT RETURNS: #-YARDS | | 0-0 |
| KICK RETURN AVERAGE | | 20.0 |
| PUNT RETURN AVERAGE | | 13.0 |
| INT RETURN AVERAGE | | 0.0 |
| FUMBLES-LOST | | 1-1 |
| PENALTIES-YARDS | | 4-45 |
| Average Per Game | | 45.0 |
| PUNTS-YARDS | | 2-98 |
| Average Per Punt | | 49.0 |
| Net punt average | | |
| TIME OF POSSESSION/GAME | | 29:55 |
| 3RD-DOWN CONVERSIONS | • | |
| 3rd-Down Pct | | |
| 4TH-DOWN CONVERSIONS | • | |
| 4th-Down Pct | | |
| SACKS BY-YARDS | | 3–13 |
| MISC YARDS | | 0 |
| TOUCHDOWNS SCORED | | 7 |
| FIELD GOALS-ATTEMPTS | | |
| PAT-ATTEMPTS | | 7-7 |
| ATTENDANCE | | |
| Games/Avg Per Game | | |
| Neutral Site Games | • | 0/0 |
| SCORE BY QUARTERS 1st 2n | | Total |
| William and Mary 3 | | 31 |
| Opponents | , <u>21</u> – 1 7 91 – | |
| | - , 21 - | 33 |

2007 Tribe Football

William and Mary Overall Individual Statistics (as of Aug 31, 2007) All games

| RUSHING | | | | Loss | | 2 | | 2 | | | PUNT RETURNS | | | Avg | | 2 |
|----------------|----|------|-------|---------|------|------|-------|----|-----|-------|----------------|-----|-----|------|----|------|
| DeBrian Holmes | | | | | | 3.1 | | | 53 | | Total | | | 0.0 | | |
| Jake Phillips | 1 | 11 | 42 | 13 | 29 | 2.6 | 1 | 13 | 29 | . 0 | Opponents | 1 | 13 | 13.0 | 0 | 13 |
| C. Marriner | 1 | 4 | 21 | 0 | 21 | 5.2 | 0 | 10 | 21 | . 0 | | | | | | |
| D.J. McAulay | 1 | 1 | 6 | 0 | 6 | 6.0 | 0 | 6 | 6 | . 0 | INTERCEPTIONS | No. | Yds | Avg | TD | Long |
| Total | 1 | 33 | 128 | 19 | 109 | 3.3 | 1 | 13 | 109 | . 0 | | | | | | |
| Opponents | 1 | 46 | 304 | 23 | 281 | 6.1 | 6 | 48 | 281 | . 0 | Total | 0 | 0 | 0.0 | 0 | 0 |
| | | | | | | | | | | | Opponents | 0 | 0 | 0.0 | 0 | 0 |
| PASSING | GP | Eff | ic At | tt-Cmp- | -Int | Pct | Yds | TD | Lng | Avg/G | | | | | | |
| | | | | | | | | | | | KICK RETURNS | No. | Yds | Avg | TD | Long |
| Jake Phillips | 1 | 168. | 22 | 41-26- | -0 | 63.4 | 433 | 2 | 50 | 433.0 | | | | | | |
| R.J. Archer | 1 | 0. | 00 | 1-0-0 | D | 0.0 | 0 | 0 | 0 | 0.0 | C. Marriner | 6 | 137 | 22.8 | 0 | 38 |
| Total | 1 | 164. | 22 | 42-26- | -0 | 61.9 | 433 | 2 | 50 | 433.0 | DeBrian Holmes | 1 | 7 | 7.0 | 0 | 7 |
| Opponents | 1 | 170. | 73 | 23-19- | -0 | 82.6 | 202 | 1 | 32 | 202.0 | David Caldwell | 1 | 11 | 11.0 | 0 | 12 |
| | | | | | | | | | | | Total | 8 | 155 | 19.4 | 0 | 38 |
| RECEIVING | | | | - | | - | | | | | Opponents | 4 | 80 | 20.0 | 0 | 35 |
| D.J. McAulay | | | | | | | | | | | FUMBLE RETURNS | No. | Yds | Avg | TD | Long |
| Drew Atchison | 1 | 6 | 139 | 23.2 | 1 | 50 | 139.0 | | | | | | | | | |
| R.J. Archer | 1 | 5 | 58 | 11.6 | 0 | 25 | 58.0 | | | | Terrell Wells | 1 | 28 | 28.0 | 1 | 28 |
| Elliott Mack | 1 | 4 | 53 | 13.2 | 0 | 35 | 53.0 | | | | Total | 1 | 28 | 28.0 | 1 | 28 |
| DeBrian Holmes | 1 | 2 | 20 | 10.0 | 0 | 11 | 20.0 | | | | Opponents | 0 | 0 | 0.0 | 0 | 0 |
| Matt Otey | 1 | 1 | 10 | 10.0 | 0 | 10 | 10.0 | | | | | | | | | |
| C. Marriner | 1 | 1 | -9 | -9.0 | 0 | 0 | -9.0 | | | | | | | | | |
| Total | 1 | 26 | 433 | 16.7 | 2 | 50 | 433.0 | | | | | | | | | |
| Opponents | 1 | 19 | 202 | 10.6 | 1 | 32 | 202.0 | | | | | | | | | |

2007 Tribe Football William and Mary Overall Individual Statistics (as of Aug 31, 2007) All games

| | | | PA | Is | | I | | | |
|---------------|----|-----|------|------|-----|------|-----|-----|--------|
| SCORING | TD | FGs | Kick | Rush | Rcv | Pass | DXP | Saf | Points |
| Brian Pate | 0 | 1-2 | 4-4 | 0-0 | 0 | 0-0 | 0 | 0 | 7 |
| D.J. McAulay | 1 | 0-0 | 0-0 | 0-0 | 0 | 0-0 | 0 | 0 | 6 |
| Drew Atchison | 1 | 0-0 | 0-0 | 0-0 | 0 | 0-0 | 0 | 0 | 6 |
| Jake Phillips | 1 | 0-0 | 0-0 | 0-0 | 0 | 0-0 | 0 | 0 | 6 |
| Terrell Wells | 1 | 0-0 | 0-0 | 0-0 | 0 | 0-0 | 0 | 0 | 6 |
| Total | 4 | 1-2 | 4-4 | 0-0 | 0 | 0-0 | 0 | 0 | 31 |
| Opponents | 7 | 0-0 | 7-7 | 0-0 | 0 | 0-0 | 0 | 0 | 49 |

| ts | TOTAL OFFENSE | G | Plays | Rush | Pass | Total | Avg/G | |
|----|----------------|---|-------|------|------|-------|-------|--|
| | Jake Phillips | 1 | 52 | 29 | 433 | 462 | 462.0 | |
| | DeBrian Holmes | 1 | 17 | 53 | 0 | 53 | 53.0 | |
| | C. Marriner | 1 | 4 | 21 | 0 | 21 | 21.0 | |
| | D.J. McAulay | 1 | 1 | 6 | 0 | 6 | 6.0 | |
| | Total | 1 | 75 | 109 | 433 | 542 | 542.0 | |
| | Opponents | 1 | 69 | 281 | 202 | 483 | 483.0 | |
| | | | | | | | | |

| FIELD GOALS | FGM-FGA | Pct | 01-19 | 20-29 | 30-39 | 40-49 | 50-99 | Lg | Blk |
|-------------|---------|------|--------|-------|-------|--------|-------|----|-----|
| Brian Pate | 1-2 | 50.0 | 0-0 | 1–1 | 0-1 | 0-0 | 0-0 | 20 | 0 |
| FG SEQUENCE | Wil | liam | and Ma | ary | OPPO | ONENTS | | | |
| DELAWARE | (20 |),35 | | | - | | | | |

Numbers in (parentheses) indicate field goal was made.

| PUNTING | No. | Yds | Avg I | ong | TB | FC | 120 E | Blkd |
|--------------|-----|-----|-------|-----|----|----|-------|------|
| David Miller | 2 | 84 | 42.0 | 44 | 0 | 0 | 0 | 0 |
| Total | 2 | 84 | 42.0 | 44 | 0 | 0 | 0 | 0 |
| Opponents | 2 | 98 | 49.0 | 51 | 0 | 1 | 2 | 0 |
| KICKOFFS | | | Avg | | | | | |
| David Miller | 4 | 194 | 48.5 | 0 | 0 | | | |
| Brian Pate | 2 | 129 | 64.5 | 0 | 1 | | | |
| Total | 6 | 323 | 53.8 | 0 | 1 | | | |
| Opponents | 8 | 494 | 61.8 | 0 | 0 | | | |

2007 Tribe Football

William and Mary Overall Individual Statistics (as of Aug 31, 2007) All games

| G | Rush | Rec | PR | KOR | IR | Tot | Avg/G |
|---|---|---|--|---|---|--|---|
| | | 1.00 | | | | 1.00 | 1.60.0 |
| Т | 6 | 162 | 0 | 0 | 0 | 168 | 168.0 |
| 1 | 21 | -9 | 0 | 137 | 0 | 149 | 149.0 |
| 1 | 0 | 139 | 0 | 0 | 0 | 139 | 139.0 |
| 1 | 53 | 20 | 0 | 7 | 0 | 80 | 80.0 |
| 1 | 0 | 58 | 0 | 0 | 0 | 58 | 58.0 |
| 1 | 0 | 53 | 0 | 0 | 0 | 53 | 53.0 |
| 1 | 29 | 0 | 0 | 0 | 0 | 29 | 29.0 |
| 1 | 0 | 0 | 0 | 11 | 0 | 11 | 11.0 |
| 1 | 0 | 10 | 0 | 0 | 0 | 10 | 10.0 |
| 1 | 109 | 433 | 0 | 155 | 0 | 697 | 697.0 |
| 1 | 281 | 202 | 13 | 80 | 0 | 576 | 576.0 |
| | 1 1 1 1 1 1 1 1 1 1 1 | 1 21 1 0 1 53 1 0 1 0 1 29 1 0 1 0 1 0 1 109 | 1 6 162 1 21 -9 1 0 139 1 53 20 1 0 58 1 0 53 1 29 0 1 0 0 1 0 10 1 109 433 | 1 6 162 0 1 21 -9 0 1 0 139 0 1 53 20 0 1 0 58 0 1 0 53 0 1 0 53 0 1 0 0 0 1 0 0 0 1 0 10 0 1 109 433 0 | 1 6 162 0 0 1 21 -9 0 137 1 0 139 0 0 1 53 20 0 7 1 0 58 0 0 1 0 53 0 0 1 29 0 0 0 1 0 10 0 11 1 0 10 0 0 | 1 6 162 0 0 1 21 -9 0 137 0 1 0 139 0 0 0 1 53 20 0 7 0 1 0 58 0 0 0 1 0 53 0 0 0 1 0 53 0 0 0 1 0 53 0 0 0 1 0 0 0 10 0 1 0 10 0 0 0 1 0 10 0 0 0 1 109 433 0 155 0 | 1 6 162 0 0 168 1 21 -9 0 137 0 149 1 0 139 0 0 0 139 1 53 20 0 7 0 80 1 0 58 0 0 0 58 1 0 53 0 0 0 53 1 29 0 0 0 29 1 0 11 1 0 10 0 0 11 11 11 1 109 433 0 155 0 697 |

2007 Tribe Football William and Mary Overall Defensive Statistics (as of Aug 31, 2007) All games

| | | | | ! | Fackles - | • | -Sacks- | Pass | Def | -Fumble | s- | Blkd | |
|-----|-----------------|----|------|-----|------------------|---------|---------|---------|----------|---------|----|------|-----|
| DEI | FENSIVE LEADERS | GP | Solo | Ast | Total | TFL/Yds | No-Yds | Int-Yds | BrUp QBH | Rcv-Yds | FF | Kick | Saf |
| 21 | Michael Pigram | 1 | 5 | 8 | 13 | 1.0-1 | | • | | • | | | |
| 44 | Josh Rutter | 1 | 3 | 8 | 11 | | | | | • | | | |
| 17 | R. Livingston | 1 | 5 | 5 | 10 | | | | | | | | |
| 35 | Ryan Horvath | 1 | 4 | 2 | 6 | 1.0-1 | | | | | 1 | | |
| 37 | Derek Cox | 1 | 3 | 3 | 6 | | | | 1. | | | | |
| 39 | T.J. O'Neill | 1 | | 6 | 6 | | | | | | | | |
| 95 | C.J. Herbert | 1 | 2 | 3 | 5 | • | | • | | • | | | |
| 97 | Adrian Tracy | 1 | 2 | 3 | 5 | • | | • | | • | | | |
| 6 | David Caldwell | 1 | 1 | 4 | 5 | • | | • | | • | | | |
| 26 | Mike Alvarado | 1 | 2 | 1 | 3 | • | | • | | • | | | |
| 9 | Max Harris | 1 | 1 | 2 | 3 | 0.5-3 | | • | | • | | | |
| 93 | Sean Lissemore | 1 | 1 | 2 | 3 | 1.0-7 | 1.0-7 | | | | | | |
| 66 | Derek Toon | 1 | | 3 | 3 | 0.5-3 | | | | | | | |
| 58 | B. Jean-Pierre | 1 | 1 | 1 | 2 | • | • | • | | • | | | |
| 42 | Fred Johnson | 1 | 1 | 1 | 2 | • | • | • | | • | | | |
| 38 | Terrell Wells | 1 | | 1 | 1 | • | | • | | 1-28 | | | |
| 13 | Evan Francks | 1 | 1 | | 1 | | | | | | | | |
| 50 | Todd Reyher | 1 | | 1 | 1 | | | | | | | | |
| 4 | D.J. McAulay | 1 | 1 | | 1 | • | • | • | | • | | | |
| | Total | 1 | 33 | 54 | 87 | 4-15 | 1-7 | • | 1. | 1-28 | 1 | | |
| | Opponents | 1 | 45 | 30 | 75 | 7-30 | 3-13 | • | 7. | • | 1 | • | |