

GAME 5: Towson • Saturday, Sept. 29, 2007 • 1 p.m. • Williamsburg, Va. • Zable Stadium



#### **Game Day Information**

WILLIAM AND MARY "TRIBE" (2-2, 0-1 CAA) vs. TOWSON "TIGERS" (2-2, 0-2 CAA)

Kickoff: 1 p.m., Saturday, Sept. 29

Site: Walter J. Zable Stadium at Cary Field (12,259, FieldTurf Pro)

**Radio**: 12:30 p.m. - The Tribe Football Radio Network will broadcast today's game across the Commonwealth of Virginia. The broadcast can also be heard live online at www.TribeAthletics.com. For a complete listing of the Tribe Football Radio Network, see the next page.

All-Time Series: W&M leads, 4-0. The Tribe leads the series in Williamsburg, 2-0. Last Meeting: Nov. 4, 2006; W&M upset then 21st-ranked Towson, 29-28, on the road.

#### First and 10

W&M hosts Towson on Saturday afternoon in a Family Weekend contest at Zable Stadium, beginning a stretch of seven consecutive CAA Football conference games to close the regular season. The Tribe will not play at home again until Oct. 27, following back-to-back road games and a bye week. Both W&M and Towson are in search of its first conference victory. The Tribe is unbeaten in four all-time meetings with the Tigers, including a dramatic, 29-28 last-second victory at Johnny Unitas Stadium last season. W&M is coming off a 44-3 loss at 17<sup>th</sup>-ranked Virginia Tech on Saturday, which snapped a two-game winning streak. Towson has dropped two straight league games, falling at UMass and at home against Delaware on Saturday. W&M remains among the FCS national leaders offensively this week, ranking third in passing average (329.5) and 11<sup>th</sup> in total offense (463.0). Quarterback Jake Phillips leads the nation in total passing yards (1,253) and is second in passing yards per game (313.2). Phillips is fifth in total offense (317.5) and seventh nationally in passing efficiency (162.6). The Tigers counter with the CAA's fourth-best pass defense, which allows an average of 176.8 yards passing per game. Towson linebacker Brian Bradford is third in the CAA in tackles per game (11.2). Towson quarterback Sean Schaefer is fifth in the league in passing average (227.8). For Tribe head coach Jimmye Laycock's quotes from Monday's CAA conference call, see page 11.

2	2007 Tribe's Sch	edule	2007 Tigers' Schedule			
Date	Opponent	Score/Time	Date	Opponent	Score/Time	
Aug. 30	#19 DELAWARE*	L/49-31	Aug. 30	CENTRAL CONNECTICUT	W/20-10	
Sept. 8	at VMI	W/63-16	Sept. 8	at Morgan State	W/28-21	
Sept. 15	LIBERTY	W/48-41 (20T)	Sept. 15	at #3 Massachusetts*	L/36-13	
Sept. 22	at #17 Virginia Tech	L/44-3	Sept. 22	#11 Delaware*	L/27-7	
Sept. 29	TOWSON*	1 p.m.	Sept. 29	at William and Mary*	1 p.m.	
0ct. 6	at Villanova*	6 p.m.	0ct. 6	RICHMOND*	Noon	
Oct. 13	at Maine*	3 p.m.	Oct. 13	HOFSTRA*	3:30 p.m.	
Oct. 27	MASSACHUSETTS*	1 p.m.	Oct. 20	at Colgate	1 p.m.	
Nov. 3	at Hofstra*	1 p.m.	Nov. 3	at Maine*	Noon	
Nov. 10	JAMES MADISON*	7 p.m.	Nov. 10	VILLANOVA*	Noon	
Nov. 17	at Richmond*	Noon	Nov. 17	at James Madison*	1:30 p.m.	
*CAA Foot	tball conference game		*CAA Foo	tball conference game		

### The Coaches

Jimmye Laycock		Gordy Combs	
Alma Mater, Year:	William and Mary, 1970	Alma Mater, Year:	Towson, 1972
W&M Record:	180-129-2 (28th season)	TU Record:	88-75 (16th season)
Career Record:	Same	Career Record:	Same
Career vs. TU:	4-0	Career vs. W&M:	0-4



Table of Contents
Media Information2
W&M Football Radio Network2
W&M Sports Information Staff2
Projected Depth Chart and Start Chart
This Week's Opponent: Towson4
Tale of the Tape4
W&M Football Quick Facts5
W&M Football Game Notes5
The Tribe in 2007
Scouting the 2007 Opponents6
CAA Football Information
National Rankings/Tribe Honor Roll8
Tribe Football Record Watch
Head Coach Jimmye Laycock11
In The Spotlight: Drew Atchison12
W&M Football Rosters13-14
Season Game-By-Game Starters
Tribe in the Red Zone15
W&M Single-Game Highs16
Opponent Single-Game Highs
Long Plays of the Season
Top Offensive Performances
Scoring Drives Chart
The Last Time It Happened20
W&M Single-Game Records
Game-By-Game Results22
Quarterback Club Awards24
Individual Career-Highs25
Career Statistics
2007 Season Statistics28
_



## Media Information

#### **W&M Media Relations Staff**

Pete Clawson (Primary Football Contact) Assistant A.D., Media Relations (0) 757-221-3369 (E) pmclaw@wm.edu

Mark Hoskins (Secondary Football Contact) Assistant to the Director (0) 757-221-3344 (E) mjhosk@wm.edu

Kris Sears (Associate SID) (0) 757-221-3368 (E) kasear@wm.edu

Rob Turner (Associate SID) (0) 757-221-3370 (E) rrturn@wm.edu

Jake Skipper (Intern) (0) 757-221-3344 (E) jcskip@wm.edu

Zable Stadium Press Box Phone: 757-221-3414 Sports Information Fax: 757-221-3412 Web Site: www.TribeAthletics.com Mailing Address:

751 Ukrop Way Williamsburg, VA 23185

#### Weekly CAA Football Coaches Call

Every Monday from Aug.27-Nov. 19, the CAA Football coaches will holds a teleconference for the media from 10:00-12:10pm (eastern time). Each coach will have a 10-minute slot to discuss his team and answer questions from the media. Members of the media are strongly encouraged to participate in the questioning. For the access number and password contact Scott Meyer in the CAA office at (804) 754-1616, x20.

10:00 CAA Football update

10:10 Dave Clawson, Richmond

10:20 Jimmye Laycock, William & Mary

10:30 Andy Talley, Villanova

10:40 Rocky Hager, Northeastern

10:50 Mickey Matthews, James Madison

11:00 Jack Cosgrove, Maine

11:10 Don Brown, Massachusetts

11:20 Tim Stowers, Rhode Island

11:30 K.C. Keeler, Delaware

11:40 Sean McDonnell, New Hampshire

11:50 Dave Cohen, Hofstra

12:00 Gordy Combs, Towson

#### **CAA Football Press Box Phone Numbers**

Delaware	302-831-6199/302-831-2186
Hofstra	516-463-5247
James Madison	540-568-6521
Maine	207-581-1049
Massachusetts	413-545-3550
New Hampshire	603-862-2585
Northeastern	617-566-5956
Rhode Island	401-874-4616
Richmond	804-355-6110
Towson	410-704-3102
Villanova	610-519-5290
William and Mary	757-221-3414

#### Interviews

All requests for interviews must be directed through the Sports Information Office. Players are available Monday morning until noon Thursday. Please call either Pete Clawson, or Mark Hoskins, with interview requests.

#### **Weekly Press Conference**

A press conference with head coach Jimmye Laycock will be held every Tuesday at noon at the Hospitality House in Williamsburg. Lunch is served around noon, followed by opening remarks and a question and answer session with Coach Laycock. Interviews with selected players will follow the luncheon. Please confirm your attendance with Pete Clawson in the Sports Information Office at least 24 hours in advance.

#### **Game Credentials**

Please make all press and photo requests at least one week in advance. Tickets and parking passes can be mailed with one week's notice. If not, tickets can be picked up, with proper credentials, at the Will Call Window at Zable Stadium on the morning of the game. \*\*PARKING PASSES CANNOT BE LEFT AT WILL CALL\*\*

#### **Press Parking**

Parking for members of the working press is available just southeast of Zable Stadium in front of the University Center. Parking is limited and media members are encouraged to arrive early.

#### **Photographers**

Please observe the NCAA rules, which prohibit photographers between the 25 yard lines.

#### **Press Box Services**

Located atop the East grandstand of Zable Stadium at Cary field, the press box officially opens two hours prior to kickoff. Pregame notes, flip cards and programs will be available prior to the start. Complete halftime statistics, as well as final team and individual statistics, are available immediately following the game.

#### Radio

Visiting radio lines may be rented through the Sports Information Office at a cost of \$75 per line. The radio booth for the visiting team is located at the south end of the press box on the lower level. Radio stations should make arrangements with the Sports Information Office at least a month in advance. Requests for the line will be honored on a first-come, first-served basis.

#### **Visiting Film Crews**

Space will be allotted in the West Press Box for film and video crews of visiting teams' coaches' shows. We will provide two spots per team.

#### **Post-Game Procedures**

Head coach Jimmye Laycock and the visiting coach will be available about 10 minutes after the game in an interview area located directly below the press box. Individual W&M players' names should be given to Pete Clawson during the fourth quarter and they will be made available in the interview room.

#### The William and Mary Football Radio Network

The W&M Athletics Department is in its second year of a partnership for the Tribe Radio Network with local stations, 92.3 FM "The Tide" and 107.9 FM "WBACH", as the network's Co-Flagships.

"We are extremely excited to be teaming up with Tribe Athletics," said Tom Davis, the President of Davis Media LLC. "We look forward to enhancing the broadcasts and broadening the reach of the games to the many fans throughout Tidewater Virginia."

The partnership provides the College with solid coverage of the peninsula, as the station's combined footprint reaches from eastern areas of Richmond to the western parts of Norfolk. Tribe fans in Richmond will also be able to catch the action on 1450AM WCLM, which returns for its third season as an affiliate. Also, as usual, long-standing network member WBRG, AM 1050 of Lynchburg is back to carry all the action for 2007.

In addition to the radio coverage, all broadcasts can be heard live on the web at www.TribeAthletics.com, free of charge.

The College's long-standing broadcast team of team of Jay Colley and Bob Sheeran remain in place to deliver all the action of Tribe football over the airwaves.

William and	d Mary Radio	Network Affiliates
"The Tide"	92.3 FM	Williamsburg
WBACH	107.9 FM	Williamsburg
WBRG	1050 AM	Lynchburg
WCLM	1450 AM	Richmond







## Depth Chart

Caro.	• 0			_	4 6		,			ULLU
Nffe	ensi	ve Depth Chart:	Tows	enn Ga	ame		Start Chart			
os.		Name		Ht.	Wt.	Notes	Offense	2007	Streak	Career
VR	81	Cameron Dohse	RF	6-0	186	Has at least one reception in the last three games	Joe Nicholas (WR)	2	2 2	36
WN		Elliott Mack	JR	6-0	200		Brad Stewart (OT)	4	26	26
т	2					Second on the team with 15 receptions for 227 yards and two TDs	Brent Cochran (OT)	4	24	24
Ţ	67	Brent Cochran	SR	6-5	306	Two-year returning starter with 24-straight starts	Jake Phillips (QB)	4	4	15
	63	Keith Hill	RF	6-4	312	Saw snaps in the second half at Virginia Tech	Luke Hiteshew (OG)	4	4	13
LG	79	Michael Grant	JR	6-5	287	Started first four games of his career at left guard this season	Justin Oliver (OG)	4	4	11
	72	Justin Oliver	SR	6-4	286	Started 11 games at guard last season after missing all of '05	Mike Potts (QB)	-	-	11
C	53	Luke Hiteshew	JR	6-1	290	Started four games at center this season after starting at guard in '06	R.J. Archer (WR)	3	2	10
	75	Eric O'Brien	JR aa	6-1	262	Moved to offensive line from defensive line during '06 spring practice	Drew Atchison (TE)	3 4	5	9
RG	56	C.J. Muse	S0	6-4	310	Started first four games at right guard this season	1 ' '		6	6
	51	Tim Kelley	SR	6-2	300	Reserve center last season with action in three games	C.J. Muse (OG)	4	0	
RT	71	Brad Stewart	SR	6-3	300	Has started 26 consecutive games at right tackle	Elliott Mack (WR)	1	-	6
	77	Jake Marcey	FR	6-4	280	True freshman member of the travel squad	Michael Grant (OL)	4	4	4
ΓE	86	Drew Atchison	SR	6-7	250	Led team in receptions (5) for second-straight week at Virginia Tech	D.J. McAulay (WR)	1	-	4
	98	Rob Varno	SO	6-5	225	Has five receptions for 83 yards over the last three games	Matt Otey (FB)	-	-	3
WR	16	R.J. Archer	SO	6-2	222	Has caught at least one pass in all 15 of his career games	Cameron Dohse (WR)		3	3
	27	Joe Nicholas	SR	6-3	225	Two receptions for 63 yards, including game-long 47-yarder, at VT	DeBrian Holmes (TB)	3	-	3
QB	11	Jake Phillips	JR	6-3	219	Leads FCS in total passing yards (1,253), seventh in efficiency (162.6)	Graham Falbo (FB)	1	-	1
	10	Mike Potts	SR	6-4	226	Completed 57.1% (8-14) of his attempts on the season	Tony Viola (TB)	1	1	1
TB	5	Tony Viola	SR	6-1	216	Made first career start at tailback at Virginia Tech; 10 att. for 17 yards				_
	33	Thomas Schonder	RF	5-11	186	Season-high nine carries at Virginia Tech for 42 yards	Defense	2007	Streak	Career
FB	45	Graham Falbo	SR	6-0	235	One reception for 10 yards at Virginia Tech	Josh Rutter (LB)	4	4	18
	43	Jimmy Hobson	RF	5-11	218	Made collegiate debut at VMI, carrying two times for eight yards.	Derek Cox (CB)	4	4	16
	13	Jillilly Hobson	111	J 11	210	made configure debut at vini, carrying two times for eight yards.	C.J. Herbert (DT)	4	15	15
Nef	ensi	ive Depth Chart	· Tow	enn G	ame		Michael Pigram (LB)	4	15	15
Pos.	No.	Name	Elq.		Wt.	Notes	Adrian Tracy (DE)	4	15	15
DE	97	Adrian Tracy	SO	6-4	245	Season-high 3.0 tackles for loss and one QB sack at Virginia Tech	David Caldwell (CB)	4	5	5
DΕ		•					T.J. O'Neill (LB/DL)	1	-	5
DT	58	Bryan Jean-Pierre	RF	6-3	245	Recorded three total tackles and one QB sack at Virginia Tech	Sean Lissemore (DL)	4	4	4
DT	93	Sean Lissemore	S0	6-4	271	Five total tackles, 1.5 TFL, and one QB sack at Virginia Tech	Robert Livingston (FS	) 4	4	4
	69	Carl Watts	RF	6-3	255	Recorded a pair of unassisted tackles at VMI; Saw snaps at VT	Ryan Jones (DL)	4	4	4
DT	92	Ryan Jones	SR	6-3	258	Forced a fumble and had one unassisted tackle for loss at VMI	Max Harris (CB)	4	4	4
	66	Derek Toon	RF	6-3	280	Assisted on a quarterback sack at VMI; Two assists against Liberty	David Houff (S)	4	-	4
DE	95	C.J. Herbert	SO	6-3	262	Recorded four tackles and blocked an extra point attempt at VMI	Ryan Horvath (LB)	3	3	3
	40	Mike Stover	FR	6-3	255	Recorded one solo tackle at Virginia Tech in third career game	Sheldon Alexander (S	) 1	-	1
MLB	44	Josh Rutter	JR	6-3	230	Season-high 15 tackles against Liberty with seven unassisted stops		,		
	50	Todd Reyher	JR	6-0	227	Season-high four total tackles at Virginia Tech	Longest Active Strea	ıks		
WLB	21	Michael Pigram	JR	5-10	220	Five total tackles, with three solos, at Virginia Tech	Brad Stewart (OT)		26	
	13	Evan Francks	RF	5-11	210	Recorded five total tackles, including solo sack, at VMI; Four stops at VT	Brent Cochran (OT)		24	
SLB	35	Ryan Horvath	SR	6-1	225	Has started three consecutive games	C.J. Herbert (DT)			
	48	Wes Steinman	RF	6-2	215	Saw significant playing time at Virginia Tech with thee total tackles	Michael Pigram (LB) .			
СВ	9	Max Harris	SO	5-10	189	Collected a career-high 11 total tackles, including seven solo, vs. LU	Adrian Tracy (DE)		15	
	38	Terrell Wells	FR	5-10	180	Season-high four total tackles with three assists at Virginia Tech	C.J. Muse (OL)			
SS	6	David Caldwell	SO	5-11	205	Collected game-high 10 total tackles, TFL, at Virginia Tech	Drew Atchison (TE)		5	
	22	David Houff	JR	6-1	200	Recorded two stops vs. Liberty; Two tackles at Virginia Tech	Jake Phillips (QB)		4	
FS	17	Robert Livingston	SO	6-3	220	Averaging 7.3 tackles per game, had season-high 10 vs. Delaware	Josh Rutter (LB)		4	
	26	Michael Alvarado	RF	6-0	198	Recorded a pair of unassisted tackles against Liberty	Derek Cox (CB)			
CB	37	Derek Cox	JR	6-1	193	Had an INT in the end zone against Liberty	Sean Lissemore (DL) .		4	
CD	24	Ben Cottingham	RF	5-9	162	Assisted on two tackles at Virginia Tech	Robert Livingston (FS			
( <b>N</b> D)		Fred Johnson	SO			•				
(OR)	42	rieu Joillisoii	30	6-1	195	Tallied two tackles at VMI; Two stops at Virginia Tech	Ryan Jones (DL)			
Cna	امتما	l Toome Donth (	hort.	Towa	on C	ama	Max Harris (CB)			
		i Teams Depth (					Luke Hiteshew (OL)			
Pos.		Name		Ht.	Wt.	Notes	Michael Grant (OL)			
PK/K	08 0	Brian Pate	SO	5-9	175	1-for-2 on FG attempts at Virginia Tech; 19-for-19 on PATs this year	Ryan Horvath (LB)			
	87	David Miller	RF	6-0	170	Team's starting punter	Cameron Dohse (WR)			
P	87	David Miller	RF	6-0	170	Career-high 11 punts and 419 yards at Virginia Tech	R.J. Archer (WR)			
	80	Brian Pate	SO	5-9	175	Team's starting place-kicker	Joe Nicholas (WR)			
Н	16	R.J. Archer	SO.	6-2	222	First season as team's starting holder	Tony Viola (TB)		1	
LS	45	Graham Falbo	SR	6-0	235	First season as starting long snapper				
SS	67	Brent Cochran	SR	6-5	306	Handles snapping on placement kicks; Third year as starter	Most Career Starts (A			
(R	6	David Caldwell	SO	5-11	205	Returned four kickoffs for 98 yards, including long of 31, at VT	Joe Nicholas		36	
	5	Tony Viola	SR	6-1	217	Has seven career kickoff returns for 63 yards	Brad Stewart			
PR	<u></u>	Derek Cox	JR	6-1	193	Season-high two punt returns at Virginia Tech for eight yards	Brent Cochran			
II	31	DEIEK COX	אור	0-1	173	Scason ingil two punt returns at virginia leth for eight yards	Josh Rutter			
							I 20311 HULLET		10	

### This Week's Opponent

Tow	son	Offense Depth Chart			
FL	16	Marcus Lee	JR	6-2	195
	86	Casey Cegles	FR	5-10	185
HB	80	Demetrius Harrison	SR	6-0	190
	2	Paul Perry	SR	6-2	185
SE	2	Paul Perry	SR	6-2	185
	84	Dayron Arnold	SR	6-3	196
RT	76	Dan Bridges	SO	6-6	300
	72	Adam Pritts	SO	6-6	305
RG	69	Jeff Tyler	SR	6-6	290
	65	Chris Ritter	FR	6-3	275
C	70	Austin Weibley	JR	6-2	290
	78	Nick Bradway	SR	6-0	285
LG	63	Jeremy Williams	JR	6-2	270
	65	Chris Ritter	FR	6-3	275
LT	75	Antonio Logan-El	FR	6-5	315
	72	Adam Pritts	SO	6-6	305
TE	42	John Godlasky	SO	6-3	245
	82	Ryan Collins '	SR	6-5	240
TB	34	Rasheed McClaude	SR	5-11	208
	18	Nick Williams	SR	5-8	210
-or-	44	Jas Lee Rouson	FR	5-11	225
QB	13	Sean Schaefer	JR	6-1	205
	14	Andrew Goldbeck	SR	6-1	225

#### Towson Defense Denth Chart

IUN	JUII	DCICII9G DCHNI CII4	II L		
RDT	95	Richard Lee	SO	6-4	257
	92	Haines Holloway	SR	6-2	285
NG	62	John Sutherland	SR	6-3	300
	59	Scott Bullock	JR	6-4	275
LDT	91	T.J. Foley	SR	6-3	275
	64	Yaky Ibia	FR	6-2	285
LLB	4	John Webb	SR	6-3	220
	28	Donte Blakey	FR	6-0	220
ILB	41	Brian Bradford	SR	6-2	240
	52	Josh Root	SO	6-2	235
ILB	21	Maurice Wilkins	SR	6-1	225
	47	Alex Butt	SO	6-2	215
RLB	36	Jordan Manning	SR	6-0	228
	17	Trent Covington	JR	6-1	200
LCB	22	Eric Clark	SR	6-1	185
	26	Ollie Thomas	FR	5-8	186
FS	33	Kenny Scott	SR	6-1	200
	9	Andrew Lee	FR	6-0	200
SS	15	Drew Mack	JR	6-1	205
	3	Raymond White	FR	6-0	210
RCB	25	Jeremy Gardner	FR	5-10	182
	27	Jimmy McClam	JR	5-7	170

#### **Towson Special Teams Depth Chart**

P	11	Bill Shears	SO	6-4	230
	35	Mark Bencivengo	JR	6-0	180
PK/KO	35	Mark Bencivengo	JR	6-0	180
	29	Chris Desautels	SO	6-4	185
LS	60	Joe McNamara	FR	6-0	250
HLD	14	Andrew Goldbeck	JR	6-0	180
LS	54	Bart McMillin	SR	6-0	232
KR	27	Jimmy McClam	JR	5-7	170
	2	Paul Perry	SR	6-2	185
PR	16	Marcus Lee	JR	6-2	195
	2	Paul Perry	SR	6-2	185

#### Tale of the Tane

1410 01 4110 14400						
Tribe vs. Tigers						
Pos.	W&M	TU	Pos.			
WR & TE	6-3/218	6-0/193	DB			
OF Backs	6-4/291	6-2/228	LB			
OL & TE	6-0/216	6-3/277	DL			
DL	6-4/259	6-4/283	OL/TE			
LB	6-1/227	6-0/207	OF Backs			
DB	6-0/202	6-2/206	WR/TE			
* Averages reflect those of starters only.						

#### All-Time Series With Towson

Series Record: W&M leads, 4-0

Series Record in Williamsburg: W&M leads, 2-0

Series Record in Towson: W&M leads, 2-0

Series Record at Neutral Sites: n/a

First Meeting: Oct. 17, 1992; W&M won, 43-15, in Williamsburg.

#### All-Time Series Meetings

Year	. Date	. Result	TU Score	. W&M Score	Location
1992	. Oct. 17	W	15	43	Williamsburg
2004	. Oct. 30	W	16	41	Towson, Md.
2005	. 0ct. 22	W	13	44	Williamsburg
2006	. Nov. 4	W	28	29	Towson, Md.

#### **Towson Series Notes**

#### A Win vs. Towson Would ...

- Be the College's fifth straight victory in the all-time series with Towson and the fourth straight since the Tigers joined the league prior to the 2004 season.
- Stop a three-game losing streak in conference games, dating back to last season, and snap a seven-game losing streak in home conference contests (see note to follow).
- Mark head coach Jimmye Laycock's 70th career league victory (vs. 46 losses) and 181st all-time win.
- Prevent an 0-2 start in conference play for the second consecutive season. Prior to 2006, the Tribe had only one 0-2 start in its previous 14 years of league play (2003).
- Improve Laycock's all-time record at Zable Stadium to 100-40-1.
- Move the Tribe's record to 3-2, which would equal the squad's entire 2006 win total.

#### **Looking for Some Home Cooking**

The College is seeking its first home win over a conference opponent since defeating Towson on Homecoming weekend of 2005, 44–13. Since that game, the College has lost seven straight home contests to fellow members of the Colonial Athletic Association. Five of those seven losses were decided by four points, or less.

#### **Exciting Finish On The Way?**

Though the Tribe had faced Towson one time before in 1992, similar to Liberty, the Tigers first appeared on the W&M schedule as a regular opponent in 2004. Similar to the Liberty series, the first two meetings between the Tribe and Tigers were not close, as W&M won 41-16 in Maryland in 2004 and 44-13 in Williamsburg in 2005. Last year, W&M escaped both opponents' home fields with narrow one-point victories, downing the Flames 14-13 and the Tigers' 29-28. This year, the Tribe needed double-overtime to subdue Liberty, 48-41, on Sept. 15 in the final meeting of the team's four-game contract.

#### The Last Meeting

the most ever yielded by Towson.

TOWSON, Md. (11/4/06) -- Blair Pritchard kicked a 34-yard field goal, his third, with five seconds remaining to lift William and Mary to a 29-28 victory over 21st-ranked Towson.

W&M picked up its first conference victory of the season and snapped a nine-game losing streak in league games.

Mike Potts passed for a career-high 409 yards and two touchdowns, completing 28 of 44 attempts to post the thirdbest single-game passing performance in school history. Elijah Brooks rushed for a career-high 165 yards on 22 carries and passed for a touchdown, as the Tribe piled up 630 yards of total offense,

Potts' top targets on the day were Joe Nicholas and R.J. Archer, as the pair combined for 226 yards on 12 catches. Nicholas had six grabs for 104 yards and two touchdowns, one a 76-yard catch from Potts and the other a 6-yard reception from Brooks. Archer recorded six receptions for 122 yards, both career-highs. D.J. McAulay had a 45-yard touchdown catch from Potts in the fourth that cut the Tribe's deficit to 28-23.

Pritchard booted a career-long 34-yarder with 4:48 remaining to trim the Tigers' lead to 28-26, then matched the distance on the game-winner.

Adrian Tracy highlighted a strong second-half performance by the defense, finishing with four tackles for loss, including a career-high three quarterback sacks. Chris Ndubueze had a team-high 13 tackles with two for loss, and David Houff had a second-half interception.





Mike Potts passed for 409 yards and two touchdowns in the win at Towson.



#### **Team Notes**

#### **Family Weekend Affair**

Saturday's game will be one of the many events the W&M campus is providing as part of its Family Weekend activities. A large crowd is expected. Last season's game on Family Weekend against Hofstra was a sellout.

If the game should sell out, it would mark the fourth sellout for the College since the 2004 season. The previous two Family Weekends have seen the College host crowds of 11,741 in 2005 against Liberty and 12,259 in 2006 against Hofstra.

With a five-figure crowd in the house Saturday, it will mark the sixth time in the last eight home games W&M has gone over the 10,000 mark.

Of the Tribe's top 10 crowds since 1997, when the College readjusted its capacity for Zable from 15,000 to 13,279 — then reduced further to its current 12,259, six have occurred over the past two seasons.

#### All in the Family

Starting Saturday, the College will finish the season with seven straight games against CAA Football opponents.

Following the Towson game, the Tribe will not return to Zable for nearly a month, as its next home game will be the Homecoming contest against Massachusetts on October 27th. In fact, after the game with Towson, the College will be on the road for four of its six remaining contests.

#### **Hard Road Ahead**

Speaking of the schedule to come, five of the College's remaining seven opponents are either currently unbeaten (UMass and Hofstra), or have lost just once (James Madison, Villanova and Richmond). The Tribe will find no sympathy with Towson, however, as the 2-2 Tigers have played unbeaten UMass and Delaware the previous two weeks. Coincidentally, four of those five remaining opponents are ranked in this week's Sports Network FCS Top 25. UMass leads the way at No. 2, followed by JMU (No. 9), Hofstra (No. 14) and Richmond (No. 25), which entered the poll for the first time this week. The Tribe has already played games against ranked opponents Delaware (No. 12) and Virginia Tech (No. 17/AP).

#### **Leveled Playing Field**

Historically, W&M teams have rebounded well from game's against FBS opponents, as the College is 9-4 in games following contests with team's from the NCAA's bowl subdivision since 1993.

#### No Touchdown For Tribe At Tech

The Hokies' tenacious defense yielded just three points on a second-quarter Brian Pate field goal, which stands as the lowest point total for the College since being whitewashed at Delaware (14-0) in 1997.

The last game the Tribe failed to score an offensive touchdown in came in 2004, when W&M pulled out a 9-7 win at New Hampshire. That afternoon saw the College scrape together three field goal drives during a relentless downpour on a mud-covered field.

#### Evtra Effort

The Tribe's 48-41, double overtime win vs. Liberty was the College's eighth all-time overtime game. W&M is 6-2 in overtime contests, including a perfect 5-0 at home. The Tribe's last OT game before Saturday was a double-overtime win at Northeastern in 2005.

#### **Seeing Yellow**

W&M consistently is one of the least penalized teams in the CAA, so the 13 penalties for 87 yards against Liberty were very uncharacteristic. The 13 flags tie the team's record for most penalties in a single game in the 28 years Laycock has been at the helm. The only other time occurred in the 1995 season finale vs. Richmond. One has to go back to the 2004 season to find the last time a Tribe team was penalized for more yards (90, also against Liberty). W&M returned to form at Virginia Tech, drawing only three infractions. Conversely, Tech was penalized 11 times for 95 yards, both of which were W&M opponent season-highs. W&M's average of 44.8 penalty yards per game is third in the CAA.

#### Fresh Start

Due to depth issues along the Tribe's defensive front, true freshman Mike Stover saw his first game action against VMI. With the playing time, he joined Terrell Wells (cornerback) as members of the 2007 recruiting class to see the field. Stover became the first Tribe true freshman defensive lineman to see game action since Brian Williamson in 2003. In the season opener against Delaware, Wells became the first true freshman to score a touchdown for the Tribe since 1992. The last true freshman to reach the end zone was former all-conference tailback Troy Keen. Keen, who was a key reserve on the '92 squad, found pay dirt six times that season and went onto having one of the finest playing careers in school history.

#### Statistical Breakdown

	W&M	TU
SCORING	145	68
Points per Game	36.2	17.0
FIRST DOWNS	100	73
Rushing	37	24
Passing	57	40
Penalty	6	9
RUSHING YARDAGE	534	220
Yards Gained	663	447
Yards Lost	129	227
Rushing Attempts	156	125
Average per Rush	3.4	1.8
Average per Game	133.5	55.0
Rushing Touchdowns	10	2
PASSING YARDAGE	1318	948
Att-Comp-Int	139-84-3	150-93-8
Average per Pass	9.5	6.3
Average per Catch	15.7	10.2
Average per Game	329.5	237.0
Passing Touchdowns	8	6
TOTAL OFFENSE	1852	1168
Total Plays	295	275
Average per Play	6.3	4.2
Average per Game	463.0	292.0

#### **Tribe Quick Facts**

Location: Williamsburg, Va	а.
Founded:	3
Enrollment:	0
Colors: Green, Gold and Silve	er
President: Gene R. Nicho	οl
Chancellor: Sandra Day O'Conno	r
Athletics Director: Terry Drisco	Ш
Stadium: Walter J. Zable Stadium at Cary Fiel	d
Capacity:	9
Surface: FieldTurf Pr	0
NCAA Affiliation: Division I FC	S
Conference: CAA Football Conference	e
2006 Record:	))
Ticket Information: (757) 221-334	0
Website:www.TribeAthletics.cor	n

#### Tigers' Ouick Facts

Location:	Towson, Md.
Founded:	
Enrollment:	18,011
Colors:	Gold, White and Black
President:	Dr. Robert Caret
Athletics Director:	Mike Hermann
Stadium:	Johnny Unitas Stadium
Capacity:	
	FieldTurf
NCAA Affiliation:	Division I FCS
Conference:	CAA Football (Southern)
2006 Record:	7-4 (4-4, A-10)
Website:	www.TowsonTigers.com
SID:	Dan Ö'Connell
Office Phone:	(410) 704-3102
Email	doconnell@towson.edu

#### The Tribe in 2007

I IIO I I IIIO	III ZUUI		
Overall:	2-2		
	At home:	1	- 1
	Away:	1	- 1
	On grass:	1	- 1
	On turf:	1	- 1
	At night:	1	- 1
	CAA Football overall:		
	CAA Football home:	0	- 1
	CAA Football road:	0	- 0
By Month:	August:	0	- 1
	September:		
	October:		
	November:		
When scoring	g first	0	- 1
	ent scores first		
When leadin	g at half	2	- 0
	g at half		
	half		
When leadin	g after 3 qtrs	2	- 0
When trailing	g after 3 qtrs	0	- 2
	ter 3 qtrs		
When out-pa	assing opponent	2	- 2
When out-ru	shing opponent	0	- 0
	aining opp. (total off.)		
When loadin	ained by opp	0	-   1
When trailin	g TOP	I	-   1
With an indi	g TOP	l 1	- I
	vidual 100-yd rusher		
With appen	vidual 200-yd passer	Z	- Z 1
	ent 100-yd rusher		
	ent 200-yd passer		
	g turnover ratiog turnover ratio		
	g turnover ratio		

#### Scouting 2007 Opponents This Week

**DELAWARE** (4-0, 3-0), vs. Monmouth, 7 p.m. Last Week: W, at Towson, 27-7

VMI (1-3), at Robert Morris, 1 p.m.

Last Week: L, at Lehigh, 37-6

LIBERTY (2-2), St. Francis (PA), 7 p.m.

Last Week: L, at Elon, 42-14

VIRGINIA TECH (3-1), vs. North Carolina, Noon Last Week: W, vs. William and Mary, 44-3

TOWSON (2-2, 0-2), at William and Mary, 1 p.m.

Last Week: L, vs. Delaware, 27-7

VILLANOVA (3-1, 1-0), at James Madison, Noon

Last Week: W, vs. Penn, 34-14

MAINE (1-3, 0-2), OPEN

Last Week: L, vs. Massachusetts, 38-7

MASSACHUSETTS (4-0, 2-0), at Boston College, 1 p.m

Last Week: W, at Maine, 38-7

**HOFSTRA** (3-0, 1-0), vs. Stony Brook, 7 p.m.

Last Week: W, at Rhode Island, 37-24

JAMES MADISON (3-1, 1-0), vs. Villanova, Noon

Last Week: W, vs. Coastal Carolina, 45-10

**RICHMOND** (2-1, 1-0), vs. New Hampshire, 3:30 p.m. Last Week: W, at Bucknell, 45-14

Offensive Notes

#### Phillips' Passing Fancy At Virginia Tech

While the Hokies defensive performance was dominant, quarterback Jake Phillips did manage to post a Hokie individual opponent season-high 243 yards passing. It bested the 217 passing yards Matt Flynn and his second-ranked Louisiana State Tigers recorded in its 48-7 win over Virginia Tech in Baton Rouge.

#### **Small Offensive Victories From Tech**

Despite producing only a field goal, W&M can point to several bright spots in its effort at 17<sup>th</sup>-ranked Virginia Tech. The College's offense produced more first downs (13-12) and passing yards (257-154) than the Hokie attack. Included in the Tribe's afternoon was a nine-play, 94-yard drive and an eight-play 70-yard effort. The Tribe's 94-yard field goal march matched the longest scoring drive allowed by the Hokies this season and was also the Tribe's longest scoring march.

#### Keeping An Eye On The Big Picture

Despite the rough day in Blacksburg, the Tribe offense still ranks among the best of the FCS, as W&M currently is third in passing offense, averaging 329.5 yards per game, 11<sup>th</sup> in total offense, averaging 463.0 yards per game and tied for 20<sup>th</sup> in scoring offense, averaging 36.25 points per game.

One year removed from a 2006 season that saw it produce uncharacteristic offensive numbers (19 points per game and 339.4 yards per game), the W&M attack is off to a record start. No team in the College's 113-year football history recorded more total yards (1,590) or points (142) through three games to start a season. While still very early, if the Tribe were to maintain its current scoring average, it would rank second all-time in school history. The 1993 squad averaged a school-record 36.9 points per game in running to a 9-3 mark.

When comparing the numbers to last season, the Tribe has already accumulated nearly 70 percent of the total points it scored (209) and nearly 46 percent of its 11-game game cumulative total offensive yardage (3,733).

#### **Tribe Offense In Elite Company**

Since taking over the program in 1980, Laycock has coached a total of seven teams that have averaged 30, or more, points per game. Five of those seven teams participated in postseason play. The average number of victories among the seven teams is 8.6.

For the record, previous to Laycock's tenure on campus, the only other team in Tribe history that averaged better than 30 points per game was the 1946 squad, which produced 34.7 points a game.

The following is a complete listing of all the teams in school history to average better than 30 points per game:

Rank	Team	Scoring Avg.	Final Recor
1.	1993	36.8	9-3
2.	1990	35.9	10-3
3.	2004	34.7	11-3
	1946	34.7	8-2
5.	1991	31.8	5-6
6.	1998	31.5	7-4
7.	1996	30.3	10-3
8.	2001	30.2	8-4



#### **High Water Mark**

The Tribe's offense was nearly flawless in putting together a 63-point performance at VMI on Sept. 8. After yielding the team's only offensive turnover of the season on the second snap of the game, the Tribe's attack was nearly unstoppable. The College amassed 524 yards of total offense and scored touchdowns on nine of its ensuing 11 possessions. After the initial miscue, the College ran a total of 34 offensive plays over its next seven possessions for the remainder of the first half and faced a third down situation just three times, converting two.

The 63 points stand as the most for any Laycock coached team and is the school's highest single-game performance since the 1932 season, which saw the Tribe hang a 77-0 defeat on Bridgewater College. The 46-point margin of victory is the most since the Tribe defeated fellow Big South Conference member, Liberty, 56-0 in 2005.

#### Tribe Starts Season on Record Pace

The last time a W&M team accumulated more points or total yards in any three-game stretch was during the 1993 season, when the College put together an eye-popping 153 points and 1,679 total yards between the fifth through seventh games, all wins (49-6, VMI; 53-6, Northeastern; and 51-17, Villanova).

#### Tribe Lights The Scoreboard

The Tribe offense had 34 total possessions in the first three games of the season and, excluding drives where the squad intentionally took a knee, produced points on 21 of them with 18 touchdowns and three field goals. W&M punted only five times and was forced three-and-out just twice, once each vs. Delaware and Liberty.



#### What's in the Water?

The Tribe's offense, averaging 36.2 points per game, currently ranks sixth in the CAA in scoring. Overall, seven of the league's 12 teams are averaging over 30 points a contest. Six teams from the league are currently ranked in the national top 20 in scoring, with W&M and James Madison tied for 20th.

#### Elite Atchison

Senior tight end Drew Atchison brought down five receptions for 81 yards against Virginia Tech, making him the game's leading receiver. It also marked the second-straight week Atchison led the team in receptions. He currently is leading the squad, and is third in the league, with an average of 81.2 yards receiving per game. The figure leads all CAA tight ends. He also leads the Tribe with 18 receptions and his average of 4.5 receptions per game ranks ninth in the CAA.

Nationally, his 81.2-vard average is third among the nation's tight ends in the FCS. Atchison's total of 18 catches is second nationally behind Matt Champa of Dayton (23), while his average of 18.1 yards per catch is the top figure among tight ends ranked in the national top 100 in receiving yards.

Atchison is on pace to become only the second tight end in Laycock's 28-year tenure to lead the team in either receptions or receiving yards. Glenn Bodnar (1982-84) did both in 1984, as he established the team's position records for both single-season receptions (69) and receiving yards (757).

The College's position record for single-season touchdowns is held by Mike Leach (1998-99), who had six touchdowns to go along with 58 catches for 653 yards during the 1998 season.

When Atchison first walked into the Tribe's football program before spring practice in 2005, he was a 220-pound sophomore walk-on who had spent his freshman year as a member of the Tribe baseball squad. The College's staff recognized his athleticism, and figured he would have the ability to fill out his 6-7-frame. Some 35 pounds of muscle later, Atchison has done just that — and more.

Atchison has already been over the 100-yard receiving mark twice this season against both Delaware (139) and Liberty (103). He contributed several big plays in the team's double overtime win vs. Liberty, but none bigger than his 15-yard, diving touchdown catch in the first overtime period. In fact, five of his six catches against the Flames were for 15-yards, or more. He also had one of the team's biggest offensive plays in the season opener with Delaware, as he brought down a 50-yard touchdown catch and run. His 139-yard effort stands as the best single-game performance for a Tribe tight end since Glenn Bodnar set the school's position record with a 183-yard performance vs. Colgate in 1983. Atchison's six-receptions against the Blue Hens are the most for a Tribe tight end since 1999, when current Denver Bronco, Mike Leach, had seven receptions for 64 yards in a 30-20 loss to James Madison.

Atchison has now caught at least two passes in nine straight contests for the College. His last game without a reception came in the sixth game of last season at Liberty.

#### **Quality Quarterback**

Junior guarterback Jake Phillips found himself in the crosshairs of the Virginia Tech defense for the majority of the three quarters he was under center on Saturday. He was sacked four times on the afternoon and was under pressure much of the game, as the Hokies recorded an additional eight quarterback hurries. But, Phillips did manage to throw for a Hokie opponent single-game season best 243 yards, completing 17-of-40 attempts. He led the College on drives of 94 and 70 yards, with the former leading to a short field goal and the latter a 30-yard field goal attempt that bounced off the left upright.

Phillips currently leads the CAA in passing yards per game (313.2), quarterback efficiency (162.6) and total offensive yards per game (317.5). His eight touchdown passes ties him for the third highest mark in the league. Nationally, he is ranked seventh in passer efficiency and is fifth in total offense.

Coming into the Tech game, he had reached the 1,000-yard passing mark quicker than any player in school history in three games. He reached the mark by completing 20 of his 28 attempts for 335 yards and three touchdowns in the Tribe's double OT win vs. Liberty. At the time, Phillips raised his quarterback efficiency rating to a national best 202.33. In the season opener vs. Delaware, Phillips set the school's single-game passing yardage record (433 yards), and the next week he completed 13 of his 15 attempts for 242 yards and three scores in one half of a win at VMI.

He has completed 61.3 percent of his attempts on the season (76-124) for 1,253 yards and eight touchdowns, with three interceptions, which all came at Virginia Tech.

#### **Chart Climbing**

Phillips' 243-yard effort at Virginia Tech pushed his career total to 3,580 passing yards and moved him past Dan Darragh (1965-67, 3,361), into the ninth position on the school's career passing top 10. With 440 yards passing, Phillips will vault into the eighth position, currently held by Tom Rozantz (4,019, 1975-78).

With 227 yards of total offense on Saturday, Phillips moved into the school's career top 10 in that category, as his total of 3,847 yards pushed him past former tailback Derek Fitzgerald (3,749, 1992-95) into 10th. He is 474 total yards from moving up one more notch, past Chris Garrity's ninth-place total of 4,320 yards, set between the 1979-81 seasons.

With 40 attempts on Saturday, he also moved into the 10th-place position on the Tribe's career attempts chart, with 269. See complete listing on page 10.

#### CAA FOOTBALL CONFERENCE



#### 2007 CAA Football Standings

South	CAA	Overall	Н	Α
Delaware	3-0	4-0	2-0	2-0
James Madison	1-0	3-1	3-0	0-1
Villanova	1-0	3-1	2-0	1-1
Richmond	1-0	2-1	0-0	2-1
William and Mary	0-1	2-2	1-1	1-1
Towson	0-2	2-2	1-1	1-1
North	CAA	Overall	Н	Α
Massachusetts	2-0	4-0	2-0	2-0
Hofstra	1-0	3-0	1-0	2-0
New Hampshire	0-1	2-1	1-0	1-1
Northeastern	0-1	1-3	1-1	0-2
Maine	0-2	1-3	1-1	0-2
Rhode Island	0.2	0.4	0-2	Λ 2
milouc isiumu	0-2	0-4	0-2	0-2

#### Around CAA Football This Week

Saturday, Sept. 29	Time/TV
*Villanova at James Madison	Noon/CSN
*Towson at William and Mary	1 p.m.
*New Hampshire at Richmond	3:30 p.m./CN8
Rhode Island at Brown	12:30 p.m.
Massachusetts at Boston College	1 p.m.
Monmouth at Delaware	7 p.m.
Stony Brook at Hofstra	7 p.m.

#### Last Week's CAA Football Results

\*Delaware 27, Towson 7 \*Massachusetts 38, Maine 7 \*Hofstra 37, Rhode Island 24 Virginia Tech 44, William and Mary 3 James Madison 45, Coastal Carolina 10 UC Davis 28. Northeastern 10 Richmond 45, Bucknell 14 Villanova 34, Penn 14 New Hampshire 52, Dartmouth 31

#### Last Week's CAA Football Players of the Week

Offense: Tim Hightower, Richmond, RB Defense: Matt Marcorelle, Delaware, DL Special Teams: Mike Boyle, UNH, KR Rookie: John Dempsey, Villanova, DB



#### National Rankings

#### **CAA Football in the National Polls**

Sports Network (Sept. 24)FCS Coaches (Sept. 24)Massachusetts (2)Massachusetts (2)James Madison (9)James Madison (9)New Hampshire (11)New Hampshire (11)Delaware (12)Delaware (12)Hofstra (14)Hofstra (14)Richmond (25)Richmond (25)

#### Sports Network FCS Top 25 - Sept. 24 Poll

Team (First Place Votes)	Record	Final Rank
1. Montana (46)	3-0	2
2. Massachusetts (18)	4-0	3
3. Northern Iowa (12)	4-0	4
4. North Dakota State (14)	3-0	5
5. Appalachain State (8)	3-1	11
6. McNeese State (2)	3-0	6
7. Southern Illinois (1)	4-0	7
8. Wofford (2)	3-1	13
9. James Madison	3-1	8
10. Youngstown State	3-1	9
11. New Hampshire	2-1	10
12. Delaware	4-0	11
13. Hampton	3-0	12
14. Hofstra	3-0	15
15. Sam Houston State	2-1	17
16. Illinois State	2-2	14
17. Western Illinois	3-1	19
18. Montana State	2-1	18
19. Eastern Illinois	2-2	20
20. Furman	1-2	16
21. Eastern Washington	3-0	25
22. Yale	2-0	21
23. Nicholls State	3-1	NR
24. Elon	2-1	NR
25. Richmond	2-1	NR

#### Tribe Football Honor Roll

<u>CAA Special Teams Player of the Week</u> Brian Pate - Sept. 17

College Sporting News National Special Teams

SME Network Weekly Stars Drew Atchison (TE) - Sept. 4, Sept. 18



#### Going Long

Phillips' season average of 16.5 yards per completion is nearly two yards better than the next closet quarterback listed in the FCS top 100 passers who have completed more than 50% of his passes. The next closest figure is 14.7 yards per completion by Antonio Hefner of Tennessee State.

Phillips also has the highest figure among quarterbacks who have completed more than 50 passes. None of the 16 FCS quarterbacks who have completed 70, or more, passes on the year are within three yards of his average. The next closest is Delaware's Joe Flacco, who is averaging 13.5 yards over his 83 completions.

#### **Nicholas Nice**

One week removed from making his first start of the season vs. Liberty, senior all-conference receiver Joe Nicholas appears to be rounding into game shape, as he caught two passes at Virginia Tech for 63 yards. Nicholas included a 43-yard catch and run and a nifty grab along the sidelines.

Nicholas has now appeared in 37 career games, with 36 starts, and is currently tied for fifth on the school's all-time touchdown receptions listing (19), sixth in career receptions (162) and seventh in career receiving yards (2,207). Nicholas has caught at least one pass in 33 of his 36 career appearances.

With 146 receiving yards, Nicholas will vault two positions into the fifth spot, ahead of Corey Ludwig (2,349, 1990-93) and Jeff Sanders (2,352, 1981-84). With just 14 more receptions, Nicholas will jump into the No. 3 spot on the all-time listings. See complete listing on page 9.

#### **Steady Archer**

Another constant for the Tribe's receiving corps has been the play of sophomore R.J. Archer. With three catches for 39 yards against Virginia Tech, Archer extended his streak of consecutive games with at least one catch to 15, which accounts for every career appearance. He has caught at least two passes in 11-straight appearances and currently has 13 catches for 199 yards this season.

After seeing action in all 11 games of the 2006 season as a wide receiver, Archer concentrated his entire spring, summer and the great majority of his fall camp work outs competing for the starting quarterback position. While he was the dark horse in a race that featured two other talented and game-tested players, Archer's athletic ability and strong arm kept him in the starting mix until game week preparations began, and Jake Phillips was named the starter

In what is a great testament to his athletic ability and willingness to compete and contribute, Archer made the switch back to the wide receiver position in earnest just days before the opening kickoff with Delaware. With a late camp injury preventing projected senior starter Joe Nicholas from suiting up, Archer stepped right back into the starting line-up and made his eighth-straight start at wide out. Despite throwing far more passes than he caught over the last eight months, Archer didn't miss a beat as he contributed five receptions for 58 yards.

#### **Tough Break For Holmes**

Junior tailback DeBrian Holmes had already turned in a career-best performance vs. Liberty when he took a helmet to the leg and broke his left ankle at the end of a fourth-quarter run. Holmes' evening ended with him setting career highs in both carries (23) and rushing yards (96), and he also had contributed scoring runs of five and eight yards. He currently leads the team in carries (49), rushing yards (191) and rushing touchdowns (5).

Losing Holmes is particularly difficult because W&M lost speedy redshirt-freshman Courtland Marriner to a thumb injury at VMI, and the pair figured to see the majority of the work in the Tribe offensive backfield this season. Marriner was also injured in the late stages of a standout performance, as he had established career highs in rushes (13) and rushing yards (107) vs. the Keydets.

It has been an eerie trend for the Tribe offense this season, as junior wide out D.J. McAulay suffered the same fate in the season opener with Delaware, as he turned in career highs in both receptions (7) and receiving yards (162) vs. the Blue Hens, before sustaining a serious knee injury late in the fourth quarter.

Marriner's return has not yet been determined, but Holmes and McAulay will miss the remainder of the season.

#### Senior Tailback Tony Viola Stepping Up

As always, injuries create opportunities, and senior tailback Tony Viola was more than primed to make the most of his. He made his first career start Saturday at Virginia Tech and few have worked harder or longer to earn it, as he has been in the program five years. Coming into this season, due to the depth and talent the College has had at his position, Viola has rarely cracked the two-deep and his playing opportunities have been limited. But, after Holmes was injured against Liberty, he was placed squarely in the spotlight of the fourth-quarter of a tight game and responded with a 15-carry, 57-yard effort.

In fact, 35 of his 57 yards against Liberty came in the pair of overtime sessions. He converted a crucial fourth and one on the team's first overtime possession, then carried the ball five-straight times on the team's second, and decisive, overtime possession, gaining 24 yards and setting up a 1-yard Jake Phillips touchdown plunge.

The 6-1, 215-pound native of Broadway, Va. is currently second on the team with 130 yards rushing on 37 attempts.



#### Stepping Out

Coming into the season, few could have predicted that redshirt freshman Thomas Schonder, who was buried deep on the College's depth chart at tailback, would have seen much playing time this year, much less be the team's leading rusher at Virginia Tech. Schonder showed the 66,000 on hand at Lane Stadium what those close to the Tribe program have seen from him in each of the last two years, a productive back with the speed and burst to make plays. He showcased his knack for finding the crease against Tech, when he burst out to a career long 29-yard run. The run was also the team's longest this season. Schonder finished with nine carries for 42 yards.

#### **Sure Footing**

Sophomore place kicker Brian Pate was named the CAA Football Special Team's Player of the Week for his performance in the Tribe's double-overtime victory over Liberty.

Pate, who was appearing in just his third career game, connected on two field goal attempts, including a career-long 43-yarder, and was perfect on six extra point attempts, including two in overtime. Pate drilled the 43-yard field goal as time expired in the first half, giving W&M a 17-13 lead at the break. He also connected on his only other field goal attempt, a 19-yarder in the fourth quarter.

With the performance, Pate scored a career-high 12 total points. A week earlier, Pate set a school record with nine extra-points in the Tribe's 63-16 win at VMI. On the season, Pate is 19-for-19 on PATs and 3-for-4 on field goals.

He scored the only points Saturday at Virginia Tech, connecting on a 22-yard field goal. Pate's average of 7.8 points per game is fifth in the CAA among kickers.

#### **Defensive Notes**

#### Strong Showing For Tribe Defense in Loss to Virginia Tech

Despite the ominous final score, the Tribe's defense turned in an impressive effort in the loss at 17th-ranked Virginia Tech on Saturday, particularly in the second half. Taking into account a defensive touchdown, a special team's touchdown and another score that came after Tech took over at the Tribe 5-yard line, the defense's performance is even a little more admirable.

W&M forced a season-high eight punts at Virginia Tech, matching the Tribe opponents entire total through the first three games of the season. The Hokies were just 4-for-16 on third down conversions and only 1-for-8 in the second half. W&M allowed only 94 total yards in the second half. The Tribe twice held Virginia Tech to field goals in the red zone in the first quarter, after the Hokies had first downs inside the W&M 13-yard line. Additionally, the Tribe collected a season-high 8.0 total tackles for loss, including a season-best four quarterback sacks. In the previous three games, W&M had recorded 12 TFL and just three pass sacks.

#### Defense Continues Trend of Improving Against The Run

Another impressive feat for the defense on Saturday was the unit's performance against the Hokies' rushing attack. W&M surrendered a season-low 133 yards rushing, thanks in large part to the eight tackles behind the line of scrimmage on which the Hokies lost a total of 43 yards. After allowing 281 yards rushing to Delaware in the season-opener, the total number of rushing yards the Tribe has allowed has decreased each week. W&M had allowed 182 yards on the ground the previous week against Liberty.

Virginia Tech averaged 3.5 yards per rushing attempt in the contest, but without Tyrod Taylor's 45-yard run in the first quarter, the Hokies averaged 2.4 yards over their 37 other attempts. In the second half, Virginia Tech netted only 12 yards on the ground over 16 attempts.

Additionally, First-Team All-ACC tailback Branden Ore was held to just 25 yards on 10 carries, 20 yards of which came on one tote, in the first half.

#### **Tribe Forces Eight Hokie Punts**

By forcing a season-high eight punts against Virginia Tech Saturday, the Tribe matched the collective total of punts it had forced through the first three games of the season. The last time W&M forced eight punts in a game was against Delaware in 2005. W&M also forced eight punts in the 56-0 victory over Liberty earlier that season.

#### Tribe Busy in Hokie Offensive Backfield

W&M's 8.0 tackles behind the line of scrimmage Saturday at Virginia Tech included a season-high 4.0 quarterback sacks. The last time the Tribe collected as many TFL was the shutout win over Liberty in 2005, and the last time W&M recorded four quarterback sacks in a game was last season at Towson, where the Tribe finished with a total of five. Junior linebacker Josh Rutter recorded the first passer sack of his career at Tech, sophomore Adrian Tracy picked up his first this season, classmate Sean Lissemore continued his strong start with a sack and redshirt freshman Bryan Jean-Pierre got into the act with a sack as well. Tracy collected a game and season-high 3.0 total tackles for loss, and Lissemore finished with 1.5.

### **Tribe Record Watch** (Through 9/22)

lou	cnaown keceptions	
1.	Rich Musinski, 2000-03	31
2.	Dave Conklin, 1996-99	27
3.	Harry Mehre, 1985-88	26
4.	Mike Tomlin, 19991-94	20
5.	Joe Nicholas, 2004-	19
	Chris Rosier, 1997-2000	19
<u>7.</u>	Vito Ragazzo, 1948-50	18
8.	Josh Whipple, 1994-96	17
9.	Dominique Thompson, 2001-04	16
10.	Kurt Wrigley, 1980-82	15

#### Receptions

nec	ehtions	
1.	Rich Musinski, 2000-03	223
2.	Dave Conklin, 1996-99	190
3.	Jeff Sanders, 1981-84	175
4.	Chris Rosier, 1997-00	174
5.	Michael Clemons, 1983-86	172
6.	Joe Nicholas, 2004	162
7.	Harry Mehre, 1985-88	161
8.	Glenn Bodnar, 1982-84	145
9.	Kurt Wrigley, 1980-82	141
10.	Terry Hammons, 1991, 1993-95	140
	Corey Ludwig, 1990-93	140

#### **Receiving Yards**

<u>1.                                    </u>	Rich Musinski, 2000- 03	4168
2.	Dave Conklin, 1996-99	3269
3.	Chris Rosier, 1997-00	2884
4.	Harry Mehre, 1985-88	2748
5.	Jeff Sanders, 1981-84	2352
6.	Corey Ludwig, 1990-93	2349
7.	Joe Nicholas, 2004-	2207
8.	Terry Hammons, 1991, 1993-95	2134
9.	Dominique Thompson, 2001-2004	2123
10.	Mike Tomlin, 1991-94	2054

#### Career 100-Yard Receiving Games

<u>l.</u>	RICH MUSINSKI, 1999-2003	21
2.	David Conklin, 1995-1999	12
3.	Chris Rosier, 1996-2000	8
	Mark Compher, 1987-1990	8
5.	Joe Nicholas, 2004-	7
	Josh Whipple, 1992-1996	7

Tribo Record Watch (Through 0/22)

	<b>be Record Watch</b> (Through 9/22)	
	sing Yards	
1.	Dave Corley, Jr., 1999-02	9805
2	Stan Yagiello, 1981-85	8249
3	Mike Cook, 1995-98	7295
<u>4.</u>	Chris Hakel, 1988-91	7025
<u>5.</u>	Lang Campbell, 2001-2004	6494
<u>6.</u>	Shawn Knight, 1991-94	
7	Chris Garrity, 1979-81	4536
8.	Tom Rozantz, 1975-78	4019
<u>9.</u>	Jake Phillips, 2005-	3580
<u>10.</u>	Dan Darragh, 1965-67	3361
11.	Dave Murphy, 1980-83	3087
Tota	al Offense	
1.	Dave Corley, Jr., 1999-02	10948
2.	Stan Yagiello, 1981-85	8168
3.	Mike Cook, 1995-98	7245
4.	Lang Campbell, 2001-2004	
5.		
6.	Shawn Knight, 1991-94	
7.	Tom Rozantz, 1975-78	5385
8.	Bill Deery, 1972-74	4589
9.	Chris Garrity, 1979-81	
	Jake Phillips, 2005-	3847
	Derek Fitzgerald, 1992-95	3749
1. 2.	sing Attempts Stan Yagiello, 1981-85 Dave Corley, Jr., 1999-02	1246 1168
3.	Chris Garrity, 1979-81	913
4.	Mike Cook, 1995-98	872
5.	Chris Hakel, 1988-91	869
6.	Lang Campbell, 2001-2004	763
7.	Tom Rozantz, 1975-78	696
8.	Shawn Knight, 1991-94	580
9.	Dan Darragh, 1965-67	535
10.	Dave Murphy, 1980-83	481
	Jake Phillips, 2005-	455
Pas	s Completions	
1.	Stan Yagiello, 1981-85	737
2.	Dave Corley, Jr., 1999-02	676
3.	Mike Cook, 1995-98	540
<u>4.</u>	Chris Hakel, 1988-91	523
<del>4.</del> 5.	Lang Campbell, 2001-2004	495
<u>5.</u> 6.	Chris Garrity, 1979-81	493
<u>7.</u>	Shawn Knight, 1991-94	380
<u>8.</u>	Tom Rozantz, 1975-78	315
<u>9.</u>	Dave Murphy, 1980-83	288
<u>10.</u>		<u>269</u>
<u>11.</u>	Dan Darragh, 1965-67	268

#### Pass Defense Remains Tops in CAA

After recording the four quarterback sacks and limiting the Hokies' passing attack to 154 yards, the Tribe's pass defense statistically remained first in the CAA. In this week's conference statistical report, the Tribe leads the league, allowing an average of 145.2 yards passing per game. Richmond has the league's second-best mark, allowing 166.0 yards passing per game. The longest play Virginia Tech managed through the air was actually a screen pass to Branden Ore for 34 yards. While W&M allowed 203 yards passing to Liberty, the Flames' longest passing play spanned 19 yards.

#### Tribe Among Individual CAA Statistical Leaders

This week's CAA stats report also shows Rutter ranking seventh in the league in tackles per game (9.8), and sophomore strong safety David Caldwell ranking 10th (9.5). Caldwell had a game-high 10 tackles at Virginia Tech, and Rutter finished with five. In tackles for loss, Tracy and Caldwell are both tied for seventh in the CAA, averaging 1.12 TFL per game. Tracy collected a game-high 3.0 TFL at VT, and Caldwell finished 1.0 total TFL. Rutter is tied for the league lead with two fumble recoveries.

#### **Youth Movement on Defense**

A look at the Tribe's roster reveals only three seniors on the defensive side of the ball, while a glance at the two deep shows nine redshirt or true freshman and an additional eight redshirt or true sophomores. This season, four defensive players have made their first career start, while an additional 10 have seen the playing field for the first time. Six sophomores have started, and the 10 players to see their first collegiate snaps this season are redshirt freshmen Evan Francks (LB), Michael Alvarado (DB), Bryan Jean-Pierre (DL), Derek Toon (DL), Carl Watts (DL), Nick Dewispelaere (LB), Wes Steinman (LB) and Ben Cottingham (DB) and true freshmen Terrell Wells (DB) and Michael Stover (DL).

A number of the youngsters have made key contributions, especially Saturday at Virginia Tech. Wells collected a season-high four total tackles, and Steinman finished with a season-high three stops. Jean-Pierre recorded his first quarterback sack in his second collegiate appearance, and Francks collected four tackles. Dewispelaere collected eight total tackles in his first appearance, which came at VMI, and was credited with the game-ending tackle in the win over Liberty on Sept. 15. Francks, who has seen action in all four games, recorded five total tackles at VMI, including his first-career sack. Stover made his debut at VMI and collected three tackles and saw extended snaps at Tech, while Wells had one of the defensive highlights of the opener against Delaware, scoring on a 28-yard fumble recovery in the fourth quarter.

#### Tracy Back on Track at Tech

Sophomore defensive end Adrian Tracy turned in his best effort of the season at Virginia Tech, collecting a game and season-high 3.0 tackles for loss and finishing with six total tackles in all, including five unassisted stops. Tracy, who led the Tribe and all league rookies in 2006 in tackles for loss (15.5) and quarterback sacks (6.0), grabbed his first pass sack of the season against the Hokies and brought his team-leading TFL total to 4.5. Tracy's total of five unassisted tackles at Tech was one shy of his career-high set last season at Towson, a game in which he also collected a career-high 4.5 tackles for loss.

#### Caldwell Continues Solid Play With Team-High at Tech

Sophomore strong safety David Caldwell continued his impressive start to the season with a game-high 10 total tackles Saturday at Tech. Caldwell, who is 10th in the CAA in tackles per game (9.5), made five solo tackles and assisted twice on tackles behind the line of scrimmage. It was his second double-digit tackle game of the season.

In the win over Liberty, Caldwell recorded eight total tackles, an interception and a key tackle for loss in overtime. In his first season as a starter, Caldwell is second on the squad with 38 tackles. He recorded a career-high 15 total tackles, including 1.5 for loss, in the win at VMI, surpassing his previous career mark of 10 set last year against Richmond. Caldwell's 15 stops were the highest single-game tackle total since former safety James Miller ('06) recorded 16 at Villanova in 2005. Caldwell also forced a fumble against the Keydets and broke up a pass.

#### Rutter Records First Quarterback Sack

In a little less than two full seasons, junior linebacker Josh Rutter has posted some impressive numbers. He led all league rookies as a redshirt freshman in 2005 with 109 total tackles and tallied 6.5 tackles for loss that season. He has seven career double-digit tackle games, including two this season. After missing the final eight games of 2006 with a knee injury, Rutter came back strong this fall with 11 total tackles in the season opener against Delaware. But, Saturday at Virginia Tech, Rutter accomplished a first, recording a quarterback against the Hokies. It was one of a season-high four sacks for the Tribe.

Rutter is averaging 9.8 tackles per game, which is tied for seventh in the CAA. He also leads the league with two fumble recoveries. In the win over Liberty, Rutter recorded 15 stops, one shy of his career-mark set in 2005 against Marshall. He leads the Tribe with 39 total tackles through four games.

## Head Coach Jimmye Laycock



William and Mary Head Coach Jimmye Laycock

28th Season Career Record: 180-129-2 (.582)

Comments From Monday's CAA Football Coaches Conference Call:

#### • Comments on the Virginia Tech game:

First, obviously Virginia Tech is a very good football team and program. No question we were honored to go play them. I thought our guys played hard. Defensively, I was pleased with our effort. I thought we stepped it up and improved on that side of the ball. We came up with some stops, forced them into field goal situations. I don't know if there is a team or a quarterback in this country who could handle the

pressure they put on you, I really don't know. I think they came after us with a lot of different blitzes than what we had seen on tape. I thought Jake Phillips hung in there and played very well, our offensive line hung in there and played pretty well, our receivers did the best they could down field. We had one 94-yard drive that was pretty encouraging. We did some good things, but it was tough trying to go against that defense.

#### • It looked like Drew Atchison had some big numbers [5 receptions, 81 yards], talk about his progress.

He has really become more of an integral part of our passing game. He's making plays, and he's getting open. It's easy for Jake to find him because of his size, but he's really stepped it up. I thought he had a very good game against Virginia Tech, made some plays just like he has been making all year and hopefully he'll be able to improve and be a big part of our passing game.

#### • What did you feel, in particular, that the defense did to take a step forward this week?

Well, I thought the way we stood up against their offensive line and running game, and then also how we tackled better. I thought we were going against some very good athletes and got ourselves under control better, and broke down and made some open field plays a little better than in the first three games. We still have room to improve, we still missed tackles, but I thought guys like Adrian Tracy and David Caldwell had very good games. Some guys up front, Sean Lissemore had a good game. Josh Rutter had a good game. We had a number of guys who I thought played well defensively.

• Thomas Schonder looked like he came in and did some good things for you [nine carries for 42 yards], did he play himself into a little more time, and what's Courtland Marriner's status right now?

I don't know anything different in regards to Courtland's status right now. I would doubt he will play, but I don't know yet. I haven't gotten any updated information that would say he'd do anything. Tommy did a nice job with a few runs against Virginia Tech, he probably did get himself more playing time.

- Beginning with Towson, you start a stretch of conference games to end the season, talk about that stretch. [The whole league is] getting into the conference games now and every week it's going to be a battle, it's going to be a tough competitive game, and I don't see anything different as we look at this Towson team. They've got a great quarterback and a much, much improved defense with what I've seen.
- You touched on the 94-yard drive against Virginia Tech, can you talk about what transpired and how that can help with confidence on the offense.

One thing we worked on specifically coming into the game was backed up offense, and darn if they don't down two punts on the 2-yard line against us. At least we practiced it. Both times, we got off the end zone and one drive we completed some throws and Jake Phillips got Drew Atchison on a couple throws and mixed it around a little bit and made some plays. I thought Jake read well, under the pressure he was seeing and really in the absence of the running game.

• Jake Phillips was mentioned among the Walter Payton award candidates, is he deserving of that, do you feel like he's one of those guys who should deserve some national attention for what he's doing?

He is off to a very good start. We are going into league play and we'll see how he plays, moving forward, but there hasn't been anything that would make me think he shouldn't be considered at this point. I think he is off to a very, very good start, and I think the way he stood up there and handled himself in some very tough situations against Virginia Tech didn't hurt his chances, in fact I think that will make him better.

• With the injuries you have at running back, is Jake stepping up and taking more responsibility. Talk a little bit about that and how basically you have to repair the passing game.

Yeah, there's no question, we lose DeBrian Holmes [broken ankle], we lose Courtland Marriner and we lost D.J. McAulay [knee injury] in the receiving corps, and I think everybody has had to step up. Jake has stepped up right from the beginning of the season and started playing at a higher level. He's continued playing at a higher level and he's very much in control and understanding what's going on out there.

#### The Laycock File

Hometown: Hamilton, VA

Alma Mater: William and Mary (1970) Graduate Degree: Clemson (1972)

#### **Winningest Active NCAA FCS Coaches**

	(By Victories - Through 9/22/07)	
1.	Mike Kelly (Dayton, 26 seasons)	239
2.	Bob Ford (Albany, 38)	218
3.	Joe Taylor (Hampton, 24)	194
4.	Al Bagnoli (Penn, 25)	190
5.	Jerry Moore (Appalachian State, 25)	184
5.	Walt Hameline (Wagner, 26)	181
7.	Jimmye Laycock (W&M, 27)	180
3.	Rob Ash (Drake, 27)	179
9.	Andy Talley (Villanova, 27)	178
10	Pete Richardson (Southern, 19)	160

#### Division I Coaches Most Years at Current Schools

1.	Joe Paterno (Penn State, 1966-2006)	42
2.	Bob Ford (Albany, 1973-2006)	35
3.	Bobby Bowden (Florida State, 1976-2006)	32
4.	Jimmye Laycock (W&M, 1980-2006)	28

#### Career CAA Football Coaching Victories

1. Bill Bowes (UNH, 1972-98)	97
2. "Tubby" Raymond (UD, 1966-01)	89
Andy Talley* (VU, 1985- )	89
4. Jimmye Laycock* (W&M, 1993-)	69
5. Jim Reid (UMass, 1986-91, UR, 95-03)	61

#### Lavcock in the NCAA Plavoffs

<u>Year</u>	Round	Opponent, Result
<u>1986</u>	First Round	Delaware, 17-51 (L)
1989	First Round	Furman, 10-24 (L)
1990	First Round	Massachusetts, 38-0 (W)
	Quarterfinals	Central Florida, 38-52 (L)
1993	First Round	McNeese State, 28-34 (L)
1996	First Round	Jackson State, 45-6 (W)
	Quarterfinals	Northern Iowa, 35-38 (L)
2001	First Round	Appalachian State, 27-40 (L)
2004	First Round	Hampton, 42-35 (W)
	Quarterfinals	Delaware, 44-38, 2 OT (W)
	Semifinals	James Madison, 34-48 (L)

#### Laycock vs. CAA Football

Team	W	L	T
Delaware	11	17	0
Hofstra	2	2	0
James Madison	12	15	0
Maine	5	2	0
Massachusetts	4	6	0
New Hampshire	9	2	0
Northeastern	10	2	0
Rhode Island	9	2	0
Richmond	19	8	0
Towson	4	0	0
Villanova	9	7	1

## In the Spotlight

#### Drew Atchison, Senior, Tight End

#### · Where are you from?

Charlottesville, Virginia. I went to Albemarle High School. I was high school teammates with R.J. Archer and Eric Robertson. I was two years ahead of them, R.J. started a couple games [at QB], and he played quite a bit my senior year, which was his sophomore year, and I actually caught his first career touchdown pass in our first game of the season.

#### • You started your collegiate athletic career as a baseball player, why did you choose that sport?

I went to the Tribe winter baseball camp and [former W&M Head Baseball] Coach [Jim] Farr offered me a scholarship right on the spot, so that's basically what made me pursue baseball. I thought I had more potential in baseball coming out of high school. I only started playing football my eighth grade year. It was really something I did more for fun than something I had a passion for. I thought I had more potential to be a good pitcher, and I thought my velocity would improve a lot coming out of high school.

#### • What generated the move form baseball to football?

I was frustrated, and I didn't improve as much as I'd hoped for. I've always been a hard worker and the work I was putting in wasn't corresponding to success on the field. I just wasn't happy playing baseball. I played for 1 1/2 years, my whole freshmen year and through the fall of my sophomore year.

#### And that's when you walked into our football offices in the spring of 2005, did anyone know who you were?

I had e-mailed coach Solderitch and I basically told him I was interested in walking onto the football team. He said I had the body frame to be a tight end and if that's something I wanted to pursue I should think about it but I should make a decision about baseball before I came back to the football department. They didn't encourage me to do both sports because it would have been a strain on me personally.

#### • What made you think you could play football at William and Mary?

I guess being here and watching the 2004 team go to the playoffs. It generated a lot of excitement within the Tribe community and within me as well, and I knew some of the guys my year on the team and I knew I was a pretty good athlete, I just needed to put on a little bit of weight. I didn't see anybody doing anything out there that I didn't think I could do. So I decided to give it a shot.

### • The staff has always pointed you out as one of the team's hardest workers. It is obvious that the gains you have made in the weight room have played a huge part in your on-field successes to this point in the season. Do you enjoy lifting and the off-season work?

I definitely enjoy lifting weights, but running is definitely more tedious for me. I like to run from time to time, and I feel good when I run fast and get to race people. Lifting is definitely something I enjoy and it's something that I've seen correspond directly with what I've done on the field. It's something that the more you do, the more you see improvement. I like having measurable gains, and lifting weights is something where I can see that.

#### • You went from walk-on, to starter and now to one of the featured players? Is this something you saw coming?

No, definitely not. When I walked into the office in 2005, they basically told me to go though spring practice and they would reevaluate me at the end. After spring, they told me I made the team, but I might not make the summer roster. I went through the whole summer not knowing whether I would make the 90 person roster for the fall camp. So that was my goal, to work hard during the summer to make the fall camp. I did make the fall camp, but then they told me 'Well, you made the fall camp, but we don't know if you'll play or travel.' I worked real hard and by the end of the [2005] season I was traveling to all the games. My whole football career has been small stepping-stones and setting small goals for myself. Initially, my goal was never to be one of the best tight ends in the country. My goal at first was to just make the team and travel to games, just to play a little bit. I never envisioned being in the position I am right now.

#### · What do you think the turning point was for you as a player?

I think my second spring in 2006. After [former all-conference tight end] Adam Bratton graduated, and I had secured the number two tight end spot. I really thought I could play well and play a lot. I was the second tight end, but I didn't know how many two tight end sets we'd run. But, I knew the more I improved the more two tight end things we'd be doing. So as the season went on, we started using two tights a lot last year. Especially after the Villanova game, when I scored on a 57-yard catch and run, I really knew I could be a playmaker in this league.

#### • Did that play surprise you or did you feel it was just a matter of time for you?

It definitely surprised me at the moment, because I really wasn't a read on that play and I didn't expect to get the ball. But when I did, it was just a 5-yard stop route. After I got the ball, I ran 50 yards with it. I think I surprised the coaches a lot by how fast I ran and by making a play out of a little 5-yard dump route. After that, I started to catch a pass here and there.

#### • Describe how you fit in this year's offense.

I really feel like the coaching staff has done a great job involving me in the routes. Jake Phillips is doing a great job going through the reads. He's not forcing the ball to m, but he is getting it to me when I'm open. I think it's a great combination of the coaches switching the plays around a little bit as well as going through some good reads and getting the ball to the guys who are open.

#### • Anybody who has watched our games this season has seen you take some big hits, how is it to be 6'7" out there running through the middle of the defense?

I just concentrate on making sure I catch the ball with my hands and bring it into my body and hold onto it. The coaches are real demanding. They see it as if we touch the ball with our hands and don't catch it, then it's considered a drop. I think I've done a good job of taking some licks and holding onto the ball. The way I see it, the harder I get hit and the more I hold onto the ball, the more impressive it is.

### • People have seen you step up in the passing game, it's obvious, how much do you think you've improved on the line of scrimmage?

I think I've improved a lot, but it is also an area I need to improve the most. When I first came into the program, I weighed about 200-215 pounds and playing on the line in this league you need the strength as well as the size to block the defensive ends. I worked extremely hard to add about 40 pounds and have gotten much stronger, but technique-wise, I still need to do a lot.

#### • Comment on how it was to play against the speed and discipline of the Virginia Tech defense?

They were definitely very strong up front, and they brought a lot of blitzes and got some pressure on the quarterback. With all the blitzing, they thinned out their secondary a little bit by not dropping the linebacker and I was able to get open. I had a pretty good day [five catches for 81 yards] against a secondary that came into the season as one of the best in the nation. But, I think we did a pretty good job finding openings and completing passes against a very good defensive secondary. I think our greatest mismatch was up front. Their defensive line was a lot bigger and faster than what we've seen before, and I just hope that it'll prepare us for teams in the conference.

#### • What do you take from that game? Do you carry new confidence out of it?

I think we gained some confidence, we had a few turnovers but other than that we ran the ball well. I think that will show us we can play against anyone else we face this year.

#### • A number of NFL scouts have had some interest in you this season. How does that affect you as you prepare yourself to move forward?

I think about it a little bit, but it hasn't affected me on the field at all. I'll definitely think about it more toward the end of the season. The coaching staff has just encouraged me to keep playing football, because that's what's going to help me in the long run, so that's just what I'm trying to focus on. Playing each game the best I can.

#### • What's your major?

I graduated with a major in biology and I'm working on a Masters Degree of Arts and Education.

#### What are your plans for after football?

Right now, I'm planning on being a high school biology teacher. I've always been pretty good with kids in my church and doing camps. That's always something I've been considering.

#### Where does the interest in Biology come from?

I just always liked science and math better than history and art. Originally, I wanted to do a pre-med route, but when I realized how much work it would be as both undergraduate and in graduate education, I reconsidered and didn't know if I wanted to be in school that long. I'm not a high stress guy. I'd rather keep it as low key as possible.

#### · Is there any particular branch of biology that's of any specific interest to you?

Most of my course work was in molecular and cell biology. Two summers ago, I did work in a lab with Dr. Allison, a W&M professor. She has a molecular cell lab so I did a lot of work on Western blots trying to figure out the different proteins in the cells. It's interesting; but got kind of tedious doing it day-after-day.

#### What is something you enjoy doing in your free time?


Canoeing, I took a whitewater canoeing class a few semesters ago so now every now and then I go out to Lake Powell and rent a canoe with my girlfriend and paddle around.

#### What is one thing about you that somebody might not know?

I was in the top-level choir in high school. I didn't sing until senior year because my best friend told me they needed male parts so I tried out. I never dreamed I would make it. The tryout is a video, and my brother plays the piano, so he played My Heart Will Go On while I sang. It was kind of a joke, but I ended up making it. Nobody else in the choir was the athletic type except for my best friend and I.

#### • What do you think has been the most interesting part about being a W&M student athlete?

I guess being able to meet a lot of different people. Coming from baseball to football, I kind of have two different social networks now. I still try to keep up with the baseball guys. I feel privileged to have met so many people.





## Tribe Alphabetical Roster

600	(a) (a)			7			
No.	Name	Pos.	Elg.	Ht.	Wt.	Hometown	High/Prep School
41	Alexander, Sheldon	LB	So. (R)	6-1	217	Gordonsville, Va.	Woodberry Forest
65	Allison, Kyle	DL	Fr. (R)	6-2	297	Burke, Va.	Lake Braddock Secondary
26	Alvarado, Michael	DB	Fr. (R)	6-0	198	Gaithersburg, Md.	Gaithersburg
16	Archer, R.J.	QB	So. (R)	6-2	222	Earlysville, Va.	Albemarle
86	Atchison, Andrew	TE	Sr.	6-7	250	Charlottesville, Va.	Albemarle
31	Boykin, Obie	WR	Jr. (R)	6-3	212	Williamsburg, Va.	Surry County
90	Brooks, Sean	DL	Jr. (R)	6-4	220	Poquoson, Va.	Poquoson
6	Caldwell, David	DB	So.	5-11	205	Montclair, N.J.	Lawrenceville School
7	Callahan, Mike	QB	Fr. (R)	5-11	195	Mountville, Pa.	Hempfield
67	Cochran, Brent	0L	Sr. (R)	6-5	306	Reston, Va.	South Lakes
88	Conyers, Terreon	WR	Fr. (R)	5-11	173	Norfolk, Va.	Booker T. Washington
24	Cottingham, Ben	DB	Fr. (R)	5-9	162	Abingdon, Md.	Edgewood
37	Cox, Derek	DB	Jr. (R)	6-1	193	Greenville, N.C.	J.H. Rose
32	Degnan, Dustin	FB	Fr.	6-0	235	Earlysville, Va.	Albemarle
54	Dewispelaere, Nick	LB	Fr. (R)	6-0	215	Virginia Beach, Va.	Floyd Kellam
3	Dill, Marshall	WR	Fr. (R)	5-10	186	Woodbridge, Va.	C.D. Hylton
81	Dohse, Cameron	WR	Fr. (R)	6-0	186	Clifton, Va.	Centreville
57	Donker, Dan	0L	Fr.	6-3	285	Gibbsboro, N.J.	Eastern
36	Downey, Nick	DB	Fr.	5-10	175	Lancaster, Pa.	Lancaster Catholic
45	Falbo, Graham	FB	Sr. (R)	6-0	235	Centreville, Va.	Westfield
13	Francks, Evan	LB	Fr. (R)	5-11	210	Medford, N.J.	Shawnee
79	Grant, Michael	0L	Jr. (R)	6-5	300	Wrightstown, N.J.	Notre Dame
55	Hally, Zach	DE	Fr.	6-3	235	Herndon, Va.	Chantilly
9	Harris, Max	DB	So.	5-10	189	Marietta, Ga.	Sprayberry
95	Herbert, C.J.	DL	So. (R)	6-3	262	Germantown, Md.	Northwest
91	Hidalgo-Nice, Mitchell	DL	Fr.	6-2	215	Banks, Ore.	Banks
15	Hill, Chase	WR	Fr. (R)	6-2	195	Virginia Beach, Va.	Princess Anne
63	Hill, Keith	0L	Fr. (R)	6-4	312	Hamilton Square, N.J.	Lawrenceville School
83	Hissong, Gareth	TE	Fr. (R)	6-3	255	Hanover, Pa.	Delone Catholic
<u>53</u>	Hiteshew, Luke	0L	Jr. (R)	6-1	290	Baltimore, Md.	Mount St. Joseph
43	Hobson, Jimmy	FB	Fr. (R)	5-11	218	Cincinnati, Ohio	St. Xavier
8	Holmes, DeBrian	RB	Jr. (R)	5-9	190	Fort Eustis, Va.	Woodside
35	Horvath, Ryan	LB	Sr. (R)	6-1	225	Midlothian, Va.	Midlothian
22	Houff, David	DB	Jr. (R)	6-1	200	Blacksburg, Va.	Blacksburg
<u>52</u>	Hyde, Marcus	LB	Fr.	6-3	225	Manassas, Va.	Osbourn
58	Jean-Pierre, Bryan	DL	Fr. (R)	6-3	245	Doralville, Ga.	Dunwoody
42	Johnson, Fred	DB	So. (R)	6-1	195	Richmond, Va.	St. Christopher's
92	Jones, Ryan	DL	Sr. (R)	6-3	258	Blacksburg, Va.	Blacksburg
51	Kelley, Tim	0L	Sr.	6-2	300	Pataskala, Ohio	Watkins Memorial/Air Force
93	Lissemore, Sean	DL	So. (R)	6-4	271	Dumont, N.J.	Dumont
17	Livingston, Robert	DB	So. (R)	6-3	220	Hendersonville, N.C.	The Hun School/WMU
2	Mack, Elliott	WR	Jr. (R)	6-0	200	Irvington, N.J.	Delbarton
19	Mangas, D.J.	QB	Fr.	6-1	185	Chantilly, Va.	Paul VI
77	Marcey, Jake	0L	Fr.	6-4	280	Gainesville, Va.	Woodberry Forest
<u>25</u>	Marriner, Courtland	RB	Fr. (R)	5-9	181	Chesapeake, Va.	Western Branch
4	McAulay, D.J.	WR	Jr.	5-11	189	New Haven, Conn.	Westminster School
62	McCutcheon, Thomas	0L	So. (R)	6-5	318	Chesapeake, Va.	Deep Creek
87	Miller, David	K/P	Fr. (R)	6-0	177	Centreville, Va.	Westfield
73	Miller, Tyler	0L	Fr. (R)	6-3	293	Virginia Beach, Va.	Floyd Kellam
82	Muro, Evan	TE	Jr. (R)	6-6	242	Newport News, Va.	Warwick
56	Muse, C.J.	0L	So. (R)	6-4	310	Lexington, S.C.	Lexington
29	Neal, James	DB	Fr.	5-9	180	Baltimore, Md.	Salisbury School (Mass.)
47	Newby, Mario	DB	Fr. (R)	6-0	190	Dendron, Va.	Surry County
27	Nicholas, Joe	WR	Sr. (R)	6-3	215	Sugarloaf, Pa.	Hazelton Area
30	Nickerson, Matt	RB	So. (R)	5-9	191	Fairfax Station, Va.	Woodson
75	O'Brien, Eric	OL OD	Jr. (R)	6-1	262	Abbottstown, Pa.	Delone Catholic
31a	O'Connor, Jake	RB/DB	Fr.	6-0	185	Richmond, Va.	Douglas Freeman
72	Oliver, Justin	0L	Sr. (R)	6-4	286	Fairfield, Pa.	Gettysburg
39	O'Neill, T.J.	LB	Sr. (R)	6-1	231	Duxbury, Mass.	Tabor Academy
46	Otey, Matt	FB	Sr. (R)	5-11	231	Hershey, Pa.	Hershey

#### Roster By Position

Qua	arterbacks (6)			
16	Archer, R.J.	So.	6-2	222
7	Callahan, Mike	RF	5-11	195
19	Mangas, D.J.	Fr.	6-1	185
11	Phillips, Jake	Jr.	6-3	219
10	Potts, Michael	Sr.	6-4	226
18	Schmand, Terrance	Fr.	6-3	205
10	Jennana, remance	11.	0-3	203
	lbacks (7)			
8	Holmes, DeBrian	Jr.	5-9	190
25	Marriner, Courtland	RF	5-9	181
30	Nickerson, Matt	So.	5-9	191
38	Riggins, Terrence	Fr.	6-1	215
33	Schonder, Thomas	RF	5-11	186
5	Viola, Tony	Sr.	6-1	216
28	Woolfolk, Ryan	Fr.	5-11	185
Ful	lbacks (4)			
32	Degnan, Dustin	Fr.	6-0	235
45	Falbo, Graham	Sr.	6-0	235
43	Hobson, Jimmy	RF	5-11	218
	Otov Mott			231
46	Otey, Matt	Sr.	5-11	231
	ht Ends (4)			
86	Atchison, Drew	Sr.	6-7	250
83	Hissong, Gareth	RF	6-3	255
82	Muro, Evan	Jr.	6-6	242
98	Varno, Rob	So.	6-5	218
Wio	de Receivers (9)			
31	Boykin, Obie	Jr.	6-3	212
88	Conyers, Terreon	RF	5-11	173
3	Dill, Marshall	RF	5-10	186
81	Dohse, Cameron	RF	6-0	186
15	Hill, Chase	RF	6-2	195
2	Mack, Elliott	Jr.	6-0	200
4		JI. So.	5-11	
	McAulay, D.J.			189
27	Nicholas, Joe	Jr.	6-3	215
89	Robertson, Eric	RF	6-2	190
0ff	ensive Line (17)			
67	Cochran, Brent	Sr.	6-5	306
57	Donker, Dan	Fr.	6-3	285
79	Grant, Michael	Jr.	6-5	300
63	Hill, Keith	RF	6-4	312
53	Hiteshew, Luke	Jr.	6-1	290
51	Kelley, Tim	Sr.	6-2	300
77	Marcey, Jake	Fr.	6-4	280
62	McCutcheon, T.	So.	6-5	318
73	Miller, Tyler	RF	6-3	293
56	Muse, C.J.	So.	6-4	310
75	O'Brien, Eric	Jr.	6-1	262
72 76	Oliver, Justin	Sr.	6-4	286
76	Raxter, Josh	RF	6-6	272
64	Ryan, Daniel	Fr.	6-4	270
60	Schrift, Mike	Fr.	6-2	260
71	Stewart, Brad	Sr.	6-3	287
78	Sutton, Chris	Fr.	6-2	267

#### Tribe Football Rosters Elg. Ht. Wt. **High School** No. Name Pos. Hometown Defensive Line (16) 68 Pagliaro, James DE Fr. 6-3 240 Schnecksville, Pa. Parkland 65 Allison, Kyle RF 6-2 80 Pate, Brian K So. (R) 5-9 175 Fredericksburg, Va. Massaponax 90 Brooks, Sean Jr. 6-4 220 11 Phillips, Jake QB Jr. (R) 6-3 219 Warm Springs, Va. **Bath County** 55 Hally, Zach Fr. 6-3 235 21 Pigram, Michael LB Jr. 5-10 220 Hopewell, Va. Hopewell 95 Herbert, C.J. So. 6-3 262 10 Potts, Michael QB Sr. (R) 6-4 226 Middletown, Del Middletown 91 Hidalgo-Nice, Mitch Fr. 6-2 215 99 Pradhanang, Ravi DL 6-3 250 Paramus, N.J. St. Peter's Prep 58 Jean-Pierre, Bryan RF 6-3 Fr. 245 96 Pulley, Daniel DL So. (R) 6-3 281 Chesapeake, Va. **Atlantic Shores Christian** 92 Jones, Ryan Sr. 6-3 258 Raxter, Josh Lissemore, Sean So. 6-4 76 0L Fr. (R) 6-6 272 Marietta, Ga. Pope 93 271 50 Reyher, Todd LB Jr. (R) 6-0 227 Williamsburg, Va. Lafayette Pagliaro, James Fr. 6-3 240 68 RB215 Newport News, Va. Denbigh 99 Pradhanang, Ravi Fr. 6-3 250 23 Riggins, Terrence Fr. 6-1 So. (R) 89 Robertson, Eric WR 6-2 190 Barboursville, Va. Albemarle Pulley, Daniel So. 6-3 281 94 Robertson, Harold 6-0 295 Richmond, Va. Hermitage Robertson, Harold Fr. 6-0 295 DL Fr. Fr. (R) 34 Rojas, Chris LB 5-11 200 Lightfoot, Va. Bruton 40 Stover, Michael Fr. 6-3 235 Union Bridge, Md. Toon, Derek RF 6-3 275 44 Rutter, Josh LB Jr. (R) 6-3 230 Francis Scott Key 66 0L 260 Richmond, Va. **Douglas Freeman** 97 Tracy, Adrian 6-4 245 64 Ryan, Daniel Fr. 6-3 So. Schmand, Terrance QB Fr. 6-3 205 Buffalo, N.Y. St. Joseph's Collegiate 69 Watts, Carl RF 6-3 255 18 33 Schonder, Thomas RB Fr. (R) 5-11 186 Round Hill, Va. Loudoun Valley 60 Schrift, Mike 0L Fr. 6-2 260 Reading, Pa. Muhlenburg Linebackers (12) So. 6-1 217 48 Steinman, Wes LB Fr. (R) 6-2 215 Wilmington, N.C. Hoggard Alexander, Sheldon 0L RF 6-0 215 <u>71</u> Stewart, Brad Sr. (R) 6-3 287 Bethel Park, Pa. **Bethel Park** 54 Dewispelaere, Nick DE 6-3 235 13 Francks, Evan RF 5-11 210 40 Stover, Michael Fr. Millersville, Pa. Penn Manor 78 Sutton, Chris 0L Fr. 267 35 Horvath, Ryan Jr 6-1 225 6-2 Warrenton, Va. Fauquier 66 Toon, Derek DL Fr. (R) 6-3 275 Chester, Va. Matoaca 52 Hyde, Marcus Fr. 6-3 225 97 DL So. (R) 245 O'Neill, T.J. 6-1 231 Tracy, Adrian 6-4 Sterling, Va. Potomac Falls Jr <u>49</u> Trantin, Jake LB 225 Severn, Md. Archbishop Spalding 21 Pigram, Michael 5-10 220 Fr. 6-1 So 98 So. (R) Wilmington, N.C. 6-0 227 Varno, Rob TE 6-5 218 Hoggard 50 Reyher, Todd So 5 216 Broadway, Va. Stonewall Jackson 5-11 200 Viola, Tony RB Sr. (R) 6-1 34 Rojas, Chris RF DL Fr. (R) 255 6-3 230 69 Watts, Carl 6-3 Midlothian, Va. James River Rutter, Josh So 38 Wells, Terrell DB Fr. 5-10 180 Louisa, Va. Louisa County Steinman, Wes RF 6-2 215 28 Woolfolk, Ryan RB 5-11 185 Holy Innocent Trantin, Jake 6-1 225 Fr. Atlanta, Ga. Fr. Tribe Numerical Roster **Defensive Backs (13)** 26 Alvarado, Michael RF 6-0 198 No. Name ..... Pos. Rojas, Chris.....LB 67 Cochran, Brent...... OL 34 Caldwell, David So. 5-11 205 2 Mack, Elliott.....WR 35 Horvath, Ryan . . . . . LB 68 Pagliaro, James . . . . . DE 24 Cottingham, Ben RF 5-9 162 3 Dill, Marshall . . . . . . . . . . . . WR 36 Downey, Nick..... DB 69 Watts, Carl ..... DL 37 Cox, Derek Jr. 6-1 193 Cox, Derek ...... DB Stewart, Brad...... OL 4 McAulay, D.J. . . . . . . . . . . WR 37 71 36 Downey, Nick Fr. 5-10 175 Viola, Tony . . . . . RB 38 Wells, Terrell ..... DB 72 Oliver, Justin ..... OL 5 Harris, Max So. 5-10 189 9 6 Caldwell, David . . . . . . DB 39 O'Neill, T.J. . . . . . . . . . . LB 73 Miller, Tyler . . . . . . . . . OL Houff, David 6-1 Stover, Michael ..... DE 22 Jr. 200 7 Callahan, Mike..... QB 40 75 O'Brien, Eric . . . . . . . . . OL 8 Johnson, Fred 6-1 Holmes, DeBrian . . . . . RB 41 Alexander, Sheldon.......... DB 76 Raxter, Joshua . . . . . OL So. 195 9 Harris, Max..... DB 42 Johnson, Fred ..... DB 77 Marcey, Jake ..... OL 17 Livingston, Robert So. 6-3 220 Hobson, Jimmy . . . . . . . . . . . . . FB 10 Potts, Michael . . . . . QB 43 78 Sutton, Chris ..... OL Neal, James 180 Fr. 5-9 79 Grant, Michael . . . . . . . . . OL 11 Phillips, Jake ..... QB 44 Rutter, Josh .....LB Newby, Mario RF 6-0 190 Francks, Evan . . . . . . . . . LB 45 Falbo, Graham . . . . . . . . . . . . . . . . . . FB 80 Pate, Brian . . . . . . . . . . . . K/P 13 O'Connor, Jake 185 31 Fr. 6-0 15 Hill, Chase ......WR 46 Otey, Matt .....FB 81 Dohse, Cameron . . . . . . . . . WR 38 Wells, Terrell Fr. 5-10 180 16 Archer, R.J. ..... QB 47 Newby, Mario ..... DB 82 Muro, Evan.....TE Livingston, Robert ..... DB Steinman, Wes.....LB 83 Hissong, Gareth.....TE 17 Specialists (2) 18 Schmand, Terrance . . . . . . QB 49 Trantin, Jake.....LB 86 Atchison, Andrew . . . . . . . . TE 87 Miller, David 6-0 177 50 87 19 Mangas, D.J. . . . . . . QB Reyher, Todd .....LB Miller, David.....K/P 80 Pate, Brian So. 5-9 175 21 Pigram, Michael .....LB 51 Kelley, Tim . . . . . . . . . OL 88 Conyers, Terreon . . . . . . . . . WR 22 52 Hyde, Marcus . . . . . . LB 89 Robertson, Eric .....WR 53 90 Brooks, Sean ..... DL 23 Riggins, Terrence..... RB Hiteshew, Luke ..... OL 24 54 Dewispelaere, Nick . . . . . . . LB 91 Hidalgo-Nice, Mitchell . . . . . DL Cottingham, Ben..... DB 25 Marriner, Courtland ..... RB 55 Hally, Zach . . . . . DE 92 Jones, Ryan ..... DL 26 Alvarado, Michael . . . . . . DB 56 Muse, C.J. . . . . . . . OL 93 Lissemore, Sean ..... DL 27 Nicholas, Joe .....WR 57 Donker, Dan . . . . . OL 94 Robertson, Harold..... DL 28 Woolfolk, Ryan ..... RB 58 Jean-Pierre, Bryan ..... DL 95 Herbert, C.J. ..... DL 29 Neal, James . . . . . DB 60 Schrift, Mike..... OL 96 Pulley, Daniel.......... DL 97 30 Nickerson, Matt..... RB 62 McCutcheon, Thomas . . . . . . OL Tracy, Adrian ..... DL 98 31 Boykin, Obie.....WR 63 Hill, Keith . . . . . OL Varno, Rob . . . . . . . . . . . TE O'Connor, Jake . . . . . . DB 64 Ryan, Daniel..... OL 99 Pradhanang, Ravi . . . . . DE 31a 32 Degnan, Dustin . . . . . . . . . . . . . . . . . . FB 65 Allison, Kyle . . . . . DL

Schonder, Thomas..... RB

66

33



## Start Chart / Red Zone

#### **Game-By-Game Starters**

Delaware	VMI	Liberty	Va. Tech	Towson	Villanova	Maine	UMass	Hofstra	JMU	Richmond
QB Phillips	Phillips	Phillips	Phillips							
TB Holmes	Holmes	Holmes	Viola							
FB Archer*	Falbo	Archer*	Archer*							
WR McAulay	Mack	Nicholas	Nicholas							
WR Mack	Dohse	Dohse	Dohse							
TE Atchison	Atchison	Atchison	Atchison							
LT Cochran	Cochran	Cochran	Cochran							
LG Grant	Grant	Grant	Grant							
C Hiteshew	Hiteshew	Hiteshew	Hiteshew							
RG Muse	Muse	Muse	Muse							
RT Stewart	Stewart	Stewart	Stewart							
DE Herbert	Herbert	Herbert	Herbert							
DE Tracy	Tracy	Tracy	Tracy							
DT Lissemore	Lissemore	Lissemore	Lissemore							
DT Jones	Jones	Jones	Jones							
OLB O'Neill	Horvath	Horvath	Horvath							
ILB Rutter	Rutter	Rutter	Rutter							
OLB Pigram	Pigram	Pigram	Pigram							
SS Caldwell	Caldwell	Caldwell	Caldwell							
FS Livingston	Livingston	Livingston	Livingston							
CB Harris	Harris	Harris	Harris							
<u>CB</u> Cox	Сох	Сох	Сох							

<sup>\*</sup>W&M started with three wide receivers and no fullback.

#### Tribe in the Red Zone

William and M	ary Offense	In the f	Red Zone
---------------	-------------	----------	----------

Opponent	WM In Red Zone	WM TDs	WM FGs	WM FG Missed	WM No Score	RZ Score %
Delaware	5	2	1	1	2	60.0
VMI	8	7	0	0	1	87.5
Liberty	6	5	1	0	0	100.0
<u>Virginia Tech</u>	2	0	1	1	1	50.0
Towson						
Villanova						
Maine						
Massachusetts						
Hofstra						
James Madison						
Richmond						
TOTALS	21	14	3	2	4	81.0

#### Opponents in the Red Zone

Opponent	Opp. in RZ	Opp. TDs	Opp. FGs	Opp. FG Missed	Opp. No Score	Opp. Score %
Delaware	6	6	0	0	0	100.0
VMI	2	1	1	0	0	100.0
Liberty	8	4	2	0	2	75.0
Virginia Tech	4	2	2	0	0	100.0
Towson						
<u>Villanova</u>						
Maine						
Massachusetts						
<u>Hofstra</u>						
James Madison						
Richmond						
TOTALS	20	13	5	0	2	90.0

# Tribe Single-Game Highs



muiviuuai 31	nyit-uaint niyiis	
Pass Attempts:		41. J

muiviuuai Smylt-tamt myns
Pass Attempts:
Pass Completions:
Passing Yards:433, J. Phillips vs. Delaware, 8/30
Passing TDs: 3, J. Phillips at VMI, 9/8; vs. Liberty, 9/15
Rushing Attempts:
Rushing Yards:
Rushing TDs:
Receptions:
Receiving Yards:
Receiving TDs: 1, eight players, last - C. Dohse, D. Atchison and E. Mack vs. LU, 9/15
Total Offensive Yards:
All-Purpose Yards:
Total Points:
Points Kicking:
Points Rushing:
Points Receiving: 6, eight players, last - D. Atchison, E. Mack and C. Dohse, vs. LU, 9/15
Field Goals Made:
Field Goals Attempted: 2, three times, last - Brian Pate at Virginia Tech, $9/22$
PATs Attempted:9, B. Pate at VMI, 9/8
PATs Made:9, B. Pate at VMI, 9/8
Punts:
Punting Yards:419, D. Miller at Virginia Tech, 9/22
Punting Average:
Punt Returns:
Punt Return Yards:
Kickoff Returns: 6, C. Marriner vs. Delaware, 8/30; D. Caldwell, vs. Liberty, 9/15
Kickoff Return Yards:
Kickoff Return Avg:25.7, D. Caldwell vs. Liberty, 9/15
Interceptions:
Interception Yards:
Tackles:
Solo Tackles:         9, D. Caldwell at VMI, 9/8
Tackles for loss:
Sacks: 1.0, six players, last - four players at Virginia Tech, 9/22

Team Single-Game Highs	
Pass Attempts:	46, at Virginia Tech, 9/22
Pass Completions:	26, vs. Delaware, 8/30
Passing Yards:	
Passing TDs:	3, at VMI, 9/8; vs. Liberty, 9/15
Yards Per Completion:	16.8, vs. Liberty, 9/15
Rushing Attempts:	
Rushing Yards:	
Rushing TDs:	6, at VMI, 9/8
Yards Per Rush:	5.3, at VMI, 9/8
Total Yards:	542, vs. Delaware, 8/30
Points Scored:	63, at VMI, 9/8
TDs Scored:	9, at VMI, 9/8
Total Plays:	
Field Goals Made:	
Field Goals Attempted: . 2, vs. Delaware, 8/30; vs.	s. Liberty, 9/15; at Virginia Tech, 9/22
PATs Attempted:	9, at VMI, 9/8
PATs Made:	9, at VMI, 9/8
Punts:	11, at Virginia Tech, 9/22
Punting Yards:	419, at Virginia Tech, 9/22
Punting Average:	42.0, vs. Delaware, 8/30; at VMI, 9/8
Punt Returns:	2, at Virginia Tech, 9/22
Punt Return Yards:	
Kickoff Returns:	8, vs. Delaware, 8/30
Kickoff Return Yards:	
Kickoff Return Average:	
Interceptions:	
Interception Yards:	
Forced Fumbles:	
Fumble Return Yards:	
Turnovers Gained:	
Turnovers Lost:	
Sacks:	
Sacks Allowed:	
First Downs:	
Third Down Conv. %:	
Fourth Down Conversion %:	
Penalties:	
Penalty Yards:	
Possession Time:	30:46, vs. Liberty, 9/15

### **Game-By-Game Individual Highs**

<b>Opponent</b>	Pass Att.	Pass Yards	Rushes	Rush. Yds	Receptions	Rec. Yds.	Tackles	TFLs	Sacks
Delaware	42, Phillips	433, Phillips	17, Holmes	53, Holmes	7, McAulay	162, McAulay	13, Pigram	1.0, Three players	1.0, Lissemore
at VMI	15, Phillips	242, Phillips	13, Marriner	107, Marriner	4, Dohse, Mack	77, Dohse	15, Caldwell	1.5, Caldwell	1.0, Francks
Liberty	28, Phillips	335, Phillips	23, Holmes	96, Holmes	6, Atchison	103, Atchison	15, Rutter	1.0, Tracy, Caldwell	none
at VT	40, Phillips	243, Phillips	10, Viola	42, Schonder	5, Atchison	81, Atchison	10, Caldwell	3.0, Tracy	1.0, four players
Towson									
<u>at Villanova</u>									
at Maine									
<u>UMass</u>									
<u>at Hofstra</u>									
JMU									
at Richmond									



## Opponent Highs / Long Plays

### **Opponent Individual Single-Game Highs**

opponont marriadar omgro at	
Pass Attempts:	37, B. Smith (LU), 9/15
Pass Completions:	25, B. Smith (LU), 9/15
Passing Yards:	203, B. Smith (LU), 9/15
Passing TDs:	2, B. Smith (LU), 9/15
Rushing Attempts:	30, O. Cuff (UD), 8/30
Rushing Yards:	244, O. Cuff (UD), 8/30
Rushing TDs:	6, 0. Cuff (UD), 8/30
Receptions:	8, B. Turner (LU), 9/15
Receiving Yards:	75, K. Michaud (UD), 8/30
Receiving TDs:	1, four players, last - B. Ore (VT), 9/22
Total Offensive Yards:	244, O. Cuff (UD), 8/30
All Purpose Yards:	296, O. Cuff (UD), 8/30
Total Points:	42, O. Cuff (UD), 8/30
Points Kicking:	14, J. Dunleavy (VT), 9/22
Points Rushing:	36, O. Cuff (UD), 8/30
Points Receiving:	8, R. Jennings (LU), 9/15
Field Goals Made:	3, J. Dunlevy (LU), 9/22
Field Goals Attempted:	3, J. Dunlevy (VT), 9/22
PATs Attempted:	
PATs Made:	
Punts:	8, B. Bowden (VT), 9/22
Punting Yards:	348, B. Bowden (VT), 9/22
Punting Average:	49.0, S. Kenworthy (UD), 8/30
Punt Returns:	4, E. Royal (VT), 9/22
Punt Return Yards:	120, E. Royal (VT), 9/22
Kickoff Returns:	
Kickoff Return Yards:	•
Kickoff Return Average:	31.0, J. Morgan (VT), 9/22
Interceptions:	2, P. Sturdivant (VT), 9/22
Interception Yards:	49, B. Flowers (VT), 9/22
Tackles:	, , , , , , , , , , , , , , , , , , , ,
Solo Tackles:	
Tackles for loss:	
Sacks:	
Pass Breakups:	.2, five players, last - S. Virgil (VT), 9/22

### **Opponent Team Single-Game Highs**

<b>Upponent Team Single-Game Highs</b>	8
Pass Attempts:	37, Liberty, 9/15
Pass Completions:	25, Liberty, 9/15
Passing Yards:	203, Liberty, 9/15
Passing TDs:	2, Liberty, 9/15
Yards Per Completion:	10.6, Delaware, 8/30
Rushing Attempts:	58, VMI, 9/8
Rushing Yards:	281, Delaware, 8/30
Rushing TDs:	6, Delaware, 8/30
Yards Per Rush:	
Total Yards:	
Points Scored:	49, Delaware, 8/30
Touchdowns Scored:	7, Delaware, 8/30
Total Plays:	
Field Goals Made:	
Field Goals Attempted:	
PATs Attempted:	
PATs Made:	
Punts:	
Punting Yards:	_
Punting Average:	
Punt Returns:	_
Punt Return Yards:	
Kickoff Returns:	
Kickoff Return Yards:	
Kickoff Return Average:	
Interceptions:	
Interception Yards:	_
Forced Fumbles:	
Fumble Return Yards:	
Turnovers Gained:	. 3
Turnovers Lost:	
Sacks:	_
Sacks Allowed:	
First Downs:	
Third Down Conversion %:	
Fourth Down Conversion %:	
Penalties:	, ,
Penalty Yards:	
Possession Time:	32:19, VMI, 9/8

### Tribe Longest Plays of the Season

Rush:	29, T. Schonder at Virginia Tech, 9/22
Rushing TD:	
Pass:50,.	J. Phillips to D. Atchison vs. Delaware, 8/30
Passing TD:	J. Phillips to D. Atchison vs. Delaware, 8/30
Punt Return:	6, D. Cox at Virginia Tech, 9/22
Kickoff Ret:	38, C. Marriner vs. Delaware, 8/30
INT Return:	
Fumble Return:	28, T. Wells vs. Delaware, 8/30
Punt:	48, D. Miller at Virginia Tech, 9/22
Field Goal:	
Drive:	. 94 yards, nine plays, 3:07, FG, (VT), 9/22

#### **Opponent Longest Plays of the Season**

opponent zengeet i aje et the eet	
Rush:	
Rushing TD:	38, O. Cuff (UD), 8/30
Pass:	34, T. Taylor to B. Ore (VT), 9/22
Passing TD:	34, T. Taylor to B. Ore (VT), 9/22
Punt Return:	60, E. Royal (VT), 9/22
Kickoff Return:	35, K. Michaud (UD), 8/30
INT Return:	49, B. Flowers (VT), 9/22
Fumble Return:	n/a
Punt:	
Field Goal:	38, J. Dunlevy (VT), 9/22
Drive:	86, 9 plays, 3:04, TD, (UD), 8/30

### **Top Offensive Performances**

#### Tribe's Top Offensive Performances

Top	<u>Passin</u>	<u>ng Performances</u>	
1.	433	Jake Phillips vs. Delaware	Aug. 30
2.	335	Jake Phillips vs. Liberty	Sept. 15
3.	243	Jake Phillips at Virginia Tech	Sept. 22
4.	242	Jake Phillips at VMI	Sept. 8
<u>5.</u>	33	Mike Potts at VMI	Sept. 8
6.	18	Mike Potts vs. Liberty	Sept. 15
7.	14	Mike Potts at Virginia Tech	Sept. 22
8.			
9.			
10.			

400-yard+ Passing Games

1 Jake Phillips

300-yard + Passing Games

2 Jake Phillips

200-yard+ Passing Games

4 Jake Phillips

T	D	l. :	Df	
lob	KUS	nına	Performances	ì

<u>1.                                    </u>	107	C. Marriner at VMI	Sept. 8
2.	96	DeBrian Holmes vs. Liberty	Sept. 15
3.	57	Tony Viola vs. Liberty	Sept. 15
4.	56	Tony Viola at VMI	Sept. 8
5.	53	DeBrian Holmes vs. Delaware	Aug. 30
6.	45	Thomas Schonder at VMI	Sept. 8
7.	42	Thomas Schonder at Virginia Tech	Sept. 22
	42	DeBrian Holmes at VMI	Sept. 8
9.	29	Jake Phillips vs. Delaware	Aug. 30
10.	21	C. Marriner vs. Delaware	Aug. 30

#### **100-yard Rushing Games**

1 Courtland Marriner

#### **Top Receiving Performances**

<u>1.                                    </u>	162	D.J. McAulay vs. Delware	Aug. 30
2.	139	Drew Atchison vs. Delaware	Aug. 30
3.	103	Drew Atchison vs. Liberty	Sept. 15
4.	81	Drew Atchison at Virginia Tech	Sept. 22
5.	77	Cameron Dohse at VMI	Sept. 8
6.	73	Elliott Mack at VMI	Sept. 8
7.	71	Elliott Mack vs. Liberty	Sept. 15
8.	67	Cameron Dohse vs. Liberty	Sept.15
9.	63	Joe Nicholas at Virginia Tech	Sept. 22
10.	58	R.J. Archer vs. Delaware	Aug. 30

#### **100-yard Receiving Games**

- 2 Drew Atchison
- 1 D.J. McAulay

#### Tribe's All-Time Top Offensive Performances

#### **Top Passing Performances**

- 1. *433, Jake Phillips vs. Delaware, 8/30/07*
- 2. 426, Dave Corley vs. Northeastern, 10/28/00
- 3. 414, Stan Yagiello vs. Miami (OH), 1982
- 4. 409, Mike Potts at Towson, 11/4/06
- 5. 406, Stan Yagiello vs. JMU, 9/28/85
- 6. 401, David Murphy at Marshall, 11/5/83
- 7. 399, Chris Garrity at ECU, 11/14/81
- 8. 385, Greg DeGennaro at Bucknell, 9/20/86
- 9. 383, Kenny Lambiotte vs. Colgate, 9/6/86
- 10. 381, Mike Cook at N. lowa, 12/7/96\*
- 11. 378, Lang Campbell vs. Northeastern, 10/2/04
- 12. 373, Mike Cook vs. UNH, 10/24/98
- 13. 368, Lang Campbell at Liberty, 10/9/04
- 14. 360, Dave Murphy vs. Rutgers, 10/22/83
- 15. 355, Lang Campbell at Delaware, 10/23/04
- 16. 352, Mike Cook at Ga. Southern, 9/6/97
- 17. 346, Dave Corley vs. VMI, 9/14/02
- 345, Chris Hakel vs. Delaware, 9/14/91
   345, Stan Yagiello vs. Norfolk St., 9/14/85
- 20. 342, Lang Campbell vs. Delaware, 12/4/04\*
- 21. 339, Mike Cook vs. Hampton, 10/31/98
- 22. 335, Jake Phillips vs. Liberty, 9/15/07
- 23. 329, Chris Garrity vs. Richmond, 11/21/81
- 24. 326, Dave Corley vs. Delaware, 9/28/02

\*NCAA Playoff Game

#### **Top Rushing Performances**

- 1. 257, Phil Mosser at Ohio Wes., 10/3/70
- 2. 219, Derek Fitzgerald vs. Penn., 10/14/95
- 3. 201, Alvin Porch at UConn., 10/18/97
- 4. 198, Jon Smith at UNH, 10/19/02
- 189, Derek Fitzgerald at NU, 9/16/95
   189, Derek Fitzgerald vs. Villanova, 10/23/93
- 7. 186, Alvin Porch vs. Boston, 9/27/97
- 8. 183, Alvin Porch vs. Delaware, 11/2/96
- 181, Robert Green at Navy, 9/21/91
- 10. 180, Robert Green at Citadel, 9/8/90
- 11. 177, Tyrone Shelton vs. ETSU, 11/4/89 177, Hameen Ali vs. Delaware, 10/10/98
- 13. 173, Alvin Porch vs. Richmond, 11/15/97
- 14. 172, Bill Bowman vs. WFU, 9/19/53
- 15. 171, Jim Kruis vs. Navy, 10/16/76
- 16. 170, Troy Keen at Furman, 9/17/94
- 17. 165, Elijah Brooks at Towson, 11/4/06 165, Robert Green vs. VMI, 10/13/90
- 19. 164, Tyrone Shelton at Furman, 11/3/90 164, Keith Fimian vs. Virginia, 9/18/76
- 21. 159, Alvin Porch vs. JMU, 10/11/97

#### Top Receiving Performances

- 1. 244, Dominique Thompson at Delaware, 10/23/04
- 2. 240, David Conklin at VMI, 9/13/97
- 3. 226, Mike Sutton at Marshall, 11/5/83
- 4. 221, Dominique Thompson at LU, 10/9/04
- 211, Kurt Wrigley vs. Richmond, 11/21/81
- 6. 198, Ron Gilliam vs. JMU, 9/28/85
- 7. 195, Chris Rosier at UConn., 10/18/97
- 8. 194, Rich Musinski vs. Delaware, 9/28/02
- 9. 191, Rich Musinski at URI, 10/25/03
- 10. 185, Dominique Thompson vs. UD, 12/4/04\*
- 11. 184, Chris Rosier at URI, 10/7/00
- 12. 183, Glenn Bodnar at Colgate, 11/10/84
- 13. 182, Dave Szydlik vs. JMU, 9/28/85
- 14. 168, Chris Rosier at JMU, 10/28/00
- 15. 164, Rich Musinski vs. UNH, 9/29/01
- 16. *162, D.J. McAulay vs. Delaware, 8/30/07* 162, Dave Conklin vs. UConn., 11/14/98
- 17. 161, Rich Musinski at UMass, 9/1/01
- 18. 158, Harry Mehre vs. Lehigh, 9/17/88
- 19. 157, Corey Ludwig at Delaware, 9/11/93 157, D. Thompson vs. Northeastern, 10/2/04

\*NCAA Playoff Game



## Scoring Drives Chart

William and Mary S	Scoring Drives						
Opponent	Obtained	Plays	Yards	TOP	Result	Quarter	Play
Delaware	Punt	20	80	8:23	FG	First	Pate 20-yard field goal
Delaware	Kickoff	5	61	2:07	TD	Thrid	Atchison 50-yard pass from Phillips
Delaware	Kickoff	3	54	0:33	TD	Fourth	Phillips 1-yard run
Delaware	Kickoff	4	68	1:34	TD	Fourth	McAulay 17-yard pass from Phillips
Delaware	Fumble	0	0	0:00	TD	Fourth	Wells 28-yard fumble return
VMI	Kickoff	8	73	2:58	TD	First	Holmes 8-yard run
VMI	Fumble	4	41	1:04	TD	First	Holmes 4-yard run
VMI	Punt	7	67	2:25	TD	Second	Mack 31-yard pass from Phillips
VMI	Kickoff	5	63	2:11	TD	Second	Holmes 4-yard run
VMI	Punt	2	27	0:29	TD	Second	Atchison 2-yard pass from Phillips
VMI	Downs	3	52	0:27	TD	Second	Dohse 22-yard pass from Phillips
VMI	Downs	7	72	3:31	TD	Third	Marriner 10-yard run
VMI	Kickoff	10	59	5:31	TD	Fourth	Schonder 6-yard run
VMI	Punt	9	53	4:28	TD	Fourth	Viola 4-yard run
Liberty	Kickoff	10	69	3:32	TD	First-Second	Holmes 8-yard run
Liberty	Kickoff	5	69	1:59	TD	Second	Dohse 27-yard pass from Phillips
Liberty	Kickoff	4	41	0:39	FG	Second	Pate 43-yard field goal
Liberty	Interception	9	80	4:34	TD	Third	Holmes 5-yard run
Liberty	Kickoff .	9	59	3:20	FG	Fourth	Pate 19-yard field goal
Liberty	Possession	5	25	-	TD	0T1	Atchison 15-yard pass from Phillips
Liberty	Possession	6	25	-	TD	0T2	Phillips 1-yard run
Virginia Tech	Punt	9	94	3:07	FG	Second	Pate 22-vard field goal

# 

Team	QB had 2 pass / 2 rush TDs L. Campbell (2 pass, 2 rush), at North Carolina, 9/4/04
Shut out an opponent         .56-0, vs. Liberty, 9/24/05           Was shut out         0-14, at Delaware, 11/1/97	Opponent QB had 2 pass / 2 rushTDsJ. Davis (2 pass, 3 rush), at Rhode Island, 9/17/05
Consecutive shutouts	Rushed for 200+ yards
Scored 50-59 points	Rushed for 100+ yards
Consecutive 40+ games	Two players rush for 100 yards Troy Keen (158) and Derek Fitzgerald (140), vs. URI, 10/7/95 Two opponents rush for 100 yards R. McGill (133) and J. Lewis (123), at UNC, 9/4/04
Allowed 400+ passing yards	Two players with 100 receiving ydsD. McAulay (162) and D. Atchison (139), vs. UD, 8/30/07 Two opponents with 100 receiving yardsD. Boler (155) and J. Long (108), at UD, 10/23/04
Allowed 300+ passing yards	Had 200+ yards receiving
Rushed for 400+ yards       .433, vs. Villanova, 10/23/99         Allowed 400+ yards rushing       .509, vs. Furman, 9/18/99	Opponent had 200+ yards receiving
Rushed for 300+ yards	Opponent had 100+ yards receiving       106, A. Love, at Delaware, 11/11/06         Had 30+ carries       30, E. Brooks, vs. Villanova, 10/28/06
Had 600+ yds of total offense	Opponent had 30+ carries
Had 500-599 yds of total offense       524, vs. Liberty, 9/15/07         Allowed 500-599 yards total off       .508, vs. Villanova, 10/28/06	Rushed for 4+ touchdowns
Gained less than 100 yards total offense	Rushed for 3 touchdowns
Gained less than 50 rush yards	Had 10+ receptions.       .11, J. Nicholas, vs. Delaware, 12/4/04         Opponent had 10+ receptions.       .11, D. Arnold, at Towson, 11/4/06
Held opponent under 50 rush yards6, vs. Liberty, 9/24/05  Gained less than 50 pass yards	Had 3+ touchdown receptions
Held opponent under 50 pass yards	Had TD Rushing/TD Receiving E. Brooks (3 rush, 1 receiving), vs. Liberty, 9/24/05 Opponent had TD Rushing/TD Receiving B. Ore (1 rush, 1 receving), at Virginia Tech, 9/22/07
Had five passes intercepted	Returned a kickoff for TD
Scored a defensive touchdown	Had a kickoff returned for TD
Scored a special teams touchdownvs. New Hampshire (Kickoff return), 10/8/05 Allowed a special teams touchdown at Virginia Tech (Punt return), 9/22/07	Had a punt returned for TD E. Royal, 60 yards, at Virginia Tech, 9/22/07
Scored defensive and special teams touchdowns	Returned a blocked punt for TD S. McDermott, 12 yards, at Rhode Island, 9/7/96 Had a blocked punt returned for TD
Recorded a safety	Blocked a field goal
Won in overtime	Blocked a punt B. Burrow, vs. Delaware, 11/12/05 Had a punt blocked M. Mesi, at Delaware, 10/23/04
Tied an opponent	Returned a fumble for TD
Individual         Passed for 400+ yds	Had 2+ interceptions
Passed for 300+ yards335, J. Phillips vs. Liberty, 9/15/07Opponent passed for 300+ yards367, S. Schaefer, at Towson, 11/4/06	Returned an INT for TDTre. McLaurin (14 yards), J. Miller (80 yards), at Villanova, 10/29/05  Had an INT returned for TDB. Flowers, 49 yards, at Virginia Tech, 9/22/07
Passed for 200+ yards243, J. Phillips at Virginia Tech, 9/22/07Opponent passed for 200+ yards292, J. Flacco, at Delaware, 11/11/06	Made 4 Field Goals
Passed for 6 touchdowns	Made 3 Field Goals
Passed for 4+ touchdowns	Kicked a 50+ yard Field Goal
Completed 30+ attempts	2-point run
QB pass/rush for 100 yards D. Corley (247 pass, 107 rush), at Villanova, 11/11/00 Opponent QB pass/rush for 100 yards J. Eaton (128 pass, 106 rush), at Maine, 9/7/02	2-point reception J. Nicholas, vs. Northeastern, 10/2/04 Opponent 2-point reception R. Jennings, vs. Liberty, 9/15/07



## Single-Game Records

#### Individual Records

#### Scoring

Most Points

36, Bill Palese vs. Bridgewater, 1931

Most Touchdowns

6, Bill Palese vs. Bridgewater, 1931

#### Most PATs

#### 9, B. Pate at VMI, 2007

- 8, Greg Kuehn vs. Liberty, 2005
- 8, Greg Kuehn vs. VMI, 2002
- 8, Terry Regan vs. Davidson, 1972

#### Most Field Goals

- 4, Chris Dawson vs. Lehigh, 1992
- 4, Brian Shallcross vs. VU, 1995
- 4, Brett Sterba vs. Northeastern, 2000

#### **Total Offense**

Most Yards

462, Jake Phillips vs. Delaware, 2007

454, David Corley vs. Northeastern, 2000

#### Rushing

Rush Attempts

37, Wes Meeteer vs. Davidson, 1969

37, Troy Keen vs. Northeastern, 1994

37, Derek Fitzgerald vs. Penn, 1995

#### Rushing Yards

257, Phil Mosser vs. Ohio Wesl., 1970

#### **Passing**

Pass Attempts

53, Lang Campbell vs. UD, 2004

52, Mike Cook vs. UNH, 1998

#### Completions

35, Dave Murphy vs. Rutgers, 1983

#### Passing Yards

433, **Jake Phillips** vs. Delaware, 2007

426, David Corley vs. Northeastern, 2000

#### Touchdown Passes

6, Shawn Knight vs. Maine, 1993

#### Receiving

Receptions

13, Rich Musinski vs. URI, 2003

13, Glen Bodnar vs. Colgate, 1984

#### Receiving Yards

244, Dominique Thompson at UD, 2004

240, Dave Conklin vs. VMI, 1997

#### TD Receptions

4, Dominique Thompson at UD, 2004

4, Vito Ragazzo vs. WFU, 1949

4, Corey Ludwig vs. Maine, 1993

#### Sacks

3.5, Luke Cullinane vs. VU, 1996

#### Interceptions

4, Jack Bruce vs. Richmond, 1947

#### **Individual Long Plays**

#### Rush from scrimmage

95 yds, John Truehart vs. Elon, 1934

#### **Pass Completion**

87 yds, Lang Campbell to Dominique

Thompson at Delaware, 2004

87 yds, Dan Henning to Tom Scott vs.

Navy, 1961

#### Punt

77 yds, Russell Brown, 1972

77 yds, Joe Agee, 1975

77 yds, Jack Freeman, 1942

#### **Punt Return**

101 yds, Dale Worrall vs. Bridgewater, 1932

#### **Kickoff Return**

100 yds, Dick Pawlewicz vs. UVA, 1974

#### **Run With Fumble**

91 yds, Meb Davis vs. Columbia, 1926

#### Run with Interception

93 yds, Marvin Graham vs. Virginia Tech, 1946

#### Field Goal

53 yds, Steve Christie vs. ETSU, 1987

53 yds, Steve Christie vs. UVA, 1988

53 yds, Brett Sterba vs. Delaware, 2000

#### Team Records

#### Most Points Scored

95, vs. Bridgewater, 1931

#### **Most Points Allowed**

93, by Delaware, 1915

#### Most Yards Gained

681, vs. Richmond, 1991

#### Most Plays

100, vs. Virginia Tech, 1971

#### **Rushing Yards**

453, vs. Ohio Wesleyan, 1970

433, vs. Villanova, 1993

419, vs. Delaware, 1973

417, vs. Richmond, 1974

413, vs. VMI, 1993

#### **Pass Attempts**

55, vs. Virginia Tech, 1971

#### **Pass Completions**

35, vs. Rutgers, 1983

#### **Passing Yards**

498, vs. VMI, 1997

426, vs. Northeastern, 2000

414, vs. Miami (Ohio), 1982

412, vs. JMU, 1985

403, vs. East Carolina, 1981

#### **First Downs**

36, vs. VMI, 1991

36, vs. VMI, 1993

35, vs. Liberty, 2005

#### **Most Interceptions**

6, vs. Wake Forest, 1947

### Best Defense Against the Run

-39 yds, vs. Colgate, 1988

-39 yds, vs. Villanova, 1996

-11 yds, Quantico, 1967

-6 yds, vs. Liberty, 2005

-6 yds, vs. Villanova, 1993

#### **Best Defense Against the Pass**

9 yds, vs. UMass, 1995

9 yds, vs. East Carolina, 1980

9 yds, vs. Appalachian State, 1976

10 yds, vs. Furman, 1999

11 yds, vs. VMI, 1993

Active players in bold.

## Game-By-Game Results

### Game 1

### Delaware 49, William and Mary 31

#### Aug. 30 | Williamsburg, Va. | Zable Stadium | 7:30 p.m.

WILLIAMSBURG (8/30/07) -- Omar Cuff tied a NCAA FCS record with seven touchdowns, including six rushing, to lead the 19th-ranked Blue Hens past W&M, 49-31, in the inaugural CAA Football game at Zable Stadium.

Despite a school-record 433 passing yards from Tribe quarterback Jake Phillips, the Delaware stole the show with a powerful offensive attack. Cuff ran for a career-high 244 yards and school-record six touchdowns on 30 attempts and also set a school record with seven total touchdowns, which included a 19-yard scoring catch from Joe Flacco.

Flacco completed 19 of 23 attempts for 202 yards with the one scoring pass to Cuff.

Cuff's six rushing touchdowns, and seven overall, were both conference records.

Phillips connected on 26 of 41 attempts with two **Jake Phillips passed** for a touchdowns, surpassing the previous school record school record 433 yards in the Northeastern in 2000.

of 426 passing yards set by David Corley, Jr. against loss to Delaware.

D.J. McAulay finished with seven receptions for a career-high 162 yards and a touchdown, and tight Drew Atchison finished with six catches for a career-best 139 yards and a score.

DeBrian Holmes rushed for 53 yards, and Phillips added 29 yards rushing and a touchdown. W&M finished with 542 total yards of offense.

Terrell Wells scored on a 28-yard fumble return for the Tribe in the fourth.



Scorir	ng Summary		
Qtr	Team	Score	Time
1st	W&M	FG Pate 20	3:59
2nd	UD	Cuff 1 run (Striefsky kick)	14:57
	UD	Cuff 38 run (Striefsky kick)	10:51
	UD	Cuff 1 run (Striefsky kick)	2:09
3rd	W&M	Atchison 50 pass from Phillips (Pate kick)	12:53
	UD	Cuff 2 run (Striefsky kick)	9:08
4th	UD	Cuff 20 run (Striefsky kick)	14:54
	W&M	Phillips 1 run (Pate kick)	14:21
	UD	Cuff 19 pass from Flacco (Striefsky kick)	12:47
	W&M	McAulay 17 pass from Phillips (Pate kick)	11:13
	UD	Cuff 10 run (Striefsky kick)	9:06
	W&M	Wells 28 fumble return (Pate kick)	5:17

W&M	UD
26	26
33-109	46-281
42-26-0	23-19-0
433	202
542	483
75	69
1-0	1-1
4-14	7-10
7-67	4-45
1-7	3-13
30:05	29:55
	26 33-109 42-26-0 433 542 75 1-0 4-14 7-67 1-7

Rushing - W&M: Holmes 17-53, Phillips 11-29 (TD), Marriner 4-21, McAulay 1-6. UD: Cuff 30-244 (6 TD), Michaud 7-39, Broyles 6-8, TEAM 1-(-3), Flacco 2-(-7).

**Passing** - *W&M*: Phillips 41-26-0, 433, 2 TD. *UD*: Flacco 23-19-0, 202, TD.

Receiving - W&M: McAulay 7-162 (TD), Atchison 6-139 (TD), Archer 5-58, Mack 4-53, Holmes 2-20, Otey 1-10, Marriner 1-(-9). *UD*: Michaud 5-75, Cuff 4-52 (TD), Mackey 2-19, Baker 2-14, Heydt 2-12, Agnone 2-8, Crosby 1-14, Love 1-8.

Defense - W&M: Pigram 13 (5 solo, TFL), Rutter 11, Livingston 10 (5 solo), Horvath 6 (FF, TFL, 4 solo), Cox 6, Lissemore 3 (TFL, sack), Wells 1 (28-yard FR for TD).

Attendance: 11,639; Time: 3:22; Weather: 80, Partly Cloudy

### Game 2

### **William and Mary 63, VMI 16**

#### Sept. 8 | Lexington, Va. | Foster Stadium | 1 p.m.

LEXINGTON, Va. (9/8/07) -- Jake Phillips and DeBrian Holmes paced a near flawless first-half offensive performance to help lead William and Mary to a 63-16 victory over VMI at Foster Stadium.

The Tribe picked up its first win of the season and 22nd consecutive victory over the Keydets in a series that dates back to 1905.

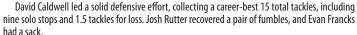
Phillips completed 13 of his 15 first-half attempts for 242 yards and three touchdowns, and Holmes rushed for three scores, as the Tribe raced out to a 42-10 halftime edge.

W&M went on to record over 500 yards of total offense for the second time in as many games, finishing with 524 to VMI's 271.

Cameron Dohse had four catches for 77 yards and a touchdown in his first start, and Elliott Mack recorded David Caldwell recorded a four receptions for 73 yards and a score.

Courtland Marriner led the ground attack with win over VMI. a career-high 107 yards and a touchdown on 13 at-

tempts. Tony Viola and Thomas Schonder added rushing touchdowns for the Tribe.



Brian Pate connected on all nine of his point-after attempts, setting a school record for extra points in a single game.



Scorii	ng Summary	/	
Qtr	Team	Score	Time
1st	VMI	FG Sweeney 24	10:52
	W&M	Holmes 8 run (Pate kick)	7:54
	W&M	Holmes 4 run (Pate kick)	3:34
2nd	W&M	Mack 31 pass from Phillips (Pate kick)	13:20
	VMI	Abegesah 23 run (Sweeney kick)	11:26
	W&M	Holmes 4 run (Pate kick)	9:15
	W&M	Atchison 2 pass from Phillips (Pate kick)	2:16
	W&M	Dohse 22 pass from Phillips (Pate kick)	0:22
3rd	W&M	Marriner 10 run (Pate kick)	4:19
4th	VMI	Jackson 1 run (Kick blocked)	14:08
	W&M	Schonder 6 run (Pate kick)	8:37
	W&M	Viola 4 run (Pate kick)	1:48

	W&M	VMI
First Downs	31	17
Rushes - Yards	47-249	58-249
Att-Cmp-Int	21-18-0	5-3-0
Pass Yards	275	22
Total Offense	524	271
Total Plays	68	63
Fumbles - Lost	2-1	3-2
3rd Down Conv.	4-7	2-12
Penalties - Yards	0-0	2-10
Sacks by - Yards	2-9	0-0
Time of Possession	27:41	32:19

Rushing - W&M: Marriner 13-107 (TD), Viola 12-56 (TD), Schonder 6-45 (TD), Holmes 9-42 (3 TD), Hobson 2-8, Mack 2-7, Phillips 2-(-4), D. Miller 1-(-12). VMI: Abegesah 9-80 (TD), Robinson 16-52, Jackson 6-34 (TD), Itoka 4-31, Rainey-Wiles 11-19, Hughes 8-18, Collins 2-8, Maypray 2-7.

Passing - W&M: Phillips 15-13-0, 242, 3 TD; Potts 6-5-0, 33. VMI: Robinson 4-2-0, 18; Hughes 1-1-0, 4.

**Receiving** - *W&M*: Dohse 4-77 (TD), Mack 4-73 (TD), Varno 2-53, Archer 2-46, Holmes 2-20, Conyers 1-7, Dill 1-4, Atchison 1-2 (TD), Marriner 1-(-7). VMI: Rainey-Wiles 1-18, Maypray 1-4, Jackson 1-0.

Defense - W&M: Caldwell 15 (9 solo, 1.5 TFL, FF, PBU), Livingston 9 (6 solo), Dewispeleare 8, Rutter 8 (2 FR), Lissemore 7, Horvath 6 (3 solo), Francks 5 (TFL, sack), Herbert 4 (Blocked PAT), Jones 1 (TFL, FF).

Attendance: 6,830; Time: 2:36; Weather: 91, Sunny, Warm



career-high 15 tackles in the



## *Game-By-Game Results*

### Game 3

### William and Mary 48, Liberty 41

#### Sept. 15 | Williamsburg, Va. | Zable Stadium | 7 p.m.

WILLIAMSBURG (9/15/07) -- Jake Phillips' scored on a 1-yard dive, and the Tribe defense came up with a big stop in double-overtime to defeat Liberty, 48-41, at Zable Stadium.

Phillips' 15-yard touchdown pass to Drew Atchison in the first overtime sent the game into the second extra session.


Phillips completed 20 of 28 attempts for 335 yards and three touchdowns in total and finished with 19 yards rushing, including the 1-yard keeper that proved to be the game-winner.

Atchison finished with six catches for 103 yards, and Cameron Dohse (27 yards) and Elliott Mack (7 yards) also had touchdown receptions.

DeBrian Holmes rushed for 96 yards on 28 carries and scored twice on the ground. Tony Viola rushed for Jake Phillips goes over the top 57 yards on 15 attempts, mainly coming in an impres- for a 1-yard TD run in double sive second-half and overtime performance.

OT vs. Liberty. Brian Pate kicked a pair of field goals, including a key career-long 43-yarder as time expired in the first half, and was perfect on six PAT attempts.

Josh Rutter paced the defense with 15 total tackles, and David Caldwell and Derek Cox each had interceptions.



	1	2	3	4	0T1	0T2	Final
Liberty	7	6	6	15	7	0	41
William and Mary	0	17	7	10	7	7	48

Scorin	ng Summary		
Qtr	Team	Score	Time
1st	LU	Jennings 2 run (Greenbaum kick)	2:56
2nd	W&M	Holmes 8 run (Pate kick)	14:24
	LU	FG Greenbaum 37	8:06
	W&M	Dohse 27 pass from Phillips (Pate kick)	6:07
	LU	FG Greenbaum 31	0:39
	W&M	FG Pate 43	0:00
3rd	W&M	Holmes 5 run (Pate kick)	4:14
	LU	Bolden 13 pass from Smith (Rush failed)	1:48
4th	W&M	Mack 7 pass from Phillips (Pate kick)	13:28
	LU	Jennings 12 run (Greenbaum kick)	12:11
	W&M	FG Pate 19	7:12
	LU	Terrell 3 run (Jennings pass from Smith)	0:16
0T1	LU	Jennings 25 run (Greenbaum kick)	
	W&M	Atchison 15 pass from Phillips (Pate kick)	
0T2	W&M	Phillips 1 run (Pate kick)	

	LU	W&M
First Downs	24	30
Rushes - Yards	37-182	48-171
Att-Cmp-Int	35-25-2	30-21-0
Pass Yards	203	353
Total Offense	385	524
Total Plays	74	78
Fumbles - Lost	0-0	1-1
3rd Down Conv.	7-15	6-11
Penalties - Yards	9-70	13-87
Sacks by - Yards	1-5	0-0
Time of Possession	29:14	30:46

Rushing - W&M: Holmes 23-96 (2 TD), Viola 15-57, Phillips 9-19 (TD), TEAM 1-(-1). LU: Jennings 28-114 (2 TD), Terrell 7-58 (TD), Smith 1-7, Jackson 1-3.

Passing - W&M: Phillips 28-20-0, 335, 3 TD; Potts 2-1-0, 18. LU: Smith 37-25-2, 202, 2 TD.

**Receiving** - *W&M*: Atchison 6-103 (TD), Mack 5-71 (TD), Archer 3-56, Dohse 2-67 (TD), Viola 2-14, Varno 1-20, Nicholas 1-17, Falbo 1-5. LU: Turner 8-55, Crawford 5-50, Jackson 4-41, Bolden 4-35 (TD), Jennings 3-14 (TD), Luck 1-8.

Defense - W&M: Rutter 15 (7 solo), Harris 11 (7 solo, PBU), Caldwell 8 (TFL, INT), Pigram 8 (PBU), Tracy 6 (TFL), Cox 3 (INT, PBU).

Attendance: 9,329; Time: 3:30; Weather: 79, Clear

### Game 4

### **Virginia Tech 44, William & Mary 3**

#### Sept. 22 | Blacksburg, Va. | Lane Stadium | 1:30 p.m.

BLACKSBURG, Va. (9/22/07) -- Brandon Ore scored two first-half touchdowns, and the Virginia Tech defense and special teams each turned in big plays early to help the 17th-ranked Hokies cruise past William and Mary, 44-3, at Lane Stadium.

Virginia Tech went in front 6-0 on a pair of Jud Dunlevy field goals on its first two possessions, and Ore's 2-yard touchdown run extended the margin to 13-0.

Brandon Flowers returned an interception 49 vards for a touchdown, giving the Hokies a 20-0 edge, and Eddie Royal later returned a punt 60 yards for a touchdown to make it 34-0.

The Tribe, which saw its two-game winning streak snapped, scored its only points on a 22-yard field goal by Brian Pate.

completing 17-of-40 attempts, but was picked off sacks at Virginia Tech. three times. Drew Atchison was the Tribe's leading receiver with five catches for 81 yards. Joe Nicholas finished with 63 yards on two receptions, and

R.J. Archer had three catches for 39 yards.

Against a stout defensive effort by the Tribe in the second half, Virginia Tech gained only 94 total yards and just four first downs. The Hokies finished with 287 total yards to the Tribe's 262.

Adrian Tracy recorded 3.0 tackles for loss, including one of the team's season-high four quarterback sacks. David Caldwell paced the Tribe with 10 total tackles, including one behind the line of scrimmage. Josh Rutter and Sean Lissemore also recorded sacks.

Thomas Schonder was the Tribe's leading rusher with 42 yards on nine carries, though W&M finished with a net of only five yards rushing.

1 2 3 4 Final

William and Mary			0	3	0	0	3	
Virgini	ia Tech		27	14	3	0	44	
Scorin	g Summary							
Qtr	Team	Score						

Qtr	Team	Score	Time
1st	VT	FG Dunlevy 25	11:58
	VT	FG Dunlevy 27	7:37
	VT	Ore 2 run (Dunlevy kick)	4:47
	VT	Flowers 49 INT return (Dunlevy kick)	3:56
	VT	Lewis 8 run (Dunlevy kick)	0:17
2nd	VT	Royal 60 punt return (Dunlevy kick)	13:56
	W&M	FG Pate 22	5:07
	VT	Ore 34 pass from Taylor (Dunlevy kick)	2:13
3rd	VT	FG Dunlevy 38	7:51

	W&M	VT
First Downs	13	12
Rushes - Yards	28-5	38-133
Att-Cmp-Int	46-19-3	27-151-0
Pass Yards	257	154
Total Offense	262	287
Total Plays	74	65
Fumbles - Lost	1-0	1-0
3rd Down Conv.	3-18	4-16
Penalties - Yards	3-25	11-95
Sacks by - Yards	4-25	5-42
Time of Possession	29:57	30:03

Rushing - W&M: Viola 10-17, Schonder 9-42, Archer 1-(-1), Potts 1-(-9), Phillips 6-(-27). VT: Lewis 10-43 (TD), Ore 10-25 (TD), Taylor 5-52, Holt 4-10, Pickle 2-8, Cheeseman 4-6, Glennon 1-(-10).

**Passing** - *W&M*: Phillips 40-17-3, 243; Potts 6-2-0,14. *VT*: Taylor 13-6-0, 72, TD; Glennon 9-5-0, 49; Holt 5-4-0, 33. Receiving - W&M: Atchison 5-81, Archer 3-39, Nicholas 2-63, Mack 2-30, Varno 2-10, Viola 2-4, Dohse 1-16, Falbo 1-10, Schonder 1-4. VT: Ore 4-48 (TD), Smith 2-39, Wheeler 2-15, Boone 1-14, Drager 1-9, Luckett 1-9, Hyman 1-8, Lewis 1-6, Whitaker 1-5, Perez 1-1.

Defense - W&M: Caldwell 10 (TFL), Tracy 6 (3.0 TFL, sack), Lissemore 5 (1.5 TFL, sack), Rutter 5 (Sack, PBU), Cox 3 (0.5 TFL), Jean-Pierre 3 (Sack).

Attendance: 66,233; Time: 3:14; Weather: 78, Partly Cloudy



## Quarterback Club Awards

### 2007 Quarterback Club Weekly Awards - Virginia Tech 9/22 Offense



Drew Atchison, Sr., TE

Atchison pulled in a team-high five receptions, leading the team for the second-straight week, for 81 yards.

#### **Previous Winners**

Delaware - Aug. 30 Jake Phillips, QB, Jr.

Passed for school record 433 yards and two touchdowns.

VMI - Sept. 8 Jake Phillips, QB, Jr.

Completed 13-of-15 attempts for 242 yards and three TDs.


Liberty - Sept. 15 DeBrian Holmes, RB, Jr.

Rushed for a career-high 96 yards and two touchdowns.

Virginia Tech - Sept. 22 Drew Atchison, TE, Sr.

Team-high five receptions for 81 yards.

### Defense



Adrian Tracy, So., DE

Tracy finished with six total tackles, including 3.0 behind the line of scrimmage. Tracy had one of the team's season-high four sacks.

#### **Previous Winners**

Delaware - Aug. 30 Derek Cox, DB, Jr.

Recorded six total tackles, three solos, and one PBU.

VMI - Sept. 8 David Caldwell, DB, So.

Career-high 15 total tackles, 1.5 TFL, FF, PBU

Liberty - Sept. 15 Josh Rutter, Jr., LB

Season-high 15 TT, seven solo.

Virginia Tech - Sept. 22 Adrian Tracy, So., DE Six TT, 3.0 TFL, 1.0 sack

### **Special Teams**



David Caldwell, So., KR

Caldwell returned four kickoffs for 98 total yards, including a long of 31 yards.

#### **Previous Winners**

Delaware - Aug. 30

Fred Johnson, DB, So.

Recorded two tackles in kickoff coverage.

VMI - Sept. 8

Brian Pate, PK, So.

Connected on 9-of-9 point-after attempts.

Liberty - Sept. 15

R.J. Archer, So., Holder/WR

Holder on two FG and six PATs; Three receptions for 57 yards.

Virginia Tech - Sept. 22

David Caldwell, So., KR

Four kickoff returns for 98 yards, including long of 31 yards.



## Career Game-High

### Offensive Individual Career Game Highs

Q	ua	<u> ert</u>	<u>erh</u>	ac	<u>ks</u>

Jake Phillips, Jr.

**Passing** 

Att. 43 . . . . vs. Maine, 2006 25 . . . . vs. Delaware, 2007 Cmp. 90.0 . .at Northeastern, 2005 Cmp. % 433 . . . vs. Delaware, 2007 Yards 50 . . . . vs. Delaware, 2007 Long TDs 4 . . . . at Northeastern, 2005 INTs 3 . . . . at Virginia Tech, 2007 6 . . . . at James Madison, 2006 Sacked

Rushing

15 . . . . vs. James Madison, 2005 Att. Yards 57 . . . . vs. James Madison, 2005 2 . . . . (2) last vs. Delaware, 2005 TDs Long 17 . . . . vs. Delaware, 2005

Mike Potts, Sr.

**Passing** 

Att. 50 . . . . at Massachusetts, 2006 28 . . . . at Towson, 2006 Cmp. 90.0 . .at Maryland, 2006 Cmp. % 409 . . . at Towson, 2006 Yards Long 76 . . . . at Towson, 2006 TDs 2 . . . . (5) last at Delaware, 2006 INTs 3 . . . . at Delaware, 2006 Sacked 3 . . . . at Rhode Island, 2005

Rushing

Att. 5 . . . . at Rhode Island, 2005 Yards 7 . . . . vs. Liberty, 2005 1 . . . . vs. Villanova, 2006 TDs 3 . . . . at Towson, 2006 Long

Completion % - (Minimum 10 attempts)

**Running Backs** 

DeBrian Holmes, Jr.

Rushing

23 . . . . vs. Liberty, 2007 Att. Yards 96 . . . . vs. Liberty, 2007 TDs 3 . . . . at VMI, 2007 27 . . . . vs. New Hampshire, 2005 Long

Receiving

7 . . . . vs. Delaware, 2005 Rec. Yards 52 . . . . vs. Delaware, 2005 1 . . . . at VMI, 2005 TDs 24 . . . . at Towson, 2006 Long

Courtland Marriner, R-Fr.

Rushing

13 . . . . at VMI, 2007 Att. Yards 107 . . . at VMI, 2007 1 . . . . at VMI, 2007 TDs 16 . . . . at VMI, 2007 Long

Receiving

1 . . . . vs. Delaware, at VMI, 2007 Rec. Yards 0 TD 0 Long 0

Tony Viola, Sr.

Rushing

Att. 15 . . . . vs. Liberty, 2007 Yards 85 . . . . vs. Liberty, 2005 TDs 1 . . . . Twice, last at VMI, 2007 35 . . . . at Towson, 2004 Long

Receiving

Rec. 2 . . . . Twice, last at VT, 2007 Yards 18 . . . . at Marshall, 2005 TDs 1 . . . . at Marshall, 2005 18 . . . . at Marshall, 2005 Long

Thomas Schonder, R-Fr.

Rushing

Att. 9 . . . . at Virginia Tech, 2007 Yards 45 . . . . at VMI, 2007 TDs 1 . . . . at VMI, 2007 Long 29 . . . . at Virginia Tech, 2007

Receivina

Rec. 1 . . . . at Virginia Tech, 2007 Yards 4 . . . . at Virginia Tech, 2007 TDs Long 4 . . . . at Virginia Tech, 2007

Matty Otev, Sr. (FB)

Rushing

Att. 2 . . . . at Towson, 2004 6 . . . . at Towson, 2005 Yards TDs 1 . . . . at Marshall, 2005 (FR) 5 . . . . at Towson, 2004 Long

Receiving

1 . . . . (6) last vs. Delaware, 2007 Rec. Yards 10 . . . . vs. Delaware, 2007 TDs 1 . . . . (4) last at Delaware, 2006 Long 1 . . . . vs. Delaware, 2007

Graham Falbo, Sr., (FB)

Rushing

Att. 0 Yards 0 0 TDs 0 Long

Receiving

Rec. 1 . . . . Twice, last at VT, 2007 Yards 10 . . . . at Virginia Tech, 2007

TDs

10 . . . . at Virginia Tech, 2007 Long

Jimmy Hobson, R-Fr. (FB)

Rushing

Att. 2 . . . . at VMI, 2007 8 . . . . at VMI, 2007 Yards TDs 0

Long 4 . . . . at VMI, 2007

Receivina Rec. 0

Yards 0 0 TDs Long 0 **Wide Receivers/Tight Ends** 

Joe Nicholas, Sr. (WR)

Receiving

Rec. 11 . . . . vs. Delaware, 2004\* Yards 121...vs. Delaware, 2005 TDs 2 . . . . (3) last at Towson, 2006 76 . . . . at Towson, 2006 Long

Elliott Mack, Jr. (WR)

Receiving

7 . . . . vs. Delaware, 2005 Rec. Yards 106...vs. Delaware, 2005 TDs 1 . . . . (8) last vs. Liberty, 2007 47 . . . . vs. James Madison, 2005 Long

Rushing

3 . . . . . vs. Villanova, 2006 Att. Yards 29 . . . . vs. Towson, 2005 TDs

Long 20 . . . . vs. Towson, 2005

R.J. Archer, So. (WR)

Receiving

6 . . . . at Towson, 2006 Rec. Yards 122...at Towson, 2006 TDs

46 . . . . at Liberty, 2006 Long

Rushing

Long

1 . . . . Twice, last at VT, 2007 Att. Yards 15 . . . . vs. Richmond, 2006 TDs

15 . . . . vs. Richmond, 2006

Cameron Dohse, R-Fr. (WR)

Receiving

Rec. 4 . . . . at VMI, 2007 Yards 77 . . . . at VMI, 2007 TDs 1 . . . . . (2) last vs. Liberty, 2007 40 . . . . vs. Liberty, 2007 Long

Terreon Conyers, R-Fr. (WR)

Receiving

1 . . . . at VMI, 2007 Rec. Yards 7 . . . . at VMI, 2007 TDs

7 . . . . at VMI, 2007

Marshall Dill, R-Fr. (WR)

Receiving

Rec. 1 . . . . at VMI, 2007 Yards 4 . . . . at VMI, 2007 TDs Long 4 . . . . at VMI, 2007

D.J. McAulay, Jr. (WR)

Receiving

Rec. 7 . . . . vs. Delaware, 2007 Yards 162 . . . vs. Delaware, 2007 1 . . . . (3) last vs. Delaware, 2007 TDs Long 49 . . . . at Maryland, 2006

Rushing

Att. 1....(6) last vs. Delaware, 2007 Yards 17 . . . . vs. Richmond, 2006 TDs Long 15 . . . . vs. Richmond, 2006

Drew Atchison, Sr. (TE) Receiving

Rec. 6 . . . . (2) last vs. Liberty, 2007 Yards 139...vs. Delaware, 2007 TDs 1 . . . . (4) last vs. Liberty, 2007 57 . . . . vs. Villanova, 2006 Long

Rob Varno, So. (TE)

Receiving

Rec. 2 . . . . Twice, last at VT, 2007 53 . . . . at VMI, 2007 Yards

TDs

32 . . . . at VMI, 2007 Long

\*NCAA Playoff Game

## Career Game-Highs



#### Defensive Individual Career Game Highs **Defensive Line** Linebackers Evan Francks, R-Fr. Michael Alvarado, R-Fr. (Safety) 5 . . . . at VMI, 2007 3 . . . . (2) last at VMI, 2007 Adrian Tracy, So. (DE) Josh Rutter, Jr. TT TT TT 10 . . . . vs. Hofstra, 2006 16 . . . . at Marshall, 2005 UT 2 . . . . at VMI, 2007 UT 2 . . . . (3) last vs. Liberty, 2007 TT UT 6 . . . . at Towson, 2006 UT 7 . . . . . (2) last vs. Liberty, 2007 ΑT 3 . . . . (2) last at VT, 2007 ΑT 1 . . . . . (2) last at VMI, 2007 AT 7 . . . . vs. Richmond, 2006 12 . . . . at Marshall, 2005 Sacks 1.0 ...at VMI, 2007 Sacks ΑT 1.0 ...at VMI, 2007 1.0 ...at VMI, 2007 3.0 . . . at Towson, 2006 1.0 ...at Virginia Tech, 2007 TFI TFL Sacks Sacks 1.0 . . . (7) last at VT, 2007 FF 0 FF 0 TFL 4.0 ...at Towson, 2006 TFL FF 1 . . . . . (2) last at Towson, 2006 FR 0 FR 0 FF FR FR 2 . . . . at VMI, 2007 INT 0 INT 0 INT 0 INT 1 . . . . at Richmond, 2005 PBU 0 PBU 0 1 . . . . (2) last at JMU, 2006 PBU 1 . . . . (3) last at VT, 2007 PBU **Defensive Backs** Terrell Wells, Fr. 4 . . . . at Virginia Tech, 2007 C.J. Herbert, So. (DE) Michael Pigram, Jr. Derek Cox, Jr. (CB) TT 6 . . . . at UMass, 2006 13 . . . . vs. Delaware, 2007 14 . . . . at Liberty, 2006 UT 1 . . . . (2) last at VT, 2007 TT 2 . . . . vs. Delaware, 2007 UT UT 10 . . . . vs. Hofstra, 2006 UT 9 . . . . at Liberty, 2006 ΑT 3 . . . . at Virginia Tech, 2007 5 . . . . at UMass, 2006 5 . . . . at Liberty, 2006 AT AT 8 . . . . vs. Delaware, 2007 ΑT Sacks 1.0 ...vs. Hofstra, 2006 TFL 0 Sacks Sacks Sacks 1.0 ...vs. Hofstra, 2006 1.0 . . . (4) last vs. Delaware, 2007 0.5 ...(3) last at VT, 2007 FF 0 **TFL** TFL TFL FF FF 2 . . . . vs. Villanova, 2006 FF 1 . . . . vs. Towson, 2005 FR 1 . . . . vs. Delaware, 2007 1 . . . . . (2) last vs. Maine, 2006 INT FR 0 FR 1....at Northeastern, 2005 FR 1 . . . . (3) last vs. Liberty, 2007 PBU INT INT INT 0 3 . . . . at Maryland, 2006 PRU 0 PBU 0 PBU David Caldwell, So. (SS) Ryan Jones, Sr. (DT) T.J. O'Neill, Sr. 15 . . . . at VMI, 2007 TT 3 . . . . vs. VMI, 2006 TT 8 . . . . . (3) last at UMass, 2006 TT 9 . . . . at VMI, 2007 UT 1 . . . . (3) last vs. Liberty, 2007 UT 7 . . . . vs. New Hampshire, 2005 HT 6 . . . . . (2) last at VMI, 2007 AT 3 . . . . . (2) last vs. VMI, 2006 AT 7 . . . . at UMass, 2006 ΑT Sacks 1.0 ...vs. Liberty, 2005 Sacks 1.0 ...vs. Maine, 2006 Sacks 1.5 ...at VMI, 2007 1.0 ...vs. Liberty, 2005 TFL TFL 1.0 ...(2) last vs. Maine, 2006 TFL 1 . . . . at VMI, 2007 FF 1 . . . . at VMI, 2007 FF FF FR 1 . . . . vs. VMI, 2006 FR 1 . . . . . (2) last vs. Hofstra, 2006 FR 1 . . . . . (2) last vs. Liberty, 2007 INT 0 INT 1 . . . . vs. New Hampshire, 2005 INT PBU PBU 1 . . . . (3) last vs. Delaware, 2005 PBU 1 . . . . (2) last at VMI, 2007 Sean Lissemore, So. (DT) Max Harris, So. (CB) Ryan Horvath, Sr. 7 . . . . (2) last at VMI, 2007 6 . . . . . (2) last at VMI, 2007 TT 11 . . . . vs. Liberty, 2007 TT TT UT 4 . . . . at Towson, 2006 UT 4 . . . . vs. Delaware, 2007 UT 7 . . . . vs. Liberty, 2007 5 . . . . (3) last at VMI, 2007 AT ΑT 4 . . . . vs. Liberty, 2007 ΑT 4 . . . . vs. Liberty, 2007 1.0 . . . (2) last vs. Delaware, 2007 Sacks Sacks Sacks 0.5 ...vs. Delaware, 2007 TFL 1.5 ... vs. Richmond, 2006 TFL 1.0 ...vs. Delaware, 2007 **TFL** FF FF 1 . . . . vs. Delaware, 2007 FF 1.....vs. VMI, 2006 FR 0 FR FR 1 . . . . vs. Villanova, 2006 INT 0 INT 0 INT 0 PBU PRU 0 PBU 1 . . . . (2) last at VT, 2007 Robert Livingston, So. (FS) Derek Toon, R-Fr. (DT) Todd Reyher, Jr. 3 . . . . (2) last at VMI, 2007 4 . . . . at Virginia Tech, 2007 10 . . . . vs. Delaware, 2007 TT TT TT 6 . . . . at VMI, 2007 UT 1 . . . . at VMI, 2007 UT 1 . . . . (2) last vs. Liberty, 2007 UT ΑT 3 . . . . vs. Delaware, 2007 ΑT 3 . . . . (2) last at VT, 2007 ΑT 5 . . . . (2) last vs. Liberty, 2007 0.5 ...at VMI, 2007 Sacks Sacks Sacks 0.5 ...(2) last at VMI, 2007 0.5 ...at VMI, 2007 **TFL** TFL TFI FF FF FF 0 n FR 0 FR 0 FR 0 INT INT 0 INT 0 PRU 0 PBU 2 . . . . vs. Liberty, 2005 PBU David Houff, Jr. (DB) Michael Stover, Fr. (DE) Nick Dewispelaere, R-Fr. 6 . . . . at Towson, 2006 TT 3 . . . . at VMI, 2007 TT 8 . . . . at VMI, 2007 TT UT UT 6 . . . . at Towson, 2006 n UT 5 . . . . at VMI, 2007 3 . . . . at VMI, 2007 4 . . . . at Liberty, 2006 AT 3 . . . . at VMI, 2007 AT ΑT Sacks Sacks Sacks 0 **TFL** 0 TFL 0 TFL 0 n

FF

FR

INT

PBU

0

1 . . . . at Towson, 2006

1 . . . . at Towson, 2006

FF

FR

INT

PBU

0

0

FF

FR

INT

PBU

0

٥

0



# Career Statistics

Car.									1										Ų.			U	GUL		7.5	ľ	
Quarterbacks Wide Receivers/Tight Ends																											
			reer Stat	s											e Nichola												
		Eff.	At-Co-In		t	Yds	TD I	g Av/G	Rush	Yds A	va T	D I a	Av/G	Year	G/S	Rec	Yds	Avg.	TD	Lg	Av/G	Rush	Yds	Ava	TD	lα	Av/G
	10/6 14		192-123-7					7 156.4			-	_	18.3	2004	14/13	66	799	12.1		51		2	18	9.0	0	15	1.3
		02.6	141-70-3					5 109.0		67				2005	10/10	52	731	14.1		49	73.1	1	-3	-3.0		0	-0.3
		52.6	124-76-3					313.2			0.6			2006	11/11		597	14.6				0	0	0.0	0	0	0.0
			458-269-1					) 170.5					12.7	2007	2/2	1	17	17.0				0	0	0.0	0	0	0.0
iotuis 2	21/13 1.	,,,	130 207 1.	5 50	., .	3300	25 5	170.5	150	201	1.0	1 17	12.7	Totals	37/36		2207	13.6				3	15	5.0		15	0.4
#10 M	ike Pott	c' Care	er Stats											iotais	31/30	102	2201	13.0	17	70	37.0	,	15	5.0	U	15	0.7
Year		Eff.	At-Co-In	Dr	+	Yds	TD I	a Av/G	Ruch	Vdc A	va T	D la	Av/G	#2 FIIi	ott Mack	's Care	or State	c									
2004		02.1	17-7-0		.2			2 28.0	1	-5 -	,	,		Year	G/S	Rec		Avg.	TD	l۵	Av/G	Rush	Yds	Avg.	TD	Lg	Av/G
2005		32.2	127-78-2			842		9 120.3		-36 -			-5.1	2005	10/1	21	371	17.7	4		37.1	2	21	10.5	0	29	2.1
2006			216-124-7					5 173.2		-29 -				2006	10/3	20		11.2			22.5	7	61	8.7		27	6.1
2007		96.4	14-8-0		.0			1 25.5	1	-9 -				2007	4/2	15	227	15.1			56.8	2	7	3.5	0	19	2.3
			374-217-9					5 115.9		-79 -		1 3		Totals	24/6	56	823	14.7	8		34.3	11	89	8.1	0	29	3.7
iotais	22/12 1	20.7	3/7 21/ .	, ,		2330	10 /	, 115.7	2)	17	5.0	1 )	3.5	iotais	24/0	50	023	17.7	U	7/	77.7		07	0.1	U	2)	5.7
Runni	ing Ba	cks												#16.R	J. Archer	's Care	er Stat	ς .									
			Career S	tats										Year	G/S	Rec	Yds	Avg.	TD	lα	Av/G	Rush	Yds	Avg.	TD	lα	Av/G
Year	G/S	Att			TD	) la	Av/G	Rec	Yds	Avg.	TD	Lg	Av/G	2006	11/7	30	489	16.3	0	_	44.5	1	15	15.0		15	1.4
2005	11/0	56	304	5.4		_	27.6	16	121	7.6	1	19	11.0	2007	4/2	13	199	15.3	0		49.8	1	-1	-1.0	0	0	-0.2
2006	11/0	44	225	5.1	1			18	110	6.1	0	24	10.0	Totals	15/9	43	688	16.0	0		45.9	2	14	7.0	0	15	0.9
2007	3/3	49	191	3.9			63.7	4	40	10.0		18	13.3	iotais	13/7	15	000	10.0	Ü	10	13.7	_		7.0	Ü	15	0.7
Totals	25/3	149					28.8	38	271	7.1	1			#81. Ca	meron D	ohse's	Career	Stats									
	20,0		, 20		•	_,		30	_, .		•			Year	G/S	Rec	Yds	Avg.	TD	La	Av/G	Rush	Yds	Avg.	TD	La	Av/G
#25. Co	ourtland	l Marr	iner's Car	eer St	tats									2007	4/2	7		22.9				0	0	0.0	0	0	0.0
Year	G/S	Att					Av/G	Rec	Yds	Avg.	TD	Lg	Av/G		–	-			_			-	-		_	-	
2007	2/0	17					64.0	2	-16	-8.0	0	0	-8.0	#3. Ma	rshall Dil	l's Car	eer Sta	ts									
	_, -													Year	G/S		Yds		TD	La	Av/G	Rush	Yds	Avg.	TD	La	Av/G
#5. Ton	v Viola'	s Care	er Offens	ive St	ats									2007	1/0	1		4.0	0	4	4.0	0	0	0.0	0	0	0.0
Year	G/S	Att				) La	Av/G	Rec	Yds	Avg.	TD	Lg	Av/G		., -	-	-		-			-	-		-	-	
2004	13/0	12	76	6.3	0	_	5.8	0	0	0.0	0	0	0.0	#88. Te	rreon Co	nvers'	Career	Stats									
2005	11/0	30	183	6.1	1		16.6	1	18	18.0	1	18	1.6	Year	G/S	Rec		Avg.	TD	La	Av/G	Rush	Yds	Avg.	TD	La	Av/G
2006	10/0	12	53	4.4	0		5.3	1	-6	-6.0		0	-0.6	2007	1/0	1	7	7.0	0		7.0	0	0	0.0	0	Õ	0.0
2007	4/1	37	130		1			4	18	4.5		10	4.5														
Totals	38/1	91	442		2		11.6	6	30	5.0	1	18	0.8	#4, D.J.	McAulay	v's Car	eer Stat	ts									
														Year	G/S	Rec		Avg.	TD	Lq	Av/G	Rush	Yds	Avg.	TD	Lg	Av/G
#33, Th	nomas S	chond	ler's Care	er Sta	ts									2005	9/0	2	49	24.5	0		5.4	1	-4	-4.0	0	0	-0.4
Year	G/S	Att	Yds	Avg.	TD	) Lg	Av/G	Rec	Yds	Avg.	TD	Lg	Av/G	2006	8/3	21	307	14.6	2	49	38.4	4	39	9.8	0	27	6.1
2007	3/0	15	87	5.8	1		29.0	1	4	4.0	0	4	1.3	2007	1/1	7	162	23.1	1	40	162.0	1	6	6.0	0	6	6.0
														Totals	18/4	30	518	17.3	3	49	28.8	6	41	6.8	0	27	2.3
Matt 0	tey's Ca	reer S	tats																								
Year	G/S	Att	Yds	Avg.	TD	) Lg	Av/G	Rec	Yds	Avg.	TD	Lg	Av/G	#86, Dı	ew Atch	ison's (	Career S	Stats									
2004	13/0	2	6	3.0	0	5	0.5	2	4	2.0	1	3	0.3	Year	G/S		Rec	Yd	ls		Avg.	TD	)	Lg		Av/G	
2005	10/1	0	0	0.0	1	0	0.0	2	5	2.5	2	3	0.5	2005	4/0		0	0			0.0	0		0		0.0	
2006	7/2	0	0	0.0	0	0	0.0	1	2	2.0	1	2	0.3	2006	11/5		12	18	3		15.2	2		57		16.6	
2007	3/0	0	0	0.0	0	0	0.0	1_	10	10.0		10		2007	4/4		18	32	5		18.1	3		50		81.2	
Totals	33/3	2	6	3.0	1	0	0.2	6	21	3.5	4	10	0.6	Totals	19/9		30	50	8		16.9	5		57		26.7	
		,												#00 B			٠										
			Career St		TD		1 10		V/ I		TO		A /C		b Varno	s Care						Tr					
Year	G/S	Att		_		_	Av/G	Rec		Avg.			Av/G	Year	G/S		Rec	Yd			Avg.	TC		Lg		Av/G	
2004	2/0	0	0	0.0	0		0.0	0	0	0.0	0	0	0.0	2006	11/0		0	0			0.0	0		0		0.0	
2005	6/0	0	0	0.0		0	0.0	0	0	0.0	0	0	0.0	2007	4/0		5	83			16.6	0		32		20.8	
2006	1/1	^	٥			t Play		2	15	7 -	۸	10	2.0	Totals	15/0		5	83	)		16.6	0		32		5.5	
2007 Totals	4/1	0	0	0.0		0	0.0	<u>2</u> 2	15	7.5	0	10 10															
Totals	12/1	U	0	0.0	0	0	0.0	2	15	7.5	U	10	1.3														
#43 lii	mmv Ho	hosor	ı's Career	State																							
Year	G/S	Att				) la	Av/G	Rec	Yds	Avg.	TD	Ια	Av/G														
2007	3/0	2	8	4.0		_		0	0	0.0	0	0	0.0														
2007	J/ U	_	U	т.0	U	7	7.0	U	U	0.0	U	U	0.0														

# 2007 Tribe Football William and Mary Overall Team Statistics (as of Sep 22, 2007) All games

TEAM STATISTICS					WM		OPP
SCORING				1	45		150
Points Per Game					. 2		37.5
FIRST DOWNS				1	.00		79
Rushing					37		51
Passing					57		21
Penalty					6		7
RUSHING YARDAGE				5	34		845
Yards gained rushing				6	63		945
Yards lost rushing				1	.29		100
Rushing Attempts					.56		179
Average Per Rush					. 4		4.7
Average Per Game				133			211.2
TDs Rushing					10		13
PASSING YARDAGE			_	_	18		581
Att-Comp-Int			1	39-84			92-62-2
Average Per Pass				_	. 5		6.3
Average Per Catch					5.7		9.4
Average Per Game				329			145.2
TDs Passing					8		4
TOTAL OFFENSE					52		1426
Total Plays					95		271
Average Per Play					5.3		5.3
Average Per Game				463			356.5
KICK RETURNS: #-YARDS.				24-5			21-420
PUNT RETURNS: #-YARDS.					-6		9-165
INT RETURNS: #-YARDS					:-9		3-63
KICK RETURN AVERAGE					0		20.0
PUNT RETURN AVERAGE INT RETURN AVERAGE					5		18.3 21.0
FUMBLES-LOST					. 5 5–2		5-3
PENALTIES-YARDS				23-1			26-220
Average Per Game					. 8		55.0
PUNTS-YARDS				16-6			16-653
Average Per Punt					3.1		40.8
Net punt average				27			40.4
TIME OF POSSESSION/GAM				29:			30:23
3RD-DOWN CONVERSIONS				17/			20/53
3rd-Down Pct				•	<b>4</b> %		38%
4TH-DOWN CONVERSIONS					11		5/8
4th-Down Pct				•	 55%		62%
SACKS BY-YARDS					41		9-60
MISC YARDS					28		0
TOUCHDOWNS SCORED					19		19
FIELD GOALS-ATTEMPTS				4	-6		6-6
PAT-ATTEMPTS				19-	19		16-17
ATTENDANCE				209	68		73063
Games/Avg Per Game				2/104	84		2/36532
Neutral Site Games		• • • •					0/0
<del></del>	1st 	2nd	3rd 	4th	OT 		Total
	17		21			_	145
Opponents	37	48	16	42		_	150
Trponomou	<i>-</i> .		-0		•		

### 2007 Tribe Football William and Mary Overall Individual Statistics (as of Sep 22, 2007) All games

RUSHING				Loss		-	TD I	_	-		PUNT RETURNS		Yds	-		Long
DeBrian Holmes	3		202		191	3.9	5		63		Derek Cox	4	6	1.5		6
Tony Viola	4	37	135	5	130	3.5	1	12	32	. 5	Total	4	6	1.5	0	6
C. Marriner	2	17	130	2	128	7.5	1	16	64	. 0	Opponents	9	165	18.3	1	60
Thomas Schonder	3	15	91	4	87	5.8	1	29	29	. 0						
Jake Phillips	4	28	72	55	17	0.6	2	13	4	. 2	INTERCEPTIONS	No.	Yds	Avg	TD	Long
Jimmy Hobson	3	2	8	0	8	4.0	0	4	2	.7						
Elliott Mack	4	2	19	12	7	3.5	0	19	1.	. 8	Derek Cox	1	0	0.0	0	0
D.J. McAulay	1	1	6	0	6	6.0	0	6	6	. 0	David Caldwell	1	9	9.0	0	9
R.J. Archer	4	1	0	1	-1	-1.0	0	0	-0	. 2	Total	2	9	4.5	0	9
Mike Potts	3	1	0	9	-9	-9.0	0	0	-3	. 0	Opponents	3	63	21.0	1	49
David Miller	4	1	0	12	-12	-12.0	0	0	-3	. 0						
TEAM	3	2	0	18	-18	-9.0	0	0	-6	. 0	KICK RETURNS	No.	Yds	Avg	TD	Long
Total	4	156	663	129	534	3.4	10	29	133	. 5						
Opponents	4	179	945	100	845	4.7	13	48	211	. 2	David Caldwell	11	263	23.9	0	33
											C. Marriner	9	203	22.6	0	38
PASSING	GP	Ef:	fic A	tt-Cmp	-Int	Pct	Yds	TD	Lng	Avg/G	DeBrian Holmes	1	7	7.0	0	7
											Terrell Wells	1	22	22.0	0	22
Jake Phillips	4	162	. 62	124-76	5-3	61.3	1253	8	50	313.2	Graham Falbo	1	9	9.0	0	9
Mike Potts	3	96	.14	14-8-	-0	57.1	65	0	21	21.7	Jimmy Hobson	1	0	0.0	0	0
R.J. Archer	4	0	.00	1-0-	-0	0.0	0	0	0	0.0	Total	24	504	21.0	0	38
Total	4	154	.76	139-84	<u>l</u> –3	60.4	1318	8	50	329.5	Opponents	21	420	20.0	0	35
Opponents	4	130	. 44	92-62	2-2	67.4	581	4	34	145.2						
											FUMBLE RETURNS	No.	Yds	Avg	TD	Long
RECEIVING	GP	No.	Yds	Avg	TD	Long A	Avg/G									
Drew Atchison	 4			18.1			81.2				Terrell Wells			28.0 28.0		28 28
Elliott Mack	4			15.1			56.8				Total		0	0.0		0
R.J. Archer				15.3			49.8				Opponents	U	U	0.0	U	U
	1		162				49.0 L62.0									
D.J. McAulay Cameron Dohse	4			22.9			40.0									
Rob Varno	4			16.6			20.8									
DeBrian Holmes				10.0			13.3									
Tony Viola						10	4.5									
Joe Nicholas		3					40.0									
Graham Falbo	4	2	15			10	3.8									
C. Marriner	2	2				0	-8.0									
Matt Otey	3	1				10	3.3									
Terreon Conyers	1					7	7.0									
Thomas Schonder	3	1				4	1.3									
Marshall Dill	1	1				4	4.0									
Total	4		1318				4.0									
Opponents	4	62	581	9.4	. 4	34	L45.2									

### 2007 Tribe Football William and Mary Overall Individual Statistics (as of Sep 22, 2007) All games

		I	P#	ATs															
SCORING	T1		Kick								TOTAL OFFENSE		-			Total	Avg/	'G	
Brian Pate			19-19			0-0	0			31	Jake Phillips					1270	317.	.5	
DeBrian Holmes	!	5 0-0	0-0	0-0	0	0-0	0	0		30	DeBrian Holmes	3	49	191	0	191	63.	. 7	
Drew Atchison	:	3 0-0	0-0	0-0	0	0-0	0	0		18	Tony Viola	4	37	130	0	130	32.	. 5	
Jake Phillips	:	2 0-0	0-0	0-0	0	0-0	0	0		12	C. Marriner	2	17	128	0	128	64.	. 0	
Elliott Mack	:	2 0-0	0-0	0-0	0	0-0	0	0		12	Thomas Schonder	3	15	87	0	87	29.	. 0	
Cameron Dohse	:	2 0-0	0-0	0-0	0	0-0	0	0		12	Mike Potts	3	15	-9	65	56	18.	. 7	
Terrell Wells	:	1 0-0	0-0	0-0	0	0-0	0	0		6	Jimmy Hobson	3	2	8	0	8	2.	. 7	
Tony Viola	:	1 0-0	0-0	0-0	0	0-0	0	0		6	Elliott Mack	4	2	7	0	7	1.	. 8	
D.J. McAulay	:	1 0-0	0-0	0-0	0	0-0	0	0		6	D.J. McAulay	1	1	6	0	6	6.	. 0	
C. Marriner	:	1 0-0	0-0	0-0	0	0-0	0	0		6	R.J. Archer	4	2	-1	0	-1	-0.	. 2	
Thomas Schonder	:	1 0-0	0-0	0-0	0	0-0	0	0		6	David Miller	4	1	-12	0	-12	-3.	. 0	
Total	1	9 4-6	19-19	0-0	0	0-0	0	0	1	45	TEAM	3	2	-18	0	-18	-6.	. 0	
Opponents	1	9 6-6	16-17	0-1	1	1-1	0	0	1	.50	Total	4	295	534	1318	1852	463.	. 0	
											Opponents	4	271	845	581	1426	356.	5	
			01 10 6					•			PUNTING					g TB	FC	120	Blko
FIELD GOALS									-		David Miller					8 0	 4	3	
Brian Pate	4-6	66.7	1-1	2-2	0-2	1-1	0-	-0	43	0	Total		610			8 0	4	3	(
					-		_	-		-	Opponents		653			2 1		8	(
FG SEQUENCE	Wi	lliam	and Mar	у	OPE	s				opponences		000	10.	, ,		_	Ū		
							-				KICKOFFS		Yds		,				
DELAWARE	-	0),35			-														
VMI					(24	•					Brian Pate		1109			0 2			
LIBERTY	-	3),(19	)			7),(31)					David Miller					0 0			
Virginia Tech	(2:	2),33			(25	5), (27)	) , (38	3)			Total		1303			0 2			
											Opponents	28	1735	62	. 0	4 0			

Numbers in (parentheses) indicate field goal was made.

# 2007 Tribe Football William and Mary Overall Individual Statistics (as of Sep 22, 2007) All games

ALL PURPOSE	G	Rush	Rec	PR	KOR	IR	Tot	Avg/G
Drew Atchison	4	0	325	0	0	0	325	81.2
C. Marriner	2	128	-16	0	203	0	315	157.5
David Caldwell	4	0	0	0	263	9	272	68.0
DeBrian Holmes	3	191	40	0	7	0	238	79.3
Elliott Mack	4	7	227	0	0	0	234	58.5
R.J. Archer	4	-1	199	0	0	0	198	49.5
D.J. McAulay	1	6	162	0	0	0	168	168.0
Cameron Dohse	4	0	160	0	0	0	160	40.0
Tony Viola	4	130	18	0	0	0	148	37.0
Thomas Schonder	3	87	4	0	0	0	91	30.3
Rob Varno	4	0	83	0	0	0	83	20.8
Joe Nicholas	2	0	80	0	0	0	80	40.0
Graham Falbo	4	0	15	0	9	0	24	6.0
Terrell Wells	4	0	0	0	22	0	22	5.5
Jake Phillips	4	17	0	0	0	0	17	4.2
Matt Otey	3	0	10	0	0	0	10	3.3
Jimmy Hobson	3	8	0	0	0	0	8	2.7
Terreon Conyers	1	0	7	0	0	0	7	7.0
Derek Cox	4	0	0	6	0	0	6	1.5
Marshall Dill	1	0	4	0	0	0	4	4.0
Mike Potts	3	-9	0	0	0	0	-9	-3.0
David Miller	4	-12	0	0	0	0	-12	-3.0
TEAM	3	-18	0	0	0	0	-18	-6.0
Total	4	534	1318	6	504	9	2371	592.8
Opponents	4	845	581	165	420	63	2074	518.5

2007 Tribe Football
William and Mary Overall Defensive Statistics (as of Sep 25, 2007)
All games

							-Sacks-							
DEI	FENSIVE LEADERS	GP 	Solo	Ast 	Total	TFL/Yds	No-Yds	Int-Yds	BrUp 	QВН 	Rcv-Yds	FF	Kick	Sai
44	Josh Rutter	4	12	27	39	1.0-5	1.0-5		1		2-0			
6	David Caldwell	4	19	19	38	3.5-11	•	1-9	1		•	1		
21	Michael Pigram	4	12	18	30	1.0-1	•		1	1	•			
17	R. Livingston	4	16	13	29		•		•		•			
97	Adrian Tracy	4	10	11	21	4.5-15	1.0-4		•	1	•			
35	Ryan Horvath	4	8	10	18	1.0-1	•		•		•	1		
93	Sean Lissemore	4	6	12	18	2.5-15	2.0-14			1				
9	Max Harris	4	9	6	15	0.5-3			2					
37	Derek Cox	4	6	8	14	1.0-2		1-0	2					
95	C.J. Herbert	4	4	10	14	0.5-1							1	
13	Evan Francks	4	5	8	13	1.0-6	1.0-6			1				
54	N. Dewispeleare	3	7	5	12		•							
50	Todd Reyher	4	2	9	11	0.5-1	0.5-1							
66	Derek Toon	4	1	7	8	1.0-5	0.5-2							
26	Mike Alvarado	4	6	2	8	1.0-3								
22	David Houff	4	3	4	7	•								
38	Terrell Wells	4	2	5	7		•				1-28			
42	Fred Johnson	4	3	3	6		•							
39	T.J. O'Neill	1		6	6		•							
58	B. Jean-Pierre	3	2	3	5	1.0-9	1.0-9							
40	Michael Stover	3	1	3	4					1				
48	Wes Steinman	3	2	2	4									
24	Ben Cottingham	3		3	3									
	Ryan Jones	4	2	1	3							1		
	Rob Varno	4	1	1	2									
46	Matt Otey	3		2	2									
	Carl Watts	2	2	_	2	_	_	_		1	_			
3	Marshall Dill	1	_	1	1					_				
4	D.J. McAulay	1	1	_	1									
5	Tony Viola	4	_	1	1									
	Graham Falbo	4	1	-	1		•							
80	Brian Pate	4	1	•	1	-				•				
81	Cameron Dohse	4	1	•	1	•	•	•	•	•	•	•	•	•
	Gareth Hissong	2	-	•	-	•	•	•	•	1		•	•	•
	Total	4	145	200	345	20-78	7-41	2-9	7	7	3-28	3	1	•
	Opponents	4	149	174	323	27-115	9-60	3-63	19	10	2-0	2	•	