

GAME 8: Massachusetts • Saturday, Oct. 27, 2007 • 1 p.m. • Williamsburg, Va. • Zable Stadium



# **Game Day Information**

WILLIAM AND MARY "TRIBE" (4-3, 2-2 CAA) vs. #4 MASSACHUSETTS "MINUTEMEN" (6-1, 4-0 CAA)

**Kickoff**: 1 p.m., Saturday, Oct. 27, 2007 - HOMECOMING **Site**: Walter J. Zable Stadium at Cary Field (12,259, FieldTurf)

TV: None

**Radio**: 12:30 p.m. - Tribe Football Radio Network, including www.TribeAthletics.com (See next page).

**All-Time Series**: UMass leads, 6-4 (See series history on page four).

**All-Time Series in Williamsburg**: UMass leads, 3-2. **Last Meeting**: Oct. 7, 2006; UMass won, 48-7, in Amherst.

# First and 10

The Tribe returns to action Saturday following an open week, hosting fourth-ranked Massachusetts at Zable Stadium in the school's 79th Homecoming game. W&M is 46-32 all-time and 7-1 in its last eight Homecoming contests. The Tribe had a seven-game win streak on Homecoming weekend snapped last season with a 35-31 loss to Villanova. Prior to the open week, W&M won at Maine, 21-20, to improve to 2-2 in CAA play. UMass, which has won two-straight, including a 24-7 decision over Northeastern on Saturday, is one of two remaining ubeaten teams in league play at 4-0. The Minutemen have won two consecutive games in the series, a 48-7 victory in Amherst last season and a 24-14 win at Zable Stadium in 2003 in their last visit to Williamsburg. UMass leads the all-time series, 6-4, and has won four of the last five meetings. Saturday's game marks the first contest at Zable Stadium for the Tribe since it defeated Towson, 27-22, back on Sept. 29. The contest features one of the league's top offenses, as W&M leads the CAA in passing (304.4) ranks sixth in scoring (31.0) and total offense (425.1), against one of the league's top defenses, with UMass leading the conference in scoring defense (17.4) and ranking fourth in total defense (316.9). Tribe quarterback Jake Phillips leads the CAA in passing average (282.6) and ranks second in total offense (293.3). UMass corner Courtney Robinson is tied for the league lead with three interceptions.

| 200 | 7 Trih  | o'e C  | cho | dula |
|-----|---------|--------|-----|------|
| /   | , ,,,,, | E 3 -1 |     |      |

# **2007 Minutemen Schedule**

| Date     | Opponent              | Score/Time    | Date     | Opponent              | Score/Time    |
|----------|-----------------------|---------------|----------|-----------------------|---------------|
| Aug. 30  | #19 DELAWARE*         | L/49-31       | Sept. 1  | HOLY CROSS            | W/40-30       |
| Sept. 8  | at VMI                | W/63-16       | Sept. 8  | at Colgate            | W/35-17       |
| Sept. 15 | LIBERTY               | W/48-41 (20T) | Sept. 15 | TOWSON*               | W/36-13       |
| Sept. 22 | at #17 Virginia Tech  | L/44-3        | Sept. 22 | at Maine*             | W/38-7        |
| Sept. 29 | TOWSON*               | W/27-22       | Sept. 29 | at Boston College     | L/24-14       |
| 0ct. 6   | at Villanova*         | L/63-24       | Oct. 13  | VILLANOVA*            | W/32-24 (40T) |
| Oct. 13  | at Maine*             | W/21-20       | Oct. 20  | NORTHEASTERN*         | W/24-7        |
| Oct. 27  | #4 MASSACHUSETTS*     | 1 p.m.        | Oct. 27  | at William and Mary*  | 1 p.m.        |
| Nov. 3   | at Hofstra*           | 1 p.m.        | Nov. 3   | at Rhode Island*      | Noon          |
| Nov. 10  | JAMES MADISON*        | 7 p.m.        | Nov. 10  | NEW HAMPSHIRE*        | Noon          |
| Nov. 17  | at Richmond*          | Noon          | Nov. 17  | at Hofstra*           | 1 p.m.        |
| *CAA Foo | tball conference game |               | *CAA Foo | tball conference game |               |

# The Coaches

Jimmye Laycock Don Brown

Alma Mater, Year: William and Mary, 1970 Alma Mater, Year: Norwich, 1977 W&M Record: 182-130-2 (28th season) **UMass Record:** 32-12 (Fourth season) Career Record: Same Career Record: 84-38 (11th season) 2-2 (1-2 w/Northeastern) Career vs. W&M: Career vs. UMass: 4-6



# Table of Contents

| 100000000000000000000000000000000000000 |
|---|
| Media Information2                      |
| W&M Football Radio Network 2            |
| W&M Sports Information Staff2           |
| Projected Depth Chart and Start Chart   |
| This Week's Opponent: #4 Massachusetts4 |
| Tale of the Tape                        |
| W&M Football Quick Facts5               |
| W&M Football Game Notes5                |
| The Tribe in 2007                       |
| Scouting the 2007 Opponents 6           |
| CAA Football Information                |
| National Rankings/Tribe Honor Roll8     |
| Tribe Football Record Watch             |
| Head Coach Jimmye Laycock11             |
| In The Spotlight: Matt Otey12           |
| W&M Football Rosters13-14               |
| Season Game-By-Game Starters            |
| Tribe in the Red Zone15                 |
| W&M Single-Game Highs16                 |
| Opponent Single-Game Highs              |
| Long Plays of the Season17              |
| Top Offensive Performances              |
| Scoring Drives Chart19                  |
| The Last Time It Happened               |
| W&M Single-Game Records                 |
| Game-By-Game Results22                  |
| Quarterback Club Awards                 |
| Individual Career-Highs27               |
| Career Statistics                       |
| 2007 Season Statistics30                |



# Media Information

# **W&M Media Relations Staff**

Pete Clawson (Primary Football Contact) Assistant A.D., Media Relations (0) 757-221-3369 (E) pmclaw@wm.edu

Mark Hoskins (Secondary Football Contact) Associate Sports Information Director (0) 757-221-3344 (E) mjhosk@wm.edu

Kris Sears (Associate SID) (0) 757-221-3368 (E) kasear@wm.edu

Rob Turner (Associate SID) (0) 757-221-3370 (E) rrturn@wm.edu

Jake Skipper (Intern) (0) 757-221-3344 (E) jcskip@wm.edu

Zable Stadium Press Box Phone: 757-221-3414 Sports Information Fax: 757-221-3412 Web Site: www.TribeAthletics.com Mailing Address:

751 Ukrop Way Williamsburg, VA 23185

# Weekly CAA Football Coaches Call

Every Monday from Aug.27-Nov. 19, the CAA Football coaches will holds a teleconference for the media from 10:00-12:10pm (eastern time). Each coach will have a 10-minute slot to discuss his team and answer questions from the media. Members of the media are strongly encouraged to participate in the questioning. For the access number and password contact Scott Meyer in the CAA office at (804) 754-1616, x20.

10:00 CAA Football update

10:10 Dave Clawson, Richmond

10:20 Jimmye Laycock, William & Mary

10:30 Andy Talley, Villanova

10:40 Rocky Hager, Northeastern

10:50 Mickey Matthews, James Madison

11:00 Jack Cosgrove, Maine

11:10 Don Brown, Massachusetts

11:20 Tim Stowers, Rhode Island

11:30 K.C. Keeler, Delaware

11:40 Sean McDonnell, New Hampshire

11:50 Dave Cohen, Hofstra

12:00 Gordy Combs, Towson

# **CAA Football Press Box Phone Numbers**

| Delaware         | 302-831-6199/302-831-2186 |
|------------------|---------------------------|
| Hofstra          | 516-463-5247              |
| James Madison    | 540-568-6521              |
| Maine            | 207-581-1049              |
| Massachusetts    | 413-545-3550              |
| New Hampshire    | 603-862-2585              |
| Northeastern     | 617-566-5956              |
| Rhode Island     | 401-874-4616              |
| Richmond         | 804-355-6110              |
| Towson           | 410-704-3102              |
| Villanova        | 610-519-5290              |
| William and Mary | 757-221-3414              |

## Interviews

All requests for interviews must be directed through the Sports Information Office. Players are available Monday morning until noon Thursday. Please call either Pete Clawson, or Mark Hoskins, with interview requests.

# **Weekly Press Conference**

A press conference with head coach Jimmye Laycock will be held every Tuesday at noon at the Hospitality House in Williamsburg. Lunch is served around noon, followed by opening remarks and a question and answer session with Coach Laycock. Interviews with selected players will follow the luncheon. Please confirm your attendance with Pete Clawson in the Sports Information Office at least 24 hours in advance.

# **Game Credentials**

Please make all press and photo requests at least one week in advance. Tickets and parking passes can be mailed with one week's notice. If not, tickets can be picked up, with proper credentials, at the Will Call Window at Zable Stadium on the morning of the game. \*\*PARKING PASSES CANNOT BE LEFT AT WILL CALL\*\*

# **Press Parking**

Parking for members of the working press is available just southeast of Zable Stadium in front of the University Center. Parking is limited and media members are encouraged to arrive early.

# **Photographers**

Please observe the NCAA rules, which prohibit photographers between the 25 yard lines.

### **Press Box Services**

Located atop the East grandstand of Zable Stadium at Cary field, the press box officially opens two hours prior to kickoff. Pregame notes, flip cards and programs will be available prior to the start. Complete halftime statistics, as well as final team and individual statistics, are available immediately following the game.

# Radio

Visiting radio lines may be rented through the Sports Information Office at a cost of \$75 per line. The radio booth for the visiting team is located at the south end of the press box on the lower level. Radio stations should make arrangements with the Sports Information Office at least a month in advance. Requests for the line will be honored on a first-come, first-served basis.

# **Visiting Film Crews**

Space will be allotted in the West Press Box for film and video crews of visiting teams' coaches' shows. We will provide two spots per team.

# **Post-Game Procedures**

Head coach Jimmye Laycock and the visiting coach will be available about 10 minutes after the game in an interview area located directly below the press box. Individual W&M players' names should be given to Pete Clawson during the fourth quarter and they will be made available in the interview room.

# The William and Mary Football Radio Network

The W&M Athletics Department is in its second year of a partnership for the Tribe Radio Network with local stations, 92.3 FM "The Tide" and 107.9 FM "WBACH", as the network's Co-Flagships.

"We are extremely excited to be teaming up with Tribe Athletics," said Tom Davis, the President of Davis Media LLC. "We look forward to enhancing the broadcasts and broadening the reach of the games to the many fans throughout Tidewater Virginia."

The partnership provides the College with solid coverage of the peninsula, as the station's combined footprint reaches from eastern areas of Richmond to the western parts of Norfolk. Tribe fans in Richmond will also be able to catch the action on 1450AM WCLM, which returns for its third season as an affiliate. Also, as usual, long-standing network member WBRG, AM 1050 of Lynchburg is back to carry all the action for 2007.

In addition to the radio coverage, all broadcasts can be heard live on the web at www.TribeAthletics.com, free of charge.

The College's long-standing broadcast team of team of Jay Colley and Bob Sheeran remain in place to deliver all the action of Tribe football over the airwaves.

| William and | d Mary Radio | Network Affiliates |
|-------------|--------------|--------------------|
| "The Tide"  | 92.3 FM      | Williamsburg       |
| WBACH       | 107.9 FM     | Williamsburg       |
| WBRG        | 1050 AM      | Lynchburg          |
| WCLM        | 1450 AM      | Richmond           |







# Depth Chart

| Offensive Depth Chart: Massachusetts Gam | <b>Offensive</b> | Denth | Chart: | Massac | husetts | Game |
|--|------------------|-------|--------|--------|---------|------|
|--|------------------|-------|--------|--------|---------|------|

| Pos. | No. | Name                      | Elg. | Ht.  | Wt. | Notes  |
|------|-----|---------------------------|------|------|-----|--|
| WR   | 2   | Elliott Mack              | JR   | 6-0  | 200 | Went over 1,000 career receiving yards (1042) with 53 yards at Maine     |
|      | 89  | Eric Robertson            | SO   | 6-2  | 190 | Recorded first five career receptions for 56 yards at Villanova          |
| WR   | 16  | R.J. Archer               | SO   | 6-2  | 222 | Leads team with 25 receptions; Caught a pass in 18-straight games        |
|      | 27  | Joe Nicholas              | SR   | 6-3  | 225 | Caught his 20th career touchdown pass vs. Towson (See page 9)            |
| WR   | 81  | Cameron Dohse             | RF   | 6-0  | 186 | Has 13 receptions for 240 yards and two touchdowns in last two games     |
|      | 3   | Marshall Dill             | RF   | 5-10 | 186 | Season and career-highs in receptions (3) and yards (24) at Villanova    |
| TE   | 86  | Drew Atchison             | SR   | 6-7  | 250 | Third on the team in receptions (22), yards (363) and TD receptions (3)  |
|      | 98  | Rob Varno                 | SO   | 6-5  | 225 | Career and season-high three receptions at Maine                         |
| LT   | 67  | Brent Cochran             | SR   | 6-5  | 306 | Two-year returning starter with 27-straight starts                       |
|      | 63  | Keith Hill                | RF   | 6-4  | 312 | Saw extended action in the second half at Villanova                      |
| LG   | 79  | Michael Grant             | JR   | 6-5  | 287 | Started first seven games of his career at left guard this season        |
|      | 72  | Justin Oliver             | SR   | 6-4  | 286 | Started 11 games at guard last season after missing all of '05           |
| C    | 53  | Luke Hiteshew             | JR   | 6-1  | 290 | Started seven games at center this season after starting at guard in '06 |
|      | 75  | Eric O'Brien              | JR   | 6-1  | 262 | Moved to offensive line from defensive line during '06 spring practice   |
| RG   | 56  | C.J. Muse                 | SO   | 6-4  | 310 | Has started nine consecutive games at guard                              |
|      | 51  | Tim Kelley                | SR   | 6-2  | 300 | Reserve center last season with action in three games                    |
| RT   | 71  | Brad Stewart              | SR   | 6-3  | 300 | Has started 29 consecutive games at right tackle                         |
|      | 77  | Jake Marcey               | FR   | 6-4  | 280 | True freshman member of the travel squad                                 |
| QB   | 11  | Jake Phillips             | JR   | 6-3  | 219 | Passed for two touchdowns at Maine to bring career total to 31           |
|      | 10  | Mike Potts                | SR   | 6-4  | 226 | Season-high 100 yards passing at Villanova                               |
| TB   | 25  | <b>Courtland Marriner</b> | RF   | 5-9  | 181 | Rushed for team-high 81 yards at Villanova; Gained 33 at Maine           |
|      | 5   | Tony Viola                | SR   | 6-1  | 216 | Rushed for 44 yards, including game-winning 3-yard TD at Maine           |
|      |     |                           |      |      |     |  |

# **Defensive Depth Chart: Massachusetts Game**

| Pos. | No. | Name              | Elg.      | Ht.  | Wt. | Notes   |
|------|-----|-------------------|-----------|------|-----|---|
| DE   | 97  | Adrian Tracy      | SO        | 6-4  | 245 | Recorded key unassisted QB sack at Maine and had seven total tackles            |
|      | 58  | Bryan Jean-Pierre | RF        | 6-3  | 245 | Assisted on tackle for loss and broke up a pass attempt at Villanova            |
| DT   | 93  | Sean Lissemore    | S0        | 6-4  | 271 | Missed game at Maine with injury  |
|      | 69  | Carl Watts        | RF        | 6-3  | 255 | Recorded a pair of unassisted tackles at VMI; Saw snaps vs. VT, TU, VU          |
| DT   | 66  | Derek Toon        | RF        | 6-3  | 280 | Started two-straight games and had solo TFL at Maine                            |
|      | 40  | Mike Stover       | FR        | 6-3  | 255 | Made first career start at Maine and recorded four total tackles                |
| DE   | 95  | C.J. Herbert      | SO        | 6-3  | 262 | Three unassisted tackles, including TFL, at Villanova                           |
|      | 92  | Ryan Jones        | SR        | 6-3  | 258 | Forced a fumble and had one unassisted tackle for loss at VMI                   |
| MLB  | 44  | Josh Rutter       | JR        | 6-3  | 230 | Shared team-lead with nine total tackles at Maine and had PBU                   |
|      | 50  | Todd Reyher       | JR        | 6-0  | 227 | Season-high four total tackles at Virginia Tech; Three stops at Villanova       |
| WLB  | 21  | Michael Pigram    | JR        | 5-10 | 220 | Eight total tackles with five solo and TFL at Villanova                         |
|      | 13  | Evan Francks      | RF        | 5-11 | 210 | Recorded five total tackles, including solo sack, at VMI; Four stops at VT      |
| SLB  | 39  | T.J. O'Neill      | SR        | 6-2  | 239 | Returned to starting line-up at Villanova, recorded five total tackles, 4 solos |
|      | 48  | Wes Steinman      | RF        | 6-2  | 215 | Assisted on three tackles in win at Maine                                       |
| CB   | 9   | Max Harris        | <b>SO</b> | 5-10 | 189 | Seven total tackles with two unassisted stops at Maine                          |
|      | 38  | Terrell Wells     | FR        | 5-10 | 180 | Season-high four total tackles with three assists at Virginia Tech              |
| SS   | 6   | David Caldwell    | <b>SO</b> | 5-11 | 205 | Recorded nine total stops at Maine; Leads team with 65 tackles                  |
|      | 22  | David Houff       | JR        | 6-1  | 200 | Recorded nine unassisted tackles in last two games (5 vs. TU, 4 at VU)          |
| FS   | 17  | Robert Livingston | <b>SO</b> | 6-3  | 220 | Nine total tackles and career-high four pass break-ups vs. Towson               |
|      | 26  | Michael Alvarado  | RF        | 6-0  | 198 | Recorded a pair of unassisted tackles against Liberty                           |
| CB   | 37  | Derek Cox         | JR        | 6-1  | 193 | Tallied eight unassisted tackles in win at Maine                                |
|      | 24  | Ben Cottingham    | RF        | 5-9  | 162 | Assisted on two tackles at Virginia Tech  |

# Special Teams Depth Chart: Massachusetts Game

| Pos.  | No. | Name           | Elg. | Ht.  | Wt. | Notes   |
|-------|-----|----------------|------|------|-----|---|
| PK/KO | 80  | Brian Pate     | SO   | 5-9  | 175 | Hit on a 41-yard FG at VU; 3-for-4 this season from beyond 40 yards |
|       | 87  | David Miller   | RF   | 6-0  | 170 | Team's starting punter  |
| P     | 87  | David Miller   | RF   | 6-0  | 170 | Downed two punts inside Maine 20-yard line, had long of 42 yards    |
|       | 80  | Brian Pate     | SO   | 5-9  | 175 | Team's starting place-kicker  |
| Н     | 16  | R.J. Archer    | SO   | 6-2  | 222 | First season as team's starting holder                              |
| LS    | 45  | Graham Falbo   | SR   | 6-0  | 235 | First season as starting long snapper                               |
| SS    | 67  | Brent Cochran  | SR   | 6-5  | 306 | Handles snapping on placement kicks; Third year as starter          |
| KR    | 6   | David Caldwell | SO   | 5-11 | 205 | Ripped of season-long 54-yard return vs. Towson                     |
|       | 38  | Terrell Wells  | FR   | 5-10 | 180 | One kickoff return for 22 yards at Maine                            |
| PR    | 16  | R.J. Archer    | SO   | 6-2  | 222 | Two punt returns for 10 yards, long of six, at Maine                |
|       | 37  | Derek Cox      | JR   | 6-1  | 193 | Season-high two punt returns at Virginia Tech for eight yards       |
|       |     |                |      |      |     |   |

| Start Chart             |      |        |       |
|-------------------------|------|--------|-------|
| Offense                 | 2007 | Streak | Caree |
| Joe Nicholas (WR)       | 3    | -      | 37    |
| Brad Stewart (OT)       | 7    | 29     | 29    |
| Brent Cochran (OT)      | 7    | 27     | 27    |
| Jake Phillips (QB)      | 7    | 7      | 18    |
| Luke Hiteshew (OG)      | 7    | 7      | 16    |
| R.J. Archer (WR)        | 6    | 5      | 13    |
| Drew Atchison (TE)      | 7    | 8      | 12    |
| Justin Oliver (OG)      | -    | -      | 1     |
| Mike Potts (QB)         | -    | -      | 1     |
| C.J. Muse (OG)          | 7    | 9      | 9     |
| Elliott Mack (WR)       | 4    | 3      | 9     |
| Michael Grant (OL)      | 7    | 7      | 7     |
| Cameron Dohse (WR)      | 5    | 2      |       |
| D.J. McAulay (WR)       | 1    | -      | 4     |
| Matt Otey (FB)          | -    | -      |       |
| DeBrian Holmes (TB)     | 3    | -      | 3     |
| Courtland Marriner (TB) | 3    | 3      | 3     |
| Graham Falbo (FB)       | 1    | -      | •     |
| Tony Viola (TB)         | 1    | -      | •     |
|                         |      |        |       |

| Defense                | 2007 | Streak | Career |
|------------------------|------|--------|--------|
| Josh Rutter (LB)       | 7    | 7      | 21     |
| Derek Cox (CB)         | 7    | 7      | 19     |
| C.J. Herbert (DT)      | 7    | 18     | 18     |
| Michael Pigram (LB)    | 7    | 18     | 18     |
| Adrian Tracy (DE)      | 7    | 18     | 18     |
| David Caldwell (CB)    | 7    | 8      | 8      |
| T.J. O'Neill (LB/DL)   | 3    | 2      | 7      |
| Robert Livingston (FS) | 7    | 7      | 7      |
| Max Harris (CB)        | 7    | 7      | 7      |
| Sean Lissemore (DL)    | 6    | -      | 6      |
| Ryan Jones (DL)        | 5    | -      | 5      |
| David Houff (S)        | 4    | -      | 4      |
| Ryan Horvath (LB)      | 3    | -      | 3      |
| Derek Toon (DL)        | 2    | 2      | 2      |
| Michael Stover (DL)    | 1    | 1      | 1      |
| Sheldon Alexander (S)  | 1    | -      | 1      |
| Wes Steinman (LB)      | 1    | -      | 1      |

# **Longest Active Streaks**

| Longest Active Streaks   |
|--------------------------|
| Brad Stewart (OT)        |
| Brent Cochran (OT)       |
| C.J. Herbert (DT)        |
| Michael Pigram (LB)      |
| Adrian Tracy (DE)        |
| C.J. Muse (ÓL)           |
| Drew Atchison (TE)8      |
| David Caldwell (DB)8     |
| Jake Phillips (QB)7      |
| Josh Rutter (LB)7        |
| Derek Cox (CB)           |
| Robert Livingston (FS)7  |
| Max Harris (CB)          |
| Luke Hiteshew (OL)7      |
| Michael Grant (OL)       |
| R.J. Archer (WR)5        |
| Courtland Marriner (TB)3 |
| Elliott Mack (WR)        |
| T.J. O'Neill (LB)        |
| Derek Toon (DL)          |
| Cameron Dohse (WR)2      |
| Michael Stover (DT)      |
|                          |

# This Week's Opponent

| Mas | saci | husetts Offense Dep | ith Chai | t    |     |
|-----|------|---------------------|----------|------|-----|
| WR  | 3    | Rasheed Rancher     | SR       | 6-5  | 200 |
|     | 15   | Michael Omar        | SR       | 6-0  | 185 |
| LT  | 72   | Vladimir Ducasse    | SO       | 6-4  | 310 |
|     | 77   | Ben Coblyn          | JR       | 6-8  | 296 |
| LG  | 60   | Nick Diana          | SR       | 6-3  | 305 |
|     | 79   | Matt Stolte         | SR       | 6-5  | 268 |
| C   | 68   | Matt Austin         | SR       | 6-5  | 285 |
|     | 61   | John Ihne           | RF       | 6-5  | 275 |
| RG  | 71   | Chris Hopkins       | SR       | 6-4  | 305 |
|     | 79   | Matt Stolte         | SR       | 6-5  | 268 |
| RT  | 63   | Sean Calicchio      | JR       | 6-5  | 300 |
|     | 75   | Chauncey Incarnato  | JR       | 6-7  | 295 |
| TE  | 83   | lan Jorgensen       | JR       | 6-5  | 270 |
|     | 84   | Matt Silver         | SO       | 6-4  | 235 |
| TB  | 32   | Matt Lawrence       | SR       | 6-1  | 210 |
|     | 17   | Tony Nelson         | SO       | 5-10 | 210 |
| FB  | 24   | Breyone Evans       | GR       | 6-0  | 239 |
|     | 47   | Chris Zardas        | SO       | 6-1  | 230 |
| QB  | 12   | Liam Coen           | JR       | 6-2  | 220 |
|     | 7    | Scott Woodward      | SO       | 6-3  | 200 |
| WR  | 1    | J.J. Moore          | SR       | 6-0  | 201 |
|     | 8    | Jeremy Horne        | SO       | 6-2  | 190 |

# Massachusetts Defense Depth Chart

| 111440 | out |                    | ,,,,,,,,,,,,,,,,,,,,,,,,,,,,,,,,,,,,,,, |      |     |
|--------|-----|--------------------|---|------|-----|
| DE     | 46  | Michael Hanson     | SO                                      | 6-2  | 240 |
|        | 54  | Darnel DeLaire     | JR                                      | 6-2  | 240 |
| DT     | 56  | Brandon Collier    | SO                                      | 6-1  | 272 |
|        | 93  | Bob McLaughlin     | RF                                      | 6-2  | 250 |
| NT     | 98  | Kyle Harrington    | SO                                      | 6-3  | 256 |
|        | 99  | Wilner Alexis      | JR                                      | 6-3  | 255 |
| DE     | 48  | David Burris       | SR                                      | 6-0  | 242 |
|        | 36  | Darrlyn Fenner     | JR                                      | 6-0  | 230 |
| SLB    | 43  | Jason Hatchell     | SR                                      | 6-0  | 240 |
|        | 55  | Andy Resende-Gomes | JR                                      | 6-0  | 228 |
| MLB    | 11  | Charles Walker     | SR                                      | 6-1  | 230 |
|        | 53  | Cesar Rosario      | SR                                      | 6-2  | 228 |
| WLB    | 45  | George Byrd        | JR                                      | 6-1  | 220 |
|        | 2   | Josh Jennings      | SO.                                     | 6-0  | 220 |
| CB     | 4   | Courtney Robinson  | JR                                      | 6-0  | 195 |
|        | 27  | Reshaude Goodwin   | RF                                      | 6-0  | 195 |
| SS     | 21  | Michael Megget     | JR                                      | 6-1  | 215 |
|        | 19  | Spencer Ridenhour  | JR                                      | 6-0  | 193 |
| FS     | 5   | Jeromy Miles       | SO                                      | 6-2  | 207 |
|        | 9   | Brian Ellis        | JR                                      | 6-0  | 210 |
| CB     | 16  | Sean Smalls        | JR                                      | 6-1  | 203 |
|        | 6   | Corey Davis        | SO                                      | 5-11 | 185 |
|        |     |                    |   |      |     |

# Massachusetts Special Teams Depth Chart

| PK/K | 0 42 | Chris Koepplin    | SR | 6-3  | 210 |
|------|------|-------------------|----|------|-----|
|      | 31   | Armando Cuko      | SO | 5-11 | 80  |
| Р    | 29   | Brett Arnold      | JR | 6-0  | 180 |
|      | 7    | Scott Woodward    | SO | 6-0  | 200 |
| Н    | 7    | Scott Woodward    | SO | 6-0  | 200 |
|      | 13   | Scott Wallace     | FR | 6-3  | 185 |
| LS   | 53   | Cesar Rosario     | SR | 6-2  | 220 |
|      | 93   | Bob McLaughlin    | RF | 6-2  | 250 |
| KR   | 4    | Courtney Robinson | JR | 6-0  | 195 |
|      | 8    | Jeremy Horne      | SO | 6-2  | 190 |
| PR   | 1    | J.J. Moore        | SR | 6-0  | 201 |
|      | 16   | Sean Smalls       | JR | 6-1  | 203 |

# Tale of the Tane

|  | _       |         |          |  |  |
|--|---------|---------|----------|--|--|
| Tribe vs. Minutemen                        |         |         |          |  |  |
| Pos.                                       | W&M     | UMASS   | Pos.     |  |  |
| WR & TE                                    | 6-3/218 | 6-1/205 | DB       |  |  |
| OF Backs                                   | 6-4/291 | 6-1/230 | LB       |  |  |
| OL & TE                                    | 6-0/216 | 6-2/253 | DL       |  |  |
| DL   | 6-4/259 | 6-4/296 | OL/TE    |  |  |
| LB   | 6-1/227 | 6-1/223 | OF Backs |  |  |
| DB   | 6-0/202 | 6-3/224 | WR/TE    |  |  |
| * Averages reflect those of starters only. |         |         |          |  |  |

## All-Time Series With Massachusetts

Series Record: UMass leads, 6-4

Series Record in Williamsburg: UMass leads, 3-2

Series Record in Amherst: UMass leads, 3-2

Series Record at Neutral Sites: n/a

First Meeting: Nov. 24, 1990; W&M won, 31-0. (NCAA Playoffs)



# **All-Time Series Meetings**

|              | ,        |          |               |                |
|--------------|----------|----------|---------------|----------------|
| Year Date    | . Result | UM Score | . W&M Score . | Location       |
| 1990 Nov. 24 | W        | 0        | 31            | Williamsburg   |
| 1993 Nov. 13 | W        | 28       | 48            | Amherst, Mass. |
| 1994 Oct. 15 | L        | 23       | 14            | Williamsburg   |
| 1995 Oct. 21 | L        | 20       | 9             | Amherst, Mass. |
| 1996 Nov. 9  | W        | 6        | 30            | Williamsburg   |
| 1999 Nov. 13 | L        | 25       | 16            | Williamsburg   |
| 2000 Aug. 31 | L        | 36       | 16            | Amherst, Mass. |
| 2001 Sept. 1 | W        | 10       | 31            | Amherst, Mass. |
| 2003 Oct. 11 | L        | 24       | 14            | Williamsburg   |
| 2006 Oct. 7  |          |          |               | ,              |

### Massachusetts Series Notes

## First Meeting Came in the Postseason

The first time William and Mary and Massachusetts met on the gridiron was in 1990, when the Tribe defeated the Minutemen, 38-0, in the first round of the NCAA I-AA Playoffs in Williamsburg. That UMass squad was coached by Jim Reid, who currently is the head coach of VMI and a former-Richmond front man. Fullback, and current Indianapolis Colts' defensive backs coach, Alan Williams rushed for three touchdowns and scored on a 73-yard pass from Chris Hakel for the Tribe, and W&M kept UMass off the scoreboard despite allowing 291 total yards, 20 first downs and over 35 minutes of possession for the Minutemen.

### O'Neill The Lone Connection to the Bay State

Senior T.J. O'Neill (Duxbury) is the only player on the 2006 W&M roster from Massachusetts. However, UMass features five players on its roster from Virginia, including Ke'Mon Bailey (Richmond/Huguenot), Darrlyn Fenner (Hampton/Fork Union), Brandon Freeman (Ruther Glen/Caroline Count), Joe Sanford (Charlottesville/Monticello) and Sean Smalls (Richmond/Huguenot).

-More series notes on next page-

# The Last Meeting - #10 Massachusetts 48, William and Mary 7

AMHERST, Mass. (10/7/06) — Steve Baylark rushed for 187 yards and two scores, and Tony Nelson added three rushing touchdowns to lead 10th-ranked Massachusetts past William and Mary, 48-7, at McGuirk Alumni Stadium.

Baylark and Nelson each scored twice in the first half as UMass built a comfortable 28-0 lead at the half.

Nelson finished with 69 yards rushing, and Liam Coen passed for 275 yards, completing 12 of 17 attempts, and a touchdown as the Minutemen gained 596 total yards of offense.

Mike Potts completed 27 of 50 passing attempts for 244 yards and provided the Tribe's only points of the contest on a 35-yard touchdown pass to Joe Nicholas in the third quarter. Nicholas finished with five catches for 62 yards and recorded his fourth consecutive game with a scoring reception.

Potts guided the Tribe on a 10-play, 78-yard drive to get W&M on the board. Potts completed passes to eight different receivers on the afternoon in his first start of the season, recording then career-highs on attempts and completions.

D.J. McAulay had four catches for 47 yards, and tight end Matt Trinkle had four receptions for 27 yards.

Elijah Brooks rushed for 30 yards on 10 carries, but the Minutemen's stout defense held the Tribe to a net of 30 yards rushing and a 6-for-19 effort on third downs.





Mike Potts passed for 244 yards and a touchdown at UMass last season.



### **Team Notes**

### A Win Over Massachusetts Would ...

- Stand as the highest ranked opponent the College has beaten since dropping then No. 1 ranked New Hampshire, 42-10, at Zable Stadium in 2005. The last time the College beat a ranked opponent came last season, when the Tribe traveled to Towson, Md. and downed the then-No. 21 Tigers, 29-28.
- Serve as the Tribe's first win over UMass since 2001 (31-10 in Amherst). Overall, Massachusetts has won four of the last five meetings, including the past two at Zable. The Tribe has not beaten UMass in Williamsburg since 1996.
- Snap the Minutemen's current 12-game conference winning streak. UMass has not lost to a league opponent since the final game of the 2005 season (Hofstra). The team has won 13-straight games against conference foes, overall, counting the school's win against UNH in the quarterfinals of the NCAA Playoffs last season.
- Give the College back-to-back wins in conference play for the first time since the 2005 season (at Northeastern and vs. Towson).
- Be the Tribe's eighth win on Homecoming weekend in the last 10 years. The game will be the third-straight W&M has played as part of a Homecoming weekend this season, as the College was the Homecoming opponent for both Villanova (L, 63-24) and Maine (W, 21-20).
- Secure a winning home record for the season. W&M is currently 2-1 in home contests. Last season's 1-4 mark in Zable was the first, and only, losing home record the program has posted since joining the league in 1993.
- Move the College's record to 5-3 on the season, which would be a two-win improvement over last season's 3-8 final mark. A win would also improve the program's league mark to 3-2, which would also stand as a two-win improvement over last year's 1-7 league slate.
- Mark Head Coach Jimmye Laycock's 72nd career league victory (vs. 47 losses) and 183rd all-time win. It would also stand as his 101st career win within Zable Stadium.
- Improve Laycock's record against Don Brown coached squads to 3-2. Last season's 48-7 loss in Amherst was the only meeting between the two while Brown has headed the Minuteman program. Laycock was 2-1 against Brown's Northeastern squads.

### Welcome Back

Saturday's contest will mark the 79th Homecoming in the Tribe's football history. Traditionally, the squad has thrived on this special weekend, as it sports a 46-32 all-time record in Homecoming games. More recently, William and Mary has greeted its alumni with dominating performances as the program has won seven of its last eight Homecoming tilts, including six by double-digit margins. Offensively, the team is averaging nearly 33 points during the span.

Including last season's final minute, 35-31, loss to Villanova, William and Mary has only disappointed Homecoming crowds three times in the last 18 events (1997, 1998, 2006).

As an alum, head coach Jimmye Laycock has excelled in front of the home crowd, as he sports an 18-9 all-time Homecoming record.

The Tribe's first Homecoming game was held in 1926, a 14-0 win over George Washington University.

# Formidable Foe

The Homecoming crowd will get to see the Tribe match up against one the nation's elite teams. The Minutemen are ranked fourth in the national polls and are coming off an appearance in the national championship game last season against Appalachain State. Again, UMass is also riding a 12-game conference-winning streak. Head coach Don Brown's program gave Boston College, ranked second in this week's BCS standings, a four-quarter battle before eventually falling 24-14 on Sept. 29. In its six games against fellow FCS competition, UMass has simply been dominant, winning five of its six games by double digits. Three of its four league wins on the year have been by 17, or more.

## **Looking to Rebound**

Included in the 12-game conference win streak run by the Minutemen was a dominating 48-7 win over the Tribe last season. The 41-point margin of defeat is the largest in the College's 15-seasons of league play. UMass out rushed the College by 240 yards (278-30) and scored at least 10 points in each quarter.

One bright spot for the Tribe was the play of quarterback Mike Potts, who stood tall in the pocket in throwing a careerhigh 50 times with 27 completions for 244 yards and a score. Senior Joe Nicholas was Potts' primary target latst season, pulling in five receptions for 62 yards and the lone touchdown against the Minutemen. R.J. Archer also had two catches for 54 yards in last season's meeting.

# **Passing Interests**

The College has remained at, or near, the top of the league in passing offense the entire season. Currently, the Tribe's average of 304.4 yards passing per game is the CAA's top figure. Led by junior all-conference candidate, quarterback Jake Phillips, the College's offense is averaging better than 31-points a contest.

UMass will counter with the league's stingiest defense, in terms of points allowed, as it is yielding a paltry 17.4 points per contest. The Minutemen, who are tied for the league lead in sacks with 22, have allowed opponents an average of just over 202 yards per game passing, while recording seven interceptions in seven games.

# Statistical Breakdown

|                    | W&M       | UMASS     |
|--------------------|-----------|-----------|
| SCORING            | 217       | 219       |
| Points per Game    | 31.0      | 31.3      |
| FIRST DOWNS        | 159       | 130       |
| Rushing            | 58        | 56        |
| Passing            | 93        | 69        |
| Penalty            | 8         | 5         |
| RUSHING YARDAGE    | 845       | 1011      |
| Yards Gained       | 1057      | 1246      |
| Yards Lost         | 212       | 235       |
| Rushing Attempts   | 260       | 256       |
| Average per Rush   | 3.2       | 3.9       |
| Average per Game   | 120.7     | 144.4     |
| Rushing Touchdowns | 13        | 10        |
| PASSING YARDAGE    | 2131      | 1654      |
| Att-Comp-Int       | 248-144-4 | 195-126-5 |
| Average per Pass   | 8.6       | 8.5       |
| Average per Catch  | 14.8      | 13.1      |
| Average per Game   | 304.4     | 236.3     |
| Passing Touchdowns | 14        | 15        |
| TOTAL OFFENSE      | 2976      | 2665      |
| Total Plays        | 508       | 451       |
| Average per Play   | 5.9       | 5.9       |
| Average per Game   | 425.1     | 380.7     |

# **Tribe Quick Facts**

| Location: Williamsburg, Va.                    |
|--|
| Founded:                                       |
| Enrollment:                                    |
| Colors: Green, Gold and Silver                 |
| President: Gene R. Nichol                      |
| Chancellor: Sandra Day O'Connor                |
| Athletics Director: Terry Driscoll             |
| Stadium: Walter J. Zable Stadium at Cary Field |
| Capacity:                                      |
| Surface: FieldTurf Pro                         |
| NCAA Affiliation: Division I FCS               |
| Conference: CAA Football Conference            |
| 2006 Record: 3-8 (1-7 A-10)                    |
| Ticket Information: (757) 221-3340             |
| Website:www.TribeAthletics.com                 |

## Minutemen Quick Facts

| Location:           | Amherst, Mass.                  |
|---------------------|---------------------------------|
| Founded:            |                                 |
| Enrollment:         |                                 |
| Colors:             |                                 |
| President:          | Dr. John Lombardi               |
| Athletics Director: | John McCutcheon                 |
| Stadium:            | . Warren McGuirk Alumni Stadium |
| Capacity:           |                                 |
| Surface:            | FieldTur1                       |
| NCAA Affiliation: . | Division I FCS                  |
| Conference:         | CAA Football (Northern)         |
| 2006 Record:        |                                 |
| Website:            | www.umassathletics.com          |
| SID:                | Jason Yellin                    |
| Office Phone:       | (413) 577-3061                  |
| Fmail               | ivellin@admin umass edu         |

# The state of the s

# The Tribe in 2007

| Overall:  | 4-3 At home: Away: On grass: On turf: At night: | 2 - 2<br>1 - 1<br>3 - 2   |
|---|---|---|
| By Month:   | CAA Football overall:                           | 1 - 1 1 - 1 0 - 1 3 - 1   |
| When oppor<br>When leadir<br>When trailin<br>When tied a<br>When leadir<br>When out-p<br>When out-g<br>When out-g<br>When leadir<br>When trailin<br>With an indi<br>With oppone<br>With oppone<br>When leadir | g first   | 4 - 2<br>3 - 0<br>1 - 3<br>0 - 0<br>3 - 0<br>1 - 0<br>3 - 3<br>1 - 2<br>2 - 1<br>2 - 2<br>1 - 0<br>3 - 3<br>3 - 1<br>2 - 2<br>3 - 3 |

# **Scouting 2007 Opponents This Week**

**DELAWARE** (6-1, 4-1), at Navy, 1 p.m.

Last Week: OPEN

VMI (2-5), at Coastal Carolina, 7 p.m.

Last Week: L, vs. Gardner-Webb, 36-22

LIBERTY (4-3), vs. Presbyterian, 1 p.m.

Last Week: W, at Charleston Southern, 50-10

VIRGINIA TECH (6-1), vs. BC, 7:45 p.m. (Thurs.)

Last Week: OPEN

TOWSON (3-5, 1-4), OPEN

Last Week: L, at Colgate, 27-17

VILLANOVA (4-3, 2-2), vs. Hofstra, 3:30 p.m.

Last Week: OPEN

MAINE (1-6, 0-4), at Northeastern, 2 p.m.

Last Week: L, at Stony Brook, 30-23 (OT)

MASSACHUSETTS (6-1, 4-0), at W&M, 1 p.m.

Last Week: W, vs. Northeastern, 24-7

HOFSTRA (6-1, 3-1), at Villanova, 3:30 p.m.

Last Week: L, vs. New Hampshire, 40-3

JAMES MADISON (6-1, 4-0), vs. Richmond, Noon

Last Week: OPEN

RICHMOND (5-2, 3-1), at James Madison, Noon

Last Week: W, vs. Rhode Island, 38-6

### Last Time Out

The 21-20 win at Maine snapped a three-game losing skid against the CAA's Northern Division. The College bounced back from a 14-point first-half deficit to score 21-straight points against the Black Bears. Once the offense gave the College the lead, the defense maintained it, as the young unit turned in a spirited effort in holding Maine to only two fourth-quarter field goals.

The Tribe's defensive unit yielded just two conversions on 10 Black Bear third down attempts. It was the team's second best effort on third downs this season with the top coming in the team's 63-16 win in Lexington when it limited VMI to just two conversions in 12 attempts.

The offense was able to establish its season high in time of possession, as it held the ball for 33:09. This number was bolstered significantly by the fourth quarter performance the unit put together, as the team ground 10:08 off the clock in the crucial period. Included in this was a game clinching, 10-play, 49-yard drive that featured nine rushes by senior tailback Tony Viola, two third-down conversions and three total first downs. The methodical march ran off the final 4:46 of the game clock to preserve the one-point win.

### Crowded

Saturday's game will be one of the many events the campus is providing as part of its Homecoming activities. A large crowd is expected. Last season's game on Homecoming weekend against Villanova drew 10,629, 87% of capacity. If this year's contest draws a five-figure crowd, it will mark the eighth time in the last 10 home games that W&M has gone over the 10,000 mark.

Of the Tribe's top 10 crowds since 1997, when the College readjusted its capacity figure for Zable from 15,000 to 13,279 – then reduced further to its current 12,259, six have occurred over the past two seasons.

Currently, the Tribe's average attendance of 10,354 over its first three home contests ranks second to last year's average of 10,645 since the 1997 season.

### **Hard Road**

Including Saturday's game against 6-1 UMass, the College's remaining four opponents have a combined record of 23-5. Each are currently ranked in the FCS'top-15 (No. 4 UMass, No. 6 James Madison, No. 14 Richmond and No. 15 Hofstra). Additionally, of the remaining opponent's five losses, three of those defeats were to FBS teams.

# The Last Time

One has to go back to the 2001 season to find the last time W&M has won the last five games of a regular season. That year, the season-ending surge propelled the squad to a share of the Atlantic 10 Title and an NCAA postseason bid.

That year, a dominant Homecoming performance over an 18th-ranked Maine squad set the stage for what turned out to be an exciting final three-game stretch. The 42-10 win vs. the Black Bears was the second of the five wins in the final stretch.

## **Big Start**

The 42 combined first quarter points Villanova and W&M scored was a school-record for the Laycock era. The previous record was 37, set in 1985 when Temple ran out to a 28-9 lead after the opening stanza.

The single quarter record for the Laycock era came in the 1988 season, when the College combined with Georgia to score 45 points in the second quarter. The Bulldogs accounted for 35 of those points in what became an eventual 59-24 win ever the Tribe.

The NCAA record for first quarter points is 49, set between Portland State and Delaware State in 1990. The record for points in any quarter is 50, set between Alabama State and Prairie View in 1991.

# Did You Know?

Coming into this season, in 11 total victories since the beginning of the 2005 season only one had come with the Tribe scoring fewer than 27 points, a 14-13 win at Liberty in 2006.

This season, the College has doubled that number in just seven games, as it has won 21-20 at Maine and 27-22 against Towson

Taking that one step further, the College has won and scored fewer than 27 points only four times in its last 34 victories, dating back to the 2002 season.

### **Wave That Flag**

W&M continues to be the least penalized team in the CAA, as the Tribe average of 40.1 penalty yards per game is the lowest in the league. W&M has been penalized a league-low 34 times in seven games.



### Offensive Notes

## **Quality Quarterback**

Junior quarterback Jake Phillips continued his standout play on what is shaping up to be an all-conference caliber season for the College. In helping the College to the victory over Maine, Phillips completed 23 of his 37 attempts for 255 vards and two scores.

The following are some bullet points, highlighting a few of his achievements to this point:

- The performance vs. Maine was his sixth 240-plus yard effort in seven games this season.
- He has now thrown for two, or more, touchdowns in six of seven games. The only game he didn't achieve the number was at Virginia Tech.
- Overall his total of 1,978 passing yards is the top figure in the CAA and is seventh nationally.
- His total of 14 touchdown passes is second in the league and ties him for 12th nationally.
- Phillips' average of 293.3 yards per game of total offense is second in the league and 11th nationally.
- He established the school's single game record for passing yards in the season's first contest, by throwing for 433 yards in the loss to Delaware.
- On the season, just 30 of his 125 completions have gone for less than 10 yards. Phillips' average of 15.82 yards per completion is the top figure among FCS quarterbacks who have connected on 65, or more, passes on the season and the third-highest figure among all quarterbacks ranked in the top 100 in total passing yards (the national leader is averaging 22.9 yards on just 63 completions).
- He reached the 1,000-yard mark in just three games, making him the quickest to the figure in school history. The previous record was four (done many times).

### Productive

With the pair of touchdown passes at Maine, Phillips has now accounted for 17 total touchdowns (14 passing and three rushing) on the season and his average of 14.57 points responsible for a contest ranks 15th nationally.

For his career, he has produced a total of 43 total scores (31 passing, 12 rushing) in just 24 appearances, an average of nearly two touchdowns (1.9) per appearance.

## Protective

Through seven games and 214 attempts, Phillips has thrown just four interceptions. The numbers are even more impressive when looking at games against fellow FCS competition, as three of his picks came at Virginia Tech. Against FCS teams, Phillips has yielded just one interception in 174 attempts with 14 touchdown passes.

# **Chart Climbing**

Phillips' 255-yard effort on Saturday evening moved his career total to 4,305 passing yards, the eighth highest figure in school history. He now rests 234 yards from passing Chris Garrity and his seventh place total of 4,536 yards set between 1979-81

Phillips' two touchdown tosses against the Black Bears moved his career total to 31, which vaulted him into the eighth position on the career listing, past Dan Darragh's 30, set between 1965-67.

Phillips' 280 yards of total offense in Orono moved his career total to 4,630 yards and past Bill Deery (4,589, 1972-74) into eighth place on the all-time listing.

He also ranks eighth and ninth in the school's pass completions (318) and passing attempts (547) all-time listings, respectively. (See complete listing on page 10)

### **Crystal Ball**

If Phillips were to maintain his current average of 282.6 passing yards per game, he would become just the fourth quarterback in school history to eclipse the 3,000-yard passing mark in a season. Only two Tribe quarterbacks, former All-Americans Mike Cook (1995-98) and Lang Campbell (2002-04), have accomplished the feat during an 11-game regular season. Campbell holds the school's 11-game standard, as he threw for 3,037 yards during the 2004 regular season, on his way to winning the Payton Award. Cook's 1998 total of 3,028 passing yards sits second on the school's 11-game record books. Phillips' current average would put him at 3,146 yards.

### Viola Valuable

Senior tailback Tony Viola got only his second touch of the game at Maine at the 11-minute mark of the fourth quarter. But he made the most of his opportunity, as he pounded out a 3-yard touchdown run which gave the College its first lead, 21-14. His next carry wouldn't come until 4:46 remained and the Tribe was clinging to a tenuous 21-20 lead. At this point, the staff had committed to the idea of pounding out the final minutes of the game going head-to-head with Maine's eight and nine-man fronts. The 6-1, 216-pound Viola was the obvious hammer for the heavy work that loomed and he responded to the challenge by carrying the ball eight times for 37 yards on what was a 10-play, 49-yard drive that resulted in three Tribe first downs and ran all of the remaining time off the clock to secure the victory for the College.

The call to fourth-quarter carries is nothing new to Viola this season as 161 of his 201 rushing yards have come in the fourth quarter of games. He is averaging 4.4 yards a carry in the fourth quarter over his 37 attempts. All three of his rushing touchdowns have come in the second half of contests, with two of the three being fourth-quarter scores.

Viola ended the game with 10 carries for 44 yards at Maine, 40 of which came in the fourth quarter and stood as his second largest fourth quarter effort on the year. His top performance came in an equally tense win over Liberty, in which Viola carried 13 times for 54 yards between the fourth quarter and both overtime periods. -*Continued on next page*-

# CAA FOOTBALL CONFERENCE



3-0

1-2 0-4

0-3 1-3

1-2 0-4

2-2

# 2007 CAA Football Standings

| <u>South</u>     | CAA | Overall | <u>H</u> | A   |
|------------------|-----|---------|----------|-----|
| James Madison    | 4-0 | 6-1     | 4-0      | 2-1 |
| Delaware         | 4-1 | 6-1     | 4-0      | 2-1 |
| Richmond         | 3-1 | 5-2     | 3-0      | 2-2 |
| Villanova        | 2-2 | 4-3     | 3-0      | 1-3 |
| William and Mary | 2-2 | 4-3     | 2-1      | 2-2 |
| Towson           | 1-4 | 3-5     | 2-2      | 1-3 |
|                  |     |         |          |     |
| <u>North</u>     | CAA | Overall | Н        | Α   |
| Massachusetts    | 4-0 | 6-1     | 4-0      | 2-1 |
| Hofstra          | 3-1 | 6-1     | 3-1      | 3-0 |

2-2

0-4

0-4

5-2

1-6

1-6

1-6

# Around CAA Football This Week

**New Hampshire** 

Northeastern

Rhode Island

Maine

| Saturday, Oct. 27                  | Time/TV       |
|------------------------------------|---------------|
| *Richmond at James Madison         | Noon/CSN      |
| *Rhode Island at New Hampshire     | Noon          |
| *Massachusetts at William and Mary | 1 p.m.        |
| *Maine at Northeastern             | 2 p.m.        |
| *Hofstra at Villanova              | 3:30 p.m./CN8 |
| Delaware at Navy                   | 1 p.m.        |
|                                    |               |

### Last Week's CAA Football Results

\*New Hampshire 40, Hofstra 3
\*Massachusetts 24, Northeastern 7
\*Richmond 38, Rhode Island 6
Stony Brook 30, Maine 23 (OT)
Colgate 27, Towson 17

# Oct. 13 CAA Football Results

\*William and Mary 21, Maine 20
\*James Madison 44, Rhode Island 27
\*Delaware 30, Northeastern 20
\*Massachusetts 32, Villanova 24 (4 0T)
\*Hofstra 20, Towson 3
Richmond 42, Stony Brook 0
New Hampshire 49, Iona 21

# Last Week's CAA Football Players of the Week

Offense: Ricky Santos, New Hampshire, QB Defense: Eric McBride, Richmond, LB Special Teams: Kareem Huggins, Hofstra, KR Rookie: Adam Abramowitz, Richmond, LB

# Oct. 15 CAA Football Players of the Week

Offense: Rodney Landers, JMU, QB Defense: Gian Villante, Hofstra, LB Special Teams: Derek Hatcher, Richmond, PR Rookie: **Cameron Dohse, W&M, WR** 



### **CAA Football in the National Polls**

Sports Network (Oct. 22)FCS Coaches (Oct. 22)Massachusetts (4)Massachusetts (4)James Madison (6)James Madison (6)New Hampshire (8)Delaware (8)Delaware (9)New Hampshire (9)Richmond (14)Richmond (14)Hofstra (15)Hofstra (15)

### Sports Network FCS Top 25 - Oct. 22 Poll

| Team (First Place Votes)   | Record | Last Week |
|----------------------------|--------|-----------|
| 1. Northern Iowa (56)      | 7-0    | 1         |
| 2. North Dakota State (47) | 7-0    | 2         |
| 3. Montana (11)            | 7-0    | 3         |
| 4. Massachusetts (4)       | 6-1    | 4         |
| 5. McNeese State (2)       | 7-0    | 6         |
| 6. James Madison           | 6-1    | 8         |
| 7. Southern Illinois       | 7-1    | 9         |
| 8. New Hampshire           | 5-2    | 11        |
| 9. Delaware                | 6-1    | 14        |
| 10. Appalachain State      | 5-2    | 5         |
| 11. Wofford                | 6-2    | 7         |
| 12. Delaware State         | 6-1    | 15        |
| <u>13. Yale</u>            | 6-0    | 16        |
| 14. Richmond               | 5-2    | 18        |
| 15. Hofstra                | 6-1    | 10        |
| <u>16. Elon</u>            | 5-2    | 24        |
| 17. Eastern Kentucky       | 6-2    | 21        |
| 18. Nicholls State         | 5-2    | 13        |
| 19. Montana State          | 5-2    | 20        |
| 20. Youngstown State       | 5-3    | 12        |
| 21. Grambling State        | 6-1    | 23        |
| 22. Georgia Southern       | 5-2    | NR        |
| 23. Norfolk State          | 6-1    | 25        |
| 24. Western Illinois       | 5-3    | 17        |
| 25. The Citadel            | 5-2    | NR        |

### Tribe Football Honor Roll

CAA Defensive Player of the Week Derek Cox - Oct. 1

<u>CAA Special Teams Player of the Week</u> Brian Pate - Sept. 17

CAA Rookie of the Week Cameron Dohse - Oct. 15

SME Network Weekly Stars Drew Atchison (TE) - Sept. 4, Sept. 18 Viola is currently second on the team in rushing yards, trailing redshirt freshman Courtland Marriner's total of 262 yards (on 59 attempts).

### Dohse's Debut Impressive

Redshirt freshman wide receiver Cameron Dohse continued what has been a break out season, as he established career highs in both receptions (7), receiving yards (123) and touchdowns (2) against Maine. The performance earned him the CAA's Rookie of the Week honors.

It was the second consecutive outing that Dohse breached the 100-yard receiving mark, as he set short-lived career highs in catches (6) and receiving yards (117) at Villanova on Oct. 6. Also included in his evening was a slick 24-yard touchdown grab.

Few could have predicted that the 6-0, 186-pound product of Centreville High (Clifton, Va.) would have much of an opportunity to make an impact coming into the season, as the College appeared to be loaded at the position. But, a preseason injury to one incumbent starter, senior Joe Nicholas, and then a season ending injury to another featured receiver (D.J. McAulay) in the team's first game provided an opportunity that Dohse grabbed with both hands.

Dohse is averaging an impressive 19.9 yards per catch over his 21 receptions on the season for a total of 417 yards and has a team-high five touchdown receptions. Amazingly, each of his scoring grabs has been over 20 yards (22, 24, 27, 31 and 33).

While Joe Nicholas' freshman school records for receptions (66) and receiving yards (799) seem to be slightly out of reach with just four games remaining, Dohse does have an outside chance of making a run at former Tribe great Dave Conklin's freshman record of nine touchdown receptions.

## Perspective

The last Tribe player to record back-to-back 100-yard receiving games was All-American wide receiver Dominique Thompson, who went for 118 and 185 yards in back to back games against Hampton and Delaware in the first and second rounds of the 2004 NCAA Playoffs.

Multiple-time All-American Rich Musinski was the last Tribe player to record three-straight 100-yard receiving games, as he put up four consecutive 100-yard efforts between the sixth and ninth games of the 2002 season.

### **Elliott Mack Also Enjoying Breakout Season**

While Dohse has been a steady presence in the receiving corps, speedy junior Elliott Mack has the ability to provide the spectacular for the Tribe's attack. He currently leads the Tribe in receiving yards (446) and his 24 catches and four touchdowns rank second.

On Oct. 6 at Villanova, Mack went over the 100-yard receiving mark, with a three-catch, 105-yard effort. His evening against the Wildcats was highlighted by an impressive 73-yard touchdown catch and run.

With the aforementioned injury to McAulay, Mack is now the team's most dangerous deep threat. He has turned in scoring plays of 73 and 61 yards already on the year, making him the first Tribe player since All-American Dominique Thompson (2004) to score on a pair of 60-plus yard touchdown plays in the same season.

### Steady Archer

Sophomore wide receiver R.J. Archer continues to make plays for the Tribe offense. Archer hauled in four receptions for 29 yards in the victory at Maine, one game after he brought down five receptions for 57 yards at Villanova. Archer has raised his season total to a team-high 25 catches for 305 yards. Archer extended his streak of consecutive games with at least one catch to 18, which accounts for every career appearance. He has caught at least two passes in 14-straight appearances, including three, or more, in the last four games. Against Towson, Archer recorded three receptions for 30 yards, and at Virginia Tech, Archer recorded three receptions as well for 39 yards.

After seeing action in all 11 games of the 2006 season as a wide receiver, Archer concentrated his entire spring, summer and the great majority of his fall camp work outs competing for the starting quarterback position. But, Archer stepped back into the starting line-up at receiver in the season opener due to injuries at the position and didn't miss a beat, contributing five receptions for 58 yards in the season opener.

## Elite Atchison

While tight end Drew Atchison's 6-7, 255-pound frame and good hands have attracted the attention of NFL scouts, the senior has also attracted the attention of opposing defenses. Over the last three games, Atchison has been limited to just four receptions for a total of 38 yards. At Maine, Atchison had two receptions for 14 yards, a week after being held to one catch for 21 yards at Villanova.

Atchison's imposing presence, and the resulting attention defenses give him, has opened up the field for the rest of the offense, especially the Tribe's receiving corps (see notes above).

Atchison could become only the second tight end in Laycock's 28-year tenure to lead the team in either receptions or receiving yards. Glenn Bodnar (1982-84) did both in 1984, establishing team position records for both single-season receptions (69) and receiving yards (757). The position record for single-season touchdowns is held by Mike Leach (1998-99), who had six touchdowns to go along with 58 catches for 653 yards in 1998.

Atchison has two 100-yard receiving games against Delaware (139) and Liberty (103). He contributed several big plays in the team's double overtime win vs. Liberty, but none bigger than his 15-yard, diving touchdown catch in the first overtime period. In fact, five of his six catches against the Flames were for 15-yards, or more. He also had one of the team's biggest offensive plays in the season opener with Delaware, as he brought down a 50-yard touchdown catch and run. His



139-yard effort stands as the best single-game performance for a Tribe tight end since Glenn Bodnar set the school's position record with a 183-yard performance vs. Colgate in 1983. Atchison's six-receptions against the Blue Hens are the most for a Tribe tight end since 1999, when current Denver Bronco, Mike Leach, had seven receptions for 64 yards in a 30-20 loss to James Madison.

Atchison has now caught a pass in 12 straight contests for the College. His last game without a reception came in the sixth game of last season at Liberty.

#### Tribo Tidhita

- Redshirt freshman wide out Eric Roberston made the most of his first opportunity at extending playing time, as he made five catches in the second half of the game at Villanova. The five grabs were the first of his career and were good for 56 yards.
- As a team, the College is average a very impressive 14.8 yards per reception over 144 total catches. Last year's squad averaged just 11.9 yards on 190 chances. Overall, the College has 14 touchdown receptions in just seven games, compared to last season's 11-game total of 16.

### **Defensive Notes**

## Strong Second Half Helps Tribe Win at Maine

The defensive effort in the second half played a huge role in the Tribe's 21-20 win at Maine on Oct. 13. Despite a tough first half, the defense buckled down in the second half and allowed only a pair of late Black Bear field goals to secure the victory. Taking into account Maine had first downs inside the Tribe 25-yard line on both field goal drives, the defensive stands were even more critical.

After W&M took the lead 21-14 in the fourth, Maine reached the red zone on its next possession and had a first down at the Tribe 16. A key sack by Adrian Tracy on third down though left the Black Bears with only a 32-yard field goal. On the Tribe's next possession, a fumbled punt snap gave it right back to Maine at the W&M 24-yard line. Maine managed only five yards on three plays, thanks in part to a key pass break-up by Derek Cox on second down, and again settled for a field goal, before the Tribe ran out the clock on offense.

W&M allowed only 132 total yards in the second half, and the Black Bears were just 1-for-5 on third down conversions after halftime. Also, only 51 of Maine's 125 yards passing came in the second half.

Maine was also denied on a fourth-down conversion attempt early in the third quarter, a stop that helped swing the momentum in the Tribe's favor. Facing a fourth-and-one at the W&M 11-yard line leading 14-7, Maine running back Jamal Fluellen was stacked up for no gain by linebackers Josh Rutter and Wes Steinman, resulting in a turnover on downs. W&M went on to tie the game on its ensuing possession.

# Defense Gets Two Fourth-Down Stops At Maine

Along with the big fourth quarter stop mentioned in the previous note, the defense also had a key fourth down stop in the first half at Maine. Already trailing 7-0, the Tribe was again faced with a daunting situation when Maine handed the ball off five-straight times to Fluellen and reached the W&M 34-yard line. Fluellen, who rushed for 197 yards in the game, had his number called one more time on fourth-and-one, but tackle Derek Toon and others greeted Fluellen in the backfield for a 2-yard loss and turnover on downs.

## Third Down Success A Winning Trend

Maine's lone successful third-down conversion in the second half matched its total from the first half, as the Black Bears were just 2-for-10 on third-down tries against the Tribe in the game. In the Tribe's four victories this season, opponents have converted 30.2% of their third-down attempts (16-for-53). Conversely, in the Tribe's three losses, opponents have had a 47.7% success rate on third downs (21-for-44). For the season, opponents have a 39.1 success rate on third down, which ranks sixth in the league.

# **Getting Better Late**

Discounting the Villanova game which got away from the Tribe early, the defense's strong second half in the win over Maine also continued another growing optimistic trend. Prior to Maine, in the victory over Towson on Sept. 29, the Tribe also turned in a strong second-half performance. After allowing points on three of Towson's first four possessions in the first half, W&M settled in and surrendered only six points over the final 30 minutes. In fact, after the Tigers took a 13-0 lead, the Tribe surrendered only 204 total yards the rest of the afternoon, 84 of which came on the final Towson touchdown drive early in the fourth quarter, forced three turnovers and allowed only two first-down conversions on 10 Towson attempts.

Going back to the Virginia Tech game on Sept. 22, the Hokies, Towson and Maine were a combined 4-for-20 on third down conversion attempts. Virginia Tech was 1-for-8. In those same three games, W&M has surrendered only 15 points in the second half.

### Pass Defense Leads the Conference

On the strength of holding Maine to 125 yards passing, W&M continued to lead the CAA in pass defense in this week's statistical report. The Tribe is allowing a league-low 169.4 yards passing per game. Opponents are averaging 6.6 yards per completion against the Tribe, a figure that is third-best in the league. In fact, after a solid effort at Maine for the young unit, the Tribe's ranking for total defense jumped to eighth in the league (389.6).

# **Tribe Record Watch** (Through 10/13)

| Ιοι       | icnaown keceptions          |    |
|-----------|-----------------------------|----|
| <u>1.</u> | Rich Musinski, 2000-03      | 31 |
| 2.        | Dave Conklin, 1996-99       | 27 |
| 3.        | Harry Mehre, 1985-88        | 26 |
| 4.        | Joe Nicholas, 2004-         | 20 |
|           | Mike Tomlin, 19991-94       | 20 |
| 6         | Chris Rosier, 1997-2000     | 19 |
| <u>7.</u> | Vito Ragazzo, 1948-50       | 18 |
| 8.        | Josh Whipple, 1994-96       | 17 |
| 9.        | Dominique Thompson, 2001-04 | 16 |
| 10.       | Kurt Wrigley, 1980-82       | 15 |
|           |                             |    |

## Receptions

| IICC | cptions                      |     |
|------|------------------------------|-----|
| 1.   | Rich Musinski, 2000-03       | 223 |
| 2.   | Dave Conklin, 1996-99        | 190 |
| 3.   | Jeff Sanders, 1981-84        | 175 |
| 4.   | Chris Rosier, 1997-00        | 174 |
| 5.   | Michael Clemons, 1983-86     | 172 |
| 6.   | Joe Nicholas, 2004           | 166 |
| 7.   | Harry Mehre, 1985-88         | 161 |
| 8.   | Glenn Bodnar, 1982-84        | 145 |
| 9.   | Kurt Wrigley, 1980-82        | 141 |
| 10.  | Terry Hammons, 1991, 1993-95 | 140 |
|      | Corey Ludwig, 1990-93        | 140 |
|      | Coley Ludwig, 1990-93        | 140 |

# **Receiving Yards**

| 1.  | Rich Musinski, 2000- 03       | 4168 |
|-----|-------------------------------|------|
| 2.  | Dave Conklin, 1996-99         | 3269 |
| 3.  | Chris Rosier, 1997-00         | 2884 |
| 4.  | Harry Mehre, 1985-88          | 2748 |
| 5.  | Jeff Sanders, 1981-84         | 2352 |
| 6.  | Corey Ludwig, 1990-93         | 2349 |
| 7.  | Joe Nicholas, 2004-           | 2278 |
| 8.  | Terry Hammons, 1991, 1993-95  | 2134 |
| 9.  | Dominique Thompson, 2001-2004 | 2123 |
| 10. | Mike Tomlin, 1991-94          | 2054 |

# **Career 100-Yard Receiving Games**

Josh Whipple, 1992-1996

| 1. | Rich Musinski, 1999-2003 | 21 |
|----|--------------------------|----|
| 2. | David Conklin, 1995-1999 | 12 |
| 3. | Chris Rosier, 1996-2000  | 8  |
|    | Mark Compher, 1987-1990  | 8  |
| 5. | Joe Nicholas, 2004-      | 7  |



| <b>Tribe Record Watch</b> (Through 10/1             | 13)        |
|---|------------|
| Passing Yards                                       |            |
| 1. Dave Corley, Jr., 1999-02                        | 9805       |
| 2. Stan Yagiello, 1981-85                           | 8249       |
| s. Mike Cook, 1995-98                               | 7295       |
| l. Chris Hakel, 1988-91                             | 7025       |
| . Lang Campbell, 2001-2004                          | 6494       |
| . Shawn Knight, 1991-94                             | 5705       |
| . Chris Garrity, 1979-81                            | 4536       |
| 3. Jake Phillips, 2005-                             | 4305       |
| ). Tom Rozantz, 1975-78                             | 4019       |
| 0. Dan Darragh, 1965-67                             | 3361       |
| otal Offense  |            |
| . Dave Corley, Jr., 1999-02                         | 10948      |
| . Stan Yagiello, 1981-85                            | 8168       |
| . Mike Cook, 1995-98                                | 7245       |
| Lang Campbell, 2001-2004                            | 7149       |
| . Chris Hakel, 1988-91                              | 7058       |
| Shawn Knight, 1991-94                               | 6408       |
| . Tom Rozantz, 1975-78                              | 5385       |
| . Jake Phillips, 2005-                              | 4630       |
| . Bill Deery, 1972-74                               | 4589       |
| 0. Chris Garrity, 1979-81                           | 4320       |
| Passing Attempts                                    |            |
| . Stan Yagiello, 1981-85                            | 1246       |
| . Dave Corley, Jr., 1999-02                         | 1168       |
| Chris Garrity, 1979-81                              | 913        |
| . Mike Cook, 1995-98                                | 872        |
| Chris Hakel, 1988-91                                | 869        |
| . Lang Campbell, 2001-2004                          | 763        |
| . Tom Rozantz, 1975-78                              | 696        |
| . Shawn Knight, 1991-94                             | 580        |
|   | 547        |
| . Jake Phillips, 2005-<br>O. Dan Darragh, 1965-67   | 535        |
|   |            |
| Pass Completions<br>I. Stan Yagiello, 1981-85       | 737        |
| 2. Dave Corley, Jr., 1999-02                        | 676        |
| B. Mike Cook, 1995-98                               | 540        |
| . Chris Hakel, 1988-91                              | 523        |
| 5. Lang Campbell, 2001-2004                         | 495        |
| 5. Chris Garrity, 1979-81                           | 407        |
| •   | 380        |
|   | 318        |
| 3. Jake Phillips, 2005-                             |            |
| 0. Tom Rozantz, 1975-78<br>10. Dave Murphy, 1980-83 | 315<br>288 |
|   | #          |
| Touchdown Passes  1. Dave Corley, Jr., 1999-02      | 73         |
| 2. Mike Cook, 1995-98                               | 62         |
|   |            |
| Lang Campbell, 2001-04                              | 54         |
| Stan Yagiello, 1982-85                              | 51         |
| 5. Shawn Knight, 1991-94                            | 46         |
| 6. Chris Hakel, 1988-91                             | 43         |
| . Buddy Lex, 1946-49                                | 36         |
| 3. Jake Phillips, 2005-                             | 31         |
| 9. Dan Darragh, 1965-67                             | 30         |
| 10. Chris Garrity, 1979-81                          | 27         |
|   |            |

### Youth Movement on Defense

A look at the Tribe's roster reveals only three seniors on the defensive side of the ball, while a glance at the two deep shows nine redshirt or true freshmen and an additional eight redshirt or true sophomores. This season, seven defensive players have made their first career start, including most recently true freshman tackle Michael Stover who started at Maine. An additional 10 players have seen the playing field for the first time this season. Six sophomores have started, and the 10 players to see their first collegiate snaps this season are redshirt freshmen Evan Francks (LB), Michael Alvarado (DB), Bryan Jean-Pierre (DL), Derek Toon (DL), Carl Watts (DL), Nick Dewispelaere (LB), Wes Steinman (LB) and Ben Cottingham (DB) and true freshmen Terrell Wells (DB) and Stover.

## **Tribe Among CAA Statistical Leaders**

Sophomore strong safety David Caldwell is sixth in tackles per game in this week's CAA stats report, averaging 9.3 stops per game. On the strength of his nine-tackle effort against Towson, Caldwell leads the team and has the league's top mark for an underclassmen with 65 total tackles. Junior linebacker Josh Rutter was also in the top 15, ranking 13th with an average of 8.3 tackles per game. Classmate Michael Pigram (7.4) was 19th and sophomore Robert Livingston wasn't far behind, ranking 21st with 7.3 tackles per game. With three interceptions, Derek Cox is tied for the league lead in both total interceptions and passes defended.

# **Caldwell Leads Tribe In Tackles**

Sophomore strong safety David Caldwell is building a case for postseason honors, turning in another strong performance in the win over Maine. Caldwell shared the team lead against the Black Bears with nine total tackles.

This season, Caldwell leads the Tribe with 65 tackles, including a team-best 35 unassisted stops. He has 4.5 stops behind the line of scrimmage, one forced fumble and an interception.

He recorded a career-high 15 total tackles, including 1.5 for loss, earlier this season in the win at VMI, surpassing his previous career mark of 10 set last year against Richmond. Caldwell's 15 stops were the highest single-game tackle total since former safety James Miller ('06) recorded 16 at Villanova in 2005. Caldwell also forced a fumble against the Keydets and broke up a pass.

### Tracy Gets Back on Track

Sophomore defensive end Adrian Tracy continued his recent strong play with a seven-tackle effort in the win at Maine. Included in the performance was Tracy's second solo quarterback sack of the season, a key play in the fourth quarter that came on a third down situation. For his effort, Tracy was named the coaching staff's defensive player of the week.

Tracy turned in an impressive effort at Virginia Tech on Sept. 22, collecting a game and season-high 3.0 tackles for loss and finishing with six total tackles in all, including five unassisted stops. He continued the resurgence the following week against Towson with six unassisted tackles, including a solo TFL, and then led team in tackles at Villanova on Oct. 6 with nine total stops. Tracy, who led the Tribe and all league rookies in 2006 in tackles for loss (15.5) and quarterback sacks (6.0), grabbed his first passer sack of the season against the Hokies and brought his TFL total to 6.5 against Maine.

### Cox's Performance Gains League Award

Junior Derek Cox was named the CAA Defensive Player of the Week for his effort in the Tribe's win over Towson, becoming the first Tribe player to earn the award since Stephen Cason (2001-05) in 2005. Cox recorded a pair of interceptions against the Tigers, becoming the first Tribe defender to accomplish the feat since 2005 and added an additional three pass break-ups.

With opponent's offensives often directing their attack away from Cox, the junior was putting together a solid, but rather quiet season, up until the Towson game. Since then, Cox was credited with four solo stops at Villanova and followed with a game-high eight unassisted tackles in the victory at Maine. Though he wasn't credited with a pass break-up, Cox had a hand in forcing a key incompletion in the fourth quarter that helped hold the Black Bears to a field goal. Cox leads the CAA in total interceptions with three and is also tied for the league lead in passes defended per game (1.14).

## **Rutter Continues Solid Play**

Junior linebacker Josh Rutter has been a key leader and consistent contributor for the young Tribe defense this season, ranking among the team leaders in nearly every statistical category. His return to form this season, after missing eight games in 2006 due to a knee injury, has been a welcome boost. Rutter shared the team lead with nine total tackles in the victory at Maine and broke up a pass. He is second on the squad with 57 stops and has four pass break-ups, one sack and two fumble recoveries.

Rutter led all league rookies as a redshirt freshman in 2005 with 109 total tackles and tallied 6.5 tackles for loss that season. He has seven career double-digit tackle games, including two this season. After missing the final eight games of 2006, Rutter came back strong this fall with 11 total tackles in the season opener against Delaware. At Virginia Tech, Rutter accomplished a first, recording a quarterback sack against the Hokies. It was one of a season-high four sacks for the Tribe. In the win over Liberty, Rutter recorded 15 stops, one shy of his career-mark set in 2005 against Marshall.

Rutter is averaging 8.3 tackles per game, which is 13th in the CAA. He also is second in the league with two fumble recoveries.

### **Defensive Quick Hits**

- True freshman Michael Stover made his first career start at defensive tackle at Maine and recorded four total tackles.
- Stover is the seventh defensive player to make his first career star this season.
- Redshirt freshman tackle Derek Toon recorded a career-high four total tackles at Maine, including an unassisted TFL.
- Sophomore Fred Johnson was credited with a season-high four total tackles, including two solos, at Maine.

# Head Coach Jimmye Laycock



# **William and Mary Head Coach Jimmye Laycock**

28th Season

Career Record: 182-130-2 (.583)

Comments From Monday's CAA Football Coaches Conference Call:

 You've bounced back well from a couple of tough losses this season, winning two in a row after Delaware and then beating Maine after the loss to Villanova.
 How good of a job is this team doing, especially considering their youth and being resilient this season?

JL: Well, I think I see it where they come back and don't hang their heads. They practice well, and they're attentive and that's all you can ask for. You try to make corrections.

Sometimes, games get away from you. But, we're getting better in some areas, and I hope we continue that.

# • You've been around this league a long time, looking at a schedule now where you close out the season with four nationally ranked teams, how tough is this schedule coming down the stretch?

JL: It's a very strong league from top to bottom and you're going to have people competing for national rankings and playoffs, a lot of teams will be competing for the league championship. We're going to be facing good teams every week and a great team this week in UMass.

# • With the bye week, did you get some guys healthy?

JL: Well, hopefully a lot of guys got themselves back healthy. I know we got rid of some shoulder injuries, some sore knees, things that had been bothering a few guys. With [defensive tackle] Sean Lissemore, I don't know whether or not we'll have him back this week. We'll have to see how practice goes. I think having an open day this late in the season, you can approach it in different ways, and we approached it with the idea we've got to work hard to get better and then give them some days off to see if they can heal up a bit. We'll practice tonight and see how they are.

# • How helpful is it to come off a bye week going into a match up like this?

JL: I'll tell you in about a week. This is a tough one, whether you're coming off a bye week or a win or whatever. It doesn't change that this is a very good team we're facing. A team that we had a lot of trouble with up there last year, and they've been playing very well. They're very physical, very talented, very well coached. None of that changes. Again, we hope we're getting better, we hope we've improved, and then we hope we get a little spring back in our step at this stage in the season and we'll go from there.

### • Can you talk about some of [UMass]' guys. Does their defense concern you?

JL: Their whole defense concerns me. The way they play, coach Brown does a great job with their defense so far as mixing it up and giving you so many different looks. David Burns, the defensive end, he's quick and he can play. He's a good player. They've got a lot of good players. Miles in the secondary is quick around the football, makes a lot of plays. You could just name them all really. I'm really impressed with the intensity of which they play.

# • How has defensive coordinator Bob Shoop changed the way you guys are approaching defense?

JL: I think he's put his mark on it so far as game wise and being solid about it and how we do things. I think he's done a very good job.

# • On the subject of the bye week, practice-wise was it moving around, was it scrimmaging?

JL: We had a good week, Tuesday, Wednesday, and Thursday. We didn't scrimmage, but we went pretty hard. We really took the approach of backing off and working with ourselves, meaning not so much game planning, as going back and checking technique and fundamentals and that's what we really worked on. Thursday, we had a nice rain storm during practice which gave us the chance to work on a wet ball which we haven't had at all this year, so we practiced pretty good in the rain on Thursday which we hadn't done so that helped us I hope.

# UMass quarterback Liam Coen has been banged up a little bit lately, is there a way to prepare to play against him and then [back-up] Scott Woodward, or do you just prepare for one quarterback?

JL: We just try to play and then adjust as the game goes on. Their scheme is very solid and with Coen in there he runs the show very very well. He knows how to move the ball around to the open receivers, he gets good protection and they have such a good running game too. The offensive line is solid. There's a reason why they're one of the top teams in the nation. They're very solid. They're very good.

## The Lavcock File

Hometown: Hamilton, VA

Alma Mater: William and Mary (1970) Graduate Degree: Clemson (1972)

10. Pete Richardson (Southern, 19)

# **Winningest Active NCAA FCS Coaches**

(By Victories - Through 10/20/07) 1. Mike Kelly (Dayton, 26 seasons) 242 2. Bob Ford (Albany, 38) 221 3. Joe Taylor (Hampton, 24) 195 4. Al Bagnoli (Penn, 25) 192 5. Jerry Moore (Appalachian State, 25) 186 6. Walt Hameline (Wagner, 26) 184 7. Jimmye Laycock (W&M, 27) 182 Rob Ash (Drake, 27) 181 9. Andy Talley (Villanova, 27) 179

## Division I Coaches Most Years at Current Schools

162

| 1. Joe Paterno (Penn State, 1966-2006)     | 42 |
|--|----|
| 2. Bob Ford (Albany, 1973-2006)            | 35 |
| 3. Bobby Bowden (Florida State, 1976-2006) | 32 |
| 4. Jimmve Lavcock (W&M, 1980-2006)         | 28 |

# Career CAA Football Coaching Victories

| 1. | Bill Bowes (UNH, 1972-98)            | 97 |
|----|--------------------------------------|----|
| 2. | Andy Talley* (VU, 1985- )            | 90 |
| 3. | "Tubby" Raymond (UD, 1966-01)        | 89 |
| 4. | Jimmye Laycock* (W&M, 1993-)         | 71 |
| 5. | Jim Reid (UMass, 1986-91, UR, 95-03) | 61 |

# Laycock in the NCAA Playoffs

| <u>Year</u> | Round         | Opponent, Result             |
|-------------|---------------|------------------------------|
| 1986        | First Round   | Delaware, 17-51 (L)          |
| 1989        | First Round   | Furman, 10-24 (L)            |
| 1990        | First Round   | Massachusetts, 38-0 (W)      |
|             | Quarterfinals | Central Florida, 38-52 (L)   |
| 1993        | First Round   | McNeese State, 28-34 (L)     |
| 1996        | First Round   | Jackson State, 45-6 (W)      |
|             | Quarterfinals | Northern Iowa, 35-38 (L)     |
| 2001        | First Round   | Appalachian State, 27-40 (L) |
| 2004        | First Round   | Hampton, 42-35 (W)           |
|             | Quarterfinals | Delaware, 44-38, 2 OT (W)    |
|             | Semifinals    | James Madison, 34-48 (L)     |

### Laycock vs. CAA Football

| <u>Team</u>    | W  | L  | <u> </u> |  |
|----------------|----|----|----------|--|
| Delaware       | 11 | 17 | 0        |  |
| <u>Hofstra</u> | 2  | 2  | 0        |  |
| James Madison  | 12 | 15 | 0        |  |
| Maine          | 6  | 2  | 0        |  |
| Massachusetts  | 4  | 6  | 0        |  |
| New Hampshire  | 9  | 2  | 0        |  |
| Northeastern   | 10 | 2  | 0        |  |
| Rhode Island   | 9  | 2  | 0        |  |
| Richmond       | 19 | 8  | 0        |  |
| Towson         | 5  | 0  | 0        |  |
| Villanova      | 9  | 8  | 1        |  |
|                |    |    |          |  |

# In the Spotlight

# Matt Otey, Senior, Fullback

• Where are you from?

Hershey, PA

· Have you ever worked at the chocolate factory or had anything to do with it?

No. But, you get your fair share of it just living in the town of Hershey. When they say the town smells like chocolate, they're not kidding. We're out there doing two-a-days in the summer for high school football and the smell overwhelms the town when they're making the chocolate.

• Obviously with such a landmark in your hometown, you never have to explain where you're from, right?

Well, I have a little bit of a problem, because I was only in Hershey for three years. My dad works for Norfolk Southern Railroad and we moved around a lot. I was actually born right down the road here in Norfolk. Then, I spent anywhere from four to five years in various places. I started in Norfolk then went to Bluefield, Va. to Forrest, Va. right outside of Lynchburg, and then from there to Salem, Va. right outside of Roanoke. I was there for four to five years, and then from there to Hershey for my last three years of high school.

### That covers a lot of ground ...

Yeah, I have a lot of connections in a lot of different places. All my family is from the Roanoke area and my grandparents still live there, my mom and dad went to high school there. Holidays, thanksgiving and Christmas, that's where you'll find us.

### • Did you do any non-sports related activities in high school?

I was involved in a lot of different things. The kind of stuff you get drawn into just being in high school. I was involved with different programs like FCA, German National Honor Society, and there were a lot of community activities that we did through the football program.

### • What was one that stood out in your mind?

My father was the rec league football coach in Hershey and myself and some guys on the team would help coach and run camps for the kids in high school over the summers. Just being able to work with the younger kids brought back memories of my being in that stage of my life. I really enjoyed that opportunity.

### • Do you think coaching might be in your future?

Definitely. I love football so much that I know once I'm done here it won't just leave. My dad had such a great impact on me, coaching me all the way through rec league. I don't know if I work with coaching professionally, but at some level I'd love to be able to work with young kids.

· What's your major?

Kinesiology. I am getting a Bachelors of Science in Kinesiology and hoping to turn that into a doctorate of physical therapy. I am applying to programs right now.

• Where did your interest in the profession begin?

I got introduced to it through a high school football coach in Hershey. A guy named Luke Dreier, he owned his own physical therapy business. He really turned me on to the profession and really sparked my interest in it.

### • Unfortunately in your time here you've had a couple of reasons to have a first hand introduction to it.

Yeah, starting all the way from freshman year of high school, the first injury I remember was snapping my hamstring doing the triple jump in the regional finals. I started doing some physical therapy then, very next year I moved to Hershey and snapped my other hamstring. They never were the same; I did a lot of physical therapy with them in Hershey. And that really got it started for me. Once I got here, I've had injuries with ankles, ribs, and just some other common things that come with playing football. You really gain a great appreciation for the athletic trainers and therapists that are there to help you get back to where you want to be and to bring you back to the type of player you were before the injury. There is a very mental and emotional aspect to rehab; if you don't have good people working with you it makes your rehabilitation process that much harder. Which made it very important to me to have good people around and I value that a lot and I'd like to be able to bring that other athletes in a similar situation.

### You feel like you'll have a perspective on the business going into it?

Absolutely. I have a really good perspective, just from personal experience. Being around it and seeing things that I felt were done well and things I didn't think were done well. Just being an athlete and being a patient, you learn a lot. I think the experience will really help me coming in from the provider's point of view.

• As a redshirt freshman in 2004 you made an impact on one of the College's greatest teams. Tracking your career from there, you have been in and out of the lineup fairly regularly, basically due to injuries. Well, it's a lot to do with injuries and some to do with our personnel. As a program, you want to put your best 11 on the field all the time. In my redshirt freshman year I had the chance to get out there and help. We had a great tailback in John Smith and of course we had Lang Campbell who was obviously the captain of that offense and to be able to get out there and do my small part to help the team was great. Then when you mix in guys like Adam Bratton and Matt Trinkle, who were great tight ends, you can't not have those guys on the field. We also had good wide receivers, so I kind of got bumped back a little bit. I still got my chance to get in there and make an impact with what I do well, which is lead blocking. It definitely took some patience because as a competitor and an athlete you want to be out there as much as possible, not only for yourself but for your team. It definitely takes a lot of patience and self-discipline to be able to bide your time and just wait for your opportunities. Injuries, of course, make that even harder. Knowing what you feel like you're capable of and then not being

# able to come through on the other end because of physical things that are holding you back. • Walk us through some of the injuries you've had here.

I've had a pair of high ankle sprains, sprained a ligament in my knee and broke two ribs last season. That kept me out for five games. It's just been a variety of things that have added up. I've been lucky in the fact that I've never had a real serious surgery. I've been lucky in that regard that I've never lost a whole season, but it's been a lot of little things that have kind of just slowed me down and never really let me go full speed.

## · You're at full speed right now. How important do you think it is to your class, and this program, to come together for these last four games and finish strong?

It's definitely very important for us. Especially when we had the really good season in 2004, then 2005 and 2006 were not up to our expectations. We felt like we were better teams than what our records were showing. The one thing you learn from day one in football is that having fun is really important, but what people are going to judge you on is what happens in that win-loss column. Although we had a great group of guys in the past two seasons, people aren't remembering that, they're remembering 3-8 and 5-6. We want to make it, especially as a senior class, so that we can sit there and say not only do we have a great group of guys that worked their tails off to be a good football team but we can show it in the win-loss column as well. Right now, we're 4-3. We could end up being 4-7 or we could be 8-3. That's a huge difference in the legacy you leave behind. It's going to take a lot of hard work and focus for each game, we take it one at a time and just put everything we have into every single week. You get a much better perspective when you're a fifth year. Because you know those four games are the last four games of your life. You're not going to have anything left after that. If it means anything to you, which I think it means a lot to everyone in this fifth-year class, we're going to give everything we've got and put everything into it.

# $\bullet Do you think there's something about the makeup of this team that we're able to rebound from some disappointments to come together? \\$

I think it's the team attitude of just knowing that we have good players. We have guys that work hard and knowing that has just put us in the mindset that we're not going to accept less than our best. And if we sit there and we have a bad game, say the offense has a bad game and the defense plays great, the defense expects us to pick it up and vice versa. We feel a certain responsibility to each other. Fighting for the man next to you knowing that when that guy is out there playing great, really working his tail off, and I have a responsibility to live up to my end of the deal which is to be out there playing my butt of and working hard, too.

## • Does the fact this weekend's game vs. UMass is Homecoming add anything extra?

Definitely ... I wouldn't want to say there is any added pressure, but motivation would be the word. Being here five years, all the guys you've played with before are gone, and they're the ones in the stands sitting there watching you on the field seeing what you're doing. And they'll remember how it was when they were there with you and now they want to see how it is when they're not there. It's definitely motivation to go out and be like 'Hey, we're holding this down even though you're not here any more. You showed us the way, now we're here showing these guys the way.' And it's just the circular pattern of being there and then leaving. I mean next year I'll be coming back and seeing how the guys are doing. Its one of those things you want to make those guys you played with proud and be proud to be apart of Tribe tradition and Tribe football.

### • What do you think is going to be the first thing that goes through you mind when you senior season is finished?

That's tough. It's probably going to be surreal for me. I don't think it'll sink in until the next football season rolls around or until spring ball rolls around and I'm not the one out there. I've been playing football since I was in first grade. It's always been there. There were plenty of times where I was like, 'Man I don't know if I can do this, I don't know if I can keep it up.' The one thing that kept bringing me back was that I can't imagine going through a year without having football in my life. Playing football and being out there with the guys and just doing it... its going to be tough. At the same time, that's the reason you go out there and do it. If it wasn't going to end at some point then it probably wouldn't be as meaningful to you.

## • What's one thing about you that people might not know?

I'm big into music. I play guitar, and I play piano. In middle school, I was in the band, I played trumpet and baritone. I sang in a church choir and I enjoy that aspect of life probably because it is very different from football. Football is very physical and very aggressive, and music is more about being able to express yourself through a totally different medium. I think music sometimes is a whole lot harder for me than football, but once you learn to play a song to be able to write lyrics to a song and to be able to do something and have someone, without saying a word, being able to relate to what that guy was feeling or thinking. I think that's a tremendous thing. I'm always learning and trying to get better.

· Have you written your own stuff?

Yeah I've written a couple of my own things. I'm very self critical in that area though.





# Tribe Alphabetical Roster

| No.            | Name                                  | Pos.      | Elg.               | Ht.          | Wt.        | Hometown                           | High/Prep School                   | Roster By Position   |
|----------------|---------------------------------------|-----------|--------------------|--------------|------------|------------------------------------|------------------------------------|--|
| 41             | Alexander, Sheldon                    | LB        | So. (R)            | 6-1          | 217        | Gordonsville, Va.                  | Woodberry Forest                   |  |
| 65             | Allison, Kyle                         | DL        | Fr. (R)            | 6-2          | 297        | Burke, Va.                         | Lake Braddock Secondary            | Quarterbacks (6)   |
| 26             | Alvarado, Michael                     | DB        | Fr. (R)            | 6-0          | 198        | Gaithersburg, Md.                  | Gaithersburg                       | 16 Archer, R.J. So. 6-2 222                                  |
| 16             | Archer, R.J.                          | QB        | So. (R)            | 6-2          | 222        | Earlysville, Va.                   | Albemarle                          | 7 Callahan, Mike RF 5-11 195                                 |
| 86             | Atchison, Andrew                      | TE        | Sr.                | 6-7          | 250        | Charlottesville, Va.               | Albemarle                          | 19 Mangas, D.J. Fr. 6-1 185                                  |
| 31             | Boykin, Obie                          | WR        | Jr. (R)            | 6-3          | 212        | Williamsburg, Va.                  | Surry County                       | 11 Phillips, Jake Jr. 6-3 219                                |
| 90<br>6        | Brooks, Sean<br>Caldwell, David       | DL<br>DB  | Jr. (R)<br>So.     | 6-4<br>5-11  | 220<br>205 | Poquoson, Va.<br>Montclair, N.J.   | Poquoson<br>Lawrenceville School   | 10 Potts, Michael Sr. 6-4 226                                |
| 7              | Callahan, Mike                        | QB        | 50.<br>Fr. (R)     | 5-11<br>5-11 | 205<br>195 | Mountville, Pa.                    | Hempfield                          | 18 Schmand, Terrance Fr. 6-3 205                             |
| 67             | Cochran, Brent                        | OL        | Sr. (R)            | 6-5          | 306        | Reston, Va.                        | South Lakes                        |  |
| 88             | Conyers, Terreon                      | WR        | Fr. (R)            | 5-11         | 173        | Norfolk, Va.                       | Booker T. Washington               | Tailbacks (7)  |
| 24             | Cottingham, Ben                       | DB        | Fr. (R)            | 5-9          | 162        | Abingdon, Md.                      | Edgewood                           | 8 Holmes, DeBrian Jr. 5-9 190                                |
| 37             | Cox, Derek                            | DB        | Jr. (R)            | 6-1          | 193        | Greenville, N.C.                   | J.H. Rose                          | 25 Marriner, Courtland RF 5-9 181                            |
| 32             | Degnan, Dustin                        | FB        | Fr.                | 6-0          | 235        | Earlysville, Va.                   | Albemarle                          | 30 Nickerson, Matt So. 5-9 191                               |
| 54             | Dewispelaere, Nick                    | LB        | Fr. (R)            | 6-0          | 215        | Virginia Beach, Va.                | Floyd Kellam                       | 38 Riggins, Terrence Fr. 6-1 215                             |
| 3              | Dill, Marshall                        | WR        | Fr. (R)            | 5-10         | 186        | Woodbridge, Va.                    | C.D. Hylton                        | 33 Schonder, Thomas RF 5-11 186                              |
| 81             | Dohse, Cameron                        | WR        | Fr. (R)            | 6-0          | 186        | Clifton, Va.                       | Centreville                        | 5 Viola, Tony Sr. 6-1 216                                    |
| 57             | Donker, Dan                           | 0L        | Fr.                | 6-3          | 285        | Gibbsboro, N.J.                    | Eastern                            | 28 Woolfolk, Ryan Fr. 5-11 185                               |
| 36             | Downey, Nick                          | DB        | Fr.                | 5-10         | 175        | Lancaster, Pa.                     | Lancaster Catholic                 |  |
| <u>34a</u>     | Dwyer, Ryan                           | RB        | Fr.                | 5-10         | 180        | West Long Branch, N.J.             | Shore Regional                     | Fullbacks (4)  |
| 45             | Falbo, Graham                         | FB        | Sr. (R)            | 6-0          | 235        | Centreville, Va.                   | Westfield                          | 32 Degnan, Dustin Fr. 6-0 235                                |
| 13             | Francks, Evan                         | LB        | Fr. (R)            | 5-11         | 210        | Medford, N.J.                      | Shawnee                            | 45 Falbo, Graham Sr. 6-0 235                                 |
| 79             | Grant, Michael                        | 0L        | Jr. (R)            | 6-5          | 300        | Wrightstown, N.J.                  | Notre Dame                         | 43 Hobson, Jimmy RF 5-11 218                                 |
| 55             | Hally, Zach                           | DE        | Fr.                | 6-3          | 235        | Herndon, Va.                       | Chantilly                          | 46 Otey, Matt Sr. 5-11 231                                   |
| 9              | Harris, Max                           | DB        | So. (D)            | 5-10         | 189        | Marietta, Ga.                      | Sprayberry                         |  |
| 95             | Herbert, C.J.                         | DL        | So. (R)            | 6-3          | 262        | Germantown, Md.                    | Northwest                          | Tight Ends (4)   |
| 91<br>15       | Hidalgo-Nice, Mitchell<br>Hill, Chase | DL<br>WR  | Fr.<br>Fr. (R)     | 6-2<br>6-2   | 215<br>195 | Banks, Ore.<br>Virginia Beach, Va. | Banks<br>Princess Anne             | 86 Atchison, Drew Sr. 6-7 250                                |
| 63             | Hill, Keith                           | OL.       | Fr. (R)            | 6-4          | 312        | Hamilton Square, N.J.              | Lawrenceville School               | 83 Hissong, Gareth RF 6-3 255                                |
| 83             | Hissong, Gareth                       | TE        | Fr. (R)            | 6-3          | 255        | Hanover, Pa.                       | Delone Catholic                    | 82 Muro, Evan Jr. 6-6 242                                    |
| 53             | Hiteshew, Luke                        | OL.       | Jr. (R)            | 6-1          | 290        | Baltimore, Md.                     | Mount St. Joseph                   | 98 Varno, Rob So. 6-5 218                                    |
| 43             | Hobson, Jimmy                         | FB        | Fr. (R)            | 5-11         | 218        | Cincinnati, Ohio                   | St. Xavier                         |  |
| 8              | Holmes, DeBrian                       | RB        | Jr. (R)            | 5-9          | 190        | Fort Eustis, Va.                   | Woodside                           | Wide Receivers (9)   |
| 14             | Honbarrier, Will                      | QB        | Fr.                | 6-2          | 185        | Bedford, Va.                       | Jefferson Forest                   | 31 Boykin, Obie Jr. 6-3 212                                  |
| 35             | Horvath, Ryan                         | ĹB        | Sr. (R)            | 6-1          | 225        | Midlothian, Va.                    | Midlothian                         | 88 Conyers, Terreon RF 5-11 173                              |
| 22             | Houff, David                          | DB        | Jr. (R)            | 6-1          | 200        | Blacksburg, Va.                    | Blacksburg                         | 3 Dill, Marshall RF 5-10 186                                 |
| 52             | Hyde, Marcus                          | LB        | Fr.                | 6-3          | 225        | Manassas, Va.                      | Osbourn                            | 81 Dohse, Cameron RF 6-0 186                                 |
| 58             | Jean-Pierre, Bryan                    | DL        | Fr. (R)            | 6-3          | 245        | Doralville, Ga.                    | Dunwoody                           | 15 Hill, Chase RF 6-2 195                                    |
| 85             | Jessee, Cory                          | TE        | Fr.                | 6-3          | 210        | Warm Springs, Va.                  | Bath County                        | 2 Mack, Elliott Jr. 6-0 200                                  |
| 42             | Johnson, Fred                         | DB        | So. (R)            | 6-1          | 195        | Richmond, Va.                      | St. Christopher's                  | 4 McAulay, D.J. So. 5-11 189                                 |
| 92             | Jones, Ryan                           | DL        | Sr. (R)            | 6-3          | 258        | Blacksburg, Va.                    | Blacksburg                         | 27 Nicholas, Joe Jr. 6-3 215                                 |
| 51             | Kelley, Tim                           | 0L        | Sr.                | 6-2          | 300        | Pataskala, Ohio                    | Watkins Memorial/Air Force         | 89 Robertson, Eric RF 6-2 190                                |
| 93             | Lissemore, Sean                       | DL        | So. (R)            | 6-4          | 271        | Dumont, N.J.                       | Dumont<br>The Harry Cale and AMANA | 066 - 1 - 1 - (17)   |
| 17             | Livingston, Robert                    | DB<br>WR  | So. (R)<br>Jr. (R) | 6-3<br>6-0   | 220<br>200 | Hendersonville, N.C.               | The Hun School/WMU                 | Offensive Line (17)  |
| <u>2</u><br>19 | Mack, Elliott<br>Mangas, D.J.         | QB        | Fr.                | 6-0<br>6-1   | 185        | Irvington, N.J.<br>Chantilly, Va.  | <u>Delbarton</u><br>Paul VI        | 67 Cochran, Brent Sr. 6-5 306                                |
| 77             | Marcey, Jake                          | OL        | Fr.                | 6-4          | 280        | Gainesville, Va.                   | Woodberry Forest                   | 57 Donker, Dan Fr. 6-3 285                                   |
| 25             | Marriner, Courtland                   | RB        | Fr. (R)            | 5-9          | 181        | Chesapeake, Va.                    | Western Branch                     | 79 Grant, Michael Jr. 6-5 300<br>63 Hill, Keith RF 6-4 312   |
| 4              | McAulay, D.J.                         | WR        | Jr.                | 5-11         | 189        | New Haven, Conn.                   | Westminster School                 | 63 Hill, Keith RF 6-4 312<br>53 Hiteshew, Luke Jr. 6-1 290   |
| 62             | McCutcheon, Thomas                    | 0L        | So. (R)            | 6-5          | 318        | Chesapeake, Va.                    | Deep Creek                         | 51 Kelley, Tim Sr. 6-2 300                                   |
| 87             | Miller, David                         | K/P       | Fr. (R)            | 6-0          | 177        | Centreville, Va.                   | Westfield                          | ,  |
| 73             | Miller, Tyler                         | 0L        | Fr. (R)            | 6-3          | 293        | Virginia Beach, Va.                | Floyd Kellam                       | 77 Marcey, Jake Fr. 6-4 280 62 McCutcheon, T. So. 6-5 318    |
| 82             | Muro, Evan                            | TE        | Jr. (R)            | 6-6          | 242        | Newport News, Va.                  | Warwick                            | 73 Miller, Tyler RF 6-3 293                                  |
| 56             | Muse, C.J.                            | 0L        | So. (R)            | 6-4          | 310        | Lexington, S.C.                    | Lexington                          | 56 Muse, C.J. So. 6-4 310                                    |
| 29             | Neal, James                           | DB        | Fr.                | 5-9          | 180        | Baltimore, Md.                     | Salisbury School (Mass.)           | 75 O'Brien, Eric Jr. 6-1 262                                 |
| 51             | Newbil, Donte                         | LB        | Fr.                | 5-10         | 205        | Blackstone, Va.                    | Central Senior                     | 72 Oliver, Justin Sr. 6-4 286                                |
| 47             | Newby, Mario                          | DB        | Fr. (R)            | 6-0          | 190        | Dendron, Va.                       | Surry County                       |  |
| 27             | Nicholas, Joe                         | WR        | Sr. (R)            | 6-3          | 215        | Sugarloaf, Pa.                     | Hazelton Area                      | ,  |
| 30             | Nickerson, Matt                       | RB        | So. (R)            | 5-9          | 191        | Fairfax Station, Va.               | Woodson                            |  |
| <u>75</u>      | O'Brien, Eric                         | OL DD (DD | Jr. (R)            | 6-1          | 262        | Abbottstown, Pa.                   | Delone Catholic                    | 60 Schrift, Mike Fr. 6-2 260<br>71 Stewart, Brad Sr. 6-3 287 |
| 31a            | O'Connor, Jake                        | RB/DB     | Fr.                | 6-0          | 185        | Richmond, Va.                      | Douglas Freeman                    | 78 Sutton, Chris Fr. 6-2 267                                 |
| 72             | Oliver, Justin                        | 0L        | Sr. (R)            | 6-4          | 286        | Fairfield, Pa.                     | Gettysburg                         | 70 Sutton, Cilis FI. 0-2 207                                 |
| 39<br>46       | O'Neill, T.J.                         | LB        | Sr. (R)            | 6-1<br>5-11  | 231        | Duxbury, Mass.                     | Tabor Academy                      |  |
| 46             | Otey, Matt                            | FB        | Sr. (R)            | 5-11         | 231        | Hershey, Pa.                       | Hershey                            |  |

|          | Tribe Foot          | ba   | II R     | ost           | ers |                     |                           | Z          | 1/1                                     |     | WEW |       |
|----------|---------------------|------|----------|---------------|-----|---------------------|---------------------------|------------|---|-----|-----|-------|
| No.      | Name                | Pos. | Elg.     | Ht.           | Wt. | Hometown            | High School               | De         | efensive Line (16)                      |     |     |       |
| 68       | Pagliaro, James     | DE   | Fr.      | 6-3           | 240 | Schnecksville, Pa.  | Parkland                  | 65         |   | RF  | 6-2 | 297   |
| 80       | Pate, Brian         | K    | So. (R)  |               | 175 | Fredericksburg, Va. |                           | 90         | . ,                                     | Jr. |     |       |
| 11       | Phillips, Jake      | QB   | Jr. (R)  | 6-3           | 219 | Warm Springs, Va.   | Bath County               | 55         |   | Fr. |     |       |
| 21       | Pigram, Michael     | LB   | Jr.      | 5-10          | 220 | Hopewell, Va.       | Hopewell                  | 95         | •                                       |     | 6-3 |       |
| 10       | Potts, Michael      | QB   | Sr. (R)  | 6-4           | 226 | Middletown, Del.    | Middletown                | 91         | , |     |     |       |
| 99       | Pradhanang, Ravi    | DL   | Fr.      | 6-3           | 250 | Paramus, N.J.       | St. Peter's Prep          | 58         |   | RF  |     |       |
| 96       | Pulley, Daniel      | DL   | So. (R)  | 6-3           | 281 | Chesapeake, Va.     | Atlantic Shores Christian | 92         | , ,                                     | Sr. |     |       |
| 76       | Raxter, Josh        | 0L   | Fr. (R)  | 6-6           | 272 | Marietta, Ga.       | Pope                      | 93         |   |     | 6-4 |       |
| 50       | Reyher, Todd        | LB   | Jr. (R)  | 6-0           | 227 | Williamsburg, Va.   | Lafayette                 | 68         |   | Fr. |     |       |
| 23       | Riggins, Terrence   | RB   | Fr.      | 6-1           | 215 | Newport News, Va.   | Denbigh                   | 99         | •                                       | Fr. |     |       |
| 89       | Robertson, Eric     | WR   | So. (R)  | 6-2           | 190 | Barboursville, Va.  | Albemarle                 |            | •                                       |     |     |       |
| 94       | Robertson, Harold   | DL   | Fr.      | 6-0           | 295 | Richmond, Va.       | Hermitage                 | 96         |   |     | 6-3 |       |
| 34       | Rojas, Chris        | LB   | Fr. (R)  | 5-11          | 200 | Lightfoot, Va.      | Bruton                    | 94         | ,,                                      | Fr. |     |       |
| 84       | Ruffer, David       | K    | Fr.      | 6-1           | 180 | Oakton, Va.         | Gonzaga                   | 40         | ,                                       | Fr. |     |       |
| 44       | Rutter, Josh        | LB   | Jr. (R)  | 6-3           | 230 | Union Bridge, Md.   | Francis Scott Key         | 66         | ,                                       | RF  |     |       |
| 64       | Ryan, Daniel        | 0L   | Fr.      | 6-3           | 260 | Richmond, Va.       | Douglas Freeman           | 97         | Tracy, Adrian                           |     | 6-4 |       |
| 18       | Schmand, Terrance   | QB   | Fr.      | 6-3           | 205 | Buffalo, N.Y.       | St. Joseph's Collegiate   | 69         | Watts, Carl                             | RF  | 6-3 | 255   |
| 33       | Schonder, Thomas    | RB   | Fr. (R)  | 5-11          | 186 | Round Hill, Va.     | Loudoun Valley            |            |   |     |     |       |
| 60       | Schrift, Mike       | 0L   | Fr.      | 6-2           | 260 | Reading, Pa.        | Muhlenburg                | <u>Lir</u> | nebackers (12)                          |     |     |       |
| 45a      | Scott, Robert       | LB   | Fr.      | 5-10          | 225 | Norfolk, Va.        | Norfolk Academy           | 41         | Alexander, Sheldon                      | So. | 6-1 | 217   |
| 48       | Steinman, Wes       | LB   | Fr. (R)  | 6-2           | 215 | Wilmington, N.C.    | Hoggard                   | 54         | Dewispelaere, Nick                      | RF  | 6-0 | 215   |
| 71       | Stewart, Brad       | 0L   | Sr. (R)  | 6-3           | 287 | Bethel Park, Pa.    | Bethel Park               | 13         | •                                       | RF  | 5-1 | 1 210 |
| 40       | Stover, Michael     | DE   | Fr.      | 6-3           | 235 | Millersville, Pa.   | Penn Manor                | 35         | ,                                       | Jr  | 6-1 |       |
| 78       | Sutton, Chris       | 0L   | Fr.      | 6-2           | 267 | Warrenton, Va.      | Fauquier                  | 52         |   | Fr. |     |       |
| 66       | Toon, Derek         | DL   | Fr. (R)  | 6-3           | 275 | Chester, Va.        | Matoaca                   | 39         | •                                       | Jr  | 6-1 |       |
| 97       | Tracy, Adrian       | DL   | So. (R)  |               | 245 | Sterling, Va.       | Potomac Falls             | 21         | Pigram, Michael                         | So  |     | 0 220 |
| 49       | Trantin, Jake       | LB   | Fr.      | 6-1           | 225 | Severn, Md.         | Archbishop Spalding       | 50         | •                                       | So  |     |       |
| 98       | Varno, Rob          | TE   | So. (R)  | 6-5           | 218 | Wilmington, N.C.    | Hoggard                   | 34         | , ,                                     |     |     | 1 200 |
| 5        | Viola, Tony         | RB   | Sr. (R)  | 6-1           | 216 | Broadway, Va.       | Stonewall Jackson         |            | ,,.,                                    | RF  |     |       |
| 69       | Watts, Carl         | DL   | Fr. (R)  | 6-3           | 255 | Midlothian, Va.     | James River               | 44         | ,                                       | So  |     |       |
| 38       | Wells, Terrell      | DB   | Fr.      | 5-10          | 180 | Louisa, Va.         | Louisa County             | 48         | ,                                       | RF  | 6-2 |       |
| 46a      | Williams, Harold    | LB   | Fr.      | 5-10          | 225 | Brunswick, Va.      | Brunswick                 | 49         | Trantin, Jake                           | Fr. | 6-1 | 225   |
| 28       | Woolfolk, Ryan      | RB   | Fr.      | 5-11          | 185 | Atlanta, Ga.        | Holy Innocent             | _          | 6                                       |     |     |       |
| _        | ·                   |      |          |               |     | ·                   | ·                         |            | efensive Backs (13)                     | DE  | 6.0 | 100   |
| Tri      | be Numerical Roste  | er   |          |               |     |                     |                           | 26         | ,                                       | RF  |     |       |
| No.      | Name                |      |          |               |     | LB 67               | Cochran, BrentOL          | 6          | Caldwell, David                         |     |     | 1 205 |
| 2        | Mack, Elliott       | .WR  | 35 Hc    | rvath, Rya    | n   | LB 68               | Pagliaro, James DE        | 24         | <b>J</b> ,                              | RF  | 5-9 |       |
| 3        | Dill, Marshall      |      | 36 Do    | wney, Nick    |     | DB 69               | Watts, Carl DL            | 37         |   | Jr. | 6-1 | 193   |
| 4        | McAulay, D.J        |      |          |               |     | DB 71               | Stewart, BradOL           |            | Downey, Nick                            | Fr. |     | 0 175 |
| 5        | Viola, Tony         |      |          |               |     | DB 72               | Oliver, Justin OL         | 9          | Harris, Max                             |     |     | 0 189 |
| 6        | Caldwell, David     |      |          |               |     | LB 73               | Miller, Tyler OL          | 22         | Houff, David                            | Jr. | 6-1 |       |
| 7        | Callahan, Mike      |      |          |               |     | DE 75               | O'Brien, Eric             | 42         | ,                                       |     | 6-1 |       |
| 8        | Holmes, DeBrian     |      |          |               |     | DB 76               | Raxter, Joshua OL         | 17         | Livingston, Robert                      | So. | 6-3 | 220   |
| 9        | Harris, Max         |      |          |               |     | DB 77               | Marcey, Jake OL           | 29         | Neal, James                             | Fr. | 5-9 | 180   |
| 10       | Potts, Michael      |      |          |               |     | FB 78               | Sutton, Chris             | 47         | Newby, Mario                            | RF  | 6-0 | 190   |
| 11       | Phillips, Jake      |      |          |               |     | LB 79               | Grant, Michael            | 31         | O'Connor, Jake                          | Fr. | 6-0 | 185   |
| 13<br>15 | Francks, Evan       |      |          |               |     | FB 80<br>FB 81      | Pate, Brian               | 38         | Wells, Terrell                          | Fr. |     | 0 180 |
| 16       | Archer, R.J.        |      |          |               |     | FB 81<br>DB 82      | Muro, EvanTE              |            | ,                                       |     |     |       |
| 17       | Livingston, Robert  |      |          |               |     | LB 83               | Hissong, GarethTE         | Sn         | ecialists (2)                           |     |     |       |
| 18       | Schmand, Terrance   |      |          |               |     | LB 86               | Atchison, Andrew TE       | _          | Miller, David                           | RF  | 6-0 | 177   |
| 19       | Mangas, D.J         |      |          |               |     | LB 87               | Miller, DavidK/P          |            | Pate, Brian                             |     |     |       |
| 21       | Pigram, Michael     |      |          |               |     | OL 88               | Conyers, TerreonWR        | 00         | rate, brian                             | 50. | 5 ) | 173   |
| 22       | Houff, David        |      |          |               |     | LB 89               | Robertson, EricWR         |            |   |     |     |       |
| 23       | Riggins, Terrence   |      |          |               |     | 0L 90               | Brooks, Sean DL           |            |   |     |     |       |
| 24       | Cottingham, Ben     |      |          |               |     | LB 91               | Hidalgo-Nice, Mitchell DL |            |   |     |     |       |
| 25       | Marriner, Courtland |      |          |               |     | DE 92               | Jones, Ryan DL            |            |   |     |     |       |
| 26       | Alvarado, Michael   |      |          |               |     | OL 93               | Lissemore, Sean DL        |            |   |     |     |       |
| 27       | Nicholas, Joe       |      |          |               |     | 0L 94               | Robertson, Harold DL      |            |   |     |     |       |
| 28       | Woolfolk, Ryan      |      |          |               |     | DL 95               | Herbert, C.J DL           |            |   |     |     |       |
| 29       | Neal, James         |      |          |               |     | 0L 96               | Pulley, Daniel            |            |   |     |     |       |
| 30       | Nickerson, Matt     |      |          |               |     | s OL 97             | Tracy, Adrian DL          |            |   |     |     |       |
| 31       | Boykin, Obie        |      | 63 Hi    | ll, Keith     |     | OL 98               | Varno, Rob TE             |            |   |     |     |       |
| 31a      | O'Ćonnor, Jake      |      | 64 Ry    | an, Daniel.   |     | OL 99               | Pradhanang, Ravi DE       |            |   |     |     |       |
| 32       | Degnan, Dustin      | FB   | 65 Al    | lison, Kyle . |     | DL                  | -                         |            |   |     |     |       |
| 33       | Schonder, Thomas    | . RB | 66 To    | on, Derek .   |     | DL                  |                           |            |   | _   |     |       |
| 0        | ma O William or     |      | 0517.170 | // A BB       |     | obugotto Oc         | + 27 2007 - 1 n m - 70    | blo        | Ctodium                                 |     |     | 4/    |



# Start Chart / Red Zone

# **Game-By-Game Starters**

|     | Delaware   | VMI        | Liberty    | Va. Tech   | Towson     | Villanova  | Maine      | UMass | Hofstra | JMU | Richmond |
|-----|------------|------------|------------|------------|------------|------------|------------|-------|---------|-----|----------|
| QB  | Phillips   |       |         |     |          |
| TB  | Holmes     | Holmes     | Holmes     | Viola      | Marriner   | Marriner   | Marriner   |       |         |     |          |
| FB  | Archer*    | Falbo      | Archer*    | Archer*    | Archer*    | Archer*    | Archer*    |       |         |     |          |
| WR  | McAulay    | Mack       | Nicholas   | Nicholas   | Nicholas   | Dohse      | Dohse      |       |         |     |          |
| WR  | Mack       | Dohse      | Dohse      | Dohse      | Mack       | Mack       | Mack       |       |         |     |          |
| TE  | Atchison   |       |         |     |          |
| LT  | Cochran    |       |         |     |          |
| LG  | Grant      |       |         |     |          |
| C   | Hiteshew   |       |         |     |          |
| RG  | Muse       |       |         |     |          |
| RT  | Stewart    |       |         |     |          |
|     |            |            |            |            |            |            |            |       |         |     |          |
| DE  | Herbert    |       |         |     |          |
| DE  | Tracy      |       |         |     |          |
| DT  | Lissemore  | Lissemore  | Lissemore  | Lissemore  | Lissemore  | Lissemore  | Stover     |       |         |     |          |
| DT  | Jones      | Jones      | Jones      | Jones      | Jones      | Toon       | Toon       |       |         |     |          |
| OLB | O'Neill    | Horvath    | Horvath    | Horvath    | Steinman   | O'Neill    | O'Neill    |       |         |     |          |
| ILB | Rutter     |       |         |     |          |
| OLB | Pigram     | Pigram     | Pigram     | Pigram     | Pigram     | Pigram     | Piram      |       |         |     |          |
| SS  | Caldwell   |       |         |     |          |
| FS  | Livingston |       |         |     |          |
| СВ  | Harris     |       |         |     |          |
|     | Cox        | Сох        | Cox        | Сох        | Сох        | Сох        | Сох        |       |         |     |          |

<sup>\*</sup>W&M started with three wide receivers and no fullback.

# Tribe in the Red Zone

| William and M | ary Offense | In the f | Red Zone |
|---------------|-------------|----------|----------|
|---------------|-------------|----------|----------|

| Opponent             | WM In Red Zone | WM TDs | WM FGs | WM FG Missed | WM No Score | RZ Score % |
|----------------------|----------------|--------|--------|--------------|-------------|------------|
| Delaware             | 5              | 2      | 1      | 1            | 2           | 60.0       |
| VMI                  | 8              | 7      | 0      | 0            | 1           | 87.5       |
| Liberty              | 6              | 5      | 1      | 0            | 0           | 100.0      |
| <u>Virginia Tech</u> | 2              | 0      | 1      | 1            | 1           | 50.0       |
| Towson               | 2              | 1      | 1      | 0            | 0           | 100.0      |
| Villanova            | 3              | 1      | 11     | 0            | 1           | 66.7       |
| Maine                | 1              | 1      | 0      | 0            | 0           | 100.0      |
| Massachusetts        |                |        |        |              |             |            |
| Hofstra              |                |        |        |              |             |            |
| James Madison        |                |        |        |              |             |            |
| Richmond             |                |        |        |              |             |            |
| TOTALS               | 27             | 17     | 5      | 2            | 5           | 81.4       |

# Opponents in the Red Zone

| opponents in the | neu zone   |          |          |                |               |              |
|------------------|------------|----------|----------|----------------|---------------|--------------|
| <u>Opponent</u>  | Opp. in RZ | Opp. TDs | Opp. FGs | Opp. FG Missed | Opp. No Score | Opp. Score % |
| Delaware         | 6          | 6        | 0        | 0              | 0             | 100.0        |
| VMI              | 2          | 1        | 1        | 0              | 0             | 100.0        |
| Liberty          | 8          | 4        | 2        | 0              | 2             | 75.0         |
| Virginia Tech    | 4          | 2        | 2        | 0              | 0             | 100.0        |
| Towson           | 6          | 1        | 3        | 0              | 2             | 66.7         |
| Villanova        | 5          | 5        | 0        | 0              | 0             | 100.0        |
| Maine            | 4          | 1        | 2        | 0              | 1             | 75.0         |
| Massachusetts    |            |          |          |                |               |              |
| <u>Hofstra</u>   |            |          |          |                |               |              |
| James Madison    |            |          |          |                |               |              |
| Richmond         |            |          |          |                |               |              |
| TOTALS           | 35         | 20       | 10       | 0              | 5             | 85.7         |

# Tribe Single-Game Highs



# **Individual Single-Game Highs**

| muiviuuai Jinyit-vaint niyn5  |
|---|
| Pass Attempts:  |
| Pass Completions:   |
| Passing Yards:433, J. Phillips vs. Delaware, 8/30                                 |
| Passing TDs:  |
| Rushing Attempts:   |
| Rushing Yards:  |
| Rushing TDs:  |
| Receptions:   |
| Receiving Yards:  |
| Receiving TDs:  |
| Total Offensive Yards:  |
| All-Purpose Yards:  |
| Total Points:   |
| Points Kicking:   |
| Points Rushing:   |
| Points Receiving:   |
| Field Goals Made:   |
| Field Goals Attempted:  |
| PATs Attempted:9, B. Pate at VMI, 9/8   |
| PATs Made:  |
| Punts:  |
| Punting Yards:  |
| Punting Average:  |
| Punt Returns:   |
| Punt Return Yards:  |
| Kickoff Returns:6, C. Marriner vs. Delaware, 8/30; D. Caldwell, vs. Liberty, 9/15 |
| Kickoff Return Yards:   |
| Kickoff Return Avg:   |
| Interceptions:  |
| Interception Yards:   |
| Tackles:  |
| Solo Tackles:   |
| Tackles for loss:   |
| Sacks:  |
| Pass Breakups:  |
|   |

| Team Single-Game Highs    |   |
|---------------------------|---|
| Pass Attempts:            | 48, at Villanova, 10/6                    |
| Pass Completions:         | 6, vs. Delaware, 8/30; at Villanova, 10/6 |
| Passing Yards:            |   |
| Passing TDs:              | 3, at VMI, 9/8; vs. Liberty, 9/15         |
| Yards Per Completion:     | 17.9, vs. Towson, 9/29                    |
| Rushing Attempts:         |   |
| Rushing Yards:            | 249, at VMI, 9/8                          |
| Rushing TDs:              | 6, at VMI, 9/8                            |
| Yards Per Rush:           | 5.3, at VMI, 9/8                          |
| Total Yards:              | 542, vs. Delaware, 8/30                   |
| Points Scored:            | 63, at VMI, 9/8                           |
| TDs Scored:               |   |
| Total Plays:              | 80, at Maine, 10/13                       |
| Field Goals Made:         |   |
| Field Goals Attempted:    | 3, vs. Towson, 9/29                       |
| PATs Attempted:           | 9, at VMI, 9/8                            |
| PATs Made:                | 9, at VMI, 9/8                            |
| Punts:                    |   |
| Punting Yards:            |   |
| Punting Average:          |   |
| Punt Returns:             |   |
| Punt Return Yards:        | , , ,                                     |
| Kickoff Returns:          |   |
| Kickoff Return Yards:     |   |
| Kickoff Return Average:   |   |
| Interceptions:            |   |
| Interception Yards:       |   |
| Forced Fumbles:           |   |
| Fumble Return Yards:      |   |
| Turnovers Gained:         |   |
| Turnovers Lost:           |   |
| Sacks:                    |   |
| Sacks Allowed:            |   |
| First Downs:              |   |
| Third Down Conv. %:       |   |
| Fourth Down Conversion %: |   |
| Penalties:                |   |
| Penalty Yards:            |   |
| Possession Time:          | 33:09, at Maine, 10/13                    |
|                           |   |

# **Game-By-Game Individual Highs**

| <b>Opponent</b>     | Pass Att.    | Pass Yards    | Rushes       | Rush. Yds     | Receptions          | Rec. Yds.     | Tackles             | TFLs                 | Sacks              |
|---------------------|--------------|---------------|--------------|---------------|---------------------|---------------|---------------------|----------------------|--------------------|
| Delaware            | 42, Phillips | 433, Phillips | 17, Holmes   | 53, Holmes    | 7, McAulay          | 162, McAulay  | 13, Pigram          | 1.0, Three players   | 1.0, Lissemore     |
| at VMI              | 15, Phillips | 242, Phillips | 13, Marriner | 107, Marriner | 4, Dohse, Mack      | 77, Dohse     | 15, Caldwell        | 1.5, Caldwell        | 1.0, Francks       |
| Liberty             | 28, Phillips | 335, Phillips | 23, Holmes   | 96, Holmes    | 6, Atchison         | 103, Atchison | 15, Rutter          | 1.0, Tracy, Caldwell | none               |
| at VT               | 40, Phillips | 243, Phillips | 10, Viola    | 42, Schonder  | 5, Atchison         | 81, Atchison  | 10, Caldwell        | 3.0, Tracy           | 1.0, four players  |
| Towson              | 23, Phillips | 179, Phillips | 11, Marriner | 42, Phillips  | 3, Archer, Nicholas | 61, Mack      | 14, Caldwell        | 1.0, Three Players   | none               |
| <u>at Villanova</u> | 30, Phillips | 291, Phillips | 16, Marriner | 81, Marriner  | 6, Dohse            | 117, Dohse    | 9, Tracy            | 1.0, Three Players   | none               |
| at Maine            | 37, Phillips | 255, Phillips | 15, Marriner | 44, Viola     | 7, Dohse            | 123, Dohse    | 9, Rutter, Caldwell | 1.0, Tracy, Toon     | 1.0, Trac <u>y</u> |
| UMass               |              |               |              |               |                     |               |                     |                      |                    |

at Hofstra

JMU

at Richmond



# Opponent Highs / Long Plays

# **Opponent Individual Single-Game Highs**

| oppoliciit iliulviuuai əlliyle-vallie niyliə                                  |
|---|
| Pass Attempts:  |
| Pass Completions:   |
| Passing Yards:216, A. Young (VU), 10/6  |
| Passing TDs:  |
| Rushing Attempts:   |
| Rushing Yards:244, O. Cuff (UD), 8/30   |
| Rushing TDs:  |
| Receptions:   |
| Receiving Yards:  |
| Receiving TDs:2, M. Sherry (VU), 10/6; L. Williams (MAINE), 10/13             |
| Total Offensive Yards:254, A. Young (VU), 10/6                                |
| All Purpose Yards:296, O. Cuff (UD), 8/30                                     |
| Total Points:   |
| Points Kicking:   |
| Points Rushing:   |
| Points Receiving:   |
| Field Goals Made:3, J. Dunlevy (LU), 9/22; M. Bencivengo (TU), 9/29           |
| Field Goals Attempted:3, J. Dunlevy (VT), 9/22; M. Bencivengo (TU), 9/29      |
| PATs Attempted:   |
| PATs Made:  |
| Punts:  |
| Punting Yards:  |
| Punting Average:  |
| Punt Returns: 4, E. Royal (VT), 9/22; M. Lee (TU), 9/29; J. Szczur (VU), 10/6 |
| Punt Return Yards:  |
| Kickoff Returns:5, M. Rainey-Wiles (VMI), 9/8                                 |
| Kickoff Return Yards:   |
| Kickoff Return Average:   |
| Interceptions:  |
| Interception Yards:   |
| Tackles:  |
| Solo Tackles:   |
| Tackles for loss:   |
| Sacks:  |
| Pass Breakups:  |

# **Opponent Team Single-Game Highs**

| Opponent Team Single-Game H | <i>ighs</i>                             |
|-----------------------------|---|
| Pass Attempts:              | 40, Towson, 9/29                        |
| Pass Completions:           | 25, Liberty, 9/15                       |
| Passing Yards:              | 272, Villanova, 10/6                    |
| Passing TDs:                | 6, Villanova, 10/6                      |
| Yards Per Completion:       | 12.4, Villanova, 10/6                   |
| Rushing Attempts:           | 58, VMI, 9/8                            |
| Rushing Yards:              | 281, Delaware, 8/30                     |
| Rushing TDs:                | 6, Delaware, 8/30                       |
| Yards Per Rush:             | 6.2, Maine, 10/13                       |
| Total Yards:                | 505, Villanova, 10/6                    |
| Points Scored:              | 63, Villanova, 10/6                     |
| Touchdowns Scored:          |   |
| Total Plays:                |   |
| Field Goals Made:           | -                                       |
| Field Goals Attempted:      |   |
| PATs Attempted:             |   |
| PATs Made:                  | · · ·                                   |
| Punts:                      | _                                       |
| Punting Yards:              | _                                       |
| Punting Average:            |   |
| Punt Returns:               | _                                       |
| Punt Return Yards:          |   |
| Kickoff Returns:            |   |
| Kickoff Return Yards:       |   |
| Kickoff Return Average:     |   |
| Interceptions:              |   |
| Interception Yards:         | _                                       |
| Forced Fumbles:             |   |
| Fumble Return Yards:        |   |
| Turnovers Gained:           |   |
| Turnovers Lost:             |   |
| Sacks:                      |   |
| Sacks Allowed:              |   |
| First Downs:                |   |
| Third Down Conversion %:    | , |
| Fourth Down Conversion %:   |   |
| Penalties:                  |   |
| Penalty Yards:              |   |
| Possession Time:            | 33:58, Towson, 9/29                     |

# Tribe Longest Plays of the Season

| Rush:          | 29, T. Schonder at Virginia Tech, 9/22         |
|----------------|--|
| Rushing TD:    | 10, C. Marriner at VMI, 9/8                    |
| Pass:          | .73, J. Phillips to E. Mack at Villanova, 10/6 |
| Passing TD:    | .73, J. Phillips to E. Mack at Villanova, 10/6 |
| Punt Return:   |  |
| Kickoff Ret:   | 54, D. Caldwell vs. Towson, 9/29               |
| INT Return:    | 69, D. Cox vs. Towson, 9/29                    |
| Fumble Return: | 28, T. Wells vs. Delaware, 8/30                |
| Punt:          | 48, D. Miller at Virginia Tech, 9/22           |
| Field Goal:    | 43, B. Pate vs. Liberty, 9/15                  |
| Drive:         | 94 yards, nine plays, 3:07, FG, (VT), 9/22     |

# **Opponent Longest Plays of the Season**

| opponont zongoot i tajo oi t | 10 0040011                           |
|------------------------------|--------------------------------------|
| Rush:                        |                                      |
| Rushing TD:                  | 38, O. Cuff (UD), 8/30               |
| Pass:                        | 39, A. Young to M. Sherry (VU), 10/6 |
| Passing TD:                  | 39, A. Young to M. Sherry (VU), 10/6 |
| Punt Return:                 | 60, E. Royal (VT), 9/22              |
| Kickoff Return:              | 37, J. McClam (TU), 9/29             |
| INT Return:                  | 49, B. Flowers (VT), 9/22            |
| Fumble Return:               |                                      |
| Punt:                        | 52, B. Bowden (VT), 9/22             |
| Field Goal:                  | 38, J. Dunlevy (VT), 9/22            |
| Drive:                       |                                      |

# **Top Offensive Performances**

# S G / Went

# Tribe's Top Offensive Performances

| lop   | <u>Iop Passing Performances</u> |                                |          |  |  |  |
|---|---------------------------------|--------------------------------|----------|--|--|--|
| 1.  | 433                             | Jake Phillips vs. Delaware     | Aug. 30  |  |  |  |
| 2.  | 335                             | Jake Phillips vs. Liberty      | Sept. 15 |  |  |  |
| 3.  | 291                             | Jake Phillips at Villanova     | 0ct. 6   |  |  |  |
| 4.  | 255                             | Jake Phillips at Maine         | Oct. 13  |  |  |  |
| 5.  | 243                             | Jake Phillips at Virginia Tech | Sept. 22 |  |  |  |
| 6.  | 242                             | Jake Phillips at VMI           | Sept. 8  |  |  |  |
| <u>7.                                    </u> | 179                             | Jake Phillips vs. Towson       | Sept. 29 |  |  |  |
| 8.  | 100                             | Mike Potts at Villanova        | 0ct. 6   |  |  |  |
| 9.  | 33                              | Mike Potts at VMI              | Sept. 8  |  |  |  |
| 10.   | 18                              | Mike Potts vs. Liberty         | Sept. 15 |  |  |  |

# 400-yard+ Passing Games

1 Jake Phillips

# 300-yard + Passing Games

2 Jake Phillips

# 200-yard+ Passing Games

6 Jake Phillips

| T   | D . L |       |       |         |   |
|-----|-------|-------|-------|---------|---|
| lob | Kusn  | ına ı | rerto | rmances | 5 |

| <u>1.                                    </u> | 107 | C. Marriner at VMI               | <u>Sept. 8</u> |
|---|-----|----------------------------------|----------------|
| 2.  | 96  | DeBrian Holmes vs. Liberty       | Sept. 15       |
| <u>3.</u>                                     | 81  | Courtland Marriner at Villanova  | 0ct. 6         |
| <u>4.</u>                                     | 57  | Tony Viola vs. Liberty           | Sept. 15       |
| <u>5.</u>                                     | 56  | Tony Viola at VMI                | Sept. 8        |
| 6.  | 53  | DeBrian Holmes vs. Delaware      | Aug. 30        |
| <u>7.                                    </u> | 45  | Thomas Schonder at VMI           | Sept. 8        |
| 8.  | 44  | Tony Viola at Maine              | 0ct. 13        |
| 9.  | 42  | Jake Phillips vs. Towson         | Sept. 29       |
|   | 42  | Thomas Schonder at Virginia Tech | Sept. 22       |
|   | 42  | DeBrian Holmes at VMI            | Sept. 8        |
|   |     |                                  |                |

### 100-yard Rushing Games

1 Courtland Marriner

## **Top Receiving Performances**

| <u>1.                                    </u> | 162 | D.J. McAulay vs. Delware       | Aug. 30  |
|---|-----|--------------------------------|----------|
| 2.  | 139 | Drew Atchison vs. Delaware     | Aug. 30  |
| 3.  | 123 | Cameron Dohse at Maine         | 0ct. 13  |
| 4.  | 117 | Cameron Dohse at Villanova     | 0ct. 6   |
| 5.  | 105 | Elliott Mack at Villanova      | 0ct. 6   |
| 6.  | 103 | Drew Atchison vs. Liberty      | Sept. 15 |
| 7.  | 81  | Drew Atchison at Virginia Tech | Sept. 22 |
| 8.  | 77  | Cameron Dohse at VMI           | Sept. 8  |
| 9.  | 73  | Elliott Mack at VMI            | Sept. 8  |
| 10.   | 71  | Elliott Mack vs. Liberty       | Sept. 15 |
|   |     |                                |          |

## **100-yard Receiving Games**

- 2 Drew Atchison
- 2 D.J. McAulay
- 2 Cameron Dohse

# Tribe's All-Time Top Offensive Performances

### **Top Passing Performances**

- 1. *433, Jake Phillips vs. Delaware, 8/30/07*
- 2. 426, Dave Corley vs. Northeastern, 10/28/00
- 3. 414, Stan Yagiello vs. Miami (OH), 1982
- 4. 409, Mike Potts at Towson, 11/4/06
- 5. 406, Stan Yagiello vs. JMU, 9/28/85
- 6. 401, David Murphy at Marshall, 11/5/83
- 7. 399, Chris Garrity at ECU, 11/14/81
- 8. 385, Greg DeGennaro at Bucknell, 9/20/86
- 9. 381, Mike Cook at N. lowa, 12/7/96\*
- 10. 378, Lang Campbell vs. Northeastern, 10/2/04
- 11. 373, Mike Cook vs. UNH, 10/24/98
- 12. 368, Lang Campbell at Liberty, 10/9/04
- 13. 360, Dave Murphy vs. Rutgers, 10/22/83
- 14. 355, Lang Campbell at Delaware, 10/23/04
- 15. 352, Mike Cook at Ga. Southern, 9/6/97
- 16. 346, Dave Corley vs. VMI, 9/14/02
- 17. 345, Chris Hakel vs. Delaware, 9/14/91 345, Stan Yagiello vs. Norfolk St., 9/14/85
- 19. 342, Lang Campbell vs. Delaware, 12/4/04\*
- 20. 339, Mike Cook vs. Hampton, 10/31/98
- 21. 335, Jake Phillips vs. Liberty, 9/15/07
- 22. 329, Chris Garrity vs. Richmond, 11/21/81
- 23. 326, Dave Corley vs. Delaware, 9/28/02

\*NCAA Playoff Game

# **Top Rushing Performances**

- 1. 257, Phil Mosser at Ohio Wes., 10/3/70
- 2. 219, Derek Fitzgerald vs. Penn., 10/14/95
- 3. 201, Alvin Porch at UConn., 10/18/97
- 4. 198, Jon Smith at UNH, 10/19/02
- 189, Derek Fitzgerald at NU, 9/16/95
   189, Derek Fitzgerald vs. Villanova, 10/23/93
- 7. 186, Alvin Porch vs. Boston, 9/27/97
- 8. 183, Alvin Porch vs. Delaware, 11/2/96
- 9. 181, Robert Green at Navy, 9/21/91
- 10. 180, Robert Green at Citadel, 9/8/90
- 11. 177, Tyrone Shelton vs. ETSU, 11/4/89 177, Hameen Ali vs. Delaware, 10/10/98
- 13. 173, Alvin Porch vs. Richmond, 11/15/97
- 14. 172, Bill Bowman vs. WFU, 9/19/53
- 15. 171, Jim Kruis vs. Navy, 10/16/76
- 16. 170, Troy Keen at Furman, 9/17/94
- 17. 165, Elijah Brooks at Towson, 11/4/06 165, Robert Green vs. VMI, 10/13/90
- 19. 164, Tyrone Shelton at Furman, 11/3/90 164, Keith Fimian vs. Virginia, 9/18/76
- 21. 159, Alvin Porch vs. JMU, 10/11/97

### **Top Receiving Performances**

- 1. 244, Dominique Thompson at Delaware, 10/23/04
- 2. 240, David Conklin at VMI, 9/13/97
- 3. 226, Mike Sutton at Marshall, 11/5/83
- 4. 221, Dominique Thompson at LU, 10/9/04
- 5. 211, Kurt Wrigley vs. Richmond, 11/21/81
- 6. 198, Ron Gilliam vs. JMU, 9/28/85
- 7. 195, Chris Rosier at UConn., 10/18/97
- 8. 194, Rich Musinski vs. Delaware, 9/28/02
- 9. 191, Rich Musinski at URI, 10/25/03
- 10. 185, Dominique Thompson vs. UD, 12/4/04\*
- 11. 184, Chris Rosier at URI, 10/7/00
- 12. 183, Glenn Bodnar at Colgate, 11/10/84
- 13. 182, Dave Szydlik vs. JMU, 9/28/85
- 14. 168, Chris Rosier at JMU, 10/28/00
- 15. 164, Rich Musinski vs. UNH, 9/29/01
- 16. *162, D.J. McAulay vs. Delaware, 8/30/07* 162, Dave Conklin vs. UConn., 11/14/98
- 17. 161, Rich Musinski at UMass, 9/1/01
- 18. 158, Harry Mehre vs. Lehigh, 9/17/88
- 19. 157, Corey Ludwig at Delaware, 9/11/93 157, D. Thompson vs. Northeastern, 10/2/04

\*NCAA Playoff Game



# Scoring Drives Chart

| William and Mary S | •            |       |       |      |        |              |                                     |
|--------------------|--------------|-------|-------|------|--------|--------------|-------------------------------------|
| <u>Opponent</u>    | Obtained     | Plays | Yards | TOP  | Result | Quarter      | Play                                |
| Delaware           | Punt         | 20    | 80    | 8:23 | FG     | First        | Pate 20-yard field goal             |
| Delaware           | Kickoff      | 5     | 61    | 2:07 | TD     | Thrid        | Atchison 50-yard pass from Phillips |
| Delaware           | Kickoff      | 3     | 54    | 0:33 | TD     | Fourth       | Phillips 1-yard run                 |
| Delaware           | Kickoff      | 4     | 68    | 1:34 | TD     | Fourth       | McAulay 17-yard pass from Phillips  |
| Delaware           | Fumble       | 0     | 0     | 0:00 | TD     | Fourth       | Wells 28-yard fumble return         |
| VMI                | Kickoff      | 8     | 73    | 2:58 | TD     | First        | Holmes 8-yard run                   |
| VMI                | Fumble       | 4     | 41    | 1:04 | TD     | First        | Holmes 4-yard run                   |
| VMI                | Punt         | 7     | 67    | 2:25 | TD     | Second       | Mack 31-yard pass from Phillips     |
| VMI                | Kickoff      | 5     | 63    | 2:11 | TD     | Second       | Holmes 4-yard run                   |
| VMI                | Punt         | 2     | 27    | 0:29 | TD     | Second       | Atchison 2-yard pass from Phillips  |
| VMI                | Downs        | 3     | 52    | 0:27 | TD     | Second       | Dohse 22-yard pass from Phillips    |
| VMI                | Downs        | 7     | 72    | 3:31 | TD     | Third        | Marriner 10-yard run                |
| VMI                | Kickoff      | 10    | 59    | 5:31 | TD     | Fourth       | Schonder 6-yard run                 |
| VMI                | Punt         | 9     | 53    | 4:28 | TD     | Fourth       | Viola 4-yard run                    |
| Liberty            | Kickoff      | 10    | 69    | 3:32 | TD     | First-Second | Holmes 8-yard run                   |
| Liberty            | Kickoff      | 5     | 69    | 1:59 | TD     | Second       | Dohse 27-yard pass from Phillips    |
| Liberty            | Kickoff      | 4     | 41    | 0:39 | FG     | Second       | Pate 43-yard field goal             |
| Liberty            | Interception | 9     | 80    | 4:34 | TD     | Third        | Holmes 5-yard run                   |
| Liberty            | Kickoff      | 9     | 59    | 3:20 | FG     | Fourth       | Pate 19-yard field goal             |
| Liberty            | Possession   | 5     | 25    | -    | TD     | 0T1          | Atchison 15-yard pass from Phillips |
| Liberty            | Possession   | 6     | 25    | -    | TD     | OT2          | Phillips 1-yard run                 |
| Virginia Tech      | Punt         | 9     | 94    | 3:07 | FG     | Second       | Pate 22-yard field goal             |
| Towson             | Kickoff      | 4     | -4    | 1:58 | FG     | Second       | Pate 36-yard field goal             |
| Towson             | Interception | 4     | 89    | 0:46 | TD     | Second       | Mack 61-yard pass from Phillips     |
| Towson             | Punt         | 3     | 45    | 0:23 | TD     | Second       | Nicholas 38-yard pass from Phillips |
| Towson             | Interception | 4     | 3     | 0:56 | FG     | Third        | Pate 41-yard field goal             |
| Towson             | Interception | 3     | 25    | 1:18 | TD     | Third        | Viola 2-yard run                    |
| Villanova          | Kickoff      | 6     | 61    | 2:51 | TD     | First        | Phillips 7-yard run                 |
| Villanova          | Kickoff      | 10    | 80    | 3:59 | TD     | First        | Dohse 24-yard pass from Phillips    |
| Villanova          | Kickoff      | 16    | 54    | 7:44 | FG     | Second       | Pate 41-yard field goal             |
| Villanova          | Kickoff      | 2     | 73    | 0:20 | TD     | Third        | Mack 73-yard pass from Phillips     |
| Maine              | Kickoff      | 8     | 65    | 1:49 | TD     | Second       | Dohse 31-yard pass from Phillips    |
| Maine              | Downs        | 13    | 89    | 5:45 | TD     | Third        | Dohse 33-yard pass from Phillips    |
| Maine              | Punt         | 13    | 90    | 4:21 | TD     | Fourth       | Viola 3-yard run                    |

# The Last Time It Happened

| <b>Team</b> Shut out an opponent  | Rushed for 200+ yards   |
|---|---|
| Was shut out  | Rushed for 100+ yards   |
| Scored 60-69 points.       .63-16 at VMI, 9/8/07         Scored 50-59 points.       .56-0, vs. Liberty, 9/24/05         Consecutive 50+ games       .at Northeastern (53), vs. Villanova (51), 1993         Consecutive 40+ games       .at VMI (63) 9/8/07, vs. Liberty (48) 9/15/07 | Two players rush for 100 yards  |
| Passed for 400+ yards   | Two players with 100 receiving yds C. Dohse (117) and E. Mack (105), at Villanova, 10/6/07 Two opponents with 100 receiving yards D. Boler (155) and J. Long (108), at UD, 10/23/04 |
| Passed for 300+ yards         391, at Villanova, 10/6/07           Allowed 300+ passing yards         367, at Towson, 11/4/06   | Had 200+ yards receiving  |
| Rushed for 400+ yards   | Had 100+ receiving yds  |
| Rushed for 300+ yards   | Had 30+ carries       .30, E. Brooks, vs. Villanova, 10/28/06         Opponent had 30+ carries       .31, J. Fluellen at Maine, 10/13/07  |
| Had 600+ yds of total offense   | Rushed for 4+ touchdowns  |
| Had 500-599 yds of total offense  | Rushed for 3 touchdowns D. Holmes at VMI, 9/8/07 Opponent rushed for 3 touchdowns   |
| Gained less than 100 yards total offense  | Had 10+ receptions  |
| Gained less than 50 rush yards  | Had 3+ touchdown receptions   |
| Gained less than 50 pass yards. 30, vs. Boston, 9/19/92 Held opponent under 50 pass yards 22, at VMI, 9/8/07  | Had TD Rushing/TD Receiving E. Brooks (3 rush, 1 receiving), vs. Liberty, 9/24/05  Opponent had TD Rushing/TD Receiving B. Ore (1 rush, 1 receving), at Virginia Tech, 9/22/07      |
| Intercepted five passes   | Returned a kickoff for TD   |
| Scored a defensive touchdown  | Returned a punt for TD  |
| Scored a special teams touchdown vs. New Hampshire (Kickoff return), 10/8/05 Allowed a special teams touchdown at Virginia Tech (Punt return), 9/22/07  | Returned a blocked punt for TD  |
| Scored defensive and special teams touchdowns   | Blocked a field goal T. McLaurin, 35 att., at Liberty, 10/14/06<br>Had a field goal blocked B. Pritchard, 37-yards, vs. Richmond, 11/18/06  |
| Recorded a safety   | Blocked a punt  |
| Won in overtime         .(2 OT), 48-41, vs. Liberty, 9/15/07           Lost in overtime         .31-34, at James Madison, 11/16/02  | Returned a fumble for TD  |
| Tied an opponent  | Had 2+ interceptions  |
| Passed for 400+ yds   | Returned an INT for TD  |
| Passed for 300+ yards335, J. Phillips vs. Liberty, 9/15/07Opponent passed for 300+ yards367, S. Schaefer, at Towson, 11/4/06  | Made 4 Field Goals  |
| Passed for 200+ yards   | Made 3 Field Goals B. Pritchard, at Towson, 11/4/06 Opponent made 3 Field Goals J. Dunlevy, at Virginia Tech, 9/22/07   |
| Passed for 6 touchdowns   | Kicked a 50+ yard Field Goal  |
| Passed for 4+ touchdowns 4, J. Phillips, at Northeastern, 10/15/05  Opponent passed for 4+ touchdowns 4. Xoung, at Villanova, 10/6/07   | 2-point run L. Campbell, vs. James Madison, 12/10/04 0pponent 2-point run C. Cross, vs. Villanova, 11/27/01   |
| Completed 30+ attempts  | 2-point reception   |
| QB pass/rush for 100 yards  |   |
| QB had 2 pass / 2 rush TDs L. Campbell (2 pass, 2 rush), at North Carolina, 9/4/04 Opponent QB had 2 pass / 2 rush TDs J. Davis (2 pass, 3 rush), at Rhode Island, 9/17/05  |   |



# Single-Game Records

# Individual Records

### Scoring

Most Points

36, Bill Palese vs. Bridgewater, 1931

Most Touchdowns

6, Bill Palese vs. Bridgewater, 1931

# Most PATs

### 9, B. Pate at VMI, 2007

- 8, Greg Kuehn vs. Liberty, 2005
- 8, Greg Kuehn vs. VMI, 2002
- 8, Terry Regan vs. Davidson, 1972

### Most Field Goals

- 4, Chris Dawson vs. Lehigh, 1992
- 4, Brian Shallcross vs. VU, 1995
- 4, Brett Sterba vs. Northeastern, 2000

## **Total Offense**

Most Yards

462, Jake Phillips vs. Delaware, 2007

454, David Corley vs. Northeastern, 2000

### Rushing

Rush Attempts

37, Wes Meeteer vs. Davidson, 1969

37, Troy Keen vs. Northeastern, 1994

37, Derek Fitzgerald vs. Penn, 1995

# Rushing Yards

257, Phil Mosser vs. Ohio Wesl., 1970

# **Passing**

Pass Attempts

53, Lang Campbell vs. UD, 2004

52, Mike Cook vs. UNH, 1998

# Completions

35, Dave Murphy vs. Rutgers, 1983

### Passing Yards

433, **Jake Phillips** vs. Delaware, 2007

426, David Corley vs. Northeastern, 2000

## Touchdown Passes

6, Shawn Knight vs. Maine, 1993

# Receiving

Receptions

13, Rich Musinski vs. URI, 2003

13, Glen Bodnar vs. Colgate, 1984

# Receiving Yards

244, Dominique Thompson at UD, 2004

240, Dave Conklin vs. VMI, 1997

# TD Receptions

4, Dominique Thompson at UD, 2004

4, Vito Ragazzo vs. WFU, 1949

4, Corey Ludwig vs. Maine, 1993

### Sacks

3.5, Luke Cullinane vs. VU, 1996

### Interceptions

4, Jack Bruce vs. Richmond, 1947

# **Individual Long Plays**

# **Rush from scrimmage**

95 yds, John Truehart vs. Elon, 1934

## **Pass Completion**

87 yds, Lang Campbell to Dominique

Thompson at Delaware, 2004

87 yds, Dan Henning to Tom Scott vs. Navy, 1961

### Punt

77 yds, Russell Brown, 1972

77 yds, Joe Agee, 1975

77 yds, Jack Freeman, 1942

### **Punt Return**

101 yds, Dale Worrall vs. Bridgewater, 1932

# **Kickoff Return**

100 yds, Dick Pawlewicz vs. UVA, 1974

### **Run With Fumble**

91 yds, Meb Davis vs. Columbia, 1926

## Run with Interception

93 yds, Marvin Graham vs. Virginia Tech, 1946

## Field Goal

53 yds, Steve Christie vs. ETSU, 1987

53 yds, Steve Christie vs. UVA, 1988

53 yds, Brett Sterba vs. Delaware, 2000

### Team Records

### Most Points Scored

95, vs. Bridgewater, 1931

### Most Points Allowed

93, by Delaware, 1915

### Most Yards Gained

681, vs. Richmond, 1991

### Most Plays

100, vs. Virginia Tech, 1971

# **Rushing Yards**

453, vs. Ohio Wesleyan, 1970

433, vs. Villanova, 1993

419, vs. Delaware, 1973

417, vs. Richmond, 1974

413, vs. VMI, 1993

# **Pass Attempts**

55, vs. Virginia Tech, 1971

## **Pass Completions**

35, vs. Rutgers, 1983

## **Passing Yards**

498, vs. VMI, 1997

426, vs. Northeastern, 2000

414, vs. Miami (Ohio), 1982

412, vs. JMU, 1985

403, vs. East Carolina, 1981

### **First Downs**

36, vs. VMI, 1991

36, vs. VMI, 1993

35, vs. Liberty, 2005

# **Most Interceptions**

6, vs. Wake Forest, 1947

# Best Defense Against the Run

-39 yds, vs. Colgate, 1988

-39 yds, vs. Villanova, 1996

-11 yds, Quantico, 1967

-6 yds, vs. Liberty, 2005

-6 yds, vs. Villanova, 1993

# **Best Defense Against the Pass**

9 yds, vs. UMass, 1995

9 yds, vs. East Carolina, 1980

9 yds, vs. Appalachian State, 1976

10 yds, vs. Furman, 1999

11 yds, vs. VMI, 1993

Active players in bold.

# Game-By-Game Results

# Game 1

# Delaware 49, William and Mary 31

# Aug. 30 | Williamsburg, Va. | Zable Stadium | 7:30 p.m.

WILLIAMSBURG (8/30/07) -- Omar Cuff tied a NCAA FCS record with seven touchdowns, including six rushing, to lead the 19th-ranked Blue Hens past W&M, 49-31, in the inaugural CAA Football game at Zable Stadium.

Despite a school-record 433 passing yards from Tribe quarterback Jake Phillips, the Delaware stole the show with a powerful offensive attack. Cuff ran for a career-high 244 yards and school-record six touchdowns on 30 attempts and also set a school record with seven total touchdowns, which included a 19-yard scoring catch from Joe Flacco.

Flacco completed 19 of 23 attempts for 202 yards with the one scoring pass to Cuff.

Cuff's six rushing touchdowns, and seven overall, were both conference records.

Phillips connected on 26 of 41 attempts with two **Jake Phillips passed** for a touchdowns, surpassing the previous school record school record 433 yards in the of 426 passing yards set by David Corley, Jr. against loss to Delaware. Northeastern in 2000.

D.J. McAulay finished with seven receptions for a career-high 162 yards and a touchdown, and tight Drew Atchison finished with six catches for a career-best 139 yards and a score.

DeBrian Holmes rushed for 53 yards, and Phillips added 29 yards rushing and a touchdown. W&M finished with 542 total yards of offense.

Terrell Wells scored on a 28-yard fumble return for the Tribe in the fourth.

|                  | 1 | 2  | 3 | 4  | Final |
|------------------|---|----|---|----|-------|
| Delaware         | 0 | 21 | 7 | 21 | 49    |
| William and Mary | 3 | 0  | 7 | 21 | 31    |

| Scorir | ng Summary |  |       |
|--------|------------|--|-------|
| Qtr    | Team       | Score                                      | Time  |
| 1st    | W&M        | FG Pate 20                                 | 3:59  |
| 2nd    | UD         | Cuff 1 run (Striefsky kick)                | 14:57 |
|        | UD         | Cuff 38 run (Striefsky kick)               | 10:51 |
|        | UD         | Cuff 1 run (Striefsky kick)                | 2:09  |
| 3rd    | W&M        | Atchison 50 pass from Phillips (Pate kick) | 12:53 |
|        | UD         | Cuff 2 run (Striefsky kick)                | 9:08  |
| 4th    | UD         | Cuff 20 run (Striefsky kick)               | 14:54 |
|        | W&M        | Phillips 1 run (Pate kick)                 | 14:21 |
|        | UD         | Cuff 19 pass from Flacco (Striefsky kick)  | 12:47 |
|        | W&M        | McAulay 17 pass from Phillips (Pate kick)  | 11:13 |
|        | UD         | Cuff 10 run (Striefsky kick)               | 9:06  |
|        | W&M        | Wells 28 fumble return (Pate kick)         | 5:17  |

| W&M     | UD  |
|---------|---|
| 26      | 26  |
| 33-109  | 46-281  |
| 42-26-0 | 23-19-0   |
| 433     | 202   |
| 542     | 483   |
| 75      | 69  |
| 1-0     | 1-1   |
| 4-14    | 7-10  |
| 7-67    | 4-45  |
| 1-7     | 3-13  |
| 30:05   | 29:55   |
|         | 26<br>33-109<br>42-26-0<br>433<br>542<br>75<br>1-0<br>4-14<br>7-67<br>1-7 |

Rushing - W&M: Holmes 17-53, Phillips 11-29 (TD), Marriner 4-21, McAulay 1-6. UD: Cuff 30-244 (6 TD), Michaud 7-39, Broyles 6-8, TEAM 1-(-3), Flacco 2-(-7).

**Passing** - *W&M*: Phillips 41-26-0, 433, 2 TD. *UD*: Flacco 23-19-0, 202, TD.

Receiving - W&M: McAulay 7-162 (TD), Atchison 6-139 (TD), Archer 5-58, Mack 4-53, Holmes 2-20, Otey 1-10, Marriner 1-(-9). *UD*: Michaud 5-75, Cuff 4-52 (TD), Mackey 2-19, Baker 2-14, Heydt 2-12, Agnone 2-8, Crosby 1-14, Love 1-8.

Defense - W&M: Pigram 13 (5 solo, TFL), Rutter 11, Livingston 10 (5 solo), Horvath 6 (FF, TFL, 4 solo), Cox 6, Lissemore 3 (TFL, sack), Wells 1 (28-yard FR for TD).

Attendance: 11,639; Time: 3:22; Weather: 80, Partly Cloudy

# Game 2

# **William and Mary 63, VMI 16**

# Sept. 8 | Lexington, Va. | Foster Stadium | 1 p.m.

LEXINGTON, Va. (9/8/07) -- Jake Phillips and DeBrian Holmes paced a near flawless first-half offensive performance to help lead William and Mary to a 63-16 victory over VMI at Foster Stadium.

The Tribe picked up its first win of the season and 22nd consecutive victory over the Keydets in a series that dates back to 1905.

Phillips completed 13 of his 15 first-half attempts for 242 yards and three touchdowns, and Holmes rushed for three scores, as the Tribe raced out to a 42-10 halftime edge.

W&M went on to record over 500 yards of total offense for the second time in as many games, finishing with 524 to VMI's 271.


Cameron Dohse had four catches for 77 yards and a touchdown in his first start, and Elliott Mack recorded four receptions for 73 yards and a score.

Courtland Marriner led the ground attack with win over VMI. a career-high 107 yards and a touchdown on 13 attempts. Tony Viola and Thomas Schonder added rushing touchdowns for the Tribe.

David Caldwell led a solid defensive effort, collecting a career-best 15 total tackles, including

nine solo stops and 1.5 tackles for loss. Josh Rutter recovered a pair of fumbles, and Evan Francks

Brian Pate connected on all nine of his point-after attempts, setting a school record for extra points in a single game.



| d | David   | Calc  | lwei | l recor | ded | ! a |
|---|---------|-------|------|---------|-----|-----|
|   | career- | high  | 15   | tackles | in  | the |
| h | win ove | r V N | 11   |         |     |     |

|             |             |                 | _       | ,      |        | IIIIai     |       |
|-------------|-------------|-----------------|---------|--------|--------|------------|-------|
| Willia      | am and Mary | 14              | 28      | 7      | 14     | 63         |       |
| VMI         |             | 3               | 7       | 0      | 6      | 16         |       |
| Scori       | ng Summary  |                 |         |        |        |            |       |
| 0tr         | Team        | Score           |         |        |        |            | Time  |
| 1st         | VMI         | FG Sweeney 2    | 4       |        |        |            | 10:52 |
|             | W&M         | Holmes 8 run    |         | (ick)  |        |            | 7:54  |
|             | W&M         | Holmes 4 run    |         |        |        |            | 3:34  |
| 2nd         | W&M         | Mack 31 pass    | •       | ,      | os (Pa | te kick)   | 13:20 |
|             | VMI         | Abegesah 23     |         |        | •      | ,          | 11:26 |
|             | W&M         | Holmes 4 run    | (Pate I | (ick)  | ,      | ,          | 9:15  |
|             | W&M         | Atchison 2 pa   | ss from | n Phil | lips ( | Pate kick) | 2:16  |
|             | W&M         | Dohse 22 pass   | from    | Philli | ps (P  | ate kick)  | 0:22  |
| 3rd         | W&M         | Marriner 10 ru  | ın (Pat | e kic  | k)     |            | 4:19  |
| 4th         | VMI         | Jackson 1 run   | (Kick I | olock  | ed)    |            | 14:08 |
|             | W&M         | Schonder 6 ru   | n (Pate | e kick | ()     |            | 8:37  |
|             | W&M         | Viola 4 run (Pa | ate kic | k)     |        |            | 1:48  |
|             |             | W               | /&M     |        |        | VMI        |       |
| First Downs |             | 3               |         |        |        | 17         |       |
|             | es - Yards  | -               | 7-249   |        |        | 58-249     |       |
|             |             |                 |         |        |        |            |       |

Rushing - W&M: Marriner 13-107 (TD), Viola 12-56 (TD), Schonder 6-45 (TD), Holmes 9-42 (3 TD), Hobson 2-8, Mack 2-7, Phillips 2-(-4), D. Miller 1-(-12). VMI: Abegesah 9-80 (TD), Robinson 16-52, Jackson 6-34 (TD), Itoka 4-31, Rainey-Wiles 11-19, Hughes 8-18, Collins 2-8, Maypray 2-7. Passing - W&M: Phillips 15-13-0, 242, 3 TD; Potts 6-5-0, 33. VMI: Robinson 4-2-0, 18; Hughes 1-1-0, 4.

5-3-0

22

271

63

3-2

2-12

2-10

0-0

32:19

**Receiving** - *W&M*: Dohse 4-77 (TD), Mack 4-73 (TD), Varno 2-53, Archer 2-46, Holmes 2-20, Conyers 1-7, Dill 1-4, Atchison 1-2 (TD), Marriner 1-(-7). VMI: Rainey-Wiles 1-18, Maypray 1-4, Jackson 1-0.

Defense - W&M: Caldwell 15 (9 solo, 1.5 TFL, FF, PBU), Livingston 9 (6 solo), Dewispeleare 8, Rutter 8 (2 FR), Lissemore 7, Horvath 6 (3 solo), Francks 5 (TFL, sack), Herbert 4 (Blocked PAT), Jones 1 (TFL, FF).

Attendance: 6,830; Time: 2:36; Weather: 91, Sunny, Warm

275

68

2-1

4-7

0-0

2-9

27:41

Att-Cmp-Int

Total Offense

Fumbles - Lost

3rd Down Conv.

Penalties - Yards

Sacks by - Yards

Time of Possession

Total Plays

Pass Yards



# Game-By-Game Results

# Game 3

# William and Mary 48, Liberty 41

# Sept. 15 | Williamsburg, Va. | Zable Stadium | 7 p.m.

WILLIAMSBURG (9/15/07) -- Jake Phillips' scored on a 1-yard dive, and the Tribe defense came up with a big stop in double-overtime to defeat Liberty, 48-41, at Zable Stadium.

Phillips' 15-yard touchdown pass to Drew Atchison in the first overtime sent the game into the second extra session.

Phillips completed 20 of 28 attempts for 335 yards and three touchdowns in total and finished with 19 yards rushing, including the 1-yard keeper that proved to be the game-winner.

Atchison finished with six catches for 103 yards, and Cameron Dohse (27 yards) and Elliott Mack (7 yards) also had touchdown receptions.

DeBrian Holmes rushed for 96 yards on 28 carries and scored twice on the ground. Tony Viola rushed for Jake Phillips goes over the top sive second-half and overtime performance.

57 yards on 15 attempts, mainly coming in an impres- for a 1-yard TD run in double OT vs. Liberty.

Brian Pate kicked a pair of field goals, including a

key career-long 43-yarder as time expired in the first half, and was perfect on six PAT attempts. Josh Rutter paced the defense with 15 total tackles, and David Caldwell and Derek Cox each had interceptions.



|                  |       | 1 | 2  | 3 | 4  | 0T1 | 0T2 | Final |  |
|------------------|-------|---|----|---|----|-----|-----|-------|--|
| Liberty          |       | 7 | 6  | 6 | 15 | 7   | 0   | 41    |  |
| William and Mary |       | 0 | 17 | 7 | 10 | 7   | 7   | 48    |  |
| Scoring Summary  |       |   |    |   |    |     |     |       |  |
| Otr Team         | Score |   |    |   |    |     |     |       |  |

| Qtr | Team | Score                                      | Time  |
|-----|------|--|-------|
| 1st | LU   | Jennings 2 run (Greenbaum kick)            | 2:56  |
| 2nd | W&M  | Holmes 8 run (Pate kick)                   | 14:24 |
|     | LU   | FG Greenbaum 37                            | 8:06  |
|     | W&M  | Dohse 27 pass from Phillips (Pate kick)    | 6:07  |
|     | LU   | FG Greenbaum 31                            | 0:39  |
|     | W&M  | FG Pate 43                                 | 0:00  |
| 3rd | W&M  | Holmes 5 run (Pate kick)                   | 4:14  |
|     | LU   | Bolden 13 pass from Smith (Rush failed)    | 1:48  |
| 4th | W&M  | Mack 7 pass from Phillips (Pate kick)      | 13:28 |
|     | LU   | Jennings 12 run (Greenbaum kick)           | 12:11 |
|     | W&M  | FG Pate 19                                 | 7:12  |
|     | LU   | Terrell 3 run (Jennings pass from Smith)   | 0:16  |
| 0T1 | LU   | Jennings 25 run (Greenbaum kick)           |       |
|     | W&M  | Atchison 15 pass from Phillips (Pate kick) |       |
| OT2 | W&M  | Phillips 1 run (Pate kick)                 |       |
|     |      |  |       |

|                    | LU      | W&M     |
|--------------------|---------|---------|
| First Downs        | 24      | 30      |
| Rushes - Yards     | 37-182  | 48-171  |
| Att-Cmp-Int        | 35-25-2 | 30-21-0 |
| Pass Yards         | 203     | 353     |
| Total Offense      | 385     | 524     |
| Total Plays        | 74      | 78      |
| Fumbles - Lost     | 0-0     | 1-1     |
| 3rd Down Conv.     | 7-15    | 6-11    |
| Penalties - Yards  | 9-70    | 13-87   |
| Sacks by - Yards   | 1-5     | 0-0     |
| Time of Possession | 29:14   | 30:46   |

Rushing - W&M: Holmes 23-96 (2 TD), Viola 15-57, Phillips 9-19 (TD), TEAM 1-(-1). LU: Jennings 28-114 (2 TD), Terrell 7-58 (TD), Smith 1-7, Jackson 1-3.

Passing - W&M: Phillips 28-20-0, 335, 3 TD; Potts 2-1-0, 18. LU: Smith 37-25-2, 202, 2 TD.

**Receiving** - *W&M*: Atchison 6-103 (TD), Mack 5-71 (TD), Archer 3-56, Dohse 2-67 (TD), Viola 2-14, Varno 1-20, Nicholas 1-17, Falbo 1-5. LU: Turner 8-55, Crawford 5-50, Jackson 4-41, Bolden 4-35 (TD), Jennings 3-14 (TD), Luck 1-8.

Defense - W&M: Rutter 15 (7 solo), Harris 11 (7 solo, PBU), Caldwell 8 (TFL, INT), Pigram 8 (PBU), Tracy 6 (TFL), Cox 3 (INT, PBU).

Attendance: 9,329; Time: 3:30; Weather: 79, Clear

# Game 4

# **Virginia Tech 44, William & Mary 3**

# Sept. 22 | Blacksburg, Va. | Lane Stadium | 1:30 p.m.

BLACKSBURG, Va. (9/22/07) -- Brandon Ore scored two first-half touchdowns, and the Virginia Tech defense and special teams each turned in big plays early to help the 17th-ranked Hokies cruise past William and Mary, 44-3, at Lane Stadium.

Virginia Tech went in front 6-0 on a pair of Jud Dunlevy field goals on its first two possessions, and Ore's 2-yard touchdown run extended the margin to 13-0.


Brandon Flowers returned an interception 49 yards for a touchdown, giving the Hokies a 20-0 edge, and Eddie Royal later returned a punt 60 yards for a touchdown to make it 34-0.

The Tribe, which saw its two-game winning streak snapped, scored its only points on a 22-yard field goal by Brian Pate.

Jake Phillips finished with 243 yards passing, the Tribe's four quarterback completing 17-of-40 attempts, but was picked off sacks at Virginia Tech. three times. Drew Atchison was the Tribe's leading

receiver with five catches for 81 yards. Joe Nicholas finished with 63 yards on two receptions, and R.J. Archer had three catches for 39 yards.

Adrian Tracy records one of



Adrian Tracy recorded 3.0 tackles for loss, including one of the team's season-high four quarterback sacks. David Caldwell paced the Tribe with 10 total tackles, including one behind the line of scrimmage. Josh Rutter and Sean Lissemore also recorded sacks.

Thomas Schonder was the Tribe's leading rusher with 42 yards on nine carries, though W&M finished with a net of only five yards rushing.

|                             |             | 1               | 2     | 3       | 4    | Final |       |
|-----------------------------|-------------|-----------------|-------|---------|------|-------|-------|
| Willia                      | am and Mary | 0               | 3     | 0       | 0    | 3     |       |
| Virgii                      | nia Tech    | 27              | 14    | 3       | 0    | 44    |       |
| Scori                       | ng Summary  |                 |       |         |      |       |       |
| Qtr                         | Team        | Score           |       |         |      |       | Time  |
| 1st                         | VT          | FG Dunlevy 25   |       |         |      |       | 11:58 |
| VT FG Dunlevy 27            |             |                 |       |         | 7:37 |       |       |
| VT Ore 2 run (Dunlevy kick) |             |                 |       |         |      | 4:47  |       |
|                             | VT          | Flowers 49 INT  | retui | rn (Du  | nlev | kick) | 3:56  |
|                             | VT          | Lewis 8 run (D  | unlev | y kick) | ) '  |       | 0:17  |
| 2nd                         | VT          | Royal 60 punt   |       |         |      | kick) | 13:56 |
|                             | W&M         | FG Pate 22      | 5:07  |         |      |       |       |
|                             | VT          | Ore 34 pass fro | 2:13  |         |      |       |       |
| 3rd                         | VT          | FG Dunlevy 38   | ,     |         |      | ,     | 7:51  |
|                             |             | W               | &M    |         |      | VT    |       |
| Fire t                      | D           | - 17            |       |         |      | 12    |       |

|                    | WCIVI   | V I      |
|--------------------|---------|----------|
| First Downs        | 13      | 12       |
| Rushes - Yards     | 28-5    | 38-133   |
| Att-Cmp-Int        | 46-19-3 | 27-151-0 |
| Pass Yards         | 257     | 154      |
| Total Offense      | 262     | 287      |
| Total Plays        | 74      | 65       |
| Fumbles - Lost     | 1-0     | 1-0      |
| 3rd Down Conv.     | 3-18    | 4-16     |
| Penalties - Yards  | 3-25    | 11-95    |
| Sacks by - Yards   | 4-25    | 5-42     |
| Time of Possession | 29:57   | 30:03    |

Rushing - W&M: Viola 10-17, Schonder 9-42, Archer 1-(-1), Potts 1-(-9), Phillips 6-(-27). VT: Lewis 10-43 (TD), Ore 10-25 (TD), Taylor 5-52, Holt 4-10, Pickle 2-8, Cheeseman 4-6, Glennon 1-(-10).

**Passing** - *W&M*: Phillips 40-17-3, 243; Potts 6-2-0,14. *VT*: Taylor 13-6-0, 72, TD; Glennon 9-5-0, 49; Holt 5-4-0, 33. Receiving - W&M: Atchison 5-81, Archer 3-39, Nicholas 2-63, Mack 2-30, Varno 2-10, Viola 2-4, Dohse 1-16, Falbo 1-10, Schonder 1-4. VT: Ore 4-48 (TD), Smith 2-39, Wheeler 2-15, Boone 1-14, Drager 1-9, Luckett 1-9, Hyman 1-8, Lewis 1-6, Whitaker 1-5, Perez 1-1.

Defense - W&M: Caldwell 10 (TFL), Tracy 6 (3.0 TFL, sack), Lissemore 5 (1.5 TFL, sack), Rutter 5 (Sack, PBU), Cox 3 (0.5 TFL), Jean-Pierre 3 (Sack).

Attendance: 66,233; Time: 3:14; Weather: 78, Partly Cloudy



# Game-By-Game Results

# Game 5

# William and Mary 27, Towson 22

# Sept. 29 | Williamsburg, Va. | Zable Stadium | 1 p.m.

WILLIAMSBURG (9/29/07) -- Jake Phillips passed for two touchdowns, and the William and Mary defense came up with two big fourth quarter stops to secure a 27-22 victory over Towson in CAA Football action at Zable Stadium.

Phillips passed for 179 yards and also rushed for a season-high 42 yards to help W&M win its first home conference game since 2005. The Tribe also snapped a three-game losing streak in league games.

Towson pulled within 27-22 on Sean Schaefer's 29-yard touchdown pass to Demetrius Harrison with 10:55 remaining, but the Tigers couldn't avoid their third consecutive conference loss and fifth-straight defeat in


Tony Viola rushed for 24 yards on six carries, including a 2-yard touchdown run in the third quarter *Derek Cox returns his second* that proved to be the difference.

Towson held a 422-284 advantage in total yards, but over Towson. the Tribe defense forced three turnovers, in addition to the two timely stops late.

Derek Cox had two interceptions, and Sean Lissemore recorded his first career pick. David Caldwell led the defensive effort with 14 total tackles, including 10 unassisted stops.

Elliott Mack had a 61-yard touchdown reception, and Joe Nicholas turned in a 38-yard catch run for a touchdown as the Tribe erased a 13-0 deficit in a four-minute span in the second quarter. Brian Pate started the Tribe run with a 36-yard field goal and would later add a 41-yarder.

Courtland Marriner and Thomas Schonder each finished with 20 yards rushing. Nicholas and R.J. Archer each finished with three receptions.



interception 69 yards in the win

|                    | 1 2 3                        | 4 Final           |       |
|--------------------|------------------------------|-------------------|-------|
| Towson             | 10 6 0                       | 6 22              |       |
| Virginia Tech      | 0 17 10                      | 0 27              |       |
|                    |                              |                   |       |
| Scoring Summary    |                              |                   |       |
| Qtr Team           | Score                        |                   | Time  |
| 1st TU             | FG Bencivengo 27             |                   | 10:23 |
| TU                 | Williams 3 run (Bencivengo   | kick)             | 3:09  |
| 2nd TU             | FG Bencivengo 20             |                   | 8:05  |
| W&M                | FG Pate 36                   |                   | 5:46  |
| W&M                | Mack 61 pass from Phillips ( | Pate kick)        | 2:38  |
| W&M                | os (Pate kick)               | 1:19              |       |
| TU                 | FG Bencivengo 37             |                   | 0:00  |
| 3rd W&M            | FG Pate 41                   |                   | 13:09 |
| W&M                | Viola 2 run (Pate kick)      |                   | 7:48  |
| 4th TU             | Harrison 29 pass from Schae  | fer (Pass failed) | 10:55 |
|                    | ·                            |                   |       |
|                    | TU                           | W&M               |       |
| First Downs        | 24                           | 12                |       |
| Rushes - Yards     | 44-214                       | 33-105            |       |
| Att-Cmp-Int        | 23-10-1                      |                   |       |
| Pass Yards         | 208                          | 179               |       |
| Total Offense      | 422                          | 284               |       |
| Total Plays        | 84                           | 56                |       |
| Fumbles - Lost     | 3-0                          | 1-0               |       |
| 3rd Down Conv.     | 5-16                         | 4-15              |       |
| Penalties - Yards  | 7-45                         | 3-35              |       |
| Sacks by - Yards   | 2-9                          | 0-0               |       |
| Time of Possession | 33:58                        | 26:02             |       |
|                    |                              |                   |       |

Rushing - W&M: Marriner 11-20, Phillips 8-42, Schonder 7-20, Viola 6-24 (TD). TU: Williams 34-139 (TD), Castor 8-73, Schaefer 2-2,

Passing - W&M: Phillips 23-10-1, 179, 2 TD. TU: Schaefer 40-21-3, 208, TD.

Receiving - W&M: Nicholas 3-56 (TD), Archer 3-30, Mack 1-61 (TD), Dohse 1-17, Schonder 1-12, Atchison 1-3. TU: Lee 9-69, Harrison 5-75 (TD), Perry 2-30, Tongu 2-4, Cegles 1-11, Williams 1-10, Godlasky 1-9.

Defense - W&M: Caldwell 14 (10 solo, TFL), Pigram 9 (6 solo, TFL), Livingston 9 (6 solo, 4 PBU), Rutter 7, Tracy 6 (TFL, 6 solo), Cox 6 (2 INT, 3 PBU), Lissemore 3 (INT), Herbert 3 (2 PBU).

Attendance: 10,094; Time: 2:58; Weather: 80, Breezy, Clear

# Game 6

# Villanova 63, William and Mary 24

# Oct. 6 | Villanova, Pa. | Villanova Stadium | 6 p.m.

VILLANOVA, Pa. (10/6/07) -- Villanova quarterback Antwon Young passed for four touchdowns and rushed for another in a 63-24 victory over William and Mary at Villanova Stadium.

Young completed 20 of 26 attempts for 216 yards and rushed for 38 yards on five attempts, and Villanova won its third straight in the series. The Wildcats' 63-point total was the highest against the Tribe in a league game.

W&M put itself in a big hole early, losing two fumbles on kickoff returns, both of which led to short Villanova touchdown drives. The Wildcats, which scored on its first five possessions, led 28-7 with 4:06 remaining in the opening quarter, before the Tribe offense took the field for the second time.

Jake Phillips passed for 291 yards and two Jake Phillips scores on a 7touchdowns and also rushed for a score. Cameron Dohse yard touchdown run in the loss recorded career-highs with six receptions and 117 yards at Villanova. and scored on a 24-yard pass from Phillips. Elliott Mack

also went over the 100-yard receiving mark with 105 yards on three catches. Eric Robertson and Marshall Dill also set career marks for receptions with five and three, respectively.

Courtland Marriner rushed for 81 yards on 16 attempts, and Brian Pate connected on a 41-yard field goal attempt.



|                  | 1  | 2 | 3  | 4 | Final |
|------------------|----|---|----|---|-------|
| William and Mary | 14 | 3 | 7  | 0 | 24    |
| Villanova        | 28 | 7 | 21 | 7 | 63    |

| Scorii | ng Summary |   |       |
|--------|------------|---|-------|
| Qtr    | Team       | Score                                       | Time  |
| 1st    | VU         | Dicken 10 run (Marcoux kick)                | 12:13 |
|        | W&M        | Phillips 7 run (Pate kick)                  | 9:14  |
|        | VU         | Sherry 39 pass from Young (Marcoux kick)    | 7:21  |
|        | VU         | Atkinson 16 pass from Young (Marcoux kick)  | 6:18  |
|        | VU         | Young 1 run (Marcoux kick)                  | 4:06  |
|        | W&M        | Dohse 24 pass from Phillips (Pate kick)     | 0:07  |
| 2nd    | VU         | Ragone 31 pass from Atkinson (Marcoux kick) | 12:23 |
|        | W&M        | FG Pate 41                                  | 4:33  |
| 3rd    | VU         | Harvey 24 pass from Young (Marcoux kick)    | 9:27  |
|        | VU         | Sherry 4 pass from Young (Marcoux kick)     | 3:17  |
|        | W&M        | Mack 73 pass from Phillips (Pate kick)      | 2:51  |
|        | VU         | Babbaro 33 run (Marcoux kick)               | 0:40  |
| 4th    | VU         | Babbaro 25 pass from Whitney (Marcoux kick) | 7:31  |
|        |            |   |       |

|                    | W&W     | VU      |
|--------------------|---------|---------|
| First Downs        | 25      | 23      |
| Rushes - Yards     | 29-70   | 40-233  |
| Att-Cmp-Int        | 48-26-0 | 28-22-0 |
| Pass Yards         | 391     | 272     |
| Total Offense      | 461     | 505     |
| Total Plays        | 77      | 68      |
| Fumbles - Lost     | 4-3     | 1-0     |
| 3rd Down Conv.     | 8-15    | 9-13    |
| Penalties - Yards  | 2-15    | 10-99   |
| Sacks by - Yards   | 0-0     | 5-32    |
| Time of Possession | 29:00   | 31:00   |

Rushing - W&M: Marriner 16-81, Phillips 8-(-9) (TD), Schonder 3-3, Viola 1-3, Mack 1-(-8). VU: Dicken 18-80 (TD), Ball 11-68, Young 5-38 (TD), Babbaro 2-35 (TD), Whitney 2-10, Ragone 1-3.

Passing - W&M: Phillips 30-16-0, 291, 2 TD; Potts 18-10-0, 100. VU: Young 26-20-0, 216, 4 TD; Whitney 1-1-0 25, TD; Atkinson 1-1-0, 31, TD.

Receiving - W&M: Dohse 6-117 (TD), Robertson 5-56, Archer 5-47, Mack 3-105 (TD), Dill 3-24, Varno 2-20, Atchison 2-21, Marriner 1-1. *VU*: Sherry 7-105 (2 TD), Harvey 3-42 (TD), Babbaro 3-33 (TD), Atkinson 3-26 (TD), Ridley 2-20, Ragone 1-31 (TD), Szczur 1-8, Bradway 1-5, Dicken 1-2.

Defense - W&M: Tracy 9 (6 solo), Pigram 8 (5 solo, TFL), Livingston 7, Herbert 3 (TFL), Steinman 2 (TFL). Attendance: 8,721; Time: 3:11; Weather: 81, Clear



# Game 7 William and Mary 21, Maine 20


# Oct. 13 | Orono, Maine | Alfond Stadium | 3 p.m.

ORONO, Maine (10/13/07) -- Tony Viola's fourth-quarter touchdown run, and a strong defensive effort in the second half helped William and Mary hang on for a 21-20 victory at Maine.

Jake Phillips passed for 255 yards and two touchdowns, both to Cameron Dohse, and engineered two long second-half scoring drives, but it was Viola's late hard running and the defense limiting Maine to two fourth-quarter field goals that secured the Tribe's second CAA win.

Viola finished with 44 yards rushing with 36 of those yards coming on nine fourth-quarter attempts. Viola's 3-yard run with 11:13 remaining capped a 90-yard, 13-play drive that gave W&M its first lead, 21-14.

Maine, which managed only one first down on five third down tries and 132 total yards in the second half, *Cameron Dohse had seven* reached the Tribe 12-yard line on its next possession but catches for 123 yards and two settled for a 32-yard field goal after Adrian Tracy sacked touchdowns at Maine. Adam Farkes on third down.



A fumbled punt snap after a three-and-out gave it right back to Maine deep in Tribe territory at the 24-yard line, but the Black Bears would again settle for three points after a big defensive stand.

Dohse finished with seven receptions for 123 yards, both career highs, and scored on receptions of 31 and 33 yards. It was the second-straight 100-yard receiving game for the redshirt freshman.

Elliott Mack finished with five receptions for 53 yards, and R.J. Archer had four catches for 29 yards. Thomas Schonder rushed for 34 yards on carries, and Courtland Marriner ran for 33 yards.

Josh Rutter paced the defensive effort with 9 total tackles, and Derek Cox recorded eight unassisted stops. Adrian Tracy recorded a solo pass sack, and Derek Toon had an unassisted tackle for loss on a fourth down play in the first half.

|                  | 1 | 2 | 3 | 4 | Final |
|------------------|---|---|---|---|-------|
| William and Mary | 0 | 7 | 7 | 7 | 21    |
| Maine            | 7 | 7 | Λ | 6 | 20    |

| Scorin | ng Summary |  |       |
|--------|------------|--|-------|
| Qtr    | Team       | Score  | Time  |
| 1st    | UM         | Williams 20 pass from Farkes (Donnelly kick) | 8:08  |
| 2nd    | UM         | Williams 31 pass from Farkes (Donnelly kick) | 2:51  |
|        | W&M        | Dohse 31 pass from Phillips (Pate kick)      | 1:02  |
| 3rd    | W&M        | Dohse 33 pass from Phillips (Pate kick)      | 1:27  |
| 4th    | W&M        | Viola 3 run (Pate kick)                      | 11:13 |
|        | UM         | FG Donnelly 32                               | 7:20  |
|        | UM         | FG Donnelly 34                               | 4:46  |

|                    | W&M     | UM      |
|--------------------|---------|---------|
| First Downs        | 22      | 19      |
| Rushes - Yards     | 42-136  | 40-249  |
| Att-Cmp-Int        | 38-24-0 | 19-11-0 |
| Pass Yards         | 243     | 125     |
| Total Offense      | 379     | 374     |
| Total Plays        | 80      | 59      |
| Fumbles - Lost     | 0-0     | 0-0     |
| 3rd Down Conv.     | 8-17    | 2-10    |
| Penalties - Yards  | 6-52    | 6-60    |
| Sacks by - Yards   | 1-3     | 1-9     |
| Time of Possession | 33:09   | 26:51   |

Rushing - W&M: Viola 10-44 (TD), Schonder 8-34, Marriner 15-33, Phillips 8-25. UM: Fluellen 30-197, Farkes 8-35, Cotrone 2-17.

Passing - W&M: Phillips 37-23-0, 255, 2 TD. UM: Farkes 19-11-0, 125, 2 TD.

Receiving - W&M: Dohse 7-123 (2TD), Mack 5-53, Archer 4-29, Varno 3-8, Atchison 2-14, Marriner 2-1, Nicholas 1-15. UM: Williams 4-69 (2 TD), Pierre 3-23, Cotrone 2-13, Fersner 1-15, Fluellen 1-5.

Defense - W&M: Rutter 10 (4 solo), Caldwell 9, Cox 8 (8 solo), Tracy 7 (TFL, sack), Harris 7, Livingston 6 (4 solo, PBU), Toon 4 (TFL).

Attendance: 7,122; Time: 3:07; Weather: 55, Partly Cloudy

# Quarterback Club Awards

# 2007 Quarterback Club Weekly Awards - Maine 10/13 Offense



Cameron Dohse, RF, WR

Dohse recorded career-highs with seven receptions, 123 yards receiving and two touchdowns in the Tribe's in at Maine. Dohse scored on catches of 31 and 33 yards.

### **Previous Winners**

<u>Delaware - Aug. 30</u> Jake Phillips, QB, Jr.

Passed for school record 433 yards and two touchdowns.

VMI - Sept. 8
Jake Phillips, QB, Jr.

Completed 13-of-15 attempts for 242 yards and three TDs.

<u>Liberty - Sept. 15</u> DeBrian Holmes, RB, Jr.

Rushed for a career-high 96 yards and two touchdowns.

<u>Virginia Tech - Sept. 22</u> Drew Atchison, TE, Sr.

Team-high five receptions for 81 yards.

<u>Towson - Sept. 29</u> Brad Stewart, OL, Sr.


<u>Villanova - Oct. 6</u> Jake Phillips, QB, Jr.

Passed for 291 yards (16-30) and two TDs. Rushed for one TD.

Maine - Oct. 13
Cameron Dohse, WR, RF

Seven receptions for 123 yards and two touchdowns.

# Defense



Adrian Tracy, So., DE

Tracy collected seven total tackles in the Tribe's win at Maine, including a key quarterback sack in the fourth quarter.

### **Previous Winners**

Delaware - Aug. 30 Derek Cox, DB, Jr.

Recorded six total tackles, three solos, and one PBU.

VMI - Sept. 8
David Caldwell, DB, So.

Career-high 15 total tackles, 1.5 TFL, FF, PBU

Liberty - Sept. 15 Josh Rutter, Jr., LB

Season-high 15 TT, seven solo.

Virginia Tech - Sept. 22 Adrian Tracy, So., DE Six TT, 3.0 TFL, 1.0 sack

<u>Towson - Sept. 29</u> Robert Livingston, So., FS

Nine TT, six solo, four pass break-ups


<u>Villanova - Oct. 6</u> Michael Pigram, Jr., LB

Eight TT, five solo, solo tackle for loss.

Maine - Oct. 13
Adrian Tracy, DE, So.

Seven TT, one solo quarterback sack.

# **Special Teams**



Tony Viola, Sr., RB

Viola returned one kickoff for 15 yards and led the Tribe in rushing with 44 yards on 10 carries. He scored what proved to be the game-winning touchdown on a 3-yard run in the fourth.

### **Previous Winners**

Delaware - Aug. 30

Fred Johnson, DB, So.

Recorded two tackles in kickoff coverage.

VMI - Sept. 8

Brian Pate, PK, So.

Connected on 9-of-9 point-after attempts.

Liberty - Sept. 15

R.J. Archer, So., Holder/WR

Holder on two FG and six PATs; Three receptions for 57 yards.

Virginia Tech - Sept. 22

David Caldwell, So., KR

Four kickoff returns for 98 yards, including long of 31 yards.

Towson - Sept. 29

Rob Varno, So., TE

One solo tackle in kick coverage

Villanova - Oct. 6

None

Maine - Oct. 13

Tony Viola, RB, Sr.

Rushed for 44 yards and the game-winning TD.



# Career Game-High

# Offensive Individual Career Game Highs

| <b>Quarterbacks</b> |
|---------------------|

Jake Phillips, Jr.

**Passing** 

Att. 43 . . . . vs. Maine, 2006 25 . . . . vs. Delaware, 2007 Cmp. 90.0 . .at Northeastern, 2005 Cmp. % 433 . . . vs. Delaware, 2007 Yards 73 . . . . at Villanova, 2007 Long TDs 4 . . . . at Northeastern, 2005 INTs 3 . . . . at Virginia Tech, 2007 6 . . . . at James Madison, 2006 Sacked

Rushing

15 . . . . vs. James Madison, 2005 Att. Yards 57 . . . . vs. James Madison, 2005 2 . . . . (2) last vs. Delaware, 2005 TDs Long 20 . . . . vs. Towson, 2007

Mike Potts, Sr.

**Passing** 

Att. 50 . . . . at Massachusetts, 2006 28 . . . . at Towson, 2006 Cmp. 90.0 . .at Maryland, 2006 Cmp. % 409 . . . at Towson, 2006 Yards Long 76 . . . . at Towson, 2006 TDs 2 . . . . (5) last at Delaware, 2006 INTs 3 . . . . at Delaware, 2006 Sacked 3 . . . . at Rhode Island, 2005

Rushing

Att. 5 . . . . at Rhode Island, 2005 Yards 7 . . . . vs. Liberty, 2005 1 . . . . vs. Villanova, 2006 TDs 3 . . . . at Towson, 2006 Long

Completion % - (Minimum 10 attempts)

**Running Backs** 

DeBrian Holmes, Jr.

Rushing

23 . . . . vs. Liberty, 2007 Att. Yards 96 . . . . vs. Liberty, 2007 TDs 3 . . . . at VMI, 2007 27 . . . . vs. New Hampshire, 2005 Long

Receiving

7 . . . . vs. Delaware, 2005 Rec. Yards 52 . . . . vs. Delaware, 2005 1 . . . . at VMI, 2005 TDs 24 . . . . at Towson, 2006 Long

Courtland Marriner, R-Fr.

Rushing

16 . . . . at Villanova, 2007 Att. Yards 107 . . . at VMI, 2007 1 . . . . at VMI, 2007 TDs 16 . . . . at VMI, Villanova, 2007 Long

Receiving

2 . . . . at Maine, 2007 Rec. Yards 1 . . . . (2) last at Maine, 2007 TD 0

Long 2 . . . . at Maine, 2007 Tony Viola, Sr.

Rushing

Att. 15 . . . . vs. Liberty, 2007 Yards 85 . . . . vs. Liberty, 2005 TDs 1 . . . . (4), last at Maine, 2007 35 . . . . at Towson, 2004 Long

Receiving

Rec. 2 . . . . Twice, last at VT, 2007 Yards 18 . . . . at Marshall, 2005 TDs 1 . . . . at Marshall, 2005 18 . . . . at Marshall, 2005 Long

Thomas Schonder, R-Fr.

Rushing

Att. 9 . . . . at Virginia Tech, 2007 Yards 45 . . . . at VMI, 2007 TDs 1 . . . . at VMI, 2007 Long 29 . . . . at Virginia Tech, 2007

Receivina

Rec. 1 . . . . . (2) last vs. Towson, 2007 Yards 12 . . . . vs. Towson, 2007

TDs

Long 12 . . . . vs. Towson, 2007

Matty Otev, Sr. (FB)

Rushing

Att. 2 . . . . at Towson, 2004 Yards 6 . . . . at Towson, 2005 TDs 1 . . . . at Marshall, 2005 (FR) 5 . . . . at Towson, 2004 Long

Receiving

1 . . . . (6) last vs. Delaware, 2007 Rec. Yards 10 . . . . vs. Delaware, 2007 TDs 1 . . . . (4) last at Delaware, 2006 Long 1 . . . . vs. Delaware, 2007

Graham Falbo, Sr., (FB)

Rushing

Att. 0 Yards 0 0 TDs 0 Long

Receiving

Rec. 1 . . . . Twice, last at VT, 2007 Yards 10 . . . . at Virginia Tech, 2007

TDs

10 . . . . at Virginia Tech, 2007 Long

Jimmy Hobson, R-Fr. (FB)

Rushing

Att. 2 . . . . at VMI, 2007 8 . . . . at VMI, 2007 Yards

TDs

Long 4 . . . . at VMI, 2007

Receivina Rec. 0

0 Yards 0 TDs Long 0 **Wide Receivers/Tight Ends** 

Joe Nicholas, Sr. (WR)

Receiving

Rec. 11 . . . . vs. Delaware, 2004\* Yards 121...vs. Delaware, 2005 TDs 2 . . . . (3) last at Towson, 2006 76 . . . . at Towson, 2006 Long

Elliott Mack, Jr. (WR)

Receiving

7 . . . . vs. Delaware, 2005 Rec. Yards 106...vs. Delaware, 2005 TDs 1 . . . . (10) last at Villanova, 2007 73 . . . . at Villanova, 2007 Long

20 . . . . vs. Towson, 2005

Rushing

Long

3 . . . . . vs. Villanova, 2006 Att. Yards 29 . . . . vs. Towson, 2005 TDs

R.J. Archer, So. (WR)

Receiving

6 . . . . at Towson, 2006 Rec. Yards 122...at Towson, 2006 TDs

46 . . . . at Liberty, 2006 Long

Rushing

1 . . . . Twice, last at VT, 2007 Att. Yards 15 . . . . vs. Richmond, 2006

TDs

15 . . . . vs. Richmond, 2006 Long

Cameron Dohse, R-Fr. (WR)

Receiving

Rec. 7 . . . . at Maine, 2007 Yards 123 . . . at Maine, 2007 2 . . . . at Maine, 2007 TDs 43 ....at Villanova, 2007 Long

Terreon Conyers, R-Fr. (WR)

Receiving

1 . . . . at VMI, 2007 Rec. Yards 7 . . . . at VMI, 2007 TDs

7 . . . . at VMI, 2007

Marshall Dill, R-Fr. (WR)

Receiving

Rec. 3 . . . . at Villanova, 2007 Yards 24 . . . . at Villanova, 2007 TDs

Long

9 . . . . at Villanova, 2007

D.J. McAulay, Jr. (WR)

Receiving

Rec. 7 . . . . vs. Delaware, 2007 Yards 162 . . . vs. Delaware, 2007 1 . . . . (3) last vs. Delaware, 2007 TDs Long 49 . . . . at Maryland, 2006

Rushing

Att. 1 . . . . . (6) last vs. Delaware, 2007 Yards 17 . . . . vs. Richmond, 2006 TDs Long 15 . . . . vs. Richmond, 2006

Eric Robertson, So. (WR)

Receiving

Rec. 5 . . . . at Villanova, 2007 Yards 56 . . . . at Villanova, 2007 TDs

Drew Atchison, Sr. (TE)

Receiving

Long

Rec. 6 . . . . . (2) last vs. Liberty, 2007 Yards 139 . . . vs. Delaware, 2007 1 . . . . (4) last vs. Liberty, 2007 TDs 57 . . . . vs. Villanova, 2006 Long

19 . . . . at Villanova, 2007

Rob Varno, So. (TE)

Receiving

Rec. 3 . . . . at Maine, 2007 53 . . . . at VMI, 2007 Yards

TDs

32 . . . . at VMI, 2007 Long

\*NCAA Playoff Game

# Career Game-Highs



INT

PBU

0

| Defensive Individual Career Game Highs |                                 |               |                                 |          |                                 |           |                              |
|--|---------------------------------|---------------|---------------------------------|----------|---------------------------------|-----------|------------------------------|
|  | sive Line                       | <u>Lineba</u> |                                 |          | ancks, R-Fr.                    |           | ouff, Jr. (DB)               |
|  | racy, So. (DE)                  | Josh Rut      |                                 | TT       | 5 at VMI, 2007                  | П         | 6 (2) last vs. Towson, 2007  |
| TT                                     | 10 vs. Hofstra, 2006            | TT            | 16 at Marshall, 2005            | UT       | 2 at VMI, 2007                  | UT        | 6 at Towson, 2006            |
| UT                                     | 6 (3) last at Villanova, 2007   | UT            | 7 (2) last vs. Liberty, 2007    | AT       | 3 (2) last at VT, 2007          | AT        | 4 at Liberty, 2006           |
| AT                                     | 7 vs. Richmond, 2006            | AT            | 12 at Marshall, 2005            | Sacks    | 1.0 at VMI, 2007                | Sacks     | 0                            |
| Sacks                                  | 3.0 at Towson, 2006             | Sacks         | 1.0 at Virginia Tech, 2007      | TFL      | 1.0 at VMI, 2007                | TFL       | 0                            |
| TFL                                    | 4.0 at Towson, 2006             | TFL           | 1.0 (7) last at VT, 2007        | FF       | 0                               | FF        | 0                            |
| FF                                     | 1 (2) last at Towson, 2006      | FF            | 0                               | FR       | 0                               | FR        | 0                            |
| FR                                     | 0                               | FR            | 2 at VMI, 2007                  | INT      | 0                               | INT       | 1 at Towson, 2006            |
| INT                                    | 0                               | INT           | 1 at Richmond, 2005             | PBU      | 0                               | PBU       | 1 at Towson, 2006            |
| PBU                                    | 1 (2) last at JMU, 2006         | PBU           | 1 (5) last at Maine, 2007       | 100      |                                 | 100       | 1                            |
| 100                                    | 1 (2) last at 51110, 2000       | 100           | 1 (3) last at maine, 2007       | Wes Ste  | inman, R-Fr.                    | Michael   | Alvarado, R-Fr. (Safety)     |
| C.J. Herb                              | ert, So. (DE)                   | Michael       | Pigram, Jr.                     | TT       | 5 at VMI, 2007                  | TT        | 3 (2) last at VMI, 2007      |
| TT                                     | 6 at UMass, 2006                | TT            | 13 vs. Delaware, 2007           | UT       | 2 (2) last at Villanova, 2007   | UT        | 2 (3) last vs. Liberty, 2007 |
| UT                                     | 3 at Villanova, 2007            | UT            | 10 vs. Hofstra, 2006            | AT       | 3 (3) last at Maine, 2007       | AT        | 1 (2) last at VMI, 2007      |
|  |                                 |               |                                 | Sacks    | 1.0 at VMI, 2007                | Sacks     | 0                            |
| AT<br>Saaka                            | 5 at UMass, 2006                | AT<br>Caralan | 8 vs. Delaware, 2007            |          |                                 |           |                              |
| Sacks                                  | 1.0 vs. Hofstra, 2006           | Sacks         | 0                               | TFL      | 1.0 (2) last at Villanova, 2007 | TFL       | 1.0 at VMI, 2007             |
| TFL                                    | 1.0 (2) last at Villanova, 2007 | TFL           | 1.0 (6) last at Villanova, 2007 | FF       | 0                               | FF        | 0                            |
| FF                                     | 0                               | FF            | 2 vs. Villanova, 2006           | FR       | 0                               | FR        | 0                            |
| FR                                     | 0                               | FR            | 1 at Northeastern, 2005         | INT      | 0                               | INT       | 0                            |
| INT                                    | 0                               | INT           | 0                               | PBU      | 0                               | PBU       | 0                            |
| PBU                                    | 2 vs. Towson, 2007              | PBU           | 0                               |          |                                 |           |                              |
|  |                                 |               |                                 |          | <u>sive Backs</u>               | Terrell V | Vells, Fr.                   |
| Ryan Jor                               | nes, Sr. (DT)                   | T.J. O'Ne     | ill, Sr.                        | Derek C  | ox, Jr. (CB)                    | TT        | 4 at Virginia Tech, 2007     |
| TT                                     | 3 vs. VMI, 2006                 | TT            | 8 (3) last at UMass, 2006       | TT       | 14 at Liberty, 2006             | UT        | 3 vs. Towson, 2007           |
| UT                                     | 1 (3) last vs. Liberty, 2007    | UT            | 7 vs. New Hampshire, 2005       | UT       | 9 at Liberty, 2006              | AT        | 3 at Virginia Tech, 2007     |
| AT                                     | 3 (2) last vs. VMI, 2006        | AT            | 7 at UMass, 2006                | AT       | 5 at Liberty, 2006              | Sacks     | 0                            |
| Sacks                                  | 1.0 vs. Liberty, 2005           | Sacks         | 1.0 vs. Maine, 2006             | Sacks    | 0                               | TFL       | 0                            |
| TFL                                    | 1.0 vs. Liberty, 2005           | TFL           | 1.0 (2) last vs. Maine, 2006    | TFL      | 0.5 (3) last at VT, 2007        | FF        | 0                            |
| FF                                     | 1 at VMI, 2007                  | FF            | 0                               | FF       | 1 vs. Towson, 2005              | FR        | 1 vs. Delaware, 2007         |
| FR                                     | 1 vs. VMI, 2006                 | FR            | 1 (2) last vs. Hofstra, 2006    | FR       | 1 (2) last vs. Maine, 2006      | INT       | 0                            |
| INT                                    | 0                               | INT           | 1 vs. New Hampshire, 2005       | INT      | 2 vs. Towson, 2007              | PBU       | 0                            |
| PBU                                    | 0                               | PBU           | 1 (3) last vs. Delaware, 2005   | PBU      | 3 (2) last vs. Towson, 2007     | rbu       | U                            |
| rbu                                    | U                               | rbu           | 1 (3) last vs. Delawale, 2003   | 1 00     | 3 (2) last vs. lowsoil, 2007    |           |                              |
| Sean Liss                              | semore, So. (DT)                | Rvan Ho       | rvath, Sr.                      | David C  | aldwell, So. (SS)               |           |                              |
| TT                                     | 7 (2) last at VMI, 2007         | TT            | 6 (2) last at VMI, 2007         | TT       | 15 at VMI, 2007                 |           |                              |
| UT                                     | 4 at Towson, 2006               | UT            | 4 vs. Delaware, 2007            | UT       | 10 vs. Towson, 2007             |           |                              |
| AT                                     | 5 (3) last at VMI, 2007         | AT            | 4 vs. Liberty, 2007             | AT       | 7 at Maine, 2007                |           |                              |
| Sacks                                  | 1.0 (2) last vs. Delaware, 2007 | Sacks         | 0                               | Sacks    | 0                               |           |                              |
| TFL                                    | 1.5 vs. Richmond, 2006          | TFL           | 1.0 vs. Delaware, 2007          | TFL      | 1.5 at VMI, 2007                |           |                              |
| FF                                     | 0                               |               | -                               |          |                                 |           |                              |
|  |                                 | FF            | 1 vs. Delaware, 2007            | FF<br>FR | 1 at VMI, 2007<br>0             |           |                              |
| FR                                     | 0                               | FR            | 0                               |          |                                 |           |                              |
| INT                                    | 1 vs. Towson, 2007              | INT           | 0                               | INT      | 1 (2) last vs. Liberty, 2007    |           |                              |
| PBU                                    | 0                               | PBU           | 0                               | PBU      | 1 (2) last at VMI, 2007         |           |                              |
| Daval, Ta                              | on D.F. (DT)                    | Tadd Da       | ukan In                         | May Ua   | wis Co (CD)                     |           |                              |
|  | on, R-Fr. (DT)                  | Todd Re       |                                 |          | rris, So. (CB)                  |           |                              |
| II                                     | 4 at Maine, 2007                | TT            | 4 at Virginia Tech, 2007        | IT       | 11 vs. Liberty, 2007            |           |                              |
| UT                                     | 2 at Maine, 2007                | UT            | 2 at Villanova, 2007            | UT       | 7 vs. Liberty, 2007             |           |                              |
| AT                                     | 3 vs. Delaware, 2007            | AT            | 3 (2) last at VT, 2007          | AT       | 5 at Maine, 2007                |           |                              |
| Sacks                                  | 0.5 at VMI, 2007                | Sacks         | 0                               | Sacks    | 0                               |           |                              |
| TFL                                    | 1.0 at Maine, 2007              | TFL           | 0.5 (2) last at Villanova, 2007 | TFL      | 0.5 vs. Delaware, 2007          |           |                              |
| FF                                     | 0                               | FF            | 0                               | FF       | 1 vs. VMI, 2006                 |           |                              |
| FR                                     | 0                               | FR            | 0                               | FR       | 1 vs. Villanova, 2006           |           |                              |
| INT                                    | 0                               | INT           | 0                               | INT      | 0                               |           |                              |
| PBU                                    | 0                               | PBU           | 2 vs. Liberty, 2005             | PBU      | 1 (2) last at VT, 2007          |           |                              |
|  |                                 |               |                                 |          |                                 |           |                              |
|  | Stover, Fr. (DE)                |               | vispelaere, R-Fr.               |          | Livingston, So. (FS)            |           |                              |
| TT                                     | 4 at Maine, 2007                | TT            | 8 at VMI, 2007                  | TT       | 10 vs. Delaware, 2007           |           |                              |
| UT                                     | 1 (3) last at Maine, 2007       | UT            | 5 at VMI, 2007                  | UT       | 6 (2) last vs. Towson, 2007     |           |                              |
| AT                                     | 3 (2) last at Maine, 2007       | AT            | 3 at VMI, 2007                  | AT       | 5 (2) last vs. Liberty, 2007    |           |                              |
| Sacks                                  | 0                               | Sacks         | 0                               | Sacks    | 0                               |           |                              |
| TFL                                    | 0                               | TFL           | 0                               | TFL      | 0.5 at Villanova, 2007          |           |                              |
| FF                                     | 0                               | FF            | 0                               | FF       | 0                               |           |                              |
| FR                                     | 0                               | FR            | 0                               | FR       | 0                               |           |                              |
| INIT                                   | •                               |               |                                 |          | •                               |           |                              |

INT

PBU

4 . . . . vs. Towson, 2007

INT

0



# Career Statistics

| <u>Quarterbacks</u>   | <u>Wide Receivers/Tight Ends</u>                              |
|---|---|
| #11, Jake Phillips' Career Stats  | #27, Joe Nicholas' Career Stats                               |
| Year G/S Eff. At-Co-In Pct. Yds TD Lg Av/G Rush Yds Avg. TD Lg Av/G   | Year G/S Rec Yds Avg. TD Lg Av/G Rush Yds Avg. TD Lg Av/G     |
| 2005 10/6 145.8 192-123-7 64.1 1564 12 47 156.4 71 183 2.6 8 17 18.3  | 2004 14/13 66 799 12.1 6 51 57.1 2 18 9.0 0 15 1.3            |
| 2006 7/5 102.6 141-70-3 49.6 763 5 46 109.0 51 67 1.3 1 13 9.6  | 2005 10/10 52 731 14.1 5 49 73.1 1 -3 -3.0 0 0 -0.3           |
| 2007 7/7 153.9 214-125-4 58.4 1978 14 73 282.6 52 75 1.4 3 20 10.7  | 2006 11/11 41 597 14.6 8 76 54.3 0 0 0.0 0 0.0                |
| Totals 24/18 137.8 547-318-14 58.1 4305 31 73 179.4 174 325 1.9 12 20 13.5  | 2007 5/3 7 151 21.6 1 43 30.2 0 0 0.0 0 0.0                   |
| 10.000 2 1/10 10/10 2 1/10 10/10 20/10 10/1 | Totals 40/37 166 2278 13.7 20 76 57.0 3 15 5.0 0 15 0.4       |
| #10, Mike Potts' Career Stats   | 100.000 10,000 100 121/0 151/1 20 //0 5/10 5 15 5/10 0 15 0// |
| Year G/S Eff. At-Co-In Pct. Yds TD Lg Av/G Rush Yds Avg. TD Lg Av/G   | #2, Elliott Mack's Career Stats                               |
| 2004 3/0 102.1 17-7-0 41.2 84 1 32 28.0 1 -5 -5.0 0 0 -1.3  | Year G/S Rec Yds Avg. TD Lg Av/G Rush Yds Avg. TD Lg Av/G     |
| 2005 7/5 132.2 127-78-2 61.4 842 7 49 120.3 18 -36 -2.0 0 3 -5.1  | 2005 10/1 21 371 17.7 4 47 37.1 2 21 10.5 0 29 2.1            |
| 2006 9/7 126.8 216-124-7 57.4 1559 10 76 173.2 9 -29 -2.1 1 3 -3.2  | 2006 10/3 20 225 11.2 2 32 22.5 7 61 8.7 0 27 6.1             |
| 2007 4/0 99.6 32-18-0 56.2 165 0 21 41.2 1 -9 -9.0 0 0 -2.2   | 2007 7/5 24 446 18.6 4 73 63.7 3 -1 -0.3 0 19 -0.1            |
| Totals 23/12 125.3 392-227-9 57.9 2650 18 76 115.2 29 -79 -3.6 1 3 -3.3   | Totals 27/9 65 1042 16.0 10 73 38.6 12 81 6.8 0 29 3.0        |
| 10tdis ES/1E 1ESIS SVE EE/  | 10tdis 27/7 03 1012 1010 10 73 3010 12 01 010 0 25 310        |
| Running Backs   | #16, R.J. Archer's Career Stats                               |
| #8, DeBrian Holmes' Career Stats  | Year G/S Rec Yds Avg. TD Lg Av/G Rush Yds Avg. TD Lg Av/G     |
| Year G/S Att Yds Avg. TD Lg Av/G Rec Yds Avg. TD Lg Av/G  | 2006 11/7 30 489 16.3 0 46 44.5 1 15 15.0 0 15 1.4            |
| 2005 11/0 56 304 5.4 1 27 27.6 16 121 7.6 1 19 11.0   | 2007 7/5 25 305 12.2 0 34 43.6 1 -1 -1.0 0 0 -0.1             |
| 2006 11/0 44 225 5.1 1 25 20.5 18 110 6.1 0 24 10.0   | Totals 18/12 55 794 14.4 0 46 44.1 2 14 7.0 0 15 0.8          |
| 2007 3/3 49 191 3.9 5 20 63.7 4 40 10.0 0 18 13.3   | 10.000 10, 12 33 77 7 111 6 10 1111 2 11 710 6 13 010         |
| Totals 25/3 149 720 4.8 7 27 28.8 38 271 7.1 1 24 10.8  | #89, Eric Robertson's Career Stats                            |
| 10000 2570 177 720 110 7 27 2010 50 271 711 1 21 1010   | Year G/S Rec Yds Avg. TD Lg Av/G Rush Yds Avg. TD Lg Av/G     |
| #25, Courtland Marriner's Career Stats  | 2006 4/0 0 0 0.0 0 0.0 0 0 0.0 0 0.0 0 0.0                    |
| Year G/S Att Yds Avg. TD Lg Av/G Rec Yds Avg. TD Lg Av/G  | 2007 7/0 5 56 11.2 0 19 8.0 0 0 0.0 0 0.0                     |
| 2007 5/3 59 262 4.4 1 16 52.4 5 -14 -2.8 0 2 -2.8   | Totals 11/0 5 56 11.2 0 19 5.1 0 0 0.0 0 0.0                  |
| 2007 373 37 202 111 1 10 3211 3 11 210 0 2 210  |   |
| #5, Tony Viola's Career Offensive Stats   | #81, Cameron Dohse's Career Stats                             |
| Year G/S Att Yds Avg. TD Lg Av/G Rec Yds Avg. TD Lg Av/G  | Year G/S Rec Yds Avg. TD Lg Av/G Rush Yds Avg. TD Lg Av/G     |
| 2004 13/0 12 76 6.3 0 35 5.8 0 0 0.0 0 0.0  | 2007 7/4 21 417 19.9 5 43 59.6 0 0 0.0 0 0.0                  |
| 2005 11/0 30 183 6.1 1 26 16.6 1 18 18.0 1 18 1.6   |   |
| 2006 10/0 12 53 4.4 0 11 5.3 1 -6 -6.0 0 0 -0.6   | #3, Marshall Dill's Career Stats                              |
| 2007 7/1 54 201 3.7 3 12 28.7 4 18 4.5 0 10 2.6   | Year G/S Rec Yds Avg. TD Lg Av/G Rush Yds Avg. TD Lg Av/G     |
| Totals 41/1 108 513 4.8 4 35 12.5 6 30 5.0 1 18 0.7   | 2007 2/0 4 28 7.0 0 9 14.0 0 0 0.0 0 0.0                      |
|   |   |
| #33, Thomas Schonder's Career Stats   | #88, Terreon Conyers' Career Stats                            |
| Year G/S Att Yds Avg. TD Lg Av/G Rec Yds Avg. TD Lg Av/G  | Year G/S Rec Yds Avg. TD Lg Av/G Rush Yds Avg. TD Lg Av/G     |
| 2007 6/0 33 144 4.4 1 29 24.0 2 16 8.0 0 12 2.7   | 2007 2/0 1 7 7.0 0 7 3.5 0 0 0.0 0 0.0                        |
|   |   |
| Matt Otey's Career Stats  | #4, D.J. McAulay's Career Stats                               |
| Year G/S Att Yds Avg. TD Lg Av/G Rec Yds Avg. TD Lg Av/G  | Year G/S Rec Yds Avg. TD Lg Av/G Rush Yds Avg. TD Lg Av/G     |
| 2004 13/0 2 6 3.0 0 5 0.5 2 4 2.0 1 3 0.3   | 2005 9/0 2 49 24.5 0 39 5.4 1 -4 -4.0 0 0 -0.4                |
| 2005 10/1 0 0 0.0 1 0 0.0 2 5 2.5 2 3 0.5   | 2006 8/3 21 307 14.6 2 49 38.4 4 39 9.8 0 27 6.1              |
| 2006 7/2 0 0 0.0 0 0.0 1 2 2.0 1 2 0.3  | <u>2007 1/1 7 162 23.1 1 40 162.0 1 6 6.0 0 6 6.0</u>         |
| <u>2007 5/0 0 0 0.0 0 0.0 1 10 10.0 0 10 5.0</u>  | Totals 18/4 30 518 17.3 3 49 28.8 6 41 6.8 0 27 2.3           |
| Totals 35/3 2 6 3.0 1 0 0.2 6 21 3.5 4 10 0.6   |   |
|   | #86, Drew Atchison's Career Stats                             |
| #45, Graham Falbo's Career Stats  | Year G/S Rec Yds Avg. TD Lg Av/G                              |
| Year G/S Att Yds Avg. TD Lg Av/G Rec Yds Avg. TD Lg Av/G  | 2005 4/0 0 0 0.0 0 0.0  |
| 2004 2/0 0 0 0.0 0 0.0 0 0 0.0 0 0 0.0  | 2006 11/5 12 183 15.2 2 57 16.6                               |
| 2005 6/0 0 0 0.0 0 0.0 0 0 0.0 0 0.0 0 0.0  | <u>2007 7/7 22 363 16.5 3 50 51.9</u>                         |
| 2006 Did Not Play   | Totals 22/12 34 546 16.1 5 57 24.8                            |
| <u>2007 7/1 0 0 0.0 0 0.0 2 15 7.5 0 10 3.8</u>   |   |
| Totals 15/1 0 0 0.0 0 0.0 2 15 7.5 0 10 1.0   | #98, Rob Varno's Career Stats                                 |
|   | Year G/S Rec Yds Avg. TD Lg Av/G                              |
| #43, Jimmy Hoboson's Career Stats   | 2006 11/0 0 0 0.0 0 0.0                                       |
| Year G/S Att Yds Avg. TD Lg Av/G Rec Yds Avg. TD Lg Av/G  | <u>2007 7/0 10 111 11.1 0 32 15.9</u>                         |
| 2007 6/0 2 8 4.0 0 4 1.3 0 0 0.0 0 0.0  | Totals 17/0 10 111 11.1 0 32 6.5                              |
|   |   |

# 2007 Tribe Football William and Mary Overall Team Statistics (as of Oct 22, 2007) All games

| TEAM STATISTICS                 |        |         |       | WM         |    | OPP     |
|---------------------------------|--------|---------|-------|------------|----|---------|
| SCORING                         | ·      |         | 2     | <br>:17    |    | 255     |
| Points Per Game                 |        |         | 31    | . 0        |    | 36.4    |
| FIRST DOWNS                     |        |         |       | .59        |    | 145     |
| Rushing                         |        |         |       | 58         |    | 85      |
| Passing                         |        |         |       | 93         |    | 50      |
| Penalty                         |        |         |       | 8          |    | 10      |
| RUSHING YARDAGE                 |        |         | 8     | 45         |    | 1541    |
| Yards gained rushing            |        |         | 10    | 57         |    | 1669    |
| Yards lost rushing              |        |         | 2     | 12         |    | 128     |
| Rushing Attempts                |        |         | 2     | 60         |    | 303     |
| Average Per Rush                |        |         | 3     | . 2        |    | 5.1     |
| Average Per Game                |        |         | 120   | . 7        |    | 220.1   |
| TDs Rushing                     |        |         |       | 13         |    | 17      |
| PASSING YARDAGE                 |        |         | 21    | .31        |    | 1186    |
| Att-Comp-Int                    |        | 24      | 8-144 | -4         | 17 | 9-116-5 |
| Average Per Pass                |        |         | 8     | . 6        |    | 6.6     |
| Average Per Catch               |        |         | 14    | . 8        |    | 10.2    |
| Average Per Game                |        |         | 304   | . 4        |    | 169.4   |
| TDs Passing                     |        |         |       | 14         |    | 13      |
| TOTAL OFFENSE                   |        |         | 29    | 76         |    | 2727    |
| Total Plays                     |        |         | 5     | 808        |    | 482     |
| Average Per Play                |        |         | 5     | . 9        |    | 5.7     |
| Average Per Game                |        |         | 425   | 5.1        |    | 389.6   |
| KICK RETURNS: #-YARDS           |        |         | 36-8  | 22         |    | 34-661  |
| PUNT RETURNS: #-YARDS           |        |         | 11-   | 45         |    | 20-267  |
| <pre>INT RETURNS: #-YARDS</pre> |        |         | 5-    | 78         |    | 4-78    |
| KICK RETURN AVERAGE             |        |         | 22    | . 8        |    | 19.4    |
| PUNT RETURN AVERAGE             |        |         | 4     | . 1        |    | 13.4    |
| INT RETURN AVERAGE              |        |         | 15    | . 6        |    | 19.5    |
| FUMBLES-LOST                    |        |         | 10    | -5         |    | 9-3     |
| PENALTIES-YARDS                 |        |         | 34-2  | 81         |    | 49-424  |
| Average Per Game                |        |         | 40    | .1         |    | 60.6    |
| PUNTS-YARDS                     |        |         | 32-11 | .79        |    | 30-1186 |
| Average Per Punt                |        |         | 36    | . 8        |    | 39.5    |
| Net punt average                |        |         |       | . 5        |    | 38.0    |
| TIME OF POSSESSION/GAME         |        |         | 29:   |            |    | 30:29   |
| 3RD-DOWN CONVERSIONS            |        |         | 37/   | 97         |    | 36/92   |
| 3rd-Down Pct                    |        |         |       | 88         |    | 39%     |
| 4TH-DOWN CONVERSIONS            |        |         |       | 17         |    | 5/12    |
| 4th-Down Pct                    |        |         |       | <b>7</b> % |    | 42%     |
| SACKS BY-YARDS                  |        |         | 8-    | 44         |    | 17-110  |
| MISC YARDS                      |        |         |       | 28         |    | 2       |
| TOUCHDOWNS SCORED               |        |         |       | 28         |    | 32      |
| FIELD GOALS-ATTEMPTS            |        |         |       | ·10        |    | 11-11   |
| PAT-ATTEMPTS                    |        |         | 28-   |            |    | 28-29   |
| ATTENDANCE                      |        |         | 310   |            |    | 88906   |
| Games/Avg Per Game              |        |         | 3/103 | 554        |    | 4/22226 |
| Neutral Site Games              | • •    |         |       |            |    | 0/0     |
| SCORE BY QUARTERS 1st 2         | nd<br> | 3rd<br> | 4th   | OT<br>     |    | Total   |
| William and Mary 31             | 75     | 45      | 52    | 14         | _  | 217     |
| <b>-</b>                        | 68     | 37      | 61    | 7          | _  | 255     |
|                                 |        |         |       |            |    |         |

# 2007 Tribe Football William and Mary Overall Individual Statistics (as of Oct 22, 2007) All games

| C. Marriner  5  | RUSHING         |    | Att Gain Loss Net Avg TD Long Avg/G PUNT RETURNS      |     | Yds | Avg TD Long |
|---|-----------------|----|---|-----|-----|-------------|
| Defician Holmes   |                 |    |   | 7   | 39  | 5.6 0 10    |
| Thomas Schonder    6  | Tony Viola      | 7  | 54 207 6 201 3.7 3 12 28.7 Derek Cox                  | 4   | 6   | 1.5 0 6     |
| Jamey Robining  | DeBrian Holmes  | 3  | 49 202 11 191 3.9 5 20 63.7 Total                     | 11  | 45  | 4.1 0 10    |
| Diamy Hobon   G   R   R   R   R   R   R   R   R   R   | Thomas Schonder | 6  | 33 151 7 144 4.4 1 29 24.0 Opponents                  | 20  | 267 | 13.4 1 60   |
| D.J. McAulay R.J. Archer R.J. R.J. R.J. R.J. R.J. R.J. R.J. R.J.              | Jake Phillips   | 7  | 52 181 106 75 1.4 3 20 10.7                           |     |     |             |
| R.J. Archer 7 1 1 0 1 - 1 - 1 0 0 0 0 0 0 0 0 0 0 0 0   | Jimmy Hobson    | 6  | 2 8 0 8 4.0 0 4 1.3 INTERCEPTIONS                     | No. | Yds | Avg TD Long |
| Eliott Mack 7   | D.J. McAulay    | 1  | 1 6 0 6 6.0 0 6 6.0                                   |     |     |             |
| Mike Potts  | R.J. Archer     | 7  | 1 0 1 -1 -1.0 0 0 -0.1 Derek Cox                      | 3   | 69  | 23.0 0 69   |
| David Miller 7 1 0 1 0 12 -12 -12 0 0 0 0 -1.7 Total  | Elliott Mack    | 7  | 3 19 20 -1 -0.3 0 19 -0.1 David Caldwell              | 1   | 9   | 9.0 0 9     |
| TEAM 5 8 4 0 19 -19 -19 -14 8 0 0 0 -3 8 Opponents 4 78 19.5 1 49 Total   | Mike Potts      | 4  | 1 0 9 -9 -9.0 0 0 -2.2 Sean Lissemore                 | 1   | 0   | 0.0 0 0     |
| Total   | David Miller    | 7  | 1 0 12 -12 -12.0 0 0 -1.7 Total                       | 5   | 78  | 15.6 0 69   |
| Opponents         7         303 1669         128 1541         5.1         17         48 220.1         KICK RETURNS         No.         Yds         Avg TD Long           PASSING         GP         Effic Att-Cmp-Int         Pct Yds         TD Lng Avg/G         David Caldwell         17         456         26.8         0         54           Jake Phillips         7         153.90         214-125-4         58.4         1978         14         73 282.6         Terrell Wells         4         90         22.5         0         24           Mike Potts         4         99.56         32-18-0         56.2         165         0         21         41.2         Thomas Schonder         2         42         21.0         0         29           David Miller         7         -0.80         1-1-0         10.0         -12         0         -1.7         Tony Viola         1         15.0         0         15           R.J. Archer         7         145.65         248-144-4         58.1         2131         14         73 304.4         Graham Falbo         1         9         0         0         0         0         10         1         0         0         0         0 <td< td=""><td>TEAM</td><td>5</td><td>4 0 19 -19 -4.8 0 0 -3.8 Opponents</td><td>4</td><td>78</td><td>19.5 1 49</td></td<>   | TEAM            | 5  | 4 0 19 -19 -4.8 0 0 -3.8 Opponents                    | 4   | 78  | 19.5 1 49   |
| PASSING GP Effic Att-Cmp-Int Pct Yds TD Lng Avg/G   | Total           | 7  | 260 1057 212 845 3.2 13 29 120.7                      |     |     |             |
| The contribution of the c | Opponents       | 7  | 303 1669 128 1541 5.1 17 48 220.1 KICK RETURNS        | No. | Yds | Avg TD Long |
| Jake Phillips         7         153.90         214-125-4         58.4 1978         14         73 282.6         Terrell Wells         4         90.25.5         0.24         0.29         0.24         Mike Potts         4         99.56         32-18-0         56.2 165         0         21 41.2         Thomas Schonder         2         42         21.0         0         29         29         20 24         21.0         0         29         20         0         -1.7         Tony Viola         1         15         15.0         <  | PASSING         | GP | Effic Att-Cmp-Int Pct Yds TD Lng Avg/G David Caldwell | 17  | 456 | 26.8 0 54   |
| Mike Potts  |                 |    | C. Marriner   | 9   | 203 | 22.6 0 38   |
| David Miller 7 -0.80  | Jake Phillips   | 7  | 153.90 214-125-4 58.4 1978 14 73 282.6 Terrell Wells  | 4   | 90  | 22.5 0 24   |
| R.J. Archer 7 0.00 1-0-0 0.0 0 0 0 0.0 DeBrian Holmes 1 7 7.0 0 7 Total   | Mike Potts      | 4  | 99.56 32-18-0 56.2 165 0 21 41.2 Thomas Schonder      | 2   | 42  | 21.0 0 29   |
| Total   | David Miller    | 7  | -0.80 1-1-0 100.0 -12 0 0 -1.7 Tony Viola             | 1   | 15  | 15.0 0 15   |
| Opponents         7         138.84         179-116-5         64.8         1186         13         39         169.4         Jimmy Hobson         1         0         0.0         0         0         5           RECEIVING         GP         No.         Yds         Avg         TD         Long         Avg/G         Opponents         34         661         19.4         0         37           R.J. Archer         7         25         305         12.2         0         34         43.6         FUMBLE RETURNS         No.         Yds         Avg TD         Long           Elliott Mack         7         24         446         18.6         4         73         63.7   | R.J. Archer     | 7  | 0.00 1-0-0 0.0 0 0 0.0 DeBrian Holmes                 | 1   | 7   | 7.0 0 7     |
| Total   | Total           | 7  | 145.65 248-144-4 58.1 2131 14 73 304.4 Graham Falbo   | 1   | 9   | 9.0 0 9     |
| RECEIVING GP No. Yds Avg TD Long Avg/G  | Opponents       | 7  | 138.84 179-116-5 64.8 1186 13 39 169.4 Jimmy Hobson   | 1   | 0   | 0.0 0 0     |
| R.J. Archer 7 25 305 12.2 0 34 43.6 FUMBLE RETURNS No. Yds Avg TD Long Elliott Mack 7 24 446 18.6 4 73 63.7   |                 |    | Total   | 36  | 822 | 22.8 0 54   |
| Elliott Mack 7 24 446 18.6 4 73 63.7  Drew Atchison 7 22 363 16.5 3 50 51.9  Cameron Dohse 7 21 417 19.9 5 43 59.6  Rob Varno 7 10 111 11.1 0 32 15.9  D.J. McAulay 1 7 162 23.1 1 40 162.0  Joe Nicholas 5 7 151 21.6 1 43 30.2  Eric Robertson 7 5 5 6 11.2 0 19 8.0  C. Marriner 5 5 -14 -2.8 0 2 -2.8  DeBrian Holmes 3 4 40 10.0 0 18 13.3  Marshall Dill 2 4 28 7.0 0 9 14.0  Tony Viola 7 4 18 4.5 0 10 2.6  Thomas Schonder 6 2 16 8.0 0 12 2.7  Graham Falbo 7 2 15 7.5 0 10 2.1  Matt Otey 5 1 10 10.0 0 7 3.5  Total 7 144 2131 14.8 14 73 304.4   | RECEIVING       | GP | No. Yds Avg TD Long Avg/G Opponents                   | 34  | 661 | 19.4 0 37   |
| Drew Atchison 7 22 363 16.5 3 50 51.9 Terrell Wells 1 28 28.0 1 28 Cameron Dohse 7 21 417 19.9 5 43 59.6 Total  | R.J. Archer     | 7  | 25 305 12.2 0 34 43.6 FUMBLE RETURNS                  | No. | Yds | Avg TD Long |
| Cameron Dohse 7 21 417 19.9 5 43 59.6 Total   | Elliott Mack    | 7  | 24 446 18.6 4 73 63.7                                 |     |     |             |
| Rob Varno 7 10 111 11.1 0 32 15.9 Opponents 1 2 2.0 0 2 D.J. McAulay 1 7 162 23.1 1 40 162.0 Joe Nicholas 5 7 151 21.6 1 43 30.2 Eric Robertson 7 5 56 11.2 0 19 8.0 C. Marriner 5 5 5 -14 -2.8 0 2 -2.8 DeBrian Holmes 3 4 40 10.0 0 18 13.3 Marshall Dill 2 4 28 7.0 0 9 14.0 Tony Viola 7 4 18 4.5 0 10 2.6 Thomas Schonder 6 2 16 8.0 0 12 2.7 Graham Falbo 7 2 15 7.5 0 10 2.1 Matt Otey 5 1 10 10.0 0 7 3.5 Total 7 144 213 14.8 14 73 304.4  | Drew Atchison   | 7  | 22 363 16.5 3 50 51.9 Terrell Wells                   | 1   | 28  | 28.0 1 28   |
| D.J. McAulay 1 7 162 23.1 1 40 162.0  Joe Nicholas 5 7 151 21.6 1 43 30.2  Eric Robertson 7 5 56 11.2 0 19 8.0  C. Marriner 5 5 -14 -2.8 0 2 -2.8  DeBrian Holmes 3 4 40 10.0 0 18 13.3  Marshall Dill 2 4 28 7.0 0 9 14.0  Tony Viola 7 4 18 4.5 0 10 2.6  Thomas Schonder 6 2 16 8.0 0 12 2.7  Graham Falbo 7 2 15 7.5 0 10 2.1  Matt Otey 5 1 10 10.0 0 7 3.5  Total 7 144 2131 14.8 14 73 304.4   | Cameron Dohse   | 7  | 21 417 19.9 5 43 59.6 Total                           | 1   | 28  | 28.0 1 28   |
| Joe Nicholas 5 7 151 21.6 1 43 30.2  Eric Robertson 7 5 56 11.2 0 19 8.0  C. Marriner 5 5 7.14 -2.8 0 2 -2.8  DeBrian Holmes 3 4 40 10.0 0 18 13.3  Marshall Dill 2 4 28 7.0 0 9 14.0  Tony Viola 7 4 18 4.5 0 10 2.6  Thomas Schonder 6 2 16 8.0 0 12 2.7  Graham Falbo 7 2 15 7.5 0 10 2.1  Matt Otey 5 1 10 10.0 0 10 2.0  Terreon Conyers 2 1 7 7.0 0 7 3.5  Total 7 144 2131 14.8 14 73 304.4  | Rob Varno       | 7  | 10 111 11.1 0 32 15.9 Opponents                       | 1   | 2   | 2.0 0 2     |
| Eric Robertson 7 5 56 11.2 0 19 8.0 C. Marriner 5 5 -14 -2.8 0 2 -2.8 DeBrian Holmes 3 4 40 10.0 0 18 13.3 Marshall Dill 2 4 28 7.0 0 9 14.0 Tony Viola 7 4 18 4.5 0 10 2.6 Thomas Schonder 6 2 16 8.0 0 12 2.7 Graham Falbo 7 2 15 7.5 0 10 2.1 Matt Otey 5 1 10 10.0 0 10 2.0 Terreon Conyers 2 1 7 7.0 0 7 3.5 Total 7 144 2131 14.8 14 73 304.4   | D.J. McAulay    | 1  | 7 162 23.1 1 40 162.0                                 |     |     |             |
| C. Marriner 5 5 5 -14 -2.8 0 2 -2.8  DeBrian Holmes 3 4 40 10.0 0 18 13.3  Marshall Dill 2 4 28 7.0 0 9 14.0  Tony Viola 7 4 18 4.5 0 10 2.6  Thomas Schonder 6 2 16 8.0 0 12 2.7  Graham Falbo 7 2 15 7.5 0 10 2.1  Matt Otey 5 1 10 10.0 0 10 2.0  Terreon Conyers 2 1 7 7.0 0 7 3.5  Total 7 144 2131 14.8 14 73 304.4   | Joe Nicholas    | 5  | 7 151 21.6 1 43 30.2                                  |     |     |             |
| DeBrian Holmes 3 4 40 10.0 0 18 13.3  Marshall Dill 2 4 28 7.0 0 9 14.0  Tony Viola 7 4 18 4.5 0 10 2.6  Thomas Schonder 6 2 16 8.0 0 12 2.7  Graham Falbo 7 2 15 7.5 0 10 2.1  Matt Otey 5 1 10 10.0 0 10 2.0  Terreon Conyers 2 1 7 7.0 0 7 3.5  Total 7 144 2131 14.8 14 73 304.4  | Eric Robertson  | 7  | 5 56 11.2 0 19 8.0                                    |     |     |             |
| Marshall Dill 2 4 28 7.0 0 9 14.0 Tony Viola 7 4 18 4.5 0 10 2.6 Thomas Schonder 6 2 16 8.0 0 12 2.7 Graham Falbo 7 2 15 7.5 0 10 2.1 Matt Otey 5 1 10 10.0 0 10 2.0 Terreon Conyers 2 1 7 7.0 0 7 3.5 Total 7 144 2131 14.8 14 73 304.4  | C. Marriner     | 5  | 5 -14 -2.8 0 2 -2.8                                   |     |     |             |
| Tony Viola 7 4 18 4.5 0 10 2.6 Thomas Schonder 6 2 16 8.0 0 12 2.7 Graham Falbo 7 2 15 7.5 0 10 2.1 Matt Otey 5 1 10 10.0 0 10 2.0 Terreon Conyers 2 1 7 7.0 0 7 3.5 Total 7 144 2131 14.8 14 73 304.4  | DeBrian Holmes  | 3  | 4 40 10.0 0 18 13.3                                   |     |     |             |
| Thomas Schonder 6 2 16 8.0 0 12 2.7  Graham Falbo 7 2 15 7.5 0 10 2.1  Matt Otey 5 1 10 10.0 0 10 2.0  Terreon Conyers 2 1 7 7.0 0 7 3.5  Total   | Marshall Dill   | 2  | 4 28 7.0 0 9 14.0                                     |     |     |             |
| Graham Falbo 7 2 15 7.5 0 10 2.1 Matt Otey 5 1 10 10.0 0 10 2.0 Terreon Conyers 2 1 7 7.0 0 7 3.5 Total 7 144 2131 14.8 14 73 304.4   | Tony Viola      | 7  | 4 18 4.5 0 10 2.6                                     |     |     |             |
| Matt Otey 5 1 10 10.0 0 10 2.0  Terreon Conyers 2 1 7 7.0 0 7 3.5  Total  | Thomas Schonder | 6  | 2 16 8.0 0 12 2.7                                     |     |     |             |
| Terreon Conyers 2 1 7 7.0 0 7 3.5 Total 7 144 2131 14.8 14 73 304.4   | Graham Falbo    | 7  | 2 15 7.5 0 10 2.1                                     |     |     |             |
| Total 7 144 2131 14.8 14 73 304.4   | Matt Otey       | 5  | 1 10 10.0 0 10 2.0                                    |     |     |             |
|   | Terreon Conyers | 2  | 1 7 7.0 0 7 3.5                                       |     |     |             |
| Opponents 7 116 1186 10.2 13 39 169.4   | Total           | 7  | 144 2131 14.8 14 73 304.4                             |     |     |             |
|   | Opponents       | 7  | 116 1186 10.2 13 39 169.4                             |     |     |             |

# 2007 Tribe Football William and Mary Overall Individual Statistics (as of Oct 22, 2007) All games

| SCORING   TO   FG   Kick Rush Rev   Pas   DXP Saf Points   No   Saf Points   South   Saf Saf Points   Saf Saf Points   Saf  |                 |             |        | PA      | Ts     |     | I       |         |         |        |                 |     |       |            |       |       |      |       |       |
|---|-----------------|-------------|--------|---------|--------|-----|---------|---------|---------|--------|-----------------|-----|-------|------------|-------|-------|------|-------|-------|
| Brian Pate  | SCORING         | TD          | FGs    | Kick    | Rush   | Rcv | Pass    | DXP     | Saf     | Points |                 |     | -     |            |       |       |      |       |       |
| Cameron Dohse   | Brian Pate      | C           | 7-10   | 28-28   | 0-0    | 0   | 0-0     | 0       | 0       | 49     |                 |     |       |            |       |       |      |       |       |
| Elliott Mack  | DeBrian Holmes  | 5           | 0-0    | 0-0     | 0-0    | 0   | 0-0     | 0       | 0       | 30     | C. Marriner     | 5   | 59    | 262        | 0     | 262   | 52   | . 4   |       |
| Drew Atchison 3 0-0 0-0 0-0 0 0-0 0 0 0 18 Mike Potts 4 33 -9 165 156 39.0  Jake Phillips 3 0-0 0-0 0-0 0-0 0 0-0 0 0 18 Thomas Schonder 6 33 144 0 144 24.0  Tony Viola 3 0-0 0-0 0-0 0-0 0 0-0 0 0 18 Jimmy Hobson 6 2 8 0 8 1.3  Thomas Schonder 1 0-0 0-0 0-0 0 0-0 0 0 0 6 D.J. McAulay 1 1 1 6 0 6 6 6.0  Joe Nicholas 1 0-0 0-0 0-0 0 0-0 0 0 0 6 R.J. Archer 7 2 -1 0 -1 0-1  C. Marriner 1 0-0 0-0 0-0 0 0-0 0 0 6 Elliott Mack 7 3 -1 0 0 -1 -0.1  D.J. McAulay 1 0-0 0-0 0-0 0 0-0 0 0 6 Elliott Mack 7 3 -1 0 0 -1 -0.1  D.J. McAulay 1 0-0 0-0 0-0 0 0 0 0 6 Elliott Mack 7 3 -1 0 0 -1 -0.1  Terrell Wells 1 0-0 0-0 0-0 0 0 0 0 0 6 David Miller 7 2 -12 -12 -24 -3.4  Total 28 7-10 28-28 0-0 0 0-0 0 0 255 Opponents 7 508 845 2131 2976 425.1  Opponents 32 11-11 28-29 0-1 1 1-2 0 0 255 Opponents 7 482 1541 1186 2727 389.6  FIELD GOALS FCM-FGA Pct 01-19 20-29 30-39 40-49 50-99 Lg Blk  Frian Pate 7-10 70.0 1-1 2-2 1-3 3-4 0-0 43 0 Total 32 1179 36.8 48 0 5 8  Brian Pate (20),35 | Cameron Dohse   | 5           | 0-0    | 0-0     | 0-0    | 0   | 0-0     | 0       | 0       | 30     | Tony Viola      | 7   | 54    | 201        | 0     | 201   | . 28 | .7    |       |
| Jake Phillips 3 0-0 0-0 0-0 0 0-0 0 0 0 18 Thomas Schonder 6 33 144 0 144 24.0 Tony Viola 3 0-0 0-0 0-0 0 0-0 0 0 0 18 Jimmy Hobson 6 2 8 0 8 1.3 Thomas Schonder 1 0-0 0-0 0-0 0 0-0 0 0 0 6 D.J. McAulay 1 1 6 0 6 6 6.0 Joe Nicholas 1 0-0 0-0 0-0 0 0-0 0 0 0 6 R.J. Archer 7 2 -1 0 -1 -0.1 C. Marriner 1 0-0 0-0 0-0 0 0-0 0 0 6 Elliott Mack 7 3 -1 0 -1 -0.1 D.J. McAulay 1 0-0 0-0 0-0 0 0-0 0 0 6 Elliott Mack 7 3 -1 0 -1 -0.1 D.J. McAulay 1 0-0 0-0 0 0-0 0 0 0 6 TEAM 5 4 -19 0 -19 -3.8 Terrell Wells 1 0-0 0-0 0 0-0 0 0-0 0 0 6 David Miller 7 2 -12 -12 -24 -3.4 Total  | Elliott Mack    | 4           | 0-0    | 0-0     | 0-0    | 0   | 0-0     | 0       | 0       | 24     | DeBrian Holmes  | 3   | 49    | 191        | 0     | 191   | . 63 | .7    |       |
| Tony Viola 3 0-0 0-0 0-0 0-0 0 0-0 0 0 18 Jimmy Hobson 6 2 8 0 8 1.3  Thomas Schonder 1 0-0 0-0 0-0 0-0 0 0 0 0 6 D.J. McAulay 1 1 6 0 6 6.0  Joe Nicholas 1 0-0 0-0 0-0 0-0 0 0-0 0 0 6 R.J. Archer 7 2 -1 0 -1 -0.1  C. Marriner 1 0-0 0-0 0-0 0-0 0 0-0 0 0 6 Elliott Mack 7 3 -1 0 -1 -0.1  D.J. McAulay 1 0-0 0-0 0-0 0 0-0 0 0 6 Elliott Mack 7 3 -1 0 -1 -0.1  D.J. McAulay 1 0-0 0-0 0-0 0 0-0 0 0 6 David Miller 7 2 -12 -24 -3.4  Terrell Wells 1 0-0 0-0 0-0 0 0-0 0 0 0 6 David Miller 7 2 -12 -24 -3.4  Total 28 7-10 28-28 0-0 0 0-0 0 0 217 Total 7 508 845 2131 2976 425.1  Opponents 32 11-11 28-29 0-1 1 1-2 0 0 255 Opponents 7 482 1541 1186 2727 389.6   PUNTING No. Yds Avg Long TB FC 120  FIELD GOALS FGM-FGA Pct 01-19 20-29 30-39 40-49 50-99 Lg Blk  | Drew Atchison   | 3           | 0-0    | 0-0     | 0-0    | 0   | 0-0     | 0       | 0       | 18     | Mike Potts      | 4   | 33    | -9         | 165   | 156   | 39   | . 0   |       |
| Thomas Schonder 1 0-0 0-0 0-0 0-0 0 0 0 0 0 0 6 D.J. McAulay 1 1 6 0 6 6.0  Joe Nicholas 1 0-0 0-0 0-0 0-0 0 0 0 0 0 6 R.J. Archer 7 2 -1 0 -1 -0.1  C. Marriner 1 0-0 0-0 0-0 0-0 0 0 0 0 6 Elliott Mack 7 3 -1 0 -1 -0.1  D.J. McAulay 1 0-0 0-0 0-0 0-0 0 0 0 0 6 Elliott Mack 7 3 -1 0 -1 -0.1  D.J. McAulay 1 0-0 0-0 0-0 0 0 0 0 0 6 David Miller 7 2 -12 -12 -24 -3.4  Terrell Wells 1 0-0 0-0 0-0 0 0 0 0 0 0 0 0 David Miller 7 5 508 845 2131 2976 425.1  Opponents 32 11-11 28-29 0-1 1 1-2 0 0 255 Opponents 7 482 1541 1186 2727 389.6  FIELD GOALS FGM-FGA Pct 01-19 20-29 30-39 40-49 50-99 Lg Blk   | Jake Phillips   | 3           | 0-0    | 0-0     | 0-0    | 0   | 0-0     | 0       | 0       | 18     | Thomas Schonder | 6   | 33    | 144        | 0     | 144   | 24   | . 0   |       |
| Joe Nicholas  | Tony Viola      | 3           | 0-0    | 0-0     | 0-0    | 0   | 0-0     | 0       | 0       | 18     | Jimmy Hobson    | 6   | 2     | 8          | 0     | 8     | 3 1  | 3     |       |
| C. Marriner 1 0-0 0-0 0-0 0-0 0 0-0 0 0 6 Elliott Mack 7 3 -1 0 -1 -0.1  D.J. McAulay 1 0-0 0-0 0-0 0-0 0 0-0 0 0 6 TEAM 5 4 -19 0 -19 -3.8  Terrell Wells 1 0-0 0-0 0-0 0-0 0 0-0 0 0 6 David Miller 7 2 -12 -12 -12 -24 -3.4  Total   | Thomas Schonder | 1           | 0-0    | 0-0     | 0-0    | 0   | 0-0     | 0       | 0       | 6      | D.J. McAulay    | 1   | 1     | 6          | 0     | 6     | 5 6  | . 0   |       |
| D.J. McAulay 1 0-0 0-0 0-0 0 0 0 0 0 0 0 0 0 6 TEAM 5 4 -19 0 -19 -3.8  Terrell Wells 1 0-0 0-0 0-0 0 0 0 0 0 0 0 6 David Miller 7 2 -12 -12 -24 -3.4  Total  | Joe Nicholas    | 1           | 0-0    | 0-0     | 0-0    | 0   | 0-0     | 0       | 0       | 6      | R.J. Archer     | 7   | 2     | -1         | 0     | -1    | 0    | .1    |       |
| Terrell Wells 1 0-0 0-0 0-0 0 0-0 0 0 0 0 6 David Miller 7 2 -12 -12 -24 -3.4  Total  | C. Marriner     | 1           | 0-0    | 0-0     | 0-0    | 0   | 0-0     | 0       | 0       | 6      | Elliott Mack    | 7   | 3     | -1         | 0     | -1    | 0    | .1    |       |
| Total 28 7-10 28-28 0-0 0 0-0 0 0 217 Total 7 508 845 2131 2976 425.1  Opponents 32 11-11 28-29 0-1 1 1-2 0 0 0 255 Opponents 7 482 1541 1186 2727 389.6  PUNTING No. Yds Avg Long TB FC I20  FIELD GOALS FGM-FGA Pct 01-19 20-29 30-39 40-49 50-99 Lg Blk  | D.J. McAulay    | 1           | 0-0    | 0-0     | 0-0    | 0   | 0-0     | 0       | 0       | 6      | TEAM            | 5   | 4     | -19        | 0     | -19   | -3   | .8    |       |
| Opponents 32 11-11 28-29 0-1 1 1-2 0 0 255 Opponents 7 482 1541 1186 2727 389.6  PUNTING No. Yds Avg Long TB FC I20  FIELD GOALS FGM-FGA Pct 01-19 20-29 30-39 40-49 50-99 Lg Blk   | Terrell Wells   | 1           | 0-0    | 0-0     | 0-0    | 0   | 0-0     | 0       | 0       | 6      | David Miller    | 7   | 2     | -12        | -12   | -24   | ı –3 | . 4   |       |
| PUNTING No. Yds Avg Long TB FC I20  FIELD GOALS FGM-FGA Pct 01-19 20-29 30-39 40-49 50-99 Lg Blk  | Total           | 28          | 7-10   | 28-28   | 0-0    | 0   | 0-0     | 0       | 0       | 217    | Total           | 7   | 508   | 845        | 2131  | 2976  | 425  | .1    |       |
| FIELD GOALS FGM-FGA Pct 01-19 20-29 30-39 40-49 50-99 Lg Blk  | Opponents       | 32          | 11-11  | . 28–29 | 0-1    | 1   | 1-2     | 0       | 0       | 255    | Opponents       | 7   | 482 1 | 1541       | 1186  | 2727  | 389  | . 6   |       |
| David Miller 32 1179 36.8 48 0 5 8  Brian Pate 7-10 70.0 1-1 2-2 1-3 3-4 0-0 43 0 Total   | ELELD COM C     | ECM ECA     | D-4 0  | 1 10 2  | 0 20 2 |     | 0 40 4  | 10 50   | 00      | plb    | PUNTING         | No. | Yds   | Αv         | rg Lo | ng TE | 3 FC | : 120 | ) Blk |
| Opponents 30 1186 39.5 52 1 6 13  FG SEQUENCE William and Mary OPPONENTS  | GOALS           | rgm-rga<br> |        |         |        |     |         |         | -99<br> |        | David Miller    | 32  | 1179  | 36.        | .8    | 48 C  | ) 5  | . 8   | 3     |
| Opponents 30 1186 39.5 52 1 6 13  FG SEQUENCE William and Mary OPPONENTS  | Brian Pate      | 7-10        | 70.0   | 1-1     | 2-2    | 1-3 | 3-4     | . 0     | -0      | 43 0   | Total           | 32  | 1179  | 36.        | 8     | 48 (  | ) 5  | 8     | 3     |
| FG SEQUENCE William and Mary OPPONENTS  |                 |             |        |         |        |     |         |         |         |        |                 |     |       |            |       |       |      |       |       |
| KICKOFFS   No. Yds   Avg   TB   OB  | FG SEQUENCE     | Wil         | liam a | nd Mar  | v      | OP  | PONENT  | 'S      |         |        | ••              |     |       |            |       |       |      |       |       |
| VMI - (24) Brian Pate 35 1894 54.1 1 4 LIBERTY (43),(19) (37),(31) David Miller 4 194 48.5 0 0 Virginia Tech (22),33 (25),(27),(38) Total   |                 |             |        |         | •      |     |         |         |         |        | KICKOFFS        | No. | Yds   | s <i>1</i> | vq    | TB OF | 3    |       |       |
| VMI - (24) Brian Pate 35 1894 54.1 1 4 LIBERTY (43),(19) (37),(31) David Miller 4 194 48.5 0 0 Virginia Tech (22),33 (25),(27),(38) Total   | DELAWARE        | (20         | ),35   |         |        | _   |         |         |         |        |                 |     |       |            |       |       | _    |       |       |
| LIBERTY (43),(19) (37),(31) David Miller 4 194 48.5 0 0 Virginia Tech (22),33 (25),(27),(38) Total  | VMI             | _           | •      |         |        | (2  | 4)      |         |         |        | Brian Pate      | 35  | 1894  | 4 54       | 1.1   | 1 4   | Į    |       |       |
| Virginia Tech       (22),33       (25),(27),(38)       Total       39 2088 53.5 1 4         TOWSON       45,(36),(41)       (27),(20),(37)       Opponents       48 3032 63.2 9 4   | LIBERTY         | (43         | (19)   |         |        |     | •       | .)      |         |        |                 |     |       |            |       |       | )    |       |       |
| TOWSON 45, (36), (41) (27), (20), (37) Opponents 48 3032 63.2 9 4   | Virginia Tech   |             |        |         |        |     |         |         | 8)      |        |                 |     |       |            |       |       | ļ    |       |       |
| ••  | -               | -           |        | (41)    |        |     |         |         |         |        |                 |     |       |            |       |       |      |       |       |
|   |                 |             |        | ,       |        | _   | ,, ,    | , , , , | ,       |        | · <u></u>       |     |       | -          | -     |       |      |       |       |
| Maine - (32),(34)   |                 | _           | ,      |         |        | (3  | 2). (34 | 1)      |         |        |                 |     |       |            |       |       |      |       |       |

Numbers in (parentheses) indicate field goal was made.

2007 Tribe Football
William and Mary Overall Individual Statistics (as of Oct 22, 2007)
All games

| ALL PURPOSE     | G Rus |      |      | PR  |     |    |      | Avg/G |
|-----------------|-------|------|------|-----|-----|----|------|-------|
| David Caldwell  | 7     | 0    | 0    | 0   | 456 | 9  | 465  | 66.4  |
| C. Marriner     | 5     | 262  | -14  | 0   | 203 | 0  | 451  | 90.2  |
| Elliott Mack    | 7     | -1   | 446  | 0   | 0   | 0  | 445  | 63.6  |
| Cameron Dohse   | 7     | 0    | 417  | 0   | 0   | 0  | 417  | 59.6  |
| Drew Atchison   | 7     | 0    | 363  | 0   | 0   | 0  | 363  | 51.9  |
| R.J. Archer     | 7     | -1   | 305  | 39  | 0   | 0  | 343  | 49.0  |
| DeBrian Holmes  | 3     | 191  | 40   | 0   | 7   | 0  | 238  | 79.3  |
| Tony Viola      | 7     | 201  | 18   | 0   | 15  | 0  | 234  | 33.4  |
| Thomas Schonder | 6     | 144  | 16   | 0   | 42  | 0  | 202  | 33.7  |
| D.J. McAulay    | 1     | 6    | 162  | 0   | 0   | 0  | 168  | 168.0 |
| Joe Nicholas    | 5     | 0    | 151  | 0   | 0   | 0  | 151  | 30.2  |
| Rob Varno       | 7     | 0    | 111  | 0   | 0   | 0  | 111  | 15.9  |
| Terrell Wells   | 7     | 0    | 0    | 0   | 90  | 0  | 90   | 12.9  |
| Derek Cox       | 7     | 0    | 0    | 6   | 0   | 69 | 75   | 10.7  |
| Jake Phillips   | 7     | 75   | 0    | 0   | 0   | 0  | 75   | 10.7  |
| Eric Robertson  | 7     | 0    | 56   | 0   | 0   | 0  | 56   | 8.0   |
| Marshall Dill   | 2     | 0    | 28   | 0   | 0   | 0  | 28   | 14.0  |
| Graham Falbo    | 7     | 0    | 15   | 0   | 9   | 0  | 24   | 3.4   |
| Matt Otey       | 5     | 0    | 10   | 0   | 0   | 0  | 10   | 2.0   |
| Jimmy Hobson    | 6     | 8    | 0    | 0   | 0   | 0  | 8    | 1.3   |
| Terreon Conyers | 2     | 0    | 7    | 0   | 0   | 0  | 7    | 3.5   |
| Mike Potts      | 4     | -9   | 0    | 0   | 0   | 0  | -9   | -2.2  |
| David Miller    | 7     | -12  | 0    | 0   | 0   | 0  | -12  | -1.7  |
| TEAM            | 5     | -19  | 0    | 0   | 0   | 0  | -19  | -3.8  |
| Total           | 7     | 845  | 2131 | 45  | 822 | 78 | 3921 | 560.1 |
| Opponents       | 7     | 1541 | 1186 | 267 | 661 | 78 | 3733 | 533.3 |

2007 Tribe Football
William and Mary Overall Defensive Statistics (as of Oct 22, 2007)
All games

|                    |       |        | '   | <b>Tackles</b> |            | -Sacks- | Pas     | s Def- | 1   | -Fumble | s-I   | Blkd |     |
|--------------------|-------|--------|-----|----------------|------------|---------|---------|--------|-----|---------|-------|------|-----|
| DEFENSIVE LEADERS  | GP    | Solo   | Ast | Total          | TFL/Yds    | No-Yds  | Int-Yds | BrUp   | QBH | Rcv-Yds | FF    | Kick | Saf |
| 6 David Caldwell   | <br>7 | <br>35 | 30  | <br>65         | <br>4.5-14 |         | 1-9     | <br>1  |     |         | <br>1 |      |     |
| 44 Josh Rutter     | 7     | 22     | 35  | 57             | 1.0-5      | 1.0-5   | 1-3     | 4      | •   | 2-0     | _     | •    | •   |
| 21 Michael Pigram  | 7     | 24     | 28  | 52             | 3.0-6      | 1.0 5   | •       | 1      | 1   | 2 0     | •     | •    | •   |
| 17 R. Livingston   | 7     | 29     | 22  | 51             | 0.5-2      | •       | •       | 5      | _   | •       | •     | •    | •   |
| 97 Adrian Tracy    | 7     | 25     | 18  | 43             | 6.5-19     | 2.0-7   | •       | J      | 1   | •       | •     | •    | •   |
| 37 Derek Cox       | 7     | 22     | 10  | 32             | 1.0-2      | 2.0 /   | 3-69    | 5      | -   | •       | •     | •    | •   |
| 9 Max Harris       | 7     | 14     | 15  | 29             | 1.0-4      | •       |         | 2      | •   | •       | •     | •    | •   |
| 93 Sean Lissemore  | 6     | 10     | 15  | 25             | 2.5-15     | 2.0-14  | 1-0     | _      | 1   | •       | •     | •    | •   |
| 95 C.J. Herbert    | 7     | 7      | 16  | 23             | 1.5-4      | 2.0 14  | 1 0     | 2      | -   | •       | •     | 1    | •   |
| 13 Evan Francks    | 7     | 7      | 12  | 19             | 1.0-6      | 1.0-6   | •       | _      | 1   | •       | •     | -    | •   |
| 35 Ryan Horvath    | 4     | 8      | 10  | 18             | 1.0-1      | 2.0 0   | •       | •      | _   | •       | 1     | •    | •   |
| 22 David Houff     | 7     | 12     | 5   | 17             | 2.0 2      | •       | •       | •      | •   | •       | _     | •    | •   |
| 39 T.J. O'Neill    | 4     | 7      | 9   | 16             | •          | •       | •       | •      | •   | •       | •     | •    | •   |
| 50 Todd Reyher     | 7     | 4      | 10  | 14             | 1.0-3      | 0.5-1   | •       | •      | •   | •       | •     | •    | •   |
| 38 Terrell Wells   | 7     | 5      | 8   | 13             | 2.00       | 0.0 -   | •       | •      | •   | 1-28    | •     | •    | •   |
| 66 Derek Toon      | 6     | 3      | 10  | 13             | 2.5-9      | 0.5-2   | •       | •      | •   |         | •     | •    | •   |
| 54 N. Dewispeleare | 4     | 7      | 5   | 12             | 2.00       | 0.0 =   | •       | •      | •   | •       | •     | •    | •   |
| 42 Fred Johnson    | 7     | 5      | 5   | 10             | •          | •       | •       | •      | •   | •       | •     | •    | •   |
| 40 Michael Stover  | 6     | 4      | 6   | 10             | •          | •       | •       | •      | 1   | •       | •     | •    | •   |
| 48 Wes Steinman    | 6     | 4      | 5   | 9              | 1.0-2      | •       | •       | •      | _   | •       | •     | •    | •   |
| 26 Mike Alvarado   | 5     | 6      | 2   | 8              | 1.0-3      | •       | •       | •      | •   | •       | •     | •    | •   |
| 58 B. Jean-Pierre  | 6     | 4      | 4   | 8              | 1.5-10     | 1.0-9   | •       | 1      | •   | •       | •     | •    | •   |
| 98 Rob Varno       | 7     | 3      | 1   | 4              | 1.5 10     | 1.0 3   | •       | -      | •   | •       | •     | •    | •   |
| 80 Brian Pate      | 7     | 4      | -   | 4              | •          | •       | •       | •      | •   | •       | •     | •    | •   |
| 92 Ryan Jones      | 7     | 2      | 2   | 4              | 0.5-0      | •       | •       | •      | •   | •       | 1     | •    | •   |
| 24 Ben Cottingham  | 5     | _      | 3   | 3              | 0.5 0      | •       | •       | •      | •   | •       | -     | •    | •   |
| 86 Drew Atchison   | 7     | 2      | 1   | 3              | •          | •       | •       | •      | •   | •       | •     | •    | •   |
| 69 Carl Watts      | 4     | 2      | -   | 2              | •          | •       | •       | •      | 1   | •       | •     | •    | •   |
| 96 Daniel Pulley   | 2     | 2      | •   | 2              | •          | •       | •       | •      | _   | •       | •     | •    | •   |
| 46 Matt Otey       | 5     | _      | 2   | 2              | •          | •       | •       | •      | •   | •       | •     | •    | •   |
| 81 Cameron Dohse   | 7     | 1      | _   | 1              | •          | •       | •       | •      | •   | •       | •     | •    | •   |
| 41 S. Alexander    | 1     | -      | 1   | 1              | •          | •       | •       | •      | •   | •       | •     | •    | •   |
| 5 Tony Viola       | 7     | •      | 1   | 1              | •          | •       | •       | •      | •   | •       | •     | •    | •   |
| 3 Marshall Dill    | 2     | •      | 1   | 1              | •          | •       | •       | •      | •   | •       | •     | •    | •   |
| 45 Graham Falbo    | 7     | 1      | -   | 1              | •          | •       | •       | •      | •   | •       | •     | •    | •   |
| 4 D.J. McAulay     | 1     | 1      | •   | 1              | •          | •       | •       | •      | •   | •       | •     | •    | •   |
| 16 R.J. Archer     | 7     | 1      | •   | 1              | •          | •       | •       | •      | •   | •       | 1     | •    | •   |
| 83 Gareth Hissong  | 2     | _      | •   | _              | •          | •       | •       | •      | 1   | •       | _     | •    | •   |
| Total              | 7     | 283    | 292 | 575            | 31–105     | 8-44    | 5-78    | 21     | 7   | 3-28    | 4     | 1    | •   |
| Opponents          | 7     | 260    | 280 | 540            | 48-207     | 17-110  | 4-78    | 36     | 10  | 5-2     | 6     | _    | •   |
| opponents          | ,     | 200    | 200 | 340            | 30 201     | 1, 110  | - 70    | 50     | -0  | J 2     | J     | •    | •   |