



### No. 12/15 William and Mary Tribe (7-2, 5-1 CAA)



No. 1 James Madison Dukes (8-1, 6-0 CAA)

#### **Game Day Information**

WILLIAM AND MARY "TRIBE" (7-2, 5-1 CAA) vs. JAMES MADISON "DUKES" (8-1, 6-0 CAA)

**Kickoff**: 1:30 p.m., Saturday, Nov. 15, 2008 **Site**: Bridgeforth Stadium (15,500, Artificial Grass)

Radio: 1 p.m. - Tribe Football Radio Network, including www.TribeAthletics.com (See next page)

**All-Time Series**: JMU leads, 16-14; JMU leads series in Harrisonburg, 8-5 **Last Meeting**: James Madison won, 55-34, on Oct. 21, 2005 in Williamsburg, Va.

Head Coaches: Jimmye Laycock (189-136-2/29th season); Mickey Matthews (72-45/10th season at JMU)

#### First and 10

After earning a 38-17 victory against Northeastern last weekend, the No. 12/15 Tribe will look to extend its five-game winning streak when it plays at top-ranked James Madison this Saturday at 1:30 p.m. In addition to its five-game winning streak, W&M has won seven of its last eight games, while the Dukes currently own an 8-1 record overall and a 6-0 mark in conference play. The Dukes control the all-time series, 16-14, and have won the last four meetings. The Tribe's last victory against JMU was a 27-24 win in Harrisonburg on Nov. 13, 2004. W&M currently ranks 12th nationally in total offense (425.67 ypg) and 14th in scoring offense (35.22 ppg). After earning CAA Rookie of the Week honors following the NU game, true freshman running back Jonathan Grimes currently ranks eighth in the country in all-purpose yards per game with 171.56. The College's defensive unit ranks 28th nationally in total defense (313.22 ypg) and 20th in pass efficiency defense (109.7). Junior defensive end Adrian Tracy ranks seventh nationally in sacks per game (.94) and is tied for ninth in tackles for a loss per game (1.67).

#### **2008 Tribe Schedule**

Date	Opponent	Score/Time			
Sept. 6	at N.C. State	L, 34-24			
Sept. 13	VMI	W, 52-17			
Sept. 20	NORFOLK STATE	W, 42-12			
0ct. 4	No. 14/16 VILLANOVA*	L, 38-28			
Oct. 11	at No. 4 New Hampshire*	W, 38-34			
Oct. 18	at Delaware*	W, 27-3			
Oct. 25	RHODE ISLAND*	W, 34-24			
Nov. 1	at Towson*	W, 34-14			
Nov. 8	NORTHEASTERN*	W, 38-17			
Nov. 15	at No. 1 James Madison*	1:30 p.m.			
Nov. 22	RICHMOND*	Noon			
*CAA conference game					

#### **2008 Dukes Schedule**

Date	Opponent	Score/Time
Aug. 30	at Duke	L, 31-7
Sept. 6	N.C. CENTRAL	W, 56-7
Sept. 13	MASSACHUSETTS	W, 52-38
Sept. 20	APPALACHIAN STATE	W, 35-32
Sept. 27	at Maine	W, 24-10
0ct. 4	HOFSTRA	W, 56-0
0ct. 11	at Richmond	W, 38-31
Oct. 25	at Villanova	W, 23-19
Nov. 1	DELAWARE	W, 41-7
Nov. 15	WILLIAM & MARY	1:30 p.m.
Nov. 22	at Towson	1 p.m.
*CAA confe	erence game	



Table of ContentsMedia Information2W&M Football Radio Network2W&M Sports Information Staff2Projected Depth Chart and Start Chart3This Week's Opponent: James Madison4Tale of the Tape4W&M Football Quick Facts5W&M Football Game Notes5The Tribe in 20086Scouting the 2008 Opponents6CAA Football Information7National Rankings8Tribe Football Record Watch9-102008 W ℰM Quarterback Club Awards162008 Honor Roll17Head Coach Jimmye Laycock18W&M Football Rosters19-20Season Game-By-Game Starters21Tribe in the Red Zone21W&M Single-Game Highs23Long Plays of the Season23Top Offensive Performances24Scoring Drives Chart25The Last Time It Happened26W&M Single-Game Records27Individual Career-Highs28Career Statistics302008 Game-By-Game Results312008 Season Statistics36	
W&M Football Radio Network       2         W&M Sports Information Staff.       2         Projected Depth Chart and Start Chart       3         This Week's Opponent: James Madison       4         Tale of the Tape.       4         W&M Football Quick Facts       5         W&M Football Game Notes       5         The Tribe in 2008       6         Scouting the 2008 Opponents       6         CAA Football Information       7         National Rankings       8         Tribe Football Record Watch       9-10         2008 W ♂M Quarterback Club Awards       16         2008 Honor Roll       17         Head Coach Jimmye Laycock       18         W&M Football Rosters       19-20         Season Game-By-Game Starters       21         Tribe in the Red Zone       21         W&M Single-Game Highs       22         Opponent Single-Game Highs       23         Long Plays of the Season       23         Top Offensive Performances       24         Scoring Drives Chart       25         The Last Time It Happened       26         W&M Single-Game Records       27         Individual Career-Highs       28         Career St	Table of Contents
W&M Sports Information Staff.       2         Projected Depth Chart and Start Chart       3         This Week's Opponent: James Madison       4         Tale of the Tape.       4         W&M Football Quick Facts       5         W&M Football Game Notes       5         The Tribe in 2008       6         Scouting the 2008 Opponents       6         CAA Football Information       7         National Rankings       8         Tribe Football Record Watch       9-10         2008 W ℰ M Quarterback Club Awards       16         2008 Honor Roll       17         Head Coach Jimmye Laycock       18         W&M Football Rosters       19-20         Season Game-By-Game Starters       21         Tribe in the Red Zone       21         W&M Single-Game Highs       22         Long Plays of the Season       23         Top Offensive Performances       24         Scoring Drives Chart       25         The Last Time It Happened       26         W&M Single-Game Records       27         Individual Career-Highs       28         Career Statistics       30         2008 Game-By-Game Results       31	
Projected Depth Chart and Start Chart	W&M Football Radio Network 2
This Week's Opponent: James Madison. 4 Tale of the Tape. 4 W&M Football Quick Facts 5 W&M Football Quick Facts 5 The Tribe in 2008 6 Scouting the 2008 Opponents 6 CAA Football Information 7 National Rankings 8 Tribe Football Record Watch 9-10 2008 W&M Quarterback Club Awards 16 2008 Honor Roll 17 Head Coach Jimmye Laycock 18 W&M Football Rosters 19-20 Season Game-By-Game Starters 21 Tribe in the Red Zone 21 W&M Single-Game Highs 22 Opponent Single-Game Highs 23 Long Plays of the Season 23 Top Offensive Performances 24 Scoring Drives Chart 25 The Last Time It Happened 26 W&M Single-Game Records 27 Individual Career-Highs 28 Career Statistics 30 2008 Game-By-Game Results 31	W&M Sports Information Staff 2
Tale of the Tape4W&M Football Quick Facts5W&M Football Game Notes5The Tribe in 20086Scouting the 2008 Opponents6CAA Football Information7National Rankings8Tribe Football Record Watch9-102008 W&M Quarterback Club Awards162008 Honor Roll17Head Coach Jimmye Laycock18W&M Football Rosters19-20Season Game-By-Game Starters21Tribe in the Red Zone21W&M Single-Game Highs22Opponent Single-Game Highs23Long Plays of the Season23Top Offensive Performances24Scoring Drives Chart25The Last Time It Happened26W&M Single-Game Records27Individual Career-Highs28Career Statistics302008 Game-By-Game Results31	Projected Depth Chart and Start Chart
W&M Football Quick Facts       5         W&M Football Game Notes       5         The Tribe in 2008       6         Scouting the 2008 Opponents       6         CAA Football Information       7         National Rankings       8         Tribe Football Record Watch       9-10         2008 W M Quarterback Club Awards       16         2008 Honor Roll       17         Head Coach Jimmye Laycock       18         W&M Football Rosters       19-20         Season Game-By-Game Starters       21         Tribe in the Red Zone       21         W&M Single-Game Highs       22         Opponent Single-Game Highs       23         Long Plays of the Season       23         Top Offensive Performances       24         Scoring Drives Chart       25         The Last Time It Happened       26         W&M Single-Game Records       27         Individual Career-Highs       28         Career Statistics       30         2008 Game-By-Game Results       31	This Week's Opponent: James Madison 4
W&M Football Game Notes       5         The Tribe in 2008       6         Scouting the 2008 Opponents       6         CAA Football Information       7         National Rankings       8         Tribe Football Record Watch       9-10         2008 W ॐM Quarterback Club Awards       16         2008 Honor Roll       17         Head Coach Jimmye Laycock       18         W&M Football Rosters       19-20         Season Game-By-Game Starters       21         Tribe in the Red Zone       21         W&M Single-Game Highs       22         Opponent Single-Game Highs       23         Long Plays of the Season       23         Top Offensive Performances       24         Scoring Drives Chart       25         The Last Time It Happened       26         W&M Single-Game Records       27         Individual Career-Highs       28         Career Statistics       30         2008 Game-By-Game Results       31	
The Tribe in 2008       6         Scouting the 2008 Opponents       6         CAA Football Information       7         National Rankings       8         Iribe Football Record Watch       9-10         2008 W M Quarterback Club Awards       16         2008 Honor Roll       17         Head Coach Jimmye Laycock       18         W&M Football Rosters       19-20         Season Game-By-Game Starters       21         Iribe in the Red Zone       21         W&M Single-Game Highs       22         Opponent Single-Game Highs       23         Long Plays of the Season       23         Top Offensive Performances       24         Scoring Drives Chart       25         The Last Time It Happened       26         W&M Single-Game Records       27         Individual Career-Highs       28         Career Statistics       30         2008 Game-By-Game Results       31	W&M Football Quick Facts 5
Scouting the 2008 Opponents 6 CAA Football Information 7 National Rankings 8 Tribe Football Record Watch 9-10 2008 W&M Quarterback Club Awards 16 2008 Honor Roll 17 Head Coach Jimmye Laycock 18 W&M Football Rosters 19-20 Season Game-By-Game Starters 21 Tribe in the Red Zone 21 Tribe in the Red Zone 21 W&M Single-Game Highs 22 Opponent Single-Game Highs 23 Long Plays of the Season 23 Top Offensive Performances 24 Scoring Drives Chart 25 The Last Time It Happened 26 W&M Single-Game Records 27 Individual Career-Highs 28 Career Statistics 30 2008 Game-By-Game Results 31	W&M Football Game Notes
CAA Football Information7National Rankings8Tribe Football Record Watch9-102008 W ℍ M Quarterback Club Awards162008 Honor Roll17Head Coach Jimmye Laycock18W&M Football Rosters19-20Season Game-By-Game Starters21Tribe in the Red Zone21W&M Single-Game Highs22Opponent Single-Game Highs23Long Plays of the Season23Top Offensive Performances24Scoring Drives Chart25The Last Time It Happened26W&M Single-Game Records27Individual Career-Highs28Career Statistics302008 Game-By-Game Results31	The Tribe in 2008
National Rankings8Tribe Football Record Watch9-102008 W & Quarterback Club Awards.162008 Honor Roll.17Head Coach Jimmye Laycock.18W&M Football Rosters.19-20Season Game-By-Game Starters.21Tribe in the Red Zone.21W&M Single-Game Highs.22Opponent Single-Game Highs.23Long Plays of the Season.23Top Offensive Performances.24Scoring Drives Chart.25The Last Time It Happened.26W&M Single-Game Records.27Individual Career-Highs.28Career Statistics.302008 Game-By-Game Results.31	Scouting the 2008 Opponents 6
Tribe Football Record Watch9-102008 W ॐM Quarterback Club Awards.162008 Honor Roll.17Head Coach Jimmye Laycock.18W&M Football Rosters.19-20Season Game-By-Game Starters.21Tribe in the Red Zone.21W&M Single-Game Highs.22Opponent Single-Game Highs.23Long Plays of the Season.23Top Offensive Performances.24Scoring Drives Chart.25The Last Time It Happened.26W&M Single-Game Records.27Individual Career-Highs.28Career Statistics.302008 Game-By-Game Results.31	CAA Football Information
2008 W &M Quarterback Club Awards       16         2008 Honor Roll       17         Head Coach Jimmye Laycock       18         W&M Football Rosters       19-20         Season Game-By-Game Starters       21         Tribe in the Red Zone       21         W&M Single-Game Highs       22         Opponent Single-Game Highs       23         Long Plays of the Season       23         Top Offensive Performances       24         Scoring Drives Chart       25         The Last Time It Happened       26         W&M Single-Game Records       27         Individual Career-Highs       28         Career Statistics       30         2008 Game-By-Game Results       31	National Rankings
2008 Honor Roll       17         Head Coach Jimmye Laycock       18         W&M Football Rosters       19-20         Season Game-By-Game Starters       21         Tribe in the Red Zone       21         W&M Single-Game Highs       22         Opponent Single-Game Highs       23         Long Plays of the Season       23         Top Offensive Performances       24         Scoring Drives Chart       25         The Last Time It Happened       26         W&M Single-Game Records       27         Individual Career-Highs       28         Career Statistics       30         2008 Game-By-Game Results       31	Tribe Football Record Watch
Head Coach Jimmye Laycock18W&M Football Rosters19-20Season Game-By-Game Starters21Tribe in the Red Zone21W&M Single-Game Highs22Opponent Single-Game Highs23Long Plays of the Season23Top Offensive Performances24Scoring Drives Chart25The Last Time It Happened26W&M Single-Game Records27Individual Career-Highs28Career Statistics302008 Game-By-Game Results31	2008 W & M Quarterback Club Awards
W&M Football Rosters.       19-20         Season Game-By-Game Starters       21         Tribe in the Red Zone       21         W&M Single-Game Highs       22         Opponent Single-Game Highs       23         Long Plays of the Season       23         Top Offensive Performances       24         Scoring Drives Chart       25         The Last Time It Happened       26         W&M Single-Game Records       27         Individual Career-Highs       28         Career Statistics       30         2008 Game-By-Game Results       31	
Season Game-By-Game Starters         21           Tribe in the Red Zone         21           W&M Single-Game Highs         22           Opponent Single-Game Highs         23           Long Plays of the Season         23           Top Offensive Performances         24           Scoring Drives Chart         25           The Last Time It Happened         26           W&M Single-Game Records         27           Individual Career-Highs         28           Career Statistics         30           2008 Game-By-Game Results         31	Head Coach Jimmye Laycock
Tribe in the Red Zone       21         W&M Single-Game Highs       22         Opponent Single-Game Highs       23         Long Plays of the Season       23         Top Offensive Performances       24         Scoring Drives Chart       25         The Last Time It Happened       26         W&M Single-Game Records       27         Individual Career-Highs       28         Career Statistics       30         2008 Game-By-Game Results       31	W&M Football Rosters
W&M Single-Game Highs       22         Opponent Single-Game Highs       23         Long Plays of the Season       23         Top Offensive Performances       24         Scoring Drives Chart       25         The Last Time It Happened       26         W&M Single-Game Records       27         Individual Career-Highs       28         Career Statistics       30         2008 Game-By-Game Results       31	Season Game-By-Game Starters
Opponent Single-Game Highs23Long Plays of the Season23Top Offensive Performances24Scoring Drives Chart25The Last Time It Happened26W&M Single-Game Records27Individual Career-Highs28Career Statistics302008 Game-By-Game Results31	Tribe in the Red Zone
Long Plays of the Season23Top Offensive Performances24Scoring Drives Chart25The Last Time It Happened26W&M Single-Game Records27Individual Career-Highs28Career Statistics302008 Game-By-Game Results31	W&M Single-Game Highs22
Top Offensive Performances24Scoring Drives Chart25The Last Time It Happened26W&M Single-Game Records27Individual Career-Highs28Career Statistics302008 Game-By-Game Results31	Opponent Single-Game Highs
Scoring Drives Chart25The Last Time It Happened26W&M Single-Game Records27Individual Career-Highs28Career Statistics302008 Game-By-Game Results31	Long Plays of the Season
The Last Time It Happened26W&M Single-Game Records27Individual Career-Highs28Career Statistics302008 Game-By-Game Results31	Top Offensive Performances
W&M Single-Game Records27Individual Career-Highs28Career Statistics302008 Game-By-Game Results31	Scoring Drives Chart
Individual Career-Highs28Career Statistics302008 Game-By-Game Results31	The Last Time It Happened
Career Statistics         30           2008 Game-By-Game Results         31	W&M Single-Game Records
2008 Game-By-Game Results	Individual Career-Highs
· ·	Career Statistics
2008 Season Statistics	2008 Game-By-Game Results
	2008 Season Statistics



## **MEDIA INFORMATION**

#### **W&M Media Relations Staff**

Pete Clawson (Primary Football Contact) Assistant A.D., Media Relations (0) 757-221-3369 (E) pmclaw@wm.edu

Rob Turner (Football Contact)
Associate Sports Information Director
(0) 757-221-3370 (E) rrturn@wm.edu

Kris Sears (Associate SID) (0) 757-221-3368 (E) kasear@wm.edu

Jake Skipper (Associate SID) (0) 757-221-3344 (E) jcskip@wm.edu

Scott Burns (Intern) (0) 757-221-3344 (E) sburns@wm.edu

Zable Stadium Press Box Phone: 757-221-3414 Sports Information Fax: 757-221-3412 Web Site: www.TribeAthletics.com Mailing Address:

751 Ukrop Way Williamsburg, VA 23185

#### Weekly CAA Football Coaches Call

Every Monday beginning Aug. 25 CAA football coaches will participate in teleconferences for the media from 10:00-12:10 (EST). Each coach will have a 10-minute slot to discuss his team and answer questions from the media. Members of the media are strongly encouraged to participate in the questioning. For the access number and password contact Scott Meyer in the CAA office at (804) 754-1616, x20.

10:00 CAA football update

10:10 Mike London, Richmond

10:20 Jimmye Laycock, William & Mary

10:30 Andy Talley, Villanova

10:40 Rocky Hager, Northeastern

10:50 Mickey Matthews, James Madison

11:00 Jack Cosgrove, Maine

11:10 Don Brown, Massachusetts

11:20 Darren Rizzi, Rhode Island

11:30 K.C. Keeler, Delaware

11:40 Sean McDonnell, New Hampshire

11:50 Dave Cohen, Hofstra

12:00 Gordy Combs, Towson

#### **CAA Football Press Box Phone Numbers**

Delaware 302-831-6199/302-831-2186 Hofstra 516-463-5247 James Madison 540-568-6521 Maine 207-581-1049 Massachusetts 413-545-3550 New Hampshire 603-862-2585 Northeastern 617-566-5956 Rhode Island 401-874-4616 Richmond 804-355-6110 Towson 410-704-3102 Villanova 610-519-5290 William and Mary 757-221-3414

#### Interview

All requests for interviews must be directed through the Sports Information Office. Players are available Monday morning until noon Thursday. Please call either Pete Clawson, or Rob Turner, with interview requests.

#### Weekly Press Conference

A press conference with head coach Jimmye Laycock will be held every Tuesday at noon at the Hospitality House in Williamsburg. Lunch is served around noon, followed by opening remarks and a question and answer session with Coach Laycock. Interviews with selected players will follow the luncheon. Please confirm your attendance with Pete Clawson in the Sports Information Office at least 24 hours in advance.

#### **Game Credentials**

Please make all press and photo requests at least one week in advance. Tickets and parking passes can be mailed with one week's notice. If not, tickets can be picked up, with proper credentials, at the Will Call Window at Zable Stadium on the morning of the game.

\*\*PARKING PASSES CANNOT BE LEFT AT WILL CALL\*\*

#### **Press Parking**

Parking for members of the working press is available just southeast of Zable Stadium in front of the Sadler Center. Parking is limited and media members are encouraged to arrive early.

#### **Photographers**

Please observe the NCAA rules, which prohibit photographers between the 25 yard lines.

#### **Press Box Services**

Located atop the East grandstand of Zable Stadium at Cary field, the press box officially opens two hours prior to kickoff. Pregame notes, flip cards and programs will be available prior to the start. Complete halftime statistics, as well as final team and individual statistics, are available immediately following the game.

#### Radio

Visiting radio lines may be rented by non-conference opponents through the Sports Information Office at a cost of \$75 per line. The radio booth for the visiting team is located at the south end of the press box on the lower level. Radio stations should make arrangements with the Sports Information Office at least a month in advance. Requests for the line will be honored on a first-come, first-served basis.

#### **Visiting Film Crews**

Space will be allotted in the West Press Box for film and video crews of visiting teams' coaches' shows. We will provide two spots per team.

#### Post-Game Procedures

Head coach Jimmye Laycock and the visiting coach will be available about 10 minutes after the game in an interview area located in the Laycock Football Center. Individual W&M players' names should be given to Pete Clawson during the fourth quarter and they will be made available in the interview room.

#### The William and Mary Football Radio Network

The W&M Athletics Department is in its third year of a partnership for the Tribe Radio Network with local stations, 92.3 FM "The Tide" and 107.9 FM "WBACH", as the network's Co-Flagships.

The partnership provides the College with solid coverage of the peninsula, as the station's combined footprint reaches from eastern areas of Richmond to the western parts of Norfolk. Tribe fans in Richmond will also be able to catch the action on 1450AM WCLM, which returns for its fourth season as an affiliate. Also, as usual, long-standing network member WBRG, AM 1050 of Lynchburg is back to carry all the action for 2007.

In addition to the radio coverage, all broadcasts can be heard live on the web at www.TribeAthletics.com, free of charge.

The College's long-standing broadcast team of team of Jay Colley and Bob Sheeran remain in place to deliver all the action of Tribe football over the airwaves.

William and	Mary Radio	<b>Network Affiliates</b>
"The Tide"	92.3 FM	Williamsburg
WBACH	107.9 FM	Williamsburg
WBRG	1050 AM	Lynchburg

1450 AM

WCLM





Richmond

## **DEPTH CHART**



#### Offensive Depth Chart: James Madison Game

Pos.	No.	Name	Elg.	Ht.	Wt.	Notes
WR	15	Chase Hill	SO	6-2	192	Second on team with 32 receptions; also has five TDs
	88	Terreon Conyers	SO	5-11	174	Had recorded at least two catches in three straight games
WR	4	D.J. McAulay	JR	5-11	180	Leads the team with eight TD receptions; averaging 19.6 yds per catch
	81	Cameron Dohse	SO.	6-0	177	Made one catch for eight yards at TU
TE	98	Rob Varno	JR	6-5	218	QB Club Off. P.O.W. at TU with five catches for 67 yards and a TD
	86	Alex Gottlieb	FR	6-3	230	Caught first career pass, for 30 yards, against URI
LT	77	Jake Marcey	RFR	6-4	308	W&M QB Club Off. P.O.W. at UD; started all nine games this season
	62	Thomas McCutcheon	JR	6-5	325	Earned playing time as a reserve this season
LG	79	Michael Grant	SR	6-5	296	Started 19 of the last 20 games
	66	Derek Toon	SO	6-3	278	Earned first career start at LG against VMI
C	53	Luke Hiteshew	SR	6-1	304	Started last 20 games; team's strongest lineman
	75	Eric O'Brien	SR	6-1	270	Earned playing time as a reserve this season
RG	56	C.J. Muse	JR	6-4	315	Started the last 22 games; made one start at RT (vs. NSU)
	63	Chris Sutton	RFR	6-2	267	Earned first career start against NSU
RT	72	Keith Hill, Jr.	SO	6-4	315	Returned to starting lineup after missing NSU game; eight starts in '08
	67	Kyle Allison	SO	6-2	300	Earned playing time as a reserve this season
QB	11	Jake Phillips	SR	6-3	209	55 career TD passes ranks third at the College
	16	R.J. Archer	JR	6-2	218	Made first career start at QB versus Villanova; threw for 307 yards
RB	25	Courtland Marriner	SO	5-9	177	Recorded a season-high 52 yards rushing at TU
	8	DeBrian Holmes	SR	5-9	198	Had three carries for 16 yards at UD
TB	34	Jonathan Grimes	FR	5-10	206	Ranks eighth nationally with 171.56 all-purpose yards per game
	23	Terrence Riggins	SO	6-1	234	Ranks second on the team with 295 yards rushing (8.0 yds per carry)

#### **Defensive Depth Chart: James Madison Game**

Pos.	No.	Name	Elg.	Ht.	Wt.	Notes
DE	97	Adrian Tracy	JR	6-4	244	Ranks seventh nationally in sacks per game (.94) and ninth in TFL (1.67)
	94	Ravi Pradhanang	RFR	6-3	253	Earned first career half sack against URI
DT	93	Sean Lissemore	JR	6-4	274	Honored as Tribe Club Special Teams P.O.W. at TU; totaled 2.0 TFL
	96	Daniel Pulley	JR	6-3	272	Has four total tackles this season with one sack
DT	99	Harold Robertson	RFR	6-0	290	Has 21 total tackles this season
	92	Mike Stover	SO.	6-3	253	Tallied first career sack at UD
DE	95	C.J. Herbert	JR	6-3	264	Recorded a TFL and a forced fumble vs. NSU
	40	Kyle O'Brien	SO	6-0	246	Honored as the W&M QB Club Special Teams POW vs. NSU
MLB	32	Jake Trantin	RFR	6-1	232	Totaled 34 tackles in last three games since moving to MLB
	50	Todd Re <u>v</u> her	SR	6-0	218	Has 15 total tackles this season
WLB	5	Michael Pigram	SR	5-10	219	Recovered a fumble at TU
	48	Wes Steinman	SO.	6-2	226	Earned playing time in the season opener at NCSU
SLB	21	Evan Francks	SO	5-11	212	Registered first career INT against URI
	41	Sheldon Alexander	JR	6-1	205	Blocked a punt against Villanova
CB	24	Ben Cottingham	SO	5-9	163	Recorded seven tackles (six solo) against URI
	42	Fred Johnson	JR	6-1	190	Totaled career-high 10 tackles with first career INT at UNH
SS	6	David Caldwell	JR	5-11	213	Returned an INT 62 yards for a TD against URI
	22	David Houff	SR	6-1	199	Garnered W&M QB Club Special Teams P.O.W. honors at UD
FS	26	Michael Alvarado	SO	6-0	194	Earned second INT of the season at TU
	17	Robert Livingston	JR	6-3	195	Tallied an INT in his first action of the season vs. NSU
CB	37	Derek Cox	SR	6-1	186	Earned second pick-six of season vs. NU; third in CAA with four INTs
	29	James Neal	RFR	5-9	185	Saw first collegiate action on special teams at UD

### Special Teams Depth Chart: James Madison Game

Pos.	No.	Name	Elg.	Ht.	Wt.	Notes
KR	34	Jonathan Grimes	FR	5-10	206	Returned a kickoff 97 yards for a touchdown against Villanova
	6	David Caldwell	JR	5-11	213	Totaled 153 return yards this season
PR	37	Derek Cox	SR	6-1	186	Recorded 89-yard return for a TD against Northeastern
	16	R.J. Archer	JR	6-2	218	Led the '07 squad with 41 punt return yards
PK/KO	80	Brian Pate	JR	5-9	175	10-for-12 on FG attempts this season, 2-for-3 beyond 40 yds
	87	David Miller	SO	6-0	180	Converted all five extra-point attempts vs. NSU
P	87	David Miller	SO	6-0	180	Averaging 41.0 yds per punt
	80	Brian Pate	JR	5-9	175	W&M's place-kicker
Н	16	R.J. Archer	JR	6-2	218	Spent past two seasons as team's starting place-holder
	7	Mike Callahan	SO	5-11	190	Reserve guarterback
LS	15	Chase Hill	SO	6-2	192	First year as starting long-snapper
	75	Eric O'Brien	SR	6-1	270	Reserve center
SS	56	C.J. Muse	JR	6-4	315	Handled short-snap duties last season
	57	Mike Schrift	RF	6-2	286	Reserve offensive lineman

#### Start Chart

Offense	2008	Streak	Career
Hiteshew (C)	9	20	29
Phillips (QB)	8	5	24
Muse (RG)	9	22	22
Mack (WR)	7	-	21
Grant (LG)	8	7	19
Archer (QB)	1	-	17
McAulay (WR)	9	9	13
Dohse (WR)	1	-	10
Varno (TE)	9	9	9
Marcey (LT)	9	9	9
Hill Jr. (RT)	8	6	8
Marriner (TB)	-	-	7
Hill (WR)	7	4	7
Grimes (TB)	6	6	6
Holmes (TB)	-	-	3
Riggins (TB)	3	-	3
Sutton (RG)	2	-	2
Conyers (WR)	2	2	2
Toon (OL)	1	-	1
Hobson (FB)	1	-	1

Defense	2008	Streak	Career
Cox (CB)	9	20	32
Rutter (ILB)	6	-	31
Herbert (DT)	9	31	31
Tracy (DE)	9	31	31
Pigram (OLB)	8	4	27
Caldwell (SS)	9	21	21
Lissemore (DT)	9	13	19
Livingston (FS)	2	-	13
Robertson (DT)	9	9	9
Trantin (OLB)	9	9	9
Cottingham (CB)	8	3	8
Alvarado (FS)	7	2	7
Francks	4	3	7
Houff (S)	-	-	4
Johnson (CB)	1	-	1
Alexander (S)	-	-	1
Stover (DT)	-	-	1

#### **Longest Active Streaks**

C.J. Herbert (DT)
Adrian Tracy (DE)
C.J. Muse (RT)
David Caldwell (SS)
Derek Cox (CB)
Luke Hiteshew (C)
Sean Lissemore (DT)

#### Most Career Starts (Active)

Derek Cox (CB)	32
Josh Rutter (ILB)	3
C.J. Herbert (DT)	3
Adrian Tracy (DE)	3
Luke Hiteshew (C)	29
Michael Pigram (OLB)	28
Jake Phillips (QB)	24
Flliott Mack (WR)	2



# This Week's Opponent

#### **James Madison Offensive Depth Chart**

WR	8	Rockeed McCarter	JR	6-3	215
	12	Mike Allen	FR	6-0	175
	5	Bosco Williams	JR	6-2	220
WR	10	Patrick Ward	SO	5-10	190
	26	Marcus Turner	SO.	6-1	175
	23	Kerby Long	FR	5-11	180
TE	85	Mike Caussin	JR	6-5	230
	44	Charlie Newman	JR	6-2	240
LT	76	Theo Sherman	SO.	6-4	300
	69	Donny Smith	JR	6-1	290
LG	78	Arthur Walker	SO	6-3	325
	55	Roane Babington	FR	6-2	280
C	62	Scott Lemn	SR	6-3	285
	69	Donny Smith	JR	6-1	290
RG	53	Dorian Brooks	JR	6-3	285
	75	Brett Ainsley	SO.	6-3	275
RT	60	Terrence Apted	SR	6-4	325
	57	Jerald Brown	SO.	6-4	245
FB	44	Charlie Newman	JR	6-2	240
	35	Donnell Brown	SO.	5-10	265
TB	14	Eugene Holloman	SR	5-11	185
	17	Griff Yancey	SO	5-10	195
	48	Jamal Sullivan	SO	5-9	205
QB	7	Rodney Landers	SR	6-1	220
	9	Drew Dudzik	SO	6-1	195

#### James Madison Defensive Denth Chart

DE	52	Arthur Moats	JR	6-2	240
	56	Shelton Johnson	SR	6-1	230
DT	98	J.D. Skolnitsky	JR	6-5	260
	77	Dominique White	JR	5-8	290
DT	58	Sam Daniels	JR	6-1	270
	93	Ronnell Brown	SO.	6-2	260
DE	99	Hassan Abdul-Wahid	SR	6-5	245
	95	Quintrel Thomas	SO.	6-5	255
LB	6	Vidal Nelson	FR	5-11	205
	45	Colin Fitz-Maurice	FR	6-1	200
LB	47	Jamie Veney	FR	6-3	215
	33	Reggie Hicks	JR	6-0	205
WS	2	Evan McCollough	SR	5-10	195
	28	Josh Baird	JR	5-10	180
SS	24	Pat Williams	FR	6-1	205
	32	Jon Williams	FR	6-0	190
CB	19	Scotty McGee	JR	5-9	180
	27	Taveion Cuffee	FR	5-11	180
CB	3	Darrieus Ramsey	SR	5-10	170
	1	Jamaris Sanders	JR	5-10	180
FS	34	Marcus Haywood	SR	6-0	190
	42	Brandon Randolph	JR	6-0	195
		·			

### James Madison Special Teams Depth Chart PV 20 Days Stangard SP 5 0 195

PK	20	Dave Stannard	SR	5-9	185
КО	40	Jason Pritchard	SR	6-0	250
	31	Matt Goff	SO.	6-0	190
Р	40	Jason Pritchard	SR	6-0	250
Н	9	Drew Dudzik	SO.	6-1	195
	31	Matt Goff	SO.	6-0	190
LS	44	Charlie Newman	JR	6-2	240
KR	19	Scotty McGee	JR	5-9	180
	3	Darriéus Ramsey	SR	5-10	170
PR	19	Scotty McGee	JR	5-9	180

#### Tale of the Tane

raio di tiio rapo					
Tribe vs. Dukes					
Pos.	W&M	JMU	Pos.		
WR & TE	6-2/197	5-11/186	DB		
OF Backs	5-11/197	6-0/205	LB		
OL & TE	6-4/293	6-3/254	DL		
DL	6-3/268	6-4/292	OL/TE		
LB	5-11/221	6-1/207	OF Backs		
DB	5-11/189	6-2/212	WR/TE		
* Averages reflect those of starters only.					

#### All-Time Series With James Madison

Series Record: JMU leads, 16-14

Series Record in Williamsburg: W&M leads, 9-8 Series Record in Harrisonburg: JMU leads, 8-5

Series Record at Neutral Sites: n/a

First Meeting: Oct. 14, 1978, W&M won, 32-7, in Williamsburg

#### **Last 10 All-Time Series Meetings**

LUST TO ALL THILL SCI	ics meetings	,		· ·
YearDate	Result	JMU Score	W&M Score	Location
19990ct. 16	L	30	20	Williamsburg
20000ct. 21	L	28	14	Harrisonburg
2001Nov. 10	W	10	17	Williamsburg
				Harrisonburg
				Williamsburg
				Harrisonburg
				Williamsburg
				Williamsburg
				Harrisonburg
				Williamsburg
* NCAA FCS Playoffs				

#### **James Madison Series Notes**

A Tribe Win vs. James Madison Would ...

- Stand as the College's second win, all-time, vs. a No. 1-ranked squad . . . W&M's last win over a No. 1 came during 2005 season when the Tribe defeated then top-ranked New Hampshire, 42-10.
- Snap the Tribe's current four-game losing streak vs. the Dukes . . . The Tribe's last win over James Madison came during the 2004 season when the Tribe rallied for a 27-24 win in Harrisonburg.
- Avenge last season's 55-34 home loss to the Dukes . . . The 21-point margin of defeat was the largest for a home conference game in Tribe history.
- Give the College an 8-2 record, marking its 10th season of eight wins, or better, in head coach Jimmye Laycock's 29-year tenure. Prior to his arrival in 1980, the program had posted just six seasons of eight or more wins in 80-plus years of football.
- Stand as the team's sixth-straight win in league play, which would equal the school record for longest conference winning streak in school history (the school record for consecutive league wins was established in 1993 when the Tribe won its final six games in conference play).
- Mark the squad's fourth-straight conference road win ... No Tribe team has ever won four league road games in a single season (since the Tribe first joined conference play in 1993).

#### The Last Meeting

WILLIAMSBURG, Va. (11/10/07) -- James Madison quarterback Rodney Landers rushed for 171 yards and two touchdowns, and Griff Yancey ran for three more scores to help the 16th-ranked Dukes roll past William and Mary, 55-34, at soldout Zable Stadium.

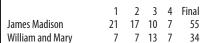
JMU scored on its first eight possessions and posted its highest point total in the rivalry, winning its fourth consecutive game in the series.

Landers set a JMU quarterback rushing record with his 171 yards on 18 attempts and also passed for another score, completing 9-of-15 attempts for 89 yards. Yancey rushed for 132 yards on 25 carries, as the Dukes netted 371 yards rushing.

Jake Phillips completed 14 of 24 attempts for 219 yards and three touchdowns, including a 52-yard scoring pass to Elliott Mack. Mack had five receptions for 128 yards.

Terrence Riggins scored on a 1-yard run, and Phillips threw an 18-yard scoring pass to Drew Atchison and a 23-yard touchdown pass to Courtland Marriner. Mike Potts came on in the fourth and threw a 24-yard touchdown pass to R.J. Archer, who had six catches for 74 yard.

Riggins was the Tribe's leading rusher with 39 yards in his second collegiate game. Marriner finished with 32 yards rushing on 10 attempts, and Phillips added 22 yards on 10 attempts.





Wide receiver Elliott Mack hauled in five receptions for 128 yards, including a 52-yard touchdown catch, in the Tribe's contest against James Madison last season.



- Ensure the College it would enter the final week of the season as one of at most three CAA teams with only one conference loss. Currently, a total of six conference teams have the chance of coming into the season's final week with eight, or more wins.
- Stand as a four-win improvement over the 2007 squad ... The +4 in the win column would tie the 2004 squad for the College's best one-year turnaround [since 1980] as it showed a four-game improvement over the 2003 unit (9-2 regular season in '04 vs. 5-5 mark in '03) during regular season play and then went on to establish the school record for wins with 11.
- Improve the Tribe's all-time record vs. James Madison to 15-16 ... The Tribe enters Saturday's game with a 5-8 all-time mark in Harrisonburg.
- Stand as W&M Head Coach Jimmye Laycock's 77th career victory in league play and 190th win of his 29-year coaching tenure.

#### **Team Notes**

#### Tough Task

How difficult is it to win in Harrisonburg? Since the Tribe pulled out its last-second, 27-24 win vs. the Dukes in 2004, James Madison has won 20 of its last 22 home games coming into Saturday's contest.

JMU's lone losses each came against Richmond (in 2005 and 2007) and were by a combined four points.

In its previous five home games this season, the only team to come within 14 points of the Dukes was three-time defending national champions Appalachian State, which suffered its only FCS loss of the year to JMU, 35-32. In its other four home contests, James Madison is outscoring its opposition by an average score of 51.5 - 13 (205-52).

#### **Good Company**

A win over James Madison would give the College a 6-1 league mark and make it the sixth W&M team since the Tribe joined the conference in 1993 to win six, or more, league games.

#### **Been Here Before**

Saturday's contest will be the third time in the College's last four visits to Harrisonburg that the teams will be playing the 10th game of its respective seasons with serious playoff implications on the line.

In 2002, the Tribe traveled to Bridgeforth Stadium with a 6-3 overall mark, needing a win a pair of wins to end the season in the playoff hunt and were handed a difficult 34-31 overtime loss that effectively ended its postseason chances.

The next visit (2004) was even more pressure packed, as the two teams met as top-10 programs in the season's 10th game. Just like this season's match up, JMU had a 6-0-league mark, while the College was sporting a 5-1-conference record. The Tribe prevailed, 27-24, on the game's last play, a 46-yard field goal by eventual All-American place-kicker Greg Kuehn, and went onto earn home field advantage through three rounds of the NCAA Playoffs.

#### Did You Know

Since first meeting in conference play in 1993, the two squads have played a total of four previous regular season games with each team having a national ranking (1994-96 and 2004). James Madison holds a 3-1 edge in those contests.

#### Simple Math

With a 6-0 league mark, and only the College and Villanova currently with one league loss, a James Madison win over W&M Saturday will ensure the Dukes at least a share of the conference crown (as it already has defeated the Wildcats earlier this season), while a Tribe victory will keep it in the mix to earn at least a part of its fourth conference crown since 1993.

#### It's a Winner

The Tribe's win over Towson (Nov. 1) secured the program its 19th winning season in head coach Jimmye Laycock's 29 years on campus.

The achievement becomes even more remarkable when considering the program had just seven winning seasons in the previous 30 years (1950 – 1979) prior to his taking control of the program for the 1980 season.

#### **Good Start**

With the 38-17 win over Northeastern last Saturday evening, the College improved its record to 7-2, which bettered the squad's win total of a season ago (four) and has surpassed its win output of the previous two seasons combined (six).

The win secured the program's 13th season of seven wins, or better, in head coach Jimmye Laycock's 29-year tenure.

The Tribe now has won five-straight games in league play, which ties it for the second longest conference winning streak in school history (with the 1996 and 2001 squads — which each won its final five games en-route to the league crown).

W&M now shows a three-win improvement over the 2007 squad ... The +3 in the win column ties the 2008 squad with four other Tribe team's (1981, 1983, 1992, and 2001) for the second-best single-season turnaround in Laycock's tenure.

#### **Poll Watching**

The College's current No. 12 national ranking in the latest Sports Network poll equals the program's highest position since appearing at the No. 9 spot for the eighth game of the 2005 season.

Prior to earning the No. 23 position in the Oct. 26th Sports Network poll, the Tribe had been absent from the national rankings for a total of 34 consecutive weeks (including preseason and final season polls) . . . or a total of 28 weeks of regular season polling periods.

#### Statistical Breakdown

	W&M	JMU
SCORING	317	332
Points per Game	35.2	36.9
FIRST DOWNS	195	168
Rushing	86	115
Passing	99	45
Penalty	10	8
RUSHING YARDAGE	1623	2310
Yards Gained	1805	2500
Yards Lost	182	190
Rushing Attempts	309	420
Average per Rush	5.3	5.5
Average per Game	180.3	256.7
Rushing Touchdowns	14	27
PASSING YARDAGE	2208	965
Att-Comp-Int	277-174-12	126-73-3
Average per Pass	8.0	7.7
Average per Catch	12.7	13.2
Average per Game	245.3	107.2
Passing Touchdowns	21	12
TOTAL OFFENSE	3831	3275
Total Plays	586	546
Average per Play	6.5	6.0
Average per Game	425.7	363.9

#### **Tribe Quick Facts**

Location:
Founded:
Enrollment:
Colors: Green, Gold and Silver
President:
Chancellor:
Athletics Director:
Stadium: Walter J. Zable Stadium at Cary Field
Capacity:
Surface: FieldTurf Pro
NCAA Affiliation: Division I FCS
Conference: CAA Football Conference (Southern Division)
2006 Record:
Ticket Information: (757) 221-3340
Website:www.TribeAthletics.com

#### **James Madison Quick Facts**

Juinos maaison gaiok	า นบเอ
Location:	Harrisonburg, Va.
Founded:	1908
Enrollment:	17,500
Colors:	Purple and Gold
President:	Dr. Linwood H. Rose
Athletics Director:	Jeff Bourne
Stadium:	Bridgeforth Stadium
Capacity:	15,500
	Artificial Grass
NCAA Affiliation:	Division I FCS
Conference: Colonial Athletic	Association Football (CAA)
2007 Record:	8-4 (6-2, CAA)
Website:	www.JMUSports.com
SID:	Gary Michael
Office Phone:	(540) 568-6154
Email	michaegl@jmu.edu



#### The Tribe in 2008

Overall:	7-2					
	At home:4 - 1					
	Away:					
	On grass:					
	On turf:					
	At night:					
	nemghe					
	CAA Football overall: 5 - 1					
	CAA Football home:					
	CAA Football road: 2 - 0					
By Month:	CAA TOOLDAII TOUL					
by Month.	August: 0 - 0					
	September: 2 - 1					
	Ostabon 2 1					
	October: 3 - 1					
	November:					
When scaring	first 6 0					
	first					
	nt scores first					
	at half					
	at half					
	nalf0-0					
	after 3 qtrs					
When trailing after 3 qtrs						
When tied after 3 qtrs						
	sing opponent 5 - 1					
	ning opponent					
When out-gain	ning opp. (total off.) 7 - 0					
When out-gain	ned by opp0 - 2					
	TOP					
	TOP 4 - 2					
	dual 100-yd rusher 4 - 0					
	dual 200-yd passer 6 - 1					
	t 100-yd rusher 1 - 1					
	t 200-yd passer					
	turnover ratio					
	turnover ratio					
TTTICIT Gailing	which duming turnover radio					

#### **Scouting 2008 Opponents This Week**

N.C. STATE (3-6), vs. Wake Forest, 3:30 p.m. Last Week: W, at Duke, 27-17 VMI (3-6), at Stony Brook, 3:30 p.m. Last Week: L, vs. Liberty, 38-26 NORFOLK STATE (4-6), vs. Delaware State, 1 p.m. Last Week: W, vs. Morgan State, 35-9 **VILLANOVA** (7-2, 5-1), vs. Towson, 1 p.m. Last Week: W, vs. New Hampshire, 24-13 NEW HAMPSHIRE (7-2, 4-2), vs. Massachusetts, Noon Last Week: L, at Villanova, 24-13 **DELAWARE** (4-6, 2-4), at Richmond, 3:30 p.m. Last Week: W. vs. Towson, 31-21 RHODE ISLAND (2-8, 0-6), vs. Maine, Noon Last Week: Bye

**TOWSON** (3-7, 1-5), at Villanova, 1 p.m. Last Week: L, at Delaware, 31-21

**NORTHEASTERN** (2-8, 1-5), at Hofstra, 1 p.m. Last Week: L, at William and Mary, 38-17

JAMES MADISON (8-1, 6-0), vs. William and Mary, 1:30 p.m. Last Week: Bye

RICHMOND (7-3, 4-2), vs. Delaware, 3:30 p.m. Last Week: W, at Hofstra, 34-14

#### **Tough Road Home**

The Tribe's final two opponents, No. 1 ranked James Madison (8-1) and No. 6/7 Richmond (7-3), have more combined wins than the College's last four opponents combined (11, between Delaware, Rhode Island, Towson and Northeastern).

Further, the College has not beaten either team since the 2004 season (a combined 0-6 in the span).

#### **Holding Down at Home**

With its current 4-1 home slate, and with one home game still remaining on the schedule, the 2008 Tribe squad has a chance to become the first team since 2004 to win as many as five home games in a single season. That season saw the Tribe go 5-0 in Zable Stadium during the regular season.

#### Nearly Unbeatable When Holding the Opposition to Less Than 21 Points

During the last seven seasons, W&M has been nearly unbeatable when limiting the opposition to 21 points or less, posting a 30-1 record. The lone loss during the span came against Hofstra during the 2006 season when the Pride defeated W&M, 16-14, in Williamsburg on Sept. 30.

During the last 10 seasons, the Tribe owns a 42-2 record when holding the opposition to 21 points or less.

#### Team Offensive Notes

#### Pointed

By putting up 38 points vs. Northeastern, the College has now scored 24, or more, points in every game this season. The squad's current average of 35.2 points a contest is pacing it as one of the highest-scoring teams in school history.

If the Tribe was to maintain its current the average for the remainder of the year, it would rank as the third-highest scoring team in history (behind the 1993 – 36.8 and 1990 – 35.9 squads).

The Tribe's per game average currently sits third in the CAA, behind JMU (36.9) and New Hampshire (35.6) and ranks 14th nationally.

#### Did vou Know?

That no team in the history of the College has ever scored 24, or more, points in all of its regular season games (regardless of number of games played in a season).

The only squad in school history to score more than 20 points in every game during a season was the 1990 team, which saw its lowest single-game output on the year be a 22-point effort in a 22-12 win at Delaware.

While the Tribe's offense has been prolific this season, it has been given a tremendous boost from the squad's special teams and defensive units. After senior cornerback and all-American candidate Derek Cox scored a pair of touchdowns vs. Northeastern (on an 89-yard punt return and 12-yard interception return), the Tribe has now scored a total of six non-offensive TDs on the year. Cox is responsible for half of them, as he also has a 45-yard interception return for a score in the season opening game at North Carolina State. Junior all-conference candidate David Caldwell has accounted for another pair, as he returned both a blocked field goal attempt and an interception for scores. Freshman kick returner Jonathan Grimes collected the final score at the end of a 97yard kick return for a touchdown.

#### Did You Know?

That when sophomore fullback Jimmy Hobson caught his first career touchdown pass in the first quarter against Northeastern this past weekend he became the 12th different player for the College to find the end zone this season.

#### **Red Tape**

Saturday's contest features two of the league's highest scoring offenses and, not coincidently, two of the most efficient teams in the conference in the red zone.

The College enters the weekend having converted 30 of its 34 red zone opportunities, good for an .882 conversion percentage. The Dukes have been even a little bit better, as they have cashed in on .909 percent of its ventures inside the 20 (30 of 33). Of the Tribe's 30 scores, 23 have been TDs, while JMU has found pay dirt 27 times in its 33 total ventures.

Conversely, the Tribe defense has been effective in taking away scoring opportunities from the opposition, as the College's opponents are converting just .733 of its red zone ventures into points (22 scores in 30 total visits inside the Tribe 20). The Tribe's defense has created three red zone turnovers, the second highest total in the league.

#### Most Productive

With 415 yards of total offense against Northeastern, William and Mary currently is averaging 425.7 yards a contest, making it the CAA's top offense. The number also ranks the program 12th nationally.

The Tribe has used a very balanced approach, as it has run 309 times (for 1,623 yards) and passed 277 times (for 2,208

William and Mary's offense is currently averaging 6.50 yards on every snap through eight games (586 plays/3,416 yards). The mark is the currently leads the CAA and ranks it 10th nationally.



#### **Ground Attack**

Powered by true freshman Jonathan Grimes' 130-yard rushing performance, the Tribe offense rolled for 198 rushing yards against Northeastern. With the Huskies putting up just 110 yards on the ground, it marked the fifth-straight week the College has out-rushed its opponent and the eighth time in nine total games on the season.

The only team to out rush the Tribe on the season has been Villanova, in its only conference loss this season.

#### Did You Know?

The College's current rushing average of 180.3 yds/game is currently 62 yards above its final per game average of a season ago (118.0). If the College were able to maintain its current average, it would be the school's best rushing performance since the 1999 squad averaged 193.5 yards a game on the ground.

As previously stated, the College has out rushed eight of its nine opponents thus far in 2008. Last season, the Tribe didn't out gain a single opponent on the ground in 11 games.

#### Did You Know?

The College has not out rushed James Madison in any of the last six meetings. One has to go back to the 2001 season to find the last time the Tribe out gained the Dukes on the ground. That afternoon, then freshman tailback Jonathan Smith ran for a game high 141 yards on 21 carries and scored two touchdowns in leading the College to a 268 to 205 yard edge on the ground, and more importantly, a 17-10 win.

Since that game in 2001, the Dukes have out rushed the College on the ground by an average of 100 yards a game over the ensuing six contests (1,720 to 885; or 246 to 126). Interestingly, the Tribe holds the exact same advantage over the Dukes in terms of passing yards over the same span, as the College has averaged 254 passing yards to James Madison's 144.

#### Trending

When returning senior all-conference quarterback Jake Phillips capped the Tribe's eight-play, 76-yard drive to open the third quarter against Northeastern with a five-yard touchdown run, it marked the third-straight contest, and eighth time in nine total games on the season, that W&M has scored on its opening possession of the second half.

The only game the Tribe didn't manage a scoring drive to start the final 30 minutes of play was in its win at Delaware. Of the aforementioned eight drives, seven have seen the College find the end zone.

#### Finishers

The Tribe has been simply remarkable in the second half of play this season. By outscoring Northeastern 17-7 over the final 30 minutes, it has now outscored all its opponents by a total of 134 points (210 to 83) during the second half of play.

Over its last six games (all in league play), only New Hampshire (13 points) and Rhode Island (14 points) managed to put together more than a single scoring drive in the second half. In that same span, three teams scored three points or less (Delaware – 3; Villanova – 3; and Towson – 0). Conversely, the Tribe has scored 21, or more, second-half points four times (21 vs. Villanova; 27 vs. UNH; 27 vs. URI; and 27 vs. Towson).

The College has had the lead at the half four times this season and has won each of those contests. Of the five games the Tribe has trailed going into intermission, the team has rallied for wins in each of the last three.

The streak of comeback wins started on the road at No. 4 New Hampshire, where the College fought back from a 21-7 first half deficit to battle out a hard-fought 38-34 win. Over the next three weeks, the Tribe trailed at the half in two of the contests (vs. URI and at Towson) and in each instance used huge second halves to secure wins.

#### 30 Is A Magic Number

Since taking over the program in 1980, Laycock has coached a total of seven teams that have averaged 30, or more, points per game. Five of those seven teams participated in postseason play. The average number of victories among the seven teams is 8.6.

For the record, previous to Laycock's tenure on campus, the only other team in Tribe history that averaged better than 30 points per game was the 1946 squad, which produced 34.7 points a game. The following is a complete listing of all the teams in school history to average better than 30 points per game:

Rank Team Scoring Avg. Final Record

1. 1993 - 36.8 - 9-3

2. 1990 - 35.9 - 10-3

3. 2004 - 34.7 - 11-3

1946 - 34.7 - 8-2

5. 1991 - 31.8 - 5-6

6. 1998 - 31.5 - 7-4 7. 1996 - 30.3 - 10-3

8. 2001 - 30.2 - 8-4

#### CAA FOOTBALL CONFERENCE

#### 2008 CAA Football Standings

Love Chili Tookball St	anangs			
South	CAA	Overall	Н	Α
James Madison	6-0	8-1	5-0	3-1
Villanova	5-1	7-2	3-1	4-1
William and Mary	5-1	7-2	4-1	3-1
Richmond	4-2	7-3	3-1	4-2
Delaware	2-4	4-6	3-2	1-4
Towson	1-5	3-7	3-2	0-5
North	CAA	Overall	Н	Α
New Hampshire	4-2	7-2	3-1	4-1
Maine	4-2	7-3	4-1	3-2
Massachusetts	3-3	6-4	3-2	3-2
Hofstra	1-5	3-7	1-3	2-4
Northeastern	1-5	2-8	1-3	1-5
Rhode Island	0-6	2-8	2-3	0-5

#### **Around CAA Football This Week**

Saturday, Nov. 15	Time/TV
Massachusetts at New Hampshire	Noon/CSN
Maine at Rhode Island	Noon
Northeastern at Hofstra	1 p.m.
Towson at Villanova	1 p.m.
William and Mary at James Madison	1:30 p.m.
Delaware at Richmond	3:30 p.m./CN8

#### Last Week's CAA Football Results

Villanova 24, New Hampshire 13 William and Mary 38, Northeastern 17 Richmond 34, Hofstra 14 Maine 21, Massachusetts 20 Delaware 31, Towson 21

#### Last Week's CAA Football Players of the Week

Offense: Josh Vaughan, Richmond, RB Defense: Lamir Whetstone, Maine, DB

Special Teams: Derek Cox, William and Mary, DB Jerry Butler, Delaware, KR

Rookie: Jonathan Grimes, William and Mary, RB





#### **National Rankings**

#### **CAA Football in the National Polls**

Sports Network (Nov. 10)

James Madison (1)

Villanova (6)

Richmond (7)

William and Mary (12)

New Hampshire (13)

Maine (21)

Massachusetts (22)

FCS Coaches (Nov. 10)

James Madison (1)

Richmond (6)

Villanova (7)

William and Mary (12)

New Hampshire (12)

William and Mary (15)

Sports Network FCS Top 25 - Nov. 10 Poll

Sports Network FCS 10p 25 - N	OV. TU POH	
Team (First Place Votes)	Record	Last Week
1. James Madison (91)	8-1	1
2. Appalachian State (17)	8-2	<u>2</u> 3
3. Cal Poly (2)	7-1	3
4. Northern Iowa	8-2	4
5. Montana	9-1	<u>4</u> 5
<u>6. Villanova</u>	7-2	6
7. Richmond	7-3	<u>7</u> 9
8. Weber State	9-2	
9. Wofford	7-2	10
10. Southern Illinois	7-2	12
<u>11. Elon</u>	8-2	11
12. William & Mary	7-2	14
13. New Hampshire	7- <u>2</u>	8
14. Furman	7-3	15
15. Central Arkansas	8-2	16
16. McNeese State	6-3	18
17. South Carolina State	8-2	19
18. Tennessee State	8-2	22
19. Harvard	7-1	21
20. Tennessee-Martin	7-3	20
21. Maine	7-3	NR
22. Massachusetts	6-4	13
23. Colgate	8-2	24
24. Liberty	8-2	25
25. Western Illinois	5-4	17

#### FCS Coaches Top 25 - Nov. 10 Poll

1 C3 Couches Top 23 Nov. To Foli		
Team (First Place Votes)	Record	Last Week
1. James Madison (27)	8-1	1
2. Appalachian State	8-2	<u>2</u> 3
3. Cal Poly	7-1	3
4. Northern Iowa (1)	8-2	<u>4</u> 5
5. Montana	9-1	
6. Richmond	7-3	6
7. Villanova	7-2	8
8. Weber State	9-2	10
9. Southern Illinois	7-2	9
<u>10. Elon</u>	8-2	11
11. Wofford	7-2	12
12. New Hampshire	7-2	7
13. Central Arkansas	8-2	14
14. McNeese State	6-3	15
15. William & Mary	7-2	<u> 16</u>
16. Furman	7-3	17
17. South Carolina State	8-2	18
18. Tennessee State	8-2	22
19. Harvard	7-1	21
20. Massachusetts	6-4	13
21. Tennessee-Martin	7-3	20
22. Liberty	8-2	25
23. Maine	7-3	NR
24. Colgate	8-2	NR
25. North Dakota State	5-4	23

#### **Individual Offensive Notes**

#### Stellar Senior

With just two regular season games remaining, returning all-conference quarterback Jake Phillips will be gunning to put a fitting finish on what has been a stellar four-year playing career for the College.

Coming off a very efficient evening against Northeastern, where he finished 217 yards and three touchdowns (two passing, one rushing), the native out of Bath County, Va., currently ranks fifth in the league with average of 231.5 passing yards a game, while his 19 TD passes ranks tied for third among league QBs. Phillips currently has a quarterback rating of 149.5, which ranks him fifth in the CAA (among QBs averaging at least 15 attempts a contest) and 17th nationally.

Phillips' average of 256.8 yards of total offense a game is second in the league and ranks him 20th nationally.

#### Touchdown Maker

By throwing for a pair of touchdowns in his evening vs. the Huskies, Phillips has now thrown at least one TD in each of his eight starts on the season. Going back to last year, he has thrown for at least one TD in nine consecutive starts. Overall, in his last 20 starts, dating back to the first game of 2007, Phillips thrown at least one TD in 18 contests (only Virginia Tech and Hofstra held him out of the end zone).

On his career, Phillips has now been responsible for 72 total touchdowns (55 passing, 17 rushing) in 36 total appearances (an average of 2.0 per appearance).

Including his two-touchdown performance against Northeastern, Phillips has now thrown for two, or more, TDs in five of his eight starts on the year, and 14 times in his career. Over his last 18 games (or every start since the beginning of 2007), Phillips has thrown for multiple TDs on 12 occasions.

#### Did You Know?

Jake Phillip's currently is averaging 16.50 points a game (in points responsible for — which is a combination of running and passing TDs), which ranks him first in the conference and 11th nationally.

#### **Among his Peers**

Phillips' career total of 72 total touchdowns ranks him fifth among all active players in the Football Championship series (with the active leader being Appalachian State's Armanti Edwards, 99 total TDs).

Phillips career mark of 7,617 yards of total offense places him eighth among all active FCS players, while his 55 career TD passes and 6,980 career passing yards also rank him seventh.

#### Finisher

As has been previously stated, the Tribe has established itself as a second half squad. One of the leading forces in the College's second-half dominance can be traced to the stellar play of Phillips during crunch time. Against Northeastern, Phillips helped turn what had been a tense 21-10 Tribe halftime lead into a 31-10 cushion in just under seven minutes of play in the third quarter, as he connected on seven of his first nine attempts for 103 yards and in leading a pair of scoring drives. He ended the second half with 127 total passing yards, hitting nine of his 13 attempts.

Two weeks ago, in the win at Towson, Phillips came out of the half and hit on nine of his first 10 pass attempts, throwing for 93 yards and a pair of touchdowns . . . And that was all in just the first six minutes of the third quarter. By the time he had thrown his eighth consecutive completion, a 17-yard dart to tight end Rob Varno down the middle of the TU defense, the Tribe had turned what had been a 14-7 halftime deficit into a 21-14 lead (with 9:47 remaining in the quarter). By the time the third quarter ended, Phillips had completed 11 of his 14 attempts for 131 yards and the Tribe held a commanding 27-14 lead.

This sort of performance has become typical for the senior captain, as he turned in similar late heroics in the Tribe's recent wins at New Hampshire and Delaware. In each game, the College was either fighting for, or playing to hold onto, a lead going into the fourth quarter. In each of those contests, Phillips was on the money and able to deliver when the pressure was the greatest.

Phillips' combined fourth quarter numbers for those contests were incredible, as he connected on 17 of his 23 combined attempts (.739) for 253 yards and a pair of scores. Included in his fourth quarter work was the game-winning 72-yard TD drive at then fourth-ranked New Hampshire, that saw him ring up the decisive points on a 17-yard pass to DJ McAulay with just 22 seconds remaining.

#### Moving On Up

As previously stated, Phillips has turned in one of the finest playing careers in school history during his four years at the College, with his 217 passing yards against Northeastern he moved his career total to 6,980 yards, good for fourth-place on the College's all-time listing. He needs just 47 passing yards to move into third-place, past Chris Hakel's career total of 7,025 yards (accumulated between the 1988-91 seasons).

The pair of scoring touchdown passes pushed his career total to 55 and moved him past Lang Campbell's former third-place total of mark of 54 (set between 2001-04 seasons).

Lastly, Phillips 233 total yards vs. Northeastern puts his career total at 7,617 for his career, good for third-place on the Tribe's career listing.

See the entire career charts on Page 9 of this release.



#### The 200

Phillips' 217-yard effort against Northeastern marked his sixth-straight start with more than 200-passing yards on the season. For his career, he now has fashioned a total of 18 career 200-plus yard passing afternoons, a figure that puts him in tie for fifth-place with Lang Campbell on the school's all-time listing.

#### Man of Honor(s)

True freshman Jonathan Grimes has clearly established himself as one of the league's top offensive players nine games into his collegiate career. With two games remaining in the regular season, it would seem he is a strong candidate for the league's Offensive Rookie of the Year honors.

Grimes has been named as the league's Rookie of the Week for the third time this season after his evening's work in the Tribe's win over Northeastern, as he carried the ball 16 times for 130 yards and helped the College grind out 198 total rushing yards.

Also included in his performance against the Huskies were three receptions for 16 yards and four kick returns for an additional 79, giving him 225 all-purpose yards.

With the effort, the Palmyra, N.J., native has now rushed for 100, or more, yards in three of the last five games (vs. UNH, URI and Northeastern) and has gained 90, or more, six times this year. Grimes also had a career-long 67-yard rush against NU in second quarter that set up the team's second touchdown of the contest.

His three Rookie of the Week honors are the most by any league freshman this season.

#### Inside the Numbers

Grimes's average of 92.1 rushing yards per game ranks fourth in the CAA and is the top freshman mark across the conference and the second highest nationally among all first-year players in the FCS (trailing only Stony Brook's Ed Gowins – 106.00).

Grimes is the conference's leader in all-purpose yardage, compiling an impressive 171.6 yards per game, a figure that places him eighth-nationally. His average is the tops among all freshmen in the FCS.

Grimes's average of 6.0 points per game ties him for fifth in the CAA, while nine total TDs ranks him fifth overall in the league. He is the league's top freshman in both categories.

#### Did You Know?

In six starts in conference play this season, Grimes has averaged 105.2 yards a contest (114 carries for 631 yards) and has scored five rushing TDs. He is also leading the team in receptions with 34 for 273 yards.

#### Impressive

Just nine contests into his collegiate career, Grimes has turned in three of the top all-purpose yardage games in school history. His first career start, against Villanova, saw him rack up 324 all-purpose yards, which ranked as the second best singlegame effort in school history (the record is 325 yards, set by Komlan Lonergan in 2001 vs. Villanova). One week later, he followed with an equally impressive 282-yard all-purpose afternoon in the team's win at New Hampshire, which ranked fourth in the school's annals. Most recently, the 225 all-purpose yards he put up in the win over Northeastern is the 13th best single-game effort in Tribe history.

The following is a complete list of the top 15 all-purpose yardage games in W&M history:

1.	325	Komlan Lonergan	11/24/2001	vs. Villanova
2.	324	Jonathan Grimes	10/4/2008	vs. Villanova
3.	296	Dominique Thompson	10/23/2004	at Delaware
4.	282	Jonathan Grimes	10/11/2008	at New Hampshire
5.	274	Komlan Lonergan	9/18/1999	vs. Furman
6.	248	Rich Musinski	11/25/2003	at Rhode Island
7.	257	Phil Mosser	10/3/1970	at Ohio Wes.
8.	244	Dominique Thompson	10/9/2004	at Liberty
9.	237	Dominique Thompson	11/27/2004	vs. Hampton (Playoffs)
10.	240	David Conklin	9/13/1997	at VMI
11.	231	Rich Musinki	9/28/2002	vs. Delaware
12.	226	Mike Sutton	11/5/1983	at Marshall
13.	225	Jonathan Grimes	11/8/2008	vs. Northeastern
14.	219	Komlan Lonergan	10/23/1999	at VMI
15.	217	Komlan Lonergan	11/5/1999	at Rhode Island

#### Millennium Quest

If Grimes were to average just more than 85 yards a game over the final two contests of the year, he would become the first Tribe back since 1998 to break the 1,000-yard rushing barrier. Hameen Ali was the last back to record the feat for the College, as he collected 1,022 rushing yards in 11 games during the 1998 campaign.

Since Ali's 1,000-yard plus effort, the team's top running total was 944 by Elijah Brooks in 2005 (on 207 carries).

Grimes' 829 yards (on 136 attempts) is the top figure for a W&M freshman tailback (true or redshirt) since Derek Fitzgerald set the school's freshman rushing record in 1992, when he was the team's leading rusher with 865 yards on 175 attempts as a true

#### Tribe Record Watch

ras	ain u Vauda	
	sing Yards	0005
1		9805
<u>.                                    </u>	Stan Yagiello, 1981-85	8249
	Mike Cook, 1995-98	7295
	Chris Hakel, 1988-91	7025
	Jake Phillips, 2005-	6980
	Lang Campbell, 2001-2004	6494
<u>.                                    </u>	Shawn Knight, 1991-94	5705
3.	Chris Garrity, 1979-81	4536
9.	Tom Rozantz, 1975-78	4019
0.	Dan Darragh, 1965-67	3361
ot	al Offense	
١.		10948
2.	Stan Yagiello, 1981-85	8168
3.	Jake Phillips, 2005	7624
ŀ.	Mike Cook, 1995-98	7245
	Lang Campbell, 2001-2004	7149
	Chris Hakel, 1988-91	7058
		6408
<u>.                                    </u>	Tom Rozantz, 1975-78	5385
_	Bill Deery, 1972-74	4589
0.		4320
٠.	Simo Guinty, 1777 01	7,520
	s Attempts	
		1246
	Dave Corley, Jr., 1999-02	1168
	Chris Garrity, 1979-81	913
		900
	Mike Cook, 1995-98	872
	Chris Hakel, 1988-91	869
	Lang Campbell, 2001-2004	763
	Tom Rozantz, 1975-78	696
	Shawn Knight, 1991-94	580
).	Dan Darragh, 1965-67	535
as	s Completions	
	s Completions Stan Yagiello, 1981-85	737
	Stan Yagiello, 1981-85	737 676
	Stan Yagiello, 1981-85 Dave Corley, Jr., 1999-02	676
	Stan Yagiello, 1981-85 Dave Corley, Jr., 1999-02 Mike Cook, 1995-98	676 540
	Stan Yagiello, 1981-85 Dave Corley, Jr., 1999-02 Mike Cook, 1995-98 Jake Phillips, 2005-	676 540 <b>532</b>
	Stan Yagiello, 1981-85 Dave Corley, Jr., 1999-02 Mike Cook, 1995-98 Jake Phillips, 2005- Chris Hakel, 1988-91	676 540 <b>532</b> 523
	Stan Yagiello, 1981-85 Dave Corley, Jr., 1999-02 Mike Cook, 1995-98 Jake Phillips, 2005- Chris Hakel, 1988-91 Lang Campbell, 2001-2004	676 540 <b>532</b> 523 495
	Stan Yagiello, 1981-85 Dave Corley, Jr., 1999-02 Mike Cook, 1995-98 Jake Phillips, 2005- Chris Hakel, 1988-91 Lang Campbell, 2001-2004 Chris Garrity, 1979-81	676 540 <b>532</b> 523 495 407
	Stan Yagiello, 1981-85 Dave Corley, Jr., 1999-02 Mike Cook, 1995-98 Jake Phillips, 2005- Chris Hakel, 1988-91 Lang Campbell, 2001-2004 Chris Garrity, 1979-81 Shawn Knight, 1991-94	676 540 <b>532</b> 523 495 407 380
	Stan Yagiello, 1981-85 Dave Corley, Jr., 1999-02 Mike Cook, 1995-98 Jake Phillips, 2005- Chris Hakel, 1988-91 Lang Campbell, 2001-2004 Chris Garrity, 1979-81 Shawn Knight, 1991-94 Tom Rozantz, 1975-78	676 540 <b>532</b> 523 495 407 380 315
	Stan Yagiello, 1981-85 Dave Corley, Jr., 1999-02 Mike Cook, 1995-98 Jake Phillips, 2005- Chris Hakel, 1988-91 Lang Campbell, 2001-2004 Chris Garrity, 1979-81 Shawn Knight, 1991-94	676 540 <b>532</b> 523 495 407 380
	Stan Yagiello, 1981-85 Dave Corley, Jr., 1999-02 Mike Cook, 1995-98 Jake Phillips, 2005- Chris Hakel, 1988-91 Lang Campbell, 2001-2004 Chris Garrity, 1979-81 Shawn Knight, 1991-94 Tom Rozantz, 1975-78	676 540 <b>532</b> 523 495 407 380 315
	Stan Yagiello, 1981-85 Dave Corley, Jr., 1999-02 Mike Cook, 1995-98 Jake Phillips, 2005- Chris Hakel, 1988-91 Lang Campbell, 2001-2004 Chris Garrity, 1979-81 Shawn Knight, 1991-94 Tom Rozantz, 1975-78 Dave Murphy, 1980-83	676 540 <b>532</b> 523 495 407 380 315
	Stan Yagiello, 1981-85 Dave Corley, Jr., 1999-02 Mike Cook, 1995-98 Jake Phillips, 2005- Chris Hakel, 1988-91 Lang Campbell, 2001-2004 Chris Garrity, 1979-81 Shawn Knight, 1991-94 Tom Rozantz, 1975-78 Dave Murphy, 1980-83 chdown Passes	676 540 532 523 495 407 380 315 288
	Stan Yagiello, 1981-85 Dave Corley, Jr., 1999-02 Mike Cook, 1995-98 Jake Phillips, 2005- Chris Hakel, 1988-91 Lang Campbell, 2001-2004 Chris Garrity, 1979-81 Shawn Knight, 1991-94 Tom Rozantz, 1975-78 Dave Murphy, 1980-83 chdown Passes Dave Corley, Jr., 1999-02	676 540 532 523 495 407 380 315 288
	Stan Yagiello, 1981-85 Dave Corley, Jr., 1999-02 Mike Cook, 1995-98 Jake Phillips, 2005- Chris Hakel, 1988-91 Lang Campbell, 2001-2004 Chris Garrity, 1979-81 Shawn Knight, 1991-94 Tom Rozantz, 1975-78 Dave Murphy, 1980-83 chdown Passes Dave Corley, Jr., 1999-02 Mike Cook, 1995-98 Jake Phillips, 2005-	676 540 532 523 495 407 380 315 288
	Stan Yagiello, 1981-85 Dave Corley, Jr., 1999-02 Mike Cook, 1995-98 Jake Phillips, 2005- Chris Hakel, 1988-91 Lang Campbell, 2001-2004 Chris Garrity, 1979-81 Shawn Knight, 1991-94 Tom Rozantz, 1975-78 Dave Murphy, 1980-83 chdown Passes Dave Corley, Jr., 1999-02 Mike Cook, 1995-98 Jake Phillips, 2005- Lang Campbell, 2001-2004	676 540 532 523 495 407 380 315 288 73 62 55
	Stan Yagiello, 1981-85 Dave Corley, Jr., 1999-02 Mike Cook, 1995-98 Jake Phillips, 2005- Chris Hakel, 1988-91 Lang Campbell, 2001-2004 Chris Garrity, 1979-81 Shawn Knight, 1991-94 Tom Rozantz, 1975-78 Dave Murphy, 1980-83 chdown Passes Dave Corley, Jr., 1999-02 Mike Cook, 1995-98 Jake Phillips, 2005- Lang Campbell, 2001-2004 Stan Yagiello, 1982-85	676 540 532 523 495 407 380 315 288 73 62 55 54
	Stan Yagiello, 1981-85 Dave Corley, Jr., 1999-02 Mike Cook, 1995-98 Jake Phillips, 2005- Chris Hakel, 1988-91 Lang Campbell, 2001-2004 Chris Garrity, 1979-81 Shawn Knight, 1991-94 Tom Rozantz, 1975-78 Dave Murphy, 1980-83 chdown Passes Dave Corley, Jr., 1999-02 Mike Cook, 1995-98 Jake Phillips, 2005- Lang Campbell, 2001-2004	676 540 532 523 495 407 380 315 288 73 62 55

Buddy Lex, 1946-49

9. Dan Darragh, 1965-67

10. Chris Garrity, 1979-81

36

30

27



#### **Receiving Yards**

١.	KICN MUSINSKI, 2000- 03	4168
2.	Dave Conklin, 1996-99	3269
3.	Chris Rosier, 1997-00	2884
4.	Harry Mehre, 1985-88	2748
5.	Jeff Sanders, 1981-84	2352
6.	Corey Ludwig, 1990-93	2349
7.	Joe Nicholas, 2004-07	2278
8.	Terry Hammons, 1991, 1993-95	2134
9.	Dominique Thompson, 2001-2004	2123
10.	Mike Tomlin, 1991-94	2054
	Elliott Mack, 2005-	1849

#### **Touchdown Receptions**

1.	Rich Musinski, 2000-03	31
2.	Dave Conklin, 1996-99	27
3.	Harry Mehre, 1985-88	26
4.	Mike Tomlin, 1991-94	20
	Joe Nicholas, 2004-07	20
6.	Chris Rosier, 1997-00	19
7.	Vito Ragazzo, 1948-50	18
8.	Josh Whipple, 1994-96	17
9.	Dominique Thompson, 2001-04	16
10.	Kurt Wrigley, 1980-82	15
	Elliott Mack, 2005-	14
	D.J. McAulay, 2005-	11

#### Field Goals

1.	Greg Kuehn, 2002-05	59
2.	Steve Christie, 1986-89	57
3.	Brian Shallcross, 1994-97	48
4.	Brett Sterba, 1998-00	46
5.	Brian Morris, 1982-85	30
6.	Steve Libassi, 1976-79	26
7.	Chris Dawson, 1991-93	22
8.	Brian Pate, 2007-	19
9.	Terry Regan, 1972-74	17
10.	Dan Mueller 1988-91	14

freshman. Grimes' seven rushing TDs stands as the highest for a Tribe freshman since Jonathan Smith powered for an impressive 13 scores during the Tribe's conference championship season of 2001.

#### **Helping Hand**

While Grimes has led the team in rushing in each of the last seven weeks, the Tribe's depth at the position is starting to show. Sophomores Courtland Marriner and Terrence Riggins are gradually working their way back into the offense. Marriner, who missed the first two games of the season after sustaining a pre-season knee injury, turned in his season-best performance at Towson, as he rushed eight times for 52 yards and looks crisp in his cuts. He followed that effort with another solid performance vs. Northeastern, which saw him slash for 43 yards on just five carries. Riggins, who started the year at the top of the position's depth-chart, also missed a pair of games (Villanova and New Hampshire) with an ankle injury and recorded his first carries in four games vs. Towson, rushing for 25 yards on five carries.

With two games remaining, both figure to be heavily involved in the team's successes, as each brings a unique component to the field, as Marriner is arguably the team's fastest player, while Riggins is easily the team's largest back, standing 6-1 and weighing more than 234 pounds. Riggins was extremely effective at the start of the season, as he had a career-best 180-yard performance (on just 15 carries) vs. VMI and a team-best 51 rushing yards against North Carolina State.

Adding further to the mix is the fact that senior DeBrian Holmes has also shrugged off several nagging injuries and is also making a healthy return. Holmes, who has seen limited action in each of the past two weeks, is easily the team's most experienced back and will also likely find more reps coming his way as the team prepares for the final brutal stretch.

#### **Sharing the Ball**

The Tribe's currently has five players who have caught 20, or more, passes on the season (compared to just four from all of last year). The group features four players with three, or more, TD catches on the year and has seen a total of six players who have caught at least one TD pass.

Four players have turned in plays of more than 40 yards on the year, while a fifth has a 30-yard catch to his credit.

The last five weeks has seen no less than eight players catch at least one pass in each contest.

When looking at the numbers specifically by position groups, the receivers have been extremely productive, as they have combined to make 92 receptions for 1,479 yards and 16 TDs. The current starting tandem of DJ McAulay (31 grabs for 609 yards) and Chase Hill (32 catches for 355 yards) have combined for 13 TDs and 964 yards.

#### Mighty McAulay

With senior wide receiver Elliott Mack currently on the sidelines with a knee injury, junior wide out DJ McAulay has become the team's chief big-play threat and seems to be thriving in the role. In his last action, vs. Northeastern, he pulled down three catches for 96 yards, including a 61-yard gain on his first reception of the day, which set up a short Tribe touchdown pass. His second grab covered 26 yards on the team's first drive of the second half set up yet another Tribe TD.

On the year, 12 of McAulay's 31 catches have gone for 20 yards, or more. His current average of 19.6 yds/reception ranks him first on the team and is the top figure in the league among players who have 25, or more, receptions on the year.

While the New Haven, Conn., native didn't reach pay dirt against Northeastern, he has been remarkably efficient in getting into the end zone with eight TD catches on the year. Remarkably, all eight of his scores have come from 17-yards or greater this season, including a season-long 65-yard catch and run for a score at Towson.

His eight TD catches on the season ties him for first in the CAA, while his average of 67.7 yards a game ranks fourth in the conference.

#### Top of the Hill

Sophomore Chase Hill has been one of the team's more pleasant surprises this season, as the converted quarterback currently is second on the team in catches with 32 (for 355 yards). With his 3-yard TD catch vs. Northeastern, Hill has now caught at least one TD pass in four of the last five games and currently is second on the squad with five on the year.

After making the switch to the position during his redshirt freshman season in 2007, Hill earned a spot as the No. 3 receiver coming into fall and has maximized his opportunity.

He turned in a career afternoon in the team's win at Delaware, as his seven catches were a career high, as were his 105 receiving yards. His highlight came during a crucial fourth-quarter Tribe drive when Phillips found him in stride down the seam of the Delaware defense and he outraced the Blue Hen backfield for a 44-yard score.

Hill also led the team in receptions in the team's win over URI, snatching five passes for 55 yards.

#### The End All

Junior Rob Varno has quietly emerged as one the league's top pass catching tight ends. He has either led, or tied for the team lead, in catches each of the past two games, including contributing three grabs for 37 yards vs. Northeastern in his last outing. The effort moved his season total to 27 receptions for 310 yards, including three TDs.

His 27 receptions and 310 receiving yards each rank second among conference tight ends (to Scott Sicko of New Hampshire, 36 catches for 416 yards). His three TD grabs ties him for second, behind Sicko's total of seven.



#### Hands On

True freshman tight end Alex Gottlieb joined Grimes as the only true freshman from the talented 2008 Tribe recruiting class to see playing time this season. Gottlieb, who has seen action in every game since the second week of the season, made his first career catch a memorable one in the win over Rhode Island, as he worked underneath the Rams' coverage and turned a 10-yard pass into a 30-yard gain for the College.

He now has three catches for 55 yards on the year.

#### Mack-tacular

Despite not having played a snap in the last two games due to a knee injury sustained in the first half of the team's win over Rhode Island, senior returning all-conference wide out Elliott Mack remains the team's fifth leading receiver in catches (25) and second leading receiver in yardage (404), while his average of 16.2 yards a reception is second on the squad among players with more than three catches on the season. His average of 62.2 yds/game currently places him sixth in the conference.

The senior from Irvington, N.J., boasts impressive career totals, as he comes into Saturday's action with 111 catches for 1,818 yards. He now stands just 237 yards from moving into 10th-place on the College's career receiving listing.

With a sterling 119-yard, eight-catch performance vs. Delaware earlier this season, Mack currently has five career 100-plus yard

His status for Saturday's action at James Madison remains questionable.

#### Did You Know?

receiving games to his credit.

Mack enters Saturday's contest with 15 scoring grabs for his career, tying him with Kurt Wrigley (1980-82) for 10th on the school's all-time listing. As he moves through the season, literally his every scoring catch will advance him a position on the Tribe's career listing. Next on the chart is former All-American Dominique Thompson, who ended his career with the College with 16 total receiving TDs. (See the complete chart on Page 10 of this release).

#### Pate's Place

When junior place-kicker Brian Pate's first attempt at Towson (a 41-yard effort) was blown wide right by a strong wind, it broke a string of what had been five straight makes for the native of Fredericksburg, Va. But, true to the outstanding form he has shown all season, Pate has come back and made his last three attempts.

Consistency has been Pate's specialty on the season, as he has been true on 10 of his 12 field goal attempts and hasn't missed an extra point in his 36 conversion attempts.

Pate is the team's leading scorer, with 66 points on the season. He ranks second in the CAA, with an average of 7.3 points a contest, while his average of 1.11 FG/game is currently second in the league.

His 83.3 success rate on field goals is the highest average for any kicker in the conference and he is currently one of only three kickers in the league to not have missed an extra point attempt on the year.

With 19 career field goals to his credit, Pate currently ranks eighth on W&M's all-time listing.

#### **Defensive Notes**

#### Cox Honored as CAA Special Teams Player of the Week

After an outstanding performance on both defense and special teams in the win against Northeastern, senior cornerback Derek Cox was selected as the CAA Special Teams Player of the Week.

Cox returned a punt 89 yards for a touchdown with 13:26 to play in the first quarter and later found the end zone again with a 12-yard interception return for a score midway through the fourth quarter. It was Cox's second pick-six of the season.

It marked the first time a W&M player had returned a punt and interception for a touchdown in the same game. The last Tribe player to accomplish the feat in the same season was current Minnesota Viking Darren Sharper in 1996.

#### More on Cox's Pick-Sixes

When senior cornerback Derek Cox returned an interception 12 yards for a touchdown in the fourth quarter of the Tribe's win against Northeastern, it marked the second time this season that he returned a pick for a score. During the fourth quarter of the season opener at N.C. State, he returned an interception 45 yards for a touchdown. The last Tribe player to return two interceptions for a touchdown in one season was Billy Parker in 2002.

Cox's interception versus NU marked the second consecutive game in which he had picked off a pass and increased his season total to four, a figure that ranks tied for third in the conference. Additionally, it raises his career total to nine, which ranks tied for 13th among active FCS players.

#### **Scoring with Defense and Special Teams**

In addition to Cox's three non-offensive touchdowns this season, the Tribe has also found the end zone with defense and special teams on three other occasions. Junior safety David Caldwell returned an interception 62 yards for a score against Rhode Island, while he returned a blocked field goal 66 yards for a score versus Norfolk State. True freshman running back Jonathan Grimes found the end zone with a 97-yard kickoff return against Villanova.

The Tribe's three pick-sixes are a single-season school record during the Laycock Era.

#### 2008 Honor Roll

#### Jake Phillips

• CAA Offensive Player of the Week (10/13)

#### Jonathan Grimes

- CAA Rookie of the Week (11/10)
- TSN National Special Teams Player of the Week (10/6)
- CAA Special Teams Player of the Week (10/6)
- CAA Rookie of the Week (10/6)
- CAA Rookie of the Week (9/15)

#### Adrian Tracy

• CAA Defensive Player of the Week (9/22)

#### Josh Rutter

• CAA Defensive Player of the Week (10/20)

#### erek Cox

• CAA Special Teams Player of the Week (11/10)

#### **Jake Trantin**

• CAA Rookie of the Week (10/27)

#### **Brian Pate**

• CAA Special Teams Player of the Week (10/27)



#### Among the Nation's Best

Junior defensive end Adrian Tracy has been simply dominant this season for the Tribe and currently ranks seventh nationally in sacks per game (.94) and tied for ninth in tackles for a loss per game (1.67). The Sterling, Va., native leads the conference in both categories.

Tracy's best performance of the season came in the victory at then-No. 4 New Hampshire when he totaled a career-high 13 tackles with two sacks and three tackles for a loss. The effort marked the second time this season that he has totaled four TFLs in a game.

Tracy has recorded at least a half sack in all but one game this season and now has 17.5 career sacks and 40 TFLs. His career sack total ranks tied for ninth among active FCS players, while his TFL total is 10th.

#### Stepping Up

While red-shirt freshman linebacker Jake Trantin has played well all season, he has performed especially well since moving from outside linebacker to the middle for injured Josh Rutter. In the three games since making the move to the middle, Trantin has recorded 33 total tackles (25 solo) with an interception, forced fumble and a tackle for a loss.

Trantin currently the top tackler in the CAA among freshmen with 6.8 per contest. The stat ranks 11th among all linebackers in the league.

#### Caldwell in the CAA Rankings

Junior safety David Caldwell has established himself as one of the CAA's top defensive backs this season. In addition to accounting for a pair of touchdowns (interception return vs. Rhode Island and blocked field goal return vs. Norfolk State), he currently ranks fourth in the conference in tackles among defensive backs with 6.9 per game.

#### **Second Half Defense**

The Tribe defense has played well in the second half of the past four contests, allowing an average of just 74 yards of total offense after the break (Towson - 7; Northeastern - 79; Delaware - 83; Rhode Island - 127).

Additionally, the Tribe defense has allowed just 24 total points in the second half of the past four games, an average of just six points per contest.

#### Much Improved

With the return of nine starters from last year's defensive unit, the Tribe entered 2008 looking to improve upon its performance from a season ago when it allowed nearly 400 yards of total offense per game (225.7 rushing/167.5 passing). Through nine games, W&M has dramatically improved upon those numbers, allowing just 313.22 yards per game (137.33 rushing/175.89 passing). The Tribe currently ranks 28th nationally in total defense and 20th in pass efficiency defense (109.7).

In addition to limiting opponents' yardage this season, the Tribe has also dramatically reduced the number of points it has allowed this season. While the '07 team surrendered a school-record 38.8 points per game, this year's squad is allowing just 21.4 points per game.

#### **Creating Turnovers**

The Tribe defensive unit has been incredibly effective in creating turnovers when compared to a year ago. Through nine games, W&M has already caused 20 turnovers, besting its total of 15 from all of last season.

#### Sharing the Load

While the Tribe's total of 15 interceptions is significant, perhaps even more impressive is the fact that a school-record-tying 10 different players have tallied at least one (the 1990 and 1993 squads also had 10 players with at least one pick).

#### **Getting Into the Backfield**

The Tribe defensive unit has been effective stopping the opposition behind the line of scrimmage this season, totaling 62 tackles for a loss for 254 yards. The average of 6.9 TFL for 28.2 yards per game marks a significant improvement from last year's team that averaged 4.5 TFL for 16.2 yards per game.

#### Sacking the Opposition

The Tribe's sack total is up significantly this season, recording 20 sacks for a loss of 128 yards through eight games. The '07 defensive unit totaled 10 sacks for a loss of 60 yards all of last season.

#### **Early Stops**

While the first quarter proved to be the Tribe's worst quarter defensively last season (allowing 12.5 points per game), W&M's defensive unit has been very impressive during the initial 15 minutes of action this year, allowing just 5.0 points per game. The Tribe has held three opponents scoreless in the opening quarter (VMI, Delaware and Towson), while only New Hampshire has scored more than a touchdown.

#### The Sticks are Staying Put

The Tribe's defense has been effective in limiting the oppositions' first downs this season, allowing just 17 per contest. The stat marks significant improvement from last season's team that surrendered 21.9 first downs per contest.

In its season opener at N.C. State, W&M held the Wolfpack without a first down on its first eight possessions. NCSU's initial first down of the contest didn't come until its final possession of the first half, while the Wolfpack managed just 11 first downs during the entire game. The total was lowest allowed by the Tribe since surrendering just seven first downs against Liberty on Sept. 24, 2005. W&M nearly equaled that feat in the wins at Delaware and Towson by holding both opponents to just 12 first downs.

#### Why to Watch Third Downs

Third down stops played a key role in W&M's four triumphs last season, as the Tribe limited its opponents to a 30.2 percent conversion percentage. Conversely, in the College's seven losses, opponents registered a 49.4 percent success rate on third downs (49-for-99).

Thus far this season, W&M has allowed just 47 conversions on 143 opportunities (32.9 percent). W&M's best efforts have come against N.C. State (2-of-16), Norfolk State (3-of-18) and Towson (2-of-14).

#### In Case You Missed it ...

#### It's a Winner

The Tribe's win over Towson secured the program its 19th winning season in head coach Jimmye Laycock's 29 years on campus.

The achievement becomes even more remarkable when considering the program had just seven winning seasons in the previous 30 years (1950 - 1979) prior to his taking control of the program for the 1980 season.

#### **Defensive Dominance at Towson**

The Tribe defensive unit posted one of its best performances of the season in the victory at Towson. Below is a list of defensive highlights from the triumph.

- W&M limited Towson to just 12 first downs, marking the third time this season that the Tribe has limited an opponent to 12 first downs or less (N.C. State 11, Delaware -12); Towson recorded just two first downs in the second half.
- W&M held Towson to just 43 yards rushing on 23 carriers (1.9 yards per carry), marking the first time the College has held an opponent to less than 50 yards on the ground since Liberty managed negative six yards on Sept. 24, 2005.
- The College recorded a pair of second half interceptions, increasing the team's total to 14 this season.
  - The Tribe limited the Tigers to 2-of-14 on third downs conversions.
- W&M held TU to just seven total yards in the second half, including negative 14 yards rushing.
  - Towson managed negative four yards of total offense in the third quarter.
- W&M only allowed Towson into the red zone once and held the Tigers scoreless on that possession.
- Of Towson's 238 yards of total offense, 89 yards came on just two plays; excluding those plays, W&M held Towson to just 149 yards on 54 plays (2.8 yards per play).
  - Towson totaled a time of possession of just 8:59 in the second half.

#### Alvarado Makes His Mark

Sophomore safety Michael Alvarado had a big part in the Tribe's dominant defensive effort in the win at Towson, as he recorded a key interception in the fourth quarter. The pick allowed W&M to take over on the Tigers' 49-yard line and set up a seven-play touchdown drive that helped seal the College's victory. The interception was Alvarado's second of the season, as he also registered key pick in the victory at then-No. 4 New Hampshire.



#### Trantin Honored as CAA Rookie of the Week

After an outstanding performance in the homecoming win against Rhode Island, redshirt freshman linebacker Jake Trantin was selected as the CAA Rookie of the Week. Making his first career start at middle linebacker (after starting each of the previous six games at outside linebacker), Trantin garnered rookie of the week distinction after recording a game-high and career-best 13 tackles (nine solo) versus the Rams. The Severn, Md., native also registered an interception, forced fumble and a tackle for a loss. The interception, which was the first of his career, came in the end zone and halted a URI scoring opportunity.

Trantin currently ranks fourth on the team in tackles (41) and is tied for second on the squad with 5.5 tackles for a loss.

#### Pick-Six ... Again

Junior safety David Caldwell's 62-yard interception for a touchdown during the fourth quarter at Rhode Island marked the second time this season that a Tribe player has returned a pick for a touchdown. Senior cornerback Derek Cox returned an interception 45 yards for a score during the fourth quarter at N.C. State.

#### Francks Records First Career INT

Making just his second start of the season, sophomore linebacker Evan Francks recorded the first interception of his career when he picked off Rhode Island quarterback Derek Cassidy in the first quarter of last Saturday's game. In addition to his interception, Francks finished the afternoon with six tackles.

#### Homecomina

With the win against URI, the College recorded victories on three-straight Homecoming weeks this season, as the Tribe spent the previous two weeks as both New Hampshire and Delaware's Homecoming opponents.

#### Rutter Honored as CAA Defensive Player of the Week

After an outstanding performance in William and Mary's 27-3 victory at Delaware, senior linebacker Josh Rutter was selected as the Colonial Athletic Association Defensive Player of the Week on Oct. 20. The honor marked the second time this season that a Tribe player earned the award, as junior defensive end Adrian Tracy garnered the distinction following the win against Norfolk State.

Rutter led the College with eight total tackles (four solo) and recorded a career-high three tackles for a loss. The Union Bridge, Md., native also had a key interception late in the third quarter.

#### **Phillips Fabulous**

Phillips led a Tribe offense that racked up 27 points and 456 yards against a Delaware defense that entered the game allowing just 18.0 pts and 311.00 yards a game by passing for 338 yards on 26 completions in 38 attempts. On the afternoon, Phillip' threw for one TD, a 44-yard fourth-quarter connection, and also scored on a one-yard touchdown run.

The game stood as Phillips second-straight 300-plus yard afternoon, accounting for 648 passing yards in the two contests.

#### Notes on the No. 300

Earlier this season, the William and Mary offense produced a 300-yard passer on three-straight weekends. Starting with the team's loss to Villanova in week four, junior reserve R.J. Archer started in place of an injured Phillips and used his right arm to produce a 307-yard afternoon. Coupled with Phillips' 300-yard effort of his own the following week at New Hampshire, it marked the first time in the team's 110-plus year football history that two different quarterbacks produced 300-yard passing efforts on back-to-back weeks.

With Phillips' 338-yard passing afternoon against Delaware in week six, the Tribe offense has now produced a total of 57 individual 300-yard passing afternoons in the 29 seasons Laycock has been at the helm of the program. Only twice during Laycock's tenure has the same season seen two different Tribe quarterbacks turn the trick (with the last time coming during the 1997 season, when regular season starter - and eventual multiple time All-American - Mike Cook fired for 352 yards at Georgia Southern and was injured in the next game, vs. VMI. His eventual replacement, Steve Fill, went for 300 in the team's win against James Madison later that same season).

#### **Good Company**

By throwing for 310 yards (at New Hampshire) and 338 (vs. Delaware) on consecutive weeks, Phillips became the first Tribe quarterback to break the 300-yards passing mark on back-to-back weeks since Lang Campbell achieved the feat in the last two games of the 2004 season (throwing for 342 yards vs. Delaware and 315 yards vs. JMU in the quarter and semi-finals of the NCAA Playoffs).

#### Big Win

The 24-point margin of victory in the Tribe's 27-3 win at Delaware tied the 1994 squad (31-7) for the most lopsided win over the Blue Hens in school history. It was far and away the largest margin for the Tribe in a win in Newark, more than doubling the previous best of 10 set by the 1990 squad (22-12).

One has to go back to the 2005 season to find the last time W&M had defeated any conference opponent by a wider margin (a 44-13 win over Towson).

#### Nearly a Shutout at Delaware

By limiting Delaware to just three points, the Tribe nearly recorded the program's first shutout against a conference opponent since the 1995 season when it held New Hampshire scoreles.

Delaware's only points of the contest came on a 32-yard field goal early in the fourth quarter. That lone scoring drive covered just three yards, however, as it took possession on W&M's 18 yard line when it recovered a punt that bounced off David Caldwell's helmet.

#### **Ending an Impressive Streak**

W&M's impressive defensive performance at Delaware ended the Blue Hens' 116 home game streak of scoring at least one touchdown. UD was last held without a touchdown at home during the 1990 season in a 17-3 loss to Massachusetts.

#### More Impressive Notes from Delaware

In addition to holding Delaware without a touchdown, the Tribe defense also posted a number of other impressive stats in the victory against the Blue Hens . . .

- W&M limited UD to just 145 yards of total offense, the fewest allowed by the program since Liberty registered 145 total yards in 2005.
- The Tribe held Delaware to just 12 first downs, the second fewest posted by an opponent this season (N.C. State 11)
- W&M forced a season-high 10 punts
- By limiting the Blue Hens to just 45 yards passing, it marked the second time this season that the defense held an opponent to less than 50 yards through the air (VMI 25 yards).
- In addition to stopping UD's passing attack, W&M was also effective against the run, allowing just 2.5 yards per carry.
- W&M totaled season highs with four sacks and 11 tackles for a loss; the TFL total marked the most by W&M since registering 12 against Richmond in 2004

#### Stover Records First Career Sack at Delaware

With Delaware facing a third-and-12 on its first offensive series of the game, sophomore defensive tackle Mike Stover earned his first career sack by tackling UD quarterback Robby Schoenhoft four yards behind the line of scrimmage. Stover finished the game with a career-high 1.5 tackles for a loss and four total tackles.

#### **Phillips Honored**

After an outstanding performance in the 38-34 victory at then-No. 4 New Hampshire, Tribe senior returning all-conference quarterback Jake Phillips was named as the Colonial Athletic Association Offensive Player of the Week (for the week ending Oct. 12th).

Phillips completed 30-of-40 passes for 310 yards and four touchdowns en-route to helping the Tribe rally back from a 21-7 halftime deficit against UNH. Phillips was particularly effective in the second half, completing 20-of-27 passes for 222 yards and three touchdowns. The Warm Springs, Va., native's highlight of the day came in the contest's waning minutes when he helped engineer an 11-play, 72-yard drive that culminated in a 17-yard game-winning touchdown pass to junior wide receiver D.J. McAulay with 22 seconds remaining.



#### Looking Back to UNH

William and Mary's 38-34 win vs. then fourth-ranked UNH marks the highest-ranked team the Tribe has defeated since beating then-No. 1 UNH in 2005. The win was also the Tribe's first versus a ranked team since beating then-No. 21 Towson, 29-28, in 2006. The win also snapped W&M's six-game losing streak versus FCS ranked teams.

#### Big Dav

In the team's upset of then fourth-ranked New Hampshire, Grimes established a W&M true freshman record with 144 rushing yards on a then career-high 23 carries vs. UNH [a total he has since bested with a 25 tote effort vs. Delaware]. His total was the most for a Tribe true frosh since Derek Fitzgerald ran for 137 in the last game of the 1992 season (vs. Richmond).

Grimes ended the game with 37 total touches (23 rushes, a team-high eight receptions and six kickoff returns) and 282 all purpose yards (144 rushing, 47 receiving and 91 return yards).

In the New Hampshire game, Grimes' fourth-quarter, 56-yard touchdown run stands as his career long run, and is the team's longest rush from scrimmage this season. It is the longest TD run for the team since the 2002 season, when Steven Hargrove found pay dirt at the end of a 50-yard run vs. VMI.

Grimes also had a team and career high eight receptions on the afternoon vs. UNH (for 47 yards).

#### Fred Johnson Comes Up Big at New Hampshire

Junior cornerback Fred Johnson posted one of the best efforts of his career in the win at then-No. 4 New Hampshire, as he totaled a career-high 10 tackles (seven solo) and his first career interception. His pick came in the waning seconds of the contest when he intercepted R.J. Toman on a long pass to end New Hampshire's comeback bid.

#### A Key Interception

Sophomore safety Michael Alvarado made his first career interception at a crucial point in the win at then-No. 4 New Hampshire. Already ahead, 14-7, the Wildcats chose to go for a fourth-and-goal from the one-yard line with hopes of extending their lead to two touchdowns. However, Alvarado intercepted R.J. Toman's pass in the end zone to deny UNH and keep W&M within a score.

#### Making the Most of an Opportunity

Making his first start of the season in the win at then-No. 4 New Hampshire, sophomore Linebacker Evan Francks made the most of the opportunity. The Medford, N.J., native equaled a career high with 10 total tackles and established a career high with eight solo stops.

#### Ready R.J.

Junior quarterback R.J. Archer proved to be more than a capable stand-in for for injured senior starter Jake Phillips (foot) against Villanova on Oct. 4. Archer strung together impressive numbers, passing for 307 yards on 21 completions in 37 in pass attempts. The strong effort included a 44-yard touchdown strike to Elliot Mack in the second half. The lone blemish came at the end of the game when Archer's deep ball was intercepted with just 1:20 remaining. Archer also showed a nose for the end zone as a ball carrier, as he provided two scores with his feet on runs of one and three yards.

The 6-2, 220-pound product of Earlysville, Va. was moved to the position last spring because of his athleticism and arm strength, and both were clearly on display against the 14th-ranked Wildcats. After completing three of his first four pass attempts to open the game, Archer hit a rough-patch, completing only five of his next 14 attempts in finishing the first half with 75 passing yards on eight completions in 18 attempts. But he came out in the second half with all guns blazing, including leading a three-play, 75-yard drive on the Tribe's opening possession of the third quarter. Archer connected on tosses of 21, 10 and 44-yards and put the squad in the end zone in just :41 seconds. He kept the hot-hand over the remaining 30 minutes of play, completing 13 of 19 attempts for 232 yards.

Prior to the game against Villanova, Archer had seen limited action in all three games of the season, but had only attempted nine passes (with four completions) for 49 yards.

With Archer's touchdown pass to Mack, he now has throw for two career touchdowns (the first coming in the season opener against N.C. State).

#### Interesting

Archer's 307-yard performance was the most for a William and Mary quarterback making his first career collegiate start for the College since eventual All-American and multiple time first-team all-conference selection Mike Cook fired for 313 yards in his 1996 debut in the team's season-opener at Central Florida.

The Tribe record for passing yards in the first career start is held by Stan Yagiello, who put together a 414-yard performance against Miami of Ohio in the first game of the 1982 season. The most recent first-time starter to throw for 300-yards came during the 1997 season, when Steve Fill threw for an even 300-yards in the team's 38-25 win over James Madison. That afternoon saw Fill make his first career start for an injured Mike Cook. Cook was hurt during the season's second game (at VMI) and was replaced in the next game by then redshirt freshman Daron Pope. Pope started the next two games, before succumbing to injuries himself.

#### **Record Breaking**

With the 307-yard plus passing performance, Archer now has become the first player in school history to have a 300-yard passing game and a 100-yard receiving afternoon to his credit. Archer, who had played 22-straight games at receiver for the College coming into this season, went over the 100-yard mark in receiving yards in the Tribe's upset of then 21st-ranked Towson in 2006 when he had six grabs for 122 yards.

Also, he is one of the select few to have a career touchdown pass, reception and rushing touchdown to his credit. The last player to claim the feat was all-conference tailback Elijah Brooks (2004-06), who finished his three-year Tribe career with 22 rushing TDs, two receiving scores and one TD pass (he completed a half-back pass for six yards in the team's win over Towson in 2006).

For the record, current Tribe running backs coach David Corley, Jr., became one of two Tribe players (the other being Bernie Marrazzo) to complete the feat in a single game, when he turned in a running, throwing and a receiving touchdown in the team's Homecoming win over Maine on Oct. 30, 1999.

#### **Opportunity Knocks**

Grimes rise up the depth chart was started in the season's fourth week, when he made his first career start at tailback vs. Villanova for sophomore Terrence Riggins, who was injured during the Norfolk State contest (and missed the following two games, until returning to a limited role vs. Delaware). The freshman stepped-up to the challenge and set a true-freshman school record of 324 total yards against the Wildcats by rushing for 58 yards and racking up freshman records for receiving yards (105 on six grabs) and return yards (161 yards on four kick returns).

The outstanding effort earned him national honors, as he was selected as the Sports Network's National Special Teams Player of the Week (for week ending Oct. 5) and was named as the Colonial Athletic Association's Rookie and Special Teams Player of the Week. He has now been named as the league's outstanding rookie on two separate occasions this season, with the other time being in the Tribe's win over VMI on Sept. 13.

Included in Grimes' afternoon against Villanova was a 51-yard scamper on a screen pass from R.J. Archer in the fourth quarter, which set up a Tribe score. On special teams, he electrified Zable Stadium with a 97-yard kickoff return for the team's first touchdown of the day, and the Tribe's first kickoff return for a score since Steven Cason blazed 92 yards to pay dirt with the opening kick of the team's 2005 upset of then No. 1 ranked New Hampshire. He also contributed a 35-yard run on the team's second play for scrimmage.

In the team's win over Norfolk State, Grimes' racked up 71 yards on just nine carries. Grimes ran for a score and contributed a receiving touchdown in the contest. Grimes earned the league's Rookie of the Week honors for his strong performance against VMI, where he powered for 97 rushing yards and scored two TDs on just five carries, contributed two receptions for 15 yards and returned a kick for 24 yards.

#### **Irony or Coincidence?**

The last Tribe player to accumulate more all-purpose yards in a single game than Jonathan Grime's effort versus Villanova was Komlan Lonergan, who rang up 325 all-purpose yards in the team's league-title clinching victory against the Wildcats in 2001. Lonergan had 143 rushing yards, 163 kickoff return yards and 20 receiving yards in helping the College earn a 47-44 win against the Wildcats. Lonergan's afternoon included a 75-yard run and a 78-yard kickoff return.

#### Rutter's Big Effort vs. Villanova

Senior linebacker Josh Rutter led the Tribe defensively against Villanova, nearly equaling a career high with 15 total tackles. Additionally, he established a career high with 12 solo stops and equaled a career high with 1.5 TFL, including a sack.



#### **Block That Kick**

W&M's special teams unit came up big versus Villanova. In addition to Jonathan Grimes' 97-yard kickoff return for a touchdown, the College blocked a pair of kicks. Sophomore Michael Alvarado blocked a second quarter field goal attempt, while junior Sheldon Alexander got his hands on a punt in the fourth quarter.

Alvarado's block marked the second consecutive game in which the Tribe blocked a field goal, as Adrian Tracy rejected an attempt versus Norfolk State that was returned 66 yards by David Caldwell for a touchdown.

#### **Hvde Records First Career Sack**

Redshirt freshman defensive end Marcus Hyde registered his first career sack in the third quarter versus Villanova when he tackled VU's quarterback six yards behind the line of scrimmage.

#### Tracy Garners CAA Defensive Player of the Week Honors

After an outstanding performance in William and Mary's 42-12 victory against Norfolk State, junior defensive end Adrian Tracy was selected as the Colonial Athletic Association Defensive Player of the Week (for the week ending Sept. 20).

A force on the defensive line, Tracy registered a team-high six tackles versus the Spartans. Additionally, he tallied four tackles for a loss, 1.5 sacks and a blocked field goal, which was returned 66 yards for a touchdown by junior safety David Caldwell.

#### **Forcing Turnovers**

The Tribe defensive unit came up big in the win against Norfolk State, as it forced the Spartans into five turnovers (four interceptions/one fumble recovery). Sophomore cornerback Ben Cottingham accounted for the fumble recovery and one interception, while senior Derek Cox, senior David Houff and junior Robert Livingston all picked off passes.

With the interceptions, Cox and Houff both increased their season total to two, as both DBs picked off passes in the season opener at N.C. State.

After missing the first two contests due to an injury, Livingston wasted little time making an impact as his interception came in his first action of the season.

#### A Special Play

Perhaps the biggest play in the win against NSU came on special teams during the final minute of the first half when junior Adrian Tracy blocked NSU's 50-yard field goal attempt and junior David Caldwell returned it 66 yards for a touchdown, putting W&M ahead, 21-3.

Prior to the big play against NSU, the Tribe's last special teams touchdown off a block came during the 1996 season when Sean McDermott (now the defensive backs coach for the Philadelphia Eagles) returned a blocked punt 12 yards for a touchdown at Rhode Island.

#### **Big Returns for Cox**

In addition to recording a pair of interceptions this season, senior all-conference cornerback Derek Cox has returned the picks for an average of 39.5 yards. Cox returned an interception 45 yards for a touchdown at N.C. State, while he returned his pick against Norfolk State 34 yards.

#### **Stopping Branche**

Although Norfolk State's top running back, DeAngelo Branche, entered the contest against W&M ranked 19th nationally with 106.33 yards rushing per game, the Tribe defensive unit limited him to just 30 yards on 12 carries (2.5 yards per carry). In the preceding week, Branche piled up 180 yards on the ground versus North Carolina A&T.

W&M's effort against Branche marked the second time this season that the Tribe defense had shut down an opponent's leading rusher, as N.C. State's Andre Brown totaled just 43 yards on 17 carries (2.5 yards per carry). Brown ranked 11th on NCSU's all-time list for rushing yards and was coming off a 101-yard effort in the previous contest against South Carolina.

#### **Special Teams Impact**

Sophomore Kyle O'Brien made a significant impact on special teams in the win against Norfolk State, registering four total tackles on kickoff coverage. For his effort, O'Brien was selected as the W&M Quarterback Club Special Teams Player of the Week.

#### Honored

True Freshman Jonathan Grimes earned the Colonial Athletic Association's Rookie of the Week honors (for games ending Sept. 13) by rushing for 97 yards and two scores on just five carries vs. VMI. Grimes scored on runs of 29 and 12 yards on the evening, while averaging a gaudy

19.4 yards a carry. The talented Palmyra, NJ native also displayed an all-around game, as he contributed two catches for 15 yards and was outstanding in his pass protection responsibilities.

#### **Getting in a Groove**

After throwing interceptions on two of his first three passes against VMI, Phillips settled down and threw nine consecutive pass completions for 126 yards and two touchdowns.

He ended the evening with 172 yards and three TDs, completing 13 of his 18 attempts. The returning all-conference signal caller also rushed for an additional score and 49 yards.

#### Did You Know?

Riggins 53-yard rush versus VMI was one of three runs over 30 yards on the evening for the Tribe. All three would have stood as the team's season-long run in 2007 (as Phillips 30-yard rush was the team-high)

Taking it one step further, prior to the game with VMI the College hadn't had a back run for more than 30 yards from scrimmage since the 2004 season (when Elijah Brooks broke off a 56 yard run vs. Hampton University in the NCAA Playoffs, First Round).

#### Caldwell Comes Up Big vs. VMI

Junior safety David Caldwell posted an outstanding effort in the win against VMI, leading the team with 10 tackles (four solo). The Montclair, N.J., native also forced a fumble, recovered a fumble and registered a tackle for a loss.

#### **First Career Sacks**

Junior defensive tackle Daniel Pulley registered his first career sack when he tackled VMI quarterback Tim Maypray for a nine-yard loss on the final play of the third quarter.

Redshirt freshman linebacker Jake Trantin also tallied his first career half sack when he and junior defensive end Adrian Tracy tackled Maypray for an eight-yard loss on the contest's first play from scrimmage.

#### Following an FBS Game

In five out of the last six years, the first game following a loss to an FBS opponent has resulted in a Tribe victory. This season, the Tribe bounced back from a loss at N.C. State to defeat VMI.

#### Longstanding

With Sparky Woods taking over the Keydet program for the departed Jim Reid in 2008, Jimmye Laycock has now faced nine different head coaches at the VMI program since he first faced off against the squad in 1980 (29 years).

Taking it one step further, with Rhode Island and Richmond bringing new leaders to the side-lines for 2008, he will now have faced off against 26 different head coaches in his 15-years of league play (since first joining the conference in 1993).

#### **Another Streak Worth Noting**

In addition to extending its winning streak against VMI to 23 games earlier this season, the Tribe extended its regular season non-conference home winning streak to seven. The Tribe extended that streak to eight games with the victory against Norfolk State the following weekend.

#### What a Difference ...

... A year makes. Last season, the College's final two-deep of its top 44 players showed over half (24) as either freshmen or sophomores. The defense had 12 first or second year players, while the offense also had the same amount, including a pair freshman tailbacks and five first-year players filling the top six wide receiver positions. Defensively, only three seniors even took a snap during the entire season. By contrast, this year, the College opened with nine returning starters on both sides of the ball. Of these 18 returning starters, 14 are either juniors or seniors.

#### Did You Know?


William and Mary Head Coach Jimmye Laycock is 19-9, all-time, in home openers. The Tribe snapped a two-game skid with the 52-17 win against VMI earlier this season.



# W&M Quarterback Club Players of the

#### 2008 W&M Quarterback Club Weekly Awards - Northeastern (Nov. 8)

#### Offense



Jonathan Grimes, RB, Fr.

Honored as CAA Rookie of the Week after rushing for 130 yards on 16 carries with three catches for 16 yards

#### **Previous Winners**

Towson - Nov. 1 Rob Varno, TE, Jr.

Rhode Island - Oct. 25 Jake Phillips, QB, Sr.

<u>Delaware - Oct. 18</u> Jake Marcey, LT, R-Fr.

New Hampshire - Oct. 11 Jake Phillips, QB, Sr.


<u>Villanova - Oct. 4</u> Jonathan Grimes, RB, Fr.

Norfolk State - Sept. 20 Jonathan Grimes, RB, Fr.

VMI - Sept. 13 Terrence Riggins, RB, So.

N.C. State - Sept. 6 Chase Hill, WR, So.

#### Defense



Derek Cox, CB, Sr.

Returned an interception 12 yards for a touchdown; also totaled four tackles

#### **Previous Winners**

Towson - Nov. 1
Sean Lissemore, DT, Jr.

Rhode Island - Oct. 25 David Caldwell, SS, Sr.

<u>Delaware - Oct. 18</u> Josh Rutter, LB, Sr.

New Hampshire - Oct. 11 Adrian Tracy, DE, Jr.


Villanova - Oct. 4
Josh Rutter, LB, Sr.

Norfolk State - Sept. 20 Adrian Tracy, DE, Jr.

VMI - Sept. 13 Jake Trantin, LB, R-Fr.

N.C. State - Sept. 6 C.J. Herbert, DE, Jr.

#### **Special Teams**



Derek Cox, CB, Sr.

Registered an 89-yard punt return for a touchdown

#### **Previous Winners**

Towson - Nov. 1 Sheldon Alexander, DB, Jr.

Rhode Island - Oct. 25 Todd Reyher

Delaware - Oct. 18 David Houff, SS, Sr.

New Hampshire - Oct. 11 Sean Lissemore, DT, Jr.

<u>Villanova - Oct. 4</u> Jonathan Grimes, RB, Fr.


Norfolk State - Sept. 20 Kyle O'Brien, DL, So.

VMI - Sept. 13 Fred Johnson, DB, Jr.


N.C. State - Sept. 6 Brian Pate, K, Jr. David Miller, P, So.

## 2008 Honor Roll





CAA Rookie of the Week (11/10)
TSN National Special Teams Player of the Week (10/6)
CAA Special Teams Player of the Week (10/6)
CAA Rookie of the Week (10/6)
CAA Rookie of the Week (9/15)



CAA Offensive Player of the Week (10/13)




CAA Special Teams Player of the Week (10/27)




CAA Special Teams Player of the Week (11/10)



CAA Defensive Player of the Week (10/20)



CAA Defensive Player of the Week (9/22) CAA Leader in Sacks and TFLs



CAA Rookie of the Week (10/27)



## **Head Coach Jimmye Laycock**



#### William and Mary Head Coach Jimmye Laycock

29th Season

Career Record: 189-136-2 (.581)

Comments From Monday's CAA Football Coaches Conference Call:

## Q: Was it nice to see the team come out and play better in the first half this week and not need to rally back from a halftime deficit?

A: It certainly was. I thought we played pretty well. We had some nice plays. We probably had more big plays in this game than maybe we've had for a while. With Derek's punt return as well as his interception return. We also had the long throw to D.J., and Jonathan Grimes had a long run. We had some really nice plays, and we had some players who stepped up and did real well. It was a very physical game against Northeastern. They're obviously a good team, much better than their record would indicate.

#### Q: Talk about the play of senior cornerback Derek Cox.

A: Derek's gotten better every year that he's been here in the program. He has been a good solid player for the entire time he has been here. He works, like a lot of our players, to get better. He's a very, very good defensive back, a very complete corner. He's good on punt returns too. Elliott Mack had been returning punts, but since he went down with his injury Derek has stepped in and done a good job. As a cornerback, he is pretty complete. He can play the run, and he can play the pass. He can do just about anything you want done out there at corner.

#### Q: What are the keys to the team's improved rushing attack this season?

A: We've put emphasis on it, and our offensive line has gotten better. We also have a really good running back in Jonathan Grimes. All those things come into play. It's always been something we've wanted to do. When we've had our better teams, we've been well balanced between the run and the pass. It's something we continue to strive to do, and having Jonathan in there really gives us an added dimension.

#### Q: Talk about what it means to play meaningful games in November.

A: It's obviously something I think all teams strive to do. The more you win, the more meaningful the games are. Fortunately, we've put together a few wins here, and now we've gotten a little run going so games are certainly more important. There's a big one coming with JMU. They are an outstanding team. They're very good in a lot of areas, and it's going to be a challenge for us but I hope our players are ready to prepare for that challenge.

#### Q: Talk about JMU quarterback Rodney Landers and the problems he presents for opposing teams.

A: He's a very experienced quarterback who knows their offense and makes very good decisions. He's an outstanding runner. He's very much improved as a passer, and he's a complete quarterback who really makes them go. He's a premier player.

#### Q: What were your first impressions of Jonathan Grimes? Did you see his potential?

A: He was a good-looking running back, but we had some other running backs who were ahead of him because of experience. We were going to go with those guys instead of him. And then when they got hurt, we had to get him ready and he took off with it.

#### Q: Were you worried when your running backs were getting hurt earlier in the season?

A: Sure, I was worried, but you never know what was going to happen when you play a freshman, even though he may look very good in practice. I'm a little hesitant about committing all the way to a true freshman, but when we started getting some guys we had to. Our running backs coach David Corley has been around and he was really high on Jonathan. We plugged him in and he played very well from the beginning and has continued to play well.

#### Q: Was there a moment when you could relax and say, "OK, we trust this guy?"

A: I think it was before we started playing him. Once he started getting into full rotation in practice, he was doing things exceptionally well. He was picking up on things. He wasn't making mistakes in protection. He was doing things like you'd want. I don't think there was a particular spot in any game or anything that stood out, but practice-wise it did.

#### Q: Talk about the impact the improved defense this season.

A: We've improved there, but we're still working at it. We didn't play as well as we needed to during the first half Saturday night. We certainly had a better second half. The play of our defensive line has been much improved. Our secondary is solid and our linebackers are settling in there without Josh Rutter. We've got some players who have experience and have gotten better. When we play fast on defense, we give ourselves a chance.

#### Q: Any idea when Josh Rutter and Elliott Mack will be back?

A: No, I don't know yet. Right now we're just kind of going day to day.

#### Q: Do you feel better about your chances against JMU this year as opposed to previous seasons?

A: There's a reason while they're ranked No. 1 in the nation. They're a very, very good football team. They're well rounded, they play fast, they play hard, they're well-coached, and they deserve to be No. 1 in the nation — there's no question about that. They've also shown the ability to win in close games and in tough situations. That's a mark of a very good team.

#### $\begin{tabular}{ll} {\bf Q: Talk\ about\ the\ performance\ of\ senior\ quarterback\ Jake\ Phillips.} \end{tabular}$

A: The fact that he's moved up on the career record lists here at William and Mary is impressive. He's in some pretty good company with the quarterbacks we've had over the years. I think Jake can stack up with any of them. His leadership has been very important to our team. He also has a lot of talent and toughness. He has been an integral part of our program and a big part of the success we've had this year.

#### The Laycock File

Hometown: Hamilton, Va.

Alma Mater: William and Mary (1970) Graduate Degree: Clemson (1972)

#### **Winningest Active NCAA FCS Coaches**

(By Victories)

1.	Bob Ford (Albany, 40)	232
2.	Joe Taylor (Hampton, 26)	202
	Jerry Moore (Appalachian State, 27)	202
4.	Al Bagnoli (Penn, 27)	199
5.	Walt Hameline (Wagner, 28)	189
	Andy Talley (Villanova, 29)	189
	Jimmye Laycock (W&M, 29)	189
8.	Pete Richardson (Southern, 21)	168
9.	Mike Ayers (Wofford, 24)	150
10.	K.C. Keeler (Delaware, 16)	144

#### Division I Coaches Most Years at Current Schools

1.	Joe Paterno (Penn State, 1966-2007)	42
2.	Bob Ford (Albany, 1973-2007)	35
3.	Bobby Bowden (Florida State, 1976-2007)	32
4.	Jimmye Laycock (W&M, 1980-2007)	28

#### **Career CAA Football Coaching Victories**

1.	Andy Talley* (VU, 1985- )	98
2.	Bill Bowes (UNH, 1972-98)	97
3.	"Tubby" Raymond (UD, 1966-01)	89
4.	Jimmye Laycock* (W&M, 1993- )	76
5.	Jim Reid (UMass, 1986-91, UR, 95-03)	61

#### Laycock in the NCAA Playoffs

Year	Round	Opponent, Result
1986	First Round	Delaware, 17-51 (L)
1989	First Round	Furman, 10-24 (L)
1990	First Round	Massachusetts, 38-0 (W)
	Quarterfinals	Central Florida, 38-52 (L)
1993	First Round	McNeese State, 28-34 (L)
1996	First Round	Jackson State, 45-6 (W)
	Quarterfinals	Northern Iowa, 35-38 (L)
2001	First Round	Appalachian State, 27-40 (L)
2004	First Round	Hampton, 42-35 (W)
	Quarterfinals	Delaware, 44-38, 2 OT (W)
	Semifinals	James Madison, 34-48 (L)

#### Laycock vs. CAA Football

<u>Team</u>	W	L	T
Delaware	12	17	0
Hofstra	2	3	0
James Madison	12	16	0
Maine	6	2	0
Massachusetts	4	7	0
New Hampshire	10	2	0
Northeastern	11	2	0
Rhode Island	10	2	0
Richmond	19	9	0
Towson	6	0	0
Villanova	9	9	1

# Tribe Football Rosters



NO.	NAME	POS.	ELG.	HT.	WT.	HOMETOWN (HIGH/PREP SCHOOL)
41	Sheldon Alexander	<u>S</u>	R-Jr.	6′1″	205	Gordonsville, Va. (Woodberry Forest)
67	Kyle Allison	OL	R-So.	6′2″	300	Burke, Va. (Lake Braddock)
26	Michael Alvarado	S	R-So.	6′0″	194	Gaithersburg, Md. (Gaithersburg)
<u>16</u> 5	R.J. Archer Tyler Bailey	QB WR	R-Jr. Fr.	6′2″ 6′1″	218 181	Earlysville, Va. (Albemarle) Abingdon, Va. (Abingdon)
6	David Caldwell	S	Jr.	5′11″	213	Montclair, N.J. (Lawrenceville School)
7	Mike Callahan	QB	R-So.	5′11″	190	Mountville, Pa. (Hempfield)
88	Terreon Conyers	WR	R-So.	5′11″	174	Norfolk, Va. (Booker T. Washington)
35	Dante Cook	RB/LB	Fr.	5′11″	200	Fredericksburg, Va. (Stafford)
24	Ben Cottingham	CB	R-So.	5′9″	163	Abingdon, Md. (Edgewood)
37	Derek Cox	СВ	R-Sr.	6′1″	186	Winterville, N.C. (J.H. Rose)
22	Derek Crosen	WR	Fr.	6′2″	180	Stephens City, Va. (Sherando)
81	Cameron Dohse	WR	R-So.	6'0"	177	Clifton, Va. (Centreville)
36	Nick Downey	WR	R-Fr.	5′10″	180	Lancaster, Pa. (Lancaster Catholic)
37	Kelly FitzGerald	WR	Fr.	5′10″	170	Springfield, Va. (Robert E. Lee)
46	Omar Francis	DB	Fr.	5′11″	205	Pennington, N.J. (Pennington School)
21	Evan Francks	LB	R-So.	5′11″	212	Medford, N.J. (Shawnee)
86	Alex Gottlieb	TE	Fr.	6′3″	230	Delray Beach, Fla. (American Heritage School)
79	Michael Grant	OL	R-Sr.	6′5″	296	Wrightstown, N.J. (Notre Dame)
34	Jonathan Grimes	RB	Fr.	5′10″	206	Palmyra, N.J. (Paul VI)
60 95	Robbie Gumbita C.J. Herbert	OL DL	Fr. R-Jr.	6′4″ 6′3″	285 264	Mount Pleasant, Pa. (Mount Pleasant)  Germantown, Md. (Northwest)
15	C.J. Herbert Chase Hill	WR	R-So.	6'2"	192	Virginia Beach, Va. (Princess Anne)
72	Keith Hill	OL OL	R-So.	6'4"	315	Hamilton Square, N.J. (Lawrenceville School)
83	Gareth Hissong	OL OL	R-So.	6'3"	252	Hanover, Pa. (Delone Catholic)
53	Luke Hiteshew	0L	R-Sr.	6′1″	304	Baltimore, Md. (Mount St. Joseph)
43	Jimmy Hobson	FB	R-So.	5′11″	226	Cincinnati, Ohio (St. Xavier)
8	DeBrian Holmes	RB	R-Sr.	5′9″	198	Fort Eustis, Va. (Woodside)
14	Will Honbarrier	QB	R-Fr.	6′2″	190	Lynchburg, Va. (Jefferson Forest)
22	David Houff	S	R-Sr.	6′1″	199	Blacksburg, Va. (Blacksburg)
52	Marcus Hyde	DE	R-Fr.	6'3"	223	Manassas, Va. (Osbourn)
85	Cory Jessee	TE	R-Fr.	6'3"	230	Warm Springs, Va. (Bath County)
91	Chris Johnson	DE	Fr.	6′3″	230	Virginia Beach, Va. (Tallwood)
42	Fred Johnson	DB	R-Jr.	6′1″	190	Richmond, Va. (St. Christopher's)
84	Blake Jones	K	Fr.	6′0″	190	Bedford, Ind. (Bedford North Lawrence)
44	Meltoya Jones	RB	Fr.	5′9″	195	Hampton, Va (Tabb)
12	Nolan Kearney	QB	Fr.	6′4″	225	Glenmoore, Pa. (Dowingtown West)
65	Christopher Kearns	OL	Fr.	6′5″	285	Midlothian, Va. (Midlothian)
82	Sean Kroeger Sean Lissemore	P DT	Fr.	6′2″ 6′4″	160 274	New Providence, N.J. (New Providence)
93 17	Robert Livingston	S	R-Jr. R-Jr.	6'3"	195	Dumont, N.J. (Dumont) Hendersonville, N.C. (The Hun School)
2	Elliott Mack	WR	R-Sr.	6′0″	195	Irvington, N.J. (Delbarton)
19	D.J. Mangas	QB	R-Fr.	6′1″	184	Chantilly, Va. (Paul VI)
77	Jake Marcey	0L	R-Fr.	6′4″	308	Gainesville, Va. (Woodberry Forest)
25	Courtland Marriner	RB	R-So.	5′9″	177	Chesapeake, Va. (Western Branch)
49	Zachary Martin	DB	Fr.	5′10″	185	Clarksville, Md. (River Hill)
4	D.J. McAulay	WR	R-Jr.	5′11″	180	New Haven, Conn. (James Hillhouse)
62	Thomas McCutcheon	0L	R-Jr.	6′5″	325	Chesapeake, Va. (Deep Creek)
87	David Miller	K/P	R-So.	6′0″	180	Centreville, Va. (Westfield)
73	Tyler Miller	0L	R-So.	6'3"	300	Virginia Beach, Va. (Floyd Kellam)
10	Jabrel Mines	LB	Fr.	6′0″	192	Doswell, Va. (Caroline)
9	Ryan Moody	WR	Fr.	5′11″	170	Ashburn, Va. (Stone Bridge)
56	C.J. Muse	0L	R-Jr.	6′ 4″	315	Lexington, S.C. (Lexington)
29	James Neal	CB	R-Fr.	5′9″	185	Baltimore, Md. (Salisbury School, Mass.)
39	Donte Newbill	FB	R-Fr.	5′10″	217	Blackstone, Va. (Central Senior)
30	Matt Nickerson	RB	R-Jr.	5′9″	176	Fairfax Station, Va. (Woodson)
75	Eric O'Brien	C DE	R-Sr.	6′1″ 6′0″	270	Abbottstown, Pa. (Delone Catholic)
40 31	Kyle O'Brien Jake O'Connor	S	R-So. R-Fr.	6'0"	246 189	Cockeysville, Md. (McDonogh) Richmond, Va. (Douglas S. Freeman)
68	James Pagliaro	DL	R-Fr.	6'3"	262	Schnecksville, Pa. (Parkland)
80	Brian Pate	PK/P	R-Jr.	5′9″	175	Fredericksburg, Va. (Massaponax)
11	Jake Phillips	QB	R-Sr.	6′3″	209	Warm Springs, Va. (Massaponax)
5	Michael Pigram	LB	Sr.	5′10″	219	Hopewell, Va. (Hopewell)
•	· · · · · · · · · · · · · · · · · · ·					· L · · · · · · · · · · · · · · · · · ·

#### **Roster By Position**

Qua	rterbacks (7)			
16	Archer, R.J.	Jr.	6-2	218
7	Callahan, Mike	So.	5-11	190
14	Honbarrier, Will	RF	6-2	190
12	Kearney, Nolan	Fr.	6-4	225
19	Mangas, D.J.	RF	6-1	184
11	Phillips, Jake	Sr.	6-3	209
18	Schmand, Terrance	RF	6-3	213
Tail	backs (9)			
35	Cook, Dante	Fr.	5-11	200
34	Grimes, Jonathan	Fr.	5-10	206
8	Holmes, DeBrian	Sr.	5-9	198
44	Jones, Meltoya	Fr.	5-9	195
25	Marriner, Courtland	So.	5-9	177
30	Nickerson, Matt	Jr.	5-9	176
23	Riggins, Terrence	So.	6-1	234
33	Schonder, Thomas	So.	5-11	182
28	Woolfolk, Ryan	RF	5-11	192
<u>Full</u>	backs (3)			
43	Hobson, Jimmy	So.	5-11	226
39	Newbill, Donte	RF	5-10	217
45	Scott, Robert	RF	5-10	230
Tigh	nt Ends (4)			
86	Gottlieb, Alex	Fr.	6-3	230
85	Jessee, Cory	RF	6-3	230
30	Topping, Andy	Fr.	6-2	230
98	Varno, Rob	Jr.	6-5	228
Wid	e Receivers (12)			
5	Bailey, Tyler	Fr.	6-1	181
88	Conyers, Terreon	So.	5-11	174
22	Crosen, Derek	Fr.	6-2	180
81	Dohse, Cameron	So.	6-0	177
36	Downey, Nick	RF	5-10	180
37	FitzGerald, Kelly	Fr.	5-10	170
15	Hill, Chase	So.	6-2	192
2	Mack, Elliott	Sr.	6-0	195
4	McAulay, D.J.	Jr.	5-11	180
9	Moody, Ryan	Fr.	5-11	170
89	Robertson, Eric	Jr.	6-2	194
13	Thomas, C.J.	Fr.	6-2	210
Offe	ensive Line (19)			
67	Allison, Kyle	So.	6-2	300
79	Grant, Michael	Sr.	6-5	296
60	Gumbita, Robbie	Fr.	6-4	285
72	Hill, Keith	So.	6-4	315
83	Hissong, Gareth	So.	6-3	252
53	Hiteshew, Luke	Sr.	6-1	304
65	Kearns, Christopher	Fr.	6-5	285
77	Marcey, Jake	RF	6-4	308
62	McCutcheon, T.	Jr.	6-5	325
73	Miller, Tyler	So.	6-3	300
56	Muse, C.J.	Jr.	6-4	315
75	O'Brien, Eric	Sr.	6-1	270
76	Raxter, Josh	So.	6-6	270
64	Ryan, Daniel	RF	6-3	275
74	Salazar, Michael	Fr.	6-5	296
57	Schrift, Mike	RF	6-2	286
63	Sutton, Chris	RF	6-2	267
66	Toon, Derek	So.	6-3	278
70	Warack, Adam	Fr.	6-3	295



# **Tribe Football Rosters**

55         T.J. Ptachick         LB         Fr.         6'2"         225         Williamsburg, Va. (Lafayette)           96         Daniel Pulley         DT         R-Jr.         6'3"         272         Chesapeake, Va. (Atlantic Shores Christian)           59         Andy Rampp         DE         R-Fr.         6'2"         246         Rockville, Md. (TS Wootton)           76         Joshua Raxter         OL         R-So.         6'6"         270         Marietta, Ga. (Pope)           50         Todd Reyher         LB         R-Sr.         6'0"         218         Williamsburg, Va. (Lafayette)           53         John Ribble         LB         Fr.         6'2"         220         Salem, Va. (Salem)           23         Terrence Riggins         RB         So.         6'1"         234         Newport News, Va. (Denbigh)           89         Eric Robertson         WR         R-Jr.         6'2"         220         Salem, Va. (Salem)           99         Harold Robertson         DT         R-Fr.         6'3"         222         Union Bridge, Md. (Francis Scott Key)           64         Daniel Ryan         OL         F-Fr.         6'3"         225         Richmond, Va. (Douglas S. Freeman)           74	94	Ravi Pradhanang	DE	R-Fr.	6′3″	253	Paramus, N.J. (St. Peter's Prep)
96         Daniel Pulley         DT         R-Jr.         6'3"         272         Chesapeake, Va. (Atlantic Shores Christian)           59         Andy Rampp         DE         R-Fr.         6'2"         246         Rockville, Md. (TS Wootton)           76         Joshua Raxter         OL         R-So.         6'6"         270         Marietta, Ga. (Pope)           50         Todd Reyher         LB         R-So.         6'0"         218         Williamsburg, Va. (Lafayette)           53         John Ribble         LB         Fr.         6'2"         220         Salem, Va. (Salem)           23         Terrence Riggins         RB         So.         6'1"         234         Newport News, Va. (Denbigh)           89         Eric Robertson         WR         R-Jr.         6'2"         194         Barboursville, Va. (Albermarle)           99         Harold Robertson         DT         R-Fr.         6'0"         290         Richmond, Va. (Hermitage)           44         Josh Rutter         LB         R-Sr.         6'3"         222         Union Bridge, Md. (Francis Scott Key)           64         Daniel Ryan         OL         R-Fr.         6'3"         275         Richmond, Va. (Malenbard)           74	55	T.J. Ptachick	LB	Fr.	6'2"	225	
59         Andy Rampp         DE         R-Fr.         6'2"         246         Rockville, Md. (TS Wootton)           76         Joshua Raxter         OL         R-So.         6'6"         270         Marietta, Ga. (Pope)           50         Todd Reyher         LB         R-So.         6'0"         218         Williamsburg, Va. (Lafayette)           53         John Ribble         LB         Fr.         6'0"         220         Salem, Va. (Salem)           23         Terrence Riggins         RB         So.         6'1"         234         Newport News, Va. (Denbigh)           89         Eric Robertson         WR         R-Jr.         6'2"         194         Barboursville, Va. (Albemarle)           99         Harold Robertson         DT         R-Fr.         6'0"         290         Richmond, Va. (Hermitage)           44         Josh Rutter         LB         R-Sr.         6'3"         222         Union Bridge, Md. (Francis Scott Key)           44         Josh Rutter         LB         R-Sr.         6'3"         222         Union Bridge, Md. (Francis Scott Key)           44         Josh Rutter         LB         R-So.         6'3"         213         Buffalo, N.Y. (St. Joseph's Collegiate)           33 </td <td>96</td> <td>Daniel Pulley</td> <td>DT</td> <td>R-Jr.</td> <td>6'3"</td> <td>272</td> <td></td>	96	Daniel Pulley	DT	R-Jr.	6'3"	272	
Todd Reyher	59	Andy Rampp	DE	R-Fr.	6'2"	246	
Salem, Va. (Salem)		Joshua Raxter	0L	R-So.	6'6"	270	Marietta, Ga. (Pope)
23         Terrence Riggins         RB         So.         6'1"         234         Newport News, Va. (Denbigh)           89         Eric Robertson         WR         R-Jr.         6'2"         194         Barboursville, Va. (Albemarle)           99         Harold Robertson         DT         R-Fr.         6'0"         290         Richmond, Va. (Hermitage)           44         Josh Rutter         LB         R-Sr.         6'3"         222         Union Bridge, Md. (Francis Scott Key)           64         Daniel Ryan         OL         R-Fr.         6'3"         225         Richmond, Va. (Douglas S. Freeman)           74         Michael Salazar         OL         Fr.         6'5"         296         Lawrenceville, N.J. (The Hun School)           18         Terrance Schmand         QB         R-Fr.         6'3"         213         Buffalo, N.Y. (St. Joseph's Collegiate)           33         Thomas Schonder         RB         R-So.         5'11"         182         Round Hill, Va. (Loudoun Valley)           57         Mike Schrift         OL         R-Fr.         6'2"         286         Reading, Pa. (Muhlenburg)           48         Wes Steinman         LB         R-So.         6'2"         230         Norfolk, Va. (Norfolk Academy)	50	Todd Reyher	LB	R-Sr.	6'0"	218	Williamsburg, Va. (Lafayette)
23         Terrence Riggins         RB         So.         6'1"         234         Newport News, Va. (Denbigh)           89         Eric Robertson         WR         R-Jr.         6'2"         194         Barboursville, Va. (Albemarle)           99         Harold Robertson         DT         R-Fr.         6'0"         290         Richmond, Va. (Hermitage)           44         Josh Rutter         LB         R-Fr.         6'3"         222         Union Bridge, Md. (Francis Scott Key)           64         Daniel Ryan         OL         R-Fr.         6'3"         225         Richmond, Va. (Douglas S. Freeman)           74         Michael Salazar         OL         Fr.         6'5"         296         Lawrenceville, N.J. (The Hun School)           18         Terrance Schmand         QB         R-Fr.         6'3"         213         Buffalo, N.Y. (St. Joseph's Collegiate)           33         Thomas Schonder         RB         R-So.         5'11"         182         Round Hill, Va. (Loudoun Valley)           57         Mike Schrift         OL         R-Fr.         6'2"         286         Reading, Pa. (Muhlenburg)           45         Robert Scott         FB         R-Fr.         5'10"         230         Norfolk, Va. (Morfolk Academy	53	John Ribble	LB	Fr.	6'2"	220	Salem, Va. (Salem)
99         Harold Robertson         DT         R-Fr.         6'0"         290         Richmond, Va. (Hermitage)           44         Josh Rutter         LB         R-Sr.         6'3"         222         Union Bridge, Md. (Francis Scott Key)           64         Daniel Ryan         OL         R-Fr.         6'3"         275         Richmond, Va. (Douglas S. Freeman)           74         Michael Salazar         OL         Fr.         6'5"         296         Lawrenceville, N.J. (The Hun School)           18         Terrance Schmand         QB         R-Fr.         6'3"         213         Buffalo, N.Y. (St. Joseph's Collegiate)           33         Thomas Schonder         RB         R-So.         5'11"         182         Round Hill, Va. (Loudoun Valley)           57         Mike Schrift         OL         R-Fr.         6'2"         286         Reading, Pa. (Muhlenburg)           45         Robert Scott         FB         R-Fr.         5'10"         230         Norfolk, Va. (Norfolk Academy)           48         Wes Steinman         LB         R-So.         6'2"         226         Willmington, N.C. (Hoggard)           92         Michael Stover         DT         So.         6'3"         253         Millersville, Pa. (Penn Manor) <td></td> <td>Terrence Riggins</td> <td>RB</td> <td>So.</td> <td>6′1″</td> <td>234</td> <td>Newport News, Va. (Denbigh)</td>		Terrence Riggins	RB	So.	6′1″	234	Newport News, Va. (Denbigh)
44         Josh Rutter         LB         R-Sr.         6'3"         222         Union Bridge, Md. (Francis Scott Key)           64         Daniel Ryan         OL         R-Fr.         6'3"         275         Richmond, Va. (Douglas S. Freeman)           74         Michael Salazar         OL         Fr.         6'5"         296         Lawrenceville, N.J. (The Hun School)           18         Terrance Schmand         QB         R-Fr.         6'3"         213         Buffalo, N.Y. (St. Joseph's Collegiate)           33         Thomas Schonder         RB         R-So.         5'11"         182         Round Hill, Va. (Loudoun Valley)           57         Mike Schrift         OL         R-Fr.         6'2"         286         Reading, Pa. (Muhlenburg)           45         Robert Scott         FB         R-Fr.         5'10"         230         Norfolk, Va. (Norfolk Academy)           48         Wes Steinman         LB         R-So.         6'2"         226         Wilmington, N.C. (Hoggard)           92         Michael Stover         DT         So.         6'3"         253         Millersville, Pa. (Penn Manor)           63         Chris Sutton         OL         R-Fr.         6'2"         267         Warrenton, Va. (Fauquier)	89	Eric Robertson	WR	R-Jr.	6'2"	194	Barboursville, Va. (Albemarle)
64         Daniel Ryan         OL         R-Fr.         6'3"         275         Richmond, Va. (Douglas S. Freeman)           74         Michael Salazar         OL         Fr.         6'5"         296         Lawrenceville, N.J. (The Hun School)           18         Terrance Schmand         QB         R-Fr.         6'3"         213         Buffalo, N.Y. (St. Joseph's Collegiate)           33         Thomas Schonder         RB         R-So.         5'11"         182         Round Hill, Va. (Loudoun Valley)           57         Mike Schrift         OL         R-Fr.         6'2"         286         Reading, Pa. (Muhlenburg)           45         Robert Scott         FB         R-Fr.         5'10"         230         Norfolk, Va. (Norfolk Academy)           48         Wes Steinman         LB         R-So.         6'2"         226         Wilmington, N.C. (Hoggard)           92         Michael Stover         DT         So.         6'3"         253         Millersville, Pa. (Penn Manor)           63         Chris Sutton         OL         R-Fr.         6'2"         267         Warrenton, Va. (Fauquier)           13         C.J. Thomas         WR         Fr.         6'2"         210         Mount Airy, Md. (Linganore)	99	Harold Robertson	DT	R-Fr.	6'0"	290	Richmond, Va. (Hermitage)
64         Daniel Ryan         OL         R-Fr.         6'3"         275         Richmond, Va. (Douglas S. Freeman)           74         Michael Salazar         OL         Fr.         6'5"         296         Lawrenceville, N.J. (The Hun School)           18         Terrance Schmand         QB         R-Fr.         6'3"         213         Buffalo, N.Y. (St. Joseph's Collegiate)           33         Thomas Schonder         RB         R-So.         5'11"         182         Round Hill, Va. (Loudoun Valley)           57         Mike Schrift         OL         R-Fr.         6'2"         286         Reading, Pa. (Muhlenburg)           45         Robert Scott         FB         R-Fr.         5'10"         230         Norfolk, Va. (Norfolk Academy)           48         Wes Steinman         LB         R-So.         6'2"         226         Wilmington, N.C. (Hoggard)           92         Michael Stover         DT         So.         6'3"         253         Millersville, Pa. (Penn Manor)           63         Chris Sutton         OL         R-Fr.         6'2"         267         Warrenton, Va. (Fauquier)           13         C.J. Thomas         WR         Fr.         6'2"         295         Charlotte, N.C. (Charlotte Christian)	44	Josh Rutter	LB	R-Sr.	6'3"	222	Union Bridge, Md. (Francis Scott Key)
74         Michael Salazar         OL         Fr.         6'5"         296         Lawrenceville, N.J. (The Hun School)           18         Terrance Schmand         QB         R-Fr.         6'3"         213         Buffalo, N.Y. (St. Joseph's Collegiate)           33         Thomas Schonder         RB         R-So.         5'11"         182         Round Hill, Va. (Loudoun Valley)           57         Mike Schrift         OL         R-Fr.         6'2"         286         Reading, Pa. (Muhlenburg)           45         Robert Scott         FB         R-Fr.         5'10"         230         Norfolk, Va. (Norfolk Academy)           48         Wes Steinman         LB         R-So.         6'2"         226         Wilmington, N.C. (Hoggard)           92         Michael Stover         DT         So.         6'3"         253         Millersville, Pa. (Penn Manor)           63         Chris Sutton         OL         R-Fr.         6'2"         267         Warrenton, Va. (Fauquier)           13         C.J. Thomas         WR         Fr.         6'2"         295         Charlotte, N.C. (Charlotte Christian)           27         Brian Thompson         DB         Fr.         5'11"         185         Somestet, N.J. (Franklin)	64	Daniel Ryan	0L	R-Fr.	6'3"	275	
18         Terrance Schmand         QB         R-Fr.         6'3"         213         Buffalo, N.Y. (St. Joseph's Collegiate)           33         Thomas Schonder         RB         R-So.         5'11"         182         Round Hill, Va. (Loudoun Valley)           57         Mike Schrift         OL         R-Fr.         6'2"         286         Reading, Pa. (Muhlenburg)           45         Robert Scott         FB         R-Fr.         5'10"         230         Norfolk, Va. (Norfolk Academy)           48         Wes Steinman         LB         R-So.         6'2"         226         Wilmington, N.C. (Hoggard)           92         Michael Stover         DT         So.         6'3"         253         Millersville, Pa. (Penn Manor)           63         Chris Sutton         OL         R-Fr.         6'2"         267         Warrenton, Va. (Fauquier)           13         C.J. Thomas         WR         Fr.         6'2"         210         Mount Airy, Md. (Linganore)           90         Josh Thompson         DL         Fr.         6'2"         295         Charlotte, N.C. (Charlotte Christian)           27         Brian Thompson         DB         Fr.         5'11"         185         Somerset, N.J. (Franklin)	74	Michael Salazar	0L	Fr.	6′5″	296	
57         Mike Schrift         OL         R-Fr.         6'2"         286         Reading, Pa. (Muhlenburg)           45         Robert Scott         FB         R-Fr.         5'10"         230         Norfolk, Va. (Norfolk Academy)           48         Wes Steinman         LB         R-So.         6'2"         226         Wilmington, N.C. (Hoggard)           92         Michael Stover         DT         So.         6'3"         253         Millersville, Pa. (Penn Manor)           63         Chris Sutton         OL         R-Fr.         6'2"         267         Warrenton, Va. (Fauquier)           13         C.J. Thomas         WR         Fr.         6'2"         210         Mount Airy, Md. (Linganore)           90         Josh Thompson         DL         Fr.         6'2"         295         Charlotte, N.C. (Charlotte Christian)           27         Brian Thompson         DB         Fr.         5'11"         185         Somerset, N.J. (Franklin)           66         Derek Toon         OL         R-So.         6'3"         278         Chester, Va. (Matoaca)           30         Andy Topping         TE         Fr.         6'2"         230         Chesapeake, Va. (Nansemond River)           97 <td< td=""><td></td><td>Terrance Schmand</td><td>QB</td><td>R-Fr.</td><td>6'3"</td><td>213</td><td></td></td<>		Terrance Schmand	QB	R-Fr.	6'3"	213	
45         Robert Scott         FB         R-Fr.         5'10"         230         Norfolk, Va. (Norfolk Academy)           48         Wes Steinman         LB         R-So.         6'2"         226         Wilmington, N.C. (Hoggard)           92         Michael Stover         DT         So.         6'3"         253         Millersville, Pa. (Penn Manor)           63         Chris Sutton         OL         R-Fr.         6'2"         267         Warrenton, Va. (Fauquier)           13         C.J. Thomas         WR         Fr.         6'2"         210         Mount Airy, Md. (Linganore)           90         Josh Thompson         DL         Fr.         6'2"         295         Charlotte, N.C. (Charlotte Christian)           27         Brian Thompson         DB         Fr.         5'11"         185         Somerset, N.J. (Franklin)           66         Derek Toon         OL         R-So.         6'3"         278         Chester, Va. (Matoaca)           30         Andy Topping         TE         Fr.         6'2"         230         Chesapeake, Va. (Nansemond River)           97         Adrian Tracy         DL         R-Jr.         6'4"         244         Sterling, Va. (Potomac Falls)           32	33	Thomas Schonder	RB	R-So.	5′11″	182	Round Hill, Va. (Loudoun Valley)
48         Wes Steinman         LB         R-So.         6'2"         226         Wilmington, N.C. (Hoggard)           92         Michael Stover         DT         So.         6'3"         253         Millersville, Pa. (Penn Manor)           63         Chris Sutton         OL         R-Fr.         6'2"         267         Warrenton, Va. (Fauquier)           13         C.J. Thomas         WR         Fr.         6'2"         210         Mount Airy, Md. (Linganore)           90         Josh Thompson         DL         Fr.         6'2"         295         Charlotte, N.C. (Charlotte Christian)           27         Brian Thompson         DB         Fr.         5'11"         185         Somerset, N.J. (Franklin)           66         Derek Toon         OL         R-So.         6'3"         278         Chester, Va. (Matoaca)           30         Andy Topping         TE         Fr.         6'2"         230         Chesapeake, Va. (Nansemond River)           97         Adrian Tracy         DL         R-Jr.         6'4"         244         Sterling, Va. (Potomac Falls)           32         Jake Trantin         LB         R-Fr.         6'1"         232         Severn, Md. (Archbishop Spalding)           98	57	Mike Schrift	0L	R-Fr.	6'2"	286	Reading, Pa. (Muhlenburg)
92         Michael Stover         DT         So.         6'3"         253         Millersville, Pa. (Penn Manor)           63         Chris Sutton         OL         R-Fr.         6'2"         267         Warrenton, Va. (Fauquier)           13         C.J. Thomas         WR         Fr.         6'2"         210         Mount Airy, Md. (Linganore)           90         Josh Thompson         DL         Fr.         6'2"         295         Charlotte, N.C. (Charlotte Christian)           27         Brian Thompson         DB         Fr.         5'11"         185         Somerset, N.J. (Franklin)           66         Derek Toon         OL         R-So.         6'3"         278         Chester, Va. (Matoaca)           30         Andy Topping         TE         Fr.         6'2"         230         Chesapeake, Va. (Nansemond River)           97         Adrian Tracy         DL         R-Jr.         6'4"         244         Sterling, Va. (Potomac Falls)           32         Jake Trantin         LB         R-Fr.         6'1"         232         Severn, Md. (Archbishop Spalding)           98         Rob Varno         TE         R-Jr.         6'5"         228         Wilmington, N.C. (Hoggard)           70	45	Robert Scott	FB	R-Fr.	5′10″	230	Norfolk, Va. (Norfolk Academy)
63         Chris Sutton         OL         R-Fr.         6'2"         267         Warrenton, Va. (Fauquier)           13         C.J. Thomas         WR         Fr.         6'2"         210         Mount Airy, Md. (Linganore)           90         Josh Thompson         DL         Fr.         6'2"         295         Charlotte, N.C. (Charlotte Christian)           27         Brian Thompson         DB         Fr.         5'11"         185         Somerset, N.J. (Franklin)           66         Derek Toon         OL         R-So.         6'3"         278         Chester, Va. (Matoaca)           30         Andy Topping         TE         Fr.         6'2"         230         Chesapeake, Va. (Matoaca)           97         Adrian Tracy         DL         R-Jr.         6'4"         244         Sterling, Va. (Potomac Falls)           32         Jake Trantin         LB         R-Fr.         6'1"         232         Severn, Md. (Archbishop Spalding)           98         Rob Varno         TE         R-Jr.         6'5"         228         Wilmington, N.C. (Hoggard)           70         Adam Warack         OL         Fr.         6'3"         258         Midlothian, Va. (James River)           3         B.W. Webb	48	Wes Steinman	LB	R-So.	6'2"	226	Wilmington, N.C. (Hoggard)
13         C.J. Thomas         WR         Fr.         6'2"         210         Mount Airy, Md. (Linganore)           90         Josh Thompson         DL         Fr.         6'2"         295         Charlotte, N.C. (Charlotte Christian)           27         Brian Thompson         DB         Fr.         5'11"         185         Somerset, N.J. (Franklin)           66         Derek Toon         OL         R-So.         6'3"         278         Chester, Va. (Matoaca)           30         Andy Topping         TE         Fr.         6'2"         230         Chesapeake, Va. (Nansemond River)           97         Adrian Tracy         DL         R-Jr.         6'4"         244         Sterling, Va. (Potomac Falls)           32         Jake Trantin         LB         R-Fr.         6'1"         232         Severn, Md. (Archbishop Spalding)           98         Rob Varno         TE         R-Jr.         6'5"         228         Wilmington, N.C. (Hoggard)           70         Adam Warack         OL         Fr.         6'3"         295         Chesapeake, Va. (Great Bridge)           69         Carl Watts         DL         R-So.         6'3"         258         Midlothian, Va. (James River)           3 <t< td=""><td>92</td><td>Michael Stover</td><td>DT</td><td>So.</td><td>6'3"</td><td>253</td><td>Millersville, Pa. (Penn Manor)</td></t<>	92	Michael Stover	DT	So.	6'3"	253	Millersville, Pa. (Penn Manor)
90         Josh Thompson         DL         Fr.         6'2"         295         Charlotte, N.C. (Charlotte Christian)           27         Brian Thompson         DB         Fr.         5'11"         185         Somerset, N.J. (Franklin)           66         Derek Toon         OL         R-So.         6'3"         278         Chester, Va. (Matoaca)           30         Andy Topping         TE         Fr.         6'2"         230         Chesapeake, Va. (Nansemond River)           97         Adrian Tracy         DL         R-Jr.         6'4"         244         Sterling, Va. (Potomac Falls)           32         Jake Trantin         LB         R-Fr.         6'1"         232         Severn, Md. (Archbishop Spalding)           98         Rob Varno         TE         R-Jr.         6'5"         228         Wilmington, N.C. (Hoggard)           70         Adam Warack         OL         Fr.         6'3"         295         Chesapeake, Va. (Great Bridge)           69         Carl Watts         DL         R-So.         6'3"         258         Midlothian, Va. (James River)           3         B.W. Webb         DB         Fr.         5'11"         175         Newport News, Va. (Warwick)           38 <td< td=""><td></td><td>Chris Sutton</td><td>0L</td><td>R-Fr.</td><td></td><td>267</td><td>Warrenton, Va. (Fauquier)</td></td<>		Chris Sutton	0L	R-Fr.		267	Warrenton, Va. (Fauquier)
27         Brian Thompson         DB         Fr.         5'11"         185         Somerset, N.J. (Franklin)           66         Derek Toon         OL         R-So.         6'3"         278         Chester, Va. (Matoaca)           30         Andy Topping         TE         Fr.         6'2"         230         Chesapeake, Va. (Nansemond River)           97         Adrian Tracy         DL         R-Jr.         6'4"         244         Sterling, Va. (Potomac Falls)           32         Jake Trantin         LB         R-Fr.         6'1"         232         Severn, Md. (Archbishop Spalding)           98         Rob Varno         TE         R-Jr.         6'5"         228         Wilmington, N.C. (Hoggard)           70         Adam Warack         OL         Fr.         6'3"         295         Chesapeake, Va. (Great Bridge)           69         Carl Watts         DL         R-So.         6'3"         258         Midlothian, Va. (James River)           3         B.W. Webb         DB         Fr.         5'11"         175         Newport News, Va. (Warwick)           38         Terrell Wells         CB         So.         5'10"         180         Louisa, Va. (Louisa County)           28         Ryan Woo	13	C.J. Thomas	WR	Fr.	6'2"	210	Mount Airy, Md. (Linganore)
66         Derek Toon         OL         R-So.         6'3"         278         Chester, Va. (Matoaca)           30         Andy Topping         TE         Fr.         6'2"         230         Chesapeake, Va. (Nansemond River)           97         Adrian Tracy         DL         R-Jr.         6'4"         244         Sterling, Va. (Potomac Falls)           32         Jake Trantin         LB         R-Fr.         6'1"         232         Severn, Md. (Archbishop Spalding)           98         Rob Varno         TE         R-Jr.         6'5"         228         Wilmington, N.C. (Hoggard)           70         Adam Warack         OL         Fr.         6'3"         295         Chesapeake, Va. (Great Bridge)           69         Carl Watts         DL         R-So.         6'3"         258         Midlothian, Va. (James River)           3         B.W. Webb         DB         Fr.         5'11"         175         Newport News, Va. (Warwick)           38         Terrell Wells         CB         So.         5'10"         180         Louisa, Va. (Louisa County)           28         Ryan Woolfolk         RB         R-Fr.         5'11"         192         Atlanta, Ga. (Holy Innocents)	90	Josh Thompson	DL	Fr.	6'2"	295	Charlotte, N.C. (Charlotte Christian)
30         Andy Topping         TE         Fr.         6'2"         230         Chesapeake, Va. (Nansemond River)           97         Adrian Tracy         DL         R-Jr.         6'4"         244         Sterling, Va. (Potomac Falls)           32         Jake Trantin         LB         R-Fr.         6'1"         232         Severn, Md. (Archbishop Spalding)           98         Rob Varno         TE         R-Jr.         6'5"         228         Wilmington, N.C. (Hoggard)           70         Adam Warack         OL         Fr.         6'3"         295         Chesapeake, Va. (Great Bridge)           69         Carl Watts         DL         R-So.         6'3"         258         Midlothian, Va. (James River)           3         B.W. Webb         DB         Fr.         5'11"         175         Newport News, Va. (Warwick)           38         Terrell Wells         CB         So.         5'10"         180         Louisa, Va. (Louisa County)           28         Ryan Woolfolk         RB         R-Fr.         5'11"         192         Atlanta, Ga. (Holy Innocents)	27	Brian Thompson	DB	Fr.	5′11″	185	Somerset, N.J. (Franklin)
97         Adrian Tracy         DL         R-Jr.         6'4"         244         Sterling, Va. (Potomac Falls)           32         Jake Trantin         LB         R-Fr.         6'1"         232         Severn, Md. (Archbishop Spalding)           98         Rob Varno         TE         R-Jr.         6'5"         228         Wilmington, N.C. (Hoggard)           70         Adam Warack         OL         Fr.         6'3"         295         Chesapeake, Va. (Great Bridge)           69         Carl Watts         DL         R-So.         6'3"         258         Midlothian, Va. (James River)           3         B.W. Webb         DB         Fr.         5'11"         175         Newport News, Va. (Warwick)           38         Terrell Wells         CB         So.         5'10"         180         Louisa, Va. (Louisa County)           28         Ryan Woolfolk         RB         R-Fr.         5'11"         192         Atlanta, Ga. (Holy Innocents)	66	Derek Toon	0L	R-So.	6'3"	278	Chester, Va. (Matoaca)
32         Jake Trantin         LB         R-Fr.         6'1"         232         Severn, Md. (Archbishop Spalding)           98         Rob Varno         TE         R-Jr.         6'5"         228         Wilmington, N.C. (Hoggard)           70         Adam Warack         OL         Fr.         6'3"         295         Chesapeake, Va. (Great Bridge)           69         Carl Watts         DL         R-So.         6'3"         258         Midlothian, Va. (James River)           3         B.W. Webb         DB         Fr.         5'11"         175         Newport News, Va. (Warwick)           38         Terrell Wells         CB         So.         5'10"         180         Louisa, Va. (Louisa County)           28         Ryan Woolfolk         RB         R-Fr.         5'11"         192         Atlanta, Ga. (Holy Innocents)	30	Andy Topping	TE	Fr.	6'2"	230	Chesapeake, Va. (Nansemond River)
98         Rob Varno         TE         R-Jr.         6'5"         228         Wilmington, N.C. (Hoggard)           70         Adam Warack         OL         Fr.         6'3"         295         Chesapeake, Va. (Great Bridge)           69         Carl Watts         DL         R-So.         6'3"         258         Midlothian, Va. (James River)           3         B.W. Webb         DB         Fr.         5'11"         175         Newport News, Va. (Warwick)           38         Terrell Wells         CB         So.         5'10"         180         Louisa, Va. (Louisa County)           28         Ryan Woolfolk         RB         R-Fr.         5'11"         192         Atlanta, Ga. (Holy Innocents)	97	Adrian Tracy	DL	R-Jr.	6'4"	244	Sterling, Va. (Potomac Falls)
70         Adam Warack         OL         Fr.         6'3"         295         Chesapeake, Va. (Great Bridge)           69         Carl Watts         DL         R-So.         6'3"         258         Midlothian, Va. (James River)           3         B.W. Webb         DB         Fr.         5'11"         175         Newport News, Va. (Warwick)           38         Terrell Wells         CB         So.         5'10"         180         Louisa, Va. (Louisa County)           28         Ryan Woolfolk         RB         R-Fr.         5'11"         192         Atlanta, Ga. (Holy Innocents)	32	Jake Trantin	LB	R-Fr.	6′1″	232	Severn, Md. (Archbishop Spalding)
69         Carl Watts         DL         R-So.         6'3"         258         Midlothian, Va. (James River)           3         B.W. Webb         DB         Fr.         5'11"         175         Newport News, Va. (Warwick)           38         Terrell Wells         CB         So.         5'10"         180         Louisa, Va. (Louisa County)           28         Ryan Woolfolk         RB         R-Fr.         5'11"         192         Atlanta, Ga. (Holy Innocents)	98	Rob Varno	TE	R-Jr.	6′5″	228	Wilmington, N.C. (Hoggard)
3 B.W. Webb DB Fr. 5'11" 175 Newport News, Va. (Warwick) 38 Terrell Wells CB So. 5'10" 180 Louisa, Va. (Louisa County) 28 Ryan Woolfolk RB R-Fr. 5'11" 192 Atlanta, Ga. (Holy Innocents)	70	Adam Warack	0L	Fr.	6'3"	295	Chesapeake, Va. (Great Bridge)
38Terrell WellsCBSo.5'10"180Louisa, Va. (Louisa County)28Ryan WoolfolkRBR-Fr.5'11"192Atlanta, Ga. (Holy Innocents)	69	Carl Watts	DL	R-So.	6'3"	258	Midlothian, Va. (James River)
28 Ryan Woolfolk RB R-Fr. 5'11" 192 Atlanta, Ga. (Holy Innocents)	3	B.W. Webb	DB	Fr.	5′11″	175	Newport News, Va. (Warwick)
	38	Terrell Wells	CB	So.	5′10″	180	Louisa, Va. (Louisa County)
58 Richard Yount DE Fr. 6'3" 225 Springfield, Va. (Robert E. Lee)		Ryan Woolfolk	RB	R-Fr.		192	Atlanta, Ga. (Holy Innocents)
	58	Richard Yount	DE	Fr.	6′3″	225	Springfield, Va. (Robert E. Lee)

#### **Tribe Numerical Roster**

No.	Name Pos.	32	Jake TrantinLB
2	Elliott MackWR	33	Thomas Schonder RB
3	B.W. WebbDB	34	Jonathan Grimes RB
4	D.J. McAulay WR	35	Dante Cook
5	Michael PigramLB	36	Nick DowneyWR
5	Tyler Bailey WR	37	Derek CoxCB
6	David Caldwell S	37	Kelly FitzGeraldWR
7	Mike CallahanQB	38	Terrell WellsCB
8	DeBrian Holmes RB	39	Donte Newbill FB
9	Ryan Moody WR	40	Kyle O'BrienDE
10	Jabrel Mines LB	41	Sheldon Alexander S
11	Jake Phillips QB	42	Fred JohnsonDB
12	Nolan Kearney QB	43	Jimmy Hobson FB
13	C.J. Thomas WR	44	Josh Řutter LB
14	Will HonbarrierWR	44	Meltoya JonesRB
15	Chase Hill WR	45	Robert Scott FB
16	R.J. ArcherQB	46	Omar FrancisDB
17	Robert Livingston	48	Wes Steinman LB
18	Terrance Schmand QB	49	Zachary MartinDB
19	D.J. MangasQB	50	Todd Reyher LB
21	Evan FrancksLB	52	Marcus HydeDE
22	David HouffS	53	Luke Hiteshew
22	Derek CrosenWR	53	John RibbleLB
23	Terrence RigginsRB	55	T.J. PtachickLB
24	Ben CottinghamCB	56	C.J. MuseOL
25	Courtland Marriner RB	57	Mike SchriftOL
26	Michael AlvaradoS	58	Richard Yount DE
27	Brian ThompsonDB	59	Andy RamppDE
28	Ryan Woolfolk RB	60	Robbie GumbitaOL
29	James Neal	62	Thomas McCutcheon
30	Matt NickersonRB	63	Chris SuttonOL
30	Andy Topping TE	64	Daniel RyanOL
31	Jake O'ConnorS	65	Christopher KearnsOL
		-	

20

66	Derek ToonOL
67	Kyle AllisonOL
68	James Pagliaro DL
69	Carl Watts
70	Adam Warack
72	Keith Hill
73	Tyler Miller
74	Michael Salazar0L
75	Eric O'Brien
76	Joshua RaxterOL
77	Jake MarceyOL
79	Michael GrantOL
80	Brian Pate
81	Cameron Dohse WR
82	Sean KroegerP
83	Gareth HissongOL
84	Blake Jones
85	Cory Jessee TE
86	Alex GottliebTE
87	David Miller K/P
88	Terreon Conyers WR
89	Eric Robertson WR
90	Josh ThompsonDL
91	Chris Johnson DE
92	Michael Stover DT
93	Sean LissemoreDT
94	Ravi Pradhanang DE
95	C.J. HerbertDL
96	Daniel PulleyDT
97	Adrian Tracy
98	Rob Varno TE
99	Harold RobertsonDT

Defe	nsive Line (15)			
95	Herbert, C.J.	Jr.	6-3	264
52	Hyde, Marcus	FR	6-3	220
91	Johnson, Chris	Fr.	6-3	230
93	Lissemore, Sean	Jr.	6-4	274
40	O'Brien, Kyle	So.	6-0	246
68	Pagliaro, James	RF	6-3	262
94	Pradhanang, Ravi	RF	6-3	253
96	Pulley, Daniel	Jr.	6-3	272
59	Rampp, Andy	FR	6-2	246
99	Robertson, Harold	RF	6-0	290
92	Stover, Michael	So.	6-3	253
90	Thompson, Josh	Fr.	6-2	295
97	Tracy, Adrian	Jr.	6-4	244
69	Watts, Carl	So.	6-3	258
58	Yount, Richard	Fr.	6-3	225
	(44)			
	backers (11)	l <sub>u</sub>	( 1	205
41	Alexander, Sheldon	Jr.	6-1 5-11	205
21 10	Francks, Evan	So. Fr.		212
5	Mines, Jabrel	Fr. Jr.	6-0	192
	Pigram, Michael	Jr. Fr.	5-10	219
55 50	Ptachick, T.J.	Fr. Sr.	6-2	225 218
	Reyher, Todd		6-0	
53	Ribble, John	Fr. RF	6-2	220
34 44	Rojas, Chris		5-11	200
	Rutter, Josh	Sr.	6-3	222
48	Steinman, Wes	So.	6-2	226
32	Trantin, Jake	RF	6-1	232
Defe	nsive Backs (14)			
26	Alvarado, Michael	So.	6-0	194
6	Caldwell, David	Jr.	5-11	213
24	Cottingham, Ben	So.	5-9	163
37	Cox, Derek	Sr.	6-1	186
46	Francis, Omar	Fr.	5-11	205
22	Houff, David	Sr.	6-1	199
42	Johnson, Fred	Jr.	6-1	190
17	Livingston, Robert	Jr.	6-3	195
49	Martin, Zachary	Fr.	5-10	185
29	Neal, James	RF	5-9	185
31	O'Connor, Jake	RF	6-0	189
27	Thompson, Brian	Fr.	5-11	185
3	Webb, B.W.	Fr.	5-11	175
38	Wells, Terrell	So.	5-10	180
Cnc-	ialists (4)			
<u>Spec</u> 84	ialists (4)	Fr.	6-0	190
84 82	Jones, Blake	Fr. Fr.	6-0 6-2	160
82 87	Kroeger, Sean Miller, David	Fr. So.	6-2 6-0	180
80	Pate, Brian	30. Jr.	5-9	175
OU	ו מנכ, טוומוו	л.	J-7	1/3

# Start Chart/Red Zone



#### 2008 Game-By-Game Starters

	N.C. State	VMI	Norfolk St.	Villanova	N. Hamp.	Delaware	R. Island	Towson	N'Eastern	JMU	Richmond
QB	Phillips	Phillips	Phillips	Archer	Phillips	Phillips	Phillips	Phillips	Phillips		
TB	Riggins	Riggins	Riggins	Grimes	Grimes	Grimes	Grimes	Grimes	Grimes		
WR	Hill	Dohse	Hill	Hill	Hobson*	Hill	Hill	Hill	Hill		
WR	Mack	Mack	Mack	Mack	Mack	Mack	Mack	Conyers	Conyers		
WR	McAulay	McAulay	McAulay	McAulay	McAulay	McAulay	McAulay	McAulay	McAulay		
TE	Varno	Varno	Varno	Varno	Varno	Varno	Varno	Varno	Varno		
LT	Marcey	Marcey	Marcey	Marcey	Marcey	Marcey	Marcey	Marcey	Marcey		
LG	Grant	Toon	Grant	Grant	Grant	Grant	Grant	Grant	Grant		
C	Hiteshew	Hiteshew	Hiteshew	Hiteshew	Hiteshew	Hiteshew	Hiteshew	Hiteshew	Hiteshew		
RG	Muse	Muse	Sutton	Muse	Muse	Muse	Muse	Muse	Muse		
RT	Hill, Jr.	Hill, Jr.	Muse	Hill, Jr.							
DE	Tracy	Tracy	Tracy	Tracy	Tracy	Tracy	Tracy	Tracy	Tracy		
DE	Lissemore	Lissemore	Lissemore	Lissemore	Lissemore	Lissemore	Lissemore	Lissemore	Lissemore		
DT	Robertson	Robertson	Robertson	Robertson	Robertson	Robertson	Robertson	Robertson	Robertson		
DT	Herbert	Herbert	Herbert	Herbert	Herbert	Herbert	Herbert	Herbert	Herbert		
OLB	Pigram	Pigram	Pigram	Pigram	Francks	Pigram	Pigram	Pigram	Pigram		
ILB	Rutter	Rutter	Rutter	Rutter	Rutter	Rutter	Trantin	Trantin	Trantin		
OLB	Trantin	Trantin	Trantin	Trantin	Trantin	Trantin	Francks	Francks	Francks		
SS	Caldwell	Caldwell	Caldwell	Caldwell	Caldwell	Caldwell	Caldwell	Caldwell	Caldwell		
FS	Alvarado	Alvarado	Alvarado	Alvarado	Alvarado	Livingston	Livingston	Alvarado	Alvarado		
СВ	Сох	Cox	Сох	Cox	Сох	Cox	Cox	Сох	Сох		
СВ	Cottingham	Cottingham	Cottingham	Cottingham	Cottingham	Johnson	Cottingham	Cottingham	Cottingham		

<sup>\*</sup>W&M started with two wide receivers and a fullback.

#### Tribe in the Red Zone

Opponent	WM In Red Zone	WM TDs	WM FGs	WM FG Missed	WM No Score	RZ Score %
N.C. State	1	0	0	0	1	0.0
VMI	4	4	0	0	0	100.0
Norfolk St.	2	2	0	0	0	100.0
<u>Villanova</u>	3	2	0	1	1	66.7
N. Hampshire	5	4	1	0	0	100.0
<u>Delaware</u>	4	2	2	0	0	100.0
R. Island	4	3	1	0	0	100.0
Towson	6	4	1	1	1	83.3
N'Eastern	5	3	1	0	1	80.0
James Madison						
Richmond						
TOTALS	34	24	6	2	4	88.2

#### Opponents in the Red Zone $\,$

<u>Opponent</u>	Opp. in RZ	Opp. TDs	Opp. FGs	Opp. FG Missed	Opp. No Score	Opp. Score %
N.C. State	4	3	1	0	0	100.0
VMI	3	1	1	0	1	66.7
Norfolk State	2	1	0	0	1	50.0
<u>Villanova</u>	5	4	1	0	0	100.0
N. Hampshire	5	3	0	0	2	60.0
Delaware	2	0	1	1	1	50.0
R. Island	4	2	1	0	1	75.0
Towson	1	0	0	1	1	0.00
N'Eastern	4	2	1	1	1	75.0
James Madison						
Richmond						
TOTALS	30	16	6	3	8	73.3



## Tribe Single-Game Highs

#### **Individual Single-Game Highs**

#### Rushing Attempts: ......25, J. Grimes at Delaware, 10/18 All-Purpose Yards: ...... 324, J Grimes vs. Villanova, 10/4 Kickoff Returns: ...... 6, J. Grimes at New Hampshire, 10/11

#### **Team Single-Game Highs**

Team Single-Game Highs	
Pass Attempts:	40, at New Hampshire, 10/11
Pass Completions:	
	338, at Delaware, 10/18
Passing TDs:	4, twice, last at New Hampshire, 10/11
	14.6, twice vs. Villanova, 10/4
	45, at Towson, 11/1
Rushing Yards:	398, vs. VMI, 9/13
Rushing TDs:	4, vs. VMI, 9/13
Yards Per Rush:	9.7, vs. VMI, 9/13
Total Yards:	570, vs. VMI, 9/13
Points Scored:	52, vs. VMI, 9/13
Total Plays:	78, last at Towson, 11/1
Field Goals Made:	
Field Goals Attempted:	
PATs Attempted:	
PATs Made:	
	9, at N.C. State, 9/6
	4, twice, last vs. Villanova, 10/4
	98, vs. Northeastern, 11/8
	6, twice, last at New Hampshire, 10/11
Interception Yards:	73, at N.C. State, 9/6
	. 2, twice, vs. Norfolk State, 9/20 & vs. VMI, 9/13
	0
Turnovers Gained:	5, vs. Norfolk State, 9/20
	4, twice, last vs. VMI, 9/13
Sacks:	4, at Delaware, 10/18
Sacks Allowed:	3, at N.C. State, 9/6
First Downs:	30, vs. VMI, 9/13
	100.0 (2-2), three times, last at Towson, 11/1
	80, vs. VMI, 9/13
Possession Time:	34:42, at Towson, 11/1

#### 2008 Game-By-Game Individual Highs

<b>Opponent</b>	Pass Att.	Pass Yards	Rushes	Rush. Yds	Receptions	Rec. Yds.	Tackles	TFLs	Sacks
N.C. State	30, Phillips	139, Phillips	12, Riggins	52, Riggins	6, McAulay	99, McAulay	8, Tracy/Rutter	1.5, Herbert	1, Tracy/Caldwell
VMI	18, Phillips	172, Phillips	15, Riggins	180, Riggins	4, Mack/Varno	60, Varno	10, Caldwell	2.0, Cox	1, Pulley
Norfolk St.	26, Phillips	204, Phillips	9, Grimes	71, Grimes	4, Mack	80, McAulay	6, four players	4.0, Tracy	1.5, Tracy
Villanova	37, Archer	307, Archer	11, Grimes	58, Grimes	6, Grimes/Varno	105, Grimes	15, Rutter	1.5, three players	1.0 Hyde
N. Hamp.	40, Phillips	310, Phillips	23, Grimes	144, Grimes	8, Grimes	76, McAulay	13, Tracy	3.0, Tracy	2.0, Tracy
Delaware	38, Phillips	338, Phillips	25, Grimes	92, Grimes	8, Mack	119, Mack	8, Rutter	3.0, Rutter	1.0, Four Players
R. Island	24, Phillips	207, Phillips	19, Grimes	111, Grimes	5, Hill	55, Hill	13, Trantin	1.0, four Players	0.5, Tracy/Pradhanang
Towson	33, Phillips	265, Phillips	20, Grimes	96, Grimes	5, Varno, Grimes	67, Varno	7, three players	2.0, Lissemore	1.5, Tracy
N'Eastern	22, Phillips	217, Phillips	16, Grimes	130, Grimes	3, three players	96, McAulay	13, Trantin	1.0, four players	None
JMU						•		_, ,	

Richmond

# Opponent Highs / Long Plays



#### 2008 Opponent Individual Single-Game Highs

ZUUO UPPUNGNI MUNIUUAI M	IIYIG-UAIIIG NIYIIƏ
Pass Completions:	27, twice, last D. Cassidy vs. Rhode Island, 10/25
Passing Yards:	305, R.J. Toman at New Hampshire, 10/11
Passing TDs:	
Rushing Attempts:	26, T. Maypray vs. VMI, 9/13
Rushing Yards:	157, T. Maypray vs. VMI, 9/13
Rushing TDs:	
Receptions:	9, twice, last J. Hughes vs. Rhode Island, 10/25
	114, M. Boyle at New Hampshire, 10/11
Receiving TDs:	1, 12 players
Total Offensive Yards:	360, R.J. Toman at New Hampshire, 10/11
All Purpose Yards:	169, T. Maypray vs. VMI, 9/13
Total Points:	12, A. Broomfield vs. Northeastern, 11/8
Points Kicking:	10, J. Czajkowski at N.C. State, 9/6
Points Rushing:	6, eight players
Points Receiving:	6, 12 players
Field Goals Made:	2, J. Czajkowski at N.C. State, 9/6
Field Goals Attempted:	
PATs Attempted:5,	twice, last by T. Manning at New Hampshire, 10/11
PATs Made:	5, J. Marcoux vs. Villanova, 10/4
	369, B. Pierson at N.C. State, 9/6
Punt Returns:	4, B. Harvey vs. Villanova, 10/4
Punt Return Yards:	41, G. James at N.C. State, 9/6
Kickoff Returns:	7, J. Wicker vs. Norfolk State, 9/20
Kickoff Return Yards:	147, T.J. Jackson vs. Northeastern, 11/8
Kickoff Return Average:	38.0, T. Breaux at Towson, 11/1
•	1, 12 players
Interception Yards:	
	t, twice, last by M. Parent at New Hampshire, 10/11
Solo Tackles:	10, M. Parent at New Hampshire, 10/11
	2.5, twice, last P. Stefanik at Towson, 11/1
	2.0, P. Stefanik at Towson, 11/1
Pass Breakups:	3, D. Mack at Towson, 11/1

#### **2008 Opponent Team Single-Game Highs**

ı	ZUUU UPPUNUN IGANI JINGIG QANI	, IIIgiia
	Pass Attempts:	43, vs. Northeastern, 11/8
	Pass Completions:	
	Passing Yards:	305, at New Hampshire, 10/11
	Passing TDs:	
	Yards Per Completion:	
	Rushing Attempts:	
	Rushing Yards:	
	Rushing TDs:2	
	Yards Per Rush:	
	Total Yards:	
	Points Scored:	
	Touchdowns Scored:	
	Total Plays:	
	Field Goals Made:	
	Field Goals Attempted:	
	PATs Attempted:	
	PATs Made:	•
	Punts:	
	Punting Yards:	
	Punting Average:	
	Punt Returns:	
	Punt Return Yards:	
	Kickoff Returns:	
	Kickoff Return Yards:	
	Kickoff Return Average:	
	Interceptions:	
	Interception Yards:	
	Forced Fumbles:	
	Fumble Return Yards:	
	Turnovers Gained:	
	Turnovers Lost:	
	Sacks:	
	Sacks Allowed:	
	First Downs:	
	Third Down Conversion %:	
	Fourth Down Conversion %:	
	Penalties:	
	Penalty Yards:	
	Possession Time:	
	1 033C33IOH HIHIC.	30.30, vs. vivii, 9/ 13
l		

#### 2008 Tribe Longest Plays of the Season

Rush:	67, J. Grimes vs. Northeastern, 11/8
Rushing TD:	56, J. Grimes at New Hampshire, 10/11
Pass:	65, J. Phillips to D.J. McAulay at Towson, 11/1
Passing TD:	65, J. Phillips to D.J. McAulay at Towson, 11/1
Punt Return:	89, D. Cox vs. Northeastern, 11/8
Kickoff Ret:	97, J. Grimes vs. Villanova, 10/4
INT Return:	62, D. Caldwell vs. Rhode Island, 10/25
Fumble Return:	0
Punt:	59, D. Miller at Towson, 11/16
Field Goal:	43, B. Pate at N.C. State, 9/6
Drive: 93 yards, twice, 12 plays, 5	5:33, TD; 9 plays, 4:50, TD, both at Delaware, 10/18

#### 2008 Opponent Longest Plays of the Season

Rush:	
Pass:	47, H. Beck (NCSU), 9/6
Passing TD:	
Punt Return:	
Kickoff Return:	40, T. Fox (UNH), 10/11
INT Return:	47, D. Vasso (UNH), 10/11
Fumble Return:	
Punt:	62, B. Rudd (NSU), 9/20
Field Goal:	45, J. Castellat (NSU), 9/6
Drive:	87 yards, 11 plays, 5:11, TD, (VU), 10/4



## **Top Offensive Performances**

#### Tribe's Top Offensive Performances

#### **Top Passing Performances**

1.	338	Jake Phillips at Delaware	Oct. 18
2.	310	Jake Phillips at New Hampshire	0ct. 11
3.	307	R.J. Archer vs. Villanova	0ct. 4
4.	265	Jake Phillips at Towson	Nov. 1
5.	217	Jake Phillips vs. Northeastern	Nov. 8
6.	207	Jake Phillips vs. Rhode Island	0ct. 25
7.	204	Jake Phillips vs. Norfolk State	Sept. 20
8.	172	Jake Phillips vs. VMI	Sept. 13
9.	139	Jake Phillips at N.C. State	Sept. 6
10.	49	R.J. Archer at N.C. State	Sept. 6

#### Top Rushing Performances

<u>1.                                    </u>	180	Terrence Riggins vs. VMI	Sept. 13
2.	144	Jonathan Grimes at New Hampshire	0ct. 11
3.	130	Jonathan Grimes vs. Northeastern	Nov. 8
4.	111	Jonathan Grimes vs. Rhode Island	Oct. 25
5.	97	Jonathan Grimes vs. VMI	Sept. 13
6.	96	Jonathan Grimes at Towson	Nov. 1
7.	92	Jonathan Grimes vs. Delaware	Oct. 18
8.	71	Jonathan Grimes vs. Norfolk State	Sept. 20
9.	58	Jonathan Grimes vs. Villanova	0ct. 4
10.	54	Tom Schonder vs. VMI	Sept. 13

#### **Top Receiving Performances**

1.	119	Elliot Mack at Delaware	0ct. 18
2.	105	Chase Hill at Delaware	0ct. 18
	105	Jonathan Grimes vs. Villanova	0ct. 4
4.	99	D.J. McAulay at N.C. State	Sept. 6
5.	96	D.J. McAulay vs. Northeastern	Nov. 8
6.	83	E. Mack vs. Villanova	0ct. 4
7.	80	D.J. McAulay vs. Norfolk State	Sept. 20
8.	76	D.J. McAulay at New Hampshire	0ct. 11
9.	67	Rob Varno at Towson	Nov. 1
10.	66	Flliott Mack at New Hampshire	0ct. 11

#### 300-yard Passing Games

- 2 Jake Phillips
- 1 R. J. Archer

#### 200-yard Passing Games

- 6 Jake Phillips
- 1 R. J Archer

#### 100-yard Rushing Games

- 3 Jonathan Grimes
- 1 Terrence Riggins

#### 100-yard Receiving Games

- 1 Elliott Mack
- 1 Chase Hill
- 1 Jonathan Grimes

#### Tribe's All-Time Top Offensive Performances

#### **Top Passing Performances**

- 1. 433, Jake Phillips vs. Delaware, 8/30/07
- 2. 426, Dave Corley vs. Northeastern, 10/28/00
- 3. 409, Mike Potts at Towson, 11/4/06
- 4. 406, Stan Yagiello vs. JMU, 9/28/85
- 5. 401, David Murphy at Marshall, 11/5/83
- 6. 399, Chris Garrity at ECU, 11/14/81
- 7. 385, Greg DeGennaro at Bucknell, 9/20/86
- 8. 383, Kenny Lambiotte vs. Colgate, 9/6/86
- 9. 381, Mike Cook at N. Iowa, 12/7/96\*
- 10. 378, Lang Campbell vs. Northeastern, 10/2/04
- 11. 373, Mike Cook vs. UNH, 10/24/98
- 12. 368, Lang Campbell at Liberty, 10/9/04
- 13. 360, Dave Murphy vs. Rutgers, 10/22/83
- 14. 355, Lang Campbell at Delaware, 10/23/04
- 15. 352, Mike Cook at Ga. Southern, 9/6/97
- 16. 346, Dave Corley vs. VMI, 9/14/02
- 17. 345, Chris Hakel vs. Delaware, 9/14/91 345, Stan Yagiello vs. Norfolk St., 9/14/85
- 19. 342, Jake Phillips at Richmond, 11/16/07

\*NCAA Playoff Game

#### **Top Rushing Performances**

- 1. 257, Phil Mosser at Ohio Wes., 10/3/70
- 2. 219, Derek Fitzgerald vs. Penn., 10/14/95
- 3. 201, Alvin Porch at UConn., 10/18/97
- 4. 198, Jon Smith at UNH, 10/19/02
- 5. 189, Derek Fitzgerald at NU, 9/16/95
  - 189, Derek Fitzgerald vs. Villanova, 10/23/93
- 7. 186, Alvin Porch vs. Boston, 9/27/97
- 8. 183, Alvin Porch vs. Delaware, 11/2/96
- 9. 181, Robert Green at Navy, 9/21/91
- 10. 180, Robert Green at Citadel, 9/8/90

#### 180, Terrence Riggins vs. VMI, 9/13/08

- 12. 177, Tyrone Shelton vs. ETSU, 11/4/89 177, Hameen Ali vs. Delaware, 10/10/98
- 14. 173, Alvin Porch vs. Richmond, 11/15/97
- 15. 172, Bill Bowman vs. WFU, 9/19/53
- 16. 171, Jim Kruis vs. Navy, 10/16/76
- 17. 170, Troy Keen at Furman, 9/17/94
- 18. 165, Elijah Brooks at Towson, 11/4/06 165, Robert Green vs. VMI, 10/13/90
- 20. 164, Tyrone Shelton at Furman, 11/3/90
- 164, Keith Fimian vs. Virginia, 9/18/7622. 153, Jim Kruis vs. The Citadel, 11/13/76
- 23. 152, Jim Kruis vs. VMI, 11/5/75
- 24. 151, Jim Kruis vs. VMI, 9/11/76
- 25. 144, Jonathan Grimes at New Hampshire, 10/11/08

#### **Top Receiving Performances**

- 1. 244, Dominique Thompson at Delaware, 10/23/04
- 2. 240, David Conklin at VMI, 9/13/97
- 3. 226, Mike Sutton at Marshall, 11/5/83
- 4. 221, Dominique Thompson at LU, 10/9/04
- 5. 211, Kurt Wrigley vs. Richmond, 11/21/81
- 6. 201, Elliott Mack at Richmond, 11/16/07
- 7. 198, Ron Gilliam vs. JMU, 9/28/85
- 8. 195, Chris Rosier at UConn., 10/18/97
- 9. 194, Rich Musinski vs. Delaware, 9/28/02
- 10. 191, Rich Musinski at URI, 10/25/03
- 11. 185, Dominique Thompson vs. UD, 12/4/04\*
- 12. 184, Chris Rosier at URI, 10/7/00
- 13. 183, Glenn Bodnar at Colgate, 11/10/84
- 14. 182, Dave Szydlik vs. JMU, 9/28/85
- 15. 168, Chris Rosier at JMU, 10/28/00
- 16. 164, Rich Musinski vs. UNH, 9/29/01
- 162, D.J. McAulay vs. Delaware, 8/30/07
   162, Dave Conklin vs. UConn., 11/14/98
- 19. 161, Rich Musinski at UMass, 9/1/01
- 20. 158, Harry Mehre vs. Lehigh, 9/17/88

\*NCAA Playoff Game

# Scoring Drives Chart Gibe



William and Mary 2008 Scoring Drives
--------------------------------------

William and Mary 200	o scoring brives						
<u>Opponent</u>	Obtained	Plays	Yards	TOP	Result	Quarter	Play
N.C. State	Kickoffl	8	36	3:07	FG	Third	Pate 43-yard field goal
N.C. State	Kickoff	6	71	2:04	TD	Third	McAulay 30-yard pass from Phillips
N.C. State	Interception	0	0	0:00	TD	Fourth	Cox 45-yard interception return
N.C. State	Punt	11	77	2:54	TD	Fourth	McAulay 25-yard pass from Archer
VMI	Punt	7	80	3:49	TD	First	Grimes 29-yard run
VMI	Fumble	5	61	1:40	TD	First	Varno 21-yard pass from Phillips
VMI	Punt	4	62	1:41	TD	Second	McAulay 28-yard pass from Phillips
VMI	Kickoff	7	55	1:01	FG	Second	Pate 42-yard field goal
VMI	Kickoff	2	65	0:42	TD	Third	Grimes 12-yard run
VMI	Fumble	2	31	0:37	TD	Third	Phillips 19-yard run
VMI	Kickoff	8	72	4:02	TD	Third	Mack 11-yard pass from Phillips
VMI	Downs	12	79	7:17	TD	Fourth	Schonder 11-yard run
Norfolk State	Punt	6	74	1:43	TD	First	Grimes 38-yard run
Norfolk State	Interception	3	28	1:24	TD	First	Grimes 20-yard pass from Phillips
Norfolk State	Missed FG	0	0	0:12	TD	Second	Caldwell 66-yard blocked FG return
Norfolk State	Kickoff	6	71	3:01	TD	Third	McAulay 32-yard pass from Phillips
Norfolk State	Fumble	3	38	1:17	TD	Third	Mack 10-yard pass from Phillips
Norfolk State	Interception	8	92	4:16	TD	Third	McAulay 22-yard pass from Phillips
Villanova	Kickoff	0	0	0:00	TD	Second	Grimes 97-yard kickoff return
Villanova	Punt	3	75	0:41	TD	Third	Mack 44-yard pass from Archer
Villanova	Punt	8	52	3:10	TD	Fourth	Archer 3-yard run
Villanova	Kickoff	6	80	1: <u>55</u>	TD	Fourth	Archer 6-yard run
New Hampshire	Missed FG	12	61	4:04	TD	First	Hill 11-yard pass from Phillips
New Hampshire	Kickoff	14	78	5:54	TD	Third	Hill 14-yard pass from Phillips
New Hampshire	Missed FG	12	73	5:44	TD	Third	Varno 4-yard pass from Phillips
New Hampshire	Kickoff	2	67	0:44	TD	Fourth	Grimes 56-yard run
New Hampshire	Punt	10	65	4:28	FG	Fourth	Pate 32-yard field goal
New Hampshire	Kickoff	10	63 72	4:20 4:12	TD	Fourth	McAulay 17-yard pass from Phillips
Delaware	Punt	11	47	4:48	FG	First	Pate 32-yard field goal
Delaware		12			TD		
	Punt		93	5:33		Second	Phillips 1-yard run
Delaware	Punt	11	71	2:10	FG	Second	Pate 33-yard field goal
Delaware	Kickoff	4 9	62	1:46	TD	Fourth	Hill 44-yard pass from Phillips
<u>Delaware</u>	Punt		93	4:50	TD TD	Fourth	Grimes 2-yard run
Rhode Island	Kickoff	7	66	3:43	TD	First	Grimes 12-yard run
Rhode Island	Kickoff	4	65	1:37	TD	Third	McAulay 18-yard pass from Phillips
Rhode Island	Punt	7	54	2:59	TD	Third	Marriner 8-yard run
Rhode Island	Kickoff	12	51	4:47	FG	Third	Pate 37-yard field goal
Rhode Island	Interception	0	0	0:00	TD	Fourth	Caldwell 62-yard interception return
Rhode Island	Punt	9	53	3:49	FG	Fourth	Pate 39-yard field goal
Towson	Kickoff	4	82	1:08	TD	First	McAulay 65-yard pass from Phillips
Towson	Kickoff	10	80	4:06	TD	Third	Hill 19-yard pass from Phillips
Towson	Fumble	3	36	0:58	TD	Third	Varno 17-yard pass from Phillips
Towson	Punt	7	56	2:42	FG	Third	Pate 29-yard field goal
Towson	Interception	6	9	2:04	FG	Third	Pate 39-yard field goal
Towson	Interception	7	49	3:37	TD	Fourth	Grimes 3-yard run
Northeastern	Punt	0	0	0:00	TD	First	Cox 89-yard punt return
Northeastern	Missed FG	6	80	2:45	TD	First	Hobson 3-yard pass from Phillips
Northeastern	Punt	4	85	1:24	TD	Second	Hill 3-yard pass from Phillips
Northeastern	Kickoff	8	76	4:01	TD	Third	Phillips 5-yard run
Northeastern	Punt	12	66	5:43	FG	Third	Pate 35-yard field goal
Northeastern	Interception	0	0	0:00	TD	Fourth	Cox 12-yard interception return



26

# The Last Time It Happened

Team	
Shut out an opponent	0-14, at Delaware, 11/1/97
Consecutive shutouts at North	leastern (32-0), at New Hampshire (39-0), 1995
Scored 60-69 points Scored 50-59 points	
Consecutive 50+ games	
Passed for 400+ yards	
Passed for 300+ yards	338, at Delaware, 10/18/08 305, at New Hampshire, 10/11/08
Rushed for 400+ yards	
Rushed for 300+ yards Rushed/Passed for 200+ yards	
Had 600+ yds of total offense. Allowed 600+ yards of total off.	
Had 500-599 yds of total offense Allowed 500-599 yards total off	
Gained less than 100 yards total offense	
Gained less than 50 rush yards	
Gained less than 50 pass yards Held opponent under 50 pass yards	
Intercepted five passes. Had five passes intercepted	
Scored a defensive touchdown vs. No Allowed a defensive touchdown	
Scored a special teams touchdown vs. Norfolk Allowed a special teams touchdown	<b>x State (Blocked field goal return), 9/20/08</b> . at Richmond (Blocked punt return), 11/16/07
Scored defensive and special teams touchdowns	vs. Northeastern, 11/8/08
Recorded a safety	
Won in overtime Lost in overtime Tied an opponent	
Individual Passed for 400+ yds Opponent passed for 400+ yards	
Passed for 300+ yards	338, J. Phillips, at Delaware, 10/18/08 5, R.J. Toman at New Hampshire, 10/11/08
Passed for 200+ yards	217, J. Phillips, vs. Northeastern, 11/8/08247, A. Orio, vs. Northeastern, 11/8/08
Passed for 6 touchdowns	
Passed for 4+ touchdowns	<b>4, J. Phillips, at New Hampshire, 10/11/08</b> 4, A. Young, at Villanova, 10/6/07
Completed 30+ attempts	<b>10, J. Phillips, at New Hampshire, 10/11/08</b>
QB pass/rush for 100 yards D. Cor Opponent QB pass/rush for 100 yards	rley (247 pass, 107 rush), at Villanova, 11/11/00 J. Eaton (128 pass, 106 rush), at Maine, 9/7/02
QB had 2 pass / 2 rush TDs	npbell (2 pass, 2 rush), at North Carolina, 9/4/04 pass, 2 rush), at New Hampshire, 10/11/08

Rushed for 200+ yards
Rushed for 100+ yards. 130, J. Grimes, vs. Northeastern, 11/8/08 Had an opponent rush for 100+ yards. 137, A. Ball, vs. Villanova, 10/4/08
Two players rush for 100 yards T. Keen (158), D. Fitzgerald (140), vs. URI, 10/7/95 Two opponents rush for 100 yards R. Landers (171), G. Yancey (132), vs. JMU, 11/10/07
Two players with 100 receiving yds E. Mack (119), C. Hill (105), at Delaware, 10/18/08 Two opponents with 100 receiving yards D. Boler (155) and J. Long (108), at UD, 10/23/04
Had 200+ yards receiving.         201, E. Mack, at Richmond, 11/16/07           Opponent had 200+ yards receiving         206, C. Adams, vs. Hofstra, 10/6/01
Had 100+ yards receiving E. Mack (119), C. Hill (105), at Delaware, 10/18/08 Opponent had 100+ yards receiving
Had 300+ all-purpose yards
Had 30+ carries.       30, E. Brooks, vs. Villanova, 10/28/06         Opponent had 30+ carries.       34, M. Lawrence, vs. UMass, 10/27/07
Rushed for 4 touchdowns
Rushed for 3 touchdowns
Had 10+ receptions       10, E. Mack, at Richmond, 11/16/07         Opponent had 10+ receptions       11, D. Arnold, at Towson, 11/4/06
Had 3+ touchdown receptions 4, D. Thompson, at Delaware, 10/23/04 Opponent had 3+ touchdown receptions
Had TD Rushing/TD Receiving
Returned a kickoffifor TD
Returned a punt for TD
Returned a blocked punt for TD. S. McDermott, 12 yards, at Rhode Island, 9/7/96 Had a blocked punt returned for TDP. Weldon, 5 yards, at Richmond, 11/16/07
Returned a blocked field goal for TD
Blocked a field goal
Blocked a punt S. Alexander, vs. Villanova, 10/4/08 Had a punt blocked D. Miller, vs. Villanova, at Towson, 11/1/08
Returned a fumble for TD
Had 2+ interceptions
Returned an INT for TD. D. Cox (12 yards), vs. Northeastern, 11/8/08 Had an INT returned for TD B. Flowers, 49 yards, at Virginia Tech, 9/22/07
Made 4 Field Goals B. Sterba, vs. Northeastern, 10/28/01 Opponent made 4 Field Goals M. Husted, at Virginia, 10/24/92
Made 3 Field Goals B. Pritchard, at Towson, 11/4/06 Opponent made 3 Field Goals J. Dunlevy, at Virginia Tech, 9/22/07
Kicked a 50+ yard Field Goal
2-point run.         L. Campbell, vs. James Madison, 12/10/04           Opponent 2-point run         C. Cross, vs. Villanova, 11/27/01
2-point reception

## **Single-Game Records**



#### Individual Records

#### Scoring

**Most Points** 

36, Bill Palese vs. Bridgewater, 1931

Most Touchdowns

6, Bill Palese vs. Bridgewater, 1931

#### Most PATs

#### 9, B. Pate at VMI, 2007

- 8, Greg Kuehn vs. Liberty, 2005
- 8, Greg Kuehn vs. VMI, 2002
- 8, Terry Regan vs. Davidson, 1972

#### Most Field Goals

- 4, Chris Dawson vs. Lehigh, 1992
- 4, Brian Shallcross vs. VU, 1995
- 4, Brett Sterba vs. Northeastern, 2000

#### **Total Offense**

Most Yards

462, Jake Phillips vs. Delaware, 2007

454, David Corley vs. Northeastern, 2000

#### Rushing

Rush Attempts

37, Wes Meeteer vs. Davidson, 1969

37, Troy Keen vs. Northeastern, 1994

37, Derek Fitzgerald vs. Penn, 1995

#### Rushing Yards

257, Phil Mosser vs. Ohio Wesl., 1970

#### **Passing**

Pass Attempts

53, Lang Campbell vs. UD, 2004

52, Mike Cook vs. UNH, 1998

#### Completions

35, Dave Murphy vs. Rutgers, 1983

#### Passing Yards

#### 433, Jake Phillips vs. Delaware, 2007

426, David Corley vs. Northeastern, 2000

#### Touchdown Passes

6, Shawn Knight vs. Maine, 1993

#### Receiving

Receptions

13, Rich Musinski vs. URI, 2003

13, Glen Bodnar vs. Colgate, 1984

#### Receiving Yards

244, Dominique Thompson at UD, 2004 240, Dave Conklin vs. VMI, 1997

#### TD Receptions

- 4, Dominique Thompson at UD, 2004
- 4, Vito Ragazzo vs. WFU, 1949
- 4, Corey Ludwig vs. Maine, 1993

#### Sacks

3.5, Luke Cullinane vs. VU, 1996

#### Interceptions

4, Jack Bruce vs. Richmond, 1947

#### Individual Long Plays

#### Rush from scrimmage

95 yds, John Truehart vs. Elon, 1934

#### **Pass Completion**

87 yds, Lang Campbell to Dominique Thompson at Delaware, 2004

87 yds, Dan Henning to Tom Scott vs. Navy, 1961

#### Punt

77 yds, Russell Brown, 1972

77 yds, Joe Agee, 1975

77 yds, Jack Freeman, 1942

#### **Punt Return**

101 yds, Dale Worrall vs. Bridgewater, 1932

#### Kickoff Return

100 yds, Dick Pawlewicz vs. UVA, 1974

#### **Run With Fumble**

91 yds, Meb Davis vs. Columbia, 1926

#### Run with Interception

93 yds, Marvin Graham vs. Virginia Tech, 1946

#### Field Goal

53 yds, Steve Christie vs. ETSU, 1987

53 yds, Steve Christie vs. UVA, 1988

53 yds, Brett Sterba vs. Delaware, 2000

#### Team Records

#### Most Points Scored

95, vs. Bridgewater, 1931

#### Most Points Allowed

93, by Delaware, 1915

#### **Most Yards Gained**

681, vs. Richmond, 1991

#### Most Plays

100, vs. Virginia Tech, 1971

#### **Rushing Yards**

453, vs. Ohio Wesleyan, 1970

433, vs. Villanova, 1993

419, vs. Delaware, 1973

417, vs. Richmond, 1974

413, vs. VMI, 1993

#### **Pass Attempts**

55, vs. Virginia Tech, 1971

#### **Pass Completions**

35, vs. Rutgers, 1983

#### **Passing Yards**

498, vs. VMI, 1997

433, vs. Delaware, 2007

426, vs. Northeastern, 2000

414, vs. Miami (Ohio), 1982

412, vs. JMU, 1985

403, vs. East Carolina, 1981

#### First Downs

36, vs. VMI, 1991

36, vs. VMI, 1993

35, vs. Liberty, 2005

#### Most Interceptions

6, vs. Wake Forest, 1947

#### Best Defense Against the Run

-39 yds, vs. Colgate, 1988

-39 yds, vs. Villanova, 1996

-11 yds, Quantico, 1967

-6 yds, vs. Liberty, 2005 -6 yds, vs. Villanova, 1993

**Best Defense Against the Pass** 9 yds, vs. UMass, 1995

9 yds, vs. East Carolina, 1980

9 yds, vs. Appalachian State, 1976

10 yds, vs. Furman, 1999

11 yds, vs. VMI, 1993

Active players in bold.



## Offensive Individual Career Game Highs

#### Quarterbacks

Jake Phillips, Sr.

**Passing** 

43 . . . (2) last at Richmond, 2007 Att. 30 . . . . at New Hampshire, 2008 Cmp. **Cmp.** % 90.0 . .at Northeastern, 2005 433 . . . vs. Delaware, 2007 Yards 73 . . . . at Villanova, 2007 Long

TDs 4 . . . . (3) last at New Hampshire, 2008 INTs 3 . . . . at Virginia Tech, 2007

7 . . . . at Richmond, 2007 Sacked

Rushing

15 . . . . vs. James Madison, 2005 Att. Yards 57 . . . . vs. James Madison, 2005 2 . . . . (2) last vs. Delaware, 2005 TDs 30 . . . . at Richmond, 2007 Long

R. J. Archer, Jr.

Passing

Att. 37 . . . vs. Villanova, 2008 21 . . . . vs. Villanova, 2008 Cmp. 56.8 . . vs. Villanova, 2008 **Cmp.** % Yards 307 . . . vs. Villanova, 2008 Long 51 . . . . vs. Villanova, 2008 1 . . . . . (2) last vs. Villanova, 2008 TDs 1 . . . . vs. Villanova, 2008 INTs 1 . . . . vs. Villanova, 2008 Sacked

Rushing

8 . . . . . (2) last vs. Villanova, 2008 Att. Yards 43 . . . . vs. VMI, 2008 2 . . . . vs. Villanova, 2008 TDs 27 . . . . vs. VMI, 2008 Long

Completion % - (Minimum 10 attempts)

#### **Running Backs**

DeBrian Holmes, Sr.

Rushing

23 . . . . vs. Liberty, 2007 Att. Yards 96 . . . . vs. Liberty, 2007 3 . . . . at VMI, 2007 TDs

27 . . . . vs. New Hampshire, 2005 Long

Receiving

Rec. 7 . . . . vs. Delaware, 2005 52 . . . . vs. Delaware, 2005 Yards 1 . . . . at VMI, 2005 TDs 24 . . . . at Towson, 2006 Long

Courtland Marriner, So.

Rushing

Att. 21 . . . . vs. UMass, 2007 107 . . . at VMI, 2007 Yards

TDs 1 . . . . . (2) last vs. Rhode Island, 2008 25 . . . . (2) last at Richmond, 2007 Long

Receiving

28

2 . . . . (3) last vs. JMU, 2007 Rec. Yards 19 . . . . at Hofstra, 2007 1 . . . . (2) last vs. JMU, 2007 TD Long 23 . . . . vs. JMU, 2007

Thomas Schonder, So.

Rushing

9 . . . . at Virginia Tech, 2007 Att. Yards 54 . . . . vs. VMI, 2008 TDs 1 . . . . (2) last vs. VMI, 2008 33 . . . . vs. VMI, 2008 Long

Receiving

1 . . . . . (2) last vs. Towson, 2007 Rec. Yards 12 . . . . vs. Towson, 2007

TDs

Long 12 . . . . vs. Towson, 2007

Terrence Riggins, So.

Rushing

15 . . . . vs. VMI, 2008 Att. Yards 180 . . . vs. VMI, 2008 TDs 1 . . . . (2) last vs. JMU, 2007 53 . . . . vs. VMI, 2008 Long

Receiving

2 . . . . vs. JMU, 2007 Rec. Yards 15 . . . . at Delaware, 2008 TDs

Long 15 . . . . at Delaware, 2008

Jonathan Grimes, Fr.

Rushing

Att. 23 . . . . at New Hampshire, 2008 Yards 144...at New Hampshire, 2008 2 . . . . vs. VMI, 2008 TDs

Long 67 . . . . vs. Northeastern, 2008

Receiving

8 . . . . at New Hampshire, 2008 Rec. Yards 105 . . . vs. Villanova, 2008 TDs 1 . . . . vs. Norfolk State, 2008 Long 51 . . . . vs. Villanova, 2008

Ryan Woolfolk, RFr.

Rushing

Att. 1 . . . . at N.C. State, 2008 Yards 2 . . . . at N.C. State, 2008 TDs Long 2 . . . . at N.C. State, 2008

Receiving

1 . . . . at N.C. State, 2008 Rec. 3 . . . . at N.C. State, 2008 Yards TDs

Long 3 . . . . at N.C. State, 2008

Jimmy Hobson, So. (FB)

Rushing

2 . . . . at VMI, 2007 Att. Yards 8 . . . . at VMI, 2007 TDs

Long 4 . . . . at VMI, 2007

Receiving

Rec. 1 . . . . (2) last vs. Northeastern, 2008 Yards 3 . . . . vs. Northeastern, 2008 1 . . . . vs. Northeastern, 2008 TDs 3 . . . . vs. Northeastern, 2008 Long

**Wide Receivers/Tight Ends** 

Elliott Mack, Sr. (WR)

Receiving

Rec. 10 . . . . at Richmond, 2007 Yards 201 . . . at Richmond, 2007 1 . . . . . (14) last vs. Villanova, 2008 TDs Long 73 . . . . at Villanova, 2007

Rushing

3 . . . . . vs. Villanova, 2006 Att. Yards 29 . . . . vs. Towson, 2005 TDs 1 . . . . at Richmond, 2007 Long 20 . . . . vs. Towson, 2005

Cameron Dohse, So. (WR)

Receiving

7 . . . . at Maine, 2007 Rec. 123 . . . at Maine, 2007 Yards 2 . . . . at Maine, 2007 TDs 43 . . . . at Villanova, 2007 Long

Terreon Conyers, So. (WR)

Receiving

3 . . . . at Towson, 2008 Rec. Yards 31 . . . . vs. Northeastern, 2008 TDs

Long 21 . . . . vs. Northeastern, 2008

D.J. McAulay, Jr. (WR)

Receiving

. . . . . vs. Delaware, 2007 Rec. Yards 162...vs. Delaware, 2007

TDs 2 . . . . twice, last vs. Norfolk State, 2008

65 . . . . at Towson, 2008 Long

Rushing

Att. 1 . . . . . (7) last vs. VMI, 2008 Yards 17 . . . . vs. Richmond, 2006

TDs

Long 15 . . . . vs. Richmond, 2006

Chase Hill, So. (WR)

Receiving

7 . . . . at Delaware, 2008 Rec. Yards 105...at Delaware, 2008 2 . . . . at New Hampshire, 2008 TDs Long 44 . . . . at Delaware, 2008

Eric Robertson, Jr. (WR)

Receiving

Rec. 5 . . . . at Villanova, 2007 Yards 56 . . . . at Villanova, 2007

TDs

Long 21 . . . . vs. UMass, 2007

Rob Varno, Jr. (TE)

Receiving

6 . . . . vs. Villanova, 2008 Rec. Yards 67 . . . . at Towson, 2008 1 . . . . . (3) last at Towson, 2008 TDs 32 . . . . at VMI, 2007 Long

Alex Gottlieb, Fr. (TE)

Receiving

Rec. ....(2) last at Towson, 2008 Yards 30 . . . . vs. Rhode Island, 2008

TDs

30 . . . . vs. Rhode Island, 2008 Long

# Defensive Individual Career Game Highs



Dofomo	ive line	ED.				FD.	
Defensi	<b>ve Line</b> acy, Jr. (DE)	FR INT	0	Todd Rey	her, Sr. 5vs. VMI, 2008	FR INT	0 1 vs. Norfolk St., 2008
TT	13at New Hampshire, 2008	PBU	1vs. Northeastern, 2008	UT	3 (2) last at Delaware, 2008	PBU	4vs. Towson, 2007
UT	10 at New Hampshire, 2008			AT	2 vs. VMI, 2008		
AT	7vs. Richmond, 2006		yde, RFr. (DE)	Sacks	0		uff, Sr. (DB)
Sacks	3.0at Towson, 2006	III	3vs. VMI, 2008	TFL	0.5 (2) last at Villanova, 2007	IIT	6 (2) last vs. Towson, 2007
TFL FF	4.0 (2) last vs. Norfolk St., 2008 1 (3) last at Richmond, 2007	UT AT	2 (3) last at Delaware, 2008 1 (3) last at N. Hampshire, 2008	FF FR	0	UT AT	6 at Towson, 2006 4 at Liberty, 2006
FR	0	Sacks	1(2) last at Delaware, 2008	INT	0	Sacks	0
INT	1 vs. UMass, 2007	TFL	1 (2) last at Delaware, 2008	PBU	2 vs. Liberty, 2005	TFL	0
PBU	1 (4) last at N.C. State, 2008	FF	0			FF	0
C I Harb	out Ir (DE)	FR	0	Jake Tran		FR INT	0 1 (3) last vs. Norfolk St., 2008
TT TEED	e <b>rt, Jr. (DE)</b> 9 at Hofstra, 2007	INT PBU	0	TT UT	13(2) last vs. Northeastern, 2008 12vs. Northeastern, 2008	PBU	1(3) last vs. Nortolk 3t., 2006 1at Towson, 2006
UT	3(2) last at N. Hampshire, 2008	100	v	AT	4 vs. Rhode Island, 2008	100	1 de 10w3011, 2000
AT	8 at Hofstra, 2007	Ravi Prad	hanang, RFr. (DE)	Sacks	0.5 vs. VMI, 2008	Michael A	Alvarado, So. (S)
Sacks	1.0(3) last at Delaware, 2008	TT	4 (2), last vs. Northeastern, 2008	TFL	1.5 (2) vs. Villanova, 2008	TT	7at New Hampshire, 2008
TFL	1.5 at N.C. State, 2008	UT	3vs. Northeastern, 2008	FF	1(2) last vs. Rhode Island, 2008 0	UT AT	5vs. Northeastern, 2008
FF FR	1vs. Norfolk St., 2008 0	AT Sacks	3 at New Hampshire, 2008 0.5 vs. Rhode Island, 2008	FR INT	1 vs. Rhode Island, 2008	Sacks	3at New Hampshire, 2008 0
INT	0	TFL	1.0 (2) last vs. Northeastern, 2008	PBU	1(2) vs. VMI, 2008	TFL	1.0 (2) last at N.C. State, 2008
PBU	2 vs. Towson, 2007	FF	0			FF	0
		FR	0	Evan Frai		FR	0
	emore, Jr. (DT)	INT	0 1 Deleverer 2000	TT	10 (2) last at N. Hampshire, 2008	INT	1(2) last at Towson, 2008
TT UT	9 at New Hampshire, 2008 5 at New Hampshire, 2008	PBU	1at Delaware, 2008	UT AT	8 at New Hampshire, 2008 8 at Hofstra, 2007	PBU	1 (3) last vs. Northeastern, 2008
AT	5 (4) last at Hofstra, 2007	Daniel Pu	lley, Jr. (DT)	Sacks	1.0at VMI, 2007	Terrell We	ells, So. (CB)
Sacks	1.0(2) last vs. Delaware, 2007	II	3vs. VMI, 2008	TFL	1.0 (3) last at Delaware, 2008	IT	4 at Virginia Tech, 2007
TFL	2.0 at Towson, 2008	UT	1 vs. VMI, 2008	FF	0	UT	3 vs. Towson, 2007
FF	0	AT	2 vs. VMI, 2008	FR	1 vs. VMI, 2008	AT	3 at Virginia Tech, 2007
FR INT	0 1 Toursen 2007	Sacks TFL	1.0 vs. VMI, 2008 1.0 vs. VMI, 2008	INT PBU	1vs. Rhode Island, 2008 1(2) last vs. Northeastern, 2008	Sacks TFL	0 1vs. Norfolk St., 2008
PBU	1vs. Towson, 2007 0	FF	0	rbu	1(2) last vs. Northeastern, 2006	FF	0
100	v	FR	0	Wes Steir	nman, So.	FR	1 vs. Delaware, 2007
Derek Too	on, So. (DT)	INT	0	TT	5 at VMI, 2007	INT	0
II	4 at Maine, 2007	PBU	0	UT	2(3) last vs. UMass, 2007	PBU	1 at N.C. State, 2008
UT AT	2 at Maine, 2007 3 vs. Delaware, 2007	Jamos Da	gliaro, RFr. (DT)	AT Sacks	3 (4) last at N.C. State, 2008 1.0 at VMI, 2007	Shaldan /	Alexander, Jr.
Sacks				Jacks		Jileluuli F	Alexanuel, Ji.
	U.S. AT VIVII /UU/	TT	1 (2) last vs. Norfolk St. 2008	TFI	1.0 (2) last at Villanova 2007	TT	7 vs IMII 2007
TFL	0.5 at VMI, 2007 1.0 at Maine, 2007	TT UT	1 (2) last vs. Norfolk St., 2008 1 vs. Norfolk St., 2008	TFL FF	1.0 (2) last at Villanova, 2007 0	TT UT	7vs. JMU, 2007 4vs. JMU, 2007
	1.0 at Maine, 2007 0	UT AT	1vs. Norfolk St., 2008 1vs. VMI, 2008	FF FR	0	UT AT	
TFL FF FR	1.0 at Maine, 2007 0 0	UT AT Sacks	1vs. Norfolk St., 2008 1vs. VMI, 2008 0	FF FR INT	0 0 0	UT AT Sacks	4vs. JMU, 2007 3vs. JMU, 2007 0
TFL FF FR INT	1.0 at Maine, 2007 0 0 0	UT AT Sacks TFL	1vs. Norfolk St., 2008 1vs. VMI, 2008 0	FF FR	0	UT AT Sacks TFL	4vs. JMU, 2007 3vs. JMU, 2007 0
TFL FF FR	1.0 at Maine, 2007 0 0	UT AT Sacks TFL FF	1vs. Norfolk St., 2008 1vs. VMI, 2008 0 0	FF FR INT PBU	0 0 0 0	UT AT Sacks TFL FF	4vs. JMU, 2007 3vs. JMU, 2007 0 0
TFL FF FR INT PBU	1.0 at Maine, 2007 0 0 0 0	UT AT Sacks TFL FF FR	1vs. Norfolk St., 2008 1vs. VMI, 2008 0 0 0	FF FR INT PBU <b>Defens</b>	0 0 0 0 0 <b>ive Backs</b>	UT AT Sacks TFL FF FR	4vs. JMU, 2007 3vs. JMU, 2007 0 0 0
TFL FF FR INT PBU	1.0 at Maine, 2007 0 0 0	UT AT Sacks TFL FF	1vs. Norfolk St., 2008 1vs. VMI, 2008 0 0	FF FR INT PBU <b>Defens</b>	0 0 0 0	UT AT Sacks TFL FF	4vs. JMU, 2007 3vs. JMU, 2007 0 0
TFL FF FR INT PBU  Michael S TT UT	1.0 at Maine, 2007 0 0 0 0 0 (tover, So. (DT) 5 at Richmond, 2007 3 vs. VMI, 2008	UT AT Sacks TFL FF FR INT PBU	1vs. Norfolk St., 2008 1vs. VMI, 2008 0 0 0 0 0 0	FF FR INT PBU <b>Defens</b> <b>Derek Co</b> TT UT	0 0 0 0 1 <b>ive Backs</b> x, Sr. (CB) 14at Liberty, 2006 9at Liberty, 2006	UT AT Sacks TFL FF FR INT PBU	4vs. JMU, 2007 3vs. JMU, 2007 0 0 0 0
TFL FF FR INT PBU  Michael S TT UT AT	1.0 at Maine, 2007 0 0 0 0 0 (tover, So. (DT) 5 at Richmond, 2007 3 vs. VMI, 2008 5 at Richmond, 2007	UT AT Sacks TFL FF FR INT PBU	1vs. Norfolk St., 2008 1vs. VMI, 2008 0 0 0 0 0 0 0 0 0 0	FF FR INT PBU <b>Defens</b> Derek Co TT UT AT	0 0 0 0 0 ive Backs x, Sr. (CB) 14at Liberty, 2006 9at Liberty, 2006 5at Liberty, 2006	UT AT Sacks TFL FF FR INT PBU  Fred John	4vs. JMU, 2007 3vs. JMU, 2007 0 0 0 0 0 0 0 0sson, Jr. (CB)
TFL FF FR INT PBU  Michael S TT UT AT Sacks	1.0 at Maine, 2007 0 0 0 0 0 tover, So. (DT) 5 at Richmond, 2007 3 vs. VMI, 2008 5 at Richmond, 2007 1 at Delaware, 2008	UT AT Sacks TFL FF FR INT PBU  Linehac Josh Rutt	1vs. Norfolk St., 2008 1vs. VMI, 2008 0 0 0 0 0 0 0 0 0 0 **Ref**Ser, Sr.	FF FR INT PBU <b>Defens</b> <b>Derek Co</b> TT UT AT Sacks	0 0 0 0 ive Backs x, Sr. (CB) 14at Liberty, 2006 9at Liberty, 2006 5at Liberty, 2006	UT AT Sacks TFL FF FR INT PBU  Fred John TT	4vs. JMU, 2007 3vs. JMU, 2007 0 0 0 0 0 0 0 0 sson, Jr. (CB) 10at New Hampshire, 2008
TFL FF FR INT PBU  Michael S TT UT AT Sacks TFL	1.0 at Maine, 2007 0 0 0 0 0 tover, So. (DT) 5 at Richmond, 2007 3 vs. VMI, 2008 5 at Richmond, 2007 1 at Delaware, 2008 1.5 at Towson, 2008	UT AT Sacks TFL FF FR INT PBU Linebac Josh Rutt	1vs. Norfolk St., 2008 1vs. VMI, 2008 0 0 0 0 0 0 0 0 0 tkers er, Sr. 16at Marshall, 2005	FF FR INT PBU <b>Defens</b> <b>Derek Co</b> TT UT AT Sacks TFL	0 0 0 0 1 <b>ive Backs</b> x, Sr. (CB) 14at Liberty, 2006 9at Liberty, 2006 5at Liberty, 2006 0 2.0 vs. VMI, 2008	UT AT Sacks TFL FF FR INT PBU  Fred John TT UT	4vs. JMU, 2007 3vs. JMU, 2007 0 0 0 0 0 0 0 son, Jr. (CB) 10at New Hampshire, 2008 7at New Hampshire, 2008
TFL FF FR INT PBU  Michael S TT UT AT Sacks TFL FF	1.0 at Maine, 2007 0 0 0 0 0 tover, So. (DT) 5 at Richmond, 2007 3 vs. VMI, 2008 5 at Richmond, 2007 1 at Delaware, 2008	UT AT Sacks TFL FF FR INT PBU  Linehac Josh Rutt	1vs. Norfolk St., 2008 1vs. VMI, 2008 0 0 0 0 0 0 0 0 0 0 **Ref**Ser, Sr.	FF FR INT PBU <b>Defens</b> <b>Derek Co</b> TT UT AT Sacks	0 0 0 0 0 10 14at Liberty, 2006 9at Liberty, 2006 5at Liberty, 2006 0 2.0vs. VMI, 2008 1vs. Towson, 2005	UT AT Sacks TFL FF FR INT PBU  Fred John TT	4vs. JMU, 2007 3vs. JMU, 2007 0 0 0 0 0 0 0 0 sson, Jr. (CB) 10at New Hampshire, 2008
TFL FF FR INT PBU  Michael S TT UT AT Sacks TFL FF FR INT	1.0 at Maine, 2007 0 0 0 0 tover, So. (DT) 5 at Richmond, 2007 3 vs. VMI, 2008 5 at Richmond, 2007 1 at Delaware, 2008 1.5 at Towson, 2008 0	UT AT Sacks TFL FF FR INT PBU  Linebac Josh Rutt TT UT AT Sacks	1vs. Norfolk St., 2008 1vs. VMI, 2008 0 0 0 0 0 0 0 0 0  Skers er, Sr. 16at Marshall, 2005 12vs. Villanova, 2008 12at Marshall, 2005 1.0(2) last vs. Villanova, 2008	FF FR INT PBU Defens Derek Co IT UT AT Sacks IFL FF FR INT	0 0 0 0 1	UT AT Sacks TFL FF RINT PBU  Fred John TT UT AT Sacks TFL	4vs. JMU, 2007 3vs. JMU, 2007 0 0 0 0 0 0 0 sson, Jr. (CB) 10at New Hampshire, 2008 7at New Hampshire, 2008 3at New Hampshire, 2008
TFL FF FR INT PBU  Michael S TT UT AT Sacks TFL FF FR	1.0 at Maine, 2007 0 0 0 0 0 tover, So. (DT) 5 at Richmond, 2007 3 vs. VMI, 2008 5 at Richmond, 2007 1 at Delaware, 2008 1.5 at Towson, 2008 0	UT AT Sacks TFL FF FR INT PBU  Linehac Josh Rutt TT UT AT Sacks TFL	1vs. Norfolk St., 2008 1vs. VMI, 2008 0 0 0 0 0 0 0 0	FF FR INT PBU Defens Derek Co TT UT AT Sacks TFL FF FR	0 0 0 0 1 14at Liberty, 2006 9at Liberty, 2006 5at Liberty, 2006 0 2.0 vs. VMI, 2008 1 vs. Towson, 2005 1 (2) last vs. Maine, 2006	UT AT Sacks TFL FF R INT PBU  Fred John TT UT AT Sacks TFL FF	4vs. JMU, 2007 3vs. JMU, 2007 0 0 0 0 0 0 0 sson, Jr. (CB) 10at New Hampshire, 2008 7at New Hampshire, 2008 3at New Hampshire, 2008
TFL FF FR INT PBU  Michael S TT UT AT Sacks TFL FF FR INT PBU	1.0 at Maine, 2007 0 0 0 0 tover, So. (DT) 5 at Richmond, 2007 3 vs. VMI, 2008 5 at Richmond, 2007 1 at Delaware, 2008 1.5 at Towson, 2008 0 0 1 vs. Norfolk St., 2008	UT AT Sacks FF FF FR INT PBU Linebac Josh Rutt TT UT AT Sacks TFL FF	1vs. Norfolk St., 2008 1vs. VMI, 2008 0 0 0 0 0 0 0 0  Ekers er, Sr. 16at Marshall, 2005 12vs. Villanova, 2008 12at Marshall, 2005 1.0(2) last vs. Villanova, 2008 3at Delaware, 2008 1(2) last vs. VMI, 2008	FF FR INT PBU  Defens Derek Co TT UT AT Sacks TFL FF FR INT PBU	0 0 0 0 10 14at Liberty, 2006 9at Liberty, 2006 5at Liberty, 2006 0 2.0vs. VMI, 2008 1vs. Towson, 2005 1(2) last vs. Maine, 2006 2vs. Towson, 2007 3(2) last vs. Towson, 2007	UT AT Sacks TFL FF FR INT PBU  Fred John TT UT AT Sacks TFL FF FR	4vs. JMU, 2007 3vs. JMU, 2007 0 0 0 0 0 0 0 0 sson, Jr. (CB) 10at New Hampshire, 2008 7at New Hampshire, 2008 3at New Hampshire, 2008 0 0 0
TFL FF FR INT PBU  Michael S TT UT AT Sacks TFL FF FR INT PBU  Kyle O'Bri	1.0 at Maine, 2007 0 0 0 0 0 tover, So. (DT) 5 at Richmond, 2007 3 vs. VMI, 2008 5 at Richmond, 2007 1 at Delaware, 2008 1.5 at Towson, 2008 0 0 1 vs. Norfolk St., 2008	UT AT Sacks TFL FF FR INT PBU  Linebac TT UT AT Sacks TFL FF FR	1vs. Norfolk St., 2008 1vs. VMI, 2008 0 0 0 0 0 0 0 0 0  Ekers er, Sr. 16at Marshall, 2005 12vs. Villanova, 2008 12at Marshall, 2005 1.0(2) last vs. Villanova, 2008 3at Delaware, 2008 1(2) last vs. VMI, 2008 2at VMI, 2007	FF FR INT PBU Defens Derek Co TT UT AT Sacks TFL FF FR INT PBU	0 0 0 0 1 14at Liberty, 2006 9at Liberty, 2006 5at Liberty, 2006 0 2.0vs. VMI, 2008 1vs. Towson, 2005 1(2) last vs. Maine, 2006 2vs. Towson, 2007 3(2) last vs. Towson, 2007	UT AT Sacks TFL FF FR INT PBU  Fred John TT UT AT Sacks TFL FF FR INT	4vs. JMU, 2007 3vs. JMU, 2007 0 0 0 0 0 0 0 0 sson, Jr. (CB) 10at New Hampshire, 2008 7at New Hampshire, 2008 3at New Hampshire, 2008 0 0 1at New Hampshire, 2008
TFL FF FR INT PBU  Michael S TT UT AT Sacks TFL FF FR INT PBU  Kyle O'Bri TT	1.0 at Maine, 2007 0 0 0 0 0 tover, So. (DT) 5 at Richmond, 2007 3 vs. VMI, 2008 5 at Richmond, 2007 1 at Delaware, 2008 1.5 at Towson, 2008 0 0 1 vs. Norfolk St., 2008	UT AT Sacks TFL FF FR INT PBU  Linebac Josh Rutt TT UT AT Sacks TFL FF FR INT	1vs. Norfolk St., 2008 1vs. VMI, 2008 0 0 0 0 0 0 0 0  Ekers er, Sr. 16at Marshall, 2005 12vs. Villanova, 2008 12at Marshall, 2005 1.0(2) last vs. Villanova, 2008 3at Delaware, 2008 1(2) last vs. VMI, 2007 1(2) last at Delaware, 2008	FF FR INT PBU Defens Derek Co TT UT AT Sacks TFL FF FR INT PBU David Cal TT	0 0 0 1 1 1 1 1 1 1 1 1 1 1 1 1 1 1 1 1	UT AT Sacks TFL FF FR INT PBU  Fred John TT UT AT Sacks TFL FF FR	4vs. JMU, 2007 3vs. JMU, 2007 0 0 0 0 0 0 0 0 sson, Jr. (CB) 10at New Hampshire, 2008 7at New Hampshire, 2008 3at New Hampshire, 2008 0 0 0
TFL FF FR INT PBU  Michael S TT UT AT Sacks TFL FF FR INT PBU  Kyle O'Bri	1.0 at Maine, 2007 0 0 0 0 0 tover, So. (DT) 5 at Richmond, 2007 3 vs. VMI, 2008 5 at Richmond, 2007 1 at Delaware, 2008 1.5 at Towson, 2008 0 0 1 vs. Norfolk St., 2008	UT AT Sacks TFL FF FR INT PBU  Linebac TT UT AT Sacks TFL FF FR	1vs. Norfolk St., 2008 1vs. VMI, 2008 0 0 0 0 0 0 0 0 0  Ekers er, Sr. 16at Marshall, 2005 12vs. Villanova, 2008 12at Marshall, 2005 1.0(2) last vs. Villanova, 2008 3at Delaware, 2008 1(2) last vs. VMI, 2008 2at VMI, 2007	FF FR INT PBU Defens Derek Co TT UT AT Sacks TFL FF FR INT PBU	0 0 0 0 1 14at Liberty, 2006 9at Liberty, 2006 5at Liberty, 2006 0 2.0vs. VMI, 2008 1vs. Towson, 2005 1(2) last vs. Maine, 2006 2vs. Towson, 2007 3(2) last vs. Towson, 2007	UT AT Sacks TFL FF RINT PBU  Fred John TT UT AT Sacks TFL FF FR INT PBU	4vs. JMU, 2007 3vs. JMU, 2007 0 0 0 0 0 0 0 0 sson, Jr. (CB) 10at New Hampshire, 2008 7at New Hampshire, 2008 3at New Hampshire, 2008 0 1at New Hampshire, 2008 3vs. Norfolk St., 2008
TFL FF FR INT PBU  Michael S TT UT AT Sacks TFL FF FR INT PBU  Kyle O'Bri TT UT AT Sacks	1.0 at Maine, 2007 0 0 0 0 0 tover, So. (DT) 5	UT AT Sacks TFL FF FR INT PBU  Linebac Josh Rutt TT UT AT Sacks TFL FF FR INT PBU  Michael P	1vs. Norfolk St., 2008 1vs. VMI, 2008 0 0 0 0 0 0 0 0 0  Ekers er, Sr. 16at Marshall, 2005 12vs. villanova, 2008 12at Marshall, 2005 1.0(2) last vs. Villanova, 2008 3at Delaware, 2008 1(2) last vs. VMI, 2008 2at VMI, 2007 1(2) last at Delaware, 2008 1(7) last at N. Hampshire, 2008	FF FR INT PBU Defens Derek Co TT UT AT Sacks TFL FF FR INT PBU David Cal TT UT AT Sacks	0 0 0 0 1  ive Backs x, Sr. (CB) 14 at Liberty, 2006 9 at Liberty, 2006 5 at Liberty, 2006 0 2.0 vs. VMI, 2008 1 vs. Towson, 2005 1 (2) last vs. Maine, 2006 2 vs. Towson, 2007 3 (2) last vs. Towson, 2007 Idwell, Jr. (SS) 15 at VMI, 2007 10 vs. Towson, 2007 10 at Hofstra, 2007 1.0 at N.C. State, 2008	UT AT Sacks TFL FF FR INT PBU  Fred John TT UT AT Sacks TFL FF FR INT PBU  Ben Cotti	4vs. JMU, 2007 3vs. JMU, 2007 0 0 0 0 0 0 0 0 sson, Jr. (CB) 10at New Hampshire, 2008 7at New Hampshire, 2008 3at New Hampshire, 2008 0 0 1at New Hampshire, 2008 3vs. Norfolk St., 2008 ngham, So. (CB) 7(2) last vs. Rhode Island, 2008
TFL FF FR INT PBU  Michael S TT UT AT Sacks TFL FF FR INT PBU  Kyle O'Bri TT UT AT Sacks TFL FF FR INT FF FR INT FR INT FR INT FR INT FR INT TT UT AT Sacks TFL	1.0 at Maine, 2007 0 0 0 0 0 tover, So. (DT) 5	UT AT Sacks TFL FF FR INT PBU Linebac Josh Rutt TT UT AT AT Sacks TFL FF FR INT PBU Michael P TT	1vs. Norfolk St., 2008 1vs. VMI, 2008 0 0 0 0 0 0 0 0 0 0 0  ckers er, Sr. 16at Marshall, 2005 12vs. Villanova, 2008 12vs. Villanova, 2008 12at Marshall, 2005 1.0(2) last vs. Villanova, 2008 3at Delaware, 2008 1(2) last vs. VMI, 2008 2at VMI, 2007 1(2) last at Delaware, 2008 1(7) last at N. Hampshire, 2008 vigram, Sr. 14vs. UMass, 2007	FF FR INT PBU  Defens Derek Co TT UT AT Sacks TFL FF FR INT PBU  David Cai TT UT AT Sacks TFL	0 0 0 0 0 0 0 0 0 0 0 0 0 0 0 0 0 0 0	UT AT Sacks TFL FF FR INT PBU  Fred John TT UT AT Sacks TFL FF FR INT PBU  Ben Cottin TT UT	4vs. JMU, 2007 3vs. JMU, 2007 0 0 0 0 0 0 0 0 sson, Jr. (CB) 10at New Hampshire, 2008 7at New Hampshire, 2008 3at New Hampshire, 2008 0 0 1at New Hampshire, 2008 3vs. Norfolk St., 2008  ngham, So. (CB) 7(2) last vs. Rhode Island, 2008 6vs. Rhode Island, 2008
TFL FF FR INT PBU  Michael S TT UT AT Sacks TFL FF FR INT PBU  Kyle O'Bri TT UT AT Sacks TFL FF FR	1.0 at Maine, 2007 0 0 0 0 0 tover, So. (DT) 5 at Richmond, 2007 3 vs. VMI, 2008 5 at Richmond, 2007 1 at Delaware, 2008 1.5 at Towson, 2008 0 0 1 vs. Norfolk St., 2008 ien, So. (DT) 6 vs. Norfolk St., 2008 3 at N.C. State, 2008 2 at Towson, 2008 0 0	UT AT Sacks TFL FF FR INT PBU  Linebac TT UT Sacks TFL FF FR INT PBU  Michael P TT UT	1vs. Norfolk St., 2008 1vs. VMI, 2008 0 0 0 0 0 0 0 0 0 0 0 0 8:kers er, Sr. 16at Marshall, 2005 12vs. Villanova, 2008 12vs. Villanova, 2008 13at Marshall, 2005 1.0(2) last vs. Villanova, 2008 1(2) last vs. Villanova, 2008 1(2) last vs. VMI, 2008 2at VMI, 2007 1(2) last at Delaware, 2008 1(7) last at Delaware, 2008 1(7) last at N. Hampshire, 2008 1(8) last vs. VMI, 2007 1(9) last vs. UMass, 2007 10(2) last, vs. UMass, 2007	FF FR INT PBU  Defens Derek Co TT UT AT Sacks TFL FF FR INT PBU  David Cal TT UT AT Sacks TFL FF F	0 0 0 0 0 0 0 0 0 0 0 0 0 0 0 0 0 0 0	UT AT Sacks TFL FF FR INT PBU  Fred John TT UT AT Sacks TFL FF FR INT PBU  Ben Cottin TT UT AT	4vs. JMU, 2007 3vs. JMU, 2007 0 0 0 0 0 0 0 0 sson, Jr. (CB) 10at New Hampshire, 2008 7at New Hampshire, 2008 3at New Hampshire, 2008 0 0 1at New Hampshire, 2008 3vs. Norfolk St., 2008  ngham, So. (CB) 7(2) last vs. Rhode Island, 2008 6vs. Rhode Island, 2008 2vs. Villanova, 2008
TFL FF FR INT PBU  Michael S TT UT AT Sacks TFL FF FR INT PBU  Kyle O'Bri TT UT AT Sacks TFL FF FR	1.0 at Maine, 2007 0 0 0 0 0 tover, So. (DT) 5 at Richmond, 2007 3 vs. VMI, 2008 5 at Richmond, 2007 1 at Delaware, 2008 1.5 at Towson, 2008 0 0 1 vs. Norfolk St., 2008 ien, So. (DT) 6 vs. Norfolk St., 2008 3 at N.C. State, 2008 0 0 0 0 0 0 0 0 0 0 0 0 0 0 0	UT AT Sacks IFL FF FR INT PBU  Linebac Josh Rutt TI UT AT Sacks IFL FF FR INT PBU  Michael P TT UT AT	1vs. Norfolk St., 2008 1vs. VMI, 2008 0 0 0 0 0 0 0 0 0 0 0  Ekers er, Sr. 16at Marshall, 2005 12vs. Villanova, 2008 12at Marshall, 2005 1.0(2) last vs. Villanova, 2008 3at Delaware, 2008 1(2) last vs. VMI, 2008 2at VMI, 2007 1(2) last at Delaware, 2008 1(7) last at Delaware, 2008 1(7) last at N. Hampshire, 2008 1(7) last at N. Hampshire, 2008 1(2) last, vs. UMass, 2007 10(2) last, vs. UMass, 2007 8vs. Delaware, 2007	FF FR INT PBU  Defens Derek Co TT UT AT Sacks TFL FF FR INT PBU  David Ca TT UT AT Sacks TFL FF FR FR FR FR FR FR FR	0 0 0 0 0 0 0 0 0 0 0 0 0 0 0 0 0 0 0	UT AT Sacks TFL FF FR INT PBU  Fred John TT UT AT Sacks TFL FF FR INT PBU  Ben Cottin TT UT AT Sacks	4vs. JMU, 2007 3vs. JMU, 2007 0 0 0 0 0 0 0 0 sson, Jr. (CB) 10at New Hampshire, 2008 7at New Hampshire, 2008 3at New Hampshire, 2008 0 0 1at New Hampshire, 2008 3vs. Norfolk St., 2008  ngham, So. (CB) 7(2) last vs. Rhode Island, 2008 6vs. Rhode Island, 2008
TFL FF FR INT PBU  Michael S TT UT AT Sacks TFL FF FR INT PBU  Kyle O'Bri TT UT AT Sacks TFL FF FR	1.0 at Maine, 2007 0 0 0 0 0 tover, So. (DT) 5 at Richmond, 2007 3 vs. VMI, 2008 5 at Richmond, 2007 1 at Delaware, 2008 1.5 at Towson, 2008 0 0 1 vs. Norfolk St., 2008 ien, So. (DT) 6 vs. Norfolk St., 2008 3 at N.C. State, 2008 2 at Towson, 2008 0 0	UT AT Sacks TFL FF FR INT PBU  Linebac TT UT Sacks TFL FF FR INT PBU  Michael P TT UT	1vs. Norfolk St., 2008 1vs. VMI, 2008 0 0 0 0 0 0 0 0 0 0 0 0 8:kers er, Sr. 16at Marshall, 2005 12vs. Villanova, 2008 12vs. Villanova, 2008 13at Marshall, 2005 1.0(2) last vs. Villanova, 2008 1(2) last vs. Villanova, 2008 1(2) last vs. VMI, 2008 2at VMI, 2007 1(2) last at Delaware, 2008 1(7) last at Delaware, 2008 1(7) last at N. Hampshire, 2008 1(8) last vs. VMI, 2007 1(9) last vs. UMass, 2007 10(2) last, vs. UMass, 2007	FF FR INT PBU  Defens Derek Co TT UT AT Sacks TFL FF FR INT PBU  David Cal TT UT AT Sacks TFL FF F	0 0 0 0 0 0 0 0 0 0 0 0 0 0 0 0 0 0 0	UT AT Sacks TFL FF FR INT PBU  Fred John TT UT AT Sacks TFL FF FR INT PBU  Ben Cottin TT UT AT	4vs. JMU, 2007 3vs. JMU, 2007 0 0 0 0 0 0 0 0 0 sson, Jr. (CB) 10at New Hampshire, 2008 7at New Hampshire, 2008 3at New Hampshire, 2008 0 0 1at New Hampshire, 2008 3vs. Norfolk St., 2008  ngham, So. (CB) 7(2) last vs. Rhode Island, 2008 6vs. Rhode Island, 2008 2vs. Villanova, 2008
TFL FF FR INT PBU  Michael S TT UT AT Sacks TFL FF FR INT PBU  Kyle O'Bri TT UT AT Sacks TFL FF FR INT PBU  FF FR INT PBU  FF FR INT PBU	1.0 at Maine, 2007 0 0 0 0 0 tover, So. (DT) 5	UT AT Sacks TFL FF FR INT PBU  Linebac Josh Rutt TT UT AT AT Sacks TFL FF FR INT PBU  Michael P TT UT AT AT AT AT FF FR INT AT AT AT AT FF FR INT FR	1vs. Norfolk St., 2008 1vs. VMI, 2008 0 0 0 0 0 0 0 0 0 0 0 0 0 0 8	FF FR INT PBU  Defens Derek Co TT AT Sacks TFL FF FR INT PBU  David Cal TT UT AT Sacks TFL FF FR INT PBU  David Cal TT FF FR INT PBU  David Cal TT FF FR INT PBU	0 0 0 0 0 0 0 0 0 0 0 0 0 0 0 0 0 0 0	UT AT Sacks TFL FF FR INT PBU  Fred John TT UT AT Sacks TFL FF FR INT PBU  Ben Cottin TT UT AT Sacks TFL FF FR INT FF FR	4vs. JMU, 2007 3vs. JMU, 2007 0 0 0 0 0 0 0 0 sson, Jr. (CB) 10at New Hampshire, 2008 7at New Hampshire, 2008 3at New Hampshire, 2008 0 0 1at New Hampshire, 2008 3vs. Norfolk St., 2008  ngham, So. (CB) 7(2) last vs. Rhode Island, 2008 6vs. Rhode Island, 2008 2vs. Villanova, 2008 0 0 1vs. Villanova, 2008
TFL FF FR INT PBU  Michael S TT UT AT Sacks TFL FF FR INT PBU  Kyle O'Bri TT UT AT Sacks TFL FF FR INT PBU  Harold Ro	1.0 at Maine, 2007 0 0 0 0 0 tover, So. (DT) 5 at Richmond, 2007 3 vs. VMI, 2008 5 at Richmond, 2007 1 at Delaware, 2008 1.5 at Towson, 2008 0 0 1 vs. Norfolk St., 2008 sien, So. (DT) 6 vs. Norfolk St., 2008 3 at N.C. State, 2008 2 at Towson, 2008 0 0 0 0 0 0 0 0 0 0 0 0 0 0 0 0 0 0	UT AT Sacks TFL FF FR INT PBU  Linebac Josh Rutt TT UT AT Sacks TFL FF FR INT PBU  Michael P TT UT AT AT AT FF FR INT FF FR INT FF FR IT UT AT FF FR IT FF FR IT FF FR IT FF FR FR FR FR	1vs. Norfolk St., 2008 1vs. VMI, 2008 0 0 0 0 0 0 0 0 0 0 0 0 0 0 8	FF FR INT PBU  Defens Derek Co TT UT AT Sacks TFL FF FR INT PBU  David Cal TT UT AT Sacks TFL FF FR INT PBU  Robert Li  Robert Li	0 0 0 0 0 0 0 0 0 0 0 0 0 0 0 0 0 0 0	UT AT Sacks TFL FF FR INT PBU  Fred John TT UT AT Sacks TFL FF FR INT PBU  Ben Cottin TT UT AT Sacks TFL FF FR INT FBU  FF FR INT FBU  FF FR INT IT UT AT Sacks TFL FF FR INT SI SACKS TFL FF FR INT FR INT	4vs. JMU, 2007 3vs. JMU, 2007 0 0 0 0 0 0 0 0 0 sson, Jr. (CB) 10at New Hampshire, 2008 7at New Hampshire, 2008 3at New Hampshire, 2008 0 0 1at New Hampshire, 2008 3vs. Norfolk St., 2008  ngham, So. (CB) 7(2) last vs. Rhode Island, 2008 6vs. Rhode Island, 2008 2vs. Villanova, 2008 0 0 1vs. Norfolk St., 2008
TFL FF FR INT PBU  Michael S TT UT AT Sacks TFL FF FR INT PBU  Kyle O'Bri TT UT AT Sacks TFL FF FR INT PBU  Harold Ro	1.0 at Maine, 2007 0 0 0 0 0 tover, So. (DT) 5 at Richmond, 2007 3 vs. VMI, 2008 5 at Richmond, 2007 1 at Delaware, 2008 1.5 at Towson, 2008 0 0 1 vs. Norfolk St., 2008 sen, So. (DT) 6 vs. Norfolk St., 2008 3 at N.C. State, 2008 2 at Towson, 2008 0 0 0 0 0 0 0 0 0 0 0 0 0 0 0 0 0 0	UT AT Sacks TFL FF FR INT PBU  Linebac Josh Rutt TT UT AT Sacks TFL FF FR INT PBU  Michael P TUT AT Sacks TFL FF FR INT IT IT AT Sacks	1vs. Norfolk St., 2008 1vs. VMI, 2008 0 0 0 0 0 0 0 0 0 0 0 0 0 0 0 0 2 Ekers er, Sr. 16at Marshall, 2005 12vs. Villanova, 2008 12at Marshall, 2005 1.0(2) last vs. Villanova, 2008 3at Delaware, 2008 1(2) last vs. VMI, 2008 2at VMI, 2007 1(2) last at Delaware, 2008 1(7) last at Delaware, 2008 1(7) last at N. Hampshire, 2008 1(2) last, vs. UMass, 2007 10(2) last, vs. UMass, 2007 10(2) last, vs. UMass, 2007 1.0vs. UMass, 2007 1.0(10) last at Towson, 2008 2vs. Villanova, 2006 1(3), last at Towson, 2008 1vs. UMass, 2007	FF FR INT PBU  Defens Derek Co TT UT AT Sacks TFL FF FR INT PBU  David Cal TT UT AT Sacks TFL FF FR INT PBU  Robert Li TT	0 0 0 0 0 0 0 0 0 0 0 0 0 0 0 0 0 0 0	UT AT Sacks TFL FF FR INT PBU  Fred John TT UT AT Sacks TFL FF FR INT PBU  Ben Cottin TT UT AT Sacks TFL FF FR INT FF FR	4vs. JMU, 2007 3vs. JMU, 2007 0 0 0 0 0 0 0 0 sson, Jr. (CB) 10at New Hampshire, 2008 7at New Hampshire, 2008 3at New Hampshire, 2008 0 0 1at New Hampshire, 2008 3vs. Norfolk St., 2008  ngham, So. (CB) 7(2) last vs. Rhode Island, 2008 6vs. Rhode Island, 2008 2vs. Villanova, 2008 0 0 1vs. Villanova, 2008
TFL FF FR INT PBU  Michael S TT UT AT Sacks TFL FF FR INT PBU  Kyle O'Bri TT UT AT Sacks TFL FF FR INT PBU  Harold Ro TT UT	1.0 at Maine, 2007 0 0 0 0 0 tover, So. (DT) 5 at Richmond, 2007 3 vs. VMI, 2008 5 at Richmond, 2007 1 at Delaware, 2008 1.5 at Towson, 2008 0 0 1 vs. Norfolk St., 2008 ien, So. (DT) 6 vs. Norfolk St., 2008 3 at N.C. State, 2008 2 at Towson, 2008 0 0 0 0 0 0 0 0 0 0 0 0 0 0 0 0 0 0	UT AT Sacks TFL FF FR INT PBU  Linebac Josh Rutt TT UT AT Sacks TFL FF FR INT PBU  Michael P TT UT AT AT AT FF FR INT FF FR INT FF FR IT FF FR FR FR	1vs. Norfolk St., 2008 1vs. VMI, 2008 0 0 0 0 0 0 0 0 0 0 0 0 0 0 8	FF FR INT PBU  Defens Derek Co TT UT AT Sacks TFL FF FR INT PBU  David Ca TT UT AT Sacks TFL FF FR INT PBU  Robert Li TT UT UT UT UT AT THE THE THE THE THE THE THE THE THE TH	0 0 0 0 0 0 0 0 0 0 0 0 0 0 0 0 0 0 0	UT AT Sacks TFL FF FR INT PBU  Fred John TT UT AT Sacks TFL FF FR INT PBU  Ben Cottin TT UT AT Sacks TFL FF FR INT FBU  FF FR INT FBU  FF FR INT IT UT AT Sacks TFL FF FR INT SI SACKS TFL FF FR INT FR INT	4vs. JMU, 2007 3vs. JMU, 2007 0 0 0 0 0 0 0 0 0 sson, Jr. (CB) 10at New Hampshire, 2008 7at New Hampshire, 2008 3at New Hampshire, 2008 0 0 1at New Hampshire, 2008 3vs. Norfolk St., 2008  ngham, So. (CB) 7(2) last vs. Rhode Island, 2008 6vs. Rhode Island, 2008 2vs. Villanova, 2008 0 0 1vs. Norfolk St., 2008
TFL FF FR INT PBU  Michael S TT UT AT Sacks TFL FF FR INT PBU  Kyle O'Bri TT UT AT Sacks TFL FF FR INT PBU  Harold Ro TT UT AT	1.0 at Maine, 2007 0 0 0 0 0 tover, So. (DT) 5 at Richmond, 2007 3 vs. VMI, 2008 5 at Richmond, 2007 1 at Delaware, 2008 1.5 at Towson, 2008 0 0 1 vs. Norfolk St., 2008 sen, So. (DT) 6 vs. Norfolk St., 2008 3 at N.C. State, 2008 2 at Towson, 2008 0 0 0 0 0 0 0 0 0 0 0 0 0 0 0 0 0 0	UT AT Sacks TFL FF FR INT PBU  Linebac Josh Rutt TT UT AT Sacks TFL FF FR INT PBU  Michael P TUT AT Sacks TFL FF FR INT IT IT AT Sacks	1vs. Norfolk St., 2008 1vs. VMI, 2008 0 0 0 0 0 0 0 0 0 0 0 0 0 0 0 0 0 12vs. Villanova, 2008 12vs. Villanova, 2008 13vs. Villanova, 2008 14(2) last vs. Villanova, 2008 15(2) last vs. Villanova, 2008 16(2) last vs. VMI, 2008 17(2) last vs. VMI, 2008 18(2) last vs. VMI, 2008 19(2) last at Delaware, 2008 19(2) last at Delaware, 2008 19(2) last at V. Hampshire, 2008 19(2) last at V. Hampshire, 2008 10(2) last, vs. UMass, 2007 10(2) last, vs. UMass, 2007 10(2) last, vs. UMass, 2007 10(2) last at Towson, 2008 10(3), last at Towson, 2008 11vs. UMass, 2007	FF FR INT PBU  Defens Derek Co TT UT AT Sacks TFL FF FR INT PBU  David Cal TT UT AT Sacks TFL FF FR INT PBU  Robert Li TT	0 0 0 0 0 0 0 0 0 0 0 0 0 0 0 0 0 0 0	UT AT Sacks TFL FF FR INT PBU  Fred John TT UT AT Sacks TFL FF FR INT PBU  Ben Cottin TT UT AT Sacks TFL FF FR INT FBU  FF FR INT FBU  FF FR INT IT UT AT Sacks TFL FF FR INT SI SACKS TFL FF FR INT FR INT	4vs. JMU, 2007 3vs. JMU, 2007 0 0 0 0 0 0 0 0 0 sson, Jr. (CB) 10at New Hampshire, 2008 7at New Hampshire, 2008 3at New Hampshire, 2008 0 0 1at New Hampshire, 2008 3vs. Norfolk St., 2008  ngham, So. (CB) 7(2) last vs. Rhode Island, 2008 6vs. Rhode Island, 2008 2vs. Villanova, 2008 0 0 1vs. Norfolk St., 2008
TFL FF FR INT PBU  Michael S TT UT AT Sacks TFL FF FR INT PBU  Kyle O'Bri TT UT AT Sacks TFL FF FR INT PBU  Harold Ro TT UT	1.0 at Maine, 2007 0 0 0 0 tover, So. (DT) 5 at Richmond, 2007 3 vs. VMI, 2008 5 at Richmond, 2007 1 at Delaware, 2008 1.5 at Towson, 2008 0 0 1 vs. Norfolk St., 2008 ien, So. (DT) 6 vs. Norfolk St., 2008 3 at N.C. State, 2008 2 at Towson, 2008 0 0 0 0 0 0 0 0 0 0 0 0 0 0 0 0 0 0	UT AT Sacks TFL FF FR INT PBU  Linebac Josh Rutt TT UT AT Sacks TFL FF FR INT PBU  Michael P TUT AT Sacks TFL FF FR INT IT IT AT Sacks	1vs. Norfolk St., 2008 1vs. VMI, 2008 0 0 0 0 0 0 0 0 0 0 0 0 0 0 0 0 0 12vs. Villanova, 2008 12vs. Villanova, 2008 13vs. Villanova, 2008 14(2) last vs. Villanova, 2008 15(2) last vs. Villanova, 2008 16(2) last vs. VMI, 2008 17(2) last vs. VMI, 2008 18(2) last vs. VMI, 2008 19(2) last at Delaware, 2008 19(2) last at Delaware, 2008 19(2) last at V. Hampshire, 2008 19(2) last at V. Hampshire, 2008 10(2) last, vs. UMass, 2007 10(2) last, vs. UMass, 2007 10(2) last, vs. UMass, 2007 10(2) last at Towson, 2008 10(3), last at Towson, 2008 11vs. UMass, 2007	FF FR INT PBU  Defens Derek Co TT UT AT Sacks TFL FF FR INT PBU  David Ca TT UT AT Sacks TFL FF FR INT PBU  Robert Li TT UT AT	0 0 0 0 0 0 0 0 0 0 0 0 0 0 0 0 0 0 0	UT AT Sacks TFL FF FR INT PBU  Fred John TT UT AT Sacks TFL FF FR INT PBU  Ben Cottin TT UT AT Sacks TFL FF FR INT FBU  FF FR INT FBU  FF FR INT IT UT AT Sacks TFL FF FR INT SI SACKS TFL FF FR INT FR INT	4vs. JMU, 2007 3vs. JMU, 2007 0 0 0 0 0 0 0 0 0 sson, Jr. (CB) 10at New Hampshire, 2008 7at New Hampshire, 2008 3at New Hampshire, 2008 0 0 1at New Hampshire, 2008 3vs. Norfolk St., 2008  ngham, So. (CB) 7(2) last vs. Rhode Island, 2008 6vs. Rhode Island, 2008 2vs. Villanova, 2008 0 0 1vs. Norfolk St., 2008



30

# **Career Statistics**

<u>Quarterbacks</u>	Wide Receivers/Tight Ends
#11, Jake Phillips' Career Stats	#2, Elliott Mack's Career Stats
Year G/S Eff. At-Co-In Pct. Yds TD Lg Av/G Rush Yds Avg. TD Lg Av/G	Year G/S Rec Yds Avg. TD Lg Av/G Rush Yds Avg. TD Lg Av/G
2005 10/6 145.8 192-123-7 64.1 1564 12 47 156.4 71 183 2.6 8 17 18.3	2005 10/1 21 371 17.7 4 47 37.1 2 21 10.5 0 29 2.1
2006 7/5 102.6 141-70-3 49.6 763 5 46 109.0 51 67 1.3 1 13 9.6	2006 10/3 20 225 11.2 2 32 22.5 7 61 8.7 0 27 6.1
2007 11/11 141.1 336-190-7 56.5 2801 19 73 254.6 99 192 1.9 5 30 17.5	2007 11/9 46 849 18.5 5 73 77.2 6 34 2.3 1 19 1.3
2008 8/8 149.47 231-149-11 64.5 1852 19 65 231.5 55 202 3.7 3 21 25.2 Totals 36/30 138.20 900-532-28 58.1 6980 55 73 193.9 276 644 2.3 17 30 17.9	2008 7/7 25 404 16.2 3 44 57.5 1 11 11.0 0 11 1.8 Totals 38/20 112 1849 16.5 14 73 48.7 16 128 8.0 1 29 3.4
10(d)\$ 30/30 130.20 900-332-20 30.1 0900 33 /3 193.9 2/0 044 2.3 1/ 30 1/.9	10tais 30/20 112 1049 10.3 14 /3 46./ 10 120 6.0 1 29 3.4
#16, R.J. Archer's Career Stats	#4, D.J. McAulay's Career Stats
Year G/S Eff. At-Co-In Pct. Yds TD Lg Av/G Rush Yds Avg. TD Lg Av/G	Year G/S Rec Yds Avg. TD Lg Av/G Rush Yds Avg. TD Lg Av/G
2008 8/1 129.36 46-25-1 54.3 356 2 51 44.5 21 89 4.2 2 27 11.1	2005 9/0 2 49 24.5 0 39 5.4 1 -4 -4.0 0 0 -0.4
	2006 8/3 21 307 14.6 2 49 38.4 4 39 9.8 0 27 6.1
<u>Running Backs</u>	2007 1/1 7 162 23.1 1 40 162.0 1 6 6.0 0 6 6.0
#8, DeBrian Holmes1Career Stats	<u>2008 9/9 31 609 19.6 8 65 67.7 1 5 5.0 0 5 0.6</u>
Year G/S Att Yds Avg. TD Lg Av/G Rec Yds Avg. TD Lg Av/G	Totals 27/13 61 1127 18.5 11 65 41.7 7 46 6.6 0 27 1.7
2005 11/0 56 304 5.4 1 27 27.6 16 121 7.6 1 19 11.0	
2006 11/0 44 225 5.1 1 25 20.5 18 110 6.1 0 24 10.0	#89, Eric Robertson's Career Stats
2007 3/3 49 191 3.9 5 20 63.7 4 40 10.0 0 18 13.3	Year G/S Rec Yds Avg. TD Lg Av/G Rush Yds Avg. TD Lg Av/G
2008 7/0 16 45 2.8 0 9 6.4 3 24 8.0 0 9 3.4 Totals 32/3 165 765 4.6 7 27 23.9 41 295 7.2 1 24 9.2	2006 4/0 0 0 0.0 0 0.0 0 0 0 0 0.0 0 0 0.0 0 0.0 2007 9/0 7 90 12.9 0 21 10.0 0 0 0.0 0 0.0 0 0.0
10tais 32/3 103 /03 4.0 / 2/ 23.9 41 293 /.2 1 24 9.2	2007 9/0 7 90 12.9 0 21 10.0 0 0 0.0 0 0.0 0 0.0 Totals 13/0 7 90 12.9 0 21 6.9 0 0 0.0 0 0.0 0 0.0
#25, Courtland Marriner's Career Stats	10tais 13/0 / 50 12.5 0 21 0.5 0 0 0.0 0 0.0
Year G/S Att Yds Avg. TD Lg Av/G Rec Yds Avg. TD Lg Av/G	#81, Cameron Dohse's Career Stats
2007 9/7 115 518 4.5 1 25 57.6 10 22 2.2 2 23 2.4	Year G/S Rec Yds Avg. TD Lg Av/G Rush Yds Avg. TD Lg Av/G
<u>2008 7/0 26 133 5.1 1 19 19.0 3 28 9.3 0 14 4.0</u>	2007 11/9 31 557 18.0 5 43 50.6 0 0 0.0 0 0.0
Totals 16/7 141 651 4.6 2 25 40.7 13 50 3.8 2 23 3.1	<u>2008 6/1 2 18 9.0 0 10 3.0 0 0 0.0 0 0.0</u>
	Totals 17/10 33 575 17.4 5 53 33.8 0 0 0.0 0 0.0
#33, Thomas Schonder's Career Stats	1100 T
Year G/S Att Yds Avg. TD Lg Av/G Rec Yds Avg. TD Lg Av/G	#88, Terreon Conyers1Career Stats
2007 10/0 35 143 4.1 1 29 14.3 2 16 8 0 12 1.6 2008 3/0 7 54 7.7 1 33 18.0 0 0 0 0 0 0.0	Year G/S Rec Yds Avg. TD Lg Av/G Rush Yds Avg. TD Lg Av/G 2007 2/0 1 7 7.0 0 7 3.5 0 0 0.0 0 0.0
Totals 13/0 42 197 4.7 2 33 15.1 2 16 8 0 12 0.6	2007 270 1 7 7.0 0 7 3.3 0 0 0.0 0.0 0 0.0 0 0.0 0 0.0 0 0.0 0 0.0 0 0.0 0 0.0 0 0.0 0 0.0 0 0.0 0.0 0 0.0 0 0.0 0 0.0 0 0.0 0 0.0 0 0.0 0 0.0 0 0.0 0 0.0 0 0.0 0.0 0.0 0 0.0 0 0.0 0 0.0 0 0.0 0 0.0 0 0.0 0 0.0 0 0.0 0 0.0 0 0.0 0.0 0 0.0 0 0.0 0 0.0 0 0.0 0 0.0 0 0.0 0 0.0 0 0.0 0 0.0 0 0.0 0.0 0 0.0 0 0.0 0 0.0 0 0.0 0 0.0 0 0.0 0 0.0 0 0.0 0 0.0 0 0.0 0.0 0 0.0 0 0.0 0 0.0 0 0.0 0 0.0 0 0.0 0 0.0 0 0.0 0 0.0 0 0.0 0.0 0 0.0 0 0.0 0 0.0 0 0.0 0 0.0 0 0.0 0 0.0 0 0.0 0 0.0 0 0.0 0.0 0 0.0 0 0.0 0 0.0 0 0.0 0 0.0 0 0.0 0 0.0 0 0.0 0 0.0 0 0.0 0.0 0 0.0 0 0.0 0 0.0 0 0.0 0 0.0 0 0.0 0 0.0 0 0.0 0 0.0 0 0.0 0.0 0 0.0 0 0.0 0 0.0 0 0.0 0 0.0 0 0.0 0 0.0 0 0.0 0 0.0 0 0.0 0
10tais 13/0 42 17/ 4./ 2 33 13.1 2 10 0 0 12 0.0	Totals 11/2 9 100 11.1 0 21 9.1 0 0 0.0 0 0.0 0.0
#23, Terrence Riggins1Career Stats	10tdis 11/2 5 100 1111 0 21 511 0 0 0.00 0 0.00
Year G/S Att Yds Avg. TD Lg Av/G Rec Yds Avg. TD Lg Av/G	#15, Chase Hill's Career Stats
2007 3/0 19 61 3.2 2 21 20.3 2 8 4 0 5 2.7	Year G/S Rec Yds Avg. TD Lg Av/G Rush Yds Avg. TD Lg Av/G
<u>2008 7/3 37 295 8.0 0 53 42.1 3 32 10.7 0 15 4.6</u>	2008 8/8 32 355 11.1 5 44 44.4 0 0 0.0 0 0.0
Totals 10/3 56 356 6.4 2 53 35.6 5 40 8.0 0 15 4.0	
#42 limmy Habsan's Canage Chats	#98, Rob Varno's Career Stats
#43, Jimmy Hobson's Career Stats Year G/S Att Yds Avg. TD Lg Av/G Rec Yds Avg. TD Lg Av/G	Year G/S Rec Yds Avg. TD Lg Av/G 2006 11/0 0 0 0.0 0 0 0.0
Year G/S Att Yds Avg. TD Lg Av/G Rec Yds Avg. TD Lg Av/G 2007 10/0 2 8 4.0 0 4 0.8 0 0 0.0 0 0.0	2007 11/0 11 115 10.5 0 32 10.5
2008 9/1 0 0 0.0 0 0.0 2 4 2.0 1 3 0.4	2008 9/9 27 310 11.5 3 26 34.4
Totals 19/1 2 8 4.0 0 4 0.4 2 4 2.0 1 3 0.2	Totals 31/9 38 425 11.2 3 32 13.7
17,1 2 3 10 3 1 511 2 1 20 1 3 612	100.00
#34, Jonathan Grimes1Career Stats	#86, Alex Gottlieb's Career Stats
Year G/S Att Yds Avg. TD Lg Av/G Rec Yds Avg. TD Lg Av/G	Year G/S Rec Yds Avg. TD Lg Av/G
2008 9/6 136 842 6.1 7 67 92.1 34 273 8.0 1 51 30.3	2008 7/1 3 55 18.3 0 30 7.9
#28, Ryan Woolfolk Career Stats	
Year G/S Att Yds Avg. TD Lg Av/G Rec Yds Avg. TD Lg Av/G	
2008 6/0 1 2 2.0 0 2 0.3 1 3 3.0 0 3 0.5	



## William ଔMary 24 N.C. State 34

Sept. 6, 2008

Carter-Finley Stadium • Raleigh, N.C.

**RALEIGH**, N.C. (9/6/08) -- William and Mary outscored North Carolina State, 24-20, in the second half but fell to the Wolfpack in its season opener, 34-24.

Junior wide receiver D.J. McAulay led the Tribe with a pair of touchdown grabs and finished the evening with a game-high six catches for 99 yards, while senior all-conference cornerback Derek Cox also provided a score with a 45-yard interception return for a touchdown.

As a unit, the Tribe defense limited N.C. State to just 67 yards on the ground and held the Wolfpack to just 11 first downs.

A interception by senior safety David Houff on the games initial series put the Tribe inside NCSU's 20 yard line, but W&M was unable to put any points up when freshman running back Jonathan Grimes lost a fumble

Although the College trailed 14-0 at the half, W&M outgained NCSU in total yards, 103-79, and controlled the time of possession by more than three minutes. Additionally, the Tribe defense surrendered just three first downs, all of which occurred on the Wolfpack's final possession of the half.

The Tribe put up its first points of the game on the initial series of the second half when junior Brian Pate connected on a 43-yard field goal. Senior quarterback Jake Phillips completed 3-of-4 passes on the drive and had a pair of rushes for 14 yards to help set up the score.

Following a NCSU touchdown, W&M answered with a six-play, 77-yard drive that culminated in a 30-yard touchdown strike from Jake Phillips to McAulay.

While NCSU extended its lead to 34-10, W&M scored a pair of touchdowns late in the fourth quarter as Derek Cox returned an interception 45 yards for a score and backup quarterback R.J. Archer found McAulay open in the end zone during the final minute of play.

	1	2	3	4	Final
William and Mary	0	0	10	14	24
N C State	7	7	7	12	3./

Ccarina	Summary

Qtr	Team	Score	Time
1st	NCSU	Brown 3 run (Czajkowski kick)	3:59
2nd	NCSU	Williams 22 pass from Beck (Czajkowski kick)	0:34
3rd	W&M	Pate 43 field goal	11:47
3rd	NCSU	Bryan 1 pass from Beck (Czajkowski kick)	5:18
3rd	W&M	McAulay 30 pass from Phillips (Czajkowski kick)	3:08
4th	NCSU	Czajkowski 39 field goal	14:54
4th	NCSU	Czajkowski 33 field goal	13:29
4th	NCSU	Underwood 10 run (Czajkowski kick)	7:48
4th	W&M	Cox 45 INT return	5:56
4th	W&M	McAulay 25 pass from Archer	0:20

	W&M	NCSU
First Downs	16	11
Rushes - Yards	33-115	30-67
Att-Cmp-Int	37-19-2	36-21-2
Pass Yards	188	258
Total Offense	303	325
Total Plays	70	66
Fumbles - Lost	3-2	1-0
3rd Down Conv.	5-17	2-16
Penalties - Yards	3-15	7-58
Sacks by - Yards	2-19	3-25
Time of Possession	29:56	30:04

Rushing - W&M: Riggins 12-51, Grimes 8-30, Archer 3-26, Phillips 9-6, Woolfolk 1-2. NCSU: Brown 17-43 (TD), Underwood 9-29 (TD), Beck 2-6, Team 1-<1>, Evans 1-<10>.

Passing - W&M: Phillips 30-15-2, 139 (TD), Archer 7-4-0, 49 (TD). NCSU: Beck 25-17-1 (2TD), Evans 11-4-1.

Receiving - W&M: McAulay 6-99 (2TD), Hill 4-45, Grimes 4-5, Varno 3-31, Riggins 1-5, Woolfolk 1-3. NCSU: Spencer 5-82, Bryan 5-41 (TD), Graham 3-78, James 2-9, Brown 2-9, Williams 1-22 (TD), Underwood 1-10, Gentry 1-5, Kushner 1-2).

Defense - W&M: Tracy 8 (7 solo, sack, TFL, PBU), Rutter 8 (5 solo, TFL), Caldwell 7 (4 solo, sack, TFL, PBU), Cox 5 (INT for TD, PBU), Pigram 5 (0.5 TFL), Alvarado 4 (TFL, PBU), Herbert 4 (1.5 TFL), Stover 3 (0.5 TFL), Steinman (0.5 TFL), Houff 2 (INT), Trantin 2 (TFL, PBU).

Attendance: 56,694; Time: 3:15; Weather: 81, Partly Cloudy

**2** 

### William 6에 Mary 52 VMI 17

Sept. 13, 2008

Zable Stadium • Williamsburg, Va.

**WILLIAMSBURG, Va. (9/13/08)** -- The Tribe earned its 23rd consecutive victory against Virginia Military Institute with a 52-17 win in its home opener at Zable Stadium.

W&M piled up 570 yards of total offense, including 398 yards on the ground. Additionally, the College's defense limited the Keydets to just 25 yards passing and 13 first downs.

Sophomore running back Terrence Riggins led W&M's ground attack with a career-high 180 yards on 15 carries (12.0 yards per rush), while true freshman running back Jonathan Grimes scored a pair of touchdowns and rushed for 97 yards on five carries (19.4 yards per rush).

Senior quarterback Jake Phillips threw for three touchdowns and finished the contest completing 13 of his 18 passes for a game-high 172 yards. The Warm Springs, Va., native also accounted for a rushing touchdown and totaled 49 yards on the ground on four carries.

Junior tight end Rob Varno, senior wide receiver Elliott Mack and junior wide out D.J. McAulay all hauled in a touchdown receptions for the Tribe.

After turning the ball over on its first two possessions, the Tribe scored the contest's initial points when Grimes earned his first-career touchdown with a 29-yard run late in the first quarter.

Following a VMI turnover, Phillips completed a 21-yard touchdown pass to Varno in the right side of the end zone that put W&M ahead, 14-0, with 13:28 showing in the second quarter.

Both teams added field goals late in the first half.

The Tribe put the game away with a pair of touchdowns in the opening 1:26 of the second half, as Grimes scored on a 12-yard scamper and Phillips recorded a 19-yard touchdown run.

W&M's final two scores came via an 11-yard touchdown pass from Phillips to Mack and an 11-yard touchdown run by sophomore running back Tom Schonder late in the fourth quarter.

	1	2	3	4	Final
VMI	0	3	14	0	17
William and Mary	7	17	21	7	52

#### Scoring Summary

Qtr	Team	Score	Time
1st	W&M	Grimes 29 run (Pate kick)	1:51
2nd	W&M	Varno 21 pass from Phillips (Pate Kick)	13:28
2nd	W&M	McAulay 28 pass from Phillips (Pate Kick)	7:27
2nd	VMI	Stevens 38 field goal	1:01
2nd	W&M	Pate 42 field goal	0:01
3rd	W&M	Grimes 12 run (Pate kick)	14:18
3rd	W&M	Phillips 19 run (Pate kick)	13:34
3rd	VMI	Maypray 64 run (Stevens kick)	11:10
3rd	VMI	Hughes 6 run (Stevens kick)	7:31
3rd	W&M	Mack 11 pass from Phillips (Pate kick)	3:29
4th	W&M	Schonder 11 run (Pate kick)	2:04

	VMI	W&M
First Downs	13	30
Rushes - Yards	57-262	41-398
Att-Cmp-Int	6-3-0	20-13-2
Pass Yards	25	172
Total Offense	287	570
Total Plays	63	61
Fumbles - Lost	3-2	2-2
3rd Down Conv.	7-16	5-7
Penalties - Yards	9-74	8-80
Sacks by - Yards	1-5	2-17
Time of Possession	33:10	26:50

Rushing - W&M: Riggins 15-180, Grimes 5-97 (2TD), Schonder 7-54 (TD), Phillips 4-49 (TD), Archer 8-43, McAulay 1-5. VMI: Maypray 26-157 (TD), Abegesah 11-52, Itoka 6-37, Collins 3-25, Hughes 6-19 (TD), Jones 2-6. Rainey-Wiles 1-3.

**Passing - W&M**: Phillips 18-13-2, 172 (3TD), Archer 2-0-0, 0. **VMI**: Maypray 2-2-0, Hughes 4-1-0.

Receiving - W&M: Varno 4-60 (TD), Mack 4-42 (TD), McAulay 2-43 (TD), Grimes 2-15, Conyers 1-12. VMI: Maypray 1-12, Abegesah 1-8, Rainey-Wiles 1-5.

Defense - W&M: Caldwell 10 (TFL, FF, FR), Cox 6 (5 solo, 2.0 TFL), Rutter 6 (FF, PBU), Trantin 4 (1.5 TFL, 0.5 sack, PBU, Tracy 4 (0.5 sack), Pulley 3 (sack), Francks 2 (FR).

Attendance: 10,624; Time: 2:43; Weather: 91, Clear



## William & Mary 42 Norfolk State 12

Sept. 20, 2008

Zable Stadium • Williamsburg, Va.

WILLIAMSBURG, Va. (9/20/08) -- Senior all-conference quarterback Jake Phillips threw four touchdown passes and the William and Mary defensive unit forced five turnovers to power the Tribe to a 42-12 victory against Norfolk State on Sept. 20 in front of 10,152 fans at Zable Stadium.

True freshman running back Jonathan Grimes scored a pair of touchdowns for the second consecutive week, rushing for one and collecting a reception for the other score.

Junior wide out D.J. McAulay hauled in two touchdown receptions and finished the contest with three catches for a game-high 80 yards. Senior returning all-conference wide receiver Elliott Mack also had a touchdown reception and registered four catches for 63 yards.

In addition to causing five turnovers, the College's defensive unit limited the Spartans to just 219 total yards (3.1 yards per play), including just 97 through the air. Additionally, W&M held NSU to just 11 first downs and allowed just three third-down conversions on 18 attempts.

After forcing the Spartans to a three-and-out on the contest's opening possession, the Tribe marched 74 yards on six plays for a touchdown to take an early 7-0 lead. Sophomore Terrence Riggins began the series with a 17-yard run and Grimes later punctuated the scoring drive with a 38-vard touchdown run down the left sideline.

Áfter NSU got on the scoreboard with a field goal later in the quarter, W&M answered with a touchdown when Grimes scored on a 20-yard pass from Phillips to go ahead, 14-3.

W&M increased its lead in the final minute of the first half when junior David Caldwell returned a blocked 50-yard field goal attempt 66 yards for a touchdown.

McAulay and Mack hauled in touchdown passes from Phillips during the first part of the third quarter to help push W&M's lead to 35-3.

The Tribe added its final score later in the quarter when Phillips hit McAulay on a 22-yard touchdown pass.

	1	2	3	4	Final
Norfolk State	3	0	7	2	12
William and Mary	14	7	21	0	42

Scoring Summary	
A. T	

Qtr	Team	Score	Time
1st	W&M	Grimes 38 run (Pate kick)	11:25
1st	NSU	Castellat 45 field goal	7:47
1st	W&M	Grimes 20 pass from Phillips (Miller kick)	4:05
2nd	W&M	Caldwell 66 blocked field goal return (Miller kick)	0:25
3rd	W&M	McAulay 32 pass from Phillips (Miller kick)	11:59
3rd	W&M	Mack 10 pass from Phillips (Miller kick)	8:59
3rd	NSU	Branche 1 run (Castellat kick)	5:58
3rd	W&M	McAulay 22 pass from Phillips (Miller kick)	1:03
4th	NSU	Hammond saftey	12:50

	NSU	W&M
First Downs	11	17
Rushes - Yards	34-122	33-133
Att-Cmp-Int	36-14-4	26-14-2
Pass Yards	97	204
Total Offense	219	337
Total Plays	70	59
Fumbles - Lost	2-1	1-1
3rd Down Conv.	3-18	5-12
Penalties - Yards	12-115	6-56
Sacks by - Yards	2-4	3-17
Time of Possession	32:35	27:25

Rushing - W&M: Grimes 9-71 (TD), Riggins 4-30, Phillips 6-17, Holmes 6-7, Archer 1-6, Marriner 6-4. NSU: Brown 11-62, Hedgeman 10-31, Branche 12-30 (TD), Cotton 1-<1>.

Passing - W&M: Phillips 26-14-2, 204 (4TD). NSU: Brown 32-13-3, 94, Merritt 4-1-1, 3.

Receiving - W&M: Mack 4-63 (TD), McAulay 3-80 (2TD), Hill 3-22, Grimes 2-20 (TD), Marriner 1-12, Varno 1-7.

NSU: Johnson 5-28, Walker 3-34, Hayden 2-16, Childress 2-4, Branche 1-9, Hedgeman 1-6.

Defense - W&M: Tracy 6 (4TFL, 1.5 sacks, blk), Trantin 6 (5 solo, FF), Pigram 6, O'Brien 6, Cox 4 (Int, PBU), Houff 3 (INT), Johnson 3 (3 PBU), Cottingham 2 (INT, FR), Herbert 2 (FF, TFL), Livingston (INT). Attendance: 10,152; Time: 2:58; Weather: 70, Cool and Cloudy

GAME

## William & Mary 28 No. 14/16 Villanova 38

Oct. 4, 2008

Zable Stadium • Williamsburg, Va.

WILLIAMSBURG, Va. (10/4/08) -- William and Mary and No. 14/16 Villanova combined for 66 points and 824 yards of total offense, but the Tribe fell to the Wildcats, 38-28, in its conference opener.

Making his first career start, junior quarterback R.J. Archer stepped in for an injured Jake Phillips and threw for 307 yards and a touchdown. He also recorded a pair of touchdown runs. True freshman tailback Jonathan Grimes was outstanding yet again, as he accounted for a school-true freshman record 324 total yards, including 105 receiving yards and 161 returns yards. The featured part of Grimes' afternoon was his 97-yard kick return for a score near the end of the first half.

After Villanova raced out to a 35-0 lead late in the first half, Grimes big return with less than a minute left in the second quarter made the score 35-7 at the break.

After forcing VU to a three-and-out on the first possession of the second half, W&M answered with a 75-yard touchdown drive that lasted just three plays and 41 seconds. The drive culminated in a 44-yard touchdown pass from Archer to senior Elliott Mack.

Neither team scored during the remainder of the third quarter, but the Tribe found the end zone again early in the fourth quarter when Archer capped a slick eight-play, 52-yard march with a three-vard touchdown run.

While VU added a field goal midway through the fourth quarter to increase its lead to 38-21, W&M responded with another touchdown run by Archer with 4:20 remaining in the contest.

After forcing Villanova to punt on its next possession, the Tribe took over on its own 34 yard line with 2:00 remaining. However, Archer's only interception of the contest ended the College's comeback bid.

	1	2	3	4	Final
No. 14/16 Villanova	7	28	0	3	38
William and Mary	0	7	7	14	28

	_	
Scoring	Summary	I

Qtr	Team	Score	Time
1st	VU	Pimm 5 pass from Whitney (Marcoux kick)	7:42
2nd	VU	Doss 15 pass from Whitney (Marcoux kick)	12:52
2nd	VU	Ball 32 run (Marcoux kick)	12:03
2nd	VU	Whitney 1 run (Marcoux kick)	8:24
2nd	VU	Szczur 11 pass from Whitney (Marcoux kick)	0:51
2nd	W&M	Grimes 97 kickoff return (Marcoux kick)	0:37
3rd	W&M	Mack 44 pass from Archer (Pate kick)	12:52
4th	W&M	Archer 3 run (Pate kick)	11:50
4th	VU	MARCOUX 23 field goal	6:15
4th	W&M	Archer 6 run (Pate kick)	4:20

VU	W&M
27	17
54-255	22-76
27-20-0	37-21-1
186	307
441	383
81	59
1-0	1-1
7-16	3-11
5-32	4-29
1-8	2-7
36:36	23:24
	54-255 27-20-0 186 441 81 1-0 7-16 5-32 1-8

Rushing - W&M: Grimes 11-58, Archer 8-10 (2TD), Marriner 1-5, Holmes 2-3. VU: Ball 22-137 (TD), Whitney 19-60 (TD), Szczur 5-34, Babbaro 5-23, Reynolds 1-5.

Passing - W&M: Archer 21-37-1, 307 (TD). VU: Whitney 20-27-0, 186 (3 TD).

Receiving - W&M: Grimes 6-105, Varno 6-58, Hill 4-37, Mack 3-83 (TD), McAulay 2-24. VU: Szczur 7-78 (TD), Atkinson 5-27, Reynolds 2-26, Harvey 2-14, Doss 1-15 (TD), Babbaro 1-6, Pimm 1-5 (TD), White 1-5. **Defense** - *W&M*: Rutter 15 (12 solo, 1.5 TFL), Trantin 9 (7 solo, 1.5 TFL, PBU), Cottingham 7 (5 solo), Caldwell

5 (TFL), Tracy 4 (1.5 TFL, 0.5 sack), Lissemore 4 (0.5 TFL, 0.5 sack), Hyde 2 (Sack). Attendance: 10,632; Time: 2:51; Weather: 74, Clear



## William & Mary 38 No. 4 New Hampshire 34

Oct. 11, 2008

Cowell Stadium • Durham, N.H.

WILLIAMSBURG, Va. (10/11/08) -- William and Mary scored on its first five possessions of the second half (four touchdowns/one field goal), and senior quarterback Jake Phillips' 17-yard goahead touchdown pass to junior wide receiver D.J. McAulay with 22 seconds remaining in the fourth quarter helped lift the Tribe to a 38-34 victory at No. 4 New Hampshire in the Wildcats' homecoming game.

Phillips registered four touchdown passes and completed 30 of his 40 attempts for 310 yards, while true freshman running back Jonathan Grimes finished with a true-freshman record 144 yards rushing (on 23 attempts) and a touchdown (coming on a 56-yard run).

Trailing 34-31 with 4:34 remaining, the Tribe began its game-winning drive on its own 28 yard line. Phillips was intercepted on a third-and-long early in the drive, but W&M maintained possession when UNH was flagged for roughing the passer. Phillips then converted a pair of third-and-longs with completions to Grimes (10 yards) and Mack (13 yards) around midfield to keep the drive alive. Another 13-yard completion from Phillips to Mack put W&M inside the red zone, and the senior all-conference quarterback connected with McAulay from 17 yards out on the next play to put the Tribe ahead, 38-34, with 22 seconds left.

UNH was unable to mount a quick comeback, as Adrian Tracy sacked quarterback R.J. Toman on first down, and Fred Johnson picked off the sophomore's long pass on the next play.

W&M outscored UNH 31-13 in the second half and dominated the time of possession, 20:44-8:16) after the break. The Tribe also converted on 8-of-10 third downs in the second half, including its only fourth down attempt, while registering 358 yards of total offense in the final two quarters.

	1	2	3	4	Final
William and Mary	7	0	14	17	38
No. 4 New Hampshire	14	7	0	13	34

Scoring	Summary
Otr T	eam

Qtr	Team	Score	Time
1st	W&M	Hill 8 pass from Phillips (Pate kick)	6:17
1st	UNH	Toman 2 run (Manning kick)	3:02
1st	UNH	Toman 3 run (Manning kick)	0:57
2nd	UNH	Boyle 9 run (Manning kick)	4:36
3rd	W&M	Hill 14 pass from Phillips (Pate kick)	9:00
3rd	W&M	Varno 4 pass from Phillips (Pate kick)	0:28
4th	UNH	Sicko 31 pass from Toman (Manning kick)	13:33
4th	W&M	Grimes 56 run (Pate kick)	12:43
4th	W&M	Pate 32 field goal	6:20
4th	UNH	Boyle 34 pass from Toman (Manning kick failed)	4:40
4th	W&M	McAulay 17 pass from Phillips (Pate kick)	0.22

	W&M	UNH
First Downs	29	24
Rushes - Yards	35-185	38-163
Att-Cmp-Int	40-30-2	37-27-2
Pass Yards	310	305
Total Offense	495	468
Total Plays	75	75
Fumbles - Lost	1-0	0-0
3rd Down Conv.	9-13	9-14
Penalties - Yards	3-35	8-65
Sacks by - Yards	2-13	0-0
Time of Possession	33:06	26:54

Rushing - W&M: Grimes 23-144 (TD), Phillips 6-20, Marriner 3-14, Mack 1-11. UNH: Toman 14-55 (2 TD), Simpson 14-52, Jellison 4-19, Kackert 2-17, Boyle 2-11 (TD), Fox 1-5, O'Brien 1-4.

Passing - W&M: Phillips 30-40-2, 310 (4TD). UNH: Toman 27-36-2, 305 (2TD), Boyle 0-1-0.

Receiving - W&M: Grimes 8-47, McAulay 5-76 (TD), Mack 5-66, Hill 5-60 (2 TD), Varno 3-35 (TD), Holmes 2-15, Dohse 1-10, Hobson 1-1. UNH: BSicko 9-81 (TD), Boyle 7-114 (TD), Negron 5-58, O'Brien 4-37, Mason 1-13, Mohammed 1-2.

Defense - W&M: Tracy 14 (10 solo, 2.0 sacks, 4.0 TFL, Francks 10 (8 solo), Johnson 10 (7 solo, INT), Lissemore 9 (5 solo, TFL), Alvarado 7 (4 solo, INT), Rutter 7 (4 solo, PBU).

Attendance: 13,255; Time: 2:57; Weather: 65, Sunny

GAME

## William & Mary 27 **Delaware 3**

Oct. 18, 2008

Delaware Stadium · Newark, Del.

NEWARK, Del. (10/18/08) -- For the second consecutive weekend, William and Mary spoiled its opponent's homecoming festivities as it earned a 27-3 victory at Delaware before a crowd of 21,949 at Delaware Stadium.

Senior quarterback Jake Phillips completed 26-of-38 passes for 338 yards with a pair of touchdowns (one passing/one rushing). True freshman running back Jonathan Grimes was the contest's leading rusher and finished with 92 yards on 25 carries and a touchdown. Senior wide receiver Elliott Mack led the team with eight catches for 119 yards, while sophomore Chase Hill tallied seven catches for 105 yards with a touchdown.

The Tribe defense was dominant and limited the Blue Hens to just 145 total yards and 12 first downs. Additionally, the effort snapped UD's 116 home game streak of scoring at least one

W&M held UD scoreless in the first halflutilized a pair of Brian Pate field goals and a 1-yard touchdown run by Phillips to take a 13-0 lead at halftime.

The College's defense was outstanding in the opening half, limiting the Blue Hens to just 62 total yards and five first downs. Additionally, UD registered just 11 yards passing.

While neither team was able to put any points up in the third quarter, Delaware cut W&M's lead to 13-3 with a 32-yard field goal with 10:50 remaining. However, the Tribe answered with a touchdown on the ensuing possession when Phillips connected with Hill on a 44-yard scoring

W&M tacked on its final touchdown when Grimes scored on a two-yard run with 2:33 left in the contest. The touchdown capped off a nine-play, 93-yard drive that consumed 4:50. It was W&M's second drive of the afternoon that totaled more than 90 yards.

	1	2	3	4	Final
William and Mary	3	10	0	14	27
Delaware	0	0	0	3	3

#### Scoring Summary

Qtr	Team	Score	Time
1st	W&M	Pate 32 field goal	7:13
2nd	W&M	Phillips 1 run	4:54
2nd	W&M	Pate 33 field goal	0:00
4th	UD	Striefsky 32 field goal	10:50
4th	W&M	Hill 44 pass from Phillips (Pate kick)	8:59
4th	W&M	Grimes 2 run (Pate kick)	2:33

	W&M	UU
First Downs	23	12
Rushes - Yards	35-118	40-100
Att-Cmp-Int	38-26-1	24-10-1
Pass Yards	338	45
Total Offense	456	145
Total Plays	73	64
Fumbles - Lost	2-2	1-0
3rd Down Conv.	4-11	5-17
Penalties - Yards	3-30	1-5
Sacks by - Yards	4-28	1-7
Time of Possession	32:44	27:16

Rushing - W&M: Grimes 23-92 (TD), Holmes 3-16, Phillips 5-12 (TD). UD: Jabbie 9-44, Thaxton 8-35, Schoenhoft 12-21, Butler 8-17, Smith 1-0, Hakes 2-<-17>.

Passing - W&M: Phillips 26-38-1, 338 (TD). UD: Schoenhoft 10-23-1, 45, Hakes 0-1-0, 0.

Receiving - W&M: Mack 8-119, Hill 7-105 (TD), McAulay 5-62, Grimes 3-32, Riggins 1-15, Varno 1-3, Marriner 1-2. *UD*: Duncan 6-22, Butler 2-14, Agnone 1-7, Love 1-2. **Defense** - *W&M*: Rutter 8 (4 solo, 3 TFL, INT), Caldwell 7 (6 solo, TFL), Francks 7 (5 solo, TFL), Livingston 6 (5 solo),

Tracy 4 (Sack), Pigram 4 (TFL), Stover 4 (Sack, 1.5 TFL), Hyde 2 (Sack), Herbert 2 (Sack), Trantin 2 (0.5 TFL). Attendance: 21,949; Time: 2:35; Weather: 53, Sunny



### No. 23 William & Mary 34 **Rhode Island 24**

Oct. 25, 2008

Zable Stadium • Williamsburg, Va.

WILLIAMSBURG, Va. (10/25/08) -- Junior safety David Caldwell returned a fourth-quarter interception 62 yards for a touchdown to help No. 23 William and Mary pull away for a 34-24 victory against Rhode Island on a rainy homecoming at Zable Stadium.

True freshman tailback Jonathan Grimes posted another outstanding performance, rushing for a game-high 111 yards with a touchdown.

While both teams scored touchdowns on their opening drives, neither squad was able to put any more points up on the board until late in the first half when URI's Louis Feinstein kicked a 40-yard field goal with 1:39 remaining in the second quarter to put the Rams ahead, 10-7.

At the break, the Rams had out gained the Tribe in total offense, 212-115, and controlled the time of possession, 20:05-9:15.

W&M scored a pair of quick touchdowns during the first five minutes of the second half to build a 21-10 advantage. D.J. McAulay provided the first touchdown when Jake Phillips found him with an 18-yard strike, while Courtland Marriner scored the second touchdown with an 8-yard run.

After recovering a punt that bounced off the back of an retreating W&M player, URI narrowed the score with an eight-play, 38-yard drive that ended with a 1-yard touchdown run by Cassidy late in the third quarter.

Trailing by just seven, 24-17, early in the fourth quarter, URI drove inside the Tribe 40-yard line, but safety David Caldwell intercepted a pass by Cassidy and raced 62 yards down the right sideline to give the College a 31-17 cushion with 10:12 left in the game.

W&M later tacked on a field goal and URI scored a late touchdown to narrow the score to 34-24, but the Tribe recovered the Rams' on-side kick attempt and ran out the clock.

	1	2	3	4	Final
Rhode Island	7	3	7	7	24
William and Mary	7	0	14	13	34

Scoring	Summary	

Qtr	Team	Score	Time
1st	URI	Leonard 38 pass from Cassidy (Feinstein kick)	13:51
1st	W&M	Grimes 12 run (Pate kick)	10:08
2nd	URI	Feinstein 40 field goal	1:39
3rd	W&M	McAulay 18 pass from Phillips (Pate kick)	13:23
3rd	W&M	Marriner 8 run (Pate kick)	8:33
3rd	URI	Cassidy 1 run (Feinstein kick)	3:16
4th	W&M	Pate 37 field goal	13:29
4th	W&M	Caldwell 62 interception return (Pate kick)	10:12
4th	W&M	Pate 39 field goal	4:57
4th	URI	Del Grosso 4 pass from Cassidy (Feinstein kick)	1:19

	URI	W&M
First Downs	22	19
Rushes - Yards	32-114	32-161
Att-Cmp-Int	41-27-3	24-15-1
Pass Yards	225	207
Total Offense	339	368
Total Plays	73	56
Fumbles - Lost	1-0	2-2
3rd Down Conv.	8-15	6-12
Penalties - Yards	5-37	4-32
Sacks by - Yards	2-16	1-2
Time of Possession	35:34	24:26

Rushing - W&M: Grimes 19-111 (TD), Phillips 9-32, Marriner 3-15 (TD), Holmes 1-3. URI: Cassidy 15-59 (TD), Hughes 14-48, Johnson-Farrell 1-6, Lawrence 2-1.

Passing - W&M: Phillips 15-24-1, 207 (TD). URI: Cassidy 27-41-3 (2 TD).

Receiving - W&M: Hill 5-55, McAulay 3-33 (TD), Convers 2-22, Mack 1-31, Gottlieb 1-30, Marriner 1-14, Varno 1-12, Grimes 1-10. URI: Hughes 9-69, Leonard 4-71 (TD), Johnson-Farrell 3-27, Del Grosso 3-25 (TD), Bellini 2-13, Scott 2-10, Wilson 1-9, Evans 1-6, Smalls 1-0, Lawrence 1-<-5>

Defense - W&M: Trantin 13 (9 solo, INT, FF, TFL), Pigram 11 (8 solo, 2 PBU, TFL), Caldwell 11 (7 solo, INT), Cottingham 7 (6 solo), Francks 6 (INT), Livingston 5 (4 solo), Tracy 3 (0.5 sack), Pradhanang 3 (0.5 sack). Attendance: 9,383; Time: 2:52; Weather: 65, Cloudy, Light Rain

GAME

### No. 16/19 William & Mary 34 Towson 14

Nov. 1, 2008

Unitas Stadium • Towson, Md.

TOWSON, Md. (11/1/08) -- The No. 16/19 William and Mary football team limited Towson to just seven yards of total offense in the second half as it extended its winning streak to four games with a 34-14 victory at Unitas Stadium.

After trailing 14-7 at halftime, the College outscored the Tigers 27-0 following the intermission. In addition to limiting TU to just seven yards of total offense in the final two quarters, W&M also came up with a pair of second half interceptions and recovered a fumble. Offensively, the Tribe totaled 296 yards of total offense in the second half and dominated time of possession, 21:01 to

W&M was led by senior quarterback Jake Phillips, who completed 21-of-33 passes for 265 yards and threw three touchdowns. True freshman running back Jonathan Grimes also had a big afternoon and finished the contest with 96 yards rushing on 20 carries with a touchdown.

The Tribe's only score of the first half came on a 65-yard touchdown pass from Phillips to D.J. McAulay on its first possession. TU's scored a pair of second quarter touchdowns, including one on a 44-yard pass from Sean Schaefer to Tommy Breaux with just four seconds left in the half.

W&M scored a pair of touchdowns on its first two possessions of the second half to take a 21-14 lead. The first scored came on a 19-yard pass from Phillips to Chase Hill with 10:54 showing in the third quarter, while Phillips found Rob Varno on a 17-yard scoring strike a little more than a minute

Brian Pate added a pair of field goals, coming from 29 and 39 yards, later in the quarter to help the College build a 27-14 advantage.

Following an interception by safety Michael Alvarado, the Green and Gold marched 49 yards on seven plays and scored its final touchdown when Grimes found the end zone from three yards out with 9:20 remaining in the contest.

	1	2	3	4	Final
William and Mary	7	0	20	7	34
Towson	0	14	0	0	14

#### Scoring Summary

Qtr	Team	Score	Time
1st	W&M	McAulay 65 pass from Phillips (Pate kick)	12:46
2nd	TU	Godlasky 27 pass from Schaefer (Bencivengo kick)	11:14
2nd	TU	Breaux 44 pass from Schaefer (Bencivengo kick)	0:04
3rd	W&M	Hill 19 pass from Phillips (Pate kick)	10:54
3rd	W&M	Varno 17 pass from Phillips (Pate kick)	9:47
3rd	W&M	Pate 29 field goal	5:13
3rd	W&M	Pate 39 field goal	2:55
4th	W&M	Grimes 3 run (Pate kick)	9:20

	W&M	TU
First Downs	26	12
Rushes - Yards	45-239	23-43
Att-Cmp-Int	33-21-1	33-22-2
Pass Yards	265	195
Total Offense	504	238
Total Plays	78	56
Fumbles - Lost	1-0	1-1
3rd Down Conv.	4-13	2-14
Penalties - Yards	5-55	4-30
Sacks by - Yards	3-22	2-15
Time of Possession	34:42	25:18

Rushing - W&M: Grimes 20-96 (TD), Marriner 8-52, Phillips 10-50, Riggins 4-25, Holmes 2-12, Archer 1-4. TU: Castor 11-57, Newsom 1-10, Rouson 2-5, Kinchen 1-1, Peterson 1-<-13>, Schaefer 7-<-17>. Passing - W&M: Phillips 21-33-1, 265 (3TD). TU: Schaefer 21-32-2 (2TD), Shears 1-1-0, 9.

Receiving - W&M: Varno 5-67 (TD), Grimes 5-23, Hill 3-28 (TD), Conyers 3-28, McAulay 2-96 (TD), 1-12, Dohse 1-8, Gottlieb 1-3. *TU*: Breaux 4-65 (TD), Cegles 4-23, Lee 4-18, Moore 4-15, Godlasky 2-34 (TD), Holmes 2-27, Atwood 1-9, Rouson 1-4.

Defense - W&M: Cox 7 (6 solo, INT), Trantin 7 (4 solo), Francks 7 (3 solo), Tracy 5 (3 solo, 1.5 sacks), Lissemore 4 (3 solo, sack, 2.0 TFL), Alvarado 4 (INT).

Attendance: 3,168 Time: 2:57; Weather: 64, Sunny



### No. 14/16 William ଔMary 38 Northeastern 17

Nov. 8, 2008

Zable Stadium • Williamsburg, Va.

**WILLIAMSBURG, Va. (11/8/08)** -- Senior cornerback Derek Cox scored touchdowns on a punt return and an interception return to help the No. 14/16 Tribe extend its winning streak to five games with a 38-17 victory against Northeastern.

Cox's initial touchdown came on an 89-yard punt return early in the first quarter to put W&M ahead, 7-0, while his second score came midway through the fourth quarter when he returned an interception 12 yards to give the Tribe its final touchdown of the evening.

While the Tribe led 21-10 at the intermission, the Huskies had already run 50 plays and outgained W&M in total offense, 278-169. NU also controlled the time of possession, 23:02-6:58. However, the College's offense was very efficient, averaging 9.9 yards per play. The Tribe defensive unit dominated the second half and held the Huskies to just 79 yards of total offense after the break.

While the Tribe took an early 7-0 lead on Cox's electric punt return less than two minutes into the game, NU tied the score on its ensuing possession with a nine-play, 74-yard drive that ended with a 12-yard touchdown scamper by running back Alex Broomfield.

W&M's final two scores of the half came on a pair of 3-yard touchdown passes from Phillips to Jimmy Hobson and Chase Hill.

The Tribe opened the second half with a touchdown for the third consecutive week when Phillips found the end zone with a 5-yard run to put W&M ahead, 28-10, with 10:59 showing on the clock.

A 35-yard field goal by Brian Pate extended the Tribe's lead to 31-10 late in the third quarter. While the Tribe defense limited the Huskies to just 34 yards of total offense in the third quarter, NU found the end zone with 13 seconds remaining in the stanza when Broomfield caught a 3-yard touchdown pass from quarterback Anthony Orio.

Cox's 12-yard interception return for a score midway through the fourth quarter sealed the win.

	1	2	3	4	Final
Northeastern	7	3	7	0	17
William and Mary	14	7	10	7	38

#### **Scoring Summary**

Qtr	Team	Score	Time
1st	W&M	Cox 89 punt return (Pate kick)	13:26
1st	NU	Broomfield 12 run (Johnson kick)	10:03
1st	W&M	Hobson 3 pass from Phillips (Pate kick)	0:11
2nd	NU	Johnson 22 field goal	7:54
2nd	W&M	Hill 3 pass from Phillips (Pate kick)	2:51
3rd	W&M	Phillips 5 run (Pate kick)	10:59
3rd	W&M	Pate 35 field goal	4:14
3rd	NU	Broomfield 3 pass from Orio (Johnson kick)	0:13
4th	W&M	Cox 12 interception return (Pate kick)	8:22

	NU	W&M
First Downs	21	18
Rushes - Yards	33-110	33-198
Att-Cmp-Int	44-25-1	22-15-0
Pass Yards	247	217
Total Offense	357	415
Total Plays	77	55
Fumbles - Lost	0-0	2-1
3rd Down Conv.	4-17	3-8
Penalties - Yards	2-30	4-38
Sacks by - Yards	1-6	0-0
Time of Possession	33.74	26:36

Rushing - *W&M*: Grimes 16-130, Marriner 5-43, Phillips 6-16 (TD), Riggins 2-9, Holmes 2-4. *NU*: Broomfield 23-51 (TD), Theoudele 2-24, Orio 4-21, Plum 1-7, Griffin 1-5, Torres 2-2.

Passing - W&M: Phillips 15-22-0, 217 (2TD). NU: Orio 25-43-1, 247 (TD), Broomfield 0-1-0.

Receiving - W&M: McAulay 3-96, Varno 3-37, Grimes 3-16, Conyers 2-31, Gottlieb 1-22, Holmes 1-9, Hobson 1-3 (TD), Hill 1-3 (TD). NU: Abelli 7-58, Broomfield 7-56 (TD), Lott 6-78, Mandeville 3-34, Elwood 1-13, Gilmartin-Donohue 1-8.

Defense - W&M: Trantin 13 (12 solo), Caldwell 9 (7 solo), Pigram 7 solo, Alvarado 6 (5 solo, PBU), Pradhanang 4 (TFL), Cox 4 (INT, 2 PBU), Tracy 4 (TFL), Lissemore 3 (TFL). Herbert 2 (TFL).

Attendance: 8,231 Time: 2:48; Weather: 61, Partly Cloudy

# 2008 William and Mary Football W&M Overall Team Statistics (as of Nov 08, 2008) All games

TEAM STATISTICS	M&W	OPP
SCORING	317	193
Points Per Game	35.2	
FIRST DOWNS	195	
Rushing	86	72
Passing	99	70
Penalty	10	11
RUSHING YARDAGE	1623	1236
Yards gained rushing	1805	1499
Yards lost rushing	182	263
Rushing Attempts	309	341
Average Per Rush	5.3	3.6
Average Per Game	180.3	137.3
TDs Rushing	14	12
PASSING YARDAGE	2208	
Att-Comp-Int	277-174-12	284-169-15
Average Per Pass	8.0	
Average Per Catch	12.7	
Average Per Game	245.3	
TDs Passing	21	
TOTAL OFFENSE	3831	
Total Plays	586	
Average Per Play	6.5	
Average Per Game	425.7	
KICK RETURNS: #-YARDS	33-723	
PUNT RETURNS: #-YARDS	21-209	
INT RETURNS: #-YARDS	15-221	
KICK RETURN AVERAGE	21.9	
PUNT RETURN AVERAGE	10.0	
INT RETURN AVERAGE	14.7	
FUMBLES-LOST	15-11	
PENALTIES-YARDS	40-370	
Average Per Game	41.1	
PUNTS-YARDS	37-1475	
Average Per Punt	39.9	
Net punt average	36.6	35.9
TIME OF POSSESSION/GAME	28:48	
3RD-DOWN CONVERSIONS	44/104	•
3rd-Down Pct	42%	
4th-Down Pct	4/6 67%	
SACKS BY-YARDS	20-128	
MISC YARDS	20-128	
TOUCHDOWNS SCORED	41	
FIELD GOALS-ATTEMPTS	10-12	
PAT-ATTEMPTS	41-41	
ATTENDANCE	49022	
Games/Avg Per Game	5/9804	
Neutral Site Games	3, 9004	0/0
ACCULAT DICE Games		0/0
SCORE BY QUARTERS 1st 2nd	3rd 4th	Total
W&M 59 48	117 93 -	317
Opponents	42 41 -	193

# 2008 William and Mary Football W&M Overall Individual Statistics (as of Nov 08, 2008) All games

RUSHING	GP	Att	Gain	Loss	Net	Avg	TD	Long	Avg/G	į	PUNT RETURNS	No.	Yds	Avg	TD	Long
Jonathan Grimes	9	136	842	13	829	6.1	7	67	92.1	•	Derek Cox	10	125	12.5	1	89
T. Riggins	7	37	297	2	295	8.0	0	53	42.1		Elliott Mack	8	71	8.9	0	15
Jake Phillips	8	55	282	80	202	3.7	3	21	25.2	!	S. Alexander	1	5	5.0	0	0
C. Marriner	7	26	147	14	133	5.1	1	19	19.0	)	David Caldwell	1	7	7.0	0	0
R.J. Archer	8	21	111	22	89	4.2	2	27	11.1		David Houff	1	1	1.0	0	3
Thomas Schonder	3	7	59	5	54	7.7	1	33	18.0	)	Total	21	209	10.0	1	89
DeBrian Holmes	7	16	49	4	45	2.8	0	9	6.4		Opponents	12	121	10.1	0	19
Elliott Mack	7	1	11	0	11	11.0	0	11	1.6	i						
D.J. McAulay	9	1	5	0	5	5.0	0	5	0.6	i	INTERCEPTIONS	No.	Yds	Avg	TD	Long
Ryan Woolfolk	6	1	2	0	2	2.0	0	2	0.3	;						
TEAM	6	8	0	42	-42	-5.2	0	0	-7.0	)	Derek Cox	4	99	24.8	2	45
Total	9	309	1805	182	1623	5.3	14	67	180.3	;	M. Alvarado	2	4	2.0	0	4
Opponents	9	341	1499	263	1236	3.6	12	64	137.3	3	David Houff	2	32	16.0	0	28
											Evan Francks	1	9	9.0	0	9
PASSING	GP	Ef	fic A	tt-Cmp	-Int	Pct	Yds	TD	Lng A	wg/G	R. Livingston	1	0	0.0	0	0
											Jake Trantin	1	0	0.0	0	0
Jake Phillips	8	149	.47 2	31-149	-11	64.5	1852	19	65 2	31.5	Ben Cottingham	1	6	6.0	0	6
R.J. Archer	8	129	.36	46-25	<del>-</del> 1	54.3	356	5 2	51	44.5	Josh Rutter	1	9	9.0	0	9
Total	9	146	.13 2	77-174	-12	62.8	2208	3 21	65 2	45.3	Fred Johnson	1	0	0.0	0	0
Opponents	9	109	.71 2	84-169	-15	59.5	1583	3 12	47 1	.75.9	David Caldwell	1	62	62.0	1	62
											Total	15	221	14.7	3	62
RECEIVING	GP	No.	Yds	Avg	TD	Long i	Avg/0	3			Opponents	12	106	8.8	0	47
Jonathan Grimes	9	34	273	8.0	1	51	30.3	3			KICK RETURNS	No.	Yds	Avg	TD	Long
Chase Hill	8	32	355	11.1	. 5	44	44.4	1								
D.J. McAulay	9	31	609	19.6	8	65	67.7	7			Jonathan Grimes	18	442	24.6	1	97
Rob Varno	9	27	310	11.5	3	26	34.4	1			David Caldwell	7	153	21.9	0	29
Elliott Mack	7	25	404	16.2	3	44	57.7	7			DeBrian Holmes	3	42	14.0	0	18
Terreon Conyers	9	8	93	11.6	0	21	10.3	3			Elliott Mack	2	33	16.5	0	18
Alex Gottlieb	7	3	55	18.3	0	30	7.9	•			Terrell Wells	2	45	22.5	0	26
T. Riggins	7	3	32	10.7	0	15	4.6	5			Alex Gottlieb	1	8	8.0	0	8
C. Marriner	7	3	28	9.3	0	14	4.0	)			Total	33	723	21.9	1	97
DeBrian Holmes	7	3	24	8.0	0	9	3.4	1			Opponents	46	968	21.0	0	40
Cameron Dohse	6	2	18	9.0	0	10	3.0	)								
Jimmy Hobson	9	2	4	2.0	1	3	0.4	1			FUMBLE RETURNS	No.	Yds	Avg	TD	Long
Ryan Woolfolk	6	1	3	3.0	0	3	0.5	5								
Total	9	174	2208	12.7	21	65	245.3	3			David Caldwell	0	0	0.0	1	0
Opponents	9	169	1583	9.4	12	47	175.9	•			Total	0	0	0.0	1	0
											Opponents	3	24	8.0	0	13

# 2008 William and Mary Football W&M Overall Individual Statistics (as of Nov 08, 2008) All games

		ı		PATs												
SCORING	TD	FGs	Kick						Points	TOTAL OFFENSE		Plays				-
Brian Pate		10-12	36–36	0-0		0-0	0	0	66	Jake Phillips	8	286		1852		256.8
Jonathan Grimes	9	0-0	0-0	0-0	0	0-0	0	0	54	Jonathan Grimes	9	136	829	0	829	92.1
D.J. McAulay	8	0-0	0-0	0-0	0	0-0	0	0	48	R.J. Archer	8	67	89	356	445	55.6
Chase Hill	5	0-0	0-0	0-0	0	0-0	0	0	30	T. Riggins	7	37	295	0	295	42.1
Jake Phillips	3	0-0	0-0	0-0	0	0-0	0	0	18	C. Marriner	7	26	133	0	133	19.0
Rob Varno	3	0-0	0-0	0-0	0	0-0	0	0	18	Thomas Schonder	3	7	54	0	54	18.0
Elliott Mack	3	0-0	0-0	0-0	0	0-0	0	0	18	DeBrian Holmes	7	16	45	0	45	6.4
Derek Cox	3	0-0	0-0	0-0	0	0-0	0	0	18	Elliott Mack	7	1	11	0	11	1.6
R.J. Archer	2	0-0	0-0	0-0	0	0-0	0	0	12	D.J. McAulay	9	1	5	0	5	0.6
David Caldwell	2	0-0	0-0	0-0	0	0-0	0	0	12	Ryan Woolfolk	6	1	2	0	2	0.3
C. Marriner	1	0-0	0-0	0-0	0	0-0	0	0	6	TEAM	6	8	-42	0	-42	-7.0
Jimmy Hobson	1	0-0	0-0	0-0	0	0-0	0	0	6	Total	9	586	1623	2208	3831	425.7
Thomas Schonder	1	0-0	0-0	0-0	0	0-0	0	0	6	Opponents	9	625	1236	1583	2819	313.2
David Miller	0	0-0	5-5	0-0	0	0-0	0	0	5							
Total	41	10-12	41-41	0-0	0	0-0	0	0	317							
Opponents	24	8-16	23-24	0-0	0	0-0	0	1	193							

FIELD GOALS	FGM-FGA I	Pct 01-1	9 20–29	30-39	40-49	50-99	Lg	Blk
Brian Pate	10-12 8	3.3 0-0	1-1	7-8	2-3	0-0	43	1
FG SEQUENCE	W&M			OPPO				
NC State	(43)			(39)	, (33)			
VMI	(42)			(38)				
Norfolk State	-			(45)	,50			
Villanova	32			38,	(23)			
New Hampshire	(32)			28,4	14			
Delaware	(32)	, (33)		35,				
Rhode Island	(37)	, (39)		(40)				
Towson	41, (	29) , (39)		35				
Northeastern	(35)			28,	(22)			

No.	Yds	Avg	Long	TB	FC	I20	Bl	kd
36	1475	41.0	59	7	5	9		1
1	0	0.0	0	0	0	0		0
37	1475	39.9	59	7	5	9		1
53	2114	39.9	62	2	11	18		1
No.	Yds	Avg	TB	ОВ	Ret	n 1	Net	YdLn
51	3034	59.5	5 2	6				
6	328	54.7	0	0				
57	3362	59.0	2	6	100	8 4:	1.3	28
40	2464	61.6	6	0	84	13 40	0.5	29
	36 1 37 53 No. 51 6	36 1475 1 0 37 1475 53 2114  No. Yds 51 3034 6 328 57 3362	36 1475 41.0 1 0 0.0 37 1475 39.9 53 2114 39.9 No. Yds Avg 51 3034 59.5 6 328 54.7 57 3362 59.0	36 1475 41.0 59 1 0 0.0 0 37 1475 39.9 59 53 2114 39.9 62  No. Yds Avg TB  51 3034 59.5 2 6 328 54.7 0 57 3362 59.0 2	36 1475 41.0 59 7 1 0 0.0 0 0 37 1475 39.9 59 7 53 2114 39.9 62 2  No. Yds Avg TB OB  51 3034 59.5 2 6 6 328 54.7 0 0 57 3362 59.0 2 6	36 1475 41.0 59 7 5 1 0 0.0 0 0 0 37 1475 39.9 59 7 5 53 2114 39.9 62 2 11  No. Yds Avg TB OB Ret  51 3034 59.5 2 6 6 328 54.7 0 0 57 3362 59.0 2 6 100	36 1475 41.0 59 7 5 9 1 0 0.0 0 0 0 0 37 1475 39.9 59 7 5 9 53 2114 39.9 62 2 11 18  No. Yds Avg TB OB Retn 1  51 3034 59.5 2 6 6 328 54.7 0 0 57 3362 59.0 2 6 1008 42	37 1475 39.9 59 7 5 9 53 2114 39.9 62 2 11 18  No. Yds Avg TB OB Retn Net  51 3034 59.5 2 6 6 328 54.7 0 0 57 3362 59.0 2 6 1008 41.3

Numbers in (parentheses) indicate field goal was made.

# 2008 William and Mary Football W&M Overall Individual Statistics (as of Nov 08, 2008) All games

ALL PURPOSE	G	Rush	Rec	PR	KOR	IR	Tot	Avg/G
Jonathan Grimes	9	829	273	0	442	0	1544	171.6
D.J. McAulay	9	5	609	0	0	0	614	68.2
Elliott Mack	7	11	404	71	33	0	519	74.1
Chase Hill	8	0	355	0	0	0	355	44.4
T. Riggins	7	295	32	0	0	0	327	46.7
Rob Varno	9	0	310	0	0	0	310	34.4
Derek Cox	9	0	0	125	0	99	224	24.9
David Caldwell	9	0	0	7	153	62	222	24.7
Jake Phillips	8	202	0	0	0	0	202	25.2
C. Marriner	7	133	28	0	0	0	161	23.0
DeBrian Holmes	7	45	24	0	42	0	111	15.9
Terreon Conyers	9	0	93	0	0	0	93	10.3
R.J. Archer	8	89	0	0	0	0	89	11.1
Alex Gottlieb	7	0	55	0	8	0	63	9.0
Thomas Schonder	3	54	0	0	0	0	54	18.0
Terrell Wells	3	0	0	0	45	0	45	15.0
David Houff	9	0	0	1	0	32	33	3.7
Cameron Dohse	6	0	18	0	0	0	18	3.0
Josh Rutter	6	0	0	0	0	9	9	1.5
Evan Francks	9	0	0	0	0	9	9	1.0
Ben Cottingham	8	0	0	0	0	6	6	0.8
Ryan Woolfolk	6	2	3	0	0	0	5	0.8
S. Alexander	9	0	0	5	0	0	5	0.6
M. Alvarado	9	0	0	0	0	4	4	0.4
Jimmy Hobson	9	0	4	0	0	0	4	0.4
TEAM	6	-42	0	0	0	0	-42	-7.0
Total	9	1623	2208	209	723	221	4984	553.8
Opponents	9	1236	1583	121	968	106	4014	446.0

# 2008 William and Mary Football W&M Overall Defensive Statistics (as of Nov 08, 2008) All games

				!	<b>Tackles</b>		-Sacks-	Pass	s Def-		-Fumble	es-	Blkd	
DEF	ENSIVE LEADERS	GP	Solo	Ast	Total	TFL/Yds	No-Yds	Int-Yds	BrUp	QBH	Rcv-Yds	FF	Kick S	af
 6	David Caldwell	 9	41	21	 62	5.5-33	1.0-9	1-62	2		1-0	1	·	
32	Jake Trantin	9	41	20	61	5.5-14	0.5-4	1-0	3	1		2		
97	Adrian Tracy	9	30	21	51	14.0-59	8.5-51		1	6			1	
44	Josh Rutter	6	27	22	49	5.5-20	1.0-3	1-9	2			1		
5	Michael Pigram	9	30	14	44	3.5-10			2	1	1-0			
21	Evan Francks	9	17	21	38	2.0-3		1-9	1		1-0			
26	M. Alvarado	9	20	14	34	1.0-3		2-4	3				1	
37	Derek Cox	9	26	7	33	2.0-8		4-99	5				•	
93	Sean Lissemore	9	14	19	33	5.5-35	3.0-18						•	
24	Ben Cottingham	8	19	7	26	•		1-6			1-0		•	
92	Michael Stover	9	11	12	23	4.5-13	1.5-8		1					
95	C.J. Herbert	9	14	8	22	5.5-24	2.0-14		1	2		1		
42	Fred Johnson	6	8	14	22	•		1-0	3				•	
99	H. Robertson	9	9	12	21	0.5-0			1				•	
17	R. Livingston	7	14	7	21	•		1-0					•	
50	Todd Reyher	9	10	5	15									
	Kyle O'Brien	9	8	7	15									
	R. Pradhanang	7	8	7	15	2.0-4	0.5-1		1					
	David Houff	9	11	3	14	•		2-32					•	
52	Marcus Hyde	6	7	4	11	2.5-15	2.0-15			1			•	
41	S. Alexander	9	4	3	7								1	
36	Nick Downey	3	2	3	5	•	•							
29	James Neal	4	2	3	5	•	•							
96	Daniel Pulley	6	1	3	4	1.0-9	1.0-9							
15	Chase Hill	8	4		4	•	•							
48	Wes Steinman	1		3	3	0.5-3	•							
38	Terrell Wells	3	3		3	1.0-1	•		1					
80	Brian Pate	9	1	1	2		•							
68	James Pagliaro	2	1	1	2	•	•							
16	R.J. Archer	8	2		2	•	•							
66	Derek Toon	6	1		1									
56	C.J. Muse	9	1		1	•	•							
23	T. Riggins	7	1		1	•	•							
72	Keith Hill, Jr.	9	1		1									
4	D.J. McAulay	9	1		1									
31	Jake O'Connor	7	1		1	•							•	
43	Jimmy Hobson	9		1	1								•	
	Gareth Hissong	9		1	1								•	
	Jake Phillips	8	1		1								•	
	Elliott Mack	7	1		1								•	
	Total	9	393	264	657	62-254	20-128	15-221	27	11	4-0	5	3	
	Opponents	9	347	256	603	40-144	13-86	12-106	31	5	11-24	9	2	1
Ī														

#### 2008 William and Mary Football

W&M Combined Team Statistics (as of Nov 08, 2008) All games

RECORD: ALL GAMES	OVERALL (7-2-0)	HOME AWAY (4-1-0) (3-1-	
CONFERENCE	(5-1-0)	(2-1-0) (3-0-	-0) (0-0-0)
NON-CONFERENCE	(2-1-0)	(2-0-0) (0-1-	-0) (0-0-0)
DATE OPPONENT W	/L SCORE ATTEND	TEAM STATISTICS	W&M OPP
Sep 06, 2008 at NC State	L 24-34 56694	FIRST DOWNS	195 153
Sep 13, 2008 VMI W	52-17 10624	Rushing	86 72
Sep 20, 2008 NORFOLK STATE W *Oct 04, 2008 #14 VILLANOVA	42-12 10152 L 28-38 10632	Passing	99 70 10 11
*Oct 04, 2008 #14 VILLANOVA *Oct 11, 2008 at #4 New Hampshire W	38-34 13255	Penalty RUSHING YARDAGE	1623 1236
*Oct 18, 2008 at Delaware W	27-3 21949	Yards gained rushing	1805 1499
*Oct 25, 2008 RHODE ISLAND W	34-24 9383	Yards lost rushing	182 263
*Nov 01, 2008 at Towson W	34-14 3168	Rushing Attempts	309 341
*Nov 08, 2008 NORTHEASTERN W  * denotes conference game	38-17 8231	Average Per Rush Average Per Game	5.3 3.6 180.3 137.3
		TDs Rushing	14 12
RUSHING GP Att Gain Loss Net Av	g TD Long Avg/G	PASSING YARDAGE	2208 1583
Jonathan Grimes 9 136 842 13 829 6.	1 7 67 92.1	Att-Comp-Int	277-174-12 284-169-15 8.0 5.6
T. Riggins 7 37 297 2 295 8.		Average Per Catch	12.7 9.4
Jake Phillips 8 55 282 80 202 3.		Average Per Game	245.3 175.9
C. Marriner 7 26 147 14 133 5.		TDs Passing	21 12
R.J. Archer 8 21 111 22 89 4. Thomas Schonder 3 7 59 5 54 7.		TOTAL OFFENSE	3831 2819 586 625
Thomas Schonder 3 7 59 5 54 7.  DeBrian Holmes 7 16 49 4 45 2.		Total Plays Average Per Play	586 625 6.5 4.5
Elliott Mack 7 1 11 0 11 11.		Average Per Game	425.7 313.2
D.J. McAulay 9 1 5 0 5 5.		KICK RETURNS: #-YARDS	33-723 46-968
Ryan Woolfolk 6 1 2 0 2 2.		PUNT RETURNS: #-YARDS	21-209 12-121
TEAM 6 8 0 42 -42 -5. Total 9 309 1805 182 1623 5.		INT RETURNS: #-YARDS FUMBLES-LOST	15-221 12-106 15-11 10-4
Opponents 9 341 1499 263 1236 3.		PENALTIES-YARDS	40-370 53-446
		PUNTS-AVG	37-39.9 53-39.9
PASSING GP Effic Att-Cmp-Int Po	t Yds TD Lng Avg/G	TIME OF POSSESSION/GAME	28:48 31:12
Jake Phillips 8 149.47 231-149-11 64.	5 1852 19 65 231.5	3RD-DOWN CONVERSIONS 4TH-DOWN CONVERSIONS	44/104 47/143 4/6 9/16
R.J. Archer 8 129.36 46-25-1 54.		TII DOMN CONVENDIONS	4,0 3,10
Total 9 146.13 277-174-12 62.	8 2208 21 65 245.3	INTERCEPTIONS No. Yds	Avg TD Long
Opponents 9 109.71 284-169-15 59.	5 1583 12 47 175.9		
RECEIVING GP No. Yds Avg TD Long	Ava/G	Derek Cox 4 99 David Houff 2 32	24.8 2 45 16.0 0 28
		M. Alvarado 2 4	2.0 0 4
Jonathan Grimes 9 34 273 8.0 1 51	30.3	Josh Rutter 1 9	9.0 0 9
Chase Hill 8 32 355 11.1 5 44	44.4	Ben Cottingham 1 6	6.0 0 6
D.J. McAulay 9 31 609 19.6 8 65 Rob Varno 9 27 310 11.5 3 26	67.7	Evan Francks 1 9 Fred Johnson 1 0	9.0 0 9 0.0 0 0
Rob Varno 9 27 310 11.5 3 26 Elliott Mack 7 25 404 16.2 3 44	34.4 57.7	Fred Johnson 1 0 David Caldwell 1 62	0.0 0 0 62.0 1 62
Terreon Conyers 9 8 93 11.6 0 21		R. Livingston 1 0	0.0 0 0
Alex Gottlieb 7 3 55 18.3 0 30	7.9	Jake Trantin 1 0	0.0 0 0
T. Riggins 7 3 32 10.7 0 15	4.6	Total 15 221	14.7 3 62
C. Marriner 7 3 28 9.3 0 14	4.0	Opponents 12 106	8.8 0 47
DeBrian Holmes 7 3 24 8.0 0 9 Cameron Dohse 6 2 18 9.0 0 10	3.4 3.0	PUNTING No. Yds	Avg Long TB FC I20 Blkd
Jimmy Hobson 9 2 4 2.0 1 3	0.4		
Ryan Woolfolk 6 1 3 3.0 0 3	0.5	David Miller 36 1475	
	245.3	TEAM 1 0	0.0 0 0 0 0
Opponents 9 169 1583 9.4 12 47	175.9	Total	39.9 59 7 5 9 1 39.9 62 2 11 18 1
FIELD GOALS FGM-FGA Pct 01-19 20-29 30	-39 40-49 50-99 Lg Blk	opponencs 33 ZII4	33.3 02 2 11 10 1
		PUNT RETURNS No. Yds	Avg TD Long
Brian Pate 10-12 83.3 0-0 1-1 7	-8 2-3 0-0 43 1	Derek Cox 10 125	12.5 1 89
PATs		Derek Cox 10 125 Elliott Mack 8 71	8.9 0 15
•	Pass DXP Saf Points	S. Alexander 1 5	5.0 0 0
		David Houff 1 1	1.0 0 3
Brian Pate 0 10-12 36-36 0-0 0	0-0 0 0 66	David Caldwell 1 7	7.0 0 0
Jonathan Grimes 9 0-0 0-0 0-0 0	0-0 0 0 54	Total	10.0 1 89
D.J. McAulay 8 0-0 0-0 0-0 0 Chase Hill 5 0-0 0-0 0-0 0	0-0 0 0 48 0-0 0 0 30	Opponents 12 121	10.1 0 19
Derek Cox 3 0-0 0-0 0-0 0	0-0 0 0 18	KICK RETURNS No. Yds	Avg TD Long
Elliott Mack 3 0-0 0-0 0-0 0	0-0 0 0 18		<u>-</u>
Rob Varno 3 0-0 0-0 0-0 0	0-0 0 0 18		24.6 1 97
Jake Phillips 3 0-0 0-0 0-0 0 R.J. Archer 2 0-0 0-0 0-0 0	0-0 0 0 18 0-0 0 0 12	David Caldwell 7 153 DeBrian Holmes 3 42	21.9 0 29 14.0 0 18
David Caldwell 2 0-0 0-0 0-0 0	0-0 0 0 12	DeBrian Holmes 3 42 Terrell Wells 2 45	
Jimmy Hobson 1 0-0 0-0 0-0 0	0-0 0 0 6	Elliott Mack 2 33	16.5 0 18
Thomas Schonder 1 0-0 0-0 0-0 0	0-0 0 0 6	Alex Gottlieb 1 8	8.0 0 8
C. Marriner 1 0-0 0-0 0-0 0	0-0 0 0 6	Total	21.9 1 97
David Miller 0 0-0 5-5 0-0 0 Total 41 10-12 41-41 0-0 0	0-0 0 0 5 0-0 0 0 317	Opponents 46 968	21.0 0 40
Total 41 10-12 41-41 0-0 0	0-0 0 0 317		