

## 2008 WILLIAM & MARY TRIBE FOOTBALL GAME NOTES



William and Mary Tribe (0-0, 0-0 CAA)



N.C. State Wolfpack (0-1, 0-0 ACC)

#### **Game Day Information**

WILLIAM AND MARY "TRIBE" (0-0, 0-0 CAA) vs. N.C. STATE "WOLFPACK" (0-1, 0-0 ACC)

Vs.

Kickoff: 6 p.m., Saturday, Sept. 6, 2008

Site: Carter-Finley Stadium (57,583, Grass)

Radio: 5:30 p.m. - Tribe Football Radio Network, including www.TribeAthletics.com (See next page)

All-Time Series: N.C. State leads, 11-8 (See page four for more information)

Last Meeting: N.C. State won, 38-9, Sept. 11, 1999 at Carter-Finley Stadium

Head Coaches: Jimmye Laycock (182-134-2/29th season); Tom O'Brien (80-53/12th season; 5-8/2nd season at NCST)

#### First and 10


William and Mary will begin its 2008 campaign when it squares off against North Carolina State in Raleigh on Saturday at 6 p.m. The contest will mark the teams' first meeting since the 1999 season when the Wolfpack earned a 38-9 victory in Raleigh. Although NCSU controls the all-time series, 11-8, the Tribe rattled off six consecutive wins from 1948-53. W&M returns 19 starters (nine offensive/nine defensive) from last season's team that posted a 4-7 overall record and a 2-6 mark in conference action. The College is led offensively by senior all-conference quarterback Jake Phillips, who enters the season ranked among W&M's career top 10 in passing yards, total offense, passing attempts and touchdown passes. Fellow all-conference selection senior wide receiver Elliott Mack also returns this season after registering a team-high 46 catches for 849 yards in '07. The Irvington, N.J., native needs 555 more receiving yards to become just the 11th Tribe player to reach the 2,000-yard mark. On the other side of the ball, senior all-conference cornerback Derek Cox will help lead the defensive unit after recording a team-high three interceptions a year ago. Saturday's contest will be N.C. State's home opener after falling at South Carolina, 34-0, last Thursday.

#### **2008 Tribe Schedule**

Date	Opponent	Score/Time
Sept. 6	at N.C. State	6 p.m.
Sept. 13	VMI	7 p.m.
Sept. 20	NORFOLK STATE	7 p.m.
0ct. 4	VILLANOVA*	1 p.m.
0ct. 11	at New Hampshire*	Noon
Oct. 18	at Delaware*	Noon
Oct. 25	RHODE ISLAND*	1 p.m.
Nov. 1	at Towson*	Noon
Nov. 8	NORTHEASTERN*	7 p.m.
Nov. 15	at James Madison*	6 p.m.
Nov. 22	RICHMOND*	Noon
*CAA confe	erence game	

#### **2008 Wolfpack Schedule**

Date	Opponent	Score/Time
Aug. 28	at South Carolina	L, 34-0
Sept. 6	WILLIAM AND MARY	6 p.m.
Sept. 13	at Clemson*	Noon
Sept. 20	EAST CAROLINA	TBA
Sept. 27	SOUTH FLORIDA	TBA
0ct. 4	BOSTON COLLEGE*	TBA
0ct. 16	FLORIDA STATE*	7:30 p.m.
0ct. 25	at Maryland*	TBA
Nov. 8	at Duke*	TBA
Nov. 15	WAKE FOREST*	TBA
Nov. 22	at North Carolina*	TBA
Nov. 29	MIAMI*	TBA
*ACC confer	ence game	



# www.tribeathletics.com/gameday.html

### **Table of Contents**

Media Information
W&M Football Radio Network 2
W&M Sports Information Staff
Projected Depth Chart and Start Chart
This Week's Opponent: N.C. State
Tale of the Tape
W&M Football Quick Facts
W&M Football Game Notes5
The Tribe in 2007
Scouting the 2008 Opponents
CAA Football Information
National Rankings
Tribe Football Record Watch
Senior Profile: Derek Cox 11
Head Coach Jimmye Laycock    12
W&M Football Rosters 13-14
Season Game-By-Game Starters
Tribe in the Red Zone
W&M Single-Game Highs 16
Opponent Single-Game Highs 17
Long Plays of the Season 17
Top Offensive Performances    18
Scoring Drives Chart
The Last Time It Happened 20
W&M Single-Game Records 21
Individual Career-Highs 22
Career Statistics 24
2007 Game-By-Game Results
2007 Honor Roll/Quarterback Club Awards
2007 Season Statistics



# **MEDIA INFORMATION**

W&M Media Relations Staff Pete Clawson (Primary Football Contact) Assistant A.D., Media Relations (0) 757-221-3369 (E) pmclaw@wm.edu

Rob Turner (Secondary Football Contact) Associate Sports Information Director (0) 757-221-3370 (E) rrturn@wm.edu

Kris Sears (Associate SID) (0) 757-221-3368 (E) kasear@wm.edu

Jake Skipper (Associate SID) (0) 757-221-3344 (E) jcskip@wm.edu

Scott Burns (Intern) (0) 757-221-3344 (E) sburns@wm.edu

Zable Stadium Press Box Phone: 757-221-3414 Sports Information Fax: 757-221-3412 Web Site: www.TribeAthletics.com Mailing Address: 751 Ukrop Way Williamsburg, VA 23185

#### Weekly CAA Football Coaches Call

Every Monday beginning Aug. 25 CAA football coaches will participate in teleconferences for the media from 10:00-12:10 (EST). Each coach will have a 10-minute slot to discuss his team and answer questions from the media. Members of the media are strongly encouraged to participate in the questioning. For the access number and password contact Scott Meyer in the CAA office at (804) 754-1616, x20.

- 10:00 CAA football update
- 10:10 Mike London, Richmond
- Jimmye Laycock, William & Mary 10:20
- 10:30 Andy Talley, Villanova
- 10:40 Rocky Hager, Northeastern
- Mickey Matthews, James Madison 10:50
- Jack Cosgrove, Maine 11:00
- 11.10 Don Brown, Massachusetts Darren Rizzi, Rhode Island
- 11:20
- K.C. Keeler, Delaware 11:30
- 11:40 Sean McDonnell, New Hampshire
- 11:50 Dave Cohen, Hofstra
- 12:00 Gordy Combs, Towson

#### **CAA Football Press Box Phone Numbers**

Delaware	302-831-6199/302-831-2186
Hofstra	516-463-5247
James Madison	540-568-6521
Maine	207-581-1049
Massachusetts	413-545-3550
New Hampshire	603-862-2585
Northeastern	617-566-5956
Rhode Island	401-874-4616
Richmond	804-355-6110
Towson	410-704-3102
Villanova	610-519-5290
William and Mary	757-221-3414

#### Interviews

All requests for interviews must be directed through the Sports Information Office. Players are available Monday morning until noon Thursday. Please call either Pete Clawson, or Rob Turner, with interview requests.

#### Weekly Press Conference

A press conference with head coach Jimmye Laycock will be held every Tuesday at noon at the Hospitality House in Williamsburg. Lunch is served around noon, followed by opening remarks and a question and answer session with Coach Laycock. Interviews with selected players will follow the luncheon. Please confirm your attendance with Pete Clawson in the Sports Information Office at least 24 hours in advance.

#### Game Credentials

Please make all press and photo requests at least one week in advance. Tickets and parking passes can be mailed with one week's notice. If not, tickets can be picked up, with proper credentials, at the Will Call Window at Zable Stadium on the morning of the game. \*\*PARKING PASSES CANNOT BE LEFT AT WILL CALL\*\*

#### Press Parking

Parking for members of the working press is available just southeast of Zable Stadium in front of the University Center. Parking is limited and media members are encouraged to arrive early.

#### **Photographers**

Please observe the NCAA rules, which prohibit photographers between the 25 yard lines.

#### Press Box Services

Located atop the East grandstand of Zable Stadium at Carv field, the press box officially opens two hours prior to kickoff. Pregame notes, flip cards and programs will be available prior to the start. Complete halftime statistics, as well as final team and individual statistics, are available immediately following the game.

#### Radio

Visiting radio lines may be rented by non-conference opponents through the Sports Information Office at a cost of \$75 per line. The radio booth for the visiting team is located at the south end of the press box on the lower level. Radio stations should make arrangements with the Sports Information Office at least a month in advance. Requests for the line will be honored on a first-come, first-served basis.

#### **Visiting Film Crews**

Space will be allotted in the West Press Box for film and video crews of visiting teams' coaches' shows. We will provide two spots per team.

#### Post-Game Procedures

Head coach Jimmye Laycock and the visiting coach will be available about 10 minutes after the game in an interview area located in the Laycock Football Center. Individual W&M players' names should be given to Pete Clawson during the fourth quarter and they will be made available in the interview room.

#### The William and Mary Football Radio Network

The W&M Athletics Department is in its third year of a partnership for the Tribe Radio Network with local stations, 92.3 FM "The Tide" and 107.9 FM "WBACH", as the network's Co-Flagships.

The partnership provides the College with solid coverage of the peninsula, as the station's combined footprint reaches from eastern areas of Richmond to the western parts of Norfolk. Tribe fans in Richmond will also be able to catch the action on 1450AM WCLM, which returns for its fourth season as an affiliate. Also, as usual, long-standing network member WBRG, AM 1050 of Lynchburg is back to carry all the action for 2007.

In addition to the radio coverage, all broadcasts can be heard live on the web at www.TribeAthletics.com, free of charge.

The College's long-standing broadcast team of team of Jay Colley and Bob Sheeran remain in place to deliver all the action of Tribe football over the airwaves.

William and	Mary Radio N	etwork Affiliates
"The Tide"	92.3 FM	Williamsburg
WBACH	107.9 FM	Williamsburg
WBRG	1050 AM	Lynchburg
WCLM	1450 AM	Richmond



# **DEPTH CHART**

## Offensive Depth Chart: N.C. State Game

Pos.	No.	Name	Elg.	Ht.	Wt.	Notes
WR	2	Elliott Mack	SR	6-0	195	All-CAA Third Team in '07 with team-high 46 catches for 849 yards
	15	Chase Hill	SO	6-2	192	Converted quarterback who switched to receiver last spring
WR	4	D.J. McAulay	JR	5-11	180	Suffered season-ending injury in opener against Delaware in '07
	81	Cameron Dohse	SO	6-0	177	Had 31 catches for 557 yards and five TDs in '07
TE/HB	98	Rob Varno	JR	6-5	218	Key reserve last season
	<u>83</u>	Gareth Hissong	SO	6-3	252	Makes move to TE after beginning career as a DL
LT	77	Jake Marcey	RFR	6-4	308	Earns starting position as red-shirt freshman
	62	Thomas McCutcheon	JR	6-5	325	Enters season looking to gain first significant playing experience
LG	79	Michael Grant	SR	6-5	296	Started all 11 games at left guard last season
-	67	Kyle Allison	SO	6-2	300 Scout team in '07; switched from DT to LG last fall	
C	53	Luke Hiteshew	SR	6-1	304	Two-years of starting experience; team's strongest lineman
	75	Eric O'Brien	SR	6-1	270	Hard-working reserve who will challenge for playing time
RG	56	C.J. Muse	JR	6-4	315	Two years of starting experience
	62	Thomas McCutcheon	JR	6-5	325	Enters season looking to gain first significant playing experience
RT	72	Keith Hill	SO	6-4	315	Promising young lineman with ability to have major impact
	63	Chris Sutton	RFR	6-2	267	Member of the scout team last season
QB	11	Jake Phillips	SR	6-3	209	All-CAA Third Team in '07 with 2,801 passing yards and 19 TDs
	16	R.J. Archer	JR	6-2	218	Starting WR last season; second on team with 39 catches
RB	43	Jimmy Hobson	SO	5-11	226	Two rushes for eight yards last season; squad's top true FB
	33	Tom Schonder	SO	5-11	182	Rushed for 42 yards versus Virginia Tech; great hands
TB	23	Terrence Riggins	SO	6-1	234	Scored two touchdowns last season on just 19 carries
	28	Ryan Woolfolk	RFR	5-11	192	Member of the scout team las season
		-				

### **Defensive Depth Chart: N.C. State Game**

Pos.	No.	Name	Elg.	Ht.	Wt.	Notes	
DE	97	Adrian Tracy	JR	6-4	244	Led team with 9.5 TFL in '07	
	52	Marcus Hyde	RFR	6-3	223	Skilled young end with great potential	
DT	93	Sean Lissemore	JR	6-4	274	Had two sacks last season; great physical skills	
	92	Mike Stover	SO	6-3	253	Walk-on who earned significatn playing time in '07	
DT	99	Harold Robertson	RFR	6-0	290	Great size and strength	
	40	Kyle O'Brien	SO	6-0	246	Missed all of last season due to ACL surgery	
DE	95	C.J. Herbert	JR	6-3	264	Veteran defensive player who enters third season as a starter	
	94_	Ravi Pradhanang	FR	6-3	253	253 Explosive young player with great potential	
MLB	44	Josh Rutter	SR	6-3	222	Ranked second on the team with 95 tackles in '07	
	50	Todd Reyher	SR	6-0	· · · · · · · · · · · · · · · · · · ·		
WLB	LB 5 Michael Pigram SR 5-10 219 Fourth on the team with 66 tackles last seas		Fourth on the team with 66 tackles last season				
	21	Evan Francks	SO	5-11	212	Athletic young player who shows promise	
SLB	32	Jake Trantin	RFR	6-1	232	Talented linebacker who enters first season as a starter	
	48	Wes Steinman	SO	6-2	226	Played in seven games in '07	
CB	24	Ben Cottingham	SO	5-9	163	Recorded pair of interceptions in Tribe's season finale at Richmond	
	38	Terrell Wells	SO	5-10	180	Saw playing time as a freshman with 13 tackles	
SS	6	David Caldwell	JR	5-11	213	Led the team with 107 tackles in '07	
	22	David Houff	SR	6-1	199	Team's most experienced reserve DB	
FS	26	Michael Alvarado	SO	6-0	194	Experienced special teams performer	
	41	Sheldon Alexander	JR	6-1	205	Saw action in five games last season	
CB	37	Derek Cox	SR	6-1	186	All-CAA Third Team in '07 with team-high three interceptions	
	42	Fred Johnson	JR	6-1	190	One of team's top special teams performers	

### Special Teams Depth Chart: N.C. State Game

Pos.	No.	Name	Elg.	Ht.	Wt.	Notes
KR	38	Terrell Wells	SO	5-10	180	Totaled 90 kickoff return yards in '07
	6	David Caldwell	JR	5-11	213	Primary kick returner in '07, totaling 486 yards on 20 returns
PR	2	Elliott Mack	SR	6-0	195	First season as primary punt returner
	37	Derek Cox	SR	6-1	186	Totaled six punt return yards last season
PK/KO	80	Brian Pate	JR	5-9	175	Converted 40-of-41 extra-point attempts in '07
	87	David Miller	SO	6-0	180	W&M's punter
Р	87	David Miller	SO	6-0	180	Averaged more than 35 yards per attempt last season
	80	Brian Pate	JR	5-9	175	W&M's place-kicker
Н	16	R.J. Archer	JR	6-2	218	Returns as team's starting place-holder
	7	Mike Callahan	SO	5-11	190	Reserve guarterback
LS	15	Chase Hill	SO	6-2	192	First year as starting long-snapper
	75	Eric O'Brien	SR	6-1	270	Reserve center
SS	56	C.J. Muse	JR	6-4	315	Handled short-snap duties last season
	57	Mike Schrift	RF	6-2	286	Reserve offensive lineman

## Start Chart

Tribe

Start Chart			
Offense	2007	Streak	Career
Hiteshew (C)	11	11	20
Archer (WR)	9	3	16
Phillips (QB)	11	11	16
Mack (WR)	9	7	14
Muse (RG)	11	13	13
Grant (LG)	11	11	13
Dohse (WR)	9	6	9
	7	7	7
Marriner (TB)	-	1	4
McAulay (WR)	1	-	-
Holmes (TB)	3	-	3
K. Hill (RT)	1	1	1
Defense	2007	Streak	Career
Rutter (ILB)	11	11	25
Cox (CB)	11	11	23
Herbert (DT)	11	22	22
Tracy (DE)	11	22	22
Pigram (OLB)	8	-	19
Caldwell (SS)	11	12	12
Harris (CB)	11	11	11
Livingston (FS)	11	11	11
Lissemore (DT)	10	4	10
Houff (S)	-	-	4
Francks (OLB)	3	3	3
Toon (DT)	2	5	2
Alexander (S)	Z	-	1
Stover (DT)	-	-	1
Longest Active St	reaks		
C.J. Herbert (DT) .			22
Adrian Tracy (DE).			22
C.J. Muse (RG)			13
David Caldwell (SS	j)		12
Derek Cox (CB)			11
Michael Grant (LG)			
Max Harris (CB)			
Luke Hiteshew (C)			
Jake Phillips (QB).			
Robert Livingston			
Josh Rutter (ILB) .			
Elliott Mack (WR)			
Courtland Marrine		• • • • • • • • • • • • • • • • • • • •	7
Cameron Dohse (V			
Sean Lissemore (D			
R.J. Archer (WR) .			
Evan Francks (OLB			
Keith Hill (RT)			1
Most Career Star	ts (Active)		
Josh Rutter (ILB) .			
Derek Cox (CB)			
C.J. Herbert (DT) .			
Adrian Tracy (DE).			
Luke Hiteshew (C)			
Michael Pigram (0			
R.J. Archer (WR) .			
Jake Phillips (QB).			
Jake Lillih? (AD).	•••••		10

# This Week's Opponent

#### N.C. State Offensive Depth Chart

п.с.	. อเล	ις υποποινς πομι	i Giai L		
LT	73	Julian Williams	JR	6-5	305
	61	Matt White	SR	6-6	325
LG	75	John Bedics	SR	6-4	295
	70	Jake Vermiglio	SO	6-5	315
C	58	Ted Larsen	JR	6-2	295
	74	Andy Barbee	JR	6-3	310
RG	60	Meares Green	SR	6-4	306
	76	Curtis Crouch	SR	6-5	320
RT	50	Jeraill McCuller	JR	6-7	330
	71	Gary Gregory	SO	6-4	305
TE	89	Matt Kushner	JR	6-4	265
	84	George Bryan	RFR	6-5	265
QB	7	Daniel Evans	GR	6-2	200
	12	Harrison Beck	JR	6-2	220
HB	24	Andre Brown	SR	6-0	228
	3	Curtis Underwood, Jr.	SO	5-11	210
FB	27	Harrison Ritcher	SO	5-11	215
	47	Taylor Gentry	FR	6-2	215
WR	5	Jarvis Williams	SO	6-4	205
	88	Geron James	JR	6-3	220
WR	13	Owen Spencer	SO	6-3	180
	15	Darrell Davis	SO	6-4	212

#### N.C. State Defensive Depth Chart

DE	98	Shea McKeen	JR	6-5	250
	91	Markus Kuhn	SO	6-4	280
LT	96	Antoine Holmes	SR	6-2	281
	94	Keith Willis, Jr.	SR	6-1	284
RT	49	Alan-Michael Cash	JR	6-1	286
	95	Leroy Burgess	JR	6-1	300
DE	97	Willie Young	JR	6-4	243
	99	Jeff Rieskamp	RFR	6-3	235
SLB	34	Robbie Leonard	SR	6-0	210
	16	Ryan Goodman	SR	6-2	205
MLB	44	Ray Michel	JR	6-0	224
	7	Sterling Lucas	FR	6-2	220
WLB	56	Nate Irving	SO	6-1	225
	41	Dwayne Maddox	FR	6-2	225
СВ	21	DeAndre Morgan	SO	5-10	170
	33	Koyal George	JR	5-11	175
S	14	J.C. Neal	SR	5-11	195
	32	Jimmaul Simmons	RFR	6-2	200
S	28	Justin Byers	RFR	6-0	185
	31	Bobby Floyd	JR	5-9	211
СВ	30	Jeremy Gray	GR	6-2	188
	20	Dominique Ellis	FR	5-11	190

#### N.C. State Special Teams Depth Chart

РК	36	Josh Czajkowski	SO	5-9	184
Р	26	Bradley Pierson	SR	5-9	163
	38	Jeff Ruiz	JR	6-2	185
Н	26	Bradley Pierson	SR	5-9	163
	59	Corey Tedder	JR	6-1	212
LS	59	Corey Tedder	JR	6-1	212
	57	Michael Maurer	JR	5-11	225
KOR	24	Andre Brown	SR	6-0	228
	6	T.J. Graham	FR	6-0	180
PR	6	T.J. Graham	FR	6-0	180
	or 88	Geron James	JR	6-3	220

#### Tale of the Tape

	Tribe v	s. Wolfpack	
Pos.	W&M	NCSU	Pos.
WR & TE	6-1/198	6-0/185	DB
OF Backs	6-1/223	6-0/220	LB
OL & TE	6-4/293	6-3/265	DL
DL	6-3/268	6-4/299	OL/TE
LB	6-1/224	6-0/214	OF Backs
DB	5-11/189	6-4/217	WR/TE
* Averages re	eflect those of starte	ers only.	

#### All-Time Series With N.C. State

Series Record: N.C. State leads, 11-8 Series Record in Williamsburg: W&M leads, 4-2 Series Record in Raleigh: N.C. State leads, 9-3 Series Record at Neutral Sites: W&M leads, 1-0 First Meeting: 1906; N.C. State won, 40-0, in Raleigh

#### Last 10 Series Meetings

	-			
Year Date	Result.	NCSU Score	. W&M Score	Location
1950 Nov. 25	W	0	34	Norfolk, Va.
1951 Oct. 20	W	28	35	Raleigh, N.C.
1952 Nov. 22	W	6	41	Williamsburg, Va.
1953 Oct. 31	W	6		Raleigh, N.C.
1954 Oct. 9				
1955 Nov. 19	L	28	21	Raleigh, N.C.
1957Nov. 9	W	6		Raleigh, N.C.
1958 Oct. 18	W	6	13	Williamsburg, Va.
1980 Sept. 6				5,
1999 Sept. 11				
'				<b>J</b> ,

#### N.C. State Series Notes

#### A Win vs. N.C. State Would ...

- Be the Tribe's first win against the Wolfpack since Oct. 18, 1958
- Be the Tribe's first win in Raleigh since Nov. 9, 1957
- Mark the Tribe's first win versus a FBS team since 1998 (Temple, 45-38)
- Be W&M's first win versus an ACC opponent since 1986 (Virginia, 41-37)
- Be W&M's first win in a season-opener since 2001(UMass, 31-10)
- Snap a four-game losing streak dating back to last season
- Be W&M's first road win since Oct. 13, 2007 (Maine, 21-20)

#### Looking Back

After falling to N.C. State in its first seven meetings (and getting outscored 213-8), the Tribe rattled off six consecutive wins in the series from 1948-53. NCSU is averaging 21.4 ppg in the all-time series, while W&M is averaging 12.3. Additionally, the Wolfpack has posted seven shutouts versus the College, while W&M has held N.C. State scoreless once.

#### The Last Meeting

RALEIGH, N.C. (9/11/99) -- North Carolina State scored on its first five possessions to build a commanding 31-point lead and cruised past William and Mary, 38-9.

NCSU started quickly when cornerback Tony Scott intercepted W&M quarterback Daron Pope on the Tribe's third play from scrimmage. Seven plays and 31 yards later, Andy Vanderveer took a two-yard pass from Jamie Barnette to give the Wolfpack a quick 7-0 lead. State tacked on two more scores in the first quarter on time-consuming drives. A 30-yard field goal ended a seven-play, 52-yard drive that took 3:14, and a Ray Robinson 7-yard run finished off an 81-yard drive that took 3:31. All told, the Wolfpack held the ball for more than 10 minutes in the first quarter and limited W&M to just 11 yards and one first down.

The Wolfpack continued its domination in the second quarter with touchdown runs by D. Roberts (5 yards) and Jamie Barnette

(15 yards) to take a 31-0 lead with 5:35 left in the first half. W&M finally got on the scoreboard just before halftime as Brett Sterba nailed a 44-yard field goal as time expired. It was the longest field goal of Sterba's career, a feat he matched in the third quarter of the contest. Sterba ended the evening with three field goals in four attempts, also connecting on a 35-yarder in the third quarter.

W&M had several chances to make the score closer n the fourth quarter, but the Tribe's final four drives all ended on downs within the Wolfpack 30-yard line. W&M's last three drives all ended within the NCSU 20-yard line. After scoring on five straight possessions to open the game and on six of its first eight touches, the Wolfpack reserves managed only tow first downs and 45 yards of offense on NCSU's last five drives.

Three Tribe quarterbacks combined for 284 passing yards on a school-record tying 52 attempts, with 25 completions. Pope was 15-of-29 for 134 yards and one interception. The Tribe ground game managed only 32 rushing yards on 27 attempts. Pope ended the night as W&M's leading ground gainer with 15 yards on 10 carries. W&M running backs combined for just 10 yards on 11 rushes.

	1	2	3	4	Final
William and Mary	0	3	6	0	9
No. 24/23 N.C. State	17	14	7	0	38



Brett Sterba converted three field goal attempts, including a pair of 44-yarders, in W&M's last contest against N.C. State.





#### The Laycock Era Began in Raleigh

Jimmye Laycock's first game as a head coach at William and Mary came against N.C. State in Raleigh exactly 28 years ago (Sept. 6, 1980). Although the Wolfpack defeated the Tribe 42-0 on that afternoon, Laycock has gone on to become one of the most successful head coaches in college football history. In addition to being far and away the program's all-time winningest coach, Laycock entered the 2008 season ranked sixth among active FCS coaches in career victories.

#### Heading Home

Saturday's game at N.C. State will be a homecoming of sorts for five Tribe players who are natives of the Tar Heel state. While none of group is from Raleigh, senior captain Derek Cox is from Winterville, which is located approximately 85 miles southeast of the capital city. W&M's other North Carolina natives are Robert Livingston (Hendersonville), Wes Steinman (Wilmington), Josh Thompson (Charlotte) and Rob Varno (Wilmington).

#### W&M vs. The Atlantic Coast Conference

Since the league was formed in 1953, W&M has gone 10-33 (.233) against opponents from the ACC. Last season, the Tribe lost at No. 17 Virginia Tech, 44-3, while it fell at Maryland, 27-14, in the 2006 season opener. If games against current ACC members Virginia Tech, Florida State and Miami, before they joined the league are taken into account, the Tribe's all-time record against current ACC teams is 17-62-1 (.213). The last ACC team the College defeated was state-rival Virginia, 41-37, in Charlottesville in 1986.

#### **Did You Know?**

The last time the College hosted an ACC opponent in Williamsburg was in 1980, when the Demon Deacons of Wake Forest made a visit to Zable Stadium and defeated the Tribe, 27-7.

#### Lou Holtz Connection

Legendary head coach Lou Holtz earned his first head coaching job at William and Mary at the age of 32 in 1969. After leading the Tribe to three successful seasons, which included a Southern Conference championship and an appearance in the 1970 Tangerine Bowl, Holtz accepted the head coaching position at N.C. State in 1972. Holtz spent four seasons leading the Wolfpack and helped the program claim an ACC championship in 1973.

#### **Team Notes**

#### For Starters

The Tribe offense returns the services of senior all-conference quarterback Jake Phillips to lead an attack that averaged 29 points and nearly 400-yards of total offense (396.2) a contest in 2007. The team hopes to continue the upward trend started last season, which saw the squad improve radically over the 2006 unit (which produced 'just' 19.0 points and 339.4 yds/contest).

The Tribe faithful have reason for continued optimism, as eight other players return with Phillips from last season's unit, including fellow senior and returning all-conference performer, wide receiver Elliott Mack (Irvington, NJ). Including Mack, the unit returns six of its top seven receivers from a year ago. Though not available for this Saturday's contest, sophomore tailback Courtland Marriner is the top rusher from a season ago (518 yards on 115 attempts) and leads a ground game that returns all but 207 yards of the 1,299 total rushing yards from 2007.

With the wealth of skill positions coming back to the fold, much of the attention will fall on the team's offensive front to provide the power behind what promises to be an electric Tribe attack. A solid, experienced foundation is in place between the tackles, as both guards (Michael Grant and CJ Muse) and the center (Luke Hiteshew) return from last season. The team will turn to youth on the bookends, as it will see talented redshirt freshman Jake Marcey and rising sophomore Keith Hill making their first and second career starts, respectively, against the Wolfpack.

#### What a Difference ...

... A year makes. Last season, the College's final two-deep of its top 44 players showed more than half (24) as either freshmen or sophomores. The defense had 12 first or second year players, while the offense also had the same amount, including a pair of freshman tailbacks and five first-year players filling the top six wide receiver positions. Defensively, only three seniors even took a snap during the entire season. By contrast, this year, the College will open with nine returning starters on both sides of the ball. Of these 18 returning starters, 14 are either juniors or seniors.

#### That Being Said ...

Coming into this weekend's action against North Carolina State, the top two tailbacks on the Tribe's current two-deep (sophomore Terrence Riggins and redshirt freshman Ryan Woolfolk) bring a combined 19 career carries into the contest (all by Riggins). With the preseason camp injuries to both last season's leading rusher (sophomore Courtland Marriner; 518 yards on 115 attempts) and the squad's most experienced back (senior DeBrian Holmes; 740 career yards on 149 attempts), the College will be forced to rely on the young talent.

At 6-1, 234-pounds, Riggins has all the potential to be a punishing back, as he possesses the strength and size that is ideal for short-yardage situations and also has a burst to finish runs. A similar rash of injuries at the position last season led him to seeing playing time as a true freshman (during the final three games of the schedule). Woolfolk brings speed and quickness to the

#### Statistical Breakdown (2007 Stats)

	W&M	NCSU
SCORING	319	249
Points per Game	29.0	20.8
FIRST DOWNS	243	220
Rushing	86	63
Passing	139	140
Penalty	18	17
RUSHING YARDAGE	1299	1071
Yards Gained	1650	1401
Yards Lost	351	330
Rushing Attempts	395	355
Average per Rush	3.3	3.0
Average per Game	118.1	89.2
Rushing Touchdowns	19	12
PASSING YARDAGE	3059	2948
Att-Comp-Int	381-217-7	502-281-23
Average per Pass	8.0	5.9
Average per Catch	14.1	10.5
Average per Game	278.1	245.7
Passing Touchdowns	21	14
TOTAL OFFENSE	4358	4019
Total Plays	776	857
Average per Play	5.6	4.7
Average per Game	396.2	334.9

#### **Tribe Quick Facts**

Location:
Founded:
Enrollment:
Colors: Green, Gold and Silver
Interim President: W. Taylor Reveley, IIII
Chancellor:
Athletics Director:
Stadium: Walter J. Zable Stadium at Cary Field
Capacity:
Surface:
NCAA Affiliation: Division I FCS
Conference: CAA Football Conference (Southern Division)
2006 Record:
Ticket Information:
Website: www.TribeAthletics.com

#### **Wolfpack Quick Facts**

Location:	Raleigh, N.C.
Founded:	1887
Enrollment:	
Colors:	Red and White
President:	Dr. James L. Oblinger
Athletics Director:	Lee Fowler
Stadium:	Wayne Day Family Field
Capacity:	
Surface:	Natural Grass
NCAA Affiliation:	Division I
Conference:	ACC (Atlantic Division)
2006 Record:	5-7 (3-5, T-Fifth)
Website:	www.gopack.com
SID:	Annabelle Myers
Office Phone:	
Email	. annabelle_myers@ncsu.edu

#### The Tribe in 2007

IIIG IIING	III 2007
Overall:	4-7 At home:
	Away:
	On grass: 1 - 2 On turf: 3 - 5
	At night: 1 - 3
	CAA Football overall:
	CAA Football home: 1 - 3
	CAA Football road: 1 - 3
By Month:	
	August: 0 - 1
	September:
	October:
	November
When scoring f	first 0 - 3
	nt scores first
	at half 3 - 1
	at half1 - 6
	alf0-0
	after 3 qtrs 3 - 1
	after 3 qtrs 0 - 6
	r 3 qtrs
	sing opponent
	ning opponent
	ning opp. (total on.)
-	TOP
	ТОР 2 - 5
With an individ	dual 100-yd rusher 1 - 0
	dual 200-yd passer 3 - 5
	t 100-yd rusher 3 - 4
	t 200-yd passer 2 - 3
	turnover ratio 3 - 3
when trailing f	turnover ratio0 - 3

#### Scouting 2008 Opponents This Week

N.C. STATE (0-1, 0-0), vs. William and Mary, 6 p.m. Last Week: L, at South Carolina, 34-0 VMI (0-0), vs. Saint Francis (Pa.), 1:30 p.m. Last Week: Open Week NORFOLK STATE (1-0), at Kentucky, 6 p.m. Last Week: W, vs. Norfolk State, 47-7 VILLANOVA (0-1, 0-0), Open Week Last Week: L, at No. 8 West Virginia, 48-21 NEW H AMPSHIRE (0-0, 0-0), at Army, 1 p.m. Last Week: Open Week DELAWARE (0-1, 0-0), Open Week Last Week: L, at Maryland, 14-7 RHODE ISLAND (1-3, 0-2), at Fordham, 6 p.m. Last Week: W, vs. Monmouth, 27-24 TOWSON (0-1, 0-0), vs. Morgan State, 6 p.m. Last Week: L, at Navy, 41-13 NORTHEASTERN (0-1, 0-0), Open Week Last Week: L, at Ball State, 48-14 JAMES MADISON (3-1, 1-0), vs. North Carolina Central, 6 p.m. Last Week: L, at Duke, 31-7 RICHMOND (1-0, 0-0), at Virginia, 3:45 p.m. Last Week: W, at No. 15 Elon, 28-10

position, and also has solid ball skills. He will likely see his first collegiate game action against the Wolfpack.

Another player likely to contribute at the position is sophomore Thomas Schonder, who saw action in 10 games last season and collected 143 yards on 35 attempts. Schonder battled minor injuries throughout the fall camp, but is expected to be available Saturday.

#### **Freshman Connection**

Last season, Riggins joined cornerback Terrell Wells and defensive tackle Michael Stover as the only true freshmen to see playing time. In 2006, the Tribe played only two first-year players, including David Caldwell. The same was true for 2005, as only a pair of true freshmen saw playing time (linebacker Michael Pigram and wide receiver D.J. McAulay). This season, the potential is there for at least a couple true freshmen to see action on opening day. The most likely candidates are cornerback/return specialist B.W. Webb and tailback Jonathan Grimes, but tight end Robbie Gumbita, wide receiver Ryan Moody and linebackers Jabrel Mines and Donte Cook are among the many others in the class who have been impressive and will push for playing time as the season progresses.

#### First Start

If the current two-deep holds for the remainder of the week, the Tribe will have as many as seven players making their first collegiate starts on Saturday evening. On the offensive side of the ball, junior tight end Rob Varno joins redshirt freshman left tackle Jake Marcey and sophomore tailback Terrence Riggins as first-time starters. Redshirt freshmen Harold Robertson (DT) and Jake Trantin (LB) will see the field for the first time as collegians, while sophomore defensive backs Ben Cottingham (CB) and Michael Alvarado (S) will each get the starting nod for the first time.

As was previously stated, Riggins received significant playing time during the final three games of the 2007 season (after injuries depleted the backfield of both its first and second-string tailbacks). While Saturday will be Varno's first start, he was the top reserve at TE a year ago and saw action in all 11 games (making 11 grabs for 115 yards). Cottingham, a walk-on to the program in 2006, worked his way into a key reserve role at cornerback last season and finished the year with a pair of interceptions against conference rival Richmond.

#### **Tough Sledding**

Last season the College faced a total of six ranked opponents in its 11-game regular season, including ending the season playing against four-straight. The brutal finish was the first time W&M squared off against four-straight ranked opponents since first joining its current league affiliation in 1993. The College played on of the most-difficult schedules, in terms of overall combined opponent's winning percentage (.604).

#### Rare

By finishing with a 2-6 mark in the CAA, W&M was saddled with a losing mark in league play for the third consecutive season. Prior to 2005, W&M hadn't posted a single sub-.500 record in league competition in the first 12 seasons as a conference member.

#### **Consistent Success**

The W&M Athletics Department showed a Graduation Success Rate (GSR) of 96% among its student-athletes who entered school on athletics scholarships in the 2000-01 athletics year in data recently released by the NCAA.

The national average among all Division I schools was 77%. W&M's average of 96% ranked seventh in the nation, with four departments tied for the top spot with an average of 98%. The Tribe's average was the top in both the CAA and among all Division I Virginia schools.

The Tribe's football program showed a 96% GSR, which puts it well above the national average for the Football Championship Series (FCS) of 65%.

#### **Top-Notch Competition**

The game with N.C. State will mark the 11th-consecutive year the College has faced an opponent from the FBS (formerly Division I-A), which is the longest current streak in the CAA. In the last 22 years, the Tribe has faced more than 25 I-A opponents, including 23 from the current BCS conferences. The last W&M win over an FBS opponent was in 1998, when the Tribe downed Temple, 45-38. Here is a quick look at W&M's last 11 qames against a FBS opponent:

2007:	at Virginia Tech, L 44-3
2006:	at Maryland, L 27-14
2005:	at Marshall, L, 36-24
2004:	at North Carolina, L, 49-38
2003:	at Western Michigan, L, 56-2
2002:	at Indiana, L, 25-17
2001:	at East Carolina, L, 38-23
2000:	at Central Florida, L, 52-7
1999:	at N.C. State, L, 38-9
1998:	at Temple, W, 45-38
1996:	at Central Florida, L, 39-33

4



#### **Leveled Playing Field**

Historically, W&M teams have rebounded well from game's against FBS opponents, as the College is 10-4 in games following contests with team's from the NCAA's bowl subdivision since 1993.

#### **Take A Closer Look**

In the Tribe's five previous games at FBS opponents, the offense averaged a respectable 20.6 points per contest. The defense has had its hands full, though, allowing an average of 42.4 points over the five games.

In three of the previous six games vs. FBS opponents, the Tribe has either been in the lead, or tied, in the third quarter with the only exceptions being against Western Michigan in 2003, Maryland in 2006 and Virginia Tech in 2007. In the first game of 2005 at Marshall, the Tribe led the Herd, 24-23, late in the third quarter and were threatening to extend the lead before a 70-yard fumble return for touchdown by Marshall. The Herd tacked on another scored on in its next possession and pulled out the 36-24 win.

In 2004, behind Payton Award winning quarterback Lang Campbell, W&M led North Carolina, 31-28, entering the fourth quarter of the season-opener, before the Tar Heels used a deep bench and powerful offensive line to outscore the Tribe, 21-7, in the fourth quarter and post a 49-38 victory.

#### **One Tough Conference**

The Colonial Athletic Association Football Conference had six teams ranked among the 2008 Sports Network Preseason Football Championship Subdivision Poll released on Aug. 19. Additionally, four of the league's teams were ranked among the nation's top 10.

Richmond, was the highest-ranked team at No. 4, while Massachusetts (No. 5), James Madison (No. 6) and Delaware (No. 9) also ranked among the top 10. New Hampshire garnered a No. 16 ranking, while Villanova was 21st.

While not ranked, Hofstra and Maine were among those teams receiving votes just outside the top 25.

Only the Missouri Valley equals the number of CAA Football teams (6) in the poll, but CAA Football's four among the Top-10 is two more than both the Valley and Big Sky can boast.

The conference also had six teams ranked in the Preseason FCS Coaches Top 25 Poll released on Aug. 21, including four teams among the top eight. Hofstra, Towson and Maine all received votes and finished just outside the top 25. Since the FCS Coaches Poll debuted prior to last season, CAA Football has had at least four squads ranked every week.

#### **Limiting the Penalties**

W&M was the CAA's least-penalized team last year with only 49 infractions for 408 yards. The Tribe ranked sixth nationally with just 4.45 penalties per game and seventh in the country with just 37.09 penalty yards per game.

#### Packing Zable Stadium

W&M established a modern-day single-season record for attendance in 2007 with 10,700 spectators per game. The mark broke the previous record that was set the previous season (10,645).

#### Tribe Picked to Finish Fifth in CAA Preseason Poll

The Tribe was picked to finish fifth in the CAA South Division in the conference's preseason poll according to a vote of the league's 12 head coaches and selected media. Massachusetts, which returns 12 starters off last year's CAA Football Championship team, was picked to capture the overall league title. Richmond edged out James Madison for the top spot in the South Division.

#### **Offensive Notes**

#### At the Helm

The College returns one of the Football Championship Series' top signal callers to the fold for the 2008 season, as senior returning all-conference quarterback Jake Phillips will be making his 23rd career start (and 29th overall appearance) on Saturday vs. North Carolina State.

Phillips started all 11 games for the College in 2007 and led a Tribe offense that averaged 29.0 points and 396.2 yards of total a contest.

The following are a few brief bullet points of some of what Phillips achieved during the 2007 season:

• Earned his first all-conference honors (as a third team selection).

• Threw for 200-yards, or more, eight times in 11 starts on the season (with seven games of 240-plus yards; three of 300-plus vards).

Jake accounted for two, or more, touchdowns in eight of the 11 games (the only game he didn't find the end zone was at Virginia Tech and at Hofstra).

• Overall his 2,801 passing yards ended the regular season as the third highest total in the CAA and was eighth nationally (among FCS programs).

• His 19 touchdown passes were third in the league and tied him for 15th nationally (FCS).

• Phillips average of 272.1 yds/gm of total offense ended the regular season third in the league and was 14th nationally (FCS).

• He established the school's single-game record for passing yards in the season's first contest, by throwing for 433 yards in the loss to Delaware.

#### **CAA FOOTBALL CONFERENCE**

2008 CAA Football Standings						
CAA	Overall	Н	A			
0-0	1-0	0-0	1-0			
0-0	0-0	0-0	0-0			
0-0	0-1	0-0	0-1			
0-0	0-1	0-0	0-1			
0-0	0-1	0-0	0-1			
0-0	0-1	0-0	0-1			
CAA	Overall	Н	A			
0-0	1-0	1-0	0-0			
0-0	1-0	1-0	0-0			
0-0	0-0	0-0	0-0			
0-0	0-1	0-0	0-1			
0-0	0-1	0-0	0-1			
0-0	0-1	0-0	0-1			
	CAA 0-0 0-0 0-0 0-0 0-0 0-0 0-0 0-0 0-0 0	CAA         Overall           0-0         1-0           0-0         0-0           0-0         0-1           0-0         0-1           0-0         0-1           0-0         0-1           0-0         0-1           0-0         0-1           0-0         0-1           0-0         0-1           0-0         1-0           0-0         1-0           0-0         0-0           0-0         0-1           0-0         0-1	CAA         Overall         H           0-0         1-0         0-0           0-0         0-0         0-0           0-0         0-1         0-0           0-0         0-1         0-0           0-0         0-1         0-0           0-0         0-1         0-0           0-0         0-1         0-0           0-0         0-1         0-0           0-0         0-1         0-0           0-0         1-0         1-0           0-0         1-0         1-0           0-0         1-0         1-0           0-0         0-1         0-0           0-0         0-1         0-0           0-0         0-1         0-0           0-0         0-1         0-0           0-0         0-1         0-0			

#### Around CAA Football This Week

Saturday, Sept. 6	Time/TV
Morgan State at Towson	6 p.m.
Richmond at Virginia	3:45 p.m./ESPNU
William & Mary at N.C. State	6 p.m.
Massachusetts at Holy Cross	1 p.m.
Rhode Island at Fordham	6 p.m.
North Carolina Central at James Madison	6 p.m.
New Hampshire at Army	1 p.m./ESPN Classic
Maine at Monmouth	1 p.m.

#### Last Week's CAA Football Results

Ball State 48, Northeastern 14 Connecticut 35, Hofstra 3 Iowa 46, Maine 3 Rhode Island 27, Monmouth 24 Maryland 14, Delaware 7 West Virginia 48, Villanova 21 Navy 41, Towson 13 Massachusetts 28, Albany 16 Duke 31, James Madison 7 Elon 10, Richmond 28

#### Last Week's CAA Football Players of the Week

Offense: Eric Ward, Richmond, QB Defense: Josh Jennings, UMass, LB; Anthony Walters, UD, CB Special Teams: Scotty McGee, JMU, KR Rookie: Louis Feinstein, Rhode Island, K



#### **National Rankings**

#### **CAA Football in the National Polls**

FCS Coaches (Sept. 1)			
Richmond (3)			
Massachusetts (4)			
Delaware (7)			
James Madison (8)			
New Hampshire (15)			
Villanova (23)			

#### Sports Network FCS Top 25 - Sept. 1 Poll

Team (First Place Votes)	Record	Last Week
1. Appalachian State (62)	0-1	1
2. North Dakota State (42)	1-0	2
3. Richmond (4)	1-0	4
4. Massachusetts	1-0	<u>4</u> <u>5</u> 8
5. Montana (1)	0-0	
<u>6. Delaware</u>	0-1	9
7. Eastern Washington	0-1	7
8. James Madison	0-1	6
9. Northern Iowa	0-1	3
10. McNeese State	0-1	10
11. Caly Poly	1-0	14
12. Southern Illinois	0-0	11
13. Wofford	1-0	13
14. Youngstown State	0-1	14
15. New Hampshire	0-0	16
<u>16. Georgia Southern</u>	0-1	17
<u>17. Elon</u>	0-1	15
18. Western Illinois	0-1	25
19. Eastern Illinois	0-1	18
20. The Citadel	1-0	23
21. South Dakota State	0-1	19
22. Central Arkansas State	0-1	19
23. Villanova	0-1	21
24. Eastern Kentucky	0-1	20
25. Harvard	0-0	24

#### FCS Coaches Top 25 - Sept. 1 Poll

Team (First Place Votes)	Record	Last Week
1. North Dakota State (13)	1-0	2
2. Appalachian State (12)	0-1	1
3. Richmond (1)	1-0	6
4. Massachusetts	1-0	5
5. Northern Iowa	0-1	4
<u>6. Montana</u>	0-0	<u>4</u> 7 8
7. Delaware (1)	0-1	8
8. James Madison	0-1	3
9. McNeese State	0-1	10
10. Eastern Washington	<u>0-</u> 1	9
<u>11. Caly Poly (1)</u>	1-0	14
12. Southern Illinois	0-0	11
13. Wofford	1-0	13
14. Youngstown State	0-1	12
15. New Hampshire	0-0	16
16. Georgia Southern	0-1	17
17. Western Illinois	0-1	22
18. Eastern Illinois	0-1	18
<u>19. Elon</u>	0-1	15
T20. Villanova	0-1	19
T20. South Dakota State	0-1	20
22. Eastern Kentucky	0-1	13
23. The Citadel	1-0	23
24. Central Arkansas	1-0	25
25. Harvard	0-0	24

Phillips average of 14.74 yds/completion was the top figure among FCS quarterbacks who have connected on 150, or more,
passes during the regular season and the sixth-highest figure among all QBs ranked in the top 100 in total passing yards.

• He reached the 1,000-yard mark in just three games, making him the quickest to the figure in school history. The previous record was four (done many times).

• Phillips ended the year with 24 total touchdowns (19 passing/five rushing) and his average of 13.09 points responsible for a contest ranked 20th nationally. For his career, he produced 50 total scores (36 passing, 14 rushing) in 28 appearances (or an average of nearly two touchdowns per appearance – 1.8, to be specific).

#### **Chart Climbing**

Phillips enters Saturday's action against NC State with a career total of 5,128 passing yards, the seventh-highest mark in school history. He is 577 yards shy of Shawn Knight's seventh-place career total of 5,705 yards (1991-94).

Phillips has amassed 36 touchdown passes for his career, which is good for a share of the seventh position on the Tribe's alltime list. His next TD connection will move him out of his current tie with former Tribe legend Buddy Lex (36, 1946-49).

In terms of total offense, his 5,570 career yards ranks him seventh in school history. He needs 839 total yards to move into the No. 6 position (past Knight's total of 6,408 yards)

He also ranks seventh on the school's all-time pass completions (383) and eighth in passing attempts (669). (See Phillips' progress on the career chart listings on page 9)

#### Mack Back for More

Speedy senior returning all-conference wide out Elliott Mack put together a sensational junior season that saw him lead the squad in receptions (46), receiving yards (849) and receiving TDs (five).

He will enter Saturday's game with a streak of two consecutive games with 100-plus receiving yards, including his careerbest 10-catch, 201-yard performance in the season finale against Richmond.

Mack received his first career all-conference honors by averaging of 77.2 yards receiving per game, a mark that ranked seventh in the league, while his average of 18.5 yards per reception was the second highest figure in the league among receivers listed in the top 10 for either receptions or receiving yards per game.

Mack went over the 100-yard receiving mark three times in 2007, with the first coming against Villanova on a three-catch, 105-yard effort. His evening against the Wildcats was highlighted by a 73-yard touchdown catch and run. He also topped the century mark against James Madison (128 yards).

With one more 100-yard performance, Mack will move his career total to five, which would place him in the top-10 all-time in school history.

#### Perspective

Prior to Mack, the last Tribe player to record back-to-back 100-yard receiving games was All-American wide receiver Dominique Thompson, who went for 118 and 185 yards in games against Hampton and Delaware in the first and second rounds of the 2004 NCAA Playoffs.

Multiple-time Tribe All-American Rich Musinski was the last Tribe player to record three-straight 100-yard receiving games, as he put up four consecutive 100-yard efforts between the sixth and ninth games of the 2002 season.

#### **Did You Know?**

Mack was selected as one of the team's four quad-captains for the 2008 season. He has been rooming with fellow quad captain, cornerback Derek Cox since arriving on campus in 2004. The same is also true for the remaining pair of captains, as Phillips has lived with senior linebacker Josh Rutter for their entire collegiate careers.

#### Streak Breaker

Junior R.J. Archer moved the team's interests ahead of his own this past spring and fall, by making the switch from wide out to quarterback. A fixture at the WR position for each of the past two seasons, Archer has accepted a move into the reserve role behind Phillips, as his versatile athleticism makes him an ideal fit should the Tribe need an emergency replacement.

While his steady play under center in both the spring and fall has earmarked him as the leading candidate for the starting quarterback duties in 2009, his string of seeing action in all 22-career games could be in jeopardy against the Wolfpack. He comes into Saturday's action with the longest active streak for receptions on the team, as he has caught at least one pass in every career appearance. He started 16 games at receiver over the past two years and has contributed 69 catches for 940 yards.

#### A Healthy Dohse

Few could have predicted that Cameron Dohse, a 6-0, 177-pound product of Centreville High (Clifton, Va.) would have much of an opportunity to make an impact coming into his redshirt freshman season a year ago, as the College appeared to be loaded at the position. But, a preseason injury to one incumbent starter, senior Joe Nicholas, and then a season ending injury to another featured receiver (D.J. McAulay) in the team's first game provided an opportunity that Dohse grabbed with both hands. While Mack McAulay are the two starting receivers entering 2008, Dohse will see significant action as the third man in the rotation.

A former walk-on, Dohse turned five touchdown receptions in 2007 which tied him for the team lead, while his total of 557 receiving yards was second and his 31 receptions ranked fourth.

He established career highs in receptions (7), receiving yards (123) and touchdowns (2) in the Tribe's win at Maine. The



performance earned him the CAA's Rookie of the Week honor.

It was the second consecutive outing that Dohse breached the 100-yard receiving mark, as he set short-lived career highs in catches (6) and receiving yards (117) at Villanova on Oct. 6, including a 24-yard touchdown grab.

Dohse ended the year averaging 18.0 yards/catch and each of his scoring grabs went for better than 20 yards (22, 24, 27, 31, 33).

#### 30 Is A Magic Number

Since taking over the program in 1980, Laycock has coached a total of seven teams that have averaged 30, or more, points per game. Five of those seven teams participated in postseason play. The average number of victories among the seven teams is 8.6. For the record, previous to Laycock's tenure on campus, the only other team in Tribe history that averaged better than 30

points per game was the 1946 squad, which produced 34.7 points a game. The following is a complete listing of all the teams in school history to average better than 30 points per game:

Rank	Team	Scoring Avg.	Final Record
1.	1993	36.8	9-3
2.	1990	35.9	10-3
3.	2004	34.7	11-3
	1946	34.7	8-2
5.	1991	31.8	5-6
6.	1998	31.5	7-4
7.	1996	30.3	10-3
8.	2001	30.2	8-4

#### **Defensive Notes**

#### **Higher Expectations in 2008**

With the return of nine starters on the defensive side, William and Mary will look to improve upon the number of points it surrendered a season ago. The '07 edition of the Tribe allowed a school-record 427 points (38.8 ppg), breaking the previous mark established 333 (30.3 ppg) during the 1982 season.

Leading W&M's group of veterans are senior captain all-conference cornerback Derek Cox and senior captain linebacker Josh Rutter. A third-team all-league selection in '07, Cox led the Tribe with three interceptions last year. Additionally, he ranked tied for sixth on the team with 51 total tackles.

After starting all 11 games and ranking seventh in the conference in tackles per game as a freshman, Rutter missed most of '06 with a knee injury he suffered in the VMI game. He returned last season to rank second on the team with 95 total tackles and led the squad with three recovered fumbles. His 8.7 tackles per game ranked 11th in the CAA.

Also expected to help anchor the College's defense is junior defensive back David Caldwell. The Montclair, N.J., native led W&M and ranked sixth in the conference with 9.7 tackles per game during the 2007 campaign. Caldwell also ranked second on the team with 5.5 tackles for a loss.

#### Follow the Leader

In addition to being one of the Tribe's top defensive players, senior all-conference cornerback Derek Cox has been a tremendous leader for the College. Prior to the start of this season, he was elected as a team captain for the second straight year, making him just the fourth player in Laycock's 29-year tenure to earn the honor twice (the last being linebacker Mohammed Youssofi in 2001-02).

#### Why to Watch Third Downs

In the Tribe's four victories last season, W&M limited its opponents to a 30.2 percent conversion percentage on third downs (16-for-53). Conversely, in the College's seven losses, opponents registered a 49.4 percent success rate on third downs (49-for-99).

#### Nearly Unbeatable When Holding the Opposition to Less Than 21 Points

During the last seven seasons, W&M has been nearly unbeatable when limiting the opposition to 21 points or less, posting a 25-1 record. The lone loss during the span came against Hofstra during the 2006 season when the Pride defeated W&M, 16-14, in Williamsburg on Sept. 30.

During the last 10 seasons, the Tribe owns a 37-2 record when holding the opposition to 21 points or less.

#### **Strong Against the Pass**

W&M's defense was effective against opposing teams' passing attacks last season, as it held six opponents to less than 200 yards through the air and surrendered a league-best 167.5 yards per game. Additionally, the Tribe limited two opponents (VMI - 22 yds) and (JMU - 89) to less than 100 yards passing. No opponent totaled more than 300 yards passing, and only Villanova was able to record more than 220 yards through the air (272).

#### Tribe Record Watch (Through 2007 Season) Passing Yards

1 4 5	ing raids	
1.	Dave Corley, Jr., 1999-02	9805
2.	Stan Yagiello, 1981-85	8249
3.	Mike Cook, 1995-98	7295
4.	Chris Hakel, 1988-91	7025
5.	Lang Campbell, 2001-2004	6494
6.	Shawn Knight, 1991-94	5705
7.	Jake Phillips, 2005-	5128
8.	Chris Garrity, 1979-81	4536
9.	Tom Rozantz, 1975-78	4019
10.	Dan Darragh, 1965-67	3361

#### **Total Offense**

1.	Dave Corley, Jr., 1999-02	10948
2.	Stan Yagiello, 1981-85	8168
3.	Mike Cook, 1995-98	7245
4.	Lang Campbell, 2001-2004	7149
5.	Chris Hakel, 1988-91	7058
6.	Shawn Knight, 1991-94	6408
7.	Jake Phillips, 2005	5570
8.	Tom Rozantz, 1975-78	5385
9.	Bill Deery, 1972-74	4589
10.	Chris Garrity, 1979-81	4320

#### **Pass Attempts**

2.         Dave Corley, Jr., 1999-02         1168           3.         Chris Garrity, 1979-81         913
3. Chris Garrity, 1979-81 913
4. Mike Cook, 1995-98 872
5. Chris Hakel, 1988-91 869
6. Lang Campbell, 2001-2004 763
7. Tom Rozantz, 1975-78 696
8. Jake Phillips, 2005- 669
9. Shawn Knight, 1991-94 580
10. Dan Darragh, 1965-67         535

#### Pass Completions

1 45	compretions	
1.	Stan Yagiello, 1981-85	737
2.	Dave Corley, Jr., 1999-02	676
3.	Mike Cook, 1995-98	540
4.	Chris Hakel, 1988-91	523
5.	Lang Campbell, 2001-2004	495
6.	Chris Garrity, 1979-81	407
7.	Jake Phillips, 2005-	383
8.	Shawn Knight, 1991-94	380
9.	Tom Rozantz, 1975-78	315
10.	Dave Murphy, 1980-83	288

#### **Touchdown Passes**

1.	Dave Corley, Jr., 1999-02	73
2.	Mike Cook, 1995-98	62
3.	Lang Campbell, 2001-2004	54
4.	Stan Yagiello, 1982-85	51
5.	Shawn Knight, 1991-94	46
6.	Chris Hakel, 1988-91	43
7.	Jake Phillips, 2005-	36
	Buddy Lex, 1946-49	36
9.	Dan Darragh, 1965-67	30
10.	Chris Garrity, 1979-81	27



#### **Receiving Yards**


neu	Receiving fatus			
1.	Rich Musinski, 2000- 03	4168		
2.	Dave Conklin, 1996-99	3269		
3.	Chris Rosier, 1997-00	2884		
2. 3. 4. 5. 6. 7. 8. 9.	Harry Mehre, 1985-88	2748		
5.	Jeff Sanders, 1981-84	2352		
6.	Corey Ludwig, 1990-93	2349		
7.	Joe Nicholas, 2004-07	2278		
8.	Terry Hammons, 1991, 1993-95	2134		
9.	Dominique Thompson, 2001-2004	2123		
10.	Mike Tomlin, 1991-94	2054		
	Elliott Mack, 2005-	1445		
Field Goals				
1.	Greg Kuehn, 2002-05	59		
2.	Steve Christie, 1986-89	57		
2. 3. 4. 5.	Brian Shallcross, 1994-97	48		
4.	Brett Sterba, 1998-00	46		
5.	Brian Morris, 1982-85	30		
1	C. 111 1 4074 70	24		

5.	Brian Morris, 1982-85	30
6.	Steve Libassi, 1976-79	26
7.	Chris Dawson, 1991-93	22
8.	Terry Regan, 1972-74	17
9.	Dan Mueller, 1988-91	14
10.	Laszio Mike-Meyer, 1980-81	13
	Brian Pate, 2007-	9

#### Halftime Adjustments

W&M's allowed an average of just 6.5 points during the third quarter of last season's games, the Tribe's best quarter defensively. In three of the College's 11 contests, W&M held the opposition scoreless during the third quarter. The Green and Gold's worst quarter defensively was the first, allowing an average of 12.5 points.





#37 Derek Cox Senior • Cornerback Winterville, N.C. J.H. Rose

### **2007 All-CAA Selection**

**Q: Where are you from?** A: Greeneville, North Carolina

### Q: What was your high school?

A: J.H. Rhodes High School

#### Q: What is your hometown known for, if anything in particular?

A: Producing tremendous baseball teams, actually.

#### Q: Who is the most famous person out of your high school?

A: The most famous person out of my high school? I'm going to go with [current North Carolina State] running back Andre Brown.

#### Q: What would you consider you best, non-athletic skill?

A; Probably singing. I'm a fairly decent singer.

#### Q: What opportunities have you ever had to sing in public, if any?

A: I am part of the gospel choir here on campus, I joined last year in the spring.

#### Q: Is it a good stress relief for you?

A: I always feel uplifted and cheerful, joyful after singing. It's a nice experience. We usually perform at local churches and on different campuses when they have events with other gospel choirs.

#### Q: How does it feel to be playing your first career game in your home state?

A: This weekend has been circled on my calendar for a long time; since I first found out I'd be at playing NC State, years ago. Raleigh is only an hour and a half away from home and I have a good amount of people coming to the game.

# Q: You're one of only four players in Head Coach Jimmye Laycock's 29-year tenure on campus to have ever been elected team captain two times. How do you feel about that particular honor?

A: It is something I haven't fully taken in how special it is, just yet. I realize it is a tough feat to accomplish, but its nothing that I've really sat down and actually thought about. Serving as captain, I put a lot of weight on my shoulders as far as the taking responsibility for the team. So, maybe when we begin to be successful, I'll look back and say 'alright, you know, that was a great acheievement'.

# Q: Speaking of the captains, all four of you stayed on campus this summer, leading a large contingent of Tribe players who dedicated themselves to the off-season conditioning program. Maybe speak a little bit about how much you've personally invested in this season.

A: Well, I guess my investment started in winter conditioning really. I mean...its been building up since I stepped foot on campus here. This is definitely a year to look forward to as everyone wants to see success in their senior seasons. I spent my whole summer down here, didn't miss a single workout; I didn't miss a single practice in spring ball. I didn't miss a single conditioning or lifting session in winter conditioning. So the year 2008 fully has been devoted to Tribe football, developing the team and myself individually.

# Q: When you look back on the 2008 season, what will have to have happened for you to call the season a success?

A: Honestly, I'm going to have to say our record will be telling our success. And for us to show some improvement - it's going to have to be a winning season. The past three years, as we know, haven't been up to the school's standards. For me to consider us successful I want us to have a winning season and achieve our goal of a conference championship and, ultimately, a national championship. With that said, that's what we're all working towards. If we don't, you know for myself, look at it from the perspective that if we can reach those heights this season, maybe it will come the next year, or the year after. I would look back and feel I was successful. Because there are some young guys that I've been able to have some influence over already. The stuff that I do now, who knows how it's going to impact Tribe football in years to come.

Q: Speaking of leaving behind a legacy, you've experienced first hand this summer the Tribe football legacy probably more than any other single group of players have in many, many years with the opening of the Laycock Center. You and your teammates were conducting tours of the building and we able to interact with many of the over 500 alumni who came back for all the events. Talk about how you were influenced by our alumni this summer and them speaking about the history and tradition of the program.

A: The experience is something that you couldn't explain to anyone. You'd have to experience it first hand to fully grasp what you're really a part of when you play for William and Mary. At times, when you're here as a player, its easy to get caught up in your own individual self. But when you experience your place in a broader perspective and realize how many guys came through this program and how many of them still keep up with this program. You know, what they did to put this program in the position that it is today, and that experience is something that I'm glad to have gotten the opportunity to experience first-hand. When I'm here I shouldn't take [the opportunity to play at W&M] for granted.

# Q: Maybe even more specifically you've heard a lot from the alumni who have expectations for you, correct?

A: Yes. Many told me point blank how they felt about us as a team recently. I got drilled with that the whole time I was here for the players reunion, I took a beating verbally.

#### Q: Could you see it as a motivation?

A: Right, that's all they were trying to do, I didn't take it as them trying to put me down. That's what they expect out of Tribe football and you know, that's tradition obviously. They're just telling me that so its relayed to my teammates. This is how it is, this is how it was, this is how it going to be.

# Q: And that is only further enforced everyday when you walk into the new Jimmy Laycock Football Center and know that all the resources that made it a possibility came from interested alumni and fans of the program.

A: I think the entire current team knows we are a part of something special. A lot of places don't have that same long tradition as William and Mary. I mean, football has been going on here for a long, long time, and the support we have here is world class.

#### Q: What do you see yourself doing as you move forward after football. The connections you make on the football field and through being a part of this program, how do you think they've helped you set up for the rest of your life as you're thinking about your life after football?


A; If you take advantage of the many opportunities a place like William and Mary offers, you can create so many advantages for yourself, as far as networking with the former players. There are many guys that are now successful in fields and occupations all over. The alumni are willing to lend a hand and reach out and if you need that help, you're part of a brotherhood when you play Tribe football.

**Q:** One last football related question, every senior class since 1996 has left with a conference championship ring. How do you feel about continuing that legacy? A: I would say the pressures on my class. It's time for us to deliver and continue the tradition. That's what Tribe football is all about. Tradition is heavily emphasized.

#### **Q: What is one thing about you that someone might not know?** A: A lot of people don't know that I have a fraternal twin sister, Shannon.



# Head Coach Jimmye Laycock



## William and Mary Head Coach Jimmye Laycock

29th Season Career Record: 182-134-2 (.575)

Comments From Monday's CAA Football Coaches Conference Call:

# Q: How have your preparations come along for the challenges a team like NC State can present?

A: We're preparing for a very fast, physical football team. I know [NC State Head] Coach [Tom] O'Brien and I know how he will have his team very, very well prepared, I don't have any question. I know they played very well defensively [against Clemson] from what it sounded like and maybe they just ran out of gas, or whatever, late. But just playing teams like we have in the past in the ACC, we understand how big they are and how much faster they are and the depth factor that they have. Again, we're trying to take care of ourselves

and get ourselves better and improve as a football team and we'll see where we are by Saturday night.

#### Q: Give an assessment of camp.

A: We're about where we were last week injury wise and physically right now. We've worked hard to get better, I don't know how much we've improved but I think we have improved defensively. We're still trying to find what we can do best offensively with the tailbacks [sophomore Courtland Marriner and senior DeBrian Holmes] out and, defensively, we're playing hard ... I'll give us that; we're playing hard. We probably still made some mistakes the other night in the scrimmage and offensively we had some things that stopped ourselves but I think we're working to improve. The attitude is good, the work ethic is good and we have just got to continue to work on the execution.

# Q: With North Carolina State's starting quarterback, Russell Wilson, going down last week with and injury, who are you preparing to play against?

A: Well, again, I don't know who's going to be playing quarterback for them and really we don't know that much about their personnel in the first place, not having played them in so long. So really what we do in our opening game is try to take care of ourselves, try to be sound about what we are doing, try to cover as many possibilities as we can as to what might happen or what could happen. But really, then put in some contingencies and be ready to adjust as the game goes on. You don't want to put all your eggs in one basket so far as one area of preparation and then have something change for you right away as soon as you start the game. So basically we're taking care of ourselves, trying to get ourselves better and then get in there and play hard.

#### Q: Were you happy with the way the offense played in final fall scrimmage?

A: Well, we're slowly coming along and getting better offensively, but I think we're really concerned not having Courtland Mariner in there at tailback. It also doesn't look like we're going to have DeBrian Holmes in there either, so there are a lot of other guys that are going to have to step up. I thought we improved over our previous scrimmage offensively, but still I thought we still made way too many mistakes.

#### Q: Who will be starting at running back?

A: Right now it will be [sophomore] Terrence Riggins.

#### Q: Can you give an update on the possible availability of junior safety Robert Livingston and Mariner?

A: I don't know. They're out with knee injuries and could be awhile, I would assume. I don't like to get into particulars about injuries because I don't know enough about either right now and I can't predict the future.

# Q: Essentially, as most of the league opened up this past weekend, you are going to have two bye weeks in 2008. Is this a bonus for your team?

A: I don't know. You look at an open date you say we opened up later but it's not like we started practice the same time everyone else did and then all of a sudden had an open date, that's not the case. We started practicing later, so really we're right on schedule for the opening this weekend as anybody would have that opened last weekend. So we do have the open date after our third game. I've had them at all kinds of different times throughout the year and you adjust and make due with the schedule the best way you can, what you feel like is right for the football team at that time. We haven't really had the luxury of being able to plan way ahead as to when we want to have an open date and when we don't. This type of thing just falls to the mercy of the conference schedule and with their opportunity to schedule outside opponents.

#### Q: Who's starting in Livingston's spot at safety?

A: [Sophomore] Mike Alvarado will get the start.

#### Q: Planning to start any freshmen?

A: No, we're not planning on starting any, we'll probably travel with, roughly three or four. Whether any of them play right now is up in the air.

#### The Laycock File

1

Hometown: Hamilton, Va. Alma Mater: William and Mary (1970) Graduate Degree: Clemson (1972)

#### Winningest Active NCAA FCS Coaches

(By Victories )

Bob Ford (Albany, 40)	225
Joe Taylor (Hampton, 26)	198
Al Bagnoli (Penn, 27)	194
Jerry Moore (Appalachian State, 27)	194
Walt Hameline (Wagner, 28)	186
Jimmye Laycock (W&M, 29)	182
Andy Talley (Villanova, 29)	182
Pete Richardson (Southern, 21)	163
Mike Ayers (Wofford, 24)	144
K.C. Keeler (Delaware, 16)	140
	Joe Taylor (Hampton, 26) Al Bagnoli (Penn, 27) Jerry Moore (Appalachian State, 27) Walt Hameline (Wagner, 28) Jimmye Laycock (W&M, 29) Andy Talley (Villanova, 29) Pete Richardson (Southern, 21) Mike Ayers (Wofford, 24)

#### **Division I Coaches Most Years at Current Schools**

Joe Paterno (Penn State, 1966-2007)	42
Poh Ford (Albany 1072 2007)	25

- 2. Bob Ford (Albany, 1973-2007) 35
- 3. Bobby Bowden (Florida State, 1976-2007)
   32

   4. Jimmye Laycock (W&M, 1980-2007)
   28

#### **Career CAA Football Coaching Victories**

1.	Bill Bowes (UNH, 1972-98)	97
2.	Andy Talley* (VU, 1985- )	93
3.	"Tubby" Raymond (UD, 1966-01)	89
4.	Jimmye Laycock* (W&M, 1993- )	71
5.	Jim Reid (UMass, 1986-91, UR, 95-03)	61

#### Lavcock in the NCAA Plavoffs

	Layoook in the North Flayeric						
Year	Round	Opponent, Result					
1986	First Round	Delaware, 17-51 (L)					
<u>1989</u>	First Round	Furman, 10-24 (L)					
1990	First Round	Massachusetts, 38-0 (W)					
	Quarterfinals	Central Florida, 38-52 (L)					
<u>1993</u>	First Round	McNeese State, 28-34 (L)					
1996	First Round	Jackson State, 45-6 (W)					
	Quarterfinals	Northern Iowa, 35-38 (L)					
2001	First Round	Appalachian State, 27-40 (L)					
2004	First Round	Hampton, 42-35 (W)					
	Quarterfinals	Delaware, 44-38, 2 OT (W)					
	Semifinals	James Madison, 34-48 (L)					

#### Laycock vs. CAA Football

Team	W	L	T	
Delaware	11	17	0	
Hofstra	2	3	0	
James Madison	12	16	0	
Maine	6	2	0	
Massachusetts	4	7	0	
New Hampshire	9	2	0	
Northeastern	10	2	0	
Rhode Island	9	2	0	
Richmond	19	9	0	
Towson	5	0	0	
Villanova	9	8	1	

# Tribe Football Rosters

Number         PDS         ELG         PH         PM         PHOLE LOWN (PHOLPPES SchOol)           67         Kjek Allison         0.L         R-5c.         6.7         20         Burke, Va. (Lake Braddock)           67         Kjek Allison         0.L         R-5c.         6.7         218         Early-ville, Va. (Molecular)           67         Kjek Allison         0.L         R-5c.         6.7         218         Early-ville, VA. (Allise Braddock)           68         Terreen Convers         W.R         Fr.         6.71         181         Abingdon, VA. (Allise)         Abingdon, VA. (Baingdon)           71         Mike Callahan         Q.B         R-5c.         5.711         70         Mountuile, P., (Lemopfeel)           81         Terreen Convers         W.R         R-5c.         5.711         70         Mountuile, P., (Lemopfeel)           23         Derek Corsen         W.R         R-5c.         5.97         163         Abingdon, VA. (Rohert, Like)           24         Berch Corsen         W.R         R-f.         5.11         180         Stephens City, Va. (Sheando)           25         Derek Corsen         W.R         R-f.         5.11         205         Stephens City, Va. (Sheando) <td< th=""><th></th><th></th><th>5.05</th><th>51.6</th><th></th><th></th><th></th></td<>			5.05	51.6			
67         Kyke Allicon         01         R - So.         6 '2'         300         Burke, Va. Liake Braditsky           57         Michael Mavarado         R - So.         6 '2'         218         Earhrstwille, Va. (Albersburg)           16         R.J. Archer         0.8         R - Ir.         6 '1'         181         Abingdon, Va. (Abingdon)           16         B.J. Archer         0.8         R - So.         5 '11'         213         Montait, RJ. (Lawenceville School)           7         Mike Caluban         0.8         R - So.         5 '11'         214         Montait, RJ. (Lawenceville School)           7         Mike Caluban         0.8         R - So.         5 '11'         214         Montait, RJ. (Lawenceville School)           7         Mike Caluban         0.8         R - So.         6 '1'         180         Montait, RJ. (Lawenceville School)           30         Berek Cox         C B         R - So.         6 '1'         180         Michael Arando)         School         32         Derek Cox         C B         R - So.         6 '0'         172         Clifton, Va. (Curreville)         30         Montait, R. Va. (Sherando)           31         berek Cox         C B         R - So.         5 '11''         212	NO.	NAME Shaldan Alayandar	POS.	ELG.	HT.	WT.	HOMETOWN (HIGH/PREP SCHOOL)
26         Michael Alvarado         S         R-So.         6*0*         194         Gaithersburg, Md. (Gaithersburg)           15         R.J.A.Cher         QB         R.J.K.         C*1*         181         Abingdon, Ya. (Abingdon)           5         Jperid Galdwell         S         Ir.         S'11*         191         Monttolier, R.J. (Benomical Construction)           6         David Color         RS/L         S'11*         194         Monttolier, R.J. (Benomical Color)           7         Milke Galahan         QB         R-So.         S'11*         194         Monttolier, R.J. (Benomical Color)           80         Ferreen Convers         WR         R-So.         S'11*         104         Mintrolier, M.J. (Lancarter Color)           21         Derek Cosen         WR         F.r.         G'2*         180         Stephens City, Va. (Sherando)           22         Derek Cosen         WR         R-f.         G'10*         170         Clifon, Va. (Centreville)           31         Cameron Dobse         WR         R-f.         S'10*         170         Springfield, Va. (Nobert E. Lee)           40         Nicko Bowey         WR         F.r.         S'10*         205         Pelany Beach, F.a. (Abingta Abingta Abingta Abingta Abingta Abi	-						
16         B.J. Archer         08         P.Jr.         218         Earlysville, Va. (Albengade)           5         Tyder Salley         WR         Fr.         6'1"         131         Abingdon, Va. (Abingdon)           7         Mike Callahan         08         R. 50.         5'11"         120         Monttalir, NJ. (Lawrenceville School)           7         Mike Callahan         08         R. 50.         5'11"         124         Monttalir, NJ. (Lawrenceville School)           3         Date Cook         RB/LB         Fr.         5'11"         124         Monttalir, NJ. (Lawrenceville School)           3         Date Cook         RB/LB         Fr.         5'11"         124         Monttalir, NJ. (Lawrenceville School)           3         Date Cook         RB         R. 5         6'1"         180         Stapper School)         Miterville, NJ. (Lawrenceville School)           4         Bit Cohos         WR         Fr.         5'10"         100         Lamcaster Catholic)           3         Kelly Ftz Gerald         WR         Fr.         5'10"         205         Penington, NJ. (Penington, School)           3         Montal Francia         B R.         Fr.         5'10"         205         Penington, NJ. (Penington, Schoo)	-						
5         Type Failey         WR         Fr.         6'1'         181         Abingdon, Va. (Abingdon)           7         Mike Callahan         0B         Fr.         6'1''         190         Mountrille, Pa. (Hempfield)           80         Terreon Convers         WR         PS.0.         5'1''         170         Norfolk, Va. (Booker, TWashington)           15         Darte Colo         RB/LB         Fr.         5'1''         200         Fredericksburg, Va. (Solerand)           21         Derek Cox         G         R         5'.         1''         860         Winterville, NC. (J.H. Rose)           22         Derek Cox         G         R         5'.         1''         860         Winterville, NC. (J.H. Rose)           23         Derek Cox         G         R         5'.         6'0''         127         Virgin Sach, Ya. (Scienter)           24         Derek Cox         G         R         5'10''         180         Lancaster, P. (Lancaster Catholic)           25         Nickobas Owigolaero         Diary Bach, Ya. (Minter)         5'10'''         205         Perinigton, N.L. (Perinigton School)           26         Alex Cottleb         TE         F.         5'10'''         205         Paintya, N.L. (Aurenrc							
6         Dirk         511*         213         Montclair, NJ, (Lamyrenceville School)           7         Mike Callahan         OB         R-So.         511*         190         Montclair, NJ, (Lamyrenceville School)           35         Dante Cook         R8/LB         Fr.         511*         174         Norfolk, Va, (Safford)           35         Dante Cook         R8/LB         Fr.         511*         124         Norfolk, Va, (Safford)           36         Benc Cottingham         CB         R-So.         6'9*         163         Ablingdon, Md, (Edgewood)           37         Derek Cox         CB         R-Sr.         6'0*         177         Cifton, VA, (Centreville)           38         Nick Downey         WR         R-So.         6'0*         177         Cifton, VA, (Centreville)           36         Nick Downey         WR         R-So.         5'10*         100         Lancaster Catholic)           36         Nick Downey         WR         R-So.         5'11*         205         Pennington, NJ, (Pennington School)           37         Kelly FitzGerald         WR         Fr.         5'10*         206         Palarya, NJ, (Palu VI)           36         Alex Cottleb         F.         F. </td <td>_</td> <td></td> <td></td> <td></td> <td></td> <td></td> <td></td>	_						
7         Mike Callahan         QB         R-So.         S' 11"         190         Mountville, Pa. (Hempfield)           25         Dante Cook         RB/LB         Fr.         S' 11"         200         Fredericksburg, Va. (Stafford)           24         Ber Cottingham         CB         R-So.         S' 9"         163         Abingdon, Md. (Edgewood)           25         Derek Coxe         CB         R-So.         6' 1"         186         Winterville, NC. (J.H. Rose)           20         Derek Coxe         CB         R-So.         6' 0"         122         Virgina Beach, Va. (Kellam)           21         Derek Coxeen         WR         R-Fr.         5' 10"         180         Lancaster, Pt. (Lancaster Catholic)           21         Even Krancks         LB         R-So.         6' 0"         122         Weindon, N.J. (Roter Catholic)           21         Evan Francks         LB         R-So.         5' 11"         212         Mediord, N.J. (Shavree)           23         Jonathan Grimes         RB         Fr.         S' 10"         206         Painyra, N.J. (Paul VI)           24         Jonathan Grimes         RB         Fr.         S' 10"         206         Painyra, N.J. (Paul VI)           25					-		
Bit Terron Corpers         WR         R-So.         S111"         174         Morfolk, Xu, Bookert, Washington)           35         Dante Cook         RB/LB         Fr.         S111"         200         Fredericksburg, Yu, (Stafford)           36         Derek Cox         GB         R-So.         S111"         200         Fredericksburg, Yu, (Stafford)           37         Derek Cox         GB         R-Sr.         S11"         180         Minterville, N.C. (H.H. Rese)           37         Derek Cox         GB         R-Sr.         S10"         180         Lancaster, R.V. (Relam)           38         Ickelophy FtrzGerald         WR         R-So.         G"0"         177         Clifton, Vu, (Centreville)           38         Ickelophy FtrzGerald         WR         Fr.         S10"         170         Springfield, Vu, (Robert E. Lee)           40         Ornaf Francis         D B         Fr.         S11"         212         Deretra Back, Fa. (American Heritage School)           7         Michael Grant         OL         R-Sr.         S10"         200         Paratyra, N.J. (Paul VI)           40         Jonathan Grines         RB         Fr.         S10"         206         Fratingacady, Vu (Rinces Anne) <t< td=""><td>-</td><td></td><td></td><td></td><td></td><td></td><td></td></t<>	-						
35         Date Cook         RB/LB         Fr.         5'1'         200         Frederickburg Va. (Stafford)           24         Ben Cotingham         CB         R-Sc.         6'1''         186         Winterville, N.C. (J.H. Rose)           27         Derek Cosen         WR         Fr.         6'2''         180         Stephens City, Va. (Sherando)           28         Nicholas Dewispelaere         B         R-So.         6'0''         177         Clifkon, Va. (Centreuille)           28         Nickobarowey         WR         R-Fr.         5'10''         170         Date Lancaster, P.R. (Lancaster Catholic)           28         Alex Sortlieb         Fr.         5'11''         212         Medford, N.J. (Penington School)           29         Evan Francis         DB         Fr.         5'11''         212         Medford, N.J. (Mount Pleasant)           20         Mack Sortlieb         TE         Fr.         5'10''         206         Paimyra, N.J. (Paul VI)           30         Anabhan Grimes         RB         Fr.         5'10''         206         Paimyra, N.J. (Paul VI)           31         Onathan Grimes         RB         Fr.         5'10'''         206         Paimyra, N.J. (Paul VI)           32							
24         Ben Cottingham         CB         R-So.         S'P'         163         Abinqdon, Md. (Edgewood)           37         Derek Coxen         CB         R-Sr.         6'1"         186         Witerville, NC. (J.H. Rose)           24         Berek Crosen         WR         F.R.         6'2"         180         Stephens City, Va. (Sherando)           54         Nicholas Dewispelaere         LB         R-So.         6'0"         232         Virginia Beach, Va. (Kellam)           36         Nick Downey         WR         R-So.         6'0"         170         Springfied, Va. (Robert E. Lee)           36         Nick Downey         WR         F.r.         5'11"         205         Pennington, NJ. (Pennington School)           21         Evan Francks         LB         R-So.         5'11"         206         Palmay, NJ. (Paurica)         Nichael Grant         0.1         R-Sr.         6'3"         206         Palmay, NJ. (Paurica)         Nichael Grant         0.1         R-Sr.         5'10"         206         Palmay, NJ. (Notro Dame)         3.         Janathan Grines         RB         Fr.         6'1"         204         Palmay, NJ. (Notro Dame)         3.         Janathy Mount Plessant, Pa. (Mount Plessant)         So         So Lethert         D							
37         Derek Cox         CB         R-Sr.         61"         186         Winterville, N.C., Li, H. Bose)           22         Derek Crosen         WR         Fr.         62"         180         Stephens City, Va., (Sherando)           34         Nicholas Dewispelaere         WR         R-Fr.         510"         177         Clifton, Va., (Centreville)           36         Nick Downey         WR         R-Fr.         510"         170         Springfield, Va., (Rohert E. Lee)           46         Omar Francis         DB         Fr.         511"         212         Medford, N.J., (Shnwnee)           36         Alex Gottlieb         TE         Fr.         63"         230         Derary Seach, Fla., (American Heraleg School)           37         Michael Grant         OL         R. 5.6         63"         240         Merrina N.J., (Paul VI)           36         Robbig Cumbita         OL         Fr.         510"         226         Germantown, M.d. (Northwest)           315         C.J. Herbert         DL         R. 5.6         63"         222         Hanaver, Pa., (Mount Pleasant, Pa. (MountPleasant, Pa. (MountPleasant, Pa. (Mount Pleasant, Pa.							
22         Derek Grosen         WR         Fr.         6 (27)         180         Stephens Gty, Va, (Sherando)           54         Nicholas Dewispelaere         LB         R-56,         6 (27)         221         Virginia Bach, Va, (Kellam)           64         Nick Downey         WR         R-56,         6 (27)         Clifton, Va, (Kentrelle)           36         Nick Downey         WR         Fr.         5 (10)         180         Lancaster, Fa, (Lancaster Carbington, NJ, (Pennington, School)           36         Nick Downey         WR         Fr.         5 (17)         205         Pennington, NJ, (Pennington, School)           36         Alex Gottlieb         LB         R-50,         5 (27)         260         Pelmyary, NJ, (Pault)           36         Janathan Grimes         RB         Fr.         5 (10''')         206         Palmyary, NJ, (Pault)         Palmaton, MJ, (Nourt Peasant)           37         C.J. Herbert         DL         R-1, G (3'')         226         Hanover, Pa, (Delone Cathol)           38         Catherbert         DL         R-5, G (3'')         252         Hanover, Pa, (Delone Cathol)           39         Scatch Hill         OL         R-5, G (3'')         252         Hanover, Pa, (Delone Catholo)			CB		6′1″		
S4         Nicholas Dewispelaere         LB         R-So.         6'0"         232         Virginia Beach, Va. (Kellam)           81         Cameron Dohse         WR         R-So.         6'0"         177         Clifton, Va. (Centreville)           81         Cameron Dohse         WR         R+r.         5'10"         180         Lancaster, Pa. (Lancaster Catholic)           81         Cameron Dohse         Fr.         5'10"         170         Springfield, Va. (Robert E. Lee)           94         Obart Anticos         LB         Fr.         5'11"         212         Medford, N.J. (Shawnee)           86         Alex Gottlieb         TE         Fr.         6'3"         296         Wrightskown, N.J. (Noter Dame)           94         Jonathan Grimes         RB         Fr.         5'10"         206         Wrightskown, N.J. (Noter Dame)           95         C.J. Herbert         DL         R-So.         6'2"         192         Virginia Beach, Va. (Noter Stason)           95         C.J. Herbert         DL         R-So.         6'1"         315         Hamilton Square, N.J. (Lawrenceville School)           95         C.J. Herbert         DL         R-So.         6'1"         319         Bottitherse         Note School							
81         Cameron Dohse         WR         R-So.         6'0"         177         Cliffon, Ya. (Centreuille)           36         Nick Downey         WR         R-Fr.         5'10"         170         Springfield, Va. (Robert E. Lee)           36         Nick Downey         WR         Fr.         5'10"         170         Springfield, Va. (Robert E. Lee)           46         Omar Francis         DB         Fr.         5'10"         205         Pennington, NJ. (Pennington School)           37         Usantanckin         DB         F.S.         5'10"         206         Paimyar, NJ. (Paulit)           36         Alex Gottlieb         TE         Fr.         5'10"         206         Paimyar, NJ. (Paulit)           40         Robie Gumbita         OL         Fr.         6'10"         206         Paimyar, NJ. (Paulit)           50         C.J. Herbert         DL         R.fr.         5'10"         206         Paimyar, NJ. (Paulit)           51         Ghase Hill         WR         R-So.         6'2"         192         Virginia Beach, Va. (Princess Anne)           52         Handwer, Pa. (Obinco Catholic)         Statholic         Statholic         Statholic         Statholic         Statholic         Statholic	54	Nicholas Dewispelaere	LB	R-So.			
37         Kelly FitzGerald         WR         Fr.         5'10"         170         Springfield, Va. (Robert F. Le)           46         Omar Francis         DB         Fr.         S'11"         205         Pennington, N.J. (Pennington School)           21         Evan Francks         LB         R-So.         S'11"         212         Medford, N.J. (Shawnee)           86         Alex Gottlieb         TE         Fr.         6'3"         230         Delray Beach, Fla. (American Heritage School)           91         Michael Grant         OL         R-Sr.         S'10"         206         Palmyra, N.J. (Paul VI)           06         Robbie Gumbita         OL         R-Sr.         S'10"         206         Palmyra, N.J. (Paul VI)           07         C.J. Herbert         DL         R-Jr.         6'3"         252         Hanover, Pa. (Delone Catholic)           08         Gethill         WR         R-So.         6'3"         252         Hanover, Pa. (Delone Catholic)           03         Luke Hiteshew         OL         R-Sr.         6'1"         304         Baltimore, Md. (Mount St. Desephi)           1         Jimmy Hobson         F8         R-So.         5'11"         226         Cincinnat, Uhi (Cs. Kavier)      1	81		WR				Clifton, Va. (Centreville)
46         Omar Francis         DB         Fr.         5'11"         205         Pennington, N.J. (Pennington School)           21         Evan Francks         LB         R-So.         S'11"         212         Medford, N.J. (Shawnee)           21         Evan Francks         LB         R-So.         S'11"         212         Medford, N.J. (Shawnee)           21         Evan Francks         LB         Fr.         6'3"         230         Delray Beach, Fa., (American Heritage School)           29         Michael Grant         OL         Fr.         6'4"         285         Mount Pleasant, Pa. (Mount Pleasant)           20         Robbie Gumbita         OL         Fr.         6'4"         285         Mount Pleasant, Pa. (Mount Pleasant)           21         Chae Hill         WR         R-So.         6'4"         315         Hamitton Square, N.J. (Lawrenceville School)           23         Gareth Hissong         OL         R-So.         6'1"         292         Hamover, Pa. (Delone Cather)           21         Luke Hitteshew         OL         R-Sr.         6'1"         190         Elacksburg, Va. (BackSburg)           23         Luke Hitteshew         OL         R-Sr.         6'1"         190         Elacksburg, Va. (BackSburg) <td>36</td> <td>Nick Downey</td> <td>WR</td> <td>R-Fr.</td> <td>5′ 10″</td> <td>180</td> <td>Lancaster, Pa. (Lancaster Catholic)</td>	36	Nick Downey	WR	R-Fr.	5′ 10″	180	Lancaster, Pa. (Lancaster Catholic)
21         Evan Francks         LB         P-50.         5'11"         212         Medford, N.J. (Shawnee)           86         Alex Gottlieb         TE         Fr.         6'3"         230         Delray Beach, Fla. (American Heritage School)           96         Michael Grant         OL         R-5r.         5'10"         206         Palmyra, N.J. (Paul VI)           97         Michael Grant         OL         Fr.         6'4"         285         Mount Pleasant, Pa. (Mourt Pleasant)           96         Robbie Gumbita         OL         Fr.         6'4"         285         Mount Pleasant, Pa. (Mourt Pleasant)           97         CJ. Herbert         DL         R-Jr.         6'3"         252         Hanver, Pa. (Delone Catholic)           98         Gareth Hissong         OL         R-So.         6'1"         304         Baltimore, Md. (Mount St. Joseph)           93         Jimmy Hobson         FB         R-So.         5'1"         226         Ginomat, Ohio (St. Xavier)           98         Debrian Holmes         RB         R-Sr.         6'1"         190         Backoburg, M. (Backburg, M. (Backburg)           91         Marcus Hyde         DE         R-Fr.         6'3"         230         Waranssaya, Mackobourg)	37	Kelly FitzGerald	WR	Fr.	5′10″	170	Springfield, Va. (Robert E. Lee)
86         Alex Gottlieb         TE         Fr.         6'3"         230         Delray Beach, Fla. (American Heritage School)           79         Michael Grant         OL         R-Sr.         6'5"         296         Wrightstown, N.J. (Notre Dame)           10         Jonathan Grines         RB         Fr.         5'10'         206         Palmyra, N.J. (Paul VI)           00         Robbie Gumbita         OL         Fr.         6'4"         285         Mount Pleasant, Pa. (Mount Pleasant)           15         Chase Hill         WR         R-So.         6'2"         192         Wrightstown, M.G. (Northwest)           15         Chase Hill         WR         R-So.         6'3"         252         Hanover, Pa. (Delone Catholic)           23         Luke Hiteshew         OL         R-So.         6'1"         304         Baltimore, Md. (Mount St. Joseph)           41         Jinnathan Holmes         RB         R-Sr.         6'1"         190         Lynchburg, Va. (Defore Catholic)           22         David Houff         S         R-Sr.         6'1"         190         Eynchburg, Va. (Blacksburg)           24         Havid Holmes         R         R-Sr.         6'1"         190         Eynchburghy Va. (Blacksburg)	46	Omar Francis	DB	Fr.	5′11″	205	Pennington, N.J. (Pennington School)
79         Michael Grant         0L         R-Sr.         6*5"         296         Wrightstown, NJ. (Notre Dame)           34         Jonathan Grimes         RB         Fr.         5*10"         206         Palmyra, NJ. (Paul VI)           35         C.J. Herbert         DL         R-Jr.         6*3"         264         Germantown, Md. (Notrte Dame)           35         Chase Hill         WR         R-So.         6*2"         192         Virginia Beach, Va. (Princess Anne)           36         Gareth Hisiong         OL         R-So.         6*4"         315         Hamilton Square, NJ. (Lawrenceille School)           36         Jimmy Hobson         FB         R-So.         5*11"         226         Cincinnati, Ohio (St. Xavier)           36         Debrian Holmes         RB         R-Sr.         5*9"         198         Fort Eustis, Va. (Woodside)           37         Marcus Hyde         DE         R-Fr.         6*3"         220         Maransas, Va. (Blacksburg)           37         Marcus Hyde         DE         R-Fr.         6*3"         230         Waran Spring, Va. (Batk County)           37         Orbi Jessee         TE         R-Fr.         6*3"         230         Viriginia Beach, Va. (Chiostopher S)      <	21	Evan Francks	LB	R-So.		212	
24         Jonathan Grimes         RB         Fr.         5'10"         206         Palmyra, NJ. (Paul VI)           60         Robbie Gumbita         0.L         Fr.         6'4"         285         Mount Pleasant, Pa. (Mount Pleasant)           51         C.J. Herbert         DL         R.J.         6'3"         264         Germantown, Md. (Northwest)           15         Chase Hill         WR         R-So.         6'2"         192         Virginia Beach, Va. (Princess Anne)           16         Keith Hill         0.L         R-So.         6'3"         252         Hanover, Pa. (Delone Catholic)           17         Keith Hill         0.L         R-So.         6'3"         226         Cincinnati, Ohio (St. Xavier)           18         Bebran Holmes         RB         R-Sr.         6'1"         304         Baltimore, Md. (Mount St. Joseph)           14         Will Honbarrier         0.B         R-Fr.         6'2"         190         Lynchburg, Va. (Blacsburg)           12         David Houff         S         R-Sr.         6'1"         190         Richmond, Va. (St. Onrisophers)           13         Marcus Hyde         DE         F.Fr.         6'3"         230         Warm Springs, Va. (Bath County)	86	Alex Gottlieb	TE	Fr.		230	Delray Beach, Fla. (American Heritage School)
60         Robbie Gumbita         OL         Fr.         6'4"         285         Mount Pleasant, Pa. (Mount Pleasant)           95         C.J. Herbert         DL         R-Jr.         6'3"         264         Germantown, Md. (Northwest)           15         Chase Hill         WR         R-So.         6'2"         192         Virginia Beach, Va. (Princess Anne)           18         Gareth Hissong         OL         R-So.         6'3"         252         Hanover, Pa. (Delone Catholic)           18         Gareth Hissong         OL         R-So.         6'1"         304         Baltimore, Md. (Mount St. Joseph)           18         DeBrian Holmes         RB         R-So.         5'1"         226         Cincinnati, Ohio (St. Xavier)           18         DeBrian Holmes         RB         R-Sr.         6'1"         190         Blackoburg, Va. (Blackoburg)           21         Marcus Hyde         DE         R-Fr.         6'3"         230         Warm Springs, Va. (Blackoburg)           22         Marcus Hyde         DE         R-         6'3"         230         Warm Springs, Va. (Blackoburg)           24         Fred Johnson         DE         Fr.         6'3"         230         Warm Springs, Va. (Blackoburg) <tr< td=""><td>79</td><td>Michael Grant</td><td>0L</td><td>R-Sr.</td><td></td><td>296</td><td>Wrightstown, N.J. (Notre Dame)</td></tr<>	79	Michael Grant	0L	R-Sr.		296	Wrightstown, N.J. (Notre Dame)
95         C.J. Herbert         DL         R-Jr.         6'3"         264         Germantown, Md. (Northwest)           15         Chase Hill         WR         R-So.         6'2"         192         Virginia Beach, Va. (Princess Anne)           28         Gareth Hissong         OL         R-So.         6'3"         252         Hanover, Pa. (Delone Catholic)           23         Luke Hiteshew         OL         R-So.         6'1"         304         Baltimore, Md. (Mount St. Joseph)           31         Jimmy Hobson         FB         R-So.         5'11"         226         Cincinnati, Ohio (St. Xavier)           8         DeBrian Holmes         RB         R-So.         5'11"         226         Cincinnati, Va. (Merson Forest)           20         David Houff         S         R-Sr.         6'1"         190         Blacksburg, Va. (Blacksburg)           22         David Houff         S         R-Sr.         6'1"         190         Blacksburg, Va. (Blacksburg)           24         Mertoya Jones         RE         R-Fr.         6'3"         230         Warm Springs, Va. (Blacksburg)           25         Martous Hyde         DE         R-Fr.         6'3"         230         Wirginia Beach, Va. (Taliwood)			RB				
15         Chase Hill         WR         R-So.         6 '2"         192         Virginia Beach, Va. (Princess Anne)           72         Keith Hill         OL         R-So.         6 '3"         252         Hanover, Pa. (Delone Catholic)           73         Keith Hill         OL         R-So.         6 '3"         252         Hanover, Pa. (Delone Catholic)           73         Luke Hiteshew         OL         R-So.         6 '3"         252         Hanover, Pa. (Delone Catholic)           74         Jimmy Hobson         FB         R-So.         5 '1"         226         Cincinnati, Ohio (St. Xavier)           75         Debrian Holmes         RB         R-Sr.         5 '9"         198         Fort Eustis, Va. (Woodside)           74         Will Honbarrier         QB         R-Fr.         6 '3"         223         Maransay, Va. (Bath County)           75         Marcus Hyde         DE         R-Fr.         6 '3"         230         Warm Springs, Va. (Bath County)           76         Irsed Johnson         DE         Fr.         6 '3"         230         Warm Springs, Va. (Bath County)           76         Fred Johnson         DE         Fr.         6 '3"         230         Waramsprings, Va. (Bath County) <tr< td=""><td></td><td></td><td>0L</td><td></td><td></td><td>285</td><td></td></tr<>			0L			285	
72         Keith Hill         OL         R-So.         6'4"         315         Hamilton Square, N.J. (Lawrenceville School)           83         Gareth Hissong         OL         R-So.         6'1"         324         Hanover, Pa. (Delonc atholic)           83         Luke Hiteshew         OL         R-Sr.         6'1"         304         Baltimore, Md. (Mount St. Joseph)           83         Jimmy Hobson         FB         R-So.         5'11"         226         Cincinnati, Ohio (St. Xavier)           84         DeBrian Holmes         RB         R-Sr.         6'1"         198         Fort Eustis, Va. (Woodside)           82         David Houff         S         R-Sr.         6'1"         199         Blacksburg, Va. (Blacksburg)           82         Gray Lessee         TE         R-Fr.         6'3"         230         Warm Spring, Va. (Bath County)           91         Chris Johnson         DE         Fr.         6'3"         230         Wirginia Beach, Va. (Talwood)           82         Fred Johnson         DB         R-Jr.         6'1"         190         Bedford, Morth Lawrence)           44         Heltoya Jones         K         Fr.         6'0"         190         Bedford North Lawrence) <td< td=""><td></td><td></td><td></td><td></td><td></td><td></td><td></td></td<>							
83         Gareth Hissong         OL         R-So.         6'3"         252         Hanover, Pa. (Delone Catholic)           53         Luke Hiteshew         OL         R-So.         5'1"         226         Cincinnati, Ohio (St. Xavier)           8         DeBrian Holmes         RB         R-So.         5'1"         226         Cincinnati, Ohio (St. Xavier)           14         Will Honbarrier         QB         R-Fr.         6'2"         190         Lynchburg, Va. (Blacksburg)           22         David Houff         S         R-Sr.         6'1"         199         Blacksburg, Va. (Blacksburg)           22         Marcus Hyde         DE         R-Fr.         6'3"         230         Warm Springy, Va. (Black Sourg)           25         Marcus Hyde         DE         R-Fr.         6'3"         230         Warm Springy, Va. (Bath County)           91         Chris Johnson         DE         Fr.         6'3"         230         Warm Springy, Va. (Blacksburg)           24         Fred Johnson         DB         R-Jr.         6'1"         190         Bedford, Ind. (Bedford North Lawrence)           24         Meltoya Jones         RB         Fr.         6'2"         255         Glenmoore, Pa. (Dowingtown West)							
53         Luke Hiteshew         OL         R-Sr.         6'1"         304         Baltimore, Md. (Mount St. Joseph)           43         Jimmy Hobson         FB         R-So.         5'11"         226         Cincinnati, Ohio (St. Xavier)           8         DeBrian Holmes         RB         R-Sr.         5'9"         198         Fort Eustis, Va. (Woodside)           14         Will Honbarrier         QB         R-Fr.         6'2"         190         Lynchburg, Va. (Batchourg)           22         David Houff         S         R-Fr.         6'2"         190         Lynchburg, Va. (Batchourg)           52         Marcus Hyde         DE         R-Fr.         6'3"         230         Warns prings, Va. (Batch County)           91         Chris Johnson         DB         R-Jr.         6'1"         190         Bichmond, Va. (St. Christopher's)           44         Blake Jones         K         Fr.         6'3"         230         Virginia Beach, Va. (Talbwood)           12         Nolan Kearney         QB         Fr.         6'3"         285         Midlothian, Va. (Midlothian)           25         Christopher Kearns         OL         Fr.         6'2"         160         New Providence, N.J. (New Providence, N.J. (New Providence, N.J	-						
43         Jimmy Hobson         FB         R-So.         5'11"         226         Cincinnati, Ohio (St. Xavier)           8         DeBrian Holmes         RB         R-Sr.         5'9"         198         Fort Eustis, Va. (Woodside)           21         Will Honbarrier         QB         R-Fr.         6'1"         199         Blacksburg, Va. (Blacksburg)           22         David Houff         S         R-Sr.         6'1"         199         Blacksburg, Va. (Blacksburg)           23         Marcus Hyde         DE         R-Fr.         6'3"         230         Warm Springs, Va. (Bath County)           24         fred Johnson         DB         R-Jr.         6'1"         190         Bedford, Ind. (Bedford North Lawrence)           24         Meltoya Jones         R         Fr.         6'0"         190         Bedford, Ind. (Bedford North Lawrence)           24         Meltoya Jones         R Fr.         6'1"         225         Glenmoore, Pa. (Dowingtown West)           25         Christopher Kearns         OL         Fr.         6'2"         160         New Providence, NJ. (New Providence)           25         Sean Koreger         P         Fr.         6'4"         274         Dumont, NJ. (Dumont)           26 </td <td></td> <td></td> <td></td> <td></td> <td></td> <td></td> <td></td>							
8         DeBrian Holmes         RB         R-Sr.         5'9"         198         Fort Eustis, Va. (Woodside)           14         Will Honbarrier         QB         R-Fr.         6'2"         190         Lynchburg, Va. (Blacksburg)           22         David Houff         S         R-Sr.         6'1"         199         Blacksburg, Va. (Batch Sourg)           52         Marcus Hyde         DE         R-Fr.         6'3"         223         Manassas, Va. (Osbourn)           75         Cory Jessee         TE         R-Fr.         6'3"         230         Warm Springs, Va. (Bath County)           91         Chris Johnson         DE         Fr.         6'3"         230         Wirginia Beach, Va. (Tallwood)           24         Fred Johnson         DE         Fr.         6'1"         190         Bedford, Ind. (Bedford North Lawrence)           24         Meltoya Jones         RB         Fr.         5'9"         195         Hampton, Va. (St. Christopher's)           25         Christopher Kearns         OL         Fr.         6'2"         285         Midlothian, Va. (Midlothian)           25         Sean Lissemore         DT         R-Jr.         6'2"         126         New Providence, NJ. (New Providence)							
14         Will Honbarrier         QB         R-Fr.         6'2"         190         Lynchburg, Va. (Jefferson Forest)           22         David Houff         S         R-Sr.         6'1"         199         Blacksburg, Va. (Blacksburg)           23         Marcus Hyde         DE         R-Fr.         6'3"         223         Manassas, Va. (Osbourn)           24         Serory Jessee         TE         R-Fr.         6'3"         230         Warm Springs, Va. (Bath County)           91         Chris Johnson         DE         Fr.         6'3"         230         Wirgina Beach, Va. (Tallwood)           42         Fred Johnson         DB         R-Jr.         6'1"         190         Bedford, Ind. (Bedford North Lawrence)           44         Meltoya Jones         R         Fr.         6'0"         195         Hampton, Va (Tabb)           12         Nolan Kearney         QB         Fr.         6'2"         285         Midlothian, Va. (Midlothian)           25         Sean Kroeger         P         Fr.         6'2"         160         New Providence, N.J. (New Providence)           26         Sean Lissemore         DI         R-Jr.         6'3"         195         Hendersonville, N.C. (The Hun School)							
22         David Houff         S         R-Sr.         6'1"         199         Blacksburg, Va. (Blacksburg)           52         Marcus Hyde         DE         R-Fr.         6'3"         223         Manassas, Va. (Osbourn)           55         Cory Jessee         TE         R-Fr.         6'3"         230         Warm Springs, Va. (Bath Lounty)           91         Chris Johnson         DB         R-Jr.         6'1"         190         Richmond, Va. (St. ChristopherS)           84         Blake Jones         K         Fr.         6'0"         190         Bedford, Ind. (Bedford North Lavrence)           84         Meltoya Jones         RB         Fr.         6'4"         225         Glenmoore, Pa. (Dowingtown West)           105         Christopher Keams         OL         Fr.         6'2"         160         New Providence, N.J. (New Providence)           93         Sean Lissemore         DT         R-Jr.         6'3"         195         Hendersonville, N.C. (The Hun School)           117         Robert Livingston         S         R-Jr.         6'1"         184         Chartilly, Va. (Paul VI)           2         Sean Lissemore         DT         R-Fr.         6'1"         184         Chartily, Va. (Woodberry Forest) </td <td>-</td> <td></td> <td></td> <td></td> <td></td> <td></td> <td></td>	-						
52         Marcus Hyde         DE         R-Fr.         6'3"         223         Manassa, Va. (0sbourn)           85         Cory Jessee         TE         R-Fr.         6'3"         230         Warm Springs, Va. (Bath County)           91         Chris Johnson         DE         Fr.         6'3"         230         Virginia Beach, Va. (Bath County)           91         Chris Johnson         DE         Fr.         6'1"         190         Bichmond, Va. (St. Christopher/s)           84         Blake Jones         K         Fr.         6'0"         190         Bedford, Ind. (Bedford North Lawrence)           84         Meltoya Jones         RB         Fr.         6'4"         225         Glenmoore, Pa. (Dowingtown West)           65         Christopher Kearns         OL         Fr.         6'4"         274         Dumont, NJ. (Dumont)           85         Sean Lissemore         DT         R-Jr.         6'4"         274         Dumont, NJ. (Dumont)           17         Robert Livingston         S         R-Jr.         6'1"         184         Chantille, NC. (The Hun School)           2         Elliott Mack         WR         R-Sr.         6'1"         184         Chantille, NC. (River Hill)           7	-		-		-		
85         Cory Jessee         TE         R-Fr.         6'3"         230         Warm Springs, Va. (Bath County)           91         Chris Johnson         DE         Fr.         6'3"         230         Virginia Beach, Va. (Tallwood)           42         Fred Johnson         DB         R-Jr.         6'1"         190         Richmond, Va. (St. Christopher's)           84         Blake Jones         K         Fr.         6'0"         190         Bedford, Ind. (Bedford North Lawrence)           44         Meltoya Jones         RB         Fr.         6'4"         225         Glenmoore, Pa. (Dowingtown West)           65         Christopher Kearns         OL         Fr.         6'2"         160         New Providence, NJ. (New Providence)           95         Sean Lissemore         DT         R-Jr.         6'3"         195         Hendersonville, N.C. (The Hun School)           17         Robert Livingston         S         R-Jr.         6'1"         184         Chartity, Va. (Paul VI)           17         Jake Marcey         QB         R-Fr.         6'1"         184         Chartity, Va. (Paul VI)           17         Jake Marcey         QL         R-Fr.         6'4"         308         Gainesville, Va. (Wootberry Forest)     <							
91         Chris Johnson         DE         Fr.         6'3"         230         Virginia Beach, Va. (Tallwood)           42         Fred Johnson         DB         R-Jr.         6'1"         190         Richmond, Va. (St. Christopher's)           84         Blake Jones         K         Fr.         6'0"         190         Bedford, Ind. (Bedford North Lawrence)           84         Meltoya Jones         RB         Fr.         6'4"         225         Glenmoore, Pa. (Dowingtown West)           65         Christopher Kearns         OL         Fr.         6'2"         160         New Providence, N.J. (New Providence)           82         Sean Kroeger         P         Fr.         6'2"         160         New Providence, N.J. (New Providence)           93         Sean Lissemore         DT         R-Jr.         6'4"         274         Dumont, N.J. (Dumont)           7         Robert Livingston         S         R-Jr.         6'1"         184         Chantilly, Va. (Paul VI)           7         Jake Marcey         OL         R-Fr.         6'1"         184         Chantilly, Va. (Paul VI)           7         Jake Marcey         OL         R-Fr.         6'1"         184         Chantilly, Va. (Paul VI)           <							
42       Fred Johnson       DB       R-Jr.       6'1"       190       Richmond, Va. (St. Christopher's)         84       Blake Jones       K       Fr.       6'0"       190       Bedford, Ind. (Bedford North Lawrence)         44       Meltoya Jones       RB       Fr.       6'9"       195       Hampton, Va (Tabb)         12       Nolan Kearney       QB       Fr.       6'4"       225       Glenmoore, Pa. (Dowingtown West)         65       Christopher Kearns       OL       Fr.       6'4"       225       Glenmoore, Pa. (Dowingtown West)         86       Sean Lissemore       DT       R-Jr.       6'4"       274       Dumont, N.J. (Dumont)         17       Robert Livingston       S       R-Jr.       6'3"       195       Hendersonville, N.C. (The Hun School)         2       Elliott Mack       WR       R-Sr.       6'0"       195       Irvington, N.J. (Delbarton)         19       D.J. Mangas       QB       R-Fr.       6'1"       184       Chantilly, Va. (Roul VI)         77       Jake Marcey       OL       R-Fr.       6'4"       308       Gainesville, Va. (Woodberry Forest)         25       Courtland Marriner       RB       R-So.       5'9"       177       <							
84         Blake Jones         K         Fr.         6'0"         190         Bedford, Ind. (Bedford North Lawrence)           44         Meltoya Jones         RB         Fr.         5'9"         195         Hampton, Va (Tabb)           12         Nolan Kearney         QB         Fr.         6'4"         225         Glenmoore, Pa. (Dowingtown West)           65         Christopher Kearns         OL         Fr.         6'2"         160         New Providence, N.J. (New Providence)           93         Sean Kroeger         P         Fr.         6'2"         160         New Providence, N.J. (New Providence)           93         Sean Lissemore         DT         R-Jr.         6'4"         274         Dumont, N.J. (Dumont)           17         Robert Livingston         S         R-Jr.         6'3"         195         Hendersonville, N.C. (The Hun School)           2         Elliott Mack         WR         R-Sr.         6'0"         195         Irvington, N.J. (Delbarton)           19         D.J. Mangas         QB         R-Fr.         6'1"         184         Chantilly, Va. (Paul VI)           77         Jake Marcey         OL         R-Fr.         5'10"         185         Clarksville, Md. (River Hill)							
44         Meltoya Jones         RB         Fr.         5'9"         195         Hampton, Va (Tabb)           12         Nolan Kearney         QB         Fr.         6'4"         225         Glenmoore, Pa. (Dowingtown West)           65         Christopher Kearns         OL         Fr.         6'5"         285         Midlothian, Va. (Midlothian)           82         Sean Kissemore         DI         Fr.         6'2"         160         New Providence, N.J. (New Providence)           93         Sean Lissemore         DI         R-Jr.         6'4"         274         Dumont, N.J. (Dumont)           17         Robert Livingston         S         R-Jr.         6'1"         184         Charlilly, Va. (Paul VI)           17         Jake Marcey         OL         R-Fr.         6'1"         184         Charlilly, Va. (Paul VI)           17         Jake Marcey         OL         R-Fr.         6'1"         184         Charlilly, Va. (Paul VI)           17         Jake Marcey         OL         R-Fr.         5'1"         184         Charlilly, Va. (Woodberry Forest)           25         Courtland Marriner         RB         R-So.         5'9"         177         Chesapeake, Va. (Western Branch)           49	-				-		
12         Nolan Kearney         QB         Fr.         6'4"         225         Glenmoore, Pa. (Dowingtown West)           65         Christopher Kearns         OL         Fr.         6'5"         285         Midlothian, Va. (Midlothian)           82         Sean Kroeger         P         Fr.         6'2"         160         New Providence, N.J. (New Providence)           93         Sean Lissemore         DT         R-Jr.         6'4"         274         Dumont, N.J. (Dumont)           17         Robert Livingston         S         R-Jr.         6'3"         195         Hendersonville, N.C. (The Hun School)           18         Marcey         OL         R-Fr.         6'1"         184         Chartlly, Va. (Paul VI)           77         Jake Marcey         OL         R-Fr.         6'4"         308         Gainesville, Va. (Wootberry Forest)           25         Courtland Marriner         RB         R-So.         5'9"         177         Chesapeake, Va. (Western Branch)           49         Zachary Martin         DB         Fr.         5'10"         185         Clarksville, Md. (River Hill)           4         D.J. McAulay         WR         R-Jr.         5'11"         180         New Haven, Conn. (James Hillhouse)	-						
65         Christopher Kearns         OL         Fr.         6'5"         285         Midlothian, Va. (Midlothian)           82         Sean Kroeger         P         Fr.         6'2"         160         New Providence, N.J. (New Providence)           93         Sean Lissemore         DT         R-Jr.         6'4"         274         Dumont, N.J. (Dumont)           17         Robert Livingston         S         R-Jr.         6'3"         195         Hendersonville, N.C. (The Hun School)           17         Robert Livingston         S         R-Jr.         6'1"         195         Irvington, N.J. (Delbarton)           19         D.J. Mangas         QB         R-Fr.         6'1"         184         Charitly, Va. (Paul VI)           77         Jake Marcey         OL         R-Fr.         6'4"         308         Gainesville, Md. (River Hill)           49         Zachary Martin         DB         Fr.         5'10"         185         Clarksville, Md. (River Hill)           4         D.J. McAulay         WR         R-Jr.         5'11"         180         New Haven, Conn. (James Hillhouse)           62         Thomas McCutcheon         OL         R-Jr.         6'0"         180         Centreville, Va. (Westfield) <t< td=""><td></td><td></td><td></td><td></td><td></td><td></td><td></td></t<>							
82       Sean Kroeger       P       Fr.       6'2"       160       New Providence, N.J. (New Providence)         93       Sean Lissemore       DT       R-Jr.       6'4"       274       Dumont, N.J. (Dumont)         17       Robert Livingston       S       R-Jr.       6'3"       195       Hendersonville, N.C. (The Hun School)         2       Elliott Mack       WR       R-Sr.       6'0"       195       Irvington, N.J. (Delbarton)         19       D.J. Mangas       QB       R-Fr.       6'1"       184       Chantilly, Va. (Paul VI)         77       Jake Marcey       OL       R-Fr.       6'4"       308       Gainesville, Va. (Woodberry Forest)         25       Courtland Marriner       RB       R-So.       5'9"       177       Chesapeake, Va. (Western Branch)         49       Zachary Martin       DB       Fr.       5'10"       185       Clarksville, Md. (River Hill)         4       D.J. McAulay       WR       R-Jr.       5'11"       180       New Haven, Conn. (James Hillhouse)         62       Thomas McCutcheon       OL       R-Jr.       6'5"       325       Chesapeake, Va. (Beep Creek)         73       Tyler Miller       OL       R-So.       6'0"       192<							Midlothian Va (Midlothian)
93Sean LissemoreDTR-Jr.6'4"274Dumont, N.J. (Dumont)17Robert LivingstonSR-Jr.6'3"195Hendersonville, N.C. (The Hun School)2Elliott MackWRR-Sr.6'0"195Irvington, N.J. (Delbarton)19D.J. MangasQBR-Fr.6'1"184Chantilly, Va. (Paul VI)77Jake MarceyOLR-Fr.6'4"308Gainesville, Va. (Woodberry Forest)25Courtland MarrinerRBR-So.5'9"177Chesapeake, Va. (Western Branch)49Zachary MartinDBFr.5'10"185Clarksville, Md. (River Hill)62Thomas McCutcheonOLR-Jr.6'5"325Chesapeake, Va. (Deep Creek)87David MillerK/PR-So.6'0"180Centreville, Va. (Westfield)73Tyler MillerOLR-So.6'0"180Centreville, Va. (Boyd Kellam)10Jabrel MinesLBFr.6'0"192Doswell, Va. (Caroline)9Ryan MoodyWRFr.5'11"170Ashburn, Va. (Stone Bridge)56C.J. MuseOLR-Jr.6'4"315Lexington)29James NealCBR-Fr.5'9"185Baltimore, Md. (Salisbury School, Mass.)39Donte NewbillFBR-Fr.5'9"176Fairfax Station, Va. (Woodson)75Eric O'BrienCR-Sr.6'1"270Abbottstown, Pa. (Delo							
17Robert LivingstonSR-Jr.6'3"195Hendersonville, N.C. (The Hun School)2Elliott MackWRR-Sr.6'0"195Irvington, N.J. (Delbarton)19D.J. MangasQBR-Fr.6'1"184Chantilly, Va. (Paul VI)77Jake MarceyOLR-Fr.6'4"308Gainesville, Va. (Woodberry Forest)25Courtland MarrinerRBR-So.5'9"177Chesapeake, Va. (Western Branch)49Zachary MartinDBFr.5'10"185Clarksville, Md. (River Hill)4D.J. McAulayWRR-Jr.5'11"180New Haven, Conn. (James Hillhouse)62Thomas McCutcheonOLR-Jr.6'5"325Chesapeake, Va. (Deep Creek)73Tyler MillerOLR-So.6'0"180Centreville, Va. (Westfield)73Tyler MillerOLR-So.6'0"192Doswell, Va. (Caroline)9Ryan MoodyWRFr.5'11"170Ashburn, Va. (Stone Bridge)56C.J. MuseOLR-Jr.6'4"315Lexington, S.C. (Lexington)29James NealCBR-Fr.5'9"185Baltimore, Md. (Salisbury School, Mass.)39Donte NewbillFBR-Fr.5'9"176Fairfax Station, Va. (Woodson)75Eric O'BrienCR-Sr.6'0"199Dendron, Va. (Deone Catholic)40Kyle O'BrienDER-So.6'0"246 <td>-</td> <td></td> <td></td> <td></td> <td>-</td> <td></td> <td></td>	-				-		
2Elliott MackWRR-Sr.6'0"195Irvington, N.J. (Delbarton)19D.J. MangasQBR-Fr.6'1"184Chantilly, Va. (Paul VI)77Jake MarceyOLR-Fr.6'4"308Gainesville, Va. (Woodberry Forest)25Courtland MarrinerRBR-So.5'9"177Chesapeake, Va. (Western Branch)49Zachary MartinDBFr.5'10"185Clarksville, Md. (River Hill)4D.J. McAulayWRR-Jr.5'11"180New Haven, Conn. (James Hillhouse)62Thomas McCutcheonOLR-Jr.6'5"325Chesapeake, Va. (Deep Creek)87David MillerK/PR-So.6'0"180Centreville, Va. (Westfield)73Tyler MillerOLR-So.6'0"192Doswell, Va. (Caroline)9Ryan MoodyWRFr.5'11"170Ashburn, Va. (Stone Bridge)56C.J. MuseOLR-Jr.6'4"315Lexington, S.C. (Lexington)29James NealCBR-Fr.5'9"185Baltimore, Md. (Salisbury School, Mass.)39Donte NewbillFBR-Fr.5'9"176Fairfax Station, Va. (Woodson)75Eric O'BrienCR-So.6'0"199Dendron, Va. (Woodson)75Eric O'BrienCR-So.6'0"246Cockeysville, Md. (McDonogh)31Jake O'ConnorSR-Fr.6'0"189Richmond, Va.							
19D.J. MangasQBR-Fr.G'1"184Chantilly, Va. (Paul VI)77Jake MarceyOLR-Fr.G'4"308Gainesville, Va. (Woodberry Forest)25Courtland MarrinerRBR-So.S'9"177Chesapeake, Va. (Western Branch)49Zachary MartinDBFr.S'10"185Clarksville, Md. (River Hill)4D.J. McAulayWRR-Jr.S'11"180New Haven, Conn. (James Hillhouse)62Thomas McCutcheonOLR-Jr.G'5"325Chesapeake, Va. (Deep Creek)87David MillerK/PR-So.G'0"180Centreville, Va. (Westfield)73Tyler MillerOLR-So.G'3"300Virginia Beach, Va. (Floyd Kellam)10Jabrel MinesLBFr.G'11"170Ashburn, Va. (Stone Bridge)56C.J. MuseOLR-Jr.G'4"315Lexington, S.C. (Lexington)29James NealCBR-Fr.S'10"217Blackstone, Va. (Central Senior)47Mario "M.J.' NewbyDB/LBR-So.G'0"199Dendron, Va. (Surry County)30Matt NickersonRBR-Jr.S'9"176Fairfax Station, Va. (Woodson)75Eric O'BrienCR-Sr.G'0"246Cockeysville, Md. (McDonogh)31Jake O'ConnorSR-Fr.G'0"189Richmond, Va. (Douglas S. Freeman)68James PagliaroDLR-Fr.G'0" </td <td>-</td> <td></td> <td></td> <td></td> <td></td> <td></td> <td></td>	-						
77Jake MarceyOLR-Fr.6'4"308Gainesville, Va. (Woodberry Forest)25Courtland MarrinerRBR-So.5'9"177Chesapeake, Va. (Western Branch)49Zachary MartinDBFr.5'10"185Clarksville, Md. (River Hill)4D.J. McAulayWRR-Jr.5'11"180New Haven, Conn. (James Hillhouse)62Thomas McCutcheonOLR-Jr.6'5"325Chesapeake, Va. (Deep Creek)87David MillerK/PR-So.6'0"180Centreville, Va. (Westfield)73Tyler MillerOLR-So.6'3"300Virginia Beach, Va. (Floyd Kellam)10Jabrel MinesLBFr.6'0"192Doswell, Va. (Caroline)9Ryan MoodyWRFr.5'11"170Ashburn, Va. (Stone Bridge)56C.J. MuseOLR-Jr.6'4"315Lexington, S.C. (Lexington)29James NealCBR-Fr.5'10"217Blackstone, Va. (Central Senior)74Mario "M.J.' NewbyDB/LBR-So.6'0"199Dendron, Va. (Surry County)30Matt NickersonRBR-Jr.5'9"176Fairfax Station, Va. (Woodson)75Eric O'BrienCR-Sr.6'0"246Cockeysville, Md. (McDonogh)31Jake O'ConnorSR-Fr.6'0"189Richmond, Va. (Douglas S. Freeman)68James PagliaroDLR-Fr.6'0" <t< td=""><td>-</td><td></td><td></td><td></td><td></td><td></td><td></td></t<>	-						
25Courtland MarrinerRBR-So.S' 9"177Chesapeake, Va. (Western Branch)49Zachary MartinDBFr.S' 10"185Clarksville, Md. (River Hill)4D.J. McAulayWRR-Jr.S' 11"180New Haven, Conn. (James Hillhouse)62Thomas McCutcheonOLR-Jr.G' 5"325Chesapeake, Va. (Deep Creek)87David MillerK/PR-So.G' 0"180Centreville, Va. (Westfield)73Tyler MillerOLR-So.G' 3"300Virginia Beach, Va. (Floyd Kellam)10Jabrel MinesLBFr.G' 0"192Doswell, Va. (Caroline)9Ryan MoodyWRFr.S' 11"170Ashburn, Va. (Stone Bridge)56C.J. MuseOLR-Jr.G' 4"315Lexington, S.C. (Lexington)29James NealCBR-Fr.S' 10"217Blackstone, Va. (Central Senior)39Donte NewbillFBR-Fr.S' 10"217Blackstone, Va. (Gentral Senior)47Mario "M.J.' NewbyDB/LBR-So.G' 0"199Dendron, Va. (Surry County)30Matt NickersonRBR-Jr.S' 9"176Fairfax Station, Va. (Wodson)75Eric O'BrienCR-Sr.G' 1"270Abbottstown, Pa. (Delone Catholic)40Kyle O'BrienDER-So.G' 0"189Richmond, Va. (Douglas S. Freeman)58Jake O'ConnorSR-Fr. </td <td></td> <td></td> <td>-</td> <td></td> <td></td> <td></td> <td></td>			-				
49Zachary MartinDBFr.5'10"185Clarksville, Md. (River Hill)4D.J. McAulayWRR-Jr.5'11"180New Haven, Conn. (James Hillhouse)62Thomas McCutcheonOLR-Jr.6'5"325Chesapeake, Va. (Deep Creek)87David MillerK/PR-So.6'0"180Centreville, Va. (Westfield)73Tyler MillerOLR-So.6'3"300Virginia Beach, Va. (Floyd Kellam)10Jabrel MinesLBFr.6'0"192Doswell, Va. (Caroline)9Ryan MoodyWRFr.5'11"170Ashburn, Va. (Stone Bridge)56C.J. MuseOLR-Jr.6'4"315Lexington, S.C. (Lexington)29James NealCBR-Fr.5'9"185Baltimore, Md. (Salisbury School, Mass.)39Donte NewbillFBR-Fr.5'10"217Blackstone, Va. (Central Senior)47Mario "M.J.' NewbyDB/LBR-So.6'0"199Dendron, Va. (Surry County)30Matt NickersonRBR-Jr.5'9"176Fairfax Station, Va. (Woodson)75Eric O'BrienCR-Sr.6'0"189Richmond, Va. (Douglas S. Freeman)48Jake O'ConnorSR-Fr.6'0"189Richmond, Va. (Douglas S. Freeman)68James PagliaroDLR-Fr.6'3"262Schnecksville, Pa. (Parkland)80Brian PatePK/PR-Jr.5'9" <td>25</td> <td></td> <td>RB</td> <td>R-So.</td> <td>5′9″</td> <td>177</td> <td></td>	25		RB	R-So.	5′9″	177	
4D.J. McAulayWRR-Jr.5' 11"180New Haven, Conn. (James Hillhouse)62Thomas McCutcheonOLR-Jr.6' 5"325Chesapeake, Va. (Deep Creek)87David MillerK/PR-So.6' 0"180Centreville, Va. (Westfield)73Tyler MillerOLR-So.6' 3"300Virginia Beach, Va. (Floyd Kellam)10Jabrel MinesLBFr.6' 0"192Doswell, Va. (Caroline)9Ryan MoodyWRFr.5' 11"170Ashburn, Va. (Stone Bridge)56C.J. MuseOLR-Jr.6' 4"315Lexington, S.C. (Lexington)29James NealCBR-Fr.5' 9"185Baltimore, Md. (Salisbury School, Mass.)39Donte NewbillFBR-Fr.5' 10"217Blackstone, Va. (Central Senior)47Mario "M.J." NewbyDB/LBR-So.6' 0"199Dendron, Va. (Surry County)30Matt NickersonRBR-Jr.5' 9"176Fairfax Station, Va. (Woodson)75Eric O'BrienCR-Sr.6' 0"246Cockeysville, Md. (McDonogh)74Jake O'ConnorSR-Fr.6' 0"189Richmond, Va. (Douglas S. Freeman)84Brian PatePK/PR-Jr.6' 3"262Schnecksville, Pa. (Parkland)80Brian PatePK/PR-Jr.5' 9"175Fredericksburg, Va. (Massaponax)11Jake PhillipsQBR-Sr.<					5′10″	185	
87       David Miller       K/P       R-So.       6'0"       180       Centreville, Va. (Westfield)         73       Tyler Miller       OL       R-So.       6'3"       300       Virginia Beach, Va. (Floyd Kellam)         10       Jabrel Mines       LB       Fr.       6'0"       192       Doswell, Va. (Caroline)         9       Ryan Moody       WR       Fr.       5'11"       170       Ashburn, Va. (Stone Bridge)         56       C.J. Muse       OL       R-Jr.       6'4"       315       Lexington, S.C. (Lexington)         29       James Neal       CB       R-Fr.       5'9"       185       Baltimore, Md. (Salisbury School, Mass.)         39       Donte Newbill       FB       R-Fr.       5'10"       217       Blackstone, Va. (Central Senior)         47       Mario "M.J.' Newby       DB/LB       R-So.       6'0"       199       Dendron, Va. (Surry County)         30       Matt Nickerson       RB       R-Jr.       5'9"       176       Fairfax Station, Va. (Woodson)         75       Eric O'Brien       C       R-Sr.       6'1"       270       Abbottstown, Pa. (Delone Catholic)         40       Kyle O'Brien       DE       R-So.       6'0"       189       <	4		WR	R-Jr.	5′11″	180	
73Tyler MillerOLR-So.6'3"300Virginia Beach, Va. (Floyd Kellam)10Jabrel MinesLBFr.6'0"192Doswell, Va. (Caroline)9Ryan MoodyWRFr.5'11"170Ashburn, Va. (Stone Bridge)56C.J. MuseOLR-Jr.6'4"315Lexington, S.C. (Lexington)29James NealCBR-Fr.5'9"185Baltimore, Md. (Salisbury School, Mass.)39Donte NewbillFBR-Fr.5'10"217Blackstone, Va. (Central Senior)47Mario "M.J." NewbyDB/LBR-So.6'0"199Dendron, Va. (Surry County)30Matt NickersonRBR-Jr.5'9"176Fairfax Station, Va. (Woodson)75Eric O'BrienCR-Sr.6'1"270Abbottstown, Pa. (Delone Catholic)40Kyle O'BrienDER-So.6'0"189Richmond, Va. (Douglas S. Freeman)31Jake O'ConnorSR-Fr.6'0"189Richmond, Va. (Douglas S. Freeman)68James PagliaroDLR-Fr.6'3"262Schnecksville, Pa. (Parkland)80Brian PatePK/PR-Jr.5'9"175Fredericksburg, Va. (Massaponax)11Jake PhillipsQBR-Sr.6'3"209Warm Springs, Va. (Bath County)	62	Thomas McCutcheon	0L	R-Jr.	6′5″	325	Chesapeake, Va. (Deep Creek)
10Jabrel MinesLBFr.6'0"192Doswell, Va. (Caroline)9Ryan MoodyWRFr.5'11"170Ashburn, Va. (Stone Bridge)56C.J. MuseOLR-Jr.6'4"315Lexington, S.C. (Lexington)29James NealCBR-Fr.5'9"185Baltimore, Md. (Salisbury School, Mass.)39Donte NewbillFBR-Fr.5'0"217Blackstone, Va. (Central Senior)47Mario "M.J." NewbyDB/LBR-So.6'0"199Dendron, Va. (Surry County)30Matt NickersonRBR-Jr.5'9"176Fairfax Station, Va. (Woodson)75Eric O'BrienCR-Sr.6'1"270Abbottstown, Pa. (Delone Catholic)40Kyle O'BrienDER-So.6'0"189Richmond, Va. (Douglas S. Freeman)31Jake O'ConnorSR-Fr.6'3"262Schnecksville, Pa. (Parkland)80Brian PatePK/PR-Jr.5'9"175Fredericksburg, Va. (Massaponax)11Jake PhillipsQBR-Sr.6'3"209Warm Springs, Va. (Bath County)	87	David Miller	K/P	R-So.		180	Centreville, Va. (Westfield)
9       Ryan Moody       WR       Fr.       5'11"       170       Ashburn, Va. (Stone Bridge)         56       C.J. Muse       OL       R-Jr.       6'4"       315       Lexington, S.C. (Lexington)         29       James Neal       CB       R-Fr.       5'9"       185       Baltimore, Md. (Salisbury School, Mass.)         39       Donte Newbill       FB       R-Fr.       5'9"       185       Baltimore, Md. (Salisbury School, Mass.)         39       Mario "M.J." Newby       DB/LB       R-So.       6'0"       199       Dendron, Va. (Surry County)         30       Matt Nickerson       RB       R-Jr.       5'9"       176       Fairfax Station, Va. (Woodson)         75       Eric O'Brien       C       R-Sr.       6'0"       246       Cockeysville, Md. (McDonogh)         31       Jake O'Connor       S       R-Fr.       6'0"       189       Richmond, Va. (Douglas S. Freeman)         68       James Pagliaro       DL       R-Fr.       6'3"       262       Schnecksville, Pa. (Parkland)         80       Brian Pate       PK/P       R-Jr.       5'9"       175       Fredericksburg, Va. (Massaponax)         11       Jake Phillips       QB       R-Sr.       6'3"       2	73	Tyler Miller	0L	R-So.	6'3"		Virginia Beach, Va. (Floyd Kellam)
56       C.J. Muse       OL       R-Jr.       6' 4"       315       Lexington, S.C. (Lexington)         29       James Neal       CB       R-Fr.       5' 9"       185       Baltimore, Md. (Salisbury School, Mass.)         39       Donte Newbill       FB       R-Fr.       5' 9"       185       Baltimore, Md. (Salisbury School, Mass.)         39       Donte Newbill       FB       R-Fr.       5' 10"       217       Blackstone, Va. (Central Senior)         47       Mario "M.J." Newby       DB/LB       R-So.       6' 0"       199       Dendron, Va. (Surry County)         30       Matt Nickerson       RB       R-Jr.       5' 9"       176       Fairfax Station, Va. (Woodson)         75       Eric O'Brien       C       R-Sr.       6' 1"       270       Abbottstown, Pa. (Delone Catholic)         40       Kyle O'Brien       DE       R-So.       6' 0"       246       Cockeysville, Md. (McDonogh)         31       Jake O'Connor       S       R-Fr.       6' 0"       189       Richmond, Va. (Douglas S. Freeman)         68       James Pagliaro       DL       R-Fr.       6' 3"       262       Schnecksville, Pa. (Parkland)         80       Brian Pate       PK/P       R-Jr. <td< td=""><td>10</td><td>Jabrel Mines</td><td>LB</td><td>Fr.</td><td></td><td>192</td><td></td></td<>	10	Jabrel Mines	LB	Fr.		192	
29James NealCBR-Fr.5' 9"185Baltimore, Md. (Salisbury School, Mass.)39Donte NewbillFBR-Fr.5' 10"217Blackstone, Va. (Central Senior)47Mario "M.J." NewbyDB/LBR-So.6' 0"199Dendron, Va. (Surry County)30Matt NickersonRBR-Jr.5' 9"176Fairfax Station, Va. (Woodson)75Eric O'BrienCR-Sr.6' 1"270Abbottstown, Pa. (Delone Catholic)40Kyle O'BrienDER-So.6' 0"246Cockeysville, Md. (McDonogh)31Jake O'ConnorSR-Fr.6' 0"189Richmond, Va. (Douglas S. Freeman)68James PagliaroDLR-Fr.6' 3"262Schnecksville, Pa. (Parkland)80Brian PatePK/PR-Jr.5' 9"175Fredericksburg, Va. (Massaponax)11Jake PhillipsQBR-Sr.6' 3"209Warm Springs, Va. (Bath County)							
39Donte NewbillFBR-Fr.5' 10"217Blackstone, Va. (Central Senior)47Mario "M.J." NewbyDB/LBR-So.6' 0"199Dendron, Va. (Surry County)30Matt NickersonRBR-Jr.5' 9"176Fairfax Station, Va. (Woodson)75Eric O'BrienCR-Sr.6' 1"270Abbottstown, Pa. (Delone Catholic)40Kyle O'BrienDER-So.6' 0"246Cockeysville, Md. (McDonogh)31Jake O'ConnorSR-Fr.6' 0"189Richmond, Va. (Douglas S. Freeman)68James PagliaroDLR-Fr.6' 3"262Schnecksville, Pa. (Parkland)80Brian PatePK/PR-Jr.5' 9"175Fredericksburg, Va. (Massaponax)11Jake PhillipsQBR-Sr.6' 3"209Warm Springs, Va. (Bath County)			0L				
47Mario "M.J." NewbyDB/LBR-So.G'O"199Dendron, Va. (Surry County)30Matt NickersonRBR-Jr.5'9"176Fairfax Station, Va. (Woodson)75Eric O'BrienCR-Sr.G'1"270Abbottstown, Pa. (Delone Catholic)40Kyle O'BrienDER-So.G'O"246Cockeysville, Md. (McDonogh)31Jake O'ConnorSR-Fr.G'O"189Richmond, Va. (Douglas S. Freeman)68James PagliaroDLR-Fr.G'3"262Schnecksville, Pa. (Parkland)80Brian PatePK/PR-Jr.S'9"175Fredericksburg, Va. (Massaponax)11Jake PhillipsQBR-Sr.G'3"209Warm Springs, Va. (Bath County)							
30       Matt Nickerson       RB       R-Jr.       5' 9"       176       Fairfax Station, Va. (Woodson)         75       Eric O'Brien       C       R-Sr.       6' 1"       270       Abbottstown, Pa. (Delone Catholic)         40       Kyle O'Brien       DE       R-So.       6' 0"       246       Cockeysville, Md. (McDonogh)         31       Jake O'Connor       S       R-Fr.       6' 0"       189       Richmond, Va. (Douglas S. Freeman)         68       James Pagliaro       DL       R-Fr.       6' 3"       262       Schnecksville, Pa. (Parkland)         80       Brian Pate       PK/P       R-Jr.       5' 9"       175       Fredericksburg, Va. (Massaponax)         11       Jake Phillips       QB       R-Sr.       6' 3"       209       Warm Springs, Va. (Bath County)		Donte Newbill					
75       Eric O'Brien       C       R-Sr.       G'1"       270       Abbottstown, Pa. (Delone Catholic)         40       Kyle O'Brien       DE       R-So.       G'0"       246       Cockeysville, Md. (McDonogh)         31       Jake O'Connor       S       R-Fr.       G'0"       189       Richmond, Va. (Douglas S. Freeman)         68       James Pagliaro       DL       R-Fr.       G'3"       262       Schnecksville, Pa. (Parkland)         80       Brian Pate       PK/P       R-Jr.       S'9"       175       Fredericksburg, Va. (Massaponax)         11       Jake Phillips       QB       R-Sr.       G'3"       209       Warm Springs, Va. (Bath County)							
40       Kyle O'Brien       DE       R-So.       6' 0"       246       Cockeysville, Md. (McDonogh)         31       Jake O'Connor       S       R-Fr.       6' 0"       189       Richmond, Va. (Douglas S. Freeman)         68       James Pagliaro       DL       R-Fr.       6' 3"       262       Schnecksville, Pa. (Parkland)         80       Brian Pate       PK/P       R-Jr.       5' 9"       175       Fredericksburg, Va. (Massaponax)         11       Jake Phillips       QB       R-Sr.       6' 3"       209       Warm Springs, Va. (Bath County)							
31     Jake O'Connor     S     R-Fr.     G'O"     189     Richmond, Va. (Douglas S. Freeman)       68     James Pagliaro     DL     R-Fr.     G'3"     262     Schnecksville, Pa. (Parkland)       80     Brian Pate     PK/P     R-Jr.     5'9"     175     Fredericksburg, Va. (Massaponax)       11     Jake Phillips     QB     R-Sr.     G'3"     209     Warm Springs, Va. (Bath County)							
68         James Pagliaro         DL         R-Fr.         6' 3"         262         Schnecksville, Pa. (Parkland)           80         Brian Pate         PK/P         R-Jr.         5'9"         175         Fredericksburg, Va. (Massaponax)           11         Jake Phillips         QB         R-Sr.         6'3"         209         Warm Springs, Va. (Bath County)							
80         Brian Pate         PK/P         R-Jr.         5'9"         175         Fredericksburg, Va. (Massaponax)           11         Jake Phillips         QB         R-Sr.         6'3"         209         Warm Springs, Va. (Bath County)							
11 Jake Phillips QB R-Sr. 6'3" 209 Warm Springs, Va. (Bath County)							
o michael Pigraffi LD Sr. S IU 219 Hopewell, Va. (Hopewell)							
	2	wichder Pfgfdfff	LĎ	эї.	5 IU	219	nopewen, va. (nopewen)

#### **Roster By Position**

Tribe

Qua	rterbacks (7)							
16	Archer, R.J.	Jr.	6-2	218				
7	Callahan, Mike	So.	5-11	190				
14	Honbarrier, Will	RF	6-2	190				
12	Kearney, Nolan	Fr.	6-4	225				
19	Mangas, D.J.	RF	6-1	184				
11	Phillips, Jake	Sr.	6-3 6-3	209				
18	Schmand, Terrance	RF	6-3	213				
Tailk	oacks (9)							
35	Cook, Dante	Fr.	5-11	200				
34	Grimes, Jonathan	Fr.	5-10	200				
8	Holmes, DeBrian	Sr.	5-9	198				
44	Jones, Meltoya	Fr.	5-9	195				
25	Marriner, Courtland	So.	5-9	177				
30	Nickerson, Matt	Jr.	5-9	176				
23	Riggins, Terrence	So.	6-1	234				
33	Schonder, Thomas	So.	5-11	182				
28	Woolfolk, Ryan	RF	5-11	192				
	packs (3)							
43	Hobson, Jimmy	So.	5-11	226				
39	Newbill, Donte	RF	5-10	217				
45	Scott, Robert	RF	5-10	230				
Tinh	* Fords (4)							
<u>11911</u> 86	<u>t Ends (4)</u> Gottlieb, Alex	Fr.	6-3	230				
85	Jessee, Cory	RF	6-3	230				
30	Topping, Andy	Fr.	6-2	230				
98	Varno, Rob	Jr.	6-5	228				
20	variio, nob	л.	05	220				
Wide	e Receivers (12)							
5	Bailey, Tyler	Fr.	6-1	181				
88	Conyers, Terreon	So.	5-11	174				
22	Crosen, Derek	Fr.	6-2	180				
81	Dohse, Cameron	So.	6-0	177				
36	Downey, Nick	RF	5-10	180				
37	FitzGerald, Kelly	Fr.	5-10	170				
15	Hill, Chase	So.	6-2	192				
2	Mack, Elliott	Sr.	6-0	195				
4	McAulay, D.J.	Jr.	5-11	180				
9	Moody, Ryan	Fr.	5-11	170				
89	Robertson, Eric	Jr.	6-2	194				
13	Thomas, C.J.	Fr.	6-2	210				
Offe	nsive Line (18)							
67	Allison, Kyle	So.	6-2	300				
79	Grant, Michael	Sr.	6-5	296				
60	Gumbita, Robbie	Fr.	6-4	285				
72	Hill, Keith	So.	6-4	315				
83	Hissong, Gareth	So.	6-3	252				
53	Hiteshew, Luke	Sr.	6-1	304				
65	Kearns, Christopher	Fr.	6-5	285				
77	Marcey, Jake	RF	6-4	308				
62	McCutcheon, T.	Jr.	6-5	325				
73	Miller, Tyler	So.	6-3	300				
56	Muse, C.J.	Jr.	6-4	315				
75	O'Brien, Eric	Sr.	6-1	270				
76	Raxter, Josh	So.	6-6	270				
64	Ryan, Daniel	RF	6-3	275				
74	Salazar, Michael	Fr.	6-5	296				
57	Schrift, Mike	RF	6-2	286				
63 70	Sutton, Chris	RF	6-2	267				
70	Warack, Adam	Fr.	6-3	295				

Game 1 • William & Mary at N.C. State • Sept. 6, 2008 • 6 p.m. • Carter-Finley Stadium

# **Tribe Football Rosters**

94	Ravi Pradhanang	DE	R-Fr.	6'3″	253	Paramus, N.J. (St. Peter's Prep)
55	T.J. Ptachick	LB	Fr.	6′2″	225	Williamsburg, Va. (Lafayette)
96	Daniel Pulley	DT	R-Jr.	6'3"	272	Chesapeake, Va. (Atlantic Shores Christian)
59	Andy Rampp	DE	R-Fr.	6'2"	246	Rockville, Md. (TS Wootton)
76	Joshua Raxter	0L	R-So.	6′6″	270	Marietta, Ga. (Pope)
50	Todd Reyher	LB	R-Sr.	6'0"	218	Williamsburg, Va. (Lafayette)
53	John Ribble	LB	Fr.	6′2″	220	Salem, Va. (Salem)
23	Terrence Riggins	RB	So.	6′1″	234	Newport News, Va. (Denbigh)
89	Eric Robertson	WR	R-Jr.	6'2"	194	Barboursville, Va. (Albemarle)
99	Harold Robertson	DT	R-Fr.	6'0"	290	Richmond, Va. (Hermitage)
44	Josh Rutter	LB	R-Sr.	6'3"	222	Union Bridge, Md. (Francis Scott Key)
54	Daniel Ryan	OL	R-Fr.	6'3"	275	Richmond, Va. (Douglas S. Freeman)
74	Michael Salazar	0L	Fr.	6′5″	296	Lawrenceville, N.J. (The Hun School)
18	Terrance Schmand	QB	R-Fr.	6'3"	213	Buffalo, N.Y. (St. Joseph's Collegiate)
33	Thomas Schonder	RB	R-So.	5′11″	182	Round Hill, Va. (Loudoun Valley)
57	Mike Schrift	OL	R-Fr.	6'2"	286	Reading, Pa. (Muhlenburg)
45	Robert Scott	FB	R-Fr.	5′10″	230	Norfolk, Va. (Norfolk Academy)
48	Wes Steinman	LB	R-So.	6'2"	226	Wilmington, N.C. (Hoggard)
92	Michael Stover	DT	So.	6'3"	253	Millersville, Pa. (Penn Manor)
63	Chris Sutton	OL	R-Fr.	6'2"	267	Warrenton, Va. (Fauguier)
13	C.J. Thomas	WR	Fr.	6′2″	210	Mount Airy, Md. (Linganore)
90	Josh Thompson	DL	Fr.	6'2"	295	Charlotte, N.C. (Charlotte Christian)
27	Brian Thompson	DB	Fr.	5′11″	185	Somerset, N.J. (Franklin)
56	Derek Toon	DL	R-So.	6'3"	278	Chester, Va. (Matoaca)
30	Andy Topping	TE	Fr.	6'2"	230	Chesapeake, Va. (Nansemond River)
97	Adrian Tracy	DL	R-Jr.	6′4″	244	Sterling, Va. (Potomac Falls)
32	Jake Trantin	LB	R-Fr.	6'1"	232	Severn, Md. (Archbishop Spalding)
98	Rob Varno	TE	R-Jr.	6'5"	228	Wilmington, N.C. (Hoggard)
70	Adam Warack	OL	Fr.	6'3"	295	Chesapeake, Va. (Great Bridge)
59	Carl Watts	DL	R-So.	6'3"	258	Midlothian, Va. (James River)
3	B.W. Webb	DB	Fr.	5'11"	175	Newport News, Va. (Warwick)
38	Terrell Wells	CB	So.	5'10"	180	Louisa, Va. (Louisa County)
28	Ryan Woolfolk	RB	R-Fr.	5'11"	192	Atlanta, Ga. (Holy Innocents)
58	Richard Yount	DE	Fr.	6′3″	225	Springfield, Va. (Robert E. Lee)

#### **Tribe Numerical Roster**

No.	Name	Pos.
2	Elliott Mack	
3	B.W. Webb	
4	D.J. McAulay	
5	Michael Pigram	
5	Tyler Bailey	
6	David Caldwell	S
7	Mike Callahan	
8	DeBrian Holmes	RB
9	Ryan Moody	WR
10	Jabrel Mines	LB
11	Jake Phillips	QB
12	Nolan Kearney	QB
13	C.J. Thomas	WR
14	Will Honbarrier	WR
15	Chase Hill	WR
16	R.J. Archer	QB
17	Robert Livingston	S
18	Terrance Schmand	QB
19	D.J. Mangas	QB
21	Evan Francks	LB
22	David Houff	
22	Derek Crosen	
23	Terrence Riggins	RB
24	Ben Cottingham	
25	Courtland Marriner	
26	Michael Alvarado	
27	Brian Thompson	
28	Ryan Woolfolk	
29	James Neal	
30	Matt Nickerson	
30	Andy Topping	
31	Jake O'Connor	
32	Jake Trantin.	
	, , , , , , , , , , , , , , , , , , ,	20

 $\begin{array}{c} 33\\ 34\\ 35\\ 36\\ 37\\ 38\\ 39\\ 40\\ 142\\ 43\\ 44\\ 45\\ 46\\ 47\\ 48\\ 49\\ 50\\ 52\\ 53\\ 55\\ 56\\ 57\\ 58\\ 9\\ 62\\ 63\\ 64\\ 65\\ \end{array}$ 

Thomas SchonderRB	66
Jonathan GrimesRB	67
Dante Cook	68
Nick Downey WR	69
Derek Cox	70
Kelly FitzGerald WR	72
Terrell WellsCB	73
Donte NewbillFB	74
Kyle O'BrienDE	75
Sheldon AlexanderS	76
Fred JohnsonDB	77
Jimmy Hobson	79
Josh Rutter LB	80
Meltoya JonesRB	81
Robert ScottFB	82
Omar FrancisDB	83
Mario "M.J." NewbyDB/LB	84
Wes SteinmanLB	85
Zachary MartinDB	86
Todd Reyher LB	87
Marcus HydeDE	88
Luke HiteshewOL	89
John RibbleLB	90
	91
Nicholas DewispelaereLB	92
C.J. MuseOL	92
Mike SchriftOL	93
	94 95
Richard YountDE	
Andy RamppDE	96
Robbie GumbitaOL	97
Thomas McCutcheonOL	98
Chris SuttonOL	99
Daniel RyanOL	
Christopher KearnsOL	

66	Derek ToonDL
67	Kyle Allison OL
68	James Pagliaro DL
69	Carl WattsDL
70	Adam Warack OL
72	Keith Hill
73	Tyler MillerOL
74	Michael SalazarOL
75	Eric O'Brien
76	Joshua RaxterOL
77	Jake MarceyOL
79	Michael GrantOL
80	Brian Pate
81	Cameron Dohse WR
82	Sean KroegerP
83	Gareth HissongOL
84	Blake Jones
85	Cory Jessee
86	Alex GottliebTE
87	David MillerK/P
88	Terreon Conyers WR
89	Eric Robertson WR
90	Josh ThompsonDL
91	Chris Johnson DE
92	Michael Stover DT
93	Sean LissemoreDT
94	Ravi Pradhanang DE
95	C.J. Herbert DL
96	Daniel PulleyDT
97	Adrian Tracy DL
98	Rob Varno
99	Harold RobertsonDT

Def	ensive Line (16)			
95	Herbert, C.J.	Jr.	6-3	264
52	Hyde, Marcus	FR	6-3	220
91	Johnson, Chris	Fr.	6-3	230
93	Lissemore, Sean	Jr.	6-4	274
40	O'Brien, Kyle	So.	6-0	246
68	Pagliaro, James	RF	6-3	262
94	Pradhanang, Ravi	RF	6-3	253
96	Pulley, Daniel	Jr.	6-3	272
59	Rampp, Andy	FR	6-2	246
99	Robertson, Harold	RF	6-0	290
92	Stover, Michael	So.	6-3	253
90	Thompson, Josh	Fr.	6-2	295
66	Toon, Derek	So.	6-3	278
97	Tracy, Adrian	Jr.	6-4	244
69	Watts, Carl	So.	6-3	258
58	Yount, Richard	Fr.	6-3	225
	ebackers (12)	,		205
41	Alexander, Sheldon	Jr.	6-1	205
54	Dewispelaere, Nick	So.	6-0	232
21	Francks, Evan	So.	5-11	212
10	Mines, Jabrel	Fr.	6-0	192
5	Pigram, Michael	Jr.	5-10	219
55	Ptachick, T.J.	Fr.	6-2	225
50	Reyher, Todd	Sr.	6-0	218
53	Ribble, John	Fr.	6-2	220
34	Rojas, Chris	RF	5-11	200
44	Rutter, Josh	Sr.	6-3	222
48	Steinman, Wes	So.	6-2	226
32	Trantin, Jake	RF	6-1	232
Def	ensive Backs (15)			
26	Alvarado, Michael	So.	6-0	194
6	Caldwell, David	Jr.	5-11	213
24	Cottingham, Ben	So.	5-9	163
37	Cox, Derek	Sr.	6-1	186
46	Francis, Omar	Fr.	5-11	205
22	Houff, David	Sr.	6-1	199
42	Johnson, Fred	Jr.	6-1	190
17	Livingston, Robert	Jr.	6-3	195
49	Martin, Zachary	Fr.	5-10	185
29	Neal, James	RF	5-9	185
47	Newby, Mario "M.J."	So.	6-0	199
31	O'Connor, Jake	RF	6-0	189
27	Thompson, Brian	Fr.	5-11	185
3	Webb, B.W.	Fr.	5-11	175
38	Wells, Terrell	So.	5-10	180
Cno	cialists (4)			
84	Jones, Blake	Fr.	6-0	190
82	Kroeger, Sean	Fr.	6-0 6-2	190 160
87	Miller, David	FI. So.	6-2 6-0	180
87	Pate, Brian	50. Jr.	6-0 5-9	180
00	ו מנכ, טוומוו	11.	ל־נ	ر/۱



#### 2007 Game-By-Game Starters

Delaware	VMI	Liberty	Va. Tech	Towson	Villanova	Maine	UMass	Hofstra	JMU	Richmond
QB Phillips	Phillips	Phillips	Phillips	Phillips	Phillips	Phillips	Phillips	Phillips	Phillips	Phillips
TB Holmes	Holmes	Holmes	Viola	Marriner						
FB Archer*	Falbo	Archer*	Archer*	Archer*	Archer*	Archer*	Falbo	Archer*	Archer*	Archer*
WR McAulay	Mack	Nicholas	Nicholas	Nicholas	Dohse	Dohse	Dohse	Dohse	Dohse	Dohse
WR Mack	Dohse	Dohse	Dohse	Mack						
TE Atchison	Atchison	Atchison	Atchison	Atchison	Atchison	Atchison	Atchison	Atchison	Atchison	Atchison
LT Cochran	Cochran	Cochran	Cochran	Cochran	Cochran	Cochran	Cochran	Cochran	Cochran	Cochran
LG Grant	Grant	Grant	Grant	Grant	Grant	Grant	Grant	Grant	Grant	Grant
<u>C</u> Hiteshew	Hiteshew	Hiteshew	Hiteshew	Hiteshew	Hiteshew	Hiteshew	Hiteshew	Hiteshew	Hiteshew	Hiteshew
RG Muse	Muse	Muse	Muse	Muse	Muse	Muse	Muse	Muse	Muse	Muse
RT Stewart	Stewart	Stewart	Stewart	Stewart	Stewart	Stewart	Stewart	Stewart	Stewart	K. Hill
DE Herbert	Herbert	Herbert	Herbert	Herbert	Herbert	Herbert	0'Neill	0'Neill	0'Neill	0'Neill
DE Tracy	Tracy	Tracy	Tracy	Tracy	Tracy	Tracy	Tracy	Tracy	Tracy	Tracy
DT Lissemore	Lissemore	Lissemore	Lissemore	Lissemore	Lissemore	Stover	Lissemore	Lissemore	Lissemore	Lissemore
DT Jones	Jones	Jones	Jones	Jones	Toon	Toon	Herbert	Herbert	Herbert	Herbert
OLB O'Neill	Horvath	Horvath	Horvath	Steinman	0'Neill	0'Neill	Horvath	Horvath	Horvath	Horvath
ILB Rutter	Rutter	Rutter	Rutter	Rutter	Rutter	Rutter	Rutter	Rutter	Rutter	Rutter
<u>OLB Pigram</u>	Pigram	Francks	Francks	Francks						
SS Caldwell	Caldwell	Caldwell	Caldwell	Caldwell	Caldwell	Caldwell	Caldwell	Caldwell	Caldwell	Caldwell
FS Livingston	Livingston	Livingston	Livingston	Livingston	Livingston	Livingston	Livingston	Livingston	Livingston	Livingston
<u>CB</u> Harris	Harris	Harris	Harris	Harris	Harris	Harris	Harris	Harris	Harris	Harris
CB Cox	Сох									

\*W&M started with three wide receivers and no fullback.

#### Tribe in the Red Zone (2007 Season)

#### William and Mary Offense In the Red Zone

Opponent	WM In Red Zone	WM TDs	WM FGs	WM FG Missed	WM No Score	RZ Score %
Delaware	5	2	1	1	2	60.0
VMI	8	7	0	0	1	87.5
Liberty	6	5	1	0	0	100.0
Virginia Tech	2	0	1	1	1	50.0
Towson	2	1	1	0	0	100.0
Villanova	3	1	1	0	1	66.7
Maine	1	1	0	0	0	100.0
Massachusetts	6	3	1	2	2	66.7
Hofstra	2	2	0	0	0	100.0
James Madison	2	2	0	0	0	100.0
Richmond	4	3	0	0	1	75.0
TOTALS	41	27	6	4	8	80.5

#### **Opponents in the Red Zone**

Opponent	Opp. in RZ	Opp. TDs	Opp. FGs	Opp. FG Missed	Opp. No Score	Opp. Score %
Delaware	6	6	0	0	0	100.0
VMI	2	1	1	0	0	100.0
Liberty	8	4	2	0	2	75.0
Virginia Tech	4	2	2	0	0	100.0
Towson	6	1	3	0	2	66.7
Villanova	5	5	0	0	0	100.0
Maine	4	1	2	0	1	75.0
Massachusetts	6	6	0	0	0	100.0
Hofstra	7	5	1	0	1	.857
James Madison	9	7	2	0	0	100.0
Richmond	7	3	1	0	3	57.1
TOTALS	64	41	14	0	9	85.9

#### Individual Single-Game Highs (2007)

Pass Attempts:	
Pass Completions:	
	3, J. Phillips at VMI, 9/8; vs. Liberty, 9/15; vs. JMU, 11/10
Rushing Attempts:	
Rushing TDs:	
Receptions:	
Receiving Yards:	
Total Offensive Yards:	
All-Purpose Yards:	
Total Points:	
Points Kicking:	
Field Goals Made:	B. Pate vs. Liberty, 9/15; vs. Towson, 9/29; vs. UMass, 10/27
Field Goals Attempted:	
PATs Attempted:	9, B. Pate at VMI, 9/8
PATs Made:	9, B. Pate at VMI, 9/8
Punts:	
Punting Yards:	
Punting Average:	
Punt Returns:	3, R. Archer at Villanova, 10/6
Punt Return Yards:	21, R. Archer at Villanova, 10/6
Kickoff Returns:	
Kickoff Return Yards:	154, D. Caldwell vs. Liberty, 9/15
Interceptions: 2,	B. Cottingham at Richmond, 11/16;D. Cox vs. Towson, 9/29
Tackles:	15, D. Caldwell at VMI, 9/8; J. Rutter vs. Liberty, 9/15
Solo Tackles: 1	0, D. Caldwell vs. Towson, 9/29; M. Pigram vs. UMass, 10/27
	1.0, nine players, last - A. Tracy at Richmond, 11/16
Pass Breakups:	4, R. Livingston vs. Towson, 9/29

Page Attomate:	
-	
-	
-	
5	
	9, at VMI, 9/8
	80, at Maine, 10/13
	. Liberty, 9/15; vs. Towson, 9/29; vs. UMass, 10/27
	9, at VMI, 9/8
	9, at VMI, 9/8
Punts:	11, at Virginia Tech, 9/22
Punting Yards:	419, at Virginia Tech, 9/22
Punting Average:	
Punt Returns:	
Punt Return Yards:	
Kickoff Returns:	. 8, vs. Delaware, 8/30; vs. James Madison, 11/10
Kickoff Return Yards:	
	0; at VMI, 9/8; vs. Towson, 9/29; vs. UMass, 10/27
Fumble Return Yards:	
Turnovers Gained:	4, vs. UMass, 10/27
Turnovers Lost:	
Sacks:	
Third Down Conv. %:	
	13, vs. Liberty, 9/15
	,, ,, ,, ,

#### 2007 Game-By-Game Individual Highs

<u>Opponent</u>	Pass Att.	Pass Yards	Rushes	Rush. Yds	Receptions	Rec. Yds.	Tackles	TFLs	Sacks
Delaware	42, Phillips	433, Phillips	17, Holmes	53, Holmes	7, McAulay	162, McAulay	13, Pigram	1.0, Three players	1.0, Lissemore
at VMI	15, Phillips	242, Phillips	13, Marriner	107, Marriner	4, Dohse, Mack	77, Dohse	15, Caldwell	1.5, Caldwell	1.0, Francks
Liberty	28, Phillips	335, Phillips	23, Holmes	96, Holmes	6, Atchison	103, Atchison	15, Rutter	1.0, Tracy, Caldwell	none
at VT	40, Phillips	243, Phillips	10, Viola	42, Schonder	5, Atchison	81, Atchison	10, Caldwell	3.0, Tracy	1.0, four players
Towson	23, Phillips	179, Phillips	11, Marriner	42, Phillips	3, Archer, Nicholas	61, Mack	14, Caldwell	1.0, Three Players	none
<u>at Villanova</u>	30, Phillips	291, Phillips	16, Marriner	81, Marriner	6, Dohse	117, Dohse	9, Tracy	1.0, Three Players	none
at Maine	37, Phillips	255, Phillips	15, Marriner	44, Viola	7, Dohse	123, Dohse	9, Rutter, Caldwell	1.0, Tracy, Toon	1.0, Trac <u>y</u>
UMass	33, Phillips	170, Phillips	21, Marriner	86, Marriner	6, Atchison	65, Atchison	14, Pigram	1.0, Three players	1.0, Pigram
<u>at Hofstra</u>	22, Phillips	92, Phillips	14, Marriner	60, Marriner	4, Mack, Atchison	48, Mack	12, Rutter, Caldwell	1.0, Tracy, Johnson	none
JMU	24, Phillips	219, Phillips	10, two players	39, Riggins	6, Archer	128, Mack	11, Caldwell	2.0, O'Neill	none
at Richmond	43, Phillips	342, Phillips	11, Marriner	78, Marriner	10, Mack	201, Mack	12, Caldwell, Francks	2.0, Tracy	1.0, Tracy

### Team Single-Game Highs (2007)

Game 1 • William & Mary at N.C. State • Sept. 6, 2008 • 6 p.m. • Carter-Finley Stadium

# Opponent Highs / Long Plays

## 2007 Opponent Individual Single-Game Highs

-	
Rushing Attempts:	34, N. Williams (TU), 9/29; M. Lawrence (UMASS), 10/27
Rushing Yards:	
Rushing TDs:	
Receptions:	
Receiving Yards:	
Receiving TDs:	2,three times, last - R. Racher (UMASS), 10/27
Total Offensive Yards:	
All Purpose Yards:	
Total Points:	
Points Kicking:	14, J. Dunleavy (VT), 9/22
Points Rushing:	
Points Receiving:	12, three times, last - R. Racher (UMASS), 10/27
Field Goals Made:	
Field Goals Attempted:	
PATs Attempted:	
PATs Made:	
Punts:	
Punting Yards:	
Punting Average:	
Punt Returns: 4	I, E. Royal (VT), 9/22; M. Lee (TU), 9/29; J. Szczur (VU), 10/6
Punt Return Yards:	120, E. Royal (VT), 9/22
Kickoff Returns:	
Interceptions:	
Interception Yards:	
Tackles:	15, L. Swindell (VMI), 9/8
Solo Tackles:	
	3, M. Parker (UR), 11/16
	2.0, P. Sturdivant (VT), 9/22; M. Hanson (UMASS), 10/27
Pass Breakups:	
1	

2007 Opponent Team Single-Game Highs
Pass Attempts:
Pass Completions:
Passing Yards:
Passing TDs:
Yards Per Completion:
Rushing Attempts:
Rushing Yards:
Rushing TDs:
Yards Per Rush:
Total Yards:
Points Scored:
Touchdowns Scored:
Total Plays:
Field Goals Made:
Field Goals Attempted:
PATs Attempted:
PATs Made:
Punts:
Punting Yards:
Punting Average:
Punt Returns:
Punt Return Yards:
Kickoff Returns:
Kickoff Return Yards:
Kickoff Return Average:
Interceptions:
Interception Yards:
Forced Fumbles:
Fumble Return Yards:
Turnovers Gained:
Turnovers Lost:
Sacks:
Sacks Allowed:
First Downs:
Third Down Conversion %:         70.0, Delaware (7-10), 8/30
Fourth Down Conversion %:100.0 , Delaware(1-1), 8/30; JMU (1-1), 11/10
Penalties:
Penalty Yards:
Possession Time:

Tribe

#### 2007 Tribe Longest Plays of the Season

5	
-	
INT Return:	
Fumble Return:	
Punt:	
Field Goal:	
Drive:	. 98 yards, 11 plays, 3:03, TD, (Richmond), 11/17

#### 2007 Opponent Longest Plays of the Season

Rush:	
Rushing TD:	
Pass:	60, L. Coen to R. Rancher (UMass), 10/27
Passing TD:	60, L. Coen to R. Rancher (UMass), 10/27
Punt Return:	
Kickoff Return:	
INT Return:	
Fumble Return:	2, G. Miller (VU), 10/6; B. Ellis (UMass), 10/27
Punt:	
Field Goal:	
Drive:	90 yards, 11 plays, 4:45, TD, (JMU), 11/10

#### Tribe's Top Offensive Performances (2007)

#### **Top Passing Performances**

	P		
1.	433	Jake Phillips vs. Delaware	Aug. 30
2.	342	Jake Phillips at Richmond	Nov. 16
3.	335	Jake Phillips vs. Liberty	Sept. 15
4.	291	Jake Phillips vs. Villanova	0ct. 6
5.	255	Jake Phillips at Maine	0ct. 13
6.	243	Jake Phillips at Virginia Tech	Sept. 22
7.	242	Jake Phillips at VMI	Sept. 8
8.	219	Jake Phillips vs. JMU	Nov. 10
9.	179	Jake Phillips vs. Towson	Sept. 29
10.	170	Jake Phillips vs. UMass	0ct. 27

#### 400-yard+ Passing Games

Jake Phillips 1

#### 300-yard + Passing Games Jake Phillips 3

#### 200-yard+ Passing Games

8 Jake Phillips

#### **Top Rushing Performances**

<u>1.</u>	107	Courtland Marriner at VMI	Sept. 8
2.	96	DeBrian Holmes vs. Liberty	Sept. 15
3.	86	Courtland Marriner vs. UMass	0ct. 27
4.	81	Courtland Marriner at Villanova	0ct. 6
5.	78	Courtland Marriner at Richmond	Nov. 16
6.	60	Courtland Marriner at Hofstra	Nov. 3
7.	57	Tony Viola vs. Liberty	Sept. 15
8.	56	Tony Viola vs. VMI	Sept. 8
9.	54	Jake Phillips at Hofstra	Nov. 3
10.	49	DeBrian Holmes vs. Delaware	Aug. 30

#### 100-yard Rushing Games

**Courtland Marriner** 1

#### **Top Receiving Performances**

1. 201	Elliott Mack at Richmond	Nov. 16
2. 162	D.J. McAulay vs. Delaware	Aug. 30
3. 139	Drew Atchison vs. Delaware	Aug. 30
4. 128	Elliott Mack vs. JMU	Nov. 10
5. 123	Cameron Dohse at Maine	0ct. 13
6. 117	Cameron Dohse at Villanova	0ct. 6
7. 105	Elliott Mack at Villanova	0ct. 6
8. 103	Drew Atchison vs. Liberty	Sept. 15
9. 89	Cameron Dohse at Richmond	Nov. 16
10. 81	Drew Atchison at Virginia Tech	Sept. 22

#### **100-yard Receiving Games**

- Elliott Mack 3
- 2 Drew Atchison
- **Cameron Dohse** 2
- D.J. McAulay 1

#### Tribe's All-Time Top Offensive Performances

#### **Top Passing Performances**

- 433, Jake Phillips vs. Delaware, 8/30/07 1.
- 426, Dave Corley vs. Northeastern, 10/28/00 2.
- 409, Mike Potts at Towson, 11/4/06 3.
- 4. 406, Stan Yagiello vs. JMU, 9/28/85
- 5. 401, David Murphy at Marshall, 11/5/83
- 6. 399, Chris Garrity at ECU, 11/14/81
- 385, Greg DeGennaro at Bucknell, 9/20/86 7.
- 383, Kenny Lambiotte vs. Colgate, 9/6/86 8.
- 9. 381, Mike Cook at N. Iowa, 12/7/96\*
- 10. 378, Lang Campbell vs. Northeastern, 10/2/04
- 11. 373, Mike Cook vs. UNH, 10/24/98
- 12. 368, Lang Campbell at Liberty, 10/9/04
- 13. 360, Dave Murphy vs. Rutgers, 10/22/83
- 14. 355, Lang Campbell at Delaware, 10/23/04
- 15. 352, Mike Cook at Ga. Southern, 9/6/97
- 16. 346, Dave Corley vs. VMI, 9/14/02
- 17. 345, Chris Hakel vs. Delaware, 9/14/91 345, Stan Yagiello vs. Norfolk St., 9/14/85
- 19. 342, Jake Phillips at Richmond, 11/16/07

\*NCAA Playoff Game

#### **Top Rushing Performances**

- 1. 257, Phil Mosser at Ohio Wes., 10/3/70
- 219, Derek Fitzgerald vs. Penn., 10/14/95 2.
- 201, Alvin Porch at UConn., 10/18/97 3.
- 4. 198, Jon Smith at UNH, 10/19/02
- 189, Derek Fitzgerald at NU, 9/16/95 5.
- 189, Derek Fitzgerald vs. Villanova, 10/23/93
- 7. 186, Alvin Porch vs. Boston, 9/27/97
- 183, Alvin Porch vs. Delaware, 11/2/96 8.
- 181, Robert Green at Navy, 9/21/91 9.
- 10. 180, Robert Green at Citadel, 9/8/90
- 11. 177, Tyrone Shelton vs. ETSU, 11/4/89
- 177, Hameen Ali vs. Delaware, 10/10/98
- 13. 173, Alvin Porch vs. Richmond, 11/15/97
- 14. 172, Bill Bowman vs. WFU, 9/19/53
- 15. 171, Jim Kruis vs. Navy, 10/16/76
- 16. 170, Troy Keen at Furman, 9/17/94
- 17. 165, Elijah Brooks at Towson, 11/4/06 165, Robert Green vs. VMI, 10/13/90
- 19. 164, Tyrone Shelton at Furman, 11/3/90 164, Keith Fimian vs. Virginia, 9/18/76 342, Lang Campbell vs. Delaware, 12/4/04\*

#### **Top Receiving Performances**

- 244, Dominique Thompson at Delaware, 10/23/04 1.
- 240, David Conklin at VMI, 9/13/97 2.
- 226, Mike Sutton at Marshall, 11/5/83 3.
- 4. 221, Dominique Thompson at LU, 10/9/04
- 211, Kurt Wrigley vs. Richmond, 11/21/81 5.
- 201, Elliott Mack at Richmond, 11/16/07 6.
- 198, Ron Gilliam vs. JMU, 9/28/85 7.
- 195, Chris Rosier at UConn., 10/18/97 8.
- 194, Rich Musinski vs. Delaware, 9/28/02 9.
- 10. 191, Rich Musinski at URI, 10/25/03
- 185, Dominique Thompson vs. UD, 12/4/04\* 11.
- 184, Chris Rosier at URI, 10/7/00 12.
- 183, Glenn Bodnar at Colgate, 11/10/84 13.
- 182, Dave Szydlik vs. JMU, 9/28/85 14.
- 15. 168, Chris Rosier at JMU, 10/28/00
- 16. 164, Rich Musinski vs. UNH, 9/29/01
- 162, D.J. McAulay vs. Delaware, 8/30/07 17.
- 162, Dave Conklin vs. UConn., 11/14/98
- 19. 161, Rich Musinski at UMass, 9/1/01
- 20. 158, Harry Mehre vs. Lehigh, 9/17/88

\*NCAA Playoff Game

# Scoring Drives Chart

Tribe

#### William and Mary 2007 Scoring Drives

Opponent	-	Dlave	Varde	TOP	Docult	Quarter	Play
<u>Opponent</u> Delaware	<u>Obtained</u> Punt	<u>Plays</u> 20	Yards 80	8:23	<u>Result</u> FG	Quarter First	Pate 20-yard field goal
	Kickoff	20 5		8.25 2:07	TD	Thrid	
Delaware			61 54				Atchison 50-yard pass from Phillips
Delaware	Kickoff	3	54	0:33	TD	Fourth	Phillips 1-yard run
Delaware	Kickoff	4	68	1:34	TD	Fourth	McAulay 17-yard pass from Phillips
Delaware	Fumble	0	0	0:00	TD	Fourth	Wells 28-yard fumble return
VMI	Kickoff	8	73	2:58	TD	First	Holmes 8-yard run
VMI	Fumble	4	41	1:04	TD	First	Holmes 4-yard run
VMI	Punt	7	67	2:25	TD	Second	Mack 31-yard pass from Phillips
VMI	Kickoff	5	63	2:11	TD	Second	Holmes 4-yard run
VMI	Punt	2	27	0:29	TD	Second	Atchison 2-yard pass from Phillips
VMI	Downs	3	52	0:27	TD	Second	Dohse 22-yard pass from Phillips
VMI	Downs	7	72	3:31	TD	Third	Marriner 10-yard run
VMI	Kickoff	10	59	5:31	TD	Fourth	Schonder 6-yard run
VMI	Punt	9	53	4:28	TD	Fourth	Viola <u>4-yard run</u>
Liberty	Kickoff	10	69	3:32	TD	First-Second	Holmes 8-yard run
Liberty	Kickoff	5	69	1:59	TD	Second	Dohse 27-yard pass from Phillips
Liberty	Kickoff	4	41	0:39	FG	Second	Pate 43-yard field goal
Liberty	Interception	9	80	4:34	TD	Third	Holmes 5-yard run
Liberty	Kickoff	9	59	3:20	FG	Fourth	Pate 19-yard field goal
Liberty	Possession	5	25	-	TD	0T1	Atchison 15-yard pass from Phillips
Liberty	Possession	6	25	-	TD	0T2	Phillips 1-yard run
Virginia Tech	Punt	9	94	3:07	FG	Second	Pate 22-yard field goal
Towson	Kickoff	4	-4	1:58	FG	Second	Pate 36-yard field goal
Towson	Interception	4	89	0:46	TD	Second	Mack 61-yard pass from Phillips
Towson	Punt	3	45	0:23	TD	Second	Nicholas 38-yard pass from Phillips
Towson	Interception	4	3	0:56	FG	Third	Pate 41-yard field goal
Towson	Interception	3	25	1:18	TD	Third	Viola 2-yard run
Villanova	Kickoff	6	61	2:51	TD	First	Phillips 7-yard run
Villanova	Kickoff	10	80	3:59	TD	First	Dohse 24-yard pass from Phillips
Villanova	Kickoff	16	54	7:44	FG	Second	Pate 41-yard field goal
Villanova	Kickoff	2	73	0:20	TD	Third	Mack 73-yard pass from Phillips
Maine	Kickoff	8	65	1:49	TD	Second	Dohse 31-yard pass from Phillips
Maine	Downs	13	89	5:45	TD	Third	Dohse 33-yard pass from Phillips
Maine	Punt	13	90	4:21	TD	Fourth	Viola 3-yard run
UMass	Kickoff	10	42	4:08	FG	First	Pate 45-yard field goal
UMass	Downs	3	8	1:16	TD	First	Viola 1-yard run
UMass	Kickoff	8	73	3:27	TD	Second	Atchison 5-yard pass from Phillips
UMass	Interception	6	22	1:33	TD	Third	Phillips 1-yard run
UMass	Fumble	0	0	0:00	TD	Fourth	Pigram 42-yard fumble return
UMass	Fumble	0 4	-1	0.00 1:40	FG	Fourth	Pate 20-yard field goal
Hofstra	Downs	2	3	0:39	TD	First	Riggins 2-yard run
Hofstra	Kickoff	2	5 70	2:59	TD	Fourth	Marriner 16-yard pass from Potts
James Madison	Kickoff	3	64	1:12	TD	First	Marther 10-yard pass from Phillips
James Madison	Kickoff	5 6	04 71	2:39	TD	Second	Atchison 18-yard pass from Phillips
James Madison	Kickoff	12	71	6:16	TD TD	Third	Riggins 1-yard run
James Madison	Fumble	3	38	0:31	TD TD	Third Fourth	Marriner 23-yard pass from Phillips
James Madison	Punt	5	46	2:16	TD TD	Fourth	Archer 24-yard pass from Potts
Richmond	Kickoff	6	80	1:58	TD	Second	Atchison 4-yard pass from Phillips
Richmond	Kickoff	6	64	2:11	TD	Third	Phillips 1-yard run
Richmond	Downs	11	98	3:03	TD	Fourth	Mack 5-yard run



# The Last Time It Happened

Team Shut out an opponent	QB Opj
Was shut out0-14, at Delaware, 11/1/97 Consecutive shutoutsat Northeastern (32-0), at New Hampshire (39-0), 1995	Rus Hao
Scored 60-69 points	Rus Hai
Consecutive 50+ games	Tw
Passed for 400+ yards	Tw
Passed for 300+ yards	Ha Op
Rushed for 400+ yards	Hai Op
Rushed for 300+ yards	Hai Op
Had 600+ yds of total offense	Rus
Had 500-599 yds of total offense	Rus
Gained less than 100 yards total offense	Hac Opj
Gained less than 50 rush yards	Ha Op
Gained less than 50 pass yards	Hai Op
Intercepted five passes	Ret Ha
Scored a defensive touchdown	Ret Hao
Scored a special teams touchdown	Ret Hao
Scored defensive and special teams touchdowns	Blo
Recorded a safety	Hau Blo
Won in overtime	Ha
Tied an opponent	Ret Ha
Individual Passed for 400+ yds	Ha Op
Passed for 300+ yards	Ret Hai
Passed for 200+ yards	Ma Op
Passed for 6 touchdowns	Ma Op
Passed for 4+ touchdowns	Kic Op
Completed 30+ attempts	2-р Ор
QB pass/rush for 100 yards	2-р Ор

QB had 2 pass / 2 rush TDs	L. Campbell (2 pass, 2 rush), at North Carolina, 9/4/04 B. Savage (2 pass, 3 rush), at Hofstra, 11/3/07
Rushed for 200+ yards Had an opponent rush for 200+ yards	
Rushed for 100+ yards Had an opponent rush for 100+ yards	
Two players rush for 100 yards Two opponents rush for 100 yards	T. Keen (158), D. Fitzgerald (140), vs. URI, 10/7/95 R. Landers (171), G. Yancey (132), vs. JMU, 11/10/07
Two players with 100 receiving yds Two opponents with 100 receiving yards	C. Dohse (117), E. Mack (105), at Villanova, 10/6/07 D. Boler (155) and J. Long (108), at UD, 10/23/04
Had 200+ yards receiving Opponent had 200+ yards receiving	
Had 100+ yards receiving Opponent had 100+ yards receiving	
Had 30+ carries. Opponent had 30+ carries.	
Rushed for 4 touchdowns Opponent rushed for 4 touchdowns	
Rushed for 3 touchdowns Opponent rushed for 3 touchdowns	
Had 10+ receptions	
Had 3+ touchdown receptions	
Had TD Rushing/TD Receiving	B. Ore (1 rush, 1 receiving), at Virginia Tech, 9/22/07
Returned a kickoff for TD Had a kickoff returned for TD	S. Cason, 92 yards, vs. New Hampshire, 10/8/05 J. Mathis, 93 yards, vs. Hampton, 11/27/04
Returned a punt for TD	
Returned a blocked punt for TD	P. Weldon, 5 yards, at Richmond, 11/16/07
Blocked a field goal Had a field goal blocked	
Blocked a punt Had a punt blocked	B. Burrow, vs. Delaware, 11/12/05 D. Miller, at Richmond, 11/16/07
Returned a fumble for TD Had a fumble returned for TD	
Had 2+ interceptions	
Returned an INT for TD	
Made 4 Field Goals Opponent made 4 Field Goals	B. Sterba, vs. Northeastern, 10/28/01. M. Husted, at Virginia, 10/24/92.
Made 3 Field Goals Opponent made 3 Field Goals	
Kicked a 50+ yard Field Goal Opponent kicked a 50+ yard Field Goal	
2-point run Opponent 2-point run	
2-point reception Opponent 2-point reception	

#### **Individual Records**

Scoring Most Points 36, Bill Palese vs. Bridgewater, 1931

Most Touchdowns 6, Bill Palese vs. Bridgewater, 1931

Most PATs 9, B. Pate at VMI, 2007 8, Greg Kuehn vs. Liberty, 2005 8, Greg Kuehn vs. VMI, 2002 8, Terry Regan vs. Davidson, 1972

Most Field Goals 4, Chris Dawson vs. Lehigh, 1992 4, Brian Shallcross vs. VU, 1995 4, Brett Sterba vs. Northeastern, 2000

Total Offense Most Yards 462, Jake Phillips vs. Delaware, 2007 454, David Corley vs. Northeastern, 2000

Rushing Rush Attempts 37, Wes Meeteer vs. Davidson, 1969 37, Troy Keen vs. Northeastern, 1994 37, Derek Fitzgerald vs. Penn, 1995

Rushing Yards 257, Phil Mosser vs. Ohio Wesl., 1970

Passing Pass Attempts 53, Lang Campbell vs. UD, 2004 52, Mike Cook vs. UNH, 1998

*Completions* 35, Dave Murphy vs. Rutgers, 1983

Passing Yards 433, Jake Phillips vs. Delaware, 2007 426, David Corley vs. Northeastern, 2000

Touchdown Passes 6, Shawn Knight vs. Maine, 1993

Receiving Receptions 13, Rich Musinski vs. URI, 2003 13, Glen Bodnar vs. Colgate, 1984 *Receiving Yards* 244, Dominique Thompson at UD, 2004 240, Dave Conklin vs. VMI, 1997

*TD Receptions* 4, Dominique Thompson at UD, 2004 4, Vito Ragazzo vs. WFU, 1949 4, Corey Ludwig vs. Maine, 1993

Sacks 3.5, Luke Cullinane vs. VU, 1996

Interceptions 4, Jack Bruce vs. Richmond, 1947

#### **Individual Long Plays**

**Rush from scrimmage** 95 yds, John Truehart vs. Elon, 1934

Pass Completion 87 yds, Lang Campbell to Dominique Thompson at Delaware, 2004 87 yds, Dan Henning to Tom Scott vs. Navy, 1961

## Punt

77 yds, Russell Brown, 1972 77 yds, Joe Agee, 1975 77 yds, Jack Freeman, 1942

Punt Return 101 yds, Dale Worrall vs. Bridgewater, 1932

**Kickoff Return** 100 yds, Dick Pawlewicz vs. UVA, 1974

Run With Fumble 91 yds, Meb Davis vs. Columbia, 1926

Run with Interception 93 yds, Marvin Graham vs. Virginia Tech, 1946

Field Goal 53 yds, Steve Christie vs. ETSU, 1987 53 yds, Steve Christie vs. UVA, 1988 53 yds, Brett Sterba vs. Delaware, 2000

### **Team Records**

Most Points Scored 95, vs. Bridgewater, 1931

Most Points Allowed 93, by Delaware, 1915

Most Yards Gained 681, vs. Richmond, 1991

**Single-Game Records** 

Most Plays 100, vs. Virginia Tech, 1971

Rushing Yards 453, vs. Ohio Wesleyan, 1970 433, vs. Villanova, 1993 419, vs. Delaware, 1973 417, vs. Richmond, 1974 413, vs. VMI, 1993

Pass Attempts 55, vs. Virginia Tech, 1971

Pass Completions 35, vs. Rutgers, 1983

Passing Yards 498, vs. VMI, 1997 426, vs. Northeastern, 2000 414, vs. Miami (Ohio), 1982 412, vs. JMU, 1985 403, vs. East Carolina, 1981

First Downs

36, vs. VMI, 1991 36, vs. VMI, 1993 35, vs. Liberty, 2005

Most Interceptions 6, vs. Wake Forest, 1947

Best Defense Against the Run -39 yds, vs. Colgate, 1988 -39 yds, vs. Villanova, 1996 -11 yds, Quantico, 1967 -6 yds, vs. Liberty, 2005 -6 yds, vs. Villanova, 1993

**Best Defense Against the Pass** 9 yds, vs. UMass, 1995 9 yds, vs. East Carolina, 1980 9 yds, vs. Appalachian State, 1976 10 yds, vs. Furman, 1999 11 yds, vs. VMI, 1993

Active players in bold.

#### Quarterbacks

#### Jake Phillips, Sr. Passing Att. 43 ... (2) last at Richmond, 2007 Cmp. 25 . . . . vs. Delaware, 2007 Cmp. % 90.0 . . at Northeastern, 2005 Yards 433...vs. Delaware, 2007 73 . . . . at Villanova, 2007 Long TDs 4 . . . . . at Northeastern, 2005 INTs 3 . . . . . at Virginia Tech, 2007 7 . . . . . at Richmond, 2007 Sacked

#### Rushing

Att.	15 vs. James Madison, 2005
Yards	57 vs. James Madison, 2005
TDs	2 (2) last vs. Delaware, 2005
Long	30 at Richmond, 2007

Completion % - (Minimum 10 attempts)

#### **Running Backs**

DeBrian	Но	lmes, Sr.
---------	----	-----------

Rushing	
Att.	23 vs. Liberty, 2007
Yards	96 vs. Liberty, 2007
TDs	3 at VMI, 2007
Long	27 vs. New Hampshire, 2005

#### Receiving

Rec.	7 vs. Delaware, 2005
Yards	52 vs. Delaware, 2005
TDs	1 at VMI, 2005
Long	24 at Towson, 2006

#### **Courtland Marriner, So.**

Rushing	
Att.	21 vs. UMass, 2007
Yards	107 at VMI, 2007
TDs	1 at VMI, 2007
Long	25(2) last at Richmond, 2007

#### Receiving

Rec.	2 (3) last vs. JMU, 2007
Yards	19 at Hofstra, 2007
TD	1 (2) last vs. JMU, 2007
Long	23 vs. JMU, 2007

#### Thomas Schonder, So. Rushina

nusining	
Att.	9 at Virginia Tech, 2007
Yards	45 at VMI, 2007
TDs	1 at VMI, 2007
Long	29 at Virginia Tech, 2007

#### Receiving

Rec.	1(2) last vs. Towson, 2007
Yards	12 vs. Towson, 2007
TDs	0
Long	12 vs. Towson, 2007

#### Terrence Riggins, So.

Rushing	
Att.	8 vs. JMU, 2007
Yards	39 vs. JMU, 2007
TDs	1(2) last vs. JMU, 2007
Long	21 vs. JMU, 2007

#### Receiving

Rec.	2 vs. JMU, 2007
Yards	8 vs. JMU, 2007
TDs	0
Long	5 vs. JMU, 2007

#### Jimmy Hobson, So. (FB)

Rushing	
Att.	2 at VMI, 2007
Yards	8 at VMI, 2007
TDs	0
Long	4 at VMI, 2007

#### Receiving

Rec.	0
Yards	0
TDs	0
Long	0

#### Wide Receivers/Tight Ends

Elliott Mack, Sr. (WR)

Receiving	
Rec.	10 at Richmond, 2007
Yards	201at Richmond, 2007
TDs	1 (11) last vs. JMU, 2007
Long	73 at Villanova, 2007

#### Rushing

Att.	3 vs. Villanova, 2006
Yards	29 vs. Towson, 2005
TDs	1 at Richmond, 2007
Long	20 vs. Towson, 2005

#### R.J. Archer, Jr. (WR)

#### Receiving Rec. 6 .....(2) last vs. JMU, 2007 122...at Towson, 2006 Yards

TDs 1....vs. JMU, 2007 Long 46 . . . . at Liberty, 2006

#### Rushing

Att.	1 Twice, last at VT, 2007
All.	1 IWICE, IdSt dt V I, 2007
Yards	15 vs. Richmond, 2006
TDs	0
Long	15 vs. Richmond, 2006

#### Cameron Dohse, So. (WR)

Receiving	
Rec.	7 at Maine, 2007
Yards	123 at Maine, 2007
TDs	2 at Maine, 2007
Long	43 at Villanova, 2007

### Terreon Conyers, So. (WR)

Keceiving	
Rec.	1 at VMI, 2007
Yards	7 at VMI, 2007
TDs	0
Long	7 at VMI, 2007

#### .J. McAulay, Jr. (WR)

Receiving	
Rec.	7 vs. Delaware, 2007
Yards	162vs. Delaware, 2007
TDs	1(3) last vs. Delaware, 2007
Long	49 at Maryland, 2006

#### Rushing

Att.	1 (6) last vs. Delaware, 2007
Yards	17 vs. Richmond, 2006
TDs	0
Long	15 vs. Richmond, 2006

#### Eric Robertson, Jr. (WR)

Receiving	
Rec.	5 at Villanova, 2007
Yards	56 at Villanova, 2007
TDs	0
Long	21 vs. UMass, 2007

#### Rob Varno, Jr. (TE)

Receiving	
Rec.	3 at Maine, 2007
Yards	53 at VMI, 2007
TDs	0
Long	32 at VMI, 2007

\*NCAA Playoff Game

# **Defensive Individual Career Game Highs**

#### **Defensive Line**

Adrian Tracy, So. (DE)		
TT	10 vs. Hofstra, 2006	
UT	6 (3) last at Villanova, 2007	
AT	7 vs. Richmond, 2006	
Sacks	3.0 at Towson, 2006	
TFL	4.0 at Towson, 2006	
FF	1 (3) last at Richmond, 2007	
FR	0	
INT	1 vs. UMass, 2007	
PBU	1 (3) last at Richmond, 2007	

#### C.J. Herbert, Jr. (DE)

TT	9 at Hofstra, 2007
UT	3 at Villanova, 2007
AT	8 at Hofstra, 2007
Sacks	1.0 vs. Hofstra, 2006
TFL	1.0 (2) last at Villanova, 2007
FF	0
FR	0
INT	0
PBU	2 vs. Towson, 2007

#### Sean Lissemore, Jr. (DT)

TT	7 (2) last at VMI, 2007
UT	4 at Towson, 2006
AT	5 (4) last at Hofstra, 2007
Sacks	1.0 (2) last vs. Delaware, 2007
TFL	1.5vs. Richmond, 2006
FF	0
FR	0
INT	1 vs. Towson, 2007
PBU	0

#### Derek Toon, So. (DT)

TT	4 at Maine, 2007
UT	2 at Maine, 2007
AT	3 vs. Delaware, 2007
Sacks	0.5 at VMI, 2007
TFL	1.0 at Maine, 2007
FF	0
FR	0
INT	0
PBU	0

#### Michael Stover, So. (DT) 5 . . . . . at Richmond, 2007 TT

	5
UT	1 (3) last at Maine, 2007
AT	5 at Richmond, 2007
Sacks	0
TFL	0.5 at Richmond, 2007
FF	0
FR	0
INT	0
PBU	0

#### Linebackers Josl

FF

FR

INT

PBU

EIIIOBUONOIO		
Josh Rutter, Sr.		
TT	16 at Marshall, 2005	
UT	8 (2) last vs. JMU, 2007	
AT	12 at Marshall, 2005	
Sacks	1.0 at Virginia Tech, 2007	
TFL	1.0 (7) last at VT, 2007	
FF	1 vs. UMass, 2007	
FR	2 at VMI, 2007	
INT	1 at Richmond, 2005	
PBU	1 (5) last at Maine, 2007	
Michael Pigram, Sr.		
TT	14 vs. UMass, 2007	
UT	10(2) last, vs. UMass, 2007	
AT	8 vs. Delaware, 2007	
Sacks	1.0 vs. UMass, 2007	
TFL	1.0 (7) last vs. UMass, 2007	
гг	2 vs Villanova 2006	

#### 2 . . . . . vs. Villanova, 2006 1.....(2), last vs. UMass, 2007 1.....vs. UMass, 2007 0

#### Todd Reyher, Sr.

п	4 at Virginia Tech, 2007
UT	2 at Villanova, 2007
AT	3 (2) last at VT, 2007
Sacks	0
TFL	0.5 (2) last at Villanova, 2007
FF	0
FR	0
INT	0
PBU	2 vs. Liberty, 2005
100	2 V3. LIDCI (y, 2005

#### Nick Dewispelaere, So.

max bemispelacie, sol			
TT	8	.at VMI, 20	07
UT	5	.at VMI, 20	07
AT	3	.at VMI, 20	07
Sacks	0		
TFL	0		
FF	0		
FR	0		
INT	0		
PBU	0		
Evan Francks, So.			
TT	10	at Hofstra	2007

## TT

11	10 dl Hoistra, 2007
UT	6 at Richmond, 2007
AT	8 at Hofstra, 2007
Sacks	1.0 at VMI, 2007
TFL	1.0 at VMI, 2007
FF	0
FR	0
INT	0
PBU	1 at Richmond, 2007

#### Wes Steinman, So.

TT	5 at VMI, 2007		
UT	2 (3) last vs. UMass, 2007		
AT	3 (3) last at Maine, 2007		
Sacks	1.0 at VMI, 2007		
TFL	1.0 (2) last at Villanova, 2007		
FF	0		
FR	0		
INT	0		
PBU	0		

#### **Defensive Backs**

Derek Cox, Sr. (CB)		
TT	14 at Liberty, 2006	
UT	9 at Liberty, 2006	
AT	5 at Liberty, 2006	
Sacks	0	
TFL	1.0 (2) last vs. JMU, 2007	
FF	1 vs. Towson, 2005	
FR	1 (2) last vs. Maine, 2006	
INT	2 vs. Towson, 2007	
PBU	3 (2) last vs. Towson, 2007	

#### David Caldwell, Jr. (SS)

Daviu Caluwell, Jl. (55)		11	
	TT	15 at VMI, 2007	UT
	UT	10 vs. Towson, 2007	AT
	AT	10 at Hofstra, 2007	Sack
	Sacks	0	TFL
	TFL	1.5 at VMI, 2007	FF
	FF	1 at VMI, 2007	FR
	FR	0	INT
	INT	1 (2) last vs. Liberty, 2007	PBU
	PBU	1 (3) last vs. UMass, 2007	

#### Robert Livingston, Jr. (FS)

TT	10 vs. Delaware, 2007
UT	6 (3) last at Hofstra, 2007
AT	7 at Richmond, 2007
Sacks	0
TFL	0.5 (2) last at Richmond, 2007
FF	0
FR	0
INT	0
PBU	4 vs. Towson, 2007

#### David Houff, Sr. (DB)

TT	6 (2) last vs. Towson, 2007
UT	6 at Towson, 2006
AT	4 at Liberty, 2006
Sacks	0
TFL	0
FF	0
FR	0
INT	1 at Towson, 2006
PBU	1 at Towson, 2006

#### Michael Alvarado, So. (S)

FF

Michael A	livarado, So. (S)
TT	3 (2) last at VMI, 2007
UT	2(3) last vs. Liberty, 2007
AT	1 (3) last vs. JMU, 2007
Sacks	0
TFL	1.0 at VMI, 2007
FF	0
FR	0
INT	0
PBU	0
Terrell We	ells, So. (CB)
TT	4 at Virginia Tech, 2007
UT	3 vs. Towson, 2007
AT	3 at Virginia Tech, 2007
Sacks	0
TFL	0

ibe

#### 0 FR 1.....vs. Delaware, 2007 INT 0 PBU 0

#### Sheldon Alexander, Jr.

TT	7 vs. JMU, 2007
UT	4 vs. JMU, 2007
AT	3 vs. JMU, 2007
Sacks	0
TFL	0
FF	0
FR	0
INT	0
PBU	0



#### **Quarterbacks**

#### #11, Jake Phillips' Career Stats

<i>т</i> н,,,	unc i i	iiiiips v													
Year	G/S	Eff.	At-Co-In	Pct.	Yds	TD	Lg	Av/G	Rush	Yds	Avg.	TD	Lg	Av/G	
2005	10/6	145.8	192-123-7	64.1	1564	12	47	156.4	71	183	2.6	8	17	18.3	
2006	7/5	102.6	141-70-3	49.6	763	5	46	109.0	51	67	1.3	1	13	9.6	
2007	11/11	141.1	336-190-7	56.5	2801	19	73	254.6	99	192	1.9	5	30	17.5	
Totals	28/22	134.3	669-383-17	57.2	5128	36	120	183.1	221	442	2.0	14	30	15.8	

#### **Running Backs**

#### #8, DeBrian Holmes1Career Stats

Year	G/S	Att	Yds	Avg.	TD	Lg	Av/G	Rec	Yds	Avg.	TD	Lg	Av/G	
2005	11/0	56	304	5.4	1	27	27.6	16	121	7.6	1	19	11.0	
2006	11/0	44	225	5.1	1	25	20.5	18	110	6.1	0	24	10.0	
2007	3/3	49	191	3.9	5	20	63.7	4	40	10.0	0	18	13.3	
Totals	25/3	149	720	4.8	7	27	28.8	38	271	7.1	1	24	10.8	
#25 (0	urtland	Marrin	or's Ca	roor St	ate									
								_						
Year	G/S	Att	Yds	Avg.	TD	Lg	Av/G	Rec	Yds	Avg.	TD	Lg	Av/G	
2007	9/7	115	518	4.5	1	25	57.6	10	22	2.2	2	23	2.4	
"22 TL														
#33, IN	omas Sc	nonde	r's Care	er Sta	ts									
Year	G/S	Att	Yds	Avg.	TD	Lg	Av/G	Rec	Yds	Avg.	TD	Lg	Av/G	
2007	10/0	35	143	4.1	1	29	14.3	2	16	8	0	12	1.6	
#22 To	wan ca D	iaainc'	C - *	. Ctate										
	rrence R													
Year	G/S	Att	Yds	Avg.	TD	Lg	Av/G	Rec	Yds	Avg.	TD	Lg	Av/G	
2007	3/0	19	61	3.2	2	21	20.3	2	8	4	0	5	2.7	
#12 lin	amu Ual	hacan's	(	* (+-+-										
-	nmy Hol							0						

Year	G/S	Att	Yds	Avg.	ID	Lg	Av/G	Kec	Yds	Avg.	ID	Lg	Av/G
2007	10/0	2	8	4.0	0	4	0.8	0	0	0.0	0	0	0.0

#### Wide Receivers/Tight Ends

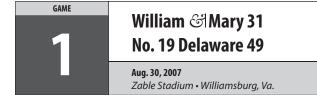
#### #2, Elliott Mack's Career Stats

#2, Elli	ott Mack	c's Care	er Stat	S									
Year	G/S	Rec	Yds	Avg.	TD	Lg	Av/G	Rush	Yds	Avg.	TD	Lg	Av/G
2005	10/1	21	371	17.7	4	47	37.1	2	21	10.5	0	29	2.1
2006	10/3	20	225	11.2	2	32	22.5	7	61	8.7	0	27	6.1
2007	11/9	46	849	18.5	5	73	77.2	6	34	2.3	1	19	1.3
Totals	31/13	87	1445	16.6	11	73	46.6	15	117	7.8	1	29	3.8
#16, R.	J. Archei	r's Care	er Stat	s									
Year	G/S	Rec	Yds	Avg.	TD	Lg	Av/G	Rush	Yds	Avg.	TD	Lg	Av/G
2006	11/7	30	489	16.3	0	46	44.5	1	15	15.0	0	15	1.4
2007	11/9	39	451	11.6	1	50	41.0	1	-1	-1.0	0	0	-0.1
Totals	22/16	69	940	13.6	1	50	42.7	2	14	7.0	0	15	0.7
#89, Er	ric Rober	tson's	Career	Stats									
Year	G/S	Rec	Yds	Avg.	TD	Lg	Av/G	Rush	Yds	Avg.	TD	Lg	Av/G
2006	4/0	0	0	0.0	0	0	0.0	0	0	0.0	0	0	0.0
2007	9/0	7	90	12.9	0	21	10.0	0	0	0.0	0	0	0.0
Totals	13/0	7	90	12.9	0	21	6.9	0	0	0.0	0	0	0.0
#81, Ca	ameron l	) ohse's	Caree	r Stats									
Year	G/S	Rec	Yds	Avg.	TD	Lg	Av/G	Rush	Yds	Avg.	TD	Lg	Av/G
2007	11/9	31	557	18.0	5	43	50.6	0	0	0.0	0	0	0.0
#88, Te	erreon Co	nyers	Career	Stats									
Year	G/S	Rec	Yds	Avg.	TD	Lg	Av/G	Rush	Yds	Avg.	TD	Lg	Av/G
2007	2/0	1	7	7.0	0	7	3.5	0	0	0.0	0	Ő	0.0
#4, D.J	. McAula	y's Car	eer Sta	ts									
	G/S	Rec	Yds	Avg.	TD	Lg	Av/G	Rush	Yds	Avg.	TD	Lg	Av/G
Year			10	24 5	0	39	5.4	1	-4	-4.0	0	Ő	-0.4
Year 2005	9/0	2	49	24.5	U								
	9/0 8/3	2 21	49 307	24.5 14.6	2	49	38.4	4	39	9.8	0	27	6.1
2005		-			-			4 1	39 6	9.8 6.0	0	-	6.1 6.0

#### #98, Rob Varno's Career Stats

Year	G/S	Rec	Yds	Avg.	TD	Lg	Av/G
2006	11/0	0	0	0.0	0	0	0.0
2007	11/11	11	115	10.5	0	32	10.5
Totals	22/0	11	115	10.5	0	32	5.2





WILLIAMSBURG (8/30/07) -- Omar Cuff tied a NCAA FCS record with seven touchdowns, including six rushing, to lead the 19th-ranked Blue Hens past W&M, 49-31, in the inaugural CAA Football game at Zable Stadium.

Despite a school-record 433 passing yards from Tribe quarterback Jake Phillips, the Delaware stole the show with a powerful offensive attack. Cuff ran for a career-high 244 yards and school-record six touchdowns on 30 attempts and also set a school record with seven total touchdowns, which included a 19-yard scoring catch from Joe Flacco.

Flacco completed 19 of 23 attempts for 202 yards with the one scoring pass to Cuff.

Cuff's six rushing touchdowns, and seven overall, were both conference records.

Phillips connected on 26 of 41 attempts with two touchdowns, surpassing the previous school record of 426 passing yards set by David Corley, Jr. against Northeastern in 2000.

D.J. McAulay finished with seven receptions for a career-high 162 yards and a touchdown, and tight Drew Atchison finished with six catches for a career-best 139 yards and a score.

DeBrian Holmes rushed for 53 yards, and Phillips added 29 yards rushing and a touchdown. W&M finished with 542 total yards of offense.

Terrell Wells scored on a 28-yard fumble return for the Tribe in the fourth.

	1	2	3	4	Final
Delaware	0	21	7	21	49
William and Mary	3	0	7	21	31

Scori	ng Summary		
Qtr	Team	Score	Time
1st	W&M	FG Pate 20	3:59
2nd	UD	Cuff 1 run (Striefsky kick)	14:57
	UD	Cuff 38 run (Striefsky kick)	10:51
	UD	Cuff 1 run (Striefsky kick)	2:09
3rd	W&M	Atchison 50 pass from Phillips (Pate kick)	12:53
	UD	Cuff 2 run (Striefsky kick)	9:08
4th	UD	Cuff 20 run (Striefsky kick)	14:54
	W&M	Phillips 1 run (Pate kick)	14:21
	UD	Cuff 19 pass from Flacco (Striefsky kick)	12:47
	W&M	McAulay 17 pass from Phillips (Pate kick)	11:13
	UD	Cuff 10 run (Striefsky kick)	9:06
	W&M	Wells 28 fumble return (Pate kick)	5:17
		W&M IID	

	VV Q(V)	00	
First Downs	26	26	
Rushes - Yards	33-109	46-281	
Att-Cmp-Int	42-26-0	23-19-0	
Pass Yards	433	202	
Total Offense	542	483	
Total Plays	75	69	
Fumbles - Lost	1-0	1-1	
3rd Down Conv.	4-14	7-10	
Penalties - Yards	7-67	4-45	
Sacks by - Yards	1-7	3-13	
Time of Possession	30:05	29:55	

Rushing - W&M: Holmes 17-53, Phillips 11-29 (TD), Marriner 4-21, McAulay 1-6. UD: Cuff 30-244 (6 TD), Michaud 7-39, Broyles 6-8, TEAM 1-(-3), Flacco 2-(-7).

Passing - W&M: Phillips 41-26-0, 433, 2 TD. UD: Flacco 23-19-0, 202, TD.

**Receiving** - *W&M*: McAulay 7-162 (TD), Atchison 6-139 (TD), Archer 5-58, Mack 4-53, Holmes 2-20, Otey 1-10, Marriner 1-(-9). *UD*: Michaud 5-75, Cuff 4-52 (TD), Mackey 2-19, Baker 2-14, Heydt 2-12, Agnone 2-8, Crosby 1-14, Love 1-8.

Defense - W&M: Pigram 13 (5 solo, TFL), Rutter 11, Livingston 10 (5 solo), Horvath 6 (FF, TFL, 4 solo), Cox 6, Lissemore 3 (TFL, sack), Wells 1 (28-yard FR for TD).

Attendance: 11,639; Time: 3:22; Weather: 80, Partly Cloudy



William 얍Mary 63 VMI 16

Sept. 8, 2007 Fosterl Stadium • Lexington, Va.

LEXINGTON, Va. (9/8/07) -- Jake Phillips and DeBrian Holmes paced a near flawless first-half offensive performance to help lead William and Mary to a 63-16 victory over VMI at Foster Stadium.

The Tribe picked up its first win of the season and 22nd consecutive victory over the Keydets in a series that dates back to 1905.

Phillips completed 13 of his 15 first-half attempts for 242 yards and three touchdowns, and Holmes rushed for three scores, as the Tribe raced out to a 42-10 halftime edge.

W&M went on to record over 500 yards of total offense for the second time in as many games, finishing with 524 to VMI's 271.

Cameron Dohse had four catches for 77 yards and a touchdown in his first start, and Elliott Mack recorded four receptions for 73 yards and a score.

Courtland Marriner led the ground attack with a career-high 107 yards and a touchdown on 13 attempts. Tony Viola and Thomas Schonder added rushing touchdowns for the Tribe.

David Caldwell led a solid defensive effort, collecting a career-best 15 total tackles, including nine solo stops and 1.5 tackles for loss. Josh Rutter recovered a pair of fumbles, and Evan Francks had a sack.

Brian Pate connected on all nine of his point-after attempts, setting a school record for extra points in a single game.

William and Mary VMI	<b>1 2</b> 14 28 3 7	<b>3 4</b> 7 14 0 6	<b>Final</b> 63 16	
<b>Scoring Summary</b> Otr Team	Score			
1st VMI	FG Sweeney 24			
W&M	Holmes 8 run (Pate ki	ck)		
W&M	Holmes 4 run (Pate ki			
2nd W&M	Mack 31 pass from Ph			
VMI	Abegesah 23 run (Sw		ck)	
W&M W&M	Holmes 4 run (Pate ki Atchison 2 pass from I		Data kick)	
W&M	Dohse 22 pass from P			
3rd W&M	Marriner 10 run (Pate			
4th VMI	Jackson 1 run (Kick bl			
W&M	Schonder 6 run (Pate	kick)		
W&M	Viola 4 run (Pate kick)			
	W&M		VMI	
First Downs	31		17	
Rushes - Yards	47-249		58-249	
Att-Cmp-Int	21-18-0		5-3-0	
Pass Yards	275		22	
Total Offense Total Plays	524 68		271 63	
Fumbles - Lost	08 2-1		03 3-2	
3rd Down Conv.	4-7		2-12	
Penalties - Yards	0-0		2-10	
Sacks by - Yards	2-9		0-0	
Time of Possession	27:41		32:19	

Rushing - W&M: Marriner 13-107 (TD), Viola 12-56 (TD), Schonder 6-45 (TD), Holmes 9-42 (3 TD), Hobson 2-8, Mack 2-7, Phillips 2-(-4), D. Miller 1-(-12). VMI: Abegesah 9-80 (TD), Robinson 16-52, Jackson 6-34 (TD), Itoka 4-31, Rainey-Wiles 11-19, Hughes 8-18, Collins 2-8, Maypray 2-7. Passing - W&M: Phillips 15-13-0, 242, 3 TD; Potts 6-5-0, 33. VMI: Robinson 4-2-0, 18; Hughes 1-1-0, 4.

Passing - W&M: Fining's 15-15-0, 424, 510, Folis 6-5-0, 53. WM: Robinson 4-2-20, 160, hugits 1-1-0, 4.
Receiving - W&M: Dobse 4-77 (TD), Mack 4-73 (TD), Varno 2-53, Archer 2-46, Holmes 2-20, Conyers 1-7, Dill 1-4, Atchison 1-2 (TD), Marriner 1-(-7). WMI: Rainey-Wiles 1-18, Maypray 1-4, Jackson 1-0.
Defense - W&M: Caldwell 15 (9 solo, 1.5 TFL, FF, PBU), Livingston 9 (6 solo), Dewispeleare 8, Rutter 8 (2 FR), Lissemore 7, Horvath 6 (3 solo), Francks 5 (TFL, sack), Herbert 4 (Blocked PAT), Jones 1 (TFL, FF).
Attendance: 6,830; Time: 2:36; Weather: 91, Sunny, Warm

Time 10:52 7:54 3:34 13:20 11:26 9:15 2:16 0:22 4:19 14:08 8:37 1:48



## William යි Mary 48 Liberty 41 (2 OT)

2007 Results

\_\_\_\_\_

**Sept. 15, 2007** Zable Stadium • Williamsburg, Va.

WILLIAMSBURG (9/15/07) -- Jake Phillips scored on a 1-yard dive, and the Tribe defense came up with a big stop in double-overtime to defeat Liberty, 48-41, at Zable Stadium.

Phillips' 15-yard touchdown pass to Drew Atchison in the first overtime sent the game into the second extra session.

Phillips completed 20 of 28 attempts for 335 yards and three touchdowns in total and finished with 19 yards rushing, including the 1-yard keeper that proved to be the game-winner.

Atchison finished with six catches for 103 yards, and Cameron Dohse (27 yards) and Elliott Mack (7 yards) also had touchdown receptions.

DeBrian Holmes rushed for 96 yards on 28 carries and scored twice on the ground. Tony Viola rushed for 57 yards on 15 attempts, mainly coming in an impressive second-half and overtime performance.

Brian Pate kicked a pair of field goals, including a key career-long 43-yarder as time expired in the first half, and was perfect on six PAT attempts.

Josh Rutter paced the defense with 15 total tackles, and David Caldwell and Derek Cox each had interceptions.

		1 2 3	4 OT1 OT2	Final
Liber		7 6 6	15 7 0	41
Willia	am and Mary	0 17 7	10 7 7	48
Scori	ing Summary			
Qtr	Team	Score		Time
1st	LU	Jennings 2 run (Greenbau	n kick)	2:56
2nd	W&M	Holmes 8 run (Pate kick)		14:24
	LU	FG Greenbaum 37		8:06
	W&M	Dohse 27 pass from Phillip	s (Pate kick)	6:07
	LU	FG Greenbaum 31		0:39
	W&M	FG Pate 43		0:00
3rd	W&M	Holmes 5 run (Pate kick)		4:14
	LU	Bolden 13 pass from Smith		1:48
4th	W&M	Mack 7 pass from Phillips		13:28
	LU	Jennings 12 run (Greenbau	im kick)	12:11
	W&M	FG Pate 19	( ( )))	7:12
071	LU	Terrell 3 run (Jennings pas		0:16
0T1	LU	Jennings 25 run (Greenbau		
0T2	W&M W&M	Atchison 15 pass from Phil	lips (Pate Kick)	
012	WQIVI	Phillips 1 run (Pate kick)		-
		LU	W&M	
First I	Downs	24	30	
Rush	es - Yards	37-182	48-171	
	imp-Int	35-25-2	30-21-0	
Pass		203	353	
	Offense	385	524	
	Plays	74	78	
	oles - Lost	0-0	1-1	
	own Conv.	7-15	6-11	
	lties - Yards	9-70	13-87	
	s by - Yards	1-5	0-0	
Time	of Possession	29:14	30:46	

Rushing - W&M: Holmes 23-96 (2 TD), Viola 15-57, Phillips 9-19 (TD), TEAM 1-(-1). LU: Jennings 28-114 (2 TD), Terrell 7-58 (TD), Smith 1-7, Jackson 1-3.

Passing - W&M: Phillips 28-20-0, 335, 3 TD; Potts 2-1-0, 18. LU: Smith 37-25-2, 202, 2 TD.

Receiving - *W&M*: Atchison 6-103 (TD), Mack 5-71 (TD), Archer 3-56, Dohse 2-67 (TD), Viola 2-14, Varno 1-20, Nicholas 1-17, Falbo 1-5. *LU*: Turner 8-55, Crawford 5-50, Jackson 4-41, Bolden 4-35 (TD), Jennings 3-14 (TD), Luck 1-8.

Defense - W&M: Rutter 15 (7 solo), Harris 11 (7 solo, PBU), Caldwell 8 (TFL, INT), Pigram 8 (PBU), Tracy 6 (TFL), Cox 3 (INT, PBU).

Attendance: 9,329; Time: 3:30; Weather: 79, Clear



## William ය්Mary 3 No. 17 Virginia Tech 44

Sept. 22, 2007 Lane Stadium • Blacksburg, Va.

**BLACKSBURG, Va. (9/22/07)** -- Brandon Ore scored two first-half touchdowns, and the Virginia Tech defense and special teams each turned in big plays early to help the 17th-ranked Hokies cruise past William and Mary, 44-3, at Lane Stadium.

Virginia Tech went in front 6-0 on a pair of Jud Dunlevy field goals on its first two possessions, and Ore's 2-yard touchdown run extended the margin to 13-0.

Brandon Flowers returned an interception 49 yards for a touchdown, giving the Hokies a 20-0 edge, and Eddie Royal later returned a punt 60 yards for a touchdown to make it 34-0.

The Tribe, which saw its two-game winning streak snapped, scored its only points on a 22-yard field goal by Brian Pate.

Jake Phillips finished with 243 yards passing, completing 17-of-40 attempts, but was picked off three times. Drew Atchison was the Tribe's leading receiver with five catches for 81 yards. Joe Nicholas finished with 63 yards on two receptions, and R.J. Archer had three catches for 39 yards.

Against a stout defensive effort by the Tribe in the second half, Virginia Tech gained only 94 total yards and just four first downs. The Hokies finished with 287 total yards to the Tribe's 262.

Adrian Tracy recorded 3.0 tackles for loss, including one of the team's season-high four quarterback sacks. David Caldwell paced the Tribe with 10 total tackles, including one behind the line of scrimmage. Josh Rutter and Sean Lissemore also recorded sacks.

Thomas Schonder was the Tribe's leading rusher with 42 yards on nine carries, though W&M finished with a net of only five yards rushing.

Time 11:58 7:37 4:47 3:56 0:17 13:56 5:07 2:13 7:51

			1	2	3	4	Final
	m and Mary		0	3	0	0	3
Virgin	iia Tech		27	14	3	0	44
Scorii	ng Summary						
	Team	Score					
1st	VT	FG Dunle	evy 25				
	VT	FG Dunle	evy 27				
	VT	Ore 2 rur					
	VT	Flowers					/ kick)
	VT	Lewis 8 r					
2nd	VT	Royal 60		return	ı (Dun	levy	kick)
	W&M VT	FG Pate 2					(بارونار)
3rd	VT	Ore 34 p FG Dunle			IOF (D	unie	у кіск)
Jiu	VI	I U Dullio	vy 50				
			W	&M			VT
First D	Downs		13				12
Rushe	es – Yards		28	-5			38-133
	mp-Int			-19-3			27-151-
Pass Y	aras		25	-			154
	Offense		26	-			287
Total			74				65
	les - Lost		1-	-			1-0
	own Conv.			18			4-16
	ties - Yards			25 25			11-95 5-42
	by - Yards of Possession			25 1:57			30:03
mile	0110336331011		22				20.02

Rushing - W&M: Viola 10-17, Schonder 9-42, Archer 1-(-1), Potts 1-(-9), Phillips 6-(-27). VT: Lewis 10-43 (TD), Ore 10-25 (TD), Taylor 5-52, Holt 4-10, Pickle 2-8, Cheeseman 4-6, Glennon 1-(-10).

Passing - *W&M*: Phillips 40-17-3, 243; Potts 6-2-0,14. *VT*: Taylor 13-6-0, 72, TD; Glennon 9-5-0, 49; Holt 5-4-0, 33. Receiving - *W&M*: Atchison 5-81, Archer 3-39, Nicholas 2-63, Mack 2-30, Varno 2-10, Viola 2-4, Dohse 1-16, Falbo 1-10, Schonder 1-4. *VT*: Ore 4-48 (TD), Smith 2-39, Wheeler 2-15, Boone 1-14, Drager 1-9, Luckett 1-9, Hyman 1-8, Lewis 1-6, Whitaker 1-5, Perez 1-1.

Defense - W&M: Caldwell 10 (TFL), Tracy 6 (3.0 TFL, sack), Lissemore 5 (1.5 TFL, sack), Rutter 5 (Sack, PBU), Cox 3 (0.5 TFL), Jean-Pierre 3 (Sack).

Attendance: 66,233; Time: 3:14; Weather: 78, Partly Cloudy



## GAME William ි Mary 27 55 Sept. 29, 2007 Zable Stadium • Williamsburg, Va.

WILLIAMSBURG (9/29/07) -- Jake Phillips passed for two touchdowns, and the William and Mary defense came up with two big fourth quarter stops to secure a 27-22 victory over Towson in CAA Football action at Zable Stadium.

Phillips passed for 179 yards and also rushed for a season-high 42 yards to help W&M win its first home conference game since 2005. The Tribe also snapped a three-game losing streak in league games.

Towson pulled within 27-22 on Sean Schaefer's 29-yard touchdown pass to Demetrius Harrison with 10:55 remaining, but the Tigers couldn't avoid their third consecutive conference loss and fifth-straight defeat in the series.

Tony Viola rushed for 24 yards on six carries, including a 2-yard touchdown run in the third quarter that proved to be the difference.

Towson held a 422-284 advantage in total yards, but the Tribe defense forced three turnovers, in addition to the two timely stops late.

Derek Cox had two interceptions, and Sean Lissemore recorded his first career pick. David Caldwell led the defensive effort with 14 total tackles, including 10 unassisted stops.

Elliott Mack had a 61-yard touchdown reception, and Joe Nicholas turned in a 38-yard catch run for a touchdown as the Tribe erased a 13-0 deficit in a four-minute span in the second quarter. Brian Pate started the Tribe run with a 36-yard field goal and would later add a 41-yarder.

Courtland Marriner and Thomas Schonder each finished with 20 yards rushing. Nicholas and R.J. Archer each finished with three receptions.

Time

10:23

3:09 8:05

5:46

2:38

1:19

0:00

13:09

			1	2	3	4	Final
Tows	on		10	6	0	6	22
Willia	im and Mary		0	17	10	0	27
Scori	ng Summary						
Otr	Team	Score					
1st	TU	FG Bend	ivengo	o 27			
	TU	William	s 3 run	ı (Ben	civenc	io kic	k)
2nd	TU	FG Bend					,
	W&M	FG Pate					
	W&M	Mack 61	pass	from F	hillip	s (Pat	te kick)
	W&M						Pate kick
	TU	FG Bend					
3rd	W&M	FG Pate					

W&M	Viola 2 run (Pate kick)	ofor (Dece feiled)	7:48
4th TU	Harrison 29 pass from Scha	eler (Pass Talled)	10:55
	TU	W&M	
First Downs	24	12	
Rushes - Yards	44-214	33-105	
Att-Cmp-Int	40-21-3	23-10-1	
Pass Yards	208	179	
Total Offense	422	284	
Total Plays	84	56	
Fumbles - Lost	3-0	1-0	
3rd Down Conv.	5-16	4-15	
Penalties - Yards	7-45	3-35	
Sacks by - Yards	2-9	0-0	
Time of Possession	33:58	26:02	

Rushing - W&M: Marriner 11-20, Phillips 8-42, Schonder 7-20, Viola 6-24 (TD). TU: Williams 34-139 (TD), Castor 8-73, Schaefer 2-2.

Passing - W&M: Phillips 23-10-1, 179, 2 TD. TU: Schaefer 40-21-3, 208, TD.

Receiving - W&M: Nicholas 3-56 (TD), Archer 3-30, Mack 1-61 (TD), Dohse 1-17, Schonder 1-12, Atchison 1-3. TV: Lee 9-69, Harrison 5-75 (TD), Perry 2-30, Tongu 2-4, Cegles 1-11, Williams 1-10, Godlasky 1-9.

Defense - W&M: Caldwell 14 (10 solo, TFL), Pigram 9 (6 solo, TFL), Livingston 9 (6 solo, 4 PBU), Rutter 7, Tracy 6 (TFL, 6 solo), Cox 6 (2 INT, 3 PBU), Lissemore 3 (INT), Herbert 3 (2 PBU).

Attendance: 10,094; Time: 2:58; Weather: 80, Breezy, Clear

# William 샵Mary 24

Villanova 63

**0ct. 6, 2007** Villanova Stadium • Villanova, Pa.

VILLANOVA, Pa. (10/6/07) -- Villanova quarterback Antwon Young passed for four touchdowns and rushed for another in a 63-24 victory over William and Mary at Villanova Stadium.

Young completed 20 of 26 attempts for 216 yards and rushed for 38 yards on five attempts, and Villanova won its third straight in the series. The Wildcats' 63-point total was the highest against the Tribe in a league game.

W&M put itself in a big hole early, losing two fumbles on kickoff returns, both of which led to short Villanova touchdown drives. The Wildcats, which scored on its first five possessions, led 28-7 with 4:06 remaining in the opening quarter, before the Tribe offense took the field for the second time.

Jake Phillips passed for 291 yards and two touchdowns and also rushed for a score. Cameron Dohse recorded career-highs with six receptions and 117 yards and scored on a 24-yard pass from Phillips. Elliott Mack also went over the 100-yard receiving mark with 105 yards on three catches. Eric Robertson and Marshall Dill also set career marks for receptions with five and three, respectively.

Courtland Marriner rushed for 81 yards on 16 attempts, and Brian Pate connected on a 41-yard field goal attempt.

			1	2	3	4	Final	
	im and Mary		14	3	7	0	24	
Villan	iova		28	7	21	7	63	
Ccori	ng Summary							
Qtr	Team	Score						
					يا بيبيه	: -1.)		
1st	VU	Dicken 1				ICK)		
	W&M	Phillips 7						
	VU						rcoux kick)	
	VU						Marcoux kic	K)
	VU	Young 1						
	W&M	Dohse 24						
2nd	VU	Ragone 3	31 pas	s fror	n Atki	nson	(Marcoux ki	ck)
	W&M	FG Pate 4	1					
3rd	VU	Harvey 2	4 pass	from	ı Youn	g (M	arcoux kick)	
	VU	Sherry 4	pass f	rom	Young	(Mai	coux kick)	
	W&M	Mack 73	pass f	rom F	hillip	s (Pat	e kick)	
	VU	Babbaro	33 rur	n (Ma	rcoux	kick)	,	
4th	VU						(Marcoux ki	ck)
	-					,	,	,
			Wa	ßМ			VU	
First (	Downs		25				23	
Rushe	es - Yards		29	-70			40-233	
Att-C	mp-Int			-26-0	)		28-22-0	
Pass			39				272	
	Offense		46				505	
iotai	Unclise		70				505	

Att-Cmp-Int	48-26-0	28-22-0
Pass Yards	391	272
Total Offense	461	505
Total Plays	77	68
Fumbles - Lost	4-3	1-0
3rd Down Conv.	8-15	9-13
Penalties - Yards	2-15	10-99
Sacks by - Yards	0-0	5-32
Time of Possession	29:00	31:00

Rushing - W&M: Marriner 16-81, Phillips 8-(-9) (TD), Schonder 3-3, Viola 1-3, Mack 1-(-8). VU: Dicken 18-80 (TD), Ball 11-68, Young 5-38 (TD), Babbaro 2-35 (TD), Whitney 2-10, Ragone 1-3. Passing - W&M: Phillips 30-16-0, 291, 2 TD; Potts 18-10-0, 100. VU: Young 26-20-0, 216, 4 TD; Whitney 1-1-0 25,

TD; Atkinson 1-1-0, 31, TD. Receiving - W&M: Dohse 6-117 (TD), Robertson 5-56, Archer 5-47, Mack 3-105 (TD), Dill 3-24, Varno 2-20, Atchison 2-21, Marriner 1-1. VU: Sherry 7-105 (2 TD), Harvey 3-42 (TD), Babbaro 3-33 (TD), Atkinson 3-26 (TD),

Ridley 2-20, Ragone 1-31 (TD), Szczur 1-8, Bradway 1-5, Dicken 1-2. Defense - *W&M*: Tracy 9 (6 solo), Pigram 8 (5 solo, TFL), Livingston 7, Herbert 3 (TFL), Steinman 2 (TFL). Attendance: 8,721; Time: 3:11; Weather: 81, Clear

Time 12:13 9:14 7:21 6:18

4:06

0:07 12:23

4:33

9:27

3:17

2:51

0:40

7:31



# William & Mary 21 Maine 20

2007 Results

Oct. 13, 2007 Alfond Stadium • Orono, Maine

ORONO, Maine (10/13/07) -- Tony Viola's fourth-quarter touchdown run, and a strong defensive effort in the second half helped William and Mary hang on for a 21-20 victory at Maine.

Jake Phillips passed for 255 yards and two touchdowns, both to Cameron Dohse, and engineered two long second-half scoring drives, but it was Viola's late hard running and the defense limiting Maine to two fourth-guarter field goals that secured the Tribe's second CAA win.

Viola finished with 44 yards rushing with 36 of those yards coming on nine fourth-quarter attempts. Viola's 3-yard run with 11:13 remaining capped a 90-yard, 13-play drive that gave W&M its first lead, 21-14.

Maine, which managed only one first down on five third down tries and 132 total yards in the second half, reached the Tribe 12-vard line on its next possession but settled for a 32-vard field goal after Adrian Tracy sacked Adam Farkes on third down.

A fumbled punt snap after a three-and-out gave it right back to Maine deep in Tribe territory at the 24-yard line, but the Black Bears would again settle for three points after a big defensive stand

Dohse finished with seven receptions for 123 vards, both career highs, and scored on receptions of 31 and 33 yards. It was the second-straight 100-yard receiving game for the redshirt freshman.

Elliott Mack finished with five receptions for 53 yards, and R.J. Archer had four catches for 29 yards. Thomas Schonder rushed for 34 yards on carries, and Courtland Marriner ran for 33 yards.

Josh Rutter paced the defensive effort with 9 total tackles, and Derek Cox recorded eight unassisted stops. Adrian Tracy recorded a solo pass sack, and Derek Toon had an unassisted tackle for loss on a fourth down play in the first half.

William and Mary Maine	(	<b>1 2</b> 0 7 7 7	<b>3</b> 7 0	4 7 6	<b>Final</b> 21 20	
Scoring Summary Qtr Team 1st UM 2nd UM W&M 3rd W&M 4th W&M UM UM	Score Williams 20 Williams 31 Dohse 31 pa Dohse 33 pa Viola 3 run ( FG Donnelly FG Donnelly	pass fro ass from ass from (Pate kic / 32	Time 8:08 2:51 1:02 1:27 11:13 7:20 4:46			
First Downs Rushes - Yards Att-Cmp-Int Pass Yards Total Offense Total Plays Fumbles - Lost 3rd Down Conv. Penalties - Yards Sacks by - Yards Time of Possession		W&M 22 42-136 38-24-0 243 379 80 0-0 8-17 6-52 1-3 33:09			UM 19 40-249 19-11-0 125 374 59 0-0 2-10 6-60 1-9 26:51	

Rushing - W&M: Viola 10-44 (TD), Schonder 8-34, Marriner 15-33, Phillips 8-25. UM: Fluellen 30-197, Farkes 8-35, Cotrone 2-17.

Passing - W&M: Phillips 37-23-0, 255, 2 TD. UM: Farkes 19-11-0, 125, 2 TD.

Receiving - W&M: Dohse 7-123 (2TD), Mack 5-53, Archer 4-29, Varno 3-8, Atchison 2-14, Marriner 2-1, Nicholas 1-15. UM: Williams 4-69 (2 TD), Pierre 3-23, Cotrone 2-13, Fersner 1-15, Fluellen 1-5.

Defense - W&M: Rutter 10 (4 solo), Caldwell 9, Cox 8 (8 solo), Tracy 7 (TFL, sack), Harris 7, Livingston 6 (4 solo, PBU), Toon 4 (TFL).

Attendance: 7,122; Time: 3:07; Weather: 55, Partly Cloudy



## William & Mary 34 No. 4 Massachusetts 48

Zable Stadium • Williamsburg, Va.

Oct. 27, 2007

WILLIAMSBURG (10/27/07) -- Matt Lawrence rushed for three touchdowns in a big second half for fourth-ranked Massachusetts, as the Minutemen survived an upset bid by William and Mary with a wild 48-34 victory at Zable Stadium.

Lawrence ran for a career-high 186 yards on 34 attempts and kept UMass perfect in conference play with two rushing scores in the final four minutes.

W&M built a 24-13 lead with 6:36 remaining in the third guarter on Jake Phillips' 1-yard keeper, before UMass stormed back with 21 points in just over six minutes. Phillips rushed for a season-high 49 yards, had a 25-yard reception and also threw a 5-yard touchdown pass to Drew Atchison in the first half.

After falling behind, the Tribe put together a rally of its own, using a 42-vard fumble return for a touchdown by Michael Pigram, then a 22-yard fumble return by Josh Rutter to set up Brian Pate's 20-yard field goal that tied the game, 34-34, with 7:31 remaining.

Atchison led the Tribe receiving corps with six catches for 65 yards. Elliott Mack had three grabs for 26 yards, and R.J. Archer had three receptions for 24 yards. Courtland Marriner rushed for 86 vards on 21 attempts, and Tony Viola added a 1-vard touchdown run in the first half.

Pigram finished with 14 total tackles, including 10 solo and one guarterback sack, and also recorded his first career interception.

> Time 14:44 10:36 0:04 6:37 3:10 6:36 1:35 13:28 11:16 9:26 7:31 3:46 0:35

	achusetts		1 6	2 7	3 7	28	Final
Willia	m and Mary	I	0	7	7	10	34
Scori	ng Summary						
Qtr	Team	Score					
1st	UMASS	Racher 60 p	bass	from	Coen	ı (Rus	h failed)
	W&M	FG Pate 45	(D.				
2nd	W&M UMASS	Viola 1 run Rancher 7 p				(Koo	nnlin kick)
ZIIU	W&M	Atchison 5					
3rd	W&M	Phillips 1 ru				iib2 (i	are nicky
	UMASS	Lawrence 1				in kicl	()
4th	UMASS	Nelson 13 r					
	UMASS						oepplin kick)
	W&M W&M	Pigram 42 t FG Pate 20	tum	ble re	turn	(Pate	kick)
	UMASS	Lawrence 1	rur	(Koo	nnlin	kick)	
	UMASS	Lawrence 7					
				. (		,	
_				IASS			W&M
	Downs		25	170			23
	es - Yards			-179 -17-2			44-140 34-17-1
Pass Y	mp-Int /ards		21				34-17-1 195
	Offense		39	-			335
Total			71	-			78
	les - Lost		4-2	2			3-2
	own Conv.		6-1				4-13
	ties - Yards		9-8				3-30
	by - Yards		2-2				1-7
rime	of Possession		28	:> I			31:09

Rushing - W&M: Marriner 21-86, Phillips 13-49 (TD), Viola 8-6 (TD), Schonder 2-(-1). UMass: Lawrence 34-186 (3 TD), Nelson 6-50 (TD), Coen 2-(-12).

Passing - W&M: Phillips 33-16-1, 170 TD; Archer 1-1-0, 25. UMass: Coen 27-17-2, 218, 3 TD.

Receiving - W&M: Atchison 6-65 (TD), Mack 3-26, Archer 3-24, Robertson 2-34, Phillips 1-25, Dohse 1-18, Falbo 1-3. UMass: Moore 5-79, Omar 4-40, Lawrence 3-19, Racher 2-67 (2 TD), Jorgensen 1-8 (TD), Nelson 1-4, Zardas 1-1.

Defense - W&M: Pigram 14 (10 solo, 42-yard FR for TD, INT, sack), Rutter 8 (5 solo, FF, 22-yard FR), Caldwell 7 (7 solo, PBU), Cox 7 (6 solo, TFL), Herbert 6, Lissemore 3 (TFL), Tracy (INT).

Attendance: 10,178; Time: 3:10; Weather: 80, Overcast, Humid



# GAME William ය් Mary 14 No. 20 Hofstra 34 Nov. 3, 2007

Shuart Stadium • Hempstead, N.Y.

**HEMPSTEAD, N.Y. (11/3/07)** -- Hofstra quarterback Bryan Savage rushed for three touchdowns and passed for an additional two to lead the 20th-ranked Pride past William and Mary, 38-14, in CAA Football action at Shuart Stadium.

Hofstra won its second-straight in the series and snapped a two-game losing streak to keep its playoff hopes alive. Savage completed 15 of his 17 pass attempts, finishing with 196 yards through the air and rushed for 57 yards on 13 total attempts.

Though W&M would strike first, the Tribe fell victim to a dominating first-half performance by Savage and Hofstra and never recovered. W&M was limited to a season-low 138 yards passing and matched its season-high with three turnovers. The Tribe gained just 263 total yards.

Jake Phillips completed 12 of 22 attempts but finished with a season-low 92 yards passing with one interception. Phillips did rush for a season-high 54 yards but lost two second-half fumbles.

True freshman Terrence Riggins made his collegiate debut and gave the Tribe its first score of the game, a 2-yard run that was set up by a high Hofstra punt snap. Riggins finished with 11 yards on five carries. Courtland Marriner paced the ground game with 60 yards on 14 attempts.

Mike Potts entered the game in the fourth and completed 4-of-5 attempts, including a 16-yard touchdown pass to Marriner for the Tribe's only other score.

Elliott Mack had four receptions for 48 yards, and Drew Atchison recorded four receptions for 25 yards.

Josh Rutter and David Caldwell paced the defense with 12 tackles each.

William and Mary Hofstra	1 2 3 7 0 0 21 7 7	7	<b>Final</b> 14 38					
Scoring Summary Qtr Team 1st W&M HU HU 2nd HU 3rd HU 4th HU	Sullivan 6 pass from Sav Savage 1 run (Zarrilli kic Lewis 12 pass from Sava	ggins 2 run (Pate kick) avage 12 run (Zarrilli kick) ullivan 6 pass from Savage (Zarrilli kick) avage 1 run (Zarrilli kick) wis 12 pass from Savage (Zarrilli kick) avage 11 run (Zarrilli kick)						
W&M First Downs Rushes - Yards Att-Cmp-Int Pass Yards	Marriner 16 pass from P <b>W&amp;M</b> 18 31-125 27-16-1 138	otts (Pa	te kick) HU 22 52-160 17-15-0 196		6:54			
Total Offense Total Plays Fumbles - Lost 3rd Down Conv. Penalties - Yards Sacks by - Yards Time of Possession	263 58 2-2 5-11 4-20 0-0 23:56		256 69 1-0 9-15 4-32 2-14 36:04					

Rushing - *W&M*: Marriner 14-60, Phillips 12-54, Riggins 5-11 (TD). *HU*: Aime 23-81, Benjamin 15-57, Savage 13-57 (3 TD).

Passing - W&M: Phillips 22-12-1, 92; Potts 5-4-0, 46, TD. HU: Savage 17-15-0, 196, 2TD.

Receiving - W&M: Mack 4-48, Atchison 4-25, Dohse 2-26, Marriner 2-19 (TD), Falbo 2-6, Archer 1-10, Varno 1-4. HU: Carpenter 5-57, Sullivan 3-37 (TD), Lewis 2-57 (TD), Nelson 1-19, Manno 1-11, Benjamin 1-8, Cherilus 1-6. Aime 1-1.

Defense - W&M: Rutter 12 (8 solo), Caldwell 12, Francks 10, Livingston 9, Herbert 9, Tracy 8 (TFL), Johnson 2 (TFL).

Attendance: 3,151; Time: 2:32; Weather: 50, Overcast, Windy

## William ය්Mary 34 No. 16 James Madison 55

**Nov. 10, 2007** Zable Stadium • Williamsburg, Va.

WILLIAMSBURG (11/10/07) -- James Madison quarterback Rodney Landers rushed for 171 yards and two touchdowns, and Griff Yancey ran for three more scores to help the 16th-ranked Dukes roll past William and Mary, 55-34, at soldout Zable Stadium.

JMU scored on its first eight possessions and posted its highest point total in the rivalry, winning its fourth consecutive game in the series.

Landers set a JMU quarterback rushing record with his 171 yards on 18 attempts and also passed for another score, completing 9-of-15 attempts for 89 yards. Yancey rushed for 132 yards on 25 carries, as the Dukes netted 371 yards rushing.

Jake Phillips completed 14 of 24 attempts for 219 yards and three touchdowns, including a 52-yard scoring pass to Elliott Mack. Mack had five receptions for 128 yards.

Terrence Riggins scored on a 1-yard run, and Phillips threw an 18-yard scoring pass to Drew Atchison and a 23-yard touchdown pass to Courtland Marriner. Mike Potts came on in the fourth and threw a 24-yard touchdown pass to R.J. Archer, who had six catches for 74 yard.

Riggins was the Tribe's leading rusher with 39 yards in his second collegiate game. Marriner finished with 32 yards rushing on 10 attempts, and Phillips added 22 yards on 10 attempts.

		1	2	3	4	Final
Jame	s Madison	21	17	10	7	55
Willia	am and Mary	7	7	13	7	34
	ng Summary	<i>.</i>				
Qtr	Team	Score			(5.	
1st	W&M	Mack 52 pass				e kick)
	JMU	Yancey 1 run				
	JMU	Yancey 1 run				
2.1	JMU	Yancey 10 run				
2nd	JMU W&M	Bolton 10 run				(Data kick)
	JMU	Atchison 18 p Landers 10 ru				Pale KICK)
	JMU	FG Stannard 2		IIIIdiu	KICK)	
3rd	JMU	Landers 1 run		nard k	ick)	
510	JMU	FG Stannard 3	•	nurur	icity	
	W&M	Riggins 1 run		kick)		
	W&M				llips	(Phillips pass failed)
4th	JMU					Stannard kick)
	W&M	Archer 24 pas				
						W&M
Eirct I	Downs	2	onn Nn			18
	es - Yards	_	。 1-371			29-102
	mp-Int		6-9-0			27-17-0
Pass		8				253
	Offense	-	50			355
	Plays	7				56
	oles - Lost	1	-1			0-0
3rd D	own Conv.	8-	-13			0-9
Pena	lties - Yards	9.	-80			6-65
	s by - Yards		-18			0-0
Time	of Possession	3.	5:42			24:18

Rushing - W&M: Riggins 8-39 (TD), Marriner 10-32, Phillips 10-22, Mack 1-9. JMU: Landers 18-171 ( 2 TD), Yancey 25-132 (3 TD), Bolton 17-66 (TD), Noble 1-2.

Passing - W&M: Phillips 24-14-0, 219, 3 TD; Potts 3-3-0, 34, TD. JMU: Landers 15-9-0, 89, TD; Dudzik 1-0-0.

Receiving - W&M: Archer 6-74 (TD), Mack 5-128 (TD), Marriner 2-18 (TD), Riggins 2-8, Atchison 1-18 (TD), Dohse 1-7. JMU: Yancey 4-45, Williams 4-38, McCarter 1-6 (TD).

Defense - W&M: Caldwell 11 (8 solo, 0.5 TFL), Rutter 10 (8 solo), Francks 9 (0.5 TFL), Cox 7 (TFL), Alexander 7 (4 solo), O'Neill 6 (5 solo, 2.0 TFL). Attandarce 13 260: Timer 2:00: Worther: 45: Clear

Attendance: 12,259; Time: 3:00; Weather: 45, Clear

Time 13:48 9:31 5:04 0:44

13:02

10:23

5:38

0:16

13:51

8:57

2:41

2:10

9:35 2:33



## William ය් Mary 20 No. 7 Richmond 31

u. / niciliu J

Nov. 17, 2007 UR Stadium • Richmond, Va.

**RICHMOND, Va. (11/17/07)** -- Richmond's Josh Vaughan rushed for 132 yards and two touchdowns to help the seventh-ranked Spiders win their sixth-straight game and claim a share of the Colonial Athletic Association title with a 31-20 victory over William and Mary.

Jake Phillips passed for 342 yards and a touchdown, and Elliott Mack recorded career-highs with 10 receptions for 201 yards, but W&M couldn't overcome four turnovers, seven Richmond sacks and a blocked punt return for a touchdown by the Spiders.

Ben Cottingham had a pair of interceptions, and W&M denied four red-zone scoring chances by the Spiders, including two early that kept the Tribe in the game.

Vaughan's 16-yard run midway through the opening quarter was the game's first score.

A holding penalty slowed the Tribe's next possession, and W&M was forced to punt deep in its own territory. The Spiders' Joseph Forte blocked the attempt at the 2-yard line, and Patrick Weldon picked up the loose ball and hopped into the end zone to push the score to 14-0 with 11:39 remaining in the second.

The Tribe quickly answered with a six-play, 80-yard drive that culminated with a four-yard TD pass to from Phillips to Mack.

UR countered with another TD by Vaughan, this time a two-yard scamper with 7:47 showing, as the Spiders went into the locker room with a 21-6 lead.

After Richmond opened the second half with a field goal, W&M narrowed the deficit to 10 with a quick TD drive. A 41-yard competition to Mack set up the score, a run by Phillips from a yard out.

Richmond reclaimed a comfortable advantage, 31-14, when Ward found the end zone with a five-vard run later in the guarter.

Mack's five-yard touchdown run with 5:03 remaining in the fourth quarter would be the contest's final score.

	1	2	3	4	Final
William and Mary	0	6	7	7	20
Richmond	7	14	10	0	31

Scori	ng Summary			
Qtr	Team	Score		Time
1st	UR	Vaughan 16 run (Howard kick	)	7:38
2nd	UR	Weldon 5 block punt return (H	łoward kick)	11:39
	WM	Atchison 4 pass from Phillips (	Pate kick failed)	9:41
	UR	Vaughan 2 run (Howard kick)		7:47
3rd	UR	FG Howard 28		12:48
	WM	Phillips 1 run (Pate kick)		10:37
	UR	Ward 5 run (Howard kick)		3:47
4th	WM	Mack 5 run (Pate kick)		5:03
		W&M	UR	
First I	Downs	25	21	
Rush	es - Yards	31-87	54-232	
Att-C	mp-Int	45-23-1	21-11-2	
Pass	Yards	342	153	
Total	Offense	429	385	
	Plays	76	75	
Fumb	oles - Lost	3-3	1-0	

Rushing - *W&M*: Marriner 11-78, Riggins 6-11, Mack 2-6 (TD), Phillips 12-(-8)(TD). *UR*: Vaughan 28-132 (2 TD), Hightower 15-60, Ward 9-43 (TD), Team 2-(-3).

5-15

6-67 7-49

37:02

Hassing - W&M: Phillips 23-43-1, 342; Archerl0-1-0, 0; Team 0-1-0,0. UR: Ward 11-21-2, 153.
Receiving - W&M: Mack 10-201, Dohse 6-89, Archer 4-38, Falbo 1-11, Atchison 1-4 (TD). UR: Grayson 3-35, Monteverde 1-21, Mitchell 1-21, Vaughan 1-15, Riddel 1-12, Stewart 1-9, Crone 1-5, Ward 1-5, Rogers 1-0.

5-12

2-12

1-9

22.28

Montevered 1-27, which 1-27, vaughan 1-15, kiddet 1-12, stewart 1-9, clone 1-5, ward 1-5, kogets 1-0. Defense – W&M: Caldwell 12 (9 solo), Francks 12 (6 solo, 0.5 TFL, PBU), Livingston 9 (0.5 TFL), Horvath 8 (1.0 TFL), Tracy 7 (2.0 TFL), sack, FF, PBU), Cottingham 6 (2 INT, 0.5 TFL). Attendance: 7,652; Time: 3:16; Weather: 51, Partly sunny

## 2007 Season Honor Roll

Sports Network All-America Team Drew Atchison, TE - Honorable Mention

East-West Shrine Game Participant Drew Atchison, TE

All-CAA Football Conference Team Selections Derek Cox, DB - Third Team Jake Phillips, QB - Third Team Elliott Mack, WR - Third Team Brad Stewart, OL - Third Team

All-State (VaSID) Drew Atchison, TE - Second Team CAA Football Academic All-Conference Team Sheldon Alexander, DB Graham Falbo, FB Luke Hiteshew, OL Tim Kelley, OL Eric O'Brien, OL Brian Pate, PK Tom Schonder, RB

CAA Defensive Player of the Week Derek Cox - Oct. 1

**CAA Special Teams Player of the Week** Brian Pate - Sept. 17

CAA Rookie of the Week Cameron Dohse - Oct. 15

## 2007 Quarterback Club Players of the Week

Delaware O: Jake Phillips, QB D: Derek Cox, DB ST: Fred Johnson, DB

#### VMI Ov Jaka Dh

O: Jake Phillips, QB D: David Caldwell, DB ST: Brian Pate, PK

Liberty O: DeBrian Holmes, RB D: Josh Rutter, LB ST: R.J. Archer, WR/HO

Virginia Tech

O: Drew Atchison, TE D: Adrian Tracy, DE ST: David Caldwell, KR

Towson O: Brad Stewart, OL D: Robert Livingston, DB ST: Rob Varno, TE

Villanova O: Jake Phillips, QB Maine O: Cameron Dohse, WR D: Adrian Tracy, DE ST: Tony Viola, RB

UMass O: Brent Cochran, OL D: Michael Pigram, LB

Hofstra O: Courtland Marriner, RB D: Sean Lissemore, DL

James Madison O: Jake Phillips, QB D: Evan Francks, LB

Richmond O: Elliott Mack, WR D: Ben Cottingham, DB ST: Thomas Schonder, RB

*0: Offense D: Defense* 

30

3rd Down Conv.

Penalties - Yards

Sacks by - Yards

Time of Possession

Tribe



Tailback Courtland Marriner helped the Tribe offense average nearly 400 yards of total offense per game in 2007.

TEAM STATISTICS	W&M	OPP	INT RETURNS: #-YARDS	5		9-122		7-8	32
SCORING	319	427	KICK RETURN AVERAGI	E		21.7		17.7	
Points Per Game	29.0	38.8	PUNT RETURN AVERAG	iΕ		3.9		12.9	
FIRST DOWNS	243	241	INT RETURN AVERAGE			13.6		11.7	
Rushing	86	142	FUMBLES-LOST			18-12		16-6	
Passing	139	84	PENALTIES-YARDS			49-408		77	-683
Penalty	18	15	Average Per Game			37.1		62	.1
RUSHING YARDAGE	1299	2483	PUNTS-YARDS			46-1509	)	40	-1492
Yards gained rushing	1650	2751	Average Per Punt			32.8		37	.3
Yards lost rushing	351	268	Net punt average			25.5		36	.1
Rushing Attempts	395	514	TIME OF POSSESSION/	GAME		28:06		31:54	
Average Per Rush	3.3	4.8	3RD-DOWN CONVERSIONS			51/142		64/147	
Average Per Game	118.1	225.7	3rd-Down Pct			36%		44%	
TDs Rushing	19	33	4TH-DOWN CONVERSIONS			11/26		9/2	21
PASSING YARDAGE	3059	1842	4th-Down Pct			42%		43	%
Att-Comp-Int	381-217-7	260-168-9	SACKS BY-YARDS			10-60		31	-214
Average Per Pass	8.0	7.1	MISC YARDS			92		23	
Average Per Catch	14.1	11.0	TOUCHDOWNS SCORE	)		42		55	
Average Per Game	278.1	167.5	FIELD GOALS-ATTEMP	rs		9-16		15	-16
TDs Passing	21	19	PAT-ATTEMPTS			40-41		50	-51
TOTAL OFFENSE	4358	4325	HOME ATTENDANCE			53,449		99	,709
Total Plays	776	774	Games/Avg Per Gan	ne		5/10,700	0	6/	16,618
Average Per Play	5.6	5.6							
Average Per Game	396.2	393.2	Score By Quarters	1st	2nd	3rd	4th	OT	Total
KICK RETURNS: #-YARDS	57-1235	51-902	William and Mary	55	95	72	83	14	319
PUNT RETURNS: #-YARDS	12-47	26-336	Opponents	137	113	71	99	7	427
PUNT RETURNS: #-YARDS	12-47	26-336	Opponents	137	113	71	99		7




Tribe



Wide receiver Cameron Dohse hauled in 31 receptions and five touchdowns last season.



*Wide receiver R.J. Archer ranked second on the team with 39 receptions during the '07 season.* 



David Caldwell was the Tribe's top kick returner a year ago, totaling 486 yards.


RUSHING	GP A	tt Gain	Loss	Net	Avg	TD	lona	Avg/0
Courtland Marriner		15 565	47	518	4.5	1	25	57.6
Tony Viola	8 6		9	207	3.3	4	12	25.9
Jake Phillips	11 9		210	192	1.9	5	30	17.5
DeBrian Holmes	3 4		11	192	3.9	5	20	63.7
	10 3		11	143		<u> </u>	20	
Thomas Schonder	3 1		2	61	4.1 3.2	2		14.3
Terrence Riggins							21	20.3
Elliott Mack	11 6		20	14	2.3	1	19	1.3
Jimmy Hobson	10 2		0	8	4.0	0	4	0.8
D.J. McAulay	1 1	6	0	6	6.0	0	6	6.0
R.J. Archer	11 1	0	1	-1	-1.0	0	0	-0.1
Mike Potts	6 1	0	9	-9	-9.0	0	0	-1.5
David Miller	11 1	0	12	-12	-12.0	0	0	-1.
TEAM	7 4	-	19	-19	-4.8	0	0	-2.7
Total		95 1650		1299	3.3	19	30	118.
Opponents	11 5	14 2751	268	2483	4.8	33	48	225.7
PASSING GP	Effic	Att-Cm	n-Int	Pct	Yds	TD	Ina	Avg/0
Jake Phillips 11	141.07	336-190		56.5	2801	19	73	254.0
				62.5	245			
Mike Potts 6	130.45	40-25-0				2	24	40.8
R.J. Archer 11	103.33	3-1-0		33.3	25	0	25	2.
David Miller 11	-0.80	1-1-0		100.0	-12	0	0	0.0
TEAM 7	0.00	1-0-0		0.0	0	0	0	0.0
Total 11	138.91	391-21		57.0	3059	21	73	278.
Opponents 11	141.32	260-16	8-9	64.6	1842	19	60	167.
RECEIVING	GP	No.	Yds	Avg	TD	L	.ong	Avg/0
Elliott Mack	11	46	849	18.5	5		'3	77.
R.J. Archer	11	39	451	11.6	1		34	41.
Drew Atchison	11		475	14.0	6		50	43.
Cameron Dohse	11	31	557	18.0	5		13	50.0
Rob Varno	11	11	115	10.5	0		32	
Courtland Marriner	9		22	2.2	2		23	10. 2.4
D.J. McAulay	1	7	162	23.1	1		10	162.0
	5							
Joe Nicholas	9	7	151	21.6	1		3	30.2
Eric Robertson	-		90	12.9	0		21	10.0
Graham Falbo	11	6	35	5.8	0		1	3.
De Brian Holmes	3	4	40	10.0	0		8	13.
Marshall Dill	2	4	28	7.0	0	9		14.0
Tony Viola	8	4	18	4.5	0		0	2.
Thomas Schonder	10	2	16	8.0	0		2	1.0
Terrence Riggins	3	2	8	4.0	0	5		2.
Jake Phillips	11	1	25	25.0	0		25	2.
Matt Otey	8	1	10	10.0	0		0	1.
Terreon Conyers	2	1	7	7.0	0	7		3.
Total	11	217	3059	14.1	21	7	/3	278.
Opponents	11	168	1842	11.0	19	6	50	167.
	No.	Yds		vq	TD	٦	ng	
DIINT RETIIRNS				wy	עו	LU		
PUNT RETURNS				: 1	Δ			
R.J. Archer	8	41	5	5.1	0		10	
R.J. Archer Derek Cox	8 4	41 6	5 1	.5	0		6	
R.J. Archer Derek Cox Total	8 4 12	41 6 <b>47</b>	5 1 3	.5 . <b>9</b>	0 0		6 10	
R.J. Archer Derek Cox	8 4	41 6	5 1 3	.5	0		6	
R.J. Archer Derek Cox Total Opponents KICK RETURNS	8 4 12 26 No.	41 6 47 336 Yds	5 1 3 1 A	.5 3.9 2.9	0 0 2 TD		6 10 60 ng	
R.J. Archer Derek Cox Total Opponents KICK RETURNS David Caldwell	8 4 12 26 No. 20	41 6 47 336 Yds 486	5 1 3 1 4 2	.5 3.9 2.9 Vyg 4.3	0 0 2 TD 0		6 10 60 54	
R.J. Archer Derek Cox Total Opponents KICK RETURNS	8 4 12 26 No.	41 6 47 336 Yds	5 1 3 1 4 2 2	.5 (2.9 (2.9 (4.3 (2.9)	0 0 2 TD		6 10 60 54 34	
R.J. Archer Derek Cox Total Opponents KICK RETURNS David Caldwell	8 4 12 26 No. 20	41 6 47 336 Yds 486	5 1 3 1 4 2 2	.5 3.9 2.9 Vyg 4.3	0 0 2 TD 0		6 10 60 54	
R.J. Archer Derek Cox Total Opponents KICK RETURNS David Caldwell Thomas Schonder	8 4 26 No. 20 17	41 6 47 336 Yds 486 390	5 1 3 1 4 2 2 2 2	.5 (2.9 (2.9 (4.3 (2.9)	0 0 2 TD 0 0		6 10 60 54 34	
R.J. Archer Derek Cox Total Opponents KICK RETURNS David Caldwell Thomas Schonder Courtland Marriner Terrell Wells	8 4 26 No. 20 17 9 4	41 6 47 336 Yds 486 390 203 90	5 1 3 1 2 2 2 2 2 2 2 2 2	.5 3.9 2.9 44.3 22.9 22.6 22.5	0 0 2 TD 0 0 0 0		6 10 60 54 34 38 24	
R.J. Archer Derek Cox Total Opponents KICK RETURNS David Caldwell Thomas Schonder Courtland Marriner Terrell Wells Jimmy Hobson	8 4 26 No. 20 17 9	41 6 47 336 Yds 486 390 203 90 18	5 1 3 1 1 2 2 2 2 2 2 2 2 2 2 2 2 2 2 2 2	.5 <b>2.9</b> <b>2.9</b> <b>2.6</b> <b>2.5</b> <b>5.0</b>	0 0 2 TD 0 0		6 10 60 54 34 38 24 10	
R.J. Archer Derek Cox Total Opponents KICK RETURNS David Caldwell Thomas Schonder Courtland Marriner Terrell Wells Jimmy Hobson Graham Falbo	8 4 26 No. 20 17 9 4 3 1	41 6 47 336 Yds 486 390 203 90 18 9	5 1 3 1 2 2 2 2 2 2 2 2 2 2 2 2 2 2 2 2 2	.5 3.9 2.9 4.3 22.9 22.6 22.5 5.0 0.0	0 0 2 TD 0 0 0 0 0 0 0		6 10 60 54 34 38 24 10 9	
R.J. Archer Derek Cox Total Opponents KICK RETURNS David Caldwell Thomas Schonder Courtland Marriner Terrell Wells Jimmy Hobson Graham Falbo Elliott Mack	8 4 12 26 No. 20 17 9 4 3 1 1	41 6 47 336 Yds 486 390 203 90 18 9 17	5 1 3 1 2 2 2 2 2 2 2 2 2 2 2 2 2 2 2 2 2	.5 <b>3.9</b> <b>2.9</b> <b>2.6</b> <b>2.5</b> <b>3.0</b> <b>7.0</b>	0 0 2 TD 0 0 0 0 0 0 0 0 0 0		6 10 60 54 34 38 24 10 9 17	
R.J. Archer Derek Cox Total Opponents KICK RETURNS David Caldwell Thomas Schonder Courtland Marriner Terrell Wells Jimmy Hobson Graham Falbo Elliott Mack DeBrian Holmes	8 4 26 No. 20 17 9 4 3 1 1 1	41 6 47 336 Yds 486 390 203 90 18 9 17 7	5 1 3 1 2 2 2 2 2 2 2 2 2 2 2 2 2 2 2 2 2	.5 <b>2.9</b> <b>2.9</b> <b>2.6</b> <b>2.5</b> <b>5.0</b> <b>7.0</b> <b>7.0</b> <b>7.0</b> <b>7.0</b>	0 0 2 TD 0 0 0 0 0 0 0 0 0 0 0 0		6 10 60 54 34 38 24 10 9 17 7	
R.J. Archer Derek Cox Total Opponents KICK RETURNS David Caldwell Thomas Schonder Courtland Marriner Terrell Wells Jimmy Hobson Graham Falbo Elliott Mack	8 4 12 26 No. 20 17 9 4 3 1 1	41 6 47 336 Yds 486 390 203 90 18 9 17	5 1 3 2 2 2 2 2 2 2 2 2 2 2 2 2 2 2 2 2 2	.5 <b>3.9</b> <b>2.9</b> <b>2.6</b> <b>2.5</b> <b>3.0</b> <b>7.0</b>	0 0 2 TD 0 0 0 0 0 0 0 0 0 0		6 10 60 54 34 38 24 10 9 17	

## **2007 INDIVIDUAL STATISTICS**

Tribe



*Wide receiver Elliott Mack led the team with 880 all-purpose yards in 2007.* 




With 67 points, kicker Brian Pate was the Tribe's leading scorer last season.

			PATs							
SCORING	TD	FGs	Kick	Rush Rcv					Pts	
Brian Pate	0	9-16	40-41	0-0	0	0-0	0	0	67	
Drew Atchison	6	0-0	0-0	0-0	0	0-0	0	0	36	
Elliott Mack	6	0-0	0-0	0-0	0	0-0	0	0	36	
Jake Phillips	5	0-0	0-0	0-0	0-0 0		0	0	30	
Cameron Dohse	5	0-0	0-0	0-0	0	0-0	0	0	30	
DeBrian Holmes	5	0-0	0-0	0-0	0	0-0	0	0	30	
Tony Viola	4	0-0	0-0	0-0	0	0-0	0	0	24	
Courtland Marriner	3	0-0	0-0	0-0	0	0-0	0	0	18	
Terrence Riggins	2	0-0	0-0	0-0	0	0-0	0	0	12	
D.J. McAulay	1	0-0	0-0	0-0	0	0-0	0	0	6	
Michael Pigram	1	0-0	0-0	0-0	0	0-0	0	0	6	
R.J. Archer	1	0-0	0-0	0-0	0	0-0	0	0	6	
Terrell Wells	1	0-0	0-0	0-0	0	0-0	0	0	6	
Thomas Schonder	1	0-0	0-0	0-0	0	0-0	0	0	6	
Joe Nicholas	1	0-0	0-0	0-0	0	0-0	0	0	6	
Total	42	9-16	40-41	0-0	0	0-1	0	0	319	
Opponents	55	15-16	50-51	0-2	1	1-2	0	0	427	
TOTAL OFFENSE	G	Plays				Total		g/G		
Jake Phillips	11	435	192	2801		2993		2.1		
Courtland Marriner	9	115	518	0		518		7.6		
Mike Potts	6	41	-9	245				9.3		
Tony Viola	8	62	207	0		207	25.9			
DeBrian Holmes	3	49	191	0		191	63.7			
Thomas Schonder	10	35	143	0		143 1		4.3		
Terrence Riggins	3	19	61	0		61	20.3			
R.J. Archer	11	4	-1	25		24	2.2			
Elliott Mack	11	6	14	0		14	1.3			
Jimmy Hobson	10	2	8	0		8	0.8			
D.J. McAulay	1	1	6	0		6		6.0		
TEAM	7	5	-19	0		-19	-19 -2			
David Miller	11	2	-12	-12		-24	-	2.2		
Total	11	776	1299	3059	9	4358	39	6.2		
Opponents	11	774	2483	1842	2	4325	39	3.2		

FIELD GOALS Brian Pate	<b>FGM</b> 9-16	-FGA	<b>Pct</b> 56.2	<b>10-19</b> 1-1	<b>20-29</b> 3-3	<b>30-39</b> 1-4	<b>40-49</b> 4-8	<b>50</b> +	L <b>g Bk</b> 45 0
		_					·		
PUNTING	No.		Yds	Avg	Lor	2		120	Blkd
David Miller	43		1509	35.1	48	0	6	9	1
TEAM	3		0	0.0	0	0	0	0	2
Total	46		1509	32.8	48	0	6	9	3
Opponents	40		1492	37.3	52	2	9	16	0
ALL PURPOSE		G	Rush	Rec	PR	KOR	R IR	Tot	Avg/G
Elliott Mack		11	14	849	0	17	0	880	80.0
Courtland Mar	rinor	9	518	22	0	203	0	743	82.6
Cameron Dohs		11	0	557	0	0	0	557	50.6
Thomas Schon		10	143	16	0	390	0	549	54.9
David Caldwell		11	0	0	0	486	9	495	45.0
R.J. Archer		11	-1	451	41	0	0	491	44.6
Drew Atchison		11	0	475	0	0	0	475	43.2
Tony Viola		8	207	18	0	15	0	240	30.0
DeBrian Holme	λς	3	191	40	0	7	0	238	79.3
Jake Phillips		11	192	25	0	0	0	217	19.7
D.J. McAulay		1	6	162	0	0	0	168	168.0
Joe Nicholas		5	0	151	0	0	0	151	30.2
Rob Varno		11	0	115	0	0	0	115	10.5
Terrell Wells		11	0	0	0	90	0	90	8.2
Eric Robertson		9	0	90	0	0	0	90	10.0
Derek Cox		11	0	0	6	0	69	75	6.8
Terrence Riggi	٦S	3	61	8	0	0	0	69	23.0
Graham Falbo		11	0	35	0	9	0	44	4.0
Marshall Dill		2	0	28	0	0	0	28	14.0
Jimmy Hobson		10	8	0	0	18	0	26	2.6
Ben Cottingha	m	9	0	0	0	0	25	25	2.8
Michael Pigran	n	8	0	0	0	0	17	17	2.1
Matt Otey		8	0	10	0	0	0	10	1.2
Terreon Conyer	S	2	0	7	0	0	0	7	3.5
Adrian Tracy		11	0	0	0	0	2	2	0.2
Mike Potts		6	-9	0	0	0	0	-9	-1.5
David Miller		11	-12	0	0	0	0	-12	-1.1
TEAM		7	-19	0	0	0	0	-19	-2.7
Total		11	1299			123			2 523.8
Opponents		11	2483	184	2 33	6 902	82	564	5 513.2

Tribe



Defensive Leaders         GP         Solo         Act         Total         TL/Yds         No-Yds         Int-Yds         PBU         QBH         RV-RVs         FF         Kick         Sal           David Caldwell         11         61         46         107         55-16         -         1-9         2         -         1         -         -         -         1         -         -         -         -         1         - <th colspan="2"></th> <th colspan="5"> Tackles </th> <th colspan="3"> Passes Def </th> <th colspan="2"> Fumbles </th> <th>Blkd</th> <th></th>			Tackles					Passes Def			Fumbles		Blkd	
David Caldwell         11         61         46         107         55-16         -         1-9         2         -         -         1         -         -           losh Rutter         11         45         50         95         1.0-5         1.0-5         -         4         3-22         1         -         <	Defensive Leaders	GP	Solo			TFL/Yds	-Sacks- No-Yds						Kick	Saf
josh Rutter         11         45         50         95         1.0-5         1.0-5         .         4         .         3-22         1         .         .           Bobert Livingston         11         42         34         76         1.0-2         -         6         - <t< td=""><td></td><td></td><td>61</td><td>46</td><td></td><td></td><td></td><td></td><td></td><td></td><td>-</td><td></td><td></td><td></td></t<>			61	46							-			
Robert Livingston         11         42         34         76         1.0-7         -         6         -         1 <td></td> <td></td> <td></td> <td>50</td> <td></td> <td></td> <td>1.0-5</td> <td></td> <td>4</td> <td>-</td> <td>3-22</td> <td>1</td> <td>-</td> <td>-</td>				50			1.0-5		4	-	3-22	1	-	-
Michael Pigram         8         34         32         66         4.0-13         10.7         1-17         1         1         1-42         -         -         -           Adrian Tracy         11         33         30         63         9.5-30         3.0-16         1-2         1         1         -         1         -         1         1         -         -         -         -         -         -         1         1         -         -         -         -         1         1         1         1         1         1         1         1         1         1         1         1         1         1         1         -         -         1         1         1         1         1         1	Robert Livingston	11	42	34	76			-	6	-	-	-	-	-
Adrian Fracy       11       33       30       63       9.5-30       3.0-16       1-2       1       1       -       1       -       -       -         Evan Francks       11       20       31       51       2.5-9       1.0-6       -       369       5       -       1       -       -       -       -       -       -       -       -       -       -       -       -       -       -       -       -       1       -       -       -       -       -       1       -       -       -       -       -       -       -       -       -       -       -       1       1       -       -       -       -       -       -       -       -       -       -       -       -       -       -       -       -							1.0-7	1-17	1	1	1-42	-	-	-
Evan Francks         11         20         31         51         2.5-9         1.0-6         -         1         1         - <td></td> <td></td> <td></td> <td></td> <td></td> <td></td> <td></td> <td></td> <td>1</td> <td>1</td> <td></td> <td>1</td> <td>-</td> <td>-</td>									1	1		1	-	-
Derek (ox         11         35         16         51         3.5.4         -         3.69         5         -         -         -         -         -         1         -         -         1         -         -         1         -         -         1         -         -         1         -         -         1         -         -         1         -         -         1         -         -         1         -         1         -         1         -         1         -         1         -         1         -         1         -         1         -         1         -         1         -         1         -         1         -         1         1         -         1         -         1         -         1         -         1         -         1 <th1< th=""></th1<>	/	11	20	31	51			-	1	1	-	-	-	-
CJ. Herbert       11       10       34       44       25-5       -       -       2       -       -       1       -       -       1       -       -       1       -								3-69		-	-	-	-	-
Sean Lissemore       10       17       26       43       4.0-18       2.0-14       1-0       -       1       -       <	C.J. Herbert	11	10	34			-	-		-	-	-	1	-
Byan Horvath         8         14         25         39         2.0-2         -         -         -         -         -         1         1         -         -         -         -         2         -         -         1         -	Sean Lissemore		17	26	43		2.0-14	1-0		1	-	-	-	-
Max Harris       11       16       18       34       1.0-4       -       -       2       -		8							-	-	-	1	-	-
LJ.O'Neill       8       15       15       30       2.5-5       -							-	-	2	-	-	-	-	-
David Houffl       11       14       7       21         -							-	-		-	-	-	-	-
Derek Toon         10         6         15         21         3.0-10         0.5-2         -		11					-	-	-	-	-	-	-	-
Ben Cottingham       9       9       10       19       0.5-1       -       2-25       - <td></td> <td></td> <td></td> <td></td> <td></td> <td>3.0-10</td> <td>0.5-2</td> <td>-</td> <td>-</td> <td>-</td> <td>-</td> <td>-</td> <td>-</td> <td>-</td>						3.0-10	0.5-2	-	-	-	-	-	-	-
Todd Reyher       11       5       12       17       1.0-3       0.5-1       - <td></td> <td></td> <td></td> <td></td> <td></td> <td></td> <td></td> <td>2-25</td> <td>-</td> <td>-</td> <td>-</td> <td>-</td> <td>-</td> <td>-</td>								2-25	-	-	-	-	-	-
Michael Stover       10       4       12       16       0.5-1       -       -       1       -       -       -       -         Terrell Wells       11       5       8       13       -       -       -       -       128       - <td></td> <td>-</td> <td></td> <td></td> <td></td> <td></td> <td>0 5-1</td> <td></td> <td>-</td> <td>-</td> <td>-</td> <td>-</td> <td>-</td> <td>_</td>		-					0 5-1		-	-	-	-	-	_
Terrell Wells       11       5       8       13       -       -       -       -       -       1-28       -       -       -         Fred Johnson       11       7       5       12       1.0-35       -								_	-	1	-	-	-	-
Fred Johnson       11       7       5       12       1.0-35       -							-	-	-		1-28	-	-	-
Sheldon Alexander       5       7       5       12       -			-			10-35	-		-	-		-	-	_
Nick Dewispeleare       6       7       5       12       -			-				-	-	-	-	_	-	-	
Wes Steinman       7       6       5       11       1.0-2       -		-	,			-	-	-	-	-	-	-	-	-
Mike Alvarado       9       7       3       10       1.0-3       -		-				1 0-2	-	_	-	-	-	-	-	_
Bryan Jean-Pierre       9       4       4       8       1.5-10       1.0-9       -       1       -		9	-				-	-	-	-	-	-	-	-
Ryan Jones       9       3       2       5       0.5-0       -       -       -       -       -       1       -       -         Brian Pate       11       5       -       5       -       -       -       -       -       -       1-0       -       -       -         Rob Varno       11       4       1       5       - <td></td> <td>-</td> <td></td> <td></td> <td></td> <td></td> <td>10-9</td> <td>-</td> <td>1</td> <td>-</td> <td>-</td> <td>-</td> <td>-</td> <td>-</td>		-					10-9	-	1	-	-	-	-	-
Brian Pate       11       5       -       5       -       -       -       -       -       1-0       -       <		-	-							-	-	1	-	_
Rob Varno       11       4       1       5       -		-	-				-	-	-	-	1-0	•	-	_
Drew Atchison       11       3       1       4       -				1		-	-	-	-	-		-	-	-
Matt Otey       8       -       2       2       -						-		_	-	-	-	-	-	_
Elliott Mack       11       2       -       2       -       <			-			-	-	-	-	-	-	-	-	-
Carl Watts       4       2       -       2       -       -       -       1       -			2			-	-	-	-	-	-	-	-	-
David Miller       11       2       -       2       -       <						_			-	1	-	-	-	
Daniel Pulley       3       2       -       2       -       <				-		-	-	-	-		_	-	-	-
R.J. Archer       11       1       -       1       -       -       -       -       -       1       -       -       -       -       -       1       -       -       -       -       -       1       -       -       -       -       -       -       1       -       -       -       -       -       1       - <t< td=""><td></td><td></td><td></td><td>-</td><td></td><td>-</td><td>-</td><td>-</td><td>-</td><td>-</td><td>_</td><td>-</td><td>-</td><td>_</td></t<>				-		-	-	-	-	-	_	-	-	_
Cameron Dohse       11       1       -       1       -		-		-		-			-	-	_	1	-	-
D.J. McAulay       1       1       -       1       - <t< td=""><td></td><td></td><td>-</td><td>-</td><td>-</td><td>-</td><td>-</td><td>-</td><td>-</td><td>-</td><td>_</td><td>•</td><td>-</td><td>-</td></t<>			-	-	-	-	-	-	-	-	_	•	-	-
Tony Viola       8       -       1       1       -			-	-		_		-	-	-	_	-	-	_
Graham Falbo       11       1       -       1       -       <		-	-							-	_			
Marshall Dill         2         -         1         1         -         <		-			-									
Gareth Hissong         2         -         -         -         -         -         1         -														
TOTALS 11 450 456 906 49-178 10-60 9-122 25 7 6-92 6 1 -														
	Opponents	11	409	398	807	78-352	31-214	7-82	58	14	12-23	13	3	