

#### **2007 Tribe Football Results**

Overall: 4-7 CAA: 2-6 Home: 2-3 Away: 2-4

Date	Opponent	Location	Result	Attendance
Aug. 30	#19 Delaware	Williamsburg, Va.	L, 49-31	11,639
Sept. 8	at VMI	Lexington, Va.	W, 63-16	6,830
Sept. 15	Liberty	Williamsburg, Va.	W, 48-41 (ot)	9,329
Sept. 22	at #17 Virginia Tech	Blacksburg, Va.	L, 44-3	66,233
Sept. 29	Towson	Williamsburg, Va.	W, 27-22	10,094
0ct. 6	at Villanova	Villanova, Pa.	L, 63-24	8,721
Oct. 13	at Maine	Orono, Maine	W, 21-20	7,122
Oct. 27	#4 Massachusetts	Williamsburg, Va.	L, 48-34	10,178
Nov. 3	at #20 Hofstra	Hempstead, N.Y.	L, 38-14	3,151
Nov. 10	#16 James Madison	Williamsburg, Va.	L, 55-34	12,259
Nov. 16	at #7 Richmond	Richmond, Va.	L, 31-20	7,652

#### 2007 Season Honor Roll

**Sports Network All-America Team** Drew Atchison, TE - Honorable Mention

**East-West Shrine Game Participant** Drew Atchison, TE

#### **All-CAA Football Conference Team Selections**

Derek Cox, DB - Third Team Jake Phillips, QB - Third Team Elliott Mack, WR - Third Team Brad Stewart, OL - Third Team

All-State (VaSID)

Drew Atchison, TÉ - Second Team

#### **CAA Football Academic All-Conference Team**

Sheldon Alexander, DB Graham Falbo, FB Luke Hiteshew, OL Tim Kelley, OL Eric O'Brien, OL Brian Pate, PK Tom Schonder, RB

#### CAA Defensive Player of the Week

Derek Cox - Oct. 1

#### CAA Special Teams Player of the Week

Brian Pate - Sept. 17

#### CAA Rookie of the Week

Cameron Dohse - Oct. 15

#### Ouarterback Club Players of the Week

Quarterback Club I	Players of the Week
Delaware O: Jake Phillips, QB D: Derek Cox, DB ST: Fred Johnson, DB	Maine 0: Cameron Dohse, WR D: Adrian Tracy, DE ST: Tony Viola, RB
VMI O: Jake Phillips, QB D: David Caldwell, DB ST: Brian Pate, PK	<b>UMass</b> O: Brent Cochran, OL D: Michael Pigram, LB
Liberty 0: DeBrian Holmes, RB D: Josh Rutter, LB ST: R.J. Archer, WR/H0	Hofstra 0: Courtland Marriner, RB D: Sean Lissemore, DL
Virginia Tech O: Drew Atchison, TE D: Adrian Tracy, DE ST: David Caldwell, KR	James Madison O: Jake Phillips, QB D: Evan Francks, LB
<b>Towson</b> O: Brad Stewart, OL D: Robert Livingston, DB ST: Rob Varno, TE	Richmond O: Elliott Mack, WR D: Ben Cottingham, DB ST: Thomas Schonder, RB

0: Offense

D: Defense

D: Michael Pigram, LB ST: Special Teams

Villanova O: Jake Phillips, QB



GAME

### William & Mary 31 No. 19 Delaware 49

Aug. 30, 2007

Zable Stadium • Williamsburg, Va.

WILLIAMSBURG (8/30/07) -- Omar Cuff tied a NCAA FCS record with seven touchdowns, including six rushing, to lead the 19th-ranked Blue Hens past W&M, 49-31, in the inaugural CAA Football game at Zable Stadium.

Despite a school-record 433 passing yards from Tribe quarterback Jake Phillips, the Delaware stole the show with a powerful offensive attack. Cuff ran for a career-high 244 yards and school-record six touchdowns on 30 attempts and also set a school record with seven total touchdowns, which included a 19-yard scoring catch from Joe Flacco.

Flacco completed 19 of 23 attempts for 202 yards with the one scoring pass to Cuff. Cuff's six rushing touchdowns, and seven overall, were both conference records.

Phillips connected on 26 of 41 attempts with two touchdowns, surpassing the previous school record of 426 passing yards set by David Corley, Jr. against Northeastern in 2000.

D.J. McAulay finished with seven receptions for a career-high 162 yards and a touchdown, and tight Drew Atchison finished with six catches for a career-best 139 yards and

DeBrian Holmes rushed for 53 yards, and Phillips added 29 yards rushing and a touchdown. W&M finished with 542 total yards of offense.

Terrell Wells scored on a 28-yard fumble return for the Tribe in the fourth.

	1	2	3	4	Final
Delaware	0	21	7	21	49
William and Mary	3	0	7	21	31

Sco	rina	Summary

JCOII	ng Juninary		
Qtr	Team	Score	Time
1st	W&M	FG Pate 20	3:59
2nd	UD	Cuff 1 run (Striefsky kick)	14:57
	UD	Cuff 38 run (Striefsky kick)	10:51
	UD	Cuff 1 run (Striefsky kick)	2:09
3rd	W&M	Atchison 50 pass from Phillips (Pate kick)	12:53
	UD	Cuff 2 run (Striefsky kick)	9:08
4th	UD	Cuff 20 run (Striefsky kick)	14:54
	W&M	Phillips 1 run (Pate kick)	14:21
	UD	Cuff 19 pass from Flacco (Striefsky kick)	12:47
	W&M	McAulay 17 pass from Phillips (Pate kick)	11:13
	UD	Cuff 10 run (Striefsky kick)	9:06
	W&M	Wells 28 fumble return (Pate kick)	5:17

IID

	VV CXIVI	Uν
First Downs	26	26
Rushes - Yards	33-109	46-281
Att-Cmp-Int	42-26-0	23-19-0
Pass Yards	433	202
Total Offense	542	483
Total Plays	75	69
Fumbles - Lost	1-0	1-1
3rd Down Conv.	4-14	7-10
Penalties - Yards	7-67	4-45
Sacks by - Yards	1-7	3-13
Time of Possession	30:05	29:55

W.S.M

Rushing - W&M: Holmes 17-53, Phillips 11-29 (TD), Marriner 4-21, McAulay 1-6. UD: Cuff 30-244 (6 TD), Michaud 7-39, Broyles 6-8, TEAM 1-(-3), Flacco 2-(-7). **Passing - W&M**: Phillips 41-26-0, 433, 2 TD. *UD*: Flacco 23-19-0, 202, TD.

Receiving - *W&M*: McAulay 7-162 (TD), Atchison 6-139 (TD), Archer 5-58, Mack 4-53, Holmes 2-20, Otey 1-10, Marriner 1-(-9). *UD*: Michaud 5-75, Cuff 4-52 (TD), Mackey 2-19, Baker 2-14, Heydt 2-12, Agnone 2-8, Crosby 1-14, Love 1-8.

Defense - W&M: Pigram 13 (5 solo, TFL), Rutter 11, Livingston 10 (5 solo), Horvath 6 (FF, TFL, 4 solo), Cox 6, Lissemore 3 (TFL, sack), Wells 1 (28-yard FR for TD).

Attendance: 11,639; Time: 3:22; Weather: 80, Partly Cloudy

GAME	William & Mary 63 VMI 16
	<b>Sept. 8, 2007</b> Foster Stadium • Lexington, Va.

LEXINGTON, Va. (9/8/07) -- Jake Phillips and DeBrian Holmes paced a near flawless first-half offensive performance to help lead William and Mary to a 63-16 victory over VMI at Foster Stadium.

The Tribe picked up its first win of the season and 22nd consecutive victory over the Keydets in a series that dates back to 1905.

Phillips completed 13 of his 15 first-half attempts for 242 yards and three touchdowns, and Holmes rushed for three scores, as the Tribe raced out to a 42-10 halftime edge.

W&M went on to record over 500 yards of total offense for the second time in as many games, finishing with 524 to VMI's 271.

Cameron Dohse had four catches for 77 yards and a touchdown in his first start, and Elliott Mack recorded four receptions for 73 yards and a score.

Courtland Marriner led the ground attack with a career-high 107 yards and a touchdown on 13 attempts. Tony Viola and Thomas Schonder added rushing touchdowns for the Tribe.

David Caldwell led a solid defensive effort, collecting a career-best 15 total tackles, including nine solo stops and 1.5 tackles for loss. Josh Rutter recovered a pair of fumbles, and Evan Francks had a sack.

Brian Pate connected on all nine of his point-after attempts, setting a school record for extra points in a single game.

VMI	,		3	7	0	6	16		
Scori	ng Summary								
Qtr	Team	Score							
1st	VMI	FG Swe	eney 24	1					
	W&M	Holmes	8 run (	Pate k	(ick)				
	W&M	Holmes	4 run (	Pate k	(ick)				
2nd	W&M	Mack 3	1 pass f	rom P	hillip	s (Pat	e kick)		

William and Mary

IST	VIVII	FG Sweeney 24	10:52
	W&M	Holmes 8 run (Pate kick)	7:54
	W&M	Holmes 4 run (Pate kick)	3:34
2nd	W&M	Mack 31 pass from Phillips (Pate kick)	13:20
	VMI	Abegesah 23 run (Sweeney kick)	11:26
	W&M	Holmes 4 run (Pate kick)	9:15
	W&M	Atchison 2 pass from Phillips (Pate kick)	2:16
	W&M	Dohse 22 pass from Phillips (Pate kick)	0:22
3rd	W&M	Marriner 10 run (Pate kick)	4:19
4th	VMI	Jackson 1 run (Kick blocked)	14:08
	W&M	Schonder 6 run (Pate kick)	8:37
	W&M	Viola 4 run (Pate kick)	1:48

1/841

	VV Q IVI	VIVII
First Downs	31	17
Rushes - Yards	47-249	58-249
Att-Cmp-Int	21-18-0	5-3-0
Pass Yards	275	22
Total Offense	524	271
Total Plays	68	63
Fumbles - Lost	2-1	3-2
3rd Down Conv.	4-7	2-12
Penalties - Yards	0-0	2-10
Sacks by - Yards	2-9	0-0
Time of Possession	27:41	32:19

VATO NA

Rushing - W&M: Marriner 13-107 (TD), Viola 12-56 (TD), Schonder 6-45 (TD), Holmes 9-42 (3 TD), Hobson 2-8, Mack 2-7, Phillips 2-(-4), D. Miller 1-(-12). *VMI*: Abegesah 9-80 (TD), Robinson 16-52, Jackson 6-34 (TD), Itoka 4-31, Rainey-Wiles 11-19, Hughes 8-18, Collins 2-8, Maypray 2-7. **Passing - W&M**: Phillips 15-13-0, 242, 3 TD; Potts 6-5-0, 33. *VM*: Robinson 4-2-0, 18; Hughes 1-1-0, 4. Receiving - W&M: Dohse 4-77 (TD), Mack 4-73 (TD), Varno 2-53, Archer 2-46, Holmes 2-20, Conyers

1-7, Dill 1-4, Atchison 1-2 (TD), Marriner 1-(-7). *VMI*: Rainey-Wiles 1-18, Maypray 1-4, Jackson 1-0. Defense - W&M: Caldwell 15 (9 solo, 1.5 TFL, FF, PBU), Livingston 9 (6 solo), Dewispeleare 8, Rutter 8 (2 FR), Lissemore 7, Horvath 6 (3 solo), Francks 5 (TFL, sack), Herbert 4 (Blocked PAT), Jones 1

Attendance: 6,830; Time: 2:36; Weather: 91, Sunny, Warm

Time



3

GAME

### William & Mary 48 Liberty 41 (2 OT)

**Sept. 15, 2007** *Zable Stadium • Williamsburg, Va.* 

**WILLIAMSBURG (9/15/07)** -- Jake Phillips scored on a 1-yard dive, and the Tribe defense came up with a big stop in double-overtime to defeat Liberty, 48-41, at Zable Stadium.

Phillips' 15-yard touchdown pass to Drew Atchison in the first overtime sent the game into the second extra session.

Phillips completed 20 of 28 attempts for 335 yards and three touchdowns in total and finished with 19 yards rushing, including the 1-yard keeper that proved to be the gamewinner.

Atchison finished with six catches for 103 yards, and Cameron Dohse (27 yards) and Elliott Mack (7 yards) also had touchdown receptions.

DeBrian Holmes rushed for 96 yards on 28 carries and scored twice on the ground. Tony Viola rushed for 57 yards on 15 attempts, mainly coming in an impressive second-half and overtime performance.

Brian Pate kicked a pair of field goals, including a key career-long 43-yarder as time expired in the first half, and was perfect on six PAT attempts.

Josh Rutter paced the defense with 15 total tackles, and David Caldwell and Derek Cox each had interceptions.

	1	2	3	4 (	OT1	0T2	Final
Liberty	7	6	6	15	7	0	41
William and Mary	0	17	7	10	7	7	48

#### Scoring Summary

Qtr	Team	Score	Time
1st	LU	Jennings 2 run (Greenbaum kick)	2:56
2nd	W&M	Holmes 8 run (Pate kick)	14:24
	LU	FG Greenbaum 37	8:06
	W&M	Dohse 27 pass from Phillips (Pate kick)	6:07
	LU	FG Greenbaum 31	0:39
	W&M	FG Pate 43	0:00
3rd	W&M	Holmes 5 run (Pate kick)	4:14
	LU	Bolden 13 pass from Smith (Rush failed)	1:48
4th	W&M	Mack 7 pass from Phillips (Pate kick)	13:28
	LU	Jennings 12 run (Greenbaum kick)	12:11
	W&M	FG Pate 19	7:12
	LU	Terrell 3 run (Jennings pass from Smith)	0:16
0T1	LU	Jennings 25 run (Greenbaum kick)	
	W&M	Atchison 15 pass from Phillips (Pate kick)	
0T2	W&M	Phillips 1 run (Pate kick)	

	LU	W&M
First Downs	24	30
Rushes - Yards	37-182	48-171
Att-Cmp-Int	35-25-2	30-21-0
Pass Yards	203	353
Total Offense	385	524
Total Plays	74	78
Fumbles - Lost	0-0	1-1
3rd Down Conv.	7-15	6-11
Penalties - Yards	9-70	13-87
Sacks by - Yards	1-5	0-0
Time of Possession	29:14	30:46

**Rushing** - *W&M*: Holmes 23-96 (2 TD), Viola 15-57, Phillips 9-19 (TD), TEAM 1-(-1). *LU*: Jennings 28-114 (2 TD), Terrell 7-58 (TD), Smith 1-7, Jackson 1-3.

Passing - *W&M*: Phillips 28-20-0, 335, 3 TD; Potts 2-1-0, 18. *LU*: Smith 37-25-2, 202, 2 TD.

Receiving - W&M: Atchison 6-103 (TD), Mack 5-71 (TD), Archer 3-56, Dohse 2-67 (TD), Viola 2-14, Varno 1-20, Nicholas 1-17, Falbo 1-5. *LU*: Turner 8-55, Crawford 5-50, Jackson 4-41, Bolden 4-35 (TD), Jennings 3-14 (TD), Luck 1-8.

Defense - W&M: Rutter 15 (7 solo), Harris 11 (7 solo, PBU), Caldwell 8 (TFL, INT), Pigram 8 (PBU), Tracy 6 (TFL), Cox 3 (INT, PBU).

Attendance: 9,329; Time: 3:30; Weather: 79, Clear

4

### William ♂ Mary 3 No. 17 Virginia Tech 44

Sept. 22, 2007

Lane Stadium • Blacksburg, Va.

**BLACKSBURG, Va. (9/22/07)** -- Brandon Ore scored two first-half touchdowns, and the Virginia Tech defense and special teams each turned in big plays early to help the 17th-ranked Hokies cruise past William and Mary, 44-3, at Lane Stadium.

Virginia Tech went in front 6-0 on a pair of Jud Dunlevy field goals on its first two possessions, and Ore's 2-yard touchdown run extended the margin to 13-0.

Brandon Flowers returned an interception 49 yards for a touchdown, giving the Hokies a 20-0 edge, and Eddie Royal later returned a punt 60 yards for a touchdown to make it 34-0.

The Tribe, which saw its two-game winning streak snapped, scored its only points on a 22-yard field goal by Brian Pate.

Jake Phillips finished with 243 yards passing, completing 17-of-40 attempts, but was picked off three times. Drew Atchison was the Tribe's leading receiver with five catches for 81 yards. Joe Nicholas finished with 63 yards on two receptions, and R.J. Archer had three catches for 39 yards.

Against a stout defensive effort by the Tribe in the second half, Virginia Tech gained only 94 total yards and just four first downs. The Hokies finished with 287 total yards to the Tribe's 262.

Adrian Tracy recorded 3.0 tackles for loss, including one of the team's season-high four quarterback sacks. David Caldwell paced the Tribe with 10 total tackles, including one behind the line of scrimmage. Josh Rutter and Sean Lissemore also recorded sacks.

Thomas Schonder was the Tribe's leading rusher with 42 yards on nine carries, though W&M finished with a net of only five yards rushing.

	1	2	3	4	Final
William and Mary	0	3	0	0	3
Virginia Tech	27	14	3	0	44

#### Scoring Summary

Qtr	Team	Score	Time
1st	VT	FG Dunlevy 25	11:58
	VT	FG Dunlevy 27	7:37
	VT	Ore 2 run (Dunlevy kick)	4:47
	VT	Flowers 49 INT return (Dunlevy kick)	3:56
	VT	Lewis 8 run (Dunlevy kick)	0:17
2nd	VT	Royal 60 punt return (Dunlevy kick)	13:56
	W&M	FG Pate 22	5:07
	VT	Ore 34 pass from Taylor (Dunlevy kick)	2:13
3rd	VT	FG Dunlevy 38	7:51

	W&M	VT
First Downs	13	12
Rushes - Yards	28-5	38-133
Att-Cmp-Int	46-19-3	27-151-0
Pass Yards	257	154
Total Offense	262	287
Total Plays	74	65
Fumbles - Lost	1-0	1-0
3rd Down Conv.	3-18	4-16
Penalties - Yards	3-25	11-95
Sacks by - Yards	4-25	5-42
Time of Possession	29:57	30:03

Rushing - W&M: Viola 10-17, Schonder 9-42, Archer 1-(-1), Potts 1-(-9), Phillips 6-(-27). VT: Lewis 10-43 (TD), Ore 10-25 (TD), Taylor 5-52, Holt 4-10, Pickle 2-8, Cheeseman 4-6, Glennon 1-(-10). Passing - W&M: Phillips 40-17-3, 243; Potts 6-2-0,14. VT: Taylor 13-6-0, 72, TD; Glennon 9-5-0, 49; Holt 5-4-0, 33.

**Receiving - W&M**: Atchison 5-81, Archer 3-39, Nicholas 2-63, Mack 2-30, Varno 2-10, Viola 2-4, Dohse 1-16, Falbo 1-10, Schonder 1-4. *VT*: Ore 4-48 (TD), Smith 2-39, Wheeler 2-15, Boone 1-14, Drager 1-9, Luckett 1-9, Hyman 1-8, Lewis 1-6, Whitaker 1-5, Perez 1-1.

Defense - W&M: Caldwell 10 (TFL), Tracy 6 (3.0 TFL, sack), Lissemore 5 (1.5 TFL, sack), Rutter 5 (Sack, PBU), Cox 3 (0.5 TFL), Jean-Pierre 3 (Sack).

Attendance: 66,233; Time: 3:14; Weather: 78, Partly Cloudy

William & Mary 27 Towson 22 Sept. 29, 2007 Zable Stadium • Williamsburg, Va.

WILLIAMSBURG (9/29/07) -- Jake Phillips passed for two touchdowns, and the William and Mary defense came up with two big fourth quarter stops to secure a 27-22 victory over Towson in CAA Football action at Zable Stadium.

Phillips passed for 179 yards and also rushed for a season-high 42 yards to help W&M win its first home conference game since 2005. The Tribe also snapped a three-game losing streak in league games.

Towson pulled within 27-22 on Sean Schaefer's 29-yard touchdown pass to Demetrius Harrison with 10:55 remaining, but the Tigers couldn't avoid their third consecutive conference loss and fifth-straight defeat in the series.

Tony Viola rushed for 24 yards on six carries, including a 2-yard touchdown run in the third quarter that proved to be the difference.

Towson held a 422-284 advantage in total yards, but the Tribe defense forced three turnovers, in addition to the two timely stops late.

Derek Cox had two interceptions, and Sean Lissemore recorded his first career pick. David Caldwell led the defensive effort with 14 total tackles, including 10 unassisted

Elliott Mack had a 61-yard touchdown reception, and Joe Nicholas turned in a 38-yard catch run for a touchdown as the Tribe erased a 13-0 deficit in a four-minute span in the second guarter. Brian Pate started the Tribe run with a 36-yard field goal and would later

Courtland Marriner and Thomas Schonder each finished with 20 yards rushing. Nicholas and R.J. Archer each finished with three receptions.

			- 1	2	3	4	Finai	
Tows	on		10	6	0	6	22	
Willia	nm and Mary		0	17	10	0	27	
Scori	ng Summary							
Qtr	Team	Score						
1st	TU	FG Benc	ivenac	27				

Ųtr	leam	Score	Time
1st	TU	FG Bencivengo 27	10:23
	TU	Williams 3 run (Bencivengo kick)	3:09
2nd	TU	FG Bencivengo 20	8:05
	W&M	FG Pate 36	5:46
	W&M	Mack 61 pass from Phillips (Pate kick)	2:38
	W&M	Nicholas 38 pass from Phillips (Pate kick)	1:19
	TU	FG Bencivengo 37	0:00
3rd	W&M	FG Pate 41	13:09
	W&M	Viola 2 run (Pate kick)	7:48
4th	TU	Harrison 29 pass from Schaefer (Pass failed)	10:55

	TU	W&M
First Downs	24	12
Rushes - Yards	44-214	33-105
Att-Cmp-Int	40-21-3	23-10-1
Pass Yards	208	179
Total Offense	422	284
Total Plays	84	56
Fumbles - Lost	3-0	1-0
3rd Down Conv.	5-16	4-15
Penalties - Yards	7-45	3-35
Sacks by - Yards	2-9	0-0
Time of Possession	33:58	26:02

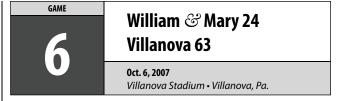
Rushing - W&M: Marriner 11-20, Phillips 8-42, Schonder 7-20, Viola 6-24 (TD). TU: Williams 34-139 (TD), Castor 8-73, Schaefer 2-2.

Passing - W&M: Phillips 23-10-1, 179, 2 TD. TU: Schaefer 40-21-3, 208, TD.

Receiving - *W&M*: Nicholas 3-56 (TD), Archer 3-30, Mack 1-61 (TD), Dohse 1-17, Schonder 1-12, Atchison 1-3. *TU*: Lee 9-69, Harrison 5-75 (TD), Perry 2-30, Tongu 2-4, Cegles 1-11, Williams 1-10,

Defense - W&M: Caldwell 14 (10 solo, TFL), Pigram 9 (6 solo, TFL), Livingston 9 (6 solo, 4 PBU), Rutter 7, Tracy 6 (TFL, 6 solo), Cox 6 (2 INT, 3 PBU), Lissemore 3 (INT), Herbert 3 (2 PBU).

Attendance: 10,094; Time: 2:58; Weather: 80, Breezy, Clear



VILLANOVA, Pa. (10/6/07) -- Villanova quarterback Antwon Young passed for four touchdowns and rushed for another in a 63-24 victory over William and Mary at Villanova Stadium.

Young completed 20 of 26 attempts for 216 yards and rushed for 38 yards on five attempts, and Villanova won its third straight in the series. The Wildcats' 63-point total was the highest against the Tribe in a league game.

W&M put itself in a big hole early, losing two fumbles on kickoff returns, both of which led to short Villanova touchdown drives. The Wildcats, which scored on its first five possessions, led 28-7 with 4:06 remaining in the opening quarter, before the Tribe offense took the field for the second time.

Jake Phillips passed for 291 yards and two touchdowns and also rushed for a score. Cameron Dohse recorded career-highs with six receptions and 117 yards and scored on a 24-yard pass from Phillips. Elliott Mack also went over the 100-yard receiving mark with 105 yards on three catches. Eric Robertson and Marshall Dill also set career marks for receptions with five and three, respectively.

Courtland Marriner rushed for 81 yards on 16 attempts, and Brian Pate connected on a 41-yard field goal attempt.

	1	2	3	4	Final
William and Mary	14	3	7	0	24
Villanova	28	7	21	7	63

Scori	ng Summary		
Qtr	Team	Score	Time
1st	VU	Dicken 10 run (Marcoux kick)	12:13
	W&M	Phillips 7 run (Pate kick)	9:14
	VU	Sherry 39 pass from Young (Marcoux kick)	7:21
	VU	Atkinson 16 pass from Young (Marcoux kick)	6:18
	VU	Young 1 run (Marcoux kick)	4:06
	W&M	Dohse 24 pass from Phillips (Pate kick)	0:07
2nd	VU	Ragone 31 pass from Atkinson (Marcoux kick)	12:23
	W&M	FG Pate 41	4:33
3rd	VU	Harvey 24 pass from Young (Marcoux kick)	9:27
	VU	Sherry 4 pass from Young (Marcoux kick)	3:17
	W&M	Mack 73 pass from Phillips (Pate kick)	2:51
	VU	Babbaro 33 run (Marcoux kick)	0:40
4th	VU	Babbaro 25 pass from Whitney (Marcoux kick)	7:31

W&M	VU
25	23
29-70	40-233
48-26-0	28-22-0
391	272
461	505
77	68
4-3	1-0
8-15	9-13
2-15	10-99
0-0	5-32
29:00	31:00
	25 29-70 48-26-0 391 461 77 4-3 8-15 2-15 0-0

Rushing - W&M: Marriner 16-81, Phillips 8-(-9) (TD), Schonder 3-3, Viola 1-3, Mack 1-(-8). VV: Dicken 18-80 (TD), Ball 11-68, Young 5-38 (TD), Babbaro 2-35 (TD), Whitney 2-10, Ragone 1-3. Passing - W&M: Phillips 30-16-0, 291, 2 TD; Potts 18-10-0, 100. VV: Young 26-20-0, 216, 4 TD; Whitney

1-1-0 25, TD; Atkinson 1-1-0, 31, TD.

Receiving - W&M: Dohse 6-117 (TD), Robertson 5-56, Archer 5-47, Mack 3-105 (TD), Dill 3-24, Varno 2-20, Atchison 2-21, Marriner 1-1. *VU*: Sherry 7-105 (2 TD), Harvey 3-42 (TD), Babbaro 3-33 (TD), Atkinson 3-26 (TD), Ridley 2-20, Ragone 1-31 (TD), Szczur 1-8, Bradway 1-5, Dicken 1-2.

**Defense** - **W&M**: Tracy 9 (6 solo), Pigram 8 (5 solo, TFL), Livingston 7, Herbert 3 (TFL), Steinman

Attendance: 8,721; Time: 3:11; Weather: 81, Clear



William & Mary 21
Maine 20

Oct. 13, 2007
Alfond Stadium • Orono, Maine

**ORONO, Maine (10/13/07)** -- Tony Viola's fourth-quarter touchdown run, and a strong defensive effort in the second half helped William and Mary hang on for a 21-20 victory at Maine

Jake Phillips passed for 255 yards and two touchdowns, both to Cameron Dohse, and engineered two long second-half scoring drives, but it was Viola's late hard running and the defense limiting Maine to two fourth-quarter field goals that secured the Tribe's second CAA win

Viola finished with 44 yards rushing with 36 of those yards coming on nine fourthquarter attempts. Viola's 3-yard run with 11:13 remaining capped a 90-yard, 13-play drive that gave W&M its first lead, 21-14.

Maine, which managed only one first down on five third down tries and 132 total yards in the second half, reached the Tribe 12-yard line on its next possession but settled for a 32-yard field goal after Adrian Tracy sacked Adam Farkes on third down.

A fumbled punt snap after a three-and-out gave it right back to Maine deep in Tribe territory at the 24-yard line, but the Black Bears would again settle for three points after a big defensive stand.

Dohse finished with seven receptions for 123 yards, both career highs, and scored on receptions of 31 and 33 yards. It was the second-straight 100-yard receiving game for the redshirt freshman.

Elliott Mack finished with five receptions for 53 yards, and R.J. Archer had four catches for 29 yards. Thomas Schonder rushed for 34 yards on carries, and Courtland Marriner ran for 33 yards.

Josh Rutter paced the defensive effort with 9 total tackles, and Derek Cox recorded eight unassisted stops. Adrian Tracy recorded a solo pass sack, and Derek Toon had an unassisted tackle for loss on a fourth down play in the first half.

			1	2	3	4	Final		
Willia	m and Mary		0	7	7	7	21		
Maine	·		7	7	0	6	20		
Scorir	ng Summary								
Qtr	Team	Score							Time
1st	UM	Williams	20 pa:	ss fro	m Farl	kes (I	Donnelly k	ick)	8:08
2nd	UM	Williams	31 pa:	ss fro	m Farl	kes (I	Donnelly k	ick)	2:51
	W&M	Dohse 31	pass	from	Phillip	os (Pa	ite kick)		1:02
3rd	W&M	Dohse 33	pass t	from	Phillip	os (Pa	ite kick)		1:27
4th	W&M	Viola 3 ru	ın (Pat	te kicl	()				11:13
	UM	FG Donn	elly 32						7:20
	UM	FG Donn	elly 34						4:46
				М			UM		
First D			22				19		
Rushe	s - Yards		42-	-136			40-249		
	np-Int		38-	-24-0			19-11-0	)	
Pass Y			243				125		
	Offense		379	9			374		
Total F			80				59		
	les - Lost		0-0	)			0-0		
	own Conv.		8-1	7			2-10		
Penalt	ties - Yards		6-5	52			6-60		
	by - Yards		1-3				1-9		
Time of Possession 33:09 26:51									

Rushing - *W&M*: Viola 10-44 (TD), Schonder 8-34, Marriner 15-33, Phillips 8-25. *UM*: Fluellen 30-197, Farkes 8-35, Cotrone 2-17.

Passing - W&M: Phillips 37-23-0, 255, 2 TD. UM: Farkes 19-11-0, 125, 2 TD.

**Receiving** - *W&M*: Dohse 7-123 (2TD), Mack 5-53, Archer 4-29, Varno 3-8, Atchison 2-14, Marriner 2-1, Nicholas 1-15. *UM*: Williams 4-69 (2 TD), Pierre 3-23, Cotrone 2-13, Fersner 1-15, Fluellen 1-5.

Defense - W&M: Rutter 10 (4 solo), Caldwell 9, Cox 8 (8 solo), Tracy 7 (TFL, sack), Harris 7, Livingston 6 (4 solo, PBU), Toon 4 (TFL).

Attendance: 7,122; Time: 3:07; Weather: 55, Partly Cloudy

William & Mary 34
No. 4 Massachusetts 48

Oct. 27, 2007
Zable Stadium • Williamsburg, Va.

**WILLIAMSBURG (10/27/07)** -- Matt Lawrence rushed for three touchdowns in a big second half for fourth-ranked Massachusetts, as the Minutemen survived an upset bid by William and Mary with a wild 48-34 victory at Zable Stadium.

Lawrence ran for a career-high 186 yards on 34 attempts and kept UMass perfect in conference play with two rushing scores in the final four minutes.

W&M built a 24-13 lead with 6:36 remaining in the third quarter on Jake Phillips' 1-yard keeper, before UMass stormed back with 21 points in just over six minutes. Phillips rushed for a season-high 49 yards, had a 25-yard reception and also threw a 5-yard touchdown pass to Drew Atchison in the first half.

After falling behind, the Tribe put together a rally of its own, using a 42-yard fumble return for a touchdown by Michael Pigram, then a 22-yard fumble return by Josh Rutter to set up Brian Pate's 20-yard field goal that tied the game, 34-34, with 7:31 remaining.

Atchison led the Tribe receiving corps with six catches for 65 yards. Elliott Mack had three grabs for 26 yards, and R.J. Archer had three receptions for 24 yards. Courtland Marriner rushed for 86 yards on 21 attempts, and Tony Viola added a 1-yard touchdown run in the first half.

Pigram finished with 14 total tackles, including 10 solo and one quarterback sack, and also recorded his first career interception.

		1		2	3	4	Final		
Massa	achusetts	$\epsilon$	,	7	7	28	48		
Willia	m and Mary	10	)	7	7	10	34		
Scori	ng Summary								
Qtr	Team	Score							Time
1st	UMASS	Racher 60 pa	iss f	rom	Coen	(Rus	h failed)		14:44
	W&M	FG Pate 45							10:36
	W&M	Viola 1 run (	Pate	kick	()				0:04
2nd	UMASS	Rancher 7 pa	iss f	rom	Coen	(Koe	pplin kick	.)	6:37
	W&M	Atchison 5 p	ass f	rom	Phil	lips (F	ate kick)		3:10
3rd	W&M	Phillips 1 rui	ı (Pa	ite k	ick)				6:36
	UMASS	Lawrence 11	run	(Ko	eppli	n kicl	()		1:35
4th	UMASS	Nelson 13 ru	n (K	oep	plin k	(ick)			13:28
	UMASS	Jorgensen 8	pass	froi	m Co	en (Ko	oepplin ki	ck)	11:16
	W&M	Pigram 42 fu	imb	le re	turn	(Pate	kick)		9:26
	W&M	FG Pate 20							7:31
	UMASS	Lawrence 1 i	un (		3:46				
	UMASS	Lawrence 7				0:35			
			UMA	ISS			W&M		
	Downs		25				23		
	es - Yards		44-1				44-140		
	mp-Int			7-2			34-17-	1	
Pass \			218				195		
	Offense		397				335		
Total			71				78		
Fumb	les - Lost		4-2				3-2		
3rd D	own Conv.		5-12	!			4-13		

**Rushing - W&M:** Marriner 21-86, Phillips 13-49 (TD), Viola 8-6 (TD), Schonder 2-(-1). **UMass:** Lawrence 34-186 (3 TD), Nelson 6-50 (TD), Coen 2-(-12).

3-30

31:09

Passing - *W&M*: Phillips 33-16-1, 170 TD; Archer 1-1-0, 25. *UMass*: Coen 27-17-2, 218, 3 TD.

Receiving - *W&M*: Atchison 6-65 (TD), Mack 3-26, Archer 3-24, Robertson 2-34, Phillips 1-25, Dohse 1-18, Falbo 1-3. *UMass*: Moore 5-79, Omar 4-40, Lawrence 3-19, Racher 2-67 (2 TD), Jorgensen 1-8 (TD), Nelson 1-4, Zardas 1-1.

Defense - W&M: Pigram 14 (10 solo, 42-yard FR for TD, INT, sack), Rutter 8 (5 solo, FF, 22-yard FR), Caldwell 7 (7 solo, PBU), Cox 7 (6 solo, TFL), Herbert 6, Lissemore 3 (TFL), Tracy (INT).

Attendance: 10,178; Time: 3:10; Weather: 80, Overcast, Humid

2-23

28:51

Penalties - Yards Sacks by - Yards

Time of Possession



9

### William & Mary 14 No. 20 Hofstra 34

Nov. 3, 2007

Shuart Stadium • Hempstead, N.Y.

**HEMPSTEAD, N.Y. (11/3/07)** -- Hofstra quarterback Bryan Savage rushed for three touchdowns and passed for an additional two to lead the 20th-ranked Pride past William and Mary, 38-14, in CAA Football action at Shuart Stadium.

Hofstra won its second-straight in the series and snapped a two-game losing streak to keep its playoff hopes alive. Savage completed 15 of his 17 pass attempts, finishing with 196 yards through the air and rushed for 57 yards on 13 total attempts.

Though W&M would strike first, the Tribe fell victim to a dominating first-half performance by Savage and Hofstra and never recovered. W&M was limited to a season-low 138 yards passing and matched its season-high with three turnovers. The Tribe gained just 263 total yards.

Jake Phillips completed 12 of 22 attempts but finished with a season-low 92 yards passing with one interception. Phillips did rush for a season-high 54 yards but lost two second-half fumbles.

True freshman Terrence Riggins made his collegiate debut and gave the Tribe its first score of the game, a 2-yard run that was set up by a high Hofstra punt snap. Riggins finished with 11 yards on five carries. Courtland Marriner paced the ground game with 60 yards on 14 attempts.

Mike Potts entered the game in the fourth and completed 4-of-5 attempts, including a 16-yard touchdown pass to Marriner for the Tribe's only other score.

Elliott Mack had four receptions for 48 yards, and Drew Atchison recorded four receptions for 25 yards.

Josh Rutter and David Caldwell paced the defense with 12 tackles each.

	1	2	3	4	Final
William and Mary	7	0	0	7	14
Hofstra	21	7	7	3	38

Scori	ng Summary		
Qtr	Team	Score	Time
1st	W&M	Riggins 2 run (Pate kick)	9:16
	HU	Savage 12 run (Zarrilli kick)	8:25
	HU	Sullivan 6 pass from Savage (Zarrilli kick)	5:09
	HU	Savage 1 run (Zarrilli kick)	0:20
2nd	HU	Lewis 12 pass from Savage (Zarrilli kick)	4:46
3rd	HU	Savage 11 run (Zarrilli kick)	10:42
4th	HU	FG Zarrilli 20	10:01
	W&M	Marriner 16 pass from Potts (Pate kick)	6:54

	W&M	HU
First Downs	18	22
Rushes - Yards	31-125	52-160
Att-Cmp-Int	27-16-1	17-15-0
Pass Yards	138	196
Total Offense	263	256
Total Plays	58	69
Fumbles - Lost	2-2	1-0
3rd Down Conv.	5-11	9-15
Penalties - Yards	4-20	4-32
Sacks by - Yards	0-0	2-14
Time of Possession	23:56	36:04

**Rushing** - **W&M**: Marriner 14-60, Phillips 12-54, Riggins 5-11 (TD). **HU**: Aime 23-81, Benjamin 15-57, Savage 13-57 (3 TD).

**Passing - W&M**: Phillips 22-12-1, 92; Potts 5-4-0, 46, TD. **HU**: Savage 17-15-0, 196, 2TD.

Receiving - W&M: Mack 4-48, Atchison 4-25, Dohse 2-26, Marriner 2-19 (TD), Falbo 2-6, Archer 1-10, Varno 1-4. HU: Carpenter 5-57, Sullivan 3-37 (TD), Lewis 2-57 (TD), Nelson 1-19, Manno 1-11, Benjamin 1-8, Cherilus 1-6, Aime 1-1.

Defense - W&M: Rutter 12 (8 solo), Caldwell 12, Francks 10, Livingston 9, Herbert 9, Tracy 8 (TFL), Johnson 2 (TFL).

Attendance: 3,151; Time: 2:32; Weather: 50, Overcast, Windy

10

### William & Mary 34 No. 16 James Madison 55

Nov. 10, 2007

Zable Stadium • Williamsburg, Va.

**WILLIAMSBURG** (11/10/07) -- James Madison quarterback Rodney Landers rushed for 171 yards and two touchdowns, and Griff Yancey ran for three more scores to help the 16th-ranked Dukes roll past William and Mary, 55-34, at soldout Zable Stadium.

JMU scored on its first eight possessions and posted its highest point total in the rivalry, winning its fourth consecutive game in the series.

Landers set a JMU quarterback rushing record with his 171 yards on 18 attempts and also passed for another score, completing 9-of-15 attempts for 89 yards. Yancey rushed for 132 yards on 25 carries, as the Dukes netted 371 yards rushing.

Jake Phillips completed 14 of 24 attempts for 219 yards and three touchdowns, including a 52-yard scoring pass to Elliott Mack. Mack had five receptions for 128 yards.

Terrence Riggins scored on a 1-yard run, and Phillips threw an 18-yard scoring pass to Drew Atchison and a 23-yard touchdown pass to Courtland Marriner. Mike Potts came on in the fourth and threw a 24-yard touchdown pass to R.J. Archer, who had six catches for 74 yard.

Riggins was the Tribe's leading rusher with 39 yards in his second collegiate game. Marriner finished with 32 yards rushing on 10 attempts, and Phillips added 22 yards on 10 attempts.

	1	2	3	4	Final
James Madison	21	17	10	7	55
William and Mary	7	7	13	7	34

Scoring Su	ımmar
------------	-------

T	, c	т
ieam	Score	Time
W&M	Mack 52 pass from Phillips (Pate kick)	13:48
JMU	Yancey 1 run (Stannard kick)	9:31
JMU	Yancey 1 run (Stannard kick)	5:04
JMU	Yancey 10 run (Stannard kick)	0:44
JMU	Bolton 10 run (Stannard kick)	13:02
W&M	Atchison 18 pass from Phillips (Pate kick)	10:23
JMU	Landers 10 run (Stannard kick)	5:38
JMU	FG Stannard 29	0:16
JMU	Landers 1 run (Stannard kick)	13:51
JMU	FG Stannard 31	8:57
W&M	Riggins 1 run (Pate kick)	2:41
W&M	Marriner 23 pass from Phillips (Phillips pass failed)	2:10
JMU	McCarter 6 pass from Landers (Stannard kick)	9:35
W&M	Archer 24 pass from Potts (Pate kick)	2:33
	JMU JMU JMU JMU W&M JMU JMU JMU W&M W&M JMU	W&M Mack 52 pass from Phillips (Pate kick) JMU Yancey 1 run (Stannard kick) JMU Yancey 1 run (Stannard kick) JMU Yancey 10 run (Stannard kick) JMU Bolton 10 run (Stannard kick) W&M Atchison 18 pass from Phillips (Pate kick) JMU Landers 10 run (Stannard kick) JMU FG Stannard 29 JMU Landers 1 run (Stannard kick) JMU FG Stannard 31 W&M Riggins 1 run (Pate kick) W&M Marriner 23 pass from Phillips (Phillips pass failed) JMU McCarter 6 pass from Landers (Stannard kick)

JMU	W&M
28	18
61-371	29-102
16-9-0	27-17-0
89	253
460	355
77	56
1-1	0-0
8-13	0-9
9-80	6-65
3-18	0-0
35:42	24:18
	28 61-371 16-9-0 89 460 77 1-1 8-13 9-80 3-18

Rushing - W&M: Riggins 8-39 (TD), Marriner 10-32, Phillips 10-22, Mack 1-9. JMU: Landers 18-171 (2TD), Yancey 25-132 (3TD), Bolton 17-66 (TD), Noble 1-2.

Passing - W&M: Phillips 24-14-0, 219, 3 TD; Potts 3-3-0, 34, TD. *JMU*: Landers 15-9-0, 89, TD; Dudzik 1-0-0

**Receiving -** *W&M*: Archer 6-74 (TD), Mack 5-128 (TD), Marriner 2-18 (TD), Riggins 2-8, Atchison 1-18 (TD), Dohse 1-7. *JMU*: Yancey 4-45, Williams 4-38, McCarter 1-6 (TD).

Defense - W&M: Caldwell 11 (8 solo, 0.5 TFL), Rutter 10 (8 solo), Francks 9 (0.5 TFL), Cox 7 (TFL), Alexander 7 (4 solo), O'Neill 6 (5 solo, 2.0 TFL).

Attendance: 12,259; Time: 3:00; Weather: 45, Clear



GAME

# William & Mary 20 No. 7 Richmond 31

Nov. 17, 2007 UR Stadium • Richmond, Va.

RICHMOND, Va. (11/17/07) -- Richmond's Josh Vaughan rushed for 132 yards and two touchdowns to help the seventh-ranked Spiders win their sixth-straight game and claim a share of the Colonial Athletic Association title with a 31-20 victory over William and Mary.

Jake Phillips passed for 342 yards and a touchdown, and Elliott Mack recorded careerhighs with 10 receptions for 201 yards, but W&M couldn't overcome four turnovers, seven Richmond sacks and a blocked punt return for a touchdown by the Spiders.

Ben Cottingham had a pair of interceptions, and W&M denied four red-zone scoring chances by the Spiders, including two early that kept the Tribe in the game.

Vaughan's 16-yard run midway through the opening quarter was the game's first score.

A holding penalty slowed the Tribe's next possession, and W&M was forced to punt deep in its own territory. The Spiders' Joseph Forte blocked the attempt at the 2-yard line, and Patrick Weldon picked up the loose ball and hopped into the end zone to push the score to 14-0 with 11:39 remaining in the second.

The Tribe quickly answered with a six-play, 80-yard drive that culminated with a four-yard TD pass to from Phillips to Mack.

UR countered with another TD by Vaughan, this time a two-yard scamper with 7:47 showing, as the Spiders went into the locker room with a 21-6 lead.

After Richmond opened the second half with a field goal, W&M narrowed the deficit to 10 with a quick TD drive. A 41-yard competition to Mack set up the score, a run by Phillips from a yard out.

Richmond reclaimed a comfortable advantage, 31-14, when Ward found the end zone with a five-yard run later in the quarter.

Mack's five-yard touchdown run with 5:03 remaining in the fourth quarter would be the contest's final score.

	1	2	3	4	Final
William and Mary	0	6	7	7	20
Richmond	7	14	10	0	31

Scori	ng Summary		
Qtr	Team	Score	Time
1st	UR	Vaughan 16 run (Howard kick)	7:38
2nd	UR	Weldon 5 block punt return (Howard kick)	11:39
	WM	Atchison 4 pass from Phillips (Pate kick failed)	9:41
	UR	Vaughan 2 run (Howard kick)	7:47
3rd	UR	FG Howard 28	12:48
	WM	Phillips 1 run (Pate kick)	10:37
	UR	Ward 5 run (Howard kick)	3:47
4th	WM	Mack 5 run (Pate kick)	5:03

	W&M	UR
First Downs	25	21
Rushes - Yards	31-87	54-232
Att-Cmp-Int	45-23-1	21-11-2
Pass Yards	342	153
Total Offense	429	385
Total Plays	76	75
Fumbles - Lost	3-3	1-0
3rd Down Conv.	5-12	5-15
Penalties - Yards	2-12	6-67
Sacks by - Yards	1-9	7-49
Time of Possession	22:58	37:02

**Rushing** - *W&M*: Marriner 11-78, Riggins 6-11, Mack 2-6 (TD), Phillips 12-(-8)(TD). *UR*: Vaughan 28-132 (2 TD), Hightower 15-60, Ward 9-43 (TD), Team 2-(-3).

Passing - W&M: Phillips 23-43-1, 342; Archer 0-1-0, 0; Team 0-1-0, 0. UR: Ward 11-21-2, 153.


**Receiving - W&M:** Mack 10-201, Dohse 6-89, Archer 4-38, Falbo 1-11, Atchison 1-4 (TD). **UR:** Grayson 3-35, Monteverde 1-21, Mitchell 1-21, Vaughan 1-15, Riddel 1-12, Stewart 1-9, Crone 1-5, Ward 1-5, Rogers 1-0.

**Defense** W&M: Caldwell 12 (9 solo), Francks 12 (6 solo, 0.5 TFL, PBU), Livingston 9 (0.5 TFL), Horvath 8 (1.0 TFL), Tracy 7 (2.0 TFL, sack, FF, PBU), Cottingham 6 (2 INT, 0.5 TFL).

Attendance: 7,652; Time: 3:16; Weather: 51, Partly sunny



Tony Viola's ('08) 3-yard touchdown run in the fourth quarter helped the Tribe earn a 21-20 victory at Maine on Oct. 13.



Quarterback Jake Phillips threw for more than 300 yards three times last season, including a 433-yard performance in the season opener against Delaware.



 $Tailback\ Courtland\ Marriner\ helped\ the\ Tribe\ of fense\ average\ nearly\ 400\ yards\ of\ total\ of fense\ per\ game\ in\ 2007.$ 

TEAM STATISTICS	W&M	OPP
SCORING	319	427
Points Per Game	29.0	38.8
FIRST DOWNS	243	241
Rushing	86	142
Passing	139	84
Penalty	18	15
RUSHING YARDAGE	1299	2483
Yards gained rushing	1650	2751
Yards lost rushing	351	268
Rushing Attempts	395	514
Average Per Rush	3.3	4.8
Average Per Game	118.1	225.7
TDs Rushing	19	33
PASSING YARDAGE	3059	1842
Att-Comp-Int	381-217-7	260-168-9
Average Per Pass	8.0	7.1
Average Per Catch	14.1	11.0
Average Per Game	278.1	167.5
TDs Passing	21	19
TOTAL OFFENSE	4358	4325
Total Plays	776	774
Average Per Play	5.6	5.6
Average Per Game	396.2	393.2
KICK RETURNS: #-YARDS	57-1235	51-902
PUNT RETURNS: #-YARDS	12-47	26-336

INT RETURNS: #-YARD	5			9-122		7-	82	
KICK RETURN AVERAG	E			21.7		17	.7	
PUNT RETURN AVERAG	iΕ		3.9			12.9		
INT RETURN AVERAGE				13.6		11	.7	
FUMBLES-LOST				18-12		16	-6	
PENALTIES-YARDS				49-408		77	-683	
Average Per Game				37.1		62	.1	
PUNTS-YARDS				46-1509		40	-1492	
Average Per Punt				32.8		37	.3	
Net punt average				25.5		36	.1	
TIME OF POSSESSION/	GAME			28:06		31	:54	
3RD-DOWN CONVERSI	ONS			51/142		64	/147	
3rd-Down Pct				36%		44	%	
4TH-DOWN CONVERSI	ONS			11/26		9/.	21	
4th-Down Pct				42%		43	%	
SACKS BY-YARDS				10-60		31	-214	
MISC YARDS				92		23		
TOUCHDOWNS SCORE	)			42		55		
FIELD GOALS-ATTEMP	TS			9-16		15	-16	
PAT-ATTEMPTS				40-41		50	-51	
HOME ATTENDANCE				53,449		99	,709	
Games/Avg Per Game		5/10,700			6/16,618			
-								
Score By Quarters	1st	<u>2</u> r	nd	3rd	4th	OT	Total	
William and Mary	55	95	5	72	83	14	319	
Opponents	137	11	13	71	99	7	427	






Wide receiver Cameron Dohse hauled in 31 receptions and five touchdowns last season.



Wide receiver R.J. Archer ranked second on the team with 39 receptions during the '07 season.



David Caldwell was the Tribe's top kick returner a year ago, totaling 486 yards.

RUSHING	GP	Att	Gain	Loss	Net	Avg	TD	Lona	Avg/G
Courtland Marriner	9	115	565	47	518	4.5	1	25	57.6
Tony Viola	8	62	216	9	207	3.3	4	12	25.9
Jaké Phillips	11	99	402	210	192	1.9	5	30	17.5
DeBrian Holmes	3	49	202	11	191	3.9	5	20	63.7
Thomas Schonder	10	35	154	11	143	4.1	1	29	14.3
Terrence Riggins	3	19	63	2	61	3.2	2	21	20.3
Elliott Mack	11	6	34	20	14	2.3	1	19	1.3
Jimmy Hobson	10	2	8	0	8	4.0	0	4	0.8
D.J. McAulay	1	1	6	0	6	6.0	0	6	6.0
R.J. Archer	11	1	0	1	-1	-1.0	0	0	<u>-0.1</u>
Mike Potts	6	1	0	9	-9	-9.0	0	0	-1.5
David Miller	11	1	0	12	-12	-12.0	0	0	-1.1
TEAM	7	4	1650	19	-19	-4.8	0	0	-2.7
Total	11 11	395 514	1650 2751	351 268	1299 2483	3.3 4.8	19 33	30 48	118.1 225.7
Opponents	11	314	2/31	200	2403	4.0	23	40	223.7
PASSING GP	Effic		Att-Cm <sub>l</sub>	n-Int	Pct	Yds	TD	lnα	Avg/G
Jake Phillips 11	141.0		336-190		56.5	2801	19	73	254.6
Mike Potts 6	130.4		40-25-0		62.5	245	2	24	40.8
R.J. Archer 11	103.3		3-1-0		33.3	25	0	25	2.3
David Miller 11	-0.80		1-1-0		100.0	-12	0	0	0.0
TEAM 7	0.00		1-0-0		0.0	0	0	0	0.0
Total 11	138.9		391-217	7-7	57.0	3059	21	73	278.1
Opponents 11	141.3	32	260-168	3-9	64.6	1842	19	60	167.5
RECEIVING	GP			Yds	Avg	TD		.ong	Avg/G
Elliott Mack	11			849	18.5	5		73	77.2
R.J. Archer	11			451	11.6	1		34	41.0
Drew Atchison	11			475	14.0	6		0	43.2
Cameron Dohse	11 11			557	18.0	5		13	50.6
Rob Varno	9			115	10.5 2.2	0		32	10.5
Courtland Marriner D.J. McAulay	1			<u>22</u> 162	23.1	<u>2</u> 1		23 10	2.4 162.0
Joe Nicholas	5			151	21.6	1		13	30.2
Eric Robertson	9			90	12.9	0		<u> 21</u>	10.0
Graham Falbo	11			35	5.8	0		1	3.2
De Brian Holmes	3		-	40	10.0	0		18	13.3
Marshall Dill	2			28	7.0	0	9		14.0
Tony Viola	8			18	4.5	0	1	10	2.2
Thomas Schonder	10		2	16	8.0	0		2	1.6
T D									
Terrence Riggins	3			8	4.0	0	Į.		2.7
Jake Phillips	11			8 25	4.0 25.0	0		5 25	2.7 2.3
Jake Phillips Matt Otey	11 8		1	25 10	25.0 10.0	0	1	25 10	2.3
Jake Phillips Matt Otey Terreon Conyers	11 8 2		1 1 1	25 10 7	25.0 10.0 7.0	0 0	1	25 10 7	2.3 1.2 3.5
Jake Phillips Matt Otey Terreon Conyers Total	11 8 2 11		1 1 1 <b>217</b>	25 10 7 <b>3059</b>	25.0 10.0 7.0 <b>14.1</b>	0 0 0 21	1	25 10 7	2.3 1.2 3.5 <b>278.1</b>
Jake Phillips Matt Otey Terreon Conyers	11 8 2		1 1 1 <b>217</b>	25 10 7	25.0 10.0 7.0	0 0	1	25 10 7	2.3 1.2 3.5
Jake Phillips Matt Otey Terreon Conyers Total Opponents	11 8 2 11 11		1 1 1 217 168	25 10 7 <b>3059</b> <b>1842</b>	25.0 10.0 7.0 14.1 11.0	0 0 0 21 19	1	25 10 7 73 60	2.3 1.2 3.5 <b>278.1</b>
Jake Phillips Matt Otey Terreon Conyers Total Opponents PUNT RETURNS	11 8 2 11 11 No		1 1 217 168 Yds	25 10 7 <b>3059</b> <b>1842</b>	25.0 10.0 7.0 14.1 11.0	0 0 0 21 19	1	25 10 7 73 60 ng	2.3 1.2 3.5 <b>278.1</b>
Jake Phillips Matt Otey Terreon Conyers Total Opponents PUNT RETURNS R.J. Archer	11 8 2 11 11		1 1 217 168 Yds 41	25 10 7 <b>3059</b> <b>1842</b> A	25.0 10.0 7.0 14.1 11.0 vg	0 0 21 19 TD 0	1	25 10 7 <b>73</b> <b>60</b> <b>ng</b>	2.3 1.2 3.5 <b>278.1</b>
Jake Phillips Matt Otey Terreon Conyers Total Opponents  PUNT RETURNS R.J. Archer Derek Cox	11 8 2 11 11 No 8 4	).	1 1 217 168 Yds 41 6	25 10 7 <b>3059</b> <b>1842</b> A 5	25.0 10.0 7.0 14.1 11.0 vg .1 .5	0 0 0 21 19	1	25 10 7 73 60 ng 10 6	2.3 1.2 3.5 <b>278.1</b>
Jake Phillips Matt Otey Terreon Conyers Total Opponents PUNT RETURNS R.J. Archer	11 8 2 11 11 No 8	) <b>.</b>	1 1 217 168 Yds 41	25 10 7 <b>3059</b> <b>1842</b> A 5 1	25.0 10.0 7.0 14.1 11.0 vg	0 0 21 19 TD 0	1 7 7 7 6 Lo	25 10 7 <b>73</b> <b>60</b> <b>ng</b>	2.3 1.2 3.5 <b>278.1</b>
Jake Phillips Matt Otey Terreon Conyers Total Opponents  PUNT RETURNS R.J. Archer Derek Cox Total Opponents	11 8 2 11 11 No 8 4 12 26	) <b>.</b>	1 1 1 217 168 Yds 41 6 47 336	25 10 7 3059 1842 A 5 1 3	25.0 10.0 7.0 14.1 11.0 vg .1 .5 .9 2.9	0 0 21 19 TD 0 0 0	Lo	25  00  7  73  60  10  60  10	2.3 1.2 3.5 <b>278.1</b>
Jake Phillips Matt Otey Terreon Conyers Total Opponents  PUNT RETURNS R.J. Archer Derek Cox Total Opponents  KICK RETURNS	11 8 2 11 11 No 8 4 12 26	).	1 1 1 217 168 Yds 41 6 47 336 Yds	25 10 7 3059 1842 A 5 1 3	25.0 10.0 7.0 14.1 11.0 vg .1 .5 .9 2.9	0 0 21 19 TD 0 0 0 2	Lo	25  0  7  73  50  10  6  10  60  60	2.3 1.2 3.5 <b>278.1</b>
Jake Phillips Matt Otey Terreon Conyers Total Opponents  PUNT RETURNS R.J. Archer Derek Cox Total Opponents  KICK RETURNS David Caldwell	11 8 2 11 11 No 8 4 12 26 No 20	).	1 1 1 217 168 Yds 41 6 47 336 Yds 486	25 10 7 3059 1842 A 5 1 3 1	25.0 10.0 7.0 14.1 11.0 vg .1 .5 .9 2.9	0 0 21 19 TD 0 0 0 2	Lo	25  0  7  73  50  10  6  10  60  54	2.3 1.2 3.5 <b>278.1</b>
Jake Phillips Matt Otey Terreon Conyers Total Opponents  PUNT RETURNS R.J. Archer Derek Cox Total Opponents  KICK RETURNS David Caldwell Thomas Schonder	11 8 2 11 11 No 8 4 12 26 No 20	).	1 1 1 217 168 Yds 41 6 47 336 Yds 486 390	25 10 7 3059 1842 A 5 1 3 1 A 2 2	25.0 10.0 7.0 14.1 11.0 vg .1 .5 .9 2.9	0 0 21 19 TD 0 0 2 TD 0	Lo	25  0  7  73  60  10  6  10  60  60  54  34	2.3 1.2 3.5 <b>278.1</b>
Jake Phillips Matt Otey Terreon Conyers Total Opponents  PUNT RETURNS R.J. Archer Derek Cox Total Opponents  KICK RETURNS David Caldwell Thomas Schonder Courtland Marriner	11 8 2 11 11 No 8 4 12 26 No 20 17	).	1 1 1 217 168 Yds 41 6 47 336 Yds 486 390 203	25 10 7 3059 1842 A 5 1 3 1 A 2 2	25.0 10.0 7.0 14.1 11.0 vg .1 .5 .9 2.9 4.3 2.9 2.6	0 0 21 19 TD 0 0 2 TD 0 0	Lo	25  0  7  73  60  10  60  10  60  54  34  38	2.3 1.2 3.5 <b>278.1</b>
Jake Phillips Matt Otey Terreon Conyers Total Opponents  PUNT RETURNS R.J. Archer Derek Cox Total Opponents  KICK RETURNS David Caldwell Thomas Schonder Courtland Marriner Terrell Wells	11 8 2 11 11 No 8 4 12 26 No 20 17 9	).	1 1 1 217 168 Yds 41 6 47 336 Yds 486 390 203 90	25 10 7 3059 1842 A 5 1 1 A 2 2 2 2 2	25.0 10.0 7.0 14.1 11.0 vg .1 .5 .9 2.9 4.3 2.9 2.6 2.5	0 0 21 19 TD 0 0 0 2 TD 0 0 0	Lo	25 10 7 73 60 10 6 10 60 60 60 60 60 7 8 8 9 9 9 9 9 9 9 9 9 9 9 9 9	2.3 1.2 3.5 <b>278.1</b>
Jake Phillips Matt Otey Terreon Conyers Total Opponents  PUNT RETURNS R.J. Archer Derek Cox Total Opponents  KICK RETURNS David Caldwell Thomas Schonder Courtland Marriner Terrell Wells Jimmy Hobson	11 8 2 11 11 No 8 4 12 26 No 17 9 4 3	).	1 1 1 217 168 Yds 41 6 47 336 Yds 486 390 203 90 18	25 10 7 3059 1842 A 5 1 3 3 1 A 2 2 2 2 2 6	25.0 10.0 7.0 14.1 11.0 vg .1 .5 .9 2.9 2.6 2.5 .0	0 0 0 21 19 TD 0 0 0 2 TD 0 0 0	Lo	25 00 7 33 60 nng 10 6 10 60 54 34 38 24 10	2.3 1.2 3.5 <b>278.1</b>
Jake Phillips Matt Otey Terreon Conyers Total Opponents  PUNT RETURNS R.J. Archer Derek Cox Total Opponents  KICK RETURNS David Caldwell Thomas Schonder Courtland Marriner Terrell Wells Jimmy Hobson Graham Falbo	11 8 2 11 11 No 8 4 12 26 No 20 17 9 4 3 1	).	1 1 1 217 168 Yds 41 6 47 336 Yds 486 390 203 90 18	25 10 7 3059 1842 A 5 1 3 3 1 4 2 2 2 2 2 6 9	25.0 10.0 7.0 14.1 11.0 vg .1 .5 .9 2.9 2.6 2.5 .0	0 0 21 19 TD 0 0 0 2 TD 0 0 0 0 0 0	Lo	25 10 7 7 7 7 7 7 7 7 7 7 7 7 7	2.3 1.2 3.5 <b>278.1</b>
Jake Phillips Matt Otey Terreon Conyers Total Opponents  PUNT RETURNS R.J. Archer Derek Cox Total Opponents  KICK RETURNS David Caldwell Thomas Schonder Courtland Marriner Terrell Wells Jimmy Hobson Graham Falbo Elliott Mack	11 8 2 11 11 No 8 4 12 26 No 20 17 9 4 3 1 1	).	1 1 1 217 168 Yds 41 6 47 336 Yds 486 390 203 90 18 9	25 10 7 3059 1842 A 5 1 1 3 3 1 4 2 2 2 2 2 2 6 6 9 9	25.0 10.0 7.0 14.1 11.0 vg .1 .5 .9 2.9 2.6 2.5 .0 .0 7.0	0 0 21 19 TD 0 0 0 2 TD 0 0 0 0 0 0 0 0 0 0 0 0	Lo	25 10 73 360 ng 10 6 10 6 10 6 54 34 38 24 10 9 17	2.3 1.2 3.5 <b>278.1</b>
Jake Phillips Matt Otey Terreon Conyers Total Opponents  PUNT RETURNS R.J. Archer Derek Cox Total Opponents  KICK RETURNS David Caldwell Thomas Schonder Courtland Marriner Terrell Wells Jimmy Hobson Graham Falbo Elliott Mack DeBrian Holmes	11 8 2 11 11 No 8 4 12 26 No 20 17 9 4 3 1 1 1	).	1 1 1 217 168 Yds 41 6 47 336 Yds 486 390 203 90 18 9	25 10 7 3059 1842 A 5 1 3 3 1 4 2 2 2 2 2 2 6 6 9 9	25.0 10.0 7.0 14.1 11.0 vg .1 .5 .9 2.9 2.6 2.5 .0 .0 7.0	0 0 21 19 TD 0 0 0 2 TD 0 0 0 0 0 0 0 0 0 0 0 0 0 0 0 0 0 0	Lo	25 10 7 7 7 7 7 7 7 7 7 7 7 7 7	2.3 1.2 3.5 <b>278.1</b>
Jake Phillips Matt Otey Terreon Conyers Total Opponents  PUNT RETURNS R.J. Archer Derek Cox Total Opponents  KICK RETURNS David Caldwell Thomas Schonder Courtland Marriner Terrell Wells Jimmy Hobson Graham Falbo Elliott Mack DeBrian Holmes Tony Viola	11 8 2 11 11 No 8 4 12 26 No 20 17 9 4 3 1 1 1 1	).	1 1 1 217 168 Yds 41 6 47 336 Yds 486 390 203 90 18 9 17 7	25 10 7 3059 1842 A 5 1 1 3 3 1 4 2 2 2 2 2 2 6 6 9 9	25.0 10.0 7.0 14.1 11.0 vg .1 .5 .9 2.9 2.6 2.5 .0 .0 7.0 .0 5.0	0 0 21 19 TD 0 0 0 2 TD 0 0 0 0 0 0 0 0 0 0 0 0 0 0 0 0 0 0	Lo	25 10 7 7 7 7 7 7 10 6 10 6 10 6 10 6 10 6 10 6 10 10 10 10 10 10 10 10 10 10	2.3 1.2 3.5 <b>278.1</b>
Jake Phillips Matt Otey Terreon Conyers Total Opponents  PUNT RETURNS R.J. Archer Derek Cox Total Opponents  KICK RETURNS David Caldwell Thomas Schonder Courtland Marriner Terrell Wells Jimmy Hobson Graham Falbo Elliott Mack DeBrian Holmes	11 8 2 11 11 No 8 4 12 26 No 20 17 9 4 3 1 1 1	).	1 1 1 217 168 Yds 41 6 47 336 Yds 486 390 203 90 18 9	25 10 7 3059 1842 A 5 1 3 3 1 4 2 2 2 2 2 2 6 6 9 9 1 1 7	25.0 10.0 7.0 14.1 11.0 vg .1 .5 .9 2.9 2.6 2.5 .0 .0 7.0	0 0 21 19 TD 0 0 0 2 TD 0 0 0 0 0 0 0 0 0 0 0 0 0 0 0 0 0 0	Lo	25 10 7 7 7 7 7 7 7 7 7 7 7 7 7	2.3 1.2 3.5 <b>278.1</b>








With 67 points, kicker Brian Pate was the Tribe's leading scorer last season.

SCORING	TD	FGs	Kick	Rush	Rcv	Pass	DXP	Saf	Pts
Brian Pate	0	9-16	40-41	0-0	0	0-0	0	0	67
Drew Atchison	6	0-0	0-0	0-0	0	0-0	0	0	36
Elliott Mack	6	0-0	0-0	0-0	0	0-0	0	0	36
Jake Phillips	5	0-0	0-0	0-0	0	0-1	0	0	30
Cameron Dohse	5	0-0	0-0	0-0	0	0-0	0	0	30
DeBrian Holmes	5	0-0	0-0	0-0	0	0-0	0	0	30
Tony Viola	4	0-0	0-0	0-0	0	0-0	0	0	24
Courtland Marriner	3	0-0	0-0	0-0	0	0-0	0	0	18
Terrence Riggins	2	0-0	0-0	0-0	0	0-0	0	0	12
D.J. McAulay	1	0-0	0-0	0-0	0	0-0	0	0	6
Michael Pigram	1	0-0	0-0	0-0	0	0-0	0	0	6
R.J. Archer	1	0-0	0-0	0-0	0	0-0	0	0	6
Terrell Wells	1	0-0	0-0	0-0	0	0-0	0	0	6
Thomas Schonder	1	0-0	0-0	0-0	0	0-0	0	0	6
Joe Nicholas	1	0-0	0-0	0-0	0	0-0	0	0	6
Total	42	9-16	40-41	0-0	0	0-1	0	0	319
Opponents	55	15-16	50-51	0-2	1	1-2	0	0	427
- p p			505.	~ -	•		·	•	127
••				_			•	•	,
TOTAL OFFENSE	G	Plays	Rush	Pass		Total	Av	g/G	127
TOTAL OFFENSE Jake Phillips	<b>G</b> 11	Plays 435	<b>Rush</b> 192	_		<b>Total</b> 2993	<b>Av</b> 27	g/ <b>G</b> '2.1	
TOTAL OFFENSE  Jake Phillips  Courtland Marriner	<b>G</b> 11	Plays	Rush 192 518	Pass		<b>Total</b> 2993 518	Av. 27	<b>g/G</b> '2.1 57.6	
TOTAL OFFENSE Jake Phillips Courtland Marriner Mike Potts	<b>G</b> 11 9	Plays 435 115 41	Rush 192 518 -9	Pass 2801 0 245		<b>Total</b> 2993 518 236	Av. 27	g/ <b>G</b> 72.1 57.6 19.3	
TOTAL OFFENSE Jake Phillips Courtland Marriner Mike Potts Tony Viola	<b>G</b> 11 9 6	Plays 435 115 41 62	5 <b>Rush</b> 192 518 -9 207	Pass 2801 0 245		Total 2993 518 236 207	Av. 27	g/ <b>G</b> 72.1 67.6 89.3	
TOTAL OFFENSE Jake Phillips Courtland Marriner Mike Potts	<b>G</b> 11 9 6 8 3	Plays 435 115 41 62 49	Rush 192 518 -9	Pass 2801 0 245 0		<b>Total</b> 2993 518 236	Av. 27	g/ <b>G</b> 72.1 57.6 19.3	
TOTAL OFFENSE Jake Phillips Courtland Marriner Mike Potts Tony Viola DeBrian Holmes Thomas Schonder	<b>G</b> 11 9 6 8 3	Plays 435 115 41 62 49 35	5 <b>Rush</b> 192 518 -9 207 191 143	Pass 2801 0 245		Total 2993 518 236 207 191 143	Av. 27 5 3 2 6 6 1	g/G 72.1 67.6 89.3 25.9 63.7 4.3	
TOTAL OFFENSE Jake Phillips Courtland Marriner Mike Potts Tony Viola DeBrian Holmes Thomas Schonder Terrence Riggins	<b>G</b> 11 9 6 8 3 10 3	Plays 435 115 41 62 49 35	5 <b>Rush</b> 192 518 -9 207 191 143 61	Pass 2801 0 245 0 0 0		Total 2993 518 236 207 191 143 61	Av. 27 5 3 2 6 6 1	g/G 72.1 67.6 89.3 25.9 63.7 4.3	
TOTAL OFFENSE Jake Phillips Courtland Marriner Mike Potts Tony Viola DeBrian Holmes Thomas Schonder Terrence Riggins R.J. Archer	G 111 9 6 8 3 10 3	Plays 435 115 41 62 49 35 19	5 <b>Rush</b> 192 518 -9 207 191 143	Pass 2801 0 245 0 0		Total 2993 518 236 207 191 143	Av. 27 5 3 2 6 6 1	g/G 72.1 67.6 89.3 25.9 63.7 4.3	
TOTAL OFFENSE Jake Phillips Courtland Marriner Mike Potts Tony Viola DeBrian Holmes Thomas Schonder Terrence Riggins R.J. Archer Elliott Mack	<b>G</b> 11 9 6 8 3 10 3	Plays 435 115 41 62 49 35 19 4	5 Rush 192 518 -9 207 191 143 61 -1	Pass 2801 0 245 0 0 0 0 0 25		Total 2993 518 236 207 191 143 61 24	Av. 27 5 3 2 6 6 1	g/G 72.1 67.6 89.3 25.9 63.7 4.3	
TOTAL OFFENSE Jake Phillips Courtland Marriner Mike Potts Tony Viola DeBrian Holmes Thomas Schonder Terrence Riggins R.J. Archer	G 11 9 6 8 3 10 3 11 11	Plays 435 115 41 62 49 35 19 4 6	Francisco Rush 192 518 -9 207 191 143 61 -1 14 8	Pass 2801 0 245 0 0 0 0		Total 2993 518 236 207 191 143 61 24 14	Av. 27 5 3 2 6 6 1	g/G 72.1 67.6 89.3 25.9 63.7 4.3 20.3 2.2	
TOTAL OFFENSE Jake Phillips Courtland Marriner Mike Potts Tony Viola DeBrian Holmes Thomas Schonder Terrence Riggins R.J. Archer Elliott Mack Jimmy Hobson D.J. McAulay	G 111 9 6 8 3 10 3 11 11 10 1	Plays 435 115 41 62 49 35 19 4 6 2	5 Rush 192 518 -9 207 191 143 61 -1 14 8	Pass 2801 0 245 0 0 0 0 25 0 0 0 0 0 0		Total 2993 518 236 207 191 143 61 24 14 8	Av. 27 5 3 2 6 1 2 2	g/G 72.1 67.6 89.3 25.9 63.7 4.3 20.3 2.2 1.3 0.8 6.0	
TOTAL OFFENSE Jake Phillips Courtland Marriner Mike Potts Tony Viola DeBrian Holmes Thomas Schonder Terrence Riggins R.J. Archer Elliott Mack Jimmy Hobson D.J. McAulay TEAM	G 111 9 6 8 3 10 3 11 11 10 1	Plays 435 115 41 62 49 35 19 4 6 2	5 Rush 192 518 -9 207 191 143 61 -1 14 8 6	Pass 2801 0 245 0 0 0 0 25 0 0		Total 2993 518 236 207 191 143 61 24 14 8 6	Av. 27 5 3 3 2 6 6 1 2 2	g/G 72.1 67.6 99.3 75.9 63.7 4.3 20.3 2.2 1.3 0.8 6.0 -2.7	
TOTAL OFFENSE Jake Phillips Courtland Marriner Mike Potts Tony Viola DeBrian Holmes Thomas Schonder Terrence Riggins R.J. Archer Elliott Mack Jimmy Hobson D.J. McAulay TEAM David Miller	G 111 9 6 8 3 10 3 11 11 10 1 7	Plays 435 115 41 62 49 35 19 4 6 2 1	8 Rush 192 518 -9 207 191 143 61 -1 14 8 6 -19	Pass 2801 0 245 0 0 0 0 25 0 0 0		Total 2993 518 236 207 191 143 61 224 14 8 6 -19 -24	Av. 27 5 3 3 2 6 1 2 2	g/G 72.1 67.6 19.3 15.9 13.7 4.3 10.3 2.2 1.3 0.8 6.0 -2.7	
TOTAL OFFENSE Jake Phillips Courtland Marriner Mike Potts Tony Viola DeBrian Holmes Thomas Schonder Terrence Riggins R.J. Archer Elliott Mack Jimmy Hobson D.J. McAulay TEAM David Miller Total	G 111 9 6 8 3 10 3 11 11 10 1 7	Plays 435 115 41 62 49 35 19 4 6 2 1 5 2 776	8 Rush 192 518 -9 207 191 143 61 -1 14 8 6 -19 -12	Pass 2801 0 245 0 0 0 0 25 0 0 0 0 0 12 3059	)	Total 2993 518 236 207 191 143 61 24 14 8 6 -19 -24 4358	Avv. 27 5 3 3 2 2 6 6 1 1 2 2 3 3 9 3 9 9	g/G /2.1 67.6 89.3 85.9 63.7 4.3 2.2 1.3 0.8 6.0 6.0 6.2 6.2	
TOTAL OFFENSE Jake Phillips Courtland Marriner Mike Potts Tony Viola DeBrian Holmes Thomas Schonder Terrence Riggins R.J. Archer Elliott Mack Jimmy Hobson D.J. McAulay TEAM David Miller	G 111 9 6 8 3 10 3 11 11 10 1 7	Plays 435 115 41 62 49 35 19 4 6 2 1	8 Rush 192 518 -9 207 191 143 61 -1 14 8 6 -19	Pass 2801 0 245 0 0 0 0 25 0 0 0	)	Total 2993 518 236 207 191 143 61 224 14 8 6 -19 -24	Avv. 27 5 3 3 2 2 6 6 1 1 2 2 3 3 9 3 9 9	g/G 72.1 67.6 19.3 15.9 13.7 4.3 10.3 2.2 1.3 0.8 6.0 -2.7	

	<b>FGM-FG</b> 9-16	i <b>A Pct</b> 56.2	<b>10-19</b> 1-1	<b>20-29</b> 3-3	<b>30-39</b> 1-4	<b>40-49</b> 4-8	<b>50</b> + 1	<b>Lg Bk</b> 45 0
PUNTING	No.	Yds	Avg	Lon	a TB	FC	120	Blkd
David Miller	43	1509	35.1	48	0	6	9	1
TEAM	3	0	0.0	0	0	0	0	2
Total	46	1509	32.8	48	0	6	9	3
Opponents	40	1492	37.3	52	2	9	16	0
ALL PURPOSE	G	Rush		PR	KOR		Tot	Avg/G
Elliott Mack	11		849	0	17	0	880	80.0
Courtland Marri		518	22	0	203	0	743	82.6
Cameron Dohse	11		557	0	0	0	557	50.6
Thomas Schond			16	0	390	0	549	54.9
David Caldwell	11		0	0	486	9	495	45.0
R.J. Archer	11	•	451	41	0	0	491	44.6
Drew Atchison	11		475	0	0	0	475	43.2
Tony Viola	8	207	18	0	15	0	240	30.0
DeBrian Holmes		191	40	0	7	0	238	79.3
Jake Phillips	11		25	0	0	0	217	19.7
D.J. McAulay	1	6	162	0	0	0	168	168.0
Joe Nicholas	5	0	151	0	0	0	151	30.2
Rob Varno	11	•	115	0	0	0	115	10.5
Terrell Wells	11		0	0	90	0	90	8.2
Eric Robertson	9	0	90	0	0	0	90	10.0
Derek Cox	11		0	6	0	69	75	6.8
Terrence Riggins		61	8	0	0	0	69	23.0
Graham Falbo	11		35	0	9	0	44	4.0
Marshall Dill	2	0	28	0	0	0	28	14.0
Jimmy Hobson	10		0	0	18	0	26	2.6
Ben Cottingham		0	0	0	0	25	25	2.8
Michael Pigram	8	0	0	0	0	17	17	2.1
Matt Otey	8	0	10	0	0	0	10	1.2
Terreon Conyers		0	7	0	0	0	7	3.5
Adrian Tracy	11	•	0	0	0	2	2	0.2
Mike Potts	6	-9	0	0	0	0	-9	-1.5
David Miller	11		0	0	0	0	-12	-1.1
TEAM	7	-19	0	0	0	0	-19	-2.7
Total	11				123			2 523.8
Opponents	11	2483	3 184	2 33	6 902	82	5645	5 513.2





			Ta	ckles		-Sacks-	P	asses De	f	Fumble	es	Blkd	
Defensive Leaders	GP	Solo	Ast	Total	TFL/Yds	No-Yds	int-Yds	PBU	QBH	<sup>'</sup> Rcv-Yds	FF '	Kick	Saf
David Caldwell	11	61	46	107	5.5-16	-	1-9	2	-	-	1	-	-
Josh Rutter	11	45	50	95	1.0-5	1.0-5	-	4	-	3-22	1	-	-
Robert Livingston	11	42	34	76	1.0-2	-	-	6	-	-	-	-	-
Michael Pigram	8	34	32	66	4.0-13	1.0-7	1-17	1	1	1-42	-	-	-
Adrian Tracy	11	33	30	63	9.5-30	3.0-16	1-2	1	1	-	1	-	-
Evan Francks	11	20	31	51	2.5-9	1.0-6	-	1	1	-	-	-	-
Derek Cox	11	35	16	51	3.5-4	-	3-69	5	-	-	-	-	-
C.J. Herbert	11	10	34	44	2.5-5	-	-	2	-	-	-	1	-
Sean Lissemore	10	17	26	43	4.0-18	2.0-14	1-0	-	1	-	-	-	-
Ryan Horvath	8	14	25	39	2.0-2	-	-	-	-	-	1	-	-
Max Harris	11	16	18	34	1.0-4	-	-	2	-	-	-	-	-
T.J. O'Neill	8	15	15	30	2.5-5	-	-	-	-	-	-	-	-
David Houff	11	14	7	21	=	-	-	-	-	-	-	-	-
Derek Toon	10	6	15	21	3.0-10	0.5-2	-	-	-	-	-	-	-
Ben Cottingham	9	9	10	19	0.5-1	-	2-25	-	-	-	-	-	-
Todd Reyher	11	5	12	17	1.0-3	0.5-1	-	-	-	-	_	-	-
Michael Stover	10	4	12	16	0.5-1	-	_	-	1	-	-	-	-
Terrell Wells	11	5	8	13	-	_	_	-	_	1-28	-	-	-
Fred Johnson	11	7	5	12	1.0-35	_	_	-	-	-	-	-	_
Sheldon Alexander	5	7	5	12	-	_	_	-	-	_	-	-	_
Nick Dewispeleare	6	7	5	12	_	_	_	-	-	_	-	_	_
Wes Steinman	7	6	5	11	1.0-2	_	_	-	-	_	-	-	_
Mike Alvarado	9	7	3	10	1.0-3	_	-	-	-	-	-	-	-
Bryan Jean-Pierre	9	4	4	8	1.5-10	1.0-9	_	1	-	_	-	_	_
Ryan Jones	9	3	2	5	0.5-0	-	_	-	-	_	1	_	_
Brian Pate	11	5		5	-	_	_	-	-	1-0	-	_	_
Rob Varno	11	4	1	5	_	_	_	-	-	-	-	_	_
Drew Atchison	11	3	1	4	_	_	_	-	-	_	-	-	_
Matt Otey	8	-	2	2	_	_	_	-	-	_	-	_	_
Elliott Mack	11	2		2	_	_	_	-	-	_	-	_	_
Carl Watts	4	2	_	2	_	_	_	-	1	_	-	_	_
David Miller	11	2	-	2	_	_	_	_	-	_	-	_	_
Daniel Pulley	3	2	_	2	_	_	_	-	-	_	-	-	_
R.J. Archer	11	1	_	1	_	_	_	-	-	_	1	_	_
Cameron Dohse	11	1	-	1	_	_	_	-	-	_	-	_	_
D.J. McAulay	1	1	_	1	_	_	_	-	-	_	-	_	_
Tony Viola	8		1	1	_	_	_	-	-	_	-	_	_
Graham Falbo	11	1	-	1	_	_	_	-	-	_	-	_	_
Marshall Dill	2	-	1	1	_	_	_	-	-	-	_	-	_
Gareth Hissong	2	_	<u> </u>	-	_	_	_	_	1	_	_	_	
TOTALS	11	450	456	906	49-178	10-60	9-122	25	7	6-92	6	1	-
Opponents	11	409	398	807	78-352	31-214	7-82	58	14	12-23	13	3	
opponents	• • •	707	370	007	10 332	31 217	7 02	50	17	12 23	13	,	



### 2007 Game-by-Game Starters

	Delaware	VMI	Liberty	Va. Tech	Towson	Villanova	Maine	UMass	Hofstra	JMU	Richmond
QB	Phillips										
TB	Holmes	Holmes	Holmes	Viola	Marriner						
FB	Archer*	Falbo	Archer*	Archer*	Archer*	Archer*	Archer*	Falbo	Archer*	Archer*	Archer*
WR	McAulay	Mack	Nicholas	Nicholas	Nicholas	Dohse	Dohse	Dohse	Dohse	Dohse	Dohse
WR	Mack	Dohse	Dohse	Dohse	Mack						
TE	Atchison										
LT	Cochran										
LG	Grant										
C	Hiteshew										
RG	Muse										
RT	Stewart	K. Hill									
DE	Herbert	0'Neill	O'Neill	O'Neill	O'Neill						
DE	Tracy										
DT	Lissemore	Lissemore	Lissemore	Lissemore	Lissemore	Lissemore	Stover	Lissemore	Lissemore	Lissemore	Lissemore
DT	Jones	Jones	Jones	Jones	Jones	Toon	Toon	Herbert	Herbert	Herbert	Herbert
OLB	O'Neill	Horvath	Horvath	Horvath	Steinman	O'Neill	O'Neill	Horvath	Horvath	Horvath	Horvath
ILB	Rutter										
OLB	Pigram	Francks	Francks	Francks							
SS	Caldwell										
FS	Livingston										
СВ	Harris										
СВ	Сох										

<sup>\*</sup>W&M started with three wide receivers and no fullback.

### **2007 Top Offensive Performances**

Top	Top Passing Performances						
1.	433	Jake Phillips vs. Delaware	Aug. 30				
2.	342	Jake Phillips at Richmond	Nov. 16				
3.	335	Jake Phillips vs. Liberty	Sept. 15				
4.	291	Jake Phillips vs. Villanova	0ct. 6				
5.	255	Jake Phillips at Maine	Oct. 13				
6.	243	Jake Phillips at Virginia Tech	Sept. 22				
7.	242	Jake Phillips at VMI	Sept. 8				
8.	219	Jake Phillips vs. JMU	Nov. 10				
9.	179	Jake Phillips vs. Towson	Sept. 29				
10.	170	Jake Phillips vs. UMass	0ct. 27				

Top	Top Rushing Performances					
<u>1.</u>	107	Courtland Marriner at VMI	Sept. 8			
2.	96	DeBrian Holmes vs. Liberty	Sept. 15			
3.	86	Courtland Marriner vs. UMass	Oct. 27			
4.	81	Courtland Marriner at Villanova	0ct. 6			
<u>5.</u>	78	<b>Courtland Marriner at Richmond</b>	Nov. 16			
6.	60	Courtland Marriner at Hofstra	Nov. 3			
7.	57	Tony Viola vs. Liberty	Sept. 15			
8.	56	Tony Viola vs. VMI	Sept. 8			
9.	54	Jake Phillips at Hofstra	Nov. 3			
10.	. 49	DeBrian Holmes vs. Delaware	Aug. 30			

Top	Top Receiving Performances					
<u>1.</u>	201	Elliott Mack at Richmond	Nov. 16			
2.	162	D.J. McAulay vs. Delaware	Aug. 30			
3.	139	Drew Atchison vs. Delaware	Aug. 30			
4.	128	Elliott Mack vs. JMU	Nov. 10			
<u>5.</u>	123	Cameron Dohse at Maine	Oct. 13			
6.	117	Cameron Dohse at Villanova	0ct. 6			
<u>7.</u>	105	Elliott Mack at Villanova	0ct. 6			
8.	103	Drew Atchison vs. Liberty	Sept. 15			
<u>9.</u>	89	Cameron Dohse at Richmond	Nov. 16			
10.	81	Drew Atchison at Virginia Tech	Sept. 22			

### Tribe's Longest Plays of the Season

Rush:	
Rushing TD:	10, C. Marriner at VMI, 9/8
Pass:	73, J. Phillips to E. Mack at Villanova, 10/6
Passing TD:	73, J. Phillips to E. Mack at Villanova, 10/6
Punt Return:	10, R.J. Archer at Villanova, 10/6
Kickoff Ret:	54, D. Caldwell vs. Towson, 9/29
INT Return:	
Punt:	48, D. Miller at Virginia Tech, 10/22
Field Goal:	
Drive:	

### Opponents' Longest Plays of the Season

Rush:	48, O. Cuff (UD), 8/30
Rushing TD:	38, O. Cuff (UD), 8/30
Pass:	60, L. Coen to R. Rancher (UMass), 10/27
Passing TD:	60, L. Coen to R. Rancher (UMass), 10/27
Punt Return:	60, E. Royal (VT), 9/22
Kickoff Return:	66, S. McGee (JMU), 11/10
INT Return:	49, B. Flowers (VT), 9/22
Punt:	52, B. Bowden (VT), 9/22
Field Goal:	38, J. Dunlevy (VT), 9/22
Drive:	90 yards, 11 plays, 4:45, TD, (JMU), 11/10



# **Individual Single-Game Highs**

Pass Attempts:
Passing TDs: 3, J. Phillips at VMI, 9/8; vs. Liberty, 9/15; vs. JMU, 11/10
Rushing Attempts:
Rushing Yards:
Receptions:
Receiving Yards:
Receiving TDs:
Total Offensive Yards:
All-Purpose Yards:
Total Points:
Points Kicking:
Points Rushing:
Points Receiving:
Field Goals Made:2, B. Pate vs. Liberty, 9/15; vs. Towson, 9/29; vs. UMass, 10/27
Field Goals Attempted:
PATs Attempted:
PATs Made:
Punts:
Punting Yards:
Punting Average:
Punt Returns:
Kickoff Returns:
Kickoff Return Yards:
Kickoff Return Avg:
Interceptions: 2, B. Cottingham at Richmond, 11/16; D. Cox vs. Towson, 9/29
Interception Yards:
Tackles:
Solo Tackles: 10, D. Caldwell vs. Towson, 9/29; M. Pigram vs. UMass, 10/27
Tackles for loss:
Sacks:1.0, nine players, last - A. Tracy at Richmond, 11/16
Pass Breakups:

## **Team Single-Game Highs**

	48, at Villanova, 10/6
	26, vs. Delaware, 8/30; at Villanova, 10/6
	4, vs. James Madison, 11/10
Yards Per Completion:	17.9, vs. Towson, 9/29
Rushing Attempts:	48, vs. Liberty, 9/15
Rushing Yards:	249, at VMI, 9/8
Rushing TDs:	6, at VMI, 9/8
Yards Per Rush:	5.3, at VMI, 9/8
	542, vs. Delaware, 8/30
	63, at VMI, 9/8
	80, at Maine, 10/13
	Liberty, 9/15; vs. Towson, 9/29; vs. UMass, 10/27
	6, vs. UMass, 10/27
-	
•	
	11, at Virginia Tech, 9/22
3	
	3, at Villanova, 10/6
	8, vs. Delaware, 8/30; vs. James Madison, 11/10
3	
	), 8/30; at VMI, 9/8; vs. Towson, 9/29; vs. UMass, 10/27
	3, four times, last at Hofstra, 11/3
	4, at Virginia Tech, 9/22
	66.7, vs. Delaware (4-6), 8/30
rossession time:	

Game-By-Game Individual Highs									
<b>Opponent</b>	Pass Att.	Pass Yards	Rushes	Rush. Yds	Receptions	Rec. Yds.	Tackles	TFLs	<u>Sacks</u>
Delaware	42, Phillips	433, Phillips	17, Holmes	53, Holmes	7, McAulay	162, McAulay	13, Pigram	1.0, Three players	1.0, Lissemore
at VMI	15, Phillips	242, Phillips	13, Marriner	107, Marriner	4, Dohse, Mack	77, Dohse	15, Caldwell	1.5, Caldwell	1.0, Francks
Liberty	28, Phillips	335, Phillips	23, Holmes	96, Holmes	6, Atchison	103, Atchison	15, Rutter	1.0, Tracy, Caldwell	none
at VT	40, Phillips	243, Phillips	10, Viola	42, Schonder	5, Atchison	81, Atchison	10, Caldwell	3.0, Tracy	1.0, four players
Towson	23, Phillips	179, Phillips	11, Marriner	42, Phillips	3, Archer, Nicholas	61, Mack	14, Caldwell	1.0, Three players	none
at Villanova	30, Phillips	291, Phillips	16, Marriner	81, Marriner	6, Dohse	117, Dohse	9, Tracy	1.0, Three players	none
at Maine	37, Phillips	255, Phillips	15, Marriner	44, Viola	7, Dohse	123, Dohse	9, Rutter, Caldwell	1.0, Tracy, Toon	1.0, Tracy
<u>UMass</u>	33, Phillips	170, Phillips	21, Marriner	86, Marriner	6, Atchison	65, Atchison	14, Pigram	1.0, Three players	1.0, Pigram
at Hofstra	22, Phillips	92, Phillips	14, Marriner	60, Marriner	4, Mack, Atchison	48, Mack	12, Rutter, Caldwell	1.0, Tracy, Johnson	none
JMU	24, Phillips	219, Phillips	10, Two players	39, Riggins	6, Archer	128, Mack	11, Caldwell	2.0, O'Neill	none
at Richmond	43, Phillips	342, Phillips	11, Marriner	78, Marriner	10, Mack	201, Mack	12, Caldwell, Francks	2.0, Tracy	1.0, Tracy