L, 0-2

# **2006 TRIBE SCHEDULE**

Overall: 6-7-3 Home: 3-3-1 Away: 1-3-2 Neutral: 2-1

8/19	NAVY (Exhibition)	T, 1-1

WAKE FOREST ADIDAS CLASSIC (WINSTON-SALEM, N.C.)

vs. #1 North Carolina

8/25

11/24-26

12/1-3

8/27	at #16 Wake Forest	L, 0-1
8/30	STONY BROOK	W, 2-0
9/2	<b>#24 SOUTH CAROLINA</b>	L, 0-1
9/5	at #8 Virginia Tech	L, 0-1
9/8	VMI	W, 5-0

# ODU STIHL SOCCER CLASSIC (NORFOLK, VA.)

ODU 51	UDU STIHL SOCCER CLASSIC (NORFOLK, VA.)										
9/15	vs. #29 UNC Greensbord	W, 5-1									
9/17	vs. Loyola	W, 2-1									
9/22	DREXEL *	W, 4-0									
9/24	DELAWARE *	L, 0-2									
9/29	at Hofstra *	L, 0-3									
10/1	at Northeastern *	T, 1-1 (2OT)									
10/8	at VCU *	W, 2-1 (OT)									
10/10	at #23 James Madison *	T, 2-2 (2OT)									
10/13	TOWSON *	L, 0-3									
10/15	<b>#22 GEORGE MASON</b>	* <b>T</b> , 0-0									
10/20	GEORGIA STATE *	7 PM									
10/22	at UNC Wilmington *	1 PM									
10/26	at Old Dominion *	8 PM									
10/31-11/5	CAA Tournament										
11/10-11	NCAA First Round (Cam	pus Sites)									
11/15	NCAA Second Round (Ca	mpus Sites)									
11/18-19	NCAA Third Round (Can	npus Sites)									

\* Colonial Athletic Association match All times Eastern Home matches in **BOLD** at Albert-Daly Field Ranking is highest at time of game



NCAA Quarterfinals (Campus Sites)

NCAA College Cup (St. Louis, Mo.)

# **W&M HOSTS SENIOR NIGHT**

The William and Mary men's soccer team hits the home stretch of the CAA schedule with a split of home and roads match this weekend. The Tribe will host Georgia State on Senior Night at 7 p.m. on Friday, Oct. 20. W&M will hit the road to face UNC Wilmington on Sunday, Oct. 22, at 1 p.m.

Seniors Kris Rake, Scott Kelsey, Jarrett Thomas, Brendan McCurdy, Jeff Marklin and Pat Scherder will play their final regular-season home games at Albert-Daly Field against the Panthers. The seniors will be recognized on Friday night for their contributions to the W&M program. The Georgia State match will also have a promotion, 'Bleed Green Night.' Any adult wearing a green shirt will receiving \$2 off the price of admission, while kids wearing a green shirt will be admitted free.

#### TRIBE HOME MATCHES LIVE OVER THE INTERNET

All eight W&M men's soccer home matches will be broadcast live over Internet. Fernando Valle and Stephen Chanderbhan will have the call on TribeAthletics.com. Click on the Live Audio link at the top of the homepage or on the Listen Live link on the schedule.

#### TRIBE NEWS AND NOTES

- After not playing an overtime game in the first 11 matches of the season, four of the Tribe's last five contests have gone to extra time. W&M is 1-0-3 in overtime affairs.
- Junior midfielder Doug Ernst leads the CAA in assists with seven on the year.  $\,$
- Junior goalkeeper Brennan Wergley recorded his first shutout of the season and fourth of his career against then-No. 22 George Mason on Oct. 15. He made four saves in preserving the 0-0 stalemate.
- Scoring goals for W&M in 2006 has led to results. The Tribe is 6-0-2 when it has scored at least one goal and 0-7-1 when it is shutout.
- W&M opened the CAA portion of the schedule with a 4-0 victory over Drexel on Sept. 22. It marked the first time the Tribe had won its CAA opener in four seasons.

#### 2006 MEN'S SOCCER PROMOTIONS

Friday, Oct. 20 • Georgia State 'BLEED GREEN Night'

Wear a GREEN shirt and adults receive \$2 off their ticket price, kids receive FREE admission.



- Despite 16 career goals, senior forward Pat Scherder entered the 2006 season having never tallied a multigoal game. His final campaign in the Green and Gold has been a different story as Scherder notched two-goal contests in a 5-1 win over then-No. 29 UNC Greensboro on Sept. 15 and in a 2-2 come-from-behind tie with No. 23 James Madison on Oct. 10.
- The Tribe claimed its first ODU Stihl Soccer Classic title since 1998 and the fourth overall with its perfect 2-0 mark at the event.
- -W&M opened the season against five straight teams that played in the NCAA Tournament a season ago. It marked the first time in school history that had occurred. Included in those five contests were four against teams ranked among the top 25 in the country (No. 1 North Carolina, No. 16 Wake Forest, No. 24 South Carolina and No. 8 Virginia Tech).
- The Tribe scored five goals in its victory over VMI. It marked the most goals the Tribe has scored in a game since the season opener in 2005. In that contest, W&M put eight goals on the board against Saint Joseph's.
- The Tribe scored five goals in its victories over VMI and UNCG, marking the first time since the 2003 campaign that the College had two games of five or more goals during a season.
- W&M notched back-to-back five-goal games against VMI and UNC Greensboro, marking the first time since the 2001 campaign that the College has accomplished the feat. In 2001, the Tribe defeated College of Charleston, 5-0, on Sept. 1, before notching a 6-1 win over Marist on Sept. 3.
- -The W&M-ODU game in Norfolk, Va., on Oct. 26 will be televised live on Fox Soccer Channel as part of the NSCAA/FSC College Soccer Game of the Week. It will be the 10th men's contest on television and is slated for 8 p.m. at ODU.
- Senior goalkeeper Kris Rake recorded his 13th career shutout against Drexel to move past Trevor Upton (1999-02) into fifth on W&M's career shutouts list.
- The schedule for the 2006 season will test the Tribe as half of its opponents made an appearance in the 2005 NCAA Tournament. Ten W&M opponents in 2006 have spent at least one week in the national top 25.
- -Two former W&M players are currently playing in Major League Soccer (MLS) with another playing in the Norway. Steve Jolley (1993-96) is in his 10th season as an MLS vet, playing for Red Bull New York. He has appeared in 16 matches with 10 starts, while earning one assist. Wade Barrett (1994-97) is in his first season with the Houston Dynamo, earning 31 starts, while assisting on three goals. Former All-American Adin Brown (1996-99) is the first-team goalkeeper for Aalesunds FK in Norway. Aalesunds is second in the Norwegian Second Division, while Brown, as of Oct. 9, was the second-highest rated goalkeeper and sixth-highest rated player ovearll in the league. In total, over 27 former Tribe players have played pro soccer at some level.

WILLIAM AND MARY'S RECORD
At home
On the road
At neutral sites
At night
During the day
In CAA games
In non-conference games 4-4
In overtime games
When scoring first
When opponent scores first
When outshooting the opponent 4-3-2
When being outshot
With more corner kicks 5-3-1
With less corner kicks
With corner kicks even 1-0
With more fouls 1-4
With fewer fouls
When fouls are even
When scoring one goal
When scoring two goals
In August
In September 4-4
In October 1-1-3
W&M QUICK FACTS
Location Williamsburg, Va.
Founded
Enrollment
Nickname
Colors
Conference
Facility (Capacity)
Chancellor Sandra Day O'Connor (Stanford, 1950)
Director of Athletics Terry Driscoll (Boston College, 1969)
Sr. Assoc. AD/SWA Barb Blosser (Ohio State, 1975)
Athletics Department Phone(757) 221-3400
Ticket Office Phone
<b>W&amp;M SOCCER HISTORY</b>
First Year of Varsity Men's Soccer
All-Time Record
All-Time CAA Record
CAA Championships
CAA Regular Season ChampionshipsSix
All-CAA Selections
NSCAA All-South Region Selections
NCAA Tournament Appearances
Record at Albert-Daly Field
10001d dt 111001t-Daly 1101d
2006 COACHING STAFF
Head Coach Chris Norris
Alma MaterWilliam and Mary, 1995
W&M Record
Career Record
Assistant Coaches Chuck Connelly (Old Dominion, 2000)
Richard Butler (UAB, 1992)
Tom Duffy (Le Moyne, 1965)



COLONIAL ATHLETIC ASSOCIATION STANDINGS (AS OF OCT. 17)											
			Conferen	CE							
Теам	W	L	T	Pct.	POINTS	W	L	T	Pct.		
Towson	7	0	u IR I	.938	22	11	1	2	.857		
George Mason	6	10	The Paris	1.000	19	10	3	1	.750		
Old Dominion	5	2	1	.688	16	10	3	1	.750		
Hostra	5 //	2		.688	16	8 //	4	2	.643		
UNC Wilmington	4	4//	0	.500	12	9	5	1	.633		
James Madison	3	3 (	2	.500	a \11 /	8	4	2	.643		
Northeastern	3	4	1/	.438	10	5	9	2	.375		
WILLIAM AND MARY	2	+ 3	3	.438	9	6	7	3	.469		
Delaware	3	5 /	0	.375	9	5	6	2	.462		
Drexel	2	6	5.0	.250	6	6	8	0	.429		
VCU	2	6	0	.250	6	4	11	0	.267		
Georgia State	1	7	0	.125	3	1	13	0	.071		

#### SCOUTING GEORGIA STATE

Georgia State enters the contest at 1-13, including losses in each of its last six contests. The Panthers lone victory over on the season came at VCU, 3-2 on Sept. 24.

Alberto Villarreal leads the Panthers in scoring with 12 points on six goals. Martin Zaluk ranks second on the team with six points on two goals and two assists. His two helpers are tops for GSU. Dathan Knott and Aaron Shepherd also have a pair of goals for Georgia State. Filipe Carvalho has started 13 matches in goal for the Panthers. He leads the nation in saves per game at 6.77 (88 total). Carvalho also has a goals against average of 2.70. As a team, the Panthers have allowed 2.73 goals per contest.

Georgia State and W&M have split the only two meetings between the schools. Last season, the Panthers knocked off W&M, 3-2, in double overtime. Brendan McCurdy scored 29 seconds into the match for the Tribe, before GSU got a pair of penalty kicks from Villarreal to take a 2-1 lead into halftime. The Tribe drew even with a Brock Jones goal in the 81st minute, but Knott scored the game-winner for the Panthers in the 108th minute.

#### SCOUTING UNC WILMINGTON

Since experiencing a four-match losing streak to open CAA, the Seahawks have won four straight to even its conference ledger at 4-4. UNCW is 9-5-1 overall. Included in those nine victories is a 1-0 win at then-No. 5 Duke on Sept. 19. Along with the CAA schedule, the Seahawks and Tribe have a common opponent in Stony Brook. W&M defeated SBU, 2-0, while UNCW also notched a victory, 2-1, over the Seawolves.

Chris Murray and Tim Masters share team high scoring honors with 10 points on four goals and two assists apiece. Pedro Pereira and Rick Henderson also share the team lead is assists with two. Pereira ranks third on the team with three goals and eight points. Brad Knighton has seen the majority of the minutes in net for the Seahawks. He has a GAA of 0.86 with 48 saves and five shutouts

The Tribe is 29-1-2 all-time against UNC Wilmington. W&M is 13-1-1 all-time in Wilmington, N.C. Last season, the two teams played to a 2-2 draw in Williamsburg. Andrew Hoxie and Jarrett Thomas scored in the opening four minutes of the second half to give the Tribe a 2-0 lead, before UNCW scored twice over the final 20 minutes of regulation to force overtime.

#### SENIOR CAPSULES

#### Scott Kelsev

Kelsey earned the first playing time of his career in the Tribe's 5-0 win over VMI earlier this season. He played the final 16:54 of the contest and preserved the Tribe's shutout of the Keydets. The Virginia Beach, Va., native has provided a wealth of knowledge and experience to the Tribe defense.

#### Jeff Marklin

Marklin has been in mainstay in the Tribe defense during his four-year career. He has appeared in 66 career games with 64 starts at back. In 2005-06, Marklin was honored with the Coaches Award and was a W&M Provost Academic Award recipient. The Richmond, Va., native earned all-tournament honors at the Wake Forest adidas Classic to open the 2006 season. During his four-year career, the W&M defense has registered 19 shutouts with a goals against average of 1.23.

# **Brendan McCurdy**

After making the move from forward to back, McCurdy has been a constant in the Tribe's defensive backfield. He has started 15 matches in 2006, anchoring a W&M defense that has four shutouts. Over his career, McCurdy has played in 66 matches with 26 starts. He has scored eight career goals, including three gamewinners. This season, the Ponte Vedra Beach, Fla., native garnered all-tournament honors at the season-opening Wake Forest adidas Classic.

# Kris Rake

Rake has etched his named in the Tribe's record book with his play at the goalkeeper position. In W&M history, the Flower Mound, Texas native ranks eighth in save percentage (.739), sixth in goals against average (1.30), fifth in shutouts (13) and fourth in saves (226). He also has 26 wins in goal over his Tribe career. This season, Rake has two shutouts, four victories and 40 saves for the Tribe.

#### **Pat Scherder**

After missing most of last season with an injury, Scherder has returned to form, ranking second on the team with six goals and 14 points. Over his W&M career, Scherder has 51 points on 22 goals and seven assists, appearing in 72 matches with 53 starts.



A two-time All-CAA selection, the Vienna, Va., native garnered NSCAA Second-Team All-South Atlantic Region honors in 2004. This season, he recorded his first two career multi-goal games against UNC Greensboro and James Madison.

#### **Jarrett Thomas**

Over his W&M career, Thomas has a valuable addition at the forward position. This season, he has three assists, playing in 13 matches with two starts. Last season, the McLean, Va., native earned the Tribe's Golden Boot, leading the team in scoring with 16 points and seven goals. Thomas has appeared in 42 games over his W&M career with 14 starts, while racking up 28 points on 11 goals and six assists.

#### CAA RACE TIGHTENING UP

With three matches left to play in the CAA, the Tribe is on the outside looking in for one of the six berths in the conference tournament. W&M sits in an eighth-place tie with Delaware, trailing James Madison, who sits in the final playoff slot, by two points. In fact, positions 5-9 in the CAA standings are only separated by three points.

Towson and George Mason are the only two teams to clinch spots in the CAA Tournament, but Hofstra and Old Dominion are only one victory each away from garnering spots. W&M, Delaware, James Madison, UNC Wilmington and Northeastern appeared to be competing for the final two spots.

#### FIT TO BE TIED

Over the last five matches, the Tribe has played to a tie on three occasions. In road contests at Northeastern and James Madison, W&M trailed before rallying to forge ties. Northeastern led 1-0 in the opening half, before the Tribe found the equalizer seven minutes later. Against then-No. 23 James Madison, the College trailed 2-0, before senior forward Pat Scherder scored twice to even the score. W&M's latest tie was a 0-0 stalemate against then-No. 22 George Mason in Williamsburg on Oct. 15.

# REELING IN THE AWARDS, HOXIE BECOMES FIRST

Sophomore forward Andrew Hoxie became the first Tribe player in W&M's 22-year history in the CAA to win two league player of the week honors in a season. The Newport News, Va., native scored both W&M goals in a 2-1 overtime victory at VCU on Oct. 8 to win his second honor of the season.

Against VCU, Hoxie hammered home a penalty kick in the 89th minute to draw the Tribe even after junior midfielder Doug Ernst was taken down in the box. Just over six minutes into the overtime period, the 6-4 striker pressured the Ram defense before volleying a shot from 15 yards for the game-winner.

Hoxie also earned Brine CAA Player of the Week honors on Sept. 18 after earning MVP honors at the ODU Stihl Soccer Classic. During that event, he scored two-goals, including the eventual game-winner against then-No. 29 UNC Greensboro. He also assisted on the Tribe's first goal against Loyola (Md.).

#### Two-fers

Sophomore forward Andrew Hoxie and senior frontrunner Pat Scherder have found the back of the net on several occasions for the Tribe this season, including five multigoal games. Against VCU, Hoxie notched his third, two-goal game of the season be-

#### TIRBE HONOR ROLL

### CAA Brine Player of the Wekk

Andrew Hoxie (Sept. 18, Oct. 9)

Top Drawer Soccer National Team of the Week

Andrew Hoxie (Sept. 18, Oct. 9)

#### ODU Soccer Classic All-Tournament Team

Andrew Hoxie (MVP)

**Brock Jones** 

Doug Ernst

Pat Scherder

WAKE FOREST ADIDAS CLASSIC ALL-TOURNAMENT TEAM

Pat Scherder

Jeff Marklin

Brendan McCurdy

College Soccer News Top 100 Freshmen to Watch

Roger Bothe

coming the first player since 2001 to register three multigoal affairs in a single season. Hoxie has pulled the trick against then-No. 29 UNC Greensboro, Drexel and VCU.

Scherder picked up his second multigoal game of the season, leading the Tribe back from a two-goal deficit to forge a tie with then-No. 23 James Madison. He also notched two scored in the Tribe's 5-1 romp of then-No. 29 UNC Greensboro on Sept. 15. Remarkably, despite entering the year as the Tribe's active goal scoring leader with 16, the two-goal games were the first of his career.

# COMEBACK KIDS

After allowing a pair of goals to No. 23 James Madison in the first 30 minutes of the contest, the Tribe rallied to forge a tie with the Dukes on Oct. 10. Senior striker Pat Scherder scored off an assist from junior Doug Ernst three minutes before halftime, and then found the equalizer in the 54th minute off a feed from junior Ryan Overdevest.

It marked the first time since Oct. 4, 2003 that W&M overcame of two-goal deficit to forge at least a tie. On that date, W&M received goals four minutes apart in the second half from Scherder and Graham Albert to tie College of Charleston, 2-2.

Last season, the Tribe overcame a two-goal deficit, but went on to lose the contest. At then-No. 19 UNC Greensboro, W&M trailed 2-0 and 3-1, before tying the contest up in the 82nd minute. The comeback was short-lived though as the Spartans scored with less than a minute remaining on a free kick to claim a 4-3 victory.

#### Answering the Call

Before the season, head coach Chris Norris said he had high expectations for junior midfielder Doug Ernst. The thirdyear head man of the Green and Gold felt it was time for the Alexandria, Va., native to step up his offensive production, given



his success at the prep and club levels. This season, Ernst has answered the call and is enjoying a breakout season.

Ernst has found the back of the net on three occasions, but more impressively is first in the CAA in assists with seven.

In the CAA opening victory over Drexel, Ernst notched a pair of assists his second, two-assist game of the season. He became the first W&M player to notched a pair of multiple assist games in a season since Phil Hucles had two, two-assist games in 2003. Ernst's seven assists this season are already the most in a campaign for a W&M player since Hucles had seven and Bryan Hinkle had nine in 2003.

### TRIBE CLAIMS ODU STIHL SOCCER CLASSIC

By virtue of its victories over then-No. 29 (College Soccer News) UNC Greensboro, 5-1, and Loyola (Md.), 2-1, W&M claimed the ODU Stihl Soccer Classic. The Tribe and host ODU both finished with perfect 2-0 record, but the Tribe took the title as a result of a better goal differential thanks in large part to its offensive outburst against UNC Greensboro.

In the opening match of the classic, the Tribe scored early and often in the victory over the Spartans. Senior forward Pat Scherder started the barrage with a goal in the fifth minute, before sophomore frontrunner Andrew Hoxie added the second, sending the College to a 2-0 halftime lead. Scherder added his second and junior Doug Ernst scored in the 70th minute before the Spartans got on the board three minutes later. Hoxie iced the game with his second tally of the contest in the closing minutes.

In the second game of the classic against Loyola (Md.), the Tribe again scored early on a goal from Ernst in the 17th minute, but the Greyhounds tied it up before the half. Sophomore Brock Jones added what proved to be the game-winner a minute into the second stanza as the Tribe dominated the second 45 minutes, outshooting Loyola (Md.), 14-4.

The College improved to 24-12-4 (.650) all-time at the event, winning the championship for the fourth time in its 20-year history at the classic. W&M won both its games at the event for the seventh time.

offensive outburst a										
	PLAYER	R GAME-	BY-G/	AME (S	HOTS	S-GOALS	-ASSIS	rs-poin	TS)	
OPPONENT	Belcher	Вотне	ERNST	GODWIN	Harri	s Hoxie	Jones	Marklin	McBride	McCurd
North Carolina	-	0-0-0-0	1-0-0-0	0-0-0-0	1-0-0-	0-0-0-0	2-0-0-0	0-0-0-0	-	0-0-0-0
Wake Forest	-	0-0-0-0	1-0-0-0	-	0-0-0-	0 2-0-0-0	0-0-0-0	0-0-0-0	-	0-0-0-0
Stony Brook	-	1-0-0-0	2-0-2-2	-	0-0-0-	0 6-1-0-2	0-0-0-0	0-0-0-0	1-0-0-0	0-0-0-0
South Carolina	-	0-0-0-0	0-0-0-0	-	1-0-0-	0 2-0-0-0	0-0-0-0	0-0-0-0	0-0-0-0	2-0-0-0
Virginia Tech	-	0-0-0-0	3-0-0-0	-	0-0-0-	0 4-0-0-0	2-0-0-0	0-0-0-0	0-0-0-0	0-0-0-0
VMI	2-1-0-2	0-0-0-0	1-1-0-2	0-0-0-0	2-0-0-	0 4-1-1-3	1-0-0-0	0-0-0-0	0-0-0-0	0-0-0-0
UNC Greensboro	-		3-1-1-3	-	0-0-0-		1-0-1-1	0-0-0-0	0-0-0-0	0-0-0-0
Loyola (Md.)	-	2-0-0-0	3-1-1-3	-	0-0-0-	0 2-0-1-1	3-1-0-2	0-0-0-0	1-0-0-0	0-0-0-0
Drexel	0-0-0-0	0-0-0-0	1-0-2-2	0-0-0-0	1-0-0-	0 4-2-0-4	0-0-0-0	0-0-0-0	0-0-0-0	1-0-0-0
Delaware	-		0-0-0-0	0-0-0-0	3-0-0-		3-0-0-0	0-0-0-0	1-0-0-0	0-0-0-0
Hofstra	0-0-0-0	0-0-0-0	1-0-0-0	0-0-0-0	0-0-0-	0 3-0-0-0	1-0-0-0	0-0-0-0	0-0-0-0	0-0-0-0
Northeastern	-	1-0-0-0	2-0-0-0	-	-	2-0-1-1	1-1-0-2	0-0-0-0	2-0-0-0	0-0-0-0
VCU	-	0-0-0-0	0-0-0-0	0-0-0-0	0-0-0-	0 7-2-0-4	0-0-0-0	0-0-0-0	1-0-0-0	-
James Madison	-		0-0-1-1	-	-	3-0-0-0	-	0-0-0-0	0-0-0-0	1-0-0-0
Towson	-	1-0-0-0	0-0-0-0	-	-	6-0-0-0	1-0-0-0	0-0-0-0	0-0-0-0	0-0-0-0
George Mason	-	0-0-0-0	1-0-0-0	0-0-0-0	1-0-0-	0 1-0-0-0	0-0-0-0	0-0-0-0	0-0-0-0	0-0-0-0
Georgia State UNC Wilmington Old Dominion										
<b>O</b> PPONENT	Overdevest	Scherder				Ј.Тномаѕ	WAYNE	WHITLOCK	YAKOVAC	
North Carolina	0-0-0-0	1-0-0-0	0-0-0-0		-0-0	1-0-0-0	0-0-0-0	-	0-0-0-0	
Wake Forest	1-0-0-0	0-0-0-0	0-0-0-0		-0-0	0-0-0-0	0-0-0-0	-	-	
Stony Brook	0-0-0-0	3-1-0-2	-		-0-0	0-0-0-0	1-0-0-0	-	-	
South Carolina	0-0-0-0	3-0-0-0	0-0-0-0		-0-0	0-0-0-0	0-0-0-0	-	-	
Virginia Tech	0-0-0-0	1-0-0-0	0-0-0-0		-0-0	1-0-0-0	0-0-0-0	-	-	
VMI	2-0-0-0	1-0-1-1	0-0-0-0		-0-2	1-0-1-1	1-1-0-2	0-0-0-0	2-0-0-0	
UNC Greensboro	0-0-0-0	5-2-1-5	0-0-0-0		-0-0	1-0-1-1	0-0-0-0	-	-	
Loyola (Md.)	-	5-0-0-0	0-0-0-0		-0-0	-	1-0-0-0	-	-	
Drexel	1-1-0-2	2-1-0-2	0-0-0-0	0-0	-1-1	0-0-1-1	1-0-0-0	-	0-0-0-0	
Delaware	0-0-0-0	0-0-0-0	-		-0-0	2-0-0-0	1-0-0-0	-	-	
Hofstra	0-0-0-0	2-0-0-0	0-0-0-0	0-0	-0-0	0-0-0-0	1-0-0-0	-	0-0-0-0	
Northeastern	-	3-0-0-0	-	2-0	-0-0	1-0-0-0	3-0-0-0	-	-	
VCU	1-0-0-0	1-0-0-0	0-0-0-0	0-0	-0-0	0-0-0-0	2-0-0-0	-	-	
James Madison	0-0-1-1	4-2-0-4	1-0-0-0	3-0	-0-0	-	4-0-0-0	-	-	
Towson	0-0-0-0	1-0-0-0	0-0-0-0	) 1-0	-0-0	0-0-0-0	1-0-0-0	-	-	
George Mason Georgia State UNC Wilmington Old Dominion	1-0-0-0	1-0-0-0	1-0-0-0	0-0	-0-0	-	-	•	•	



# TRIBE'S RECORD WHEN PLAYERS SCORE

Nathan I	Belcher Goal	Point
2006 <b>Career</b>	1-0 <b>1-0</b>	1-0 <b>1-0</b>
Doug Er		
2006	Goals 3-0	<b>Point</b> 5-0-1
Career	3-0	7-0-1
Andrew		D-1-4
2006	<b>Goal</b> 5-0-0	<b>Point</b> 6-0-1
Career	6-2-1	8-2-2
Brock Jo		
2006	<b>Goal</b> 2-0-1	<b>Point</b> 1-0-1
Career	4-3-1	3-3-1
Doug Mo	Goal	Point
2006	0-0	0-0
Career	0-0	0-1
Brendan	McCurdy	
0000	Goal	Point
2006 Career	0-0 <b>5-4</b>	0-0 <b>5-4</b>
Oaicei	J-1	3-1
Ryan Ov	erdevest Goal	Point
2006	1-0	2-0
Career	2-0	4-0
Pat Sche		
0000	Goal	Point
2006 <b>Career</b>	3-0-1 <b>11-5-4</b>	4-0-1 <b>13-5-6</b>
		1000
Ryan Sel	ls Goal	Point
2006	0-0	0-0
Career	0-0	1-0
Price Th		
2006	<b>Goal</b> 1-0	Point 2-0
Career	1-0 1-0	2-0 <b>2-0</b>
		<b>1</b> -0
Jarrett T	nomas Goal	Point
2006	0-0	3-0
Career	6-2-1	10-3-1
Chris Wa		Detai
2006	<b>Goal</b> 1-0	Point 1-0
Career	1-0	1-0
Michael		
2006	<b>Goal</b> 0-0	Point 0-0
Career	0-0 <b>0-0</b>	1- <b>0</b>
•••		

# SCORING WITH A QUICKNESS INTO THE RECORD BOOKS

The Tribe broke open a 1-0 halftime lead with goals 20 seconds apart in the 60th minute and a trio of tallies just over three minutes apart against VMI. Sophomore forward Andrew Hoxie chipped the goalkeeper from 35 yards after a failed clearance at 60:23, before freshman midfielder Price Thomas hammered home a volley from six-yards out on a cross from senior forward Pat Scherder at 60:43. Junior Chris Wayne added a bending free kick from 25 yards out at 63:28, giving W&M three straight scores in 3:05.

The 3:05 time span between the trio of Tribe goals was the 11th fastest between three goals by one team in NCAA history. The 3:05 was also the fastest in the NCAA since three UMBC players (Drew Perkins, John Clark and Larry Scheller) scored 1:46 apart in a victory over Valparaiso on Oct. 12, 2001.

The W&M goals 20 seconds apart established a school record for the fastest two consecutive goals. The 20-second mark also ranks as the 21st-fastest consecutive goals by a team in NCAA history. According to the 2006 NCAA Men's and Women's Soccer Record Book, it is also the fastest set of goals for a single team in nearly four years. The last time one team scored 20 seconds apart came on Sept. 27, 2002 when Mike Rosenthal and M.J. Serota of UMKC scored 20 seconds apart against Denver.

#### GAME OF FIRST

Four different W&M players scored their first career goals in the 5-0 victory over VMI. Junior midfielder Doug Ernst scored his first career goal, the game-winner, in the 26th minute of play to lead the Tribe firsts. Freshman midfielder Price Thomas, junior back Chris Wayne and sophomore forward Nathan Belcher each scored the first tallies of their career in the second half to push the Tribe to victory. Sophomore forward Andrew Hoxie led W&M with three points on a goal and an assist. It marked the first time in his career that Hoxie recorded both a tally and a helper in a single game.

Price Thomas scored on a volley in the six-yard box in the 60th minute. Wayne notched the Tribe's fourth tally of the contest at the 63:28 mark off a free kick, bending it inside the near post to the upper left corner of the goal. In his first career appearance for W&M, Belcher scored less than five minutes after entering the contest to give the College a 5-0 lead. Senior forward Jarrett Thomas hit an outside-footed shot from a severe angle on goal. The VMI goal-keeper made the diving save to deny the chance, but Belcher was there to clean up the mess, pushing the ball in from six yards out.

Along with Belcher, redshirt freshman midfielder Preston Whitlock and senior goalkeeper Scott Kelsey made the first appearances of their W&M careers against the Keydets. Kelsey played the final 16:54 in net, but was not tested.

# FRESHMAN STARTERS

Freshmen Price Thomas and Roger Bothe have wasted little time making a significant impact on the W&M program. Thomas has started every game at the attacking midfielder position and tallied his first career goal against VMI. He has added a flare and creativity to the Tribe attack. Bothe, the 2005-06 Gatorade Virginia State Player of the Year, has appeared in all 14 Tribe games, including starts in the last 13 at back. The Chester, Va., native has shown solid skills defending as well as the ability to make runs up the flanks and get into the offensive attack.

#### MIDSEASON NCAA RPI

Released Oct. 10

- 1. SMU (CUSA)
- 2. Virginia (ACC)
- 3. Maryland (ACC)
- 4. Wake Forest (ACC)
- 5. UCLA (Pac 10)
- 6. West Virginia (Big East)
- 7. Duke (ACC)
- 8. Indiana (Big Ten)
- 9. St. Louis (A10)
- 10. Brown (Ivy)
- 11. Old Dominion (CAA)
- 12. Clemson (ACC)
- 13. San Francisco (WCC)
- 14. Santa Clara (WCC)
- 15. North Carolina (ACC)
- 16. California (Pac 10)
- 17. Connecticut (Big East)
- 18. Lehigh (Patriot)
- 19. UCSB (Big West)
- 20. Northwestern (Big Ten)
- 21. George Mason (CAA)
- 20. Notre Dame (Big East)
- 23. South Carolina (CUSA)
- 24. Hofstra (CAA)
- 25. Seton Hall (Big East)
- 26. Penn (Ivy)
- 27. Kentucky (CUSA)
- 28. New Mexico (MPSF)
- 29. Cincinnati (Big East)
- 30. UIC (Horizon)
- 31. James Madison (CAA)
- 32. Washington (Pac 10)
- 33. CSU-Northridge (Big West)
- 34. Penn State (Big Ten) 35. Ohio State (Big Ten)
- 36. Wisconsin (Big Ten)
- 37. UC Irvine (Big West)
- 38. Towson (CAA)
- 39. Elon (Southern)
- 40. Fairfield (MEAC)

# OTHER W&M OPPONENTS

- 41. Virginia Tech (ACC)
- 44. UNC Wilmington (CAA)
- 74. Delaware (CAA)
- 75. UNC Greensboro (Southern)

#### 95.W&M (CAA)

- 117. Stony Brook (America East)
- 125. Drexel (CAA)
- 131. Loyola (Md.) (MEAC)
- 134. VCU (CAA)
- 141. Northeastern (CAA)
- 182. Georgia St. (CAA)
- 193.VMI (Big South)

#### **CONFERENCE BREAKDOWN**

Top 40 Teams

ACC	6
Big East	5
Big Ten	5
CAA	5
Big West	3
Conference USA	3
Pac-10	3
Ivy League	2
WCC	2

Individual Shots

2. Andrew Hoxie ......53

W&M Opponents in ITALICS



#### TRIBE IN THE CAA RANKINGS (AS OF OCT. 17) **T**EAM **Points** T4. Andrew Hoxie ...... 19 Shots T7. Pat Scherder ......14 3.W&M......201 T9. Doug Ernst ......13 **Points** 4.W&M.....64 T3. Andrew Hoxie .....8 T7. Pat Scherder .....6 Goals T3.W&M......23 **Assists** 1. Doug Ernst ......7 **Assists** 5.W&M......18 Game-Winning Goals Tl. Andrew Hoxie ......4 GAA 6.W&M......1.14 GAA 5. Brennan Wergley ...... 0.94 Saves 5.W&M.....69 Save Percentage 7. Brennan Wergley .........784 Shutouts T5.W&M.....4 Shutouts T10. Kris Rake .....2

NATIONAL POLLS										
NSCAA Poll	(10/	<b>17</b> )	Soccer Ameri	ca (10/	l6)					
Rank	PR	Record	Rank	Record	$\mathbf{PR}$					
1.SMU	1	13-0-2	1.SMU	13-0-2	1					
2. Virginia	4	12-2-0	2. Duke	10-2-1	4					
3. Wake Forest	5	12-2-1	3. Wake Forest	12-2-1	5					
4. West Virginia	6	12-1-2	4. Virginia	12-2-0	6					
5. Duke	9	10-2-1	<ol><li>West Virginia</li></ol>	12-1-2	8					
6. Notre Dame	8	10-3-2	6. Indiana	10-3-2	9					
7. California	19	10-3-1	7. Notre Dame	11-3-2	10					
8. Maryland	2	10-3-1	8. Maryland	10-3-1	2					
9. Indiana	10	10-3-2	9. North Carolina	10-4-2	3					
10. UCLA	7	8-3-2	10. UCLA	8-3-2	11					
11. Clemson	3	10-3-1	11. Clemson	10-3-1	7					
12. Saint Louis	11	8-3-2	12. New Mexico	9-3-2	13					
13. San Francisco	13	9-3-1	13. UIC	11-2-2	12					
14. Connecticut	NR	9-4-2	14. Santa Clara	8-3-4	18					
15. Fairfield	15	10-3-1	15. Denver	9-3-1	20					
16. South Carolina	11	10-3-0	16. San Francisco	8-3-1	21					
17. Kentucky	18	9-4-1	17. California	10-3-1	24					
18. Lehigh	21	11-1-1	18. Creighton	9-3-3	25					
19. Northern Illino	oisNI	R 11-3-1	19.Virginia Tech	9-4-1	NR					
20. Towson	NR	11-1-2	20. Towson	11-1-2	NR					
21. Santa Clara	NR	8-3-4	21. Cincinnati	9-4-2	14					
21. North Carolina	16	10-4-2	22. Saint Louis	8-3-2	NR					
23. South Florida	NR	8-4-3	23. Lehigh	11-1-1	NR					
24. Creighton	NR	9-3-3	24. N. Illinois	11-3-1	NR					
25. Old Dominion	20	10-3-1	25. Harvard	9-4-0	NR					
25. New Mexico	25	9-3-2	25. South Florida	8-4-3	NR					

NATIONAL BOLLO

2006 STATISTICAL LEADERS	
POINTS	
Andrew Hoxie	
Pat Scherder	
Doug Ernst	13
Goals	
Andrew Hoxie	
Pat Scherder	
Doug Ernst	3
Assists	_
Doug Ernst	
Jarrett Thomas	
Andrew Hoxie Pat Scherder	_
Fat Scherder	
SHOTS	00
Andrew Hoxie Pat Scherder	
Price Thomas.	
Frice monas	21
Saves Kris Rake	40
Brennan Wergley	
• •	20
2006 W&M GAME HIGHS POINTS	/15/06
GOALS	
5 vs. VMI,	
Assists 4 vs. Drexel, 9	
4 vs. UNC Greensboro, 9	
Shots	9/8/06
Shots on Goal	/17/06
9 vs. UNC Greensboro, 9	
9 vs. VMI,	
CORNER KICKS 9 at Northeastern, 1	
Fouls	725/06
9 vs. North Carolina, 8	/25/06
2006 OPPONENT GAME HIGHS	
POINTS	/20/06
GOALS 3 vs. Towson, 10	/13/06
3 at Hofstra, 9	
Assists 5 at Hofstra, 9	
SHOTS23 vs. North Carolina, 8	
Shots on Goal	/25/06
CORNER KICKS	/25/06
Fours	/10/06
Saves	
	/24/06 /17/06
2006 INDIVIDUAL GAME HIGHS POINTS	/15/06
GOALS	
2, Fat Scherder at James Wadison, 10	0/8/06
2, Andrew Hoxie at voo, 1	/22/06
2, Pat Scherder vs. UNC Greensboro, 9	/15/06
Assists	/24/06
2, Doug Ernst vs. Stony Brook, 8	/31/06
SHOTS	
Shots on Goal4, Andrew Hoxie at VCU, 1	0/8/06
Saves	/25/06 0/E/00
9, Kris Rake at Virginia Tech,	a/0/Ub



# **NUMERICAL**

No.	Name	Pos.	Cl./El.	Ht.	Wt.	Hometown/High School
1	Kris Rake	GK	5th/Sr.	6-3	200	Flower Mound, Texas/Marcus
2	Andrew Hoxie	F	So./So.	6-4	188	Newport News, Va./Denbigh Baptist
3	Brock Jones	MF	Jr./So.	6-2	170	Ridgefield, Conn./Ridgefield
4	Jarrett Thomas	F	Sr./Sr.	5-8	165	McLean, Va./Gonzaga
5	Roger Bothe	В	Fr./Fr.	6-2	170	Chester, Va./Thomas Dale
6	Doug McBride	MF	Jr./So.	5-8	150	Mechanicsville, Va./Atlee
7	Jeff Marklin	В	5th/Sr.	5-10	182	Ri <mark>chmond, Va./J.R. Tucker</mark>
8	Ryan Overdevest	MF	Sr./Jr.	6-0	150	Bridgeton, N.J./Cumberland Regional
9	Doug Ernst	MF	Jr./Jr.	5-8	140	Alexandria, Va./West Potomac
10	Price Thomas	MF	Fr./Fr.	5-9	150	Charlottesville, Va./Albemarle
11	Nathan Belcher	MF	Jr./So.	6-6	200	Bluefield, Va./Graham
12	Chris Wayne	В	Jr./Jr.	5-10	190	Chesapeake, Va./Indian River
13	Brennan Wergley	GK	Sr./Jr.	6-0	155	Oak Hill, Va./Thomas Jefferson
14	Alan Koger	F	Fr./Fr.	6-2	180	Spencer, Va./Magna Vista
15	Pat Scherder	F	5th/Sr.	6-0	180	Vienna, Va./James Madison
16	Steve Renner	MF	Fr./Fr.	5-9	146	Fairfax Station, Va./Bishop O'Connell
17	Preston Whitlock	MF	So./Fr.	5-6	160	Stafford, Va./North Stafford
18	Ryan Sells	В	Sr./Jr.	5-9	165	Manassas, Va./Forest Park
19	Jeremy Harris	MF	So./Fr.	6-1	175	Virginia Beach, Va./Frank W. Cox
20	Brendan McCurdy	В	Sr./Sr.	6-0	185	Ponte Vedra Beach, Fla./Allen B. Nease
21	Michael Yakovac	В	Sr./Jr.	6-1	155	Burke, Va./Lake Braddock
22	Scott Kelsey	GK	Sr./Sr.	6-2	200	Virginia Beach, Va./Ocean Lakes
24	Rob Godwin	MF/F	Fr./Fr.	5-9	150	Pocomoke, Md./Pocomoke
25	Andrew McAdams	GK	Fr./Fr.	6-1	185	Palm Harbor, Fla./Berkeley Prep

#### **Head Coach**

Chris Norris (William and Mary, 1995), Third season

#### **Assistant Coaches**

Chuck Connelly (Old Dominion, 2000), Seventh season Richard Butler (UAB, 1992), First Season Tom Duffy (Le Moyne, 1965), Eighth season

# **ALPHABETICAL**

- 11 Nathan Belcher
- 5 Roger Bothe
- 9 Doug Ernst
- 24 Rob Godwin
- 19 Jeremy Harris
- 2 Andrew Hoxie
- 3 Brock Jones
- 22 Scott Kelsey
- 14 Alan Koger
- 7 Jeff Marklin
- 25 Andrew McAdams
- 6 Doug McBride
- 20 Brendan McCurdy
- 8 Ryan Overdevest
- 1 Kris Rake
- 16 Steve Renner
- 15 Pat Scherder
- 18 Ryan Sells
- 4 Jarrett Thomas
- 10 Price Thomas
- 12 Chris Wayne
- 13 Brennan Wergley
- 17 Preston Whitlock
- 21 Michael Yakovac

#### **ROSTER BY POSITION**

**Forward**: Godwin, Hoxie, Koger, Scherder, J. Thomas

**Midfield:** Belcher, Ernst, Godwin, Harris, Jones, Mc-Bride, Overdevest, Renner, P. Thomas, Whitlock

**Back**: Bothe, Marklin, Mc-Curdy, Sells, Wayne, Yakovac

**Goalkeeper**: Kelsey, McAdams, Rake, Wergley

# **ROSTER BY CLASS**

**Freshmen:** Bothe, Godwin, Koger, McAdams, Renner, P. Thomas

**Redshirt Freshman:** Harris, Whitlcok

**Sophomores**: Belcher, Hoxie, McBride, Jones

**Juniors**: Ernst, Overdevest, Sells, Wayne, Wergley, Yakovac

**Seniors**: Kelsey, Marklin, Mc-Curdy, Rake, Scherder, J. Thomas

# **ROSTER BY STATE**

Connecticut: Jones

Florida: McAdams, Mc-

Curdy

Maryland: Godwin

New Jersey: Overdevest

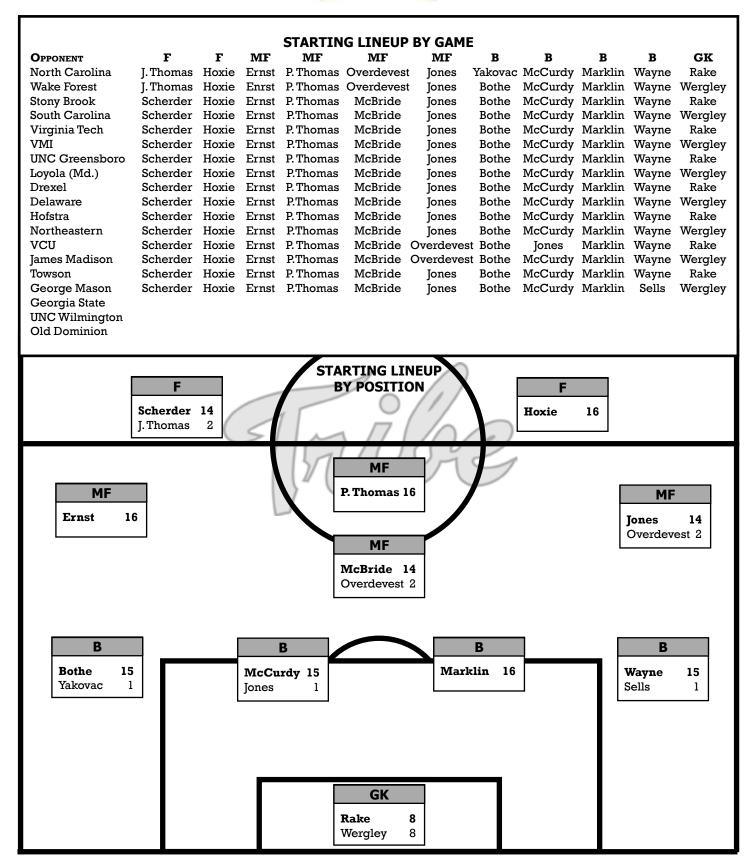
Texas: Rake

Virginia: Belcher, Bothe, Ernst, Harris, Hoxie, Kelsey, Koger, Marklin, McBride, Renner, Scherder, Sells, J. Thomas, P. Thomas, Wayne, Wergley, Whitlock, Yakovac

# **PRONUNCIATION**

Bothe BOW-th-EE Overdevest O-ver-de-VEST Yakovac YAK-o-vak







# 2006 WILLIAM AND MARY MEN'S SOCCER STATISTICS

Overall: 6-7-3	Home: 3-3-1	Awa	y: 1-3-2	y: 1-3-2 Neutral: 2-1		Conference: 2-3-3						
TEAM STATISTICS												
TEAM STATISTICS	W&M	OPP	GOALS BY	PERIOD	lst	2nd	ОТ	OT2	Total			
SHOT STATISTICS			William and	l Mary	8	14	1	0	23			
Goals-Shot attempts	23-201	19-208	Opponents		14	5	0	0	19			
Goals scored average	1.37	1.14										
Shot pct.	.114	.091	SHOTS BY	PERIOD	lst	2nd	OT	OT2	Total			
Shots on goal-Attempts	87-201	88-208	William and	l Mary	75	118	3	5	201			
SOG pct.	.433	.423	Opponents		102	100	3	3	208			
Shots/Game	12.6	13.0										
Assists	18	20	SAVES BY I	PERIOD	lst	2nd	OT	OT2	Total			
CORNER KICKS	62	81	William and	l Mary	27	39	2	1	69			
PENALTY KICKS	1-1	0-1	Opponents	-	27	35	0	2	64			
PENALTIES												
Yellow cards	28	25	CORNER K	ICKS BY PRD	lst	2nd	OT	OT2	Total			
Red cards	1	0	William and	l Mary	23	35	4	0	62			
ATTENDANCE			Opponents	-	31	44	3	3	81			
Total	1570	3170										
Dates/Avg Per Date	7/224	6/528	FOULS BY	PERIOD	lst	2nd	OT	OT2	Total			
Neutral Site #/Avg	3/634		William and	l Mary	94	107	3	2	206			
•			Opponents	•	110	112	3	4	229			
	т	NDTVTDI	JAL STATIS	TICS								

##	Name	GP-GS	G	A	PTS	SH	<b>S</b> нот%	SOG	SOG%	GW	PK-ATT
2	Hoxie, Andrew	16-16	8	3	19	53	.151	24	.453	4	1-1
15	Scherder. Pat	16-14	6	2	14	33	.182	16	.485	0	0-0
9	Ernst, Doug	16-16	3	7	13	18	.167	9	.500	i 1	0-0
3	Jones, Brock	15-15	2	i	5	15	.133	8	.533	i	0-0
10	Thomas, Price	16-16	ī	ī	3	21	.048	6	.286	Ō	0-0
8	Overdevest, Ryan	14-4	ī	i	3	6	.167	ĭ	.167	ŏ	0-0
4	Thomas, Jarrett	13-2	Ō	3	3	7	.000	4	.571	Ö	0-0
12	Wayne, Chris	15-15	ì	0	2	16	.062	9	.562	Ö	0-0
11	Belcher, Nathan	3-0	ī	Ö	2	2	.500	ì	.500	Ö	0-0
19	Harris, Jeremy	13-0	0	0	0	9	.000	3	.333	Ô	0-0
5	Bothe, Roger	16-15	Ö	Ö	Ö	7	.000	2	.286	Ö	0-0
6	McBride, Doug	14-14	Ö	Ö	Ö	6	.000	2	.333	Ö	0-0
20	McCurdy, Brendan	15-15	0	0	0	4	.000	2	.500	0	0-0
21	Yakovac. Michael	4-1	0	0	Ō	2	.000	0	.000	0	0-0
18	Sells, Ryan	13-1	Ö	Ö	Ō	2	.000	Ō	.000	Ō	0-0
24	Godwin, Rob	7-0	0	0	0	0	.000	0	.000	0	0-0
22	Kelsey, Scott	1-0	0	0	0	0	.000	0	.000	0	0-0
17	Whitlock, Preston	1-0	0	0	0	0	.000	.000 0		0	0-0
13	Wergley, Brennan	8-8	0	0	0	0	.000	.000 0		0	0-0
7	Marklin, Jeff	16-16	0	0	0	0	.000	.000 0		0	0-0
	TOTAL	16	23	18	64	201	.114	87	.433	6	1-1
	<b>O</b> PPONENTS	16	19	20	58	208	.091	88	.423	7	0-1
##	Name	GP-GS	Minu	TES	GA	Āvg	Saves	Рст	w	L T	Sно
22	Kelsey, Scott	1-0	16:54	ļ	0	0.00	0	.000	0	0 0	0
13	Wergley, Brennan	8-8	763:0	)6	8	0.94	29	.784	2	3 3	1
1	Rake, Kris	8-8	726:0	)6	11	1.36	40	.784	4	4 0	2
	TOTAL	16	1506	:06	19	1.14	69	.784	6	7 3	4
	<b>O</b> PPONENTS	16	1506	:06	23	1.37	64	.736	7	6 3	8



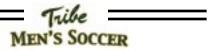
#1	North Carolina 2	W&M 0 - Aug. 25, 2006 - Winston-Salem, N.C Att: 1,903	
WILLIAM AND MARY (0-1-0)	TORIN CAROLINA Z	#1 North Carolina (1-0-0)   Goals by period	1 2 Тот
Pos ## Player	Sh SOG G A	Pos ## Player Sh SOG G A William and Mary	0 0 0
GK l Rake, Kris	0 0 0 0	GK 24 Hughes, Justin 0 0 0 0 North Carolina	2 0 2
F 2 Hoxie, Andrew M 3 Jones, Brock	$\begin{array}{cccccccccccccccccccccccccccccccccccc$	M         5         Callahan, Michael         3         0         0         0           M         8         Lewis, Garry         4         1         0         0         Shots by Period	1 2 Тот
F 4 Thomas, Jarrett	1 1 0 0	D 9 Harrington, Michael 0 0 0 0 William and Mary	2 4 6
D 7 Marklin, Jeff	0 0 0 0	F 11 Hunter, Ben 6 3 1 0 North Carolina	14 9 23
M 8 Overdevest, Ryan M 9 Doug Ernst	$egin{array}{cccccccccccccccccccccccccccccccccccc$	M 13 Loyd, Zach 2 1 0 0 F 15 Ashe, Corey 2 1 0 0 CORNER KICKS BY PERIOD	1 2 Тот
M 10 Thomas, Price	0 0 0 0	D 17 Boole, David 1 1 0 0 William and Mary	0 1 1
D 12 Wayne, Chris	0 0 0 0	M 18 Lewis, Cameron 0 0 0 0 North Carolina	5 6 11
D 20 McCurdy, Brendan	$\begin{array}{cccccccccccccccccccccccccccccccccccc$	D 20 Sherard, Andre 0 0 0 0	1 2 Тот
D 21 Yakovac, Michael Substitutes	0 0 0 0	D 26 OdgersTed 3 2 0 0 SAVES BY PERIOD Substitutes William and Mary	4 5 9
5 Bothe, Roger	0 0 0 0	6 Dworsky, Bill 0 0 0 North Carolina	0 3 3
15 Scherder, Pat	1 1 0 0	7 Campbell, Scott 0 0 0 0	
18 Sells, Ryan 19 Harris, Jeremy	$\begin{array}{cccccccccccccccccccccccccccccccccccc$	10 Bickford, Stephen 2 2 1 0 FOULS BY PERIOD 16 Ababio, Eddie 0 0 0 0 William and Mary	1 2 Тот 13 10 23
24 Godwin, Rob	0 0 0 0	21 Velez, Javier 0 0 0 0 North Carolina	8 9 17
Totals	6 3 0 0	31 Shriver, Brian 0 0 0 1	
G 11 :	MIN OF C	Totals 23 11 2 1 Scoring Summary	Q (# : 0)
Goalkeeping l Rake, Kris	MIN GA Saves 90:00 2 9	Goalkeeping MIN GA Saves 0-1 29:52 UNC	Scorer (Assist) Hunter (unassisted)
i Rake, Kris	00.00 2 0	24 Hughes, Justin 90:00 0 3 0-2 35:04 UNC	Bickford (Shriver)
			. ,
#1	6 WAKE FOREST 1,	W&M 0 - Aug. 27, 2006 - WINSTON-SALEM, N.C ATT: 1,013	
WILLIAM AND MARY (0-2-0)	a	#16 Wake Forest (2-0-0) Goals by period	1 2 Тот
Pos ## Player GK 13 Wergley, Brennan	Sh SOG G A 0 0 0 0	Pos ## Player Sh SOG G A William and Mary GK 1 Brian Edwards 0 0 0 0 Wake Forest	$egin{array}{cccc} 0 & 0 & 0 \ 1 & 0 & 1 \end{array}$
F 2 Hoxie, Andrew	2 1 0 0	D 2 Sam Cronin 1 1 0 0	1 0 1
M 3 Jones, Brock	0 0 0 0	D 4 Julian Valentin 1 1 0 1 SHOTS BY PERIOD	1 2 Тот
F 4 Thomas, Jarrett	0 0 0 0	M 6 Austin da Luz 3 2 1 0 William and Mary	2 2 4
D 5 Bothe, Roger D 7 Marklin, Jeff	$\begin{array}{cccccccccccccccccccccccccccccccccccc$	F 9 Wells Thompson 2 1 0 0 Wake Forest M 11 Jamie Franks 1 0 0 0	9 5 14
M 8 Overdevest, Ryan	1 0 0 0	F 13 Michael Lahoud 1 0 0 0 Corner kicks	1 2 Тот
M 9 Doug Ernst	1 1 0 0	M 14 Ryan Solle 1 1 0 0 William and Mary	0 0 0
M 10 Thomas, Price	0 0 0 0	D 19 Nick Courtney 0 0 0 0 Wake Forest	2 5 7
D 12 Wayne, Chris D 20 McCurdy, Brendan	$\begin{array}{cccccccccccccccccccccccccccccccccccc$	M 20 Steven Curfman 1 1 0 0 D 30 Lyle Adams 0 0 0 Saves by period	1 2 Тот
Substitutes	0 0 0 0	Substitutes William and Mary	5 2 7
15 Scherder, Pat	0 0 0 0	12 Zack Schilawski 0 0 0 Wake Forest	1 1 2
18 Sells, Ryan 19 Harris, Jeremy	$\begin{array}{cccccccccccccccccccccccccccccccccccc$	17 Cody Arnoux 3 1 0 0 18 Evan Brown 0 0 0 <b>Fouls</b>	1 2 Тот
19 Harris, Jeremy Totals	4 2 0 0	Totals. 14 8 1 1 William and Mary	5 2 7
101015		Wake Forest	1 1 2
Goalkeeping	MIN GA Saves 90:00 1 7	Goalkeeping MIN GA Saves  1 Brian Edwards 90:00 0 2 Scoring Summary	
13 Wergley, Brennan	90:00 1 7	1 Brian Edwards 90:00 0 2 Scoring Summary Score Time Team	Scorer (Assist)
		0-1 11:54 WF	da Luz (Valentin)
	W0 M C C		
W	W&M 2, STONY	Brook 0 - Aug. 31, 2006 - Williamsburg, Va Att: 116	1 2 =
William and Mary (1-2-0) Pos ## Player	Sh SOG G A	STONY BROOK (0-2-0) Pos ## Player Sh SOG G A Stony Brook	<b>1 2 Тот</b> 0 0 0
GK l Rake, Kris	0 0 0 0	GK 1 Xikis, EJ 0 0 0 0 William and Mary	1 1 2
F 2 Hoxie, Andrew	6 1 1 0	B 2 Muller, Kevin 0 0 0 0	
MF 3 Jones, Brock B 5 Bothe, Roger	$egin{array}{ccccc} 0 & 0 & 0 & 0 \ 1 & 0 & 0 & 0 \end{array}$	E 10 Delegie Michael 4 0 0 0	<b>1 2 Тот</b> 3 6 9
MF 6 McBride, Doug	1 0 0 0	MF 11 Figueroa, Gadiel 0 0 0 0 William and Mary	6 11 17
B 7 Marklin, Jeff	0 0 0 0	F 13 Ciklic, Adam 1 1 0 0 1	
MF 9 Doug Ernst	2 1 0 2	B 16 Lynch, Martin 0 0 0 0 CORNER KICKS	1 2 Тот
MF 10 Thomas, Price B 12 Wayne, Chris	3 0 0 0 1 0 0 0	F 17 Simpara, Mahamadou 2 1 0 0 Stony Brook	$\begin{array}{cccccccccccccccccccccccccccccccccccc$
F 15 Scherder, Pat	3 1 1 0	MF 21 Weisberger, David 0 0 0 0 William and Mary MF 23 Salazar, Dan 0 0 0 0	<del>-</del>
B 20 McCurdy, Brendan	0 0 0 0	Substitutes Saves by Period	1 2 Тот
Substitutes 4 Thomas, Jarrett	0 0 0 0	4 Liiv, Noah 0 0 0 0 Stony Brook 5 Norwood, Zach 0 0 0 0 William and Mary	$\begin{array}{cccc} 1 & 1 & 2 \\ 1 & 2 & 3 \end{array}$
4 Thomas, jarrett 8 Overdevest, Ryan	0 0 0 0	5 Norwood, Zach 0 0 0 0 William and Mary 9 Marinkovic, Predrag 0 0 0 0	1 4 3
19 Harris, Jeremy	0 0 0 0	12 Qoku, Erion 0 0 0 <b>Fouls</b>	1 2 Тот
Totals	17 4 2 2	14 Leis, Oscar 0 0 0 0 Stony Brook 19 Halkidis, Pete 0 0 0 0 William and Mary	5 5 10
Goalkeeping	MIN GA Saves	19 Halkidis, Pete 0 0 0 0 William and Mary 24 Palumbo, James 0 0 0 0	5 9 14
l Rake, Kris	90:00 0 3	28 Bentacourt, A 0 0 0 0 Scoring Summary	
· ·,		Totals 9 3 0 0 Score Time Team	Scorer (Assist)
		Goalkeeping MIN GA Saves 1-0 31:17 W&M	Hoxie (Ernst)
		1 Xikis, EJ 90:00 2 2 2-0 87:51 W&M	Scherder (Ernst)
		ı	



#	<b>24 S</b> out	TH CAROLIN	IA 1, W&M 0 - SEPT. 2	2006 -	WILLIAMS	BURG, VA ATT: 3	53			
William and Mary (1-3-0)			#24 South Carolina (2-1-0)			GOALS BY PERIOD		1 2	Тот	
Pos ## Player	Sh SC	OG G A	Pos ## Player	Sh SC	G G A	South Carolina		1 0	1	
GK 13 Wergley, Brennan	0 (		GK 1 Gustavson, Mike	0 0		William and Mary		0 0	Ō	
F 2 Hoxie, Andrew	2 1		B 2 Pace, Ralph	o c		William and Mary	`	0	·	
MF 3 Jones, Brock	0 0		MF 3 Lewis, Spencer	i i		SHOTS BY PERIOD		1 2	Тот	
B 5 Bothe, Roger	0 0		F 6 Sambursky, Mike	3 1		South Carolina		5 5	10	
MF 6 McBride, Doug		0 0	F 9 Akinsette, Ayo		0 0	William and Mary		5 6	11	
B 7 Marklin, Jeff	0 0		MF 10 Scannella, Jeff	1 0		· · · · · · · · · · · · · · · · · · ·	`			
MF 9 Doug Ernst	o c		B 11 Leeton, Ryan	0 0		CORNER KICKS		1 2	Тот	
MF 10 Thomas, Price	3 2		MF 12 Charest, Rob	i i		South Carolina		0 3	3	
B 12 Wayne, Chris		0 0	B 15 Wiltse, Mark	0 0		William and Mary		2 2	4	
F 15 Scherder, Pat	3 1		B 18 Hislop, Makan		2 0 0	· · · · · · · · · · · · · · · · · · ·	-		-	
B 20 McCurdy, Brendan		0 0	MF 20 Smith, David		0 1	Saves by period	1	1 2	Тот	
Substitutes	- `		Substitutes			South Carolina		2 2	4	
4 Thomas, Jarrett	0 0	0 0	7 Lewis, Cory	0 0	0 0	William and Mary		1 3	4	
8 Overdevest, Ryan		0 0	19 Monn, J.D.	0 0		***************************************			-	
18 Sells, Ryan	0 0		22 Williams, Brennan	1 0		Fouls		1 2	Тот	
19 Harris, Jeremy		0 0	23 Reardon, Schuyler			South Carolina		9 9	18	
Totals	11 4		Totals	10 5		William and Mary		5 7	12	
101015			l	10		William and Mary	`			
Goalkeeping	MIN G	A Saves	Goalkeeping	MIN G	A Saves	SCORING SUMMARY				
13 Wergley, Brennan	90:00		l Gustavson, Mike	90:00			Team Sc	orer (Assis	t)	
9,,		<del>-</del>			-			mbursky (		
						11.00	50 50	induiting (	J	
	#R VTD	CINTA TECH	1, W&M 0 - SEPT. 5,	2006 - B	SI VCKEBIIDO	· V <sub>Λ</sub> - Δττ· 1 411	1			
	#O VIK	GINIA I LCII	#8 Virginia Tech (4-0-0)		PLACKSBUKE	GOALS BY PERIOD		1 2	Тот	
William and Mary (1-4-0) Pos ## Player	Sh SC	OG G A	Pos ## Player	Sh SC	G G A	William and Mary		0 0	0	
GK l Rake, Kris		0 0 0	GK l Brendan Dunn	0 (		Vinginia Tech		1 0	1	
			D 3 Chad Steuck	0 (		viiginia iech		1 0	1	
F 2 Hoxie, Andrew MF 3 Iones, Brock	4 1 2 1			0 (		C		1 2	Тот	
. , ,		0 0		0 (		SHOTS BY PERIOD		1 2 1 13	10T	
, , ,			, , , , , , , , , , , , , , , , , , , ,			William and Mary				
MF 6 McBride, Doug	0 (		MF 9 Marcus Reed	3 2 2		Virginia Tech		7 13	20	
B 7 Marklin, Jeff			MF 10 Charles Campbell			G			m	
MF 9 Doug Ernst	3 1		F 12 Patrick Nyarko	4 1		CORNER KICKS		1 2	Тот	
MF 10 Thomas, Price	3 1		MF 14 Ben Nason		2 0 0	William and Mary		0 1	1	
B 12 Wayne, Chris	0 (		MF 15 Bo Lawrence		0 0	Virginia Tech	•	3 6	9	
F 15 Scherder, Pat	1 (		MF 16 Charlie Howe	0 (		_			_	
B 20 McCurdy, Brendan	0 (	0 0	D 22 Scott Dillie	1 1	1 1 0	SAVES BY PERIOD		1 2	Тот	
Substitutes			Substitutes			William and Mary		1 8	9	
4 Thomas, Jarrett	1 (		2 Alexander Baden		0 0	Virginia Tech	(	0 4	4	
8 Overdevest, Ryan	0 (		4 Kevin McFadden	0 0		_			_	
18 Sells, Ryan		0 0	7 Eric Vickers	2 1		Fouls		1 2	Тот	
19 Harris, Jeremy	0 (		18 Craig Brutus	0 (		William and Mary		4 7	11	
Totals	14 4	4 0 0	20 James Gilson	0 0		Virginia Tech	;	5 3	8	
			24 Brad Collins	1 1						
Goalkeeping		A Saves	Totals	20 1	0 1 1	SCORING SUMMARY				
l Rake, Kris	90:00	1 9						orer (Assis		
			Goalkeeping		A Saves	0-1 12:28	VT S.	S. Dillie (Nyark		
			l Brendan Dunn	90:00	0 4					
	\A	/8.M 5 V	MI 0 - SEPT. 8, 2006 -	WILLIAM	ISBURG VA	- A 316				
W M (0.4.0)	•	1 CH 3, 11		AAILLIAM	SBURG, VA					
WILLIAM AND MARY (2-4-0) Pos ## Player	Sh SO		<b>VMI (1-3-0)</b> Pos ## Player	Sh SO	G G A	Goals by period VMI	1	0	<b>Тот</b> 0	
GK 13 Wergley, Brennan	0 0		GK 1 SOLLOCK, John	0 0	0 0	William and Mary	]	l 4	5	
F 2 Hoxie, Andrew	4 2 1 0		B 2 LUXHOJ, Barrett	1 0		_			_	
MF 3 Jones, Brock B 5 Bothe, Roger	0 0		MF 3 THURMAN, Parker	2 0	0 0	SHOTS BY PERIOD	]		Тот	
MF 6 McBride, Doug	0 0		B 5 SUTTENFIELD, Tyle			VMI William and Mary	4		12 21	
B 7 Marklin, Jeff	0 0		F 9 NWEKE, Charles	4 0		William and Mary	,	, 13	21	
MF 9 Doug Ernst	1 1		MF 10 LLOYD, Michael	1 1	. 0 0	CORNER KICKS	1	l 2	Тот	
MF 10 Thomas, Price	4 1		MF 15 QUARLES, Will	0 0		VMI	]	1 2	3	
B 12 Wayne, Chris F 15 Scherder, Pat	1 1 1 1		MF 19 PALANZA, Addisor			William and Mary	2	2 2	4	
B 20 McCurdy, Brendan	0 0		MF 20 ANDERSON, Steph			_			_	
Substitutes	0 0	, , ,	B 21 CLEMENT, Jeremy	0 0		SAVES BY PERIOD	]		Тот	
4 Thomas, Jarrett	1 1		B 24 VAN CLEEF, Josh	0 0		VMI William and Mary	2		4 2	
8 Overdevest, Ryan	2 0	0 0	Substitutes	5 0	• •	William and Mary	1	. 1	4	
11 Belcher, Nathan	2 1		4 WELSH, Daniel	0 0	0 0	Fouls	3	l 2	Тот	
17 Whitlock, Preston 18 Sells, Ryan	0 0		7 NWEKE, Tony	1 0		VMI	7	7 8	15	
19 Harris, Jeremy	2 1		11 MILLS, Edward	0 0		William and Mary	7		12	
21 Yakovac, Michael	2 0	0 0	18 ANDUEZA, Jose	0 0						
22 Kelsey, Scott	0 0		22 BRAUN, Kyle	0 0		SCORING SUMMARY	Teem C	- νον /π ·		
24 Godwin, Rob	0 0		Totals	12 2				orer (Assis		
Totals	21 9	5 3						nst (Hoxie) xie (unassi		
Goalkeeping	MIN G	A Saves	Goalkeeping	MIN G	A Saves			omas, P. (So		
13 Wergley, Brennan	73:06 0		1 SOLLOCK, John	90:00 5				ayne (unas		
22 Kelsey, Scott	16:54 0		<b>/3</b> - <del></del>					lcher (Tho:		
•			·							
			<del>-</del>							



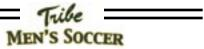
			. <b>5, 2000</b> 110Kird	LK, VAI AIII 1215	W&M 5, #29 UNC Greensboro 1 - Sept. 15, 2006 - Norfolk, Va Att: 1213												
William and Mary (3-4-0) Pos ## Player GK l Rake, Kris	Sh SOG G A 0 0 0 0	#29 UNC GREENSBORO (4-3-0) Pos ## Player GK 0 Berry, Nate	Sh SOG G A 0 0 0 0	GOALS BY PERIOD UNC Greensboro William and Mary	1 2 Тот 0 1 1 2 3 5												
F 2 Hoxie, Andrew MF 3 Jones, Brock B 5 Bothe, Roger MF 6 McBride, Doug	5 3 2 0 1 1 0 1 0 0 0 0 0 0 0	2 Elliott, Matt 3 McCurry,DJ 7 Campbell, THomas 8 Elisabetarson, Jokull	$\begin{array}{cccccccccccccccccccccccccccccccccccc$	SHOTS BY PERIOD UNC Greensboro William and Mary	<b>1 2 Тот</b> 7 9 16 7 8 15												
B 7 Marklin, Jeff MF 9 Doug Ernst MF 10 Thomas, Price	$\begin{array}{cccccccccccccccccccccccccccccccccccc$	9 FitzGerald,Michael 10 Patterson, Randi 11 Jones,Scott 12 Jonasson,Henning	$\begin{array}{cccccccccccccccccccccccccccccccccccc$	CORNER KICKS UNC Greensboro William and Mary	1 2 Тот 2 2 4 3 2 5												
B 12 Wayne, Chris F 15 Scherder, Pat B 20 McCurdy, Brendan Substitutes	$\begin{array}{cccccccccccccccccccccccccccccccccccc$	14 Grayson,David 17 Mulvena,Matt Substitutes 4 Young,Travis	$ \begin{array}{cccccccccccccccccccccccccccccccccccc$	Saves by Period UNC Greensboro William and Mary	1 2 Tot 2 2 4 0 4 4												
4 Thomas, Jarrett 8 Overdevest, Ryan 18 Sells, Ryan 19 Harris, Jeremy	1 1 0 1 0 0 0 0 0 0 0 0 0 0 0	5 Richardson,Mike 6 Worthen,David 15 Davis, Ryan 18 Burnett, Joe	2 0 0 1 0 0 0 0 0 0 0 0 0 0 0 0	FOULS UNC Greensboro William and Mary	1 2 Tot 3 7 10 2 7 9												
Totals  Goalkeeping  1 Rake, Kris	15 9 5 4 MIN GA Saves 90:00 1 4	24 Bonilla, Michael 26 Janda, Chad Totals Goalkeeping 0 Berry, Nate 26 Janda, Chad	1 0 0 0 0 0 0 0 16 5 1 1 MIN GA Saves 72:56 4 3 17:04 1 1	SCORING SUMMARY   SCORE Time   Team   1-0   4:47   W&M   2-0   12:20   W&M   3-0   51:23   W&M   4-0   69:32   W&M   4-1   72:56   UNCG   5-1   87:49   W&M	Scorer (Assist) Scherder (Ernst) Hoxie (Scherder) Scherder (unassisted) Ernst (Jones) Patterson (Richardson) Hoxie (Thomas, J.)												
	W&M 2, Loye	OLA (Md.) 1 - SEPT. 17, 2	2006 - Norfolk,	Va ATT: 622													
WILLIAM AND MARY (4-4-0) Pos ## Player GK 13 Wergley, Brennan	Sh SOG G A 0 0 0 0	LOYOLA (Md.) (0-7-1) Pos ## Player GK 31 Chelland, Justin	Sh SOG G A 0 0 0 0	GOALS BY PERIOD Loyola (Md.) William and Mary	1 2 Тот 1 0 1 1 1 2												
F 2 Hoxie, Andrew MF 3 Jones, Brock B 5 Bothe, Roger MF 6 McBride, Doug	2 2 0 1 3 1 1 0 2 2 0 0 1 0 0 0	2 Blake,Janson 4 Ortega,Gabriel 6 Brierley,Phil 8 Kokovic, Rade	1 1 0 0 0 0 0 0 0 0 0 0 1 0 0 0	SHOTS BY PERIOD Loyola (MD) William and Mary	1 2 Tot 5 4 9 4 14 18												
B 7 Marklin, Jeff MF 9 Doug Ernst MF 10 Thomas, Price B 12 Wayne, Chris	$\begin{array}{cccccccccccccccccccccccccccccccccccc$	9 Correa, Camilo 10 Alfonso, Omar 11 Cantillo, Julian 14 McVea, Tennant	$\begin{array}{cccccccccccccccccccccccccccccccccccc$	CORNER KICKS Loyola (MD) William and Mary	1 2 Tor 3 0 3 0 5 5												
F 15 Scherder, Pat B 20 McCurdy, Brendan Substitutes 18 Sells, Ryan	5 2 0 0 0 0 0 0 0 0 0 0	15 Taylor, Josh 23 Darvill, Jamie Substitutes 12 McTigue, Mike	$ \begin{array}{cccccccccccccccccccccccccccccccccccc$	Saves by Period Loyola (MD) William and Mary	1 2 Tor 1 6 7 1 0 1												
19 Harris, Jeremy Totals Goalkeeping	0 0 0 0 18 9 2 2 MIN GA Saves	20 Amato, Anthony Totals Goalkeeping	0 0 0 0 9 2 1 1 MIN GA Saves	Fouls Loyola (MD) William and Mary	1 2 Tor 6 5 11 8 3 11												
13 Wergley, Brennan	90:00 1 1	31 Chelland, Justin Team	90:00 2 6 0:00 0 1	Scoring Summary           Score         Time         Team           1-0         16:19         W&M           1-1         27:02         LOY           2-1         46:00         W&M	Scorer (Assist) Ernst (Hoxie) Correa (Cantillo) Jones (Ernst)												
	W&M 4, DRE	EXEL <b>0 - S</b> EPT. <b>22, 2006</b>	· <b>W</b> ILLIAMSBURG, <b>\</b>	/a ATT: 312													
WILLIAM AND MARY (5-4, 1-0) Pos ## Player GK 1 Rake, Kris	Sh SOG G A 0 0 0 0	DREXEL (4-3, 0-1) Pos ## Player GK l Robertson, Cory MF 3 Bafile, Anthony	Sh SOG G A 0 0 0 0 3 1 0 0	GOALS BY PERIOD Drexel William and Mary	1 2 Tor 0 0 0 1 3 4												
F 2 Hoxie, Andrew MF 3 Jones, Brock F 5 Bothe, Roger MF 6 McBride, Doug	4 2 2 0 0 0 0 0 0 0 0 0 0 0 0 0	B 5 McCaffery, Pat F 7 Crosse, Mike F 10 Balsamo, Dominick	$\begin{array}{cccccccccccccccccccccccccccccccccccc$	Shots by PERIOD Drexel William and Mary	1 2 Тот 3 13 16 5 6 11												
B 7 Marklin, Jeff MF 9 Doug Ernst MF 10 Thomas, Price B 12 Wayne, Chris	$\begin{array}{cccccccccccccccccccccccccccccccccccc$	MF 11 Assumpcao, Fabio B 17 Fischer, Brandon MF 18 Schieve, Chris B 21 Ruff, Bryan	5 1 0 0 1 1 0 0 2 1 0 0 0 0 0 0	CORNER KICKS Drexel William and Mary	1 2 Tot 2 6 8 2 0 2												
F 15 Scherder, Pat B 20 McCurdy, Brendan Substitutes 4 Thomas, Jarrett	$\begin{array}{cccccccccccccccccccccccccccccccccccc$	MF 24 Himelein, Russell B 26 Klass, Kwesi Substitutes 2 Stevenson, Mark	0 0 0 0 0 0 0 0 0 0 0 0 0	Saves by Period Drexel William and Mary	1 2 Tor 2 1 3 1 5 6												
8 Overdevest, Ryan 11 Belcher, Nathan 18 Sells, Ryan 19 Harris, Jeremy 21 Yakovac, Michael	1 1 1 0 0 0 0 0 0 0 0 0 1 1 0 0 0 0 0 0	13 Gerhardt, Wade 14 Wampler, Todd 15 Nedbal, Ray 19 Martin, John 20 Fazio, John 22 O'Connor, Kyle	0 0 0 0 0 0 0 0 0 0 0 0 1 0 0 0 0 0 0 0	Fouls Drexel William and Mary SCORING SUMMARY SCORE Time Team	1 2 Tor 8 5 13 3 10 13												
24 Godwin, Rob Totals Goalkeeping 1 Rake, Kris	MIN GA Saves 90:00 0 6	23 Raum, Leland Totals Goalkeeping 1 Robertson, Cory	0 0 0 0 16 6 0 0 MIN GA Saves 90:00 4 3	1-0 6:04 W&M 2-0 68:10 W&M 3-0 74:03 W&M	Hoxie (Thomas, P.) Hoxie (Ernst) Scherder (Ernst) Overdevest (Thomas, J.)												



	DELAWARE 2. W	/&M 0 - SEPT. 24, 2006		Va Att: 189		
WILLIAM AND MARY (5-5, 1-1)		Delaware (3-2-2, 1-1)		GOALS BY PERIOD	1	2 Тот
Pos ## Player	Sh SOG G A	Pos ## Player	Sh SOG G A	Delaware	ō	2 2
GK 13 Wergley, Brennan	0 0 0 0	GK 33 Thames, Taylor	0 0 0 0	William and Mary	0	0 0
F 2 Hoxie, Andrew	2 2 0 0	B 2 Williams, Cody	0 0 0 0	_	_	
MF 3 Jones, Brock	3 2 0 0	MF 3 Talarico, Anthony	0 0 0 0	Shots by period	1	2 Тот
B 5 Bothe, Roger MF 6 McBride, Doug	$egin{array}{ccccc} 0 & 0 & 0 & 0 \\ 1 & 0 & 0 & 0 \end{array}$	MF 11 Danaher, Paul F 12 Laudeman, Matt	$ \begin{array}{cccccccccccccccccccccccccccccccccccc$	Delaware William and Mary	5 6	4 9 7 13
B 7 Marklin, Jeff	0 0 0 0	F 14 Tadjalli, Sobhan	0 0 0 2	William and Mary	O	1 10
MF 9 Doug Ernst	0 0 0 0	MF 15 Shadoff, Eric	0 0 0 0	CORNER KICKS	1	2 Тот
MF 10 Thomas, Price	1 1 0 0	MF 19 Paugh, Bill	1 0 0 0	Delaware	1	2 3
B 12 Wayne, Chris F 15 Scherder, Pat	$\begin{array}{cccccccccccccccccccccccccccccccccccc$	B 20 Hutchinson, David B 23 Delva, Greg	$egin{array}{cccccccccccccccccccccccccccccccccccc$	William and Mary	0	4 4
F 15 Scherder, Pat B 20 McCurdy, Brendan	0 0 0 0	B 25 Haney, Matt	0 0 0 0	Saves by period	1	2 Тот
Substitutes		Substitutes		Delaware	3	4 7
4 Thomas, Jarrett	2 1 0 0	5 Zoellner, Michael	1 0 0 0	William and Mary	1	0 1
8 Overdevest, Ryan	0 0 0 0	7 Davies, Kyle	0 0 0 0	_	-	
19 Harris, Jeremy 24 Godwin, Rob	3 1 0 0 0 0 0 0	10 Blau, Tal 17 Molinaro, Anthony	$egin{array}{cccccccccccccccccccccccccccccccccccc$	Fours Delaware	1 3	<b>2 Т</b> от 11 14
Totals	13 7 0 0	21 Young, TC	1 1 1 0	William and Mary	5	7 12
		22 Englehart, Andrew	0 0 0 0	,		
Goalkeeping	MIN GA Saves	Totals	9 3 2 2	SCORING SUMMARY		
13 Wergley, Brennan	90:00 2 1	Goalkeeping	MIN GA Saves	Score Time Team 0-1 51:38 DEL		Assist) r (Tadjalli)
		33 Thames, Taylor	90:00 0 7	0-1 51:36 DEL 0-2 66:03 DEL	Young (T	
		а <mark>3, W&amp;M 0 - S</mark> ерт. 29,	2006 - HEMPSTE			
William and Mary (5-6-1, 1-2-1) Pos ## Player	1) Sh SOG G A	Hofstra (4-3-2, 1-1-1) Pos ## Player	Sh SOG G A	Goals by Period William and Mary	<b>1</b> 0	<b>2 Тот</b> 0 0
GK l Rake, Kris	0 0 0 0	GK l Johansen, Tom	0 0 0 0	Hofstra	2	1 3
F 2 Hoxie, Andrew	3 1 0 0	MF 4 Cox, Chris	4 2 2 0	_	_	
MF 3 Jones, Brock	1 0 0 0	B 5 Flood, Gary B 6 Gudmundson, Corey	0 0 0 0	Shots by Period William and Mary	<b>1</b> 5	<b>2 Т</b> от 3 8
B 5 Bothe, Roger MF 6 McBride, Doug	$egin{pmatrix} 0 & 0 & 0 & 0 \\ 0 & 0 & 0 & 0 \\ \end{pmatrix}$	MF 8 Rossides, Charalamb		Hofstra	7	5 12
B 7 Marklin, Jeff	0 0 0 0	F 9 Todd, Michael	1 1 0 2	_	_	
MF 9 Ernst, Doug	1 0 0 0	MF 11 Osooli, Arman MF 12 Flood, Justin	$\begin{smallmatrix}0&&0&&0&0\\1&&0&&0&2\end{smallmatrix}$	Corner kicks William and Mary	1 1	<b>2 Т</b> от 3 4
MF 10 Thomas, Price	0 0 0 0	MF 17 Youhill, Rob	1 1 1 0	Hofstra	ī	5 6
B 12 Wayne, Chris F 15 Scherder, Pat	$\begin{array}{cccccccccccccccccccccccccccccccccccc$	B 22 Neptune, Jamal	0 0 0 0		-	
B 20 McCurdy, Brendan	0 0 0 0	B 24 Martinez, Richard Substitutes	0 0 0 0	Saves by period William and Mary	<b>1</b> 1	<b>2 Тот</b> 2 3
Substitutes		3 Hassett, Ray	0 0 0 1	Hofstra	2	1 3
4 Thomas, Jarrett	0 0 0 0	7 Andrada, Arnel	$\begin{array}{cccccccccccccccccccccccccccccccccccc$	T	1	2 Тот
8 Overdevest, Ryan 11 Belcher, Nathan	$egin{pmatrix} 0 & 0 & 0 & 0 \\ 0 & 0 & 0 & 0 \\ \end{pmatrix}$	10 Sosa, Brian 14 Schmidt, Eric	$\begin{smallmatrix}0&0&0&0\\1&1&0&0\end{smallmatrix}$	Fours William and Mary	<b>1</b> 5	<b>2 Тот</b> 8 13
18 Sells, Ryan	0 0 0 0	15 Wollerman, Cole	0 0 0 0	Hofstra	9	7 16
19 Harris, Jeremy	0 0 0 0	18 Irish, Lewis	$\begin{array}{cccccccccccccccccccccccccccccccccccc$	C C		
21 Yakovac, Michael	$egin{array}{ccccc} 0 & 0 & 0 & 0 \\ 0 & 0 & 0 & 0 \\ \end{array}$	19 Papaluca, Adrian 20 Pinto, Bill	$\begin{array}{cccccccccccccccccccccccccccccccccccc$	Scoring Summary Score Time Team	Scorer (Assi	st)
24 Godwin, Rob Totals	8 3 0 0	25 McCrea, Rory	0 0 0 0	0-1 5:09 HOF	Youhill (Tode	d/Flood)
		Totals	12 6 3 5	0-2 28:16 HOF 0-3 62:24 HOF	Cox (Todd/I Cox (Flood)	
Goalkeeping l Rake, Kris	MIN GA Saves 90:00 3 3	Goalkeeping	MIN GA Saves	0 0 02:21 1101	0011 (1 100th)	
		l Johansen, Tom	90:00 0 3			
	W&M 1, NORTHE	ASTERN 1 (20T) - OCT. 1	, 2006 - Boston,	Mass Aττ: 122		
WILLIAM AND MARY (5-6-1, 1-2-1 Pos ## Player	I) Sh SOG G A	Northeastern (2-8-2, 0-3-1) Pos ## Player	Sh SOG G A		1 2 OT 1 0 0	<b>Г1 ОТ2 Тот</b> 0 1
GK 13 Wergley, Brennan	0 0 0 0	GK l Talaat, Mahmoud	0 0 0 0		1 0 0	
F 2 Hoxie, Andrew	2 1 0 1	6 Peterson, Neal	$egin{array}{ccccc} 0 & 0 & 0 & 0 \ 4 & 1 & 0 & 0 \ \end{array}$	S		п. Опо п
MF 3 Jones, Brock	1 1 1 0	8 Brack, Daryl 9 Talaat, Ahmed	$\begin{array}{cccccccccccccccccccccccccccccccccccc$	Shots by Period William and Mary	1 2 OT 7 9 0	Г <b>1 ОТ2 Т</b> от 1 17
B 5 Bothe, Roger MF 6 McBride, Doug	$\begin{array}{cccccccccccccccccccccccccccccccccccc$	10 Tangney, Padraig	2 1 0 0		8 5 1	
B 7 Marklin, Jeff	0 0 0 0	11 Kilkenny, Greg	3 3 1 0	<b>G</b>		
MF 9 Doug Ernst	1 1 0 0	<ul><li>13 Handy, Matt</li><li>14 Ennis, Brendan</li></ul>	$\begin{array}{cccccccccccccccccccccccccccccccccccc$	Corner KICKS William and Mary	1 2 OT 2 6 1	Г <b>1 ОТ2 Т</b> от 0 9
MF 10 Thomas, Price	2 1 0 0	15 Patrikis, Nicholas	0 0 0 0		1 4 2	
B 12 Wayne, Chris F 15 Scherder, Pat	3 3 0 0 3 0 0 0 0 0 0 0 0 0 0 0 0 0 0 0	17 Okland, Lars	$egin{array}{ccccc} 0 & 0 & 0 & 0 \ 0 & 0 & 1 \ \end{array}$	C	1 2 0"	OTTO TT
B 20 McCurdy, Brendan	0 0 0 0	20 Volk, Alexander Substitutes	0 0 0 1	Saves by Period William and Mary	1 2 OT 3 2 1	Г <b>1 ОТ2 Т</b> от 0 6
Substitutes		0 Monthey, Joe	0 0 0 0	Northeastern	3 4 0	
4 Thomas, Jarrett	1 0 0 0	2 Nasman, Kyle 4 Batista, Ionathan	$egin{array}{cccccccccccccccccccccccccccccccccccc$	Fouls	1 2 0"	יים פיים ניים
Totals	17 8 1 1	4 Batista, Jonathan 19 Stefanek, Konrad	0 0 0 0		1 2 OT 11 5 0	Г <b>1 ОТ2 Т</b> от 1 17
Goalkeeping	MIN GA Saves	Totals	14 7 1 1	Northeastern	9 8 1	
13 Wergley, Brennan	110:00 1 6	Goalkeeping	MIN GA Saves	SCORING SUMMARY		
		l Talaat, Mahmoud	57:54 1 4	Score Time Team	Scorer (Assis	
		0 Monthey, Joe	52:06 0 2 0:00 0 1	0-1 13:01 NU 1-1 20:25 W&M	Kilkenny	
		TM TEAM	0:00 0 1	1-1 20:25 W&M	Jones (He	oxie)
						_



	W&M 2, V	CU 1 (OT) - Oct. 8, 2006 - Richmond, V	а Атт: 375
WILLIAM AND MARY (6-6-1, 2-2-1)	11 411 2, 11	VCU (4-8, 2-3)	GOALS BY PERIOD 1 2 OT1 TOT
Pos         ##         Player         Sh           GK         1         Rake, Kris         0           F         2         Hoxie, Andrew         7           M         3         Jones, Brock         0           D         5         Bothe, Roger         0           M         6         McBride, Doug         1           D         7         Marklin, Jeff         0           M         8         Overdevest, Ryan         1           M         9         Ernst, Doug         0           M         10         Thomas, Price         0           D         12         Wayne, Chris         2           F         15         Scherder, Pat         1           Substitutes         4         Thomas, Jarrett         0           18         Sells, Ryan         0           19         Harris, Jeremy         0           24         Godwin, Rob         0           Totals         12	0 0 0 0 4 2 0 0 0 0 0 0 0 0 0 0 0 0 0 0	Pos ## Player	William and Mary   0
W&M 2,	#23 JAMES M	  adison <b>2 (20T) - O</b> ct. <b>10, 2006 - H</b> arri	SONBURG, Va Att: 249
WILLIAM AND MARY (6-6-2, 2-2-2)           Pos ## Player         Sh           GK 13 Wergley, Brennan         0           F 2 Hoxie, Andrew         3           B 5 Bothe, Roger         1           MF 6 McBride, Doug         0           B 7 Marklin, Jeff         0           MF 8 Overdevest, Ryan         0           MF 10 Thomas, Price         3           B 12 Wayne, Chris         4           F 15 Scherder, Pat         4           B 20 McCurdy, Brendan         1           Substitutes         18 Sells, Ryan         1           Totals         17           Goalkeeping         MII	A SOG G A O O O O O O O O O O O O O O O O O	#23 James Madison (8-2-2, 3-1-2)   Pos ## Player	GORLS BY PERIOD   1 2 OT1 OT2 TOT
	Towson 3 W	&M 0 - Oct. 13, 2006 - WILLIAMSBURG, V	/A - ATT: 147
WILLIAM AND MARY (6-7-2, 2-3-2)	10113011 37 11	Towson (10-1-2, 6-0-1)	GOALS BY PERIOD 1 2 TOT
Pos         ##         Player         Sh           GK         1         Rake, Kris         0           F         2         Hoxie, Andrew         6           MF         3         Jones, Brock         1           B         5         Bothe, Roger         1           MF         6         McBride, Doug         0           B         7         Marklin, Jeff         0           MF         9         Ernst, Doug         0           MF         10         Thomas, Price         1           B         12         Wayne, Chris         1           F         15         Scherder, Pat         1           B         20         McCurdy, Brendan         0           Substitutes         4         Thomas, Jarrett         0           8         Overdevest, Ryan         0           18         Sells, Ryan         0           Totals         11	0 0 0 0 2 0 0 1 0 0 0 0 0 0 0 0 0 0 0 0	Pos ## Player Sh SOG G A GK 1 Chiles, Bill 0 0 0 0 0 B 2 Nwosu, Rob 0 0 0 0 0 B 5 Marshall, Andrew 0 0 0 0 0 B 7 Marples, Nigel 0 0 0 0 0 MF 9 Healey, Pat 0 0 0 0 0 F 10 Hansel, Sebastian 2 1 0 1 F 11 Burke, Angus 2 1 1 1 F 11 Burke, Angus 2 1 1 1 B 14 Hurkamp, Max 0 0 0 0 0 MF 16 Jager, T.J. 0 0 0 0 1 MF 20 Thompson, T.J. 0 0 0 0 0 MF 20 Thompson, T.J. 0 0 0 0 0 Substitutes  4 Raynor, Jahnai 0 0 0 0 6 Appel-Schumacher, T. 2 2 1 0 15 Cunningham, Sean 0 0 0 0 17 Otero, Xavier 0 0 0 0 0 22 Ruck, Kevin 3 2 1 0 Totals 9 6 3 3  Goalkeeping MIN GA Saves 1 Chiles, Bill 90:00 0 3	Towson



	W&M 0, #22 George Mason 0 (20T) - Oct. 15, 2006 - Williamsburg, Va Att: 137																		
WILLIAM AND MARY (6-7-3, 2-3-3)   #22 George Mason (10-3-1, 6-1-1)   Goals by period 1 2												2	OTI	OT2	Тот				
Pos	##	Player		SOG	G	A	Pos	##	Player	Sh	SOG	G	A	George Mason	ō	ō	0	0	0
GK	13	Wergley, Brennan	0	0	0	0	GK	1	Kelley, Sean	0	0	ő	0	William and Mary	ő	Õ	ő	ő	ñ
F	2	Hoxie, Andrew	1	0	0	0	В	2	Lewis, Fabien	Õ	ŏ	Õ	Õ	11.22.22.3	·	•	·	·	·
MF	3	Jones, Brock	0	0	0	0	F	4	Lobene, Adam	ī	Ö	Ō	Ō	SHOTS BY PERIOD	1	2	OT1	OT2	Тот
В	5	Bothe, Roger	0	0	0	0	MF	5	Carroll, Chris	3	1	Ō	Ō	George Mason	7	3	1	3	14
MF	6	McBride, Doug	0	0	0	0	В	6	Borrajo, Jonathan	0	0	0	0	William and Mary	3	2	1	0	6
В	7	, ,	0	0	0	0	MF	7	Fleming, Josh	2	1	0	0	1					
MF	9	Marklin, Jeff	0	0	0	0	MF	8	McCardle, Francis	1	0	0	0	CORNER KICKS	1	2	OT1	OT2	Тот
MF	10	Ernst, Doug	1	0	0	0	В	11	Vallie, Michael	2	0	0	0	George Mason	3	1	0	2	6
		Thomas, Price	0	0	0	0	MF	13	Edgar, Richard	1	0 1	0	0	William and Mary	2	1	2	0	5
F	15	Scherder, Pat	1	-		-	F	14	Pardew, Lucas	1	1	0	0						
В	18	Sells, Ryan	1	0	0	0	В	22	Weitz, Jacob	2	0	0	0	Saves by period	1	2			Тот
В	20	McCurdy, Brendan	0	0	0	0	Subs							George Mason	0	0	0	0	0
Sub	stitute			_	_	_		3	Chaves, Chris	0	0	0	0	William and Mary	1	1	1	1	4
	8	Overdevest, Ryan	1	0	0	0		12	Fike, Hugh	0	0	0	0	I _	_	_			_
	19	Harris, Jeremy	1	0	0	0		16	Stone, Richard	0	0 0	0	0	Fouls	1	2	OT1	OT2	Тот
	24	Godwin, Rob	0	0	0	0		17	Barry-Austin, Brian	0	Ō	0	0	George Mason	6	8	1	I	16
		Totals	6	0	0	0		25	Jenkins, Ryan	1	1	0	0	William and Mary	2	3	1	0	6
								26	Hartman, Mike	0	0	0	0	l					
	Goa	alkeeping	MIN	GA	Save	s			Totals	14	4	0	0	SCORING SUMMARY	~	- π			
	13	Wergley, Brennan	110:00	0	4			~		3 6737	α.π	~		Score Time Team	Scor	er (A	.ssist)		
		-						Goa	alkeeping	MIN			S	None					
								1	Kelley, Sean	110:00	, 0	0							
							1							1					
														I					