## TABLE OF CONTENTS

#### 2007-08 Season Information

Quick Facts/Table of Contents	1
Facilities	- 2
This is W&M Tennis	. 3
Head Coach Kevin Epley	. 4
Season Preview	. (
Returning Player Biographies 7-1	15

#### 2006-07 Season Information

)
1

#### **Record Book and History**

Record vs. Opponents	17
Tribe NCAA History	18
Records	19
Honors and Awards	20
CAA Championships	21
Match-by-Match Results	22
ITA Hall of Fame	25
Mark McCormack Tribute	26

#### The College of William and Mary

Tribe Athletics	-27
Athletics Administration	-28
W&M Administration	-29
The College	-30
Support Services	-31
Facilities	-32

#### **Media Information**

The William and Mary sports information office is always interested in assisting members of the media in its coverage of Tribe women's tennis. Updated information, including statistics and releases, can be found on the Internet at www.TribeAthletics.com. Publicity and media information for William and Mary women's tennis is coordinated by associate sports information director **Kris Sears**.

Photographs, feature ideas and results are always available from the William and Mary sports information office. Requests for further information should be directed to Kris Sears at (757) 221-3368 or by e-mail at kasear@wm.edu.

#### Credits

The 2008 William and Mary Women's Tennis Media Guide is a publication of the William and Mary sports information office. Layout, design and writing by associate sports information director Kris Sears. Editing by the sports information office. Photography by Pete Clawson, Bob Keroack and Kris Sears. Printing by Colonial Printing of Richmond, Va.

#### On the Cover

Cover designed by Pete Clawson and Kris Sears, William and Mary Athletics.

## **QUICK FACTS**

#### William and Mary

Location: Williamsburg, Virginia Founded: 1693 Enrollment: 5,500 Nickname: Tribe Colors: Green, Gold and Silver Conference: Colonial Athletic Association President: Gene R. Nichol (Oklahoma State, 1973) Chancellor: Sandra Day O'Connor (Stanford, 1950) Director of Athletics: Terry Driscoll (Boston College, 1969) Sr. Exec. Assoc. AD/SWA: Barb Blosser (Ohio State, 1975) Indoor Facility: McCormack-Nagelsen Tennis Center Outdoor Facility: Busch Tennis Courts Athletics Department Phone: (757) 221-3400 Mailing Address: PO Box 399, Williamsburg, VA 23187 Street Address: 751 Ukrop Way, Williamsburg, VA 23185

#### **Sports Information**

Asst. AD, Media Relations: Pete Clawson (Pittsburgh, 1990) Assoc. Director/WTen Contact: Kris Sears (Indiana, 2004) Office Phone: (757) 221-3368 Cell Phone: (765) 860-1205 E-Mail Address: kasear@wm.edu Associate Director: Rob Turner (Tennessee, 2003) Associate Director: Mark Hoskins (James Madison, 2003) Intern: Jacob Skipper (William and Mary, 2005) Phone: (757) 221-3344 Fax: (757) 221-3412 Web Site: www.TribeAthletics.com

#### **Coaching Staff**

Head Coach: Kevin Epley (SMU, 1996) W&M Record: 78-31 (.716) (four seasons) Career Record: 133-50 (.727) (seven seasons) Office Phone: (757) 221-3384 E-Mail Address: epper3210@cs.com

#### **Team Information**

2007 Record: 22-3 (.840) 2007 CAA Record: 2-0 (1.000) Final ITA National Ranking: 15 Postseason: NCAA Round of 16, CAA Champions Players Returning/Lost: 8/0 Starters Returning/Lost: 6/0 NCAA Tournament Appearances: 16 (1989, 1990, 1991, 1992, 1995, 1996, 1997, 1998, 1999, 2000, 2002, 2003, 2004, 2005, 2006, 2007)

CAA Championshpis: 19 (1986, 1987, 1988, 1989, 1990, 1991, 1992, 1993, 1994, 1995, 1996, 1997, 1998, 1999, 2000, 2002, 2004, 2005, 2007)

## Busch Tennis Courts

One of the newest athletics venues at the College of William and Mary, the Busch Courts tennis complex opened in September of 2001. It is the outdoor home of the Tribe tennis squads.

The complex features eight individual hard court surfaces. Each court features California Corners, a unique design that includes quarter fences that run along the sidelines to allow for uninterrupted play. Prior to the 2007-08 school year, the courts at Busch were resurfaced.

There is stadium seating for approximately 500 people at Busch Courts, and there is also a state-of-the-art lighting system to accommodate night matches.





**FACILITIES** 

## McCorwack-Nagelsen Tennis Centier

Dedicated to excellence in academics and athletics, the College of William and Mary in historic Colonial Williamsburg is proud to offer one of the finest athletic facilities in the country—the McCormack-Nagelsen Tennis Center. Located on South Henry Street adjacent to the graduate housing complex, the McCormack-Nagelsen Tennis Center, which opened in 1995, boasts impeccable tennis facilities and houses the Intercollegiate Tennis Association's Women's Tennis Hall of Fame. Prior to the 2007-08 school year, the courts at the tennis center were resurfaced.

The facility was made possible through a generous gift from Mark H. McCormack, a 1951 graduate of William and Mary, and his wife, former world-class tennis professional Betsy Nagelsen. As the former chairman, president and chief executive officer of International Management Group, McCormack was widely recognized as the founder of the sports marketing industry.

The McCormack-Nagelsen Tennis Center features six indoor tennis courts using the GreenSet GrandPrix Surface (rubberized base under color coat), air conditioning and indirect lighting at a competitive level. The facility also includes member and team locker rooms, several spacious lobbies and spectator viewing that boasts 362 stadium seats as well as a mezzanine seating area. In addition, the ITA and Rolex generously donated a state-of-the-art electronic scoreboard.

The Intercollegiate Tennis Association's Women's Tennis Hall of Fame contains a collection of artifacts and records pertaining to collegiate women's tennis, and enshrines former players, coaches and contributors that have impacted the sport. The Hall of Fame also functions as a library, archive and research center for intercollegiate women's tennis.

# 2007-08 TRIBE WOMEN'S TENNIS

# This is W&M Tennis

### CHAMPIONSHIP CREDENTIALS





- The W&M duo of Megan Moulton-Levy and Katarina Zoricic won the women's tennis program's second national title, taking home the doubles crown at the 2006 ITA National Indoor Championship. The W&M pair went on to finish as the NCAA runner ups as well in 2007.

- The College has won 19 CAA Championships in the 23-year history of the conference, including the 2007 season. The Tribe has earned a spot in the NCAA Tournament on 16 occasions and in 2007 advanced to the round of 16 for the first time since 2003.

- On 16 occasions, including each of the last seven seasons, the Tribe has taken home an individual championship at the ITA East Regional in either singles or doubles.

## Tribe Tennis on the Road

Over the last four years, the Tribe has made trips to the following states: Arkansas, California, Colorado, Florida, Georgia, Illinois, Indiana, Kentucky, Louisiana, Maryland, Massachusetts, Minnesota, Nevada, New York, North Carolina, Ohio, Pennsylvania, South Carolina, Texas, Virginia, West Virginia and Wisconsin.

Last season, the Tribe spent spring break in Colorado. Recently, W&M has also had extended road trips to Florida, Chicago, California, Texas, New Orleans and Las Vegas. The Tribe will have stops in Texas and California during the 2008 spring campaign.



## Active in the Community

The Tribe has not only been a success on the court, but it has also been an active member of the community as well. This past fall, the women's tennis program took park in the Raise a Racket tennis fund raiser to benefit March of Dimes, an organization that helps fight prematurity, birth defects and infant mortality. The event helped raise \$7,000 for the organization. W&M student-athletes coached and played matches, with and against, the event's participants. The Tribe also checked participants in and sold raffle tickets at the event.

In the fall of 2005, both the men's and women's tennis programs helped raise money to benefit victims of Hurricane Katrina. The programs held a car wash and raised \$1,200, which was donated to the American Red Cross specifically for the victims of the disaster.

Tribe

3

# **KEVIN EPLEY**

Tribe

KEVIN EPLEY

HEAD COACH FIFTH SEASON AT W&M SEVENTH SEASON OVERALL SMU (1996)

In seven seasons as a Division I head coach, William and Mary's Kevin Epley has firmly established himself as one of the nation's elite mentors. A quick glance at his resume shows four top-10 national finishes and five conference championships. Individually, he has tutored an individual, or doubles team, to the NCAA's six out of the last seven years, highlighted by Megan Moulton-Levy and Katarina Zoricic's run to the finals of the NCAA Doubles Championship last season. In total, Epley's charges have produced a total of 15 All-America honors.

Over Epley's four-year tenure at W&M, the College is 78-31 (.716) in dual matches. On three occasions, including 2007, he has been named the Colonial Athletic Association Coach of the Year. Over his seven-year career as a Division I head coach, Epley is 133-50 (.727).

Epley led W&M to an impressive 22-3 mark during the 2007 dual match season, culminating in a Round of 16 appearance at the NCAA Championships in Athens, Ga. The College reeled off a school-record 11 consecutive wins to open the dual match campaign, including a 4-3 win over then-No.1 and eventual national champion Georgia Tech in February. It marked the first No. 1-ranked team the Tribe had defeated since the 1995 season. The Tribe captured its third CAA Championship under Epley and finished the season ranked No. 15 nationally. It was the highest final ranking for the College since finishing eighth in 2003.

The 2006-07 season was monumental individually for the Tribe as well. At the 2006 ITA National Indoor Championship, Epley coached Moulton-Levy and Zoricic to a national championship in doubles. The pair earned a spot in the championships by winning the East Region and then claimed the national title by winning the 16-team tournament, the most excusive of the three collegiate national championship events.

The honors rolled in for the Tribe in 2007 as five W&M players earned All-CAA honors in singles, while a pair of doubles teams earned the accolade as well. The College swept the major CAA awards as Moulton-Levy won the CAA Player of the Year honor (her third) and the Most Outstanding Player at the CAA Tournament accolade as well, while Ragini Acharya was named the CAA Rookie of the Year and Epley garnered CAA Coach of the Year distinction. Moulton-Levy was an All-American in both singles and doubles, becoming the first Tribe player since 1998 to accomplish the feat. Zoricic was an All-American as well in doubles. Under Epley's direction, Moulton-Levy became the first female player to win the ITA/Ar-thur Ashe Award for Leadership and Sportsmanship in consecutive seasons (2006 and 2007).

During the 2006 outdoor season, the Tribe was ranked as high as No. 18 in the national polls and finished the year at No. 27. W&M advanced to the title match of the CAA Tournament and earned an at-large berth in the NCAA Tournament. The Tribe defeated three teams ranked among the top 20 nationally, including a victory over then-No. 5 Duke. Moulton-Levy became the first Tribe female singles player to reach the semifinals of the NCAA Individual Championships. Moulton-Levy was the first W&M singles player to earn All-American honors since 1998, while also raking in a plethora of other awards on the year, including CAA and VaSID Player of the Year and the ITA/Arthur Ashe Award for Leadership and Sportsmanship.

The Tribe ended 2005 ranked 20th in the nation after reaching a high of No. 6 during the season, the program's best ranking since 1997. W&M posted three wins over top-25 opponents, including a road upset over No. 5 Duke.



# **KEVIN EPLEY**

#### **COACH EPLEY RESUME**

#### **Collegiate Highlights**

• Led team to a top 10 national ranking in five out of seven seasons

• Finished in the top 25 in the nation five out of seven seasons

• Won a conference championship in five out of seven seasons

• Named his conference's coach of the year in five out of seven seasons

 Coached a doubles team or singles player to the quarterfinals of the NCAA Tournament in six of seven seasons, including guiding Megan Moulton-Levy and Katarina Zoricic to the finals of the NCAA Doubles Championship in 2007

• Nine players have earned 15 All-America honors at the NCAA Individual Championships

 Led team to the NCAA Tournament all seven seasons

Three CAA Championships

• 21 All-CAA singles players and nine All-CAA doubles teams

• Six Conference Players of the Year

• Four Conference Freshmen of the Year

#### **Professional Highlights**

• Worked with Billie Jean King as an assistant coach for the United States team that won two golds and a bronze medal at the 2000 Olympics

• Coached Andy Roddick, Rick Leach, Lindsay Davenport and Jared Palmer as head coach of the St. Louis Aces (2001)

• Assistant coach for the U.S. Women's Federation Cup team (1998-2002) where he coached Venus and Serena Williams, Lindsay Davenport, Monica Seles, Mary Joe Fernandez and Lisa Raymond

• Personal coach for eighth-ranked Patty Schnyder and Lindsay Davenport through the Toyota Princess Cup Epley has also led W&M to a multitude of individual honors in his five seasons at the College. He coached a doubles team to the ITA East Region championship in 2004, 2005 and 2006. In 2004 and 2005, two Tribe doubles teams reached the quarterfinals of the NCAA Individual Championships. A Tribe player has been named CAA Player of the Year each of his seasons on campus, while the CAA Rookie of the Year has been awarded to a W&M player the last three years. Twelve singles players on 21 occasions have been named All-CAA, while nine doubles teams have earned first or second-team all-league honors over his three seasons.

Epley came to Williamsburg from Fresno State, where he led the Bulldogs program for three years. While at Fresno State, Epley led the team to the second round of the NCAA Tournament and a final national ranking of 25th or better each year, including a program-high eighth-place showing in the 2001 season. The Bulldogs won the Western Athletic Conference championship and Epley was named the WAC Coach of the Year in both 2002 and 2003. His tenure in Fresno produced eight All-Americans, two WAC Players of the Year and a WAC Freshman of the Year. The squad's success was not limited to the ourt as his teams achieved a combined grade point average of 3.6, or higher, each year at Fresno State.

Prior to his time at Fresno State, Epley was an assistant coach at the University of Arizona for the 1999-2000 season, helping the Wildcats to a No. 24 final national ranking and a trip to the Sweet 16 of the NCAA Tournament. He was also an assistant coach at the University of Alabama for the 1998-99 campaign.

Epley has significant experience in coaching some of America's top professional players, including working with the legendary Billie Jean King as an assistant coach for the 2000 United States Olympic Women's Tennis Team, helping the U.S. win a gold and bronze medal in singles and another gold medal in doubles. In the summer of 2001, he was the head coach of the Saint Louis Aces of the World Team Tennis pro league, which included players such as Andy Roddick, Rick Leach, Lindsay Davenport and Jared Palmer. Epley served as an assistant coach on the U.S. Women's Tennis Federation Cup Team from 1996-2002 and also was a personal coach for Davenport and Patty Schnyder.

Epley grew up in the Baltimore area and graduated from Southern Methodist University in 1996 with a degree in finance. He was the team's No. 1 player and captain, and was twice selected to the Commissioner's Honor Roll for Academic and Athletic Excellence.

Epley and his wife, Krissy, reside in Williamsburg.



2007-08 WILLIAM AND MARY WOMEN'S TENNIS TEAM Front Row (Kneeling left to right): Carmen Pop, Megan Moulton-Levy and Lauren Sabacinski Back Row (Standing left to right): Katarina Zoricic, Klaudyna Kasztelaniec, Ragini Acharya, Barbara Zidek and Magdalena Bresson

## SEASON PREVIEW



Katarina Zoricic and Megan Moulton-Levy earned All-America honors in doubles and won the ITA National Indoor Championship in 2006-07.

With all eight players returning from last season's run to the NCAA Round of 16, the 2008 season appears to be a bright one for the Tribe. Last year, the College finished No. 15 nationally with a 22-3 overall mark, while winning its 19th CAA Championship. Fifth-year head coach Kevin Epley will have a luxury not afforded to many in the form of his entire lineup from a season ago returning in 2007-08.

W&M will be loaded as the top of the lineup, highlighted by a trio of players who were ranked among the top 90 in the country in the Fila/ITA National Preseason Singles Rankings. For the second straight season, senior Megan Moulton-Levy was ranked among the top-10 nationally at No. 7 followed by junior Katarina Zoricic and sophomore Ragini Acharya at No. 46 and No. 90, respectively. Moulton-Levy and Zoricic, who were ranked No. 2 at the end of the 2007 campaign in doubles, found themselves atop the preseason doubles rankings in the fall of 2007.

Moulton-Levy returns as not only the top player on the Tribe's roster, but the top player in the Colonial Athletic Association. Last season, Moulton-Levy was named the CAA Player of the Year for the third straight campaign and earned All-America accolades in both singles and doubles. A four-time All-American, she has 101 career singles victories and 102 career doubles wins following competition in the fall.

Moulton-Levy has held down the No. 1 singles position in each of her three years. In those seasons, the Monroe, Mich., native is 45-11 overall at the top singles spot. She owns 54 wins over nationally ranked players.

The W&M junior trio of Zoricic, Klaudyna Kasztelaniec and Barbara Zidek continued to make an impact in 2007 and will look for more of the same with the turn of the calendar. Zoricic, who finished last season ranked No. 69 nationally in singles, was a force at the No. 2 singles slot for the Tribe in 2007. She amassed an impressive 14-2 mark at the No. 2 position and, while filling in for an injured Moulton-Levy, went 3-1 at the top singles position. For the second straight season, Zoricic was a first-team all-league selection and earned the first All-America distinction of her career in doubles.

Zoricic's impact on the Tribe's lineup was no more evident than in the College's 4-3 upset of No. 1-ranked and eventual national champion Georgia Tech. With the match tied at three and despite battling cramps in her legs, Zoricic fought off No. 25-ranked Kirsten Flowers in three sets to clinch the Tribe victory. Zoricic finished last season at 30-8 overall with six wins over nationally ranked foes, including three against top-30 opponents.

Kasztelaniec enjoyed a breakout season in 2007. She finished last season at 25-9 overall in singles on her way to earning Third-Team All-CAA honors. She clinched both W&M victories in the NCAA Regional and claimed the College's lone victory in singles play against Georgia at the No. 4 slot. Kasztelaniec played as high as No. 3 for the Tribe last season, but spent the majority of the campaign at No. 4. In dual matches, she put up an impressive 13-4 mark.

Zidek made the brunt of her impact in the doubles lineup, but when called upon was up to the task in the W&M's singles rotation. For the second straight season, Zidek earned Second-Team All-CAA honors in doubles. She finished the year with 19 doubles wins and 17 singles victories.

The Tribe's sophomore quartet of Acharya, Magdalena Bresson, Carmen Pop and Lauren Sabacinski was highly touted entering their rookie campaign in 2007 and more than lived up to the hype. The group was ranked No. 2 in the Tennis Recruiting Network freshman class rankings. Combined, the quartet went 96-29 (.768) in singles and 80-29 (.734) in doubles.

Acharya was one of the top freshmen nationally, racking up an impressive 32-5 singles ledger. She moved up the singles lineup and found a home at the No. 3 slot. Acharya's singles winning percentage of .865 was the best ever for a W&M freshman and the second-highest overall in W&M history. At various times during the 2007 season, Acharya was ranked in the national singles rankings and won school-record 27-straight singles matches during her rookie campaign. The Pulaski, Va., native was named both the CAA and VaSID State Rookie of the Year in 2007.

Acharya continued her dominating play into the summer, winning the ITA Summer National Singles Championship in Bloomington, Ind. She defeated three of the top five seeded players at the event, including a win over the top-seed Lindsey Burdette of Stanford, who was an All-American in both singles and doubles and earned a final singles ranking of No. 23 in 2007.

Bresson and Sabacinski were both valuable pieces to the Tribe lineup at the No. 5 and No. 6 positions. Bresson was a Second-Team All-CAA selection and finished the year with 24 singles wins. She also won 30 doubles matches during her rookie campaign, which was the second-most for a Tribe freshman in school history.

Sabacinski was 15-4 in dual matches for the College on her way to a 26-7 overall singles ledger. She racked up a 10-4 dual-match record at the No. 6 position and a 5-0 mark at the No. 5 slot. Her singles winning percentage of .788 ranked as the ninth-best for a Tribe rookie in school history.

Pop finished her rookie season with a 13-4 singles mark. She won the opening 11 matches of W&M career. Pop won a pair of fall singles flights during her perfect 10-0 fall singles ledger.

W&M has a number of options in the doubles lineup highlighted by the All-America pair of Moulton-Levy and Zoricic. The duo finished last season at 40-4 overall and was the NCAA Doubles Championship runner up after winning the ITA National Indoor Doubles Championship during the fall season.

The doubles tandem of Kasztelaniec and Zidek earned Second-Team All-CAA honors. The Kasztelaniec-Zidek pair finished last season with a 9-4 record. The sophomore duo of Acharya and Bresson spent most of the 2007 season as a pair as well, playing at both the No. 2 and No. 3 pair's slots. The tandem went 18-6 overall last season. Acharya and Bresson finished the year on a high note, clinching the doubles point in the Tribe's CAA Championship match against VCU. The duo also won at the No. 3 slot against Georgia in the NCAA Round of 16 as part of its five-match winning streak to end the year.

Sabacinski could also figure into the Tribe's doubles lineup having teamed with both Kasztelaniec and Acharya. Sabacinski and Kasztelaniec earned CAA Doubles Team of the Week honors after helping the Tribe to wins over Wake Forest and Penn. Acharya and Sabacinski were a perfect 3-0 in doubles during the 2007 season. The pair clinched the doubles point for the College in NCAA Regional victories over Richmond and Wake Forest.

The Tribe will once again face a gantlet of a schedule in 2008. The W&M ledger includes 13 matches against teams who competed in the NCAA Tournament in 2007, including five teams that advanced to the NCAA Round of 16. The list of opponents who advanced to the round of 16 last season includes Northwestern (Jan. 20), Baylor (Feb. 23), Stanford (March 4), California (March 5), Fresno State (March 7). To make matters even more challenging, all five of those contests will come on the road.

W&M will make a pair of extended road trips in California and Texas during the 2008 season. Over a two-week period, W&M will face six opponents who were ranked among the top 40 in the final ITA rankings on the road. W&M will face No. 27 Texas on Feb. 22 followed by road trips to No. 13 Baylor on Feb. 23 and No. 38 TCU on Feb. 24. The Tribe will battle three top-15 teams in No. 2 Stanford on March 4, No. 5 California on March 5 and No. 14 Fresno State on March 7.

Along with its challenging schedule, the Tribe will compete in the prestigious ITA National Indoor Championships in Madison, Wis. It will be the 12th appearance for the College in the National Indoor Championships and the first for the College since 2004. W&M will look for its 20th CAA title at the conference championship, April 17-20, in Newport News, Va. The NCAA Championships will be hosted by Tulsa University at the Michael D. Case Tennis Center in Tulsa, Okla., May 15-26.

# **MEGAN MOULTON-LEVY**



Megan Moulton-Levy Senior • 5-0 Monroe, Mich. Laurel Springs

#### Junior Year (2006-07)

Earned ITA All-America honors in both singles and doubles, giving her four for her career, which ranks second in Tribe history ... Finished as the NCAA runner up in doubles with Katarina Zoricic ... Won the ITA National Indoor Doubles Championship... Named the National ITA Arthur Ashe Leadership and Sportsmanship Award winner for the second straight season, becoming the first female player to accomplish the feat ... Named the CAA Player of the Year for the third straight season, while garnering first-team all-league laurels in both singles and doubles ... Finished the season with a 45-5 doubles record and a 30-7 singles mark ... Her doubles wins total and doubles winning percentage (.900) rank second in school history ... VaSID State Player of the Year recipient for the second straight season ... A First-Team VaSID All-State honoree in singles and doubles ... Ranked among the top 10 nationally in singles for most of the season, finishing at No. 12 ... Was ranked as high as No. 5 nationally on multiple occasions ... Ranked No. 1 doubles most of season, before finishing No. 2 ... Named the ITA East Region Senior Player of the Year and the ITA East Region Arthur Ashe Award winner ... Garnered the Most Outstanding Performer at the CAA Championship for the second time in her career ... Defeated 19 ranked singles players ... Seeded eighth in the NCAA Singles Championship and advanced to the second round before falling in three sets ... Won a school-record 24 straight doubles matches during the season with Zoricic ... Ranked No. 1 in the East Region in both singles and doubles ... Won the ITA East Region Doubles Championship ... Earned CAA Doubles Team of the Week honors on two occasions (3/11, 4/17) and CAA Singles Player of the Week laurels a pair of times (3/28, 4/17) as well ... Advanced to the quarterfinals of the Riviera ITA All-American Singles Championship and to the semifinals of the ITA National Indoor Singles Championship.

#### Sophomore Year (2005-06)

Named ITA National Arthur Ashe Award recipient for Leadership and Sportsmanship ... Became the first female player in W&M history to advance to the semifinals of the NCAA Women's Singles Championship ... Earned All-America honors, the first Tribe singles player to earn the distinction since 1998 ... Won four matches at the NCAA Singles Championship, including two over top-10 foes ... Defeated No. 9 Diana Srebrovic of Florida (6-3, 5-7, 6-2 in the first round and No. 5 Alice Barnes of Stanford (6-3, 6-3) in the third round ... Participated in the NCAA Doubles Championship as well with Katarina Zoricic ... Finished the year with an overall record of 35-9 ... Her 35 singles victories ranked as the eighth best single-season total in W&M history ... Had 16 wins over players that ended the season nationally ranked, including seven against top-25 opponents ... CAA Co-Player of the Year ... First team All-CAA in singles and doubles for second-straight season ... ITA East Region singles champion ... ITA East Region Arthur Ashe Award for Leadership and Sportsmanship ... Ranked as high as 11th in the nation in singles and 13th in doubles ... Finished the season ranked No. 13 in singles and No. 35 in doubles with Katarina Zoricic ... Ranked first in the East Region in singles and fifth in doubles ... Voted Virginia Sports Information Directors University Division Women's Tennis Player of the Year ... Garnered First-Team VaSID All-State honors in singles and doubles ... Competed in all three national singles tournaments in 2005-06 ... Went 18-4 at No. 1 singles ... Posted a team-high 12 wins over nationally ranked opponents ... Defeated two-time NCAA singles champion Amber Liu (Stanford) on the road on ... That victory came in the midst of a streak in which Moulton-Levy won four straight singles matches in 10 days against ranked players, including three matches against top-18 opponents ... Six of her nine losses were against players ranked 26th or better in the nation ... Won the Legg Mason Women's Pro Circuit Wild Card tournament with four victories in July of 2006 to earn a spot in the qualifying draw of the Legg Mason Tennis Classic ... Participated in an exhibition during the pre-show for the 11th annual Arthur Ashe Kids' Day, presented by Hess, at the USTA Billie Jean King National Tennis Center during the 2006 U.S. Open.



# MEGAN MOULTON-LEVY

#### Freshman Year (2004-05)

All-American in doubles, as she and Candice Fuchs reached the quarterfinals of the NCAA Tournament ... CAA Player of the Year ... ITA East Region Rookie of the Year ... First team All-CAA in singles and doubles (with Fuchs) ... Also competed in the NCAA Singles Tournament ... Won ITA East Region Doubles title with Fuchs ... Ended the season ranked 40th in the nation in singles ... Finished 17th in the nation and first in the east region in doubles with Fuchs ... Voted the most outstanding performer of the CAA Tournament ... Won all three of her No. 1 singles matches at the event in straight sets, losing just five games all tournament ... Named CAA Singles Player of the Week on March 16 and picked with Fuchs as the CAA Doubles Team of the Week on March 16, April 5 and April 12 ... Ended the dual-match season by winning nine of her last 10 singles matches ... Defeated seven nationally ranked singles players in the spring, including straight-set wins over No. 29 Elena Gantcheva (UNLV), No. 52 Helena Besovic (TCU), No. 60 Marianna Yuferova (Virginia Commonwealth) and No. 75 Courtney Vernon (South Florida) ... Went 25-11 in doubles with Fuchs, including seven wins over ranked opponents ... The pair were ranked as high as 16th in the nation during the season ... They defeated three top 25 opponents in the last two months of the season, with wins over No. 15 Dianne Hollands/Maja Mlakar (Arizona), No. 16 Olga Borisova/Yuferova (VCU) and No. 25 Katie Ruckert/Kendra Strohm (Texas) ... They won their first two NCAA Tournament matches in straight sets, before falling to the nation's second-ranked team in the quarterfinals ... Recorded a 12-4 singles record in the fall, defeating four ranked opponents ... Upset No. 19 Jackie Carleton (Duke), 6-3, 6-1, in the first match of her college career on Sept. 24 at the W&M Invitational ... Lost to teammate Megan Muth, ranked 15th in the nation, in a three-set semifinal match, before defeating Diana Srebrovic (Virginia) to finish third at the tournament ... Advanced to the semifinals of the regional singles championship, before losing to No. 27 Courtney Bergman (Harvard) ... Won eight straight doubles matches in the fall with Fuchs, winning the top flight of the Hampton Roads Invitational, along with the East Region championship.

#### **Juniors/High School**

Ranked as high as 58th in singles and 34th in doubles in the ITF World Junior Rankings ... As of July 2003, was ranked 16th nationally in 18s and was as high as third in the Midwest section ... Competed at Junior U.S. Open, Junior French Open and Junior Wimbledon in 2003 ... Won three of her four matches while playing for Jamaica in the Fed Cup competition in April 2003 ... Won four titles and finished in the quarterfinals, or better, in 24 singles and doubles tournaments in her career ... Also participated on basketball, track and field and ski teams.



Full name is Megan Nicole Moulton-Levy ... Daughter of George Levy and Paulette Moulton-Levy ... Father ran track at Nebraska and competed in the 1972 Munich Olympic Games in the 100 and 4x100 ... Sister, Natasha, graduated from William and Mary in 1995 ... Enjoys listening to music, skiing and traveling ... Majoring in sociology with a pre-med minor ... Born March 11, 1985 in Detroit, Michigan.

Year	Singles	Pct.	Doubles	Pct.
2004-05	28-12	.700	30-13	.698
2005-06	35-9	.795	20-14	.588
2006-07	30-7	.811	45-5	.900
2007-08 (fall)	8-2	.800	7-3	.700
Career	101-30	.771	102-35	.745

#### **Moulton-Levy's Career Accomplishments**

- Four-time ITA All-American
- NCAA Doubles Runner up in 2007
- NCAA Singles Semifinalist in 2006
- Only two-time winner of the National Arthur Ashe Award for Leadership and Sportsmanship
- Three-time CAA Player of the Year
- Two-time CAA Tournament Most Outstanding Player
- Three-time First-Team All-CAA in Singles and doubles
- Ranked No. 12 Nationally in Final ITA Singles Poll in 2007
- Ranked No. 2 Nationally in Final ITA Doubles Poll in 2007


- ITA National Indoor Doubles Champion
- Two-time First-Team VaSID All-State
- · Two-time VaSID State Player of the Year
- ITA East Region Senior Player of the Year
- ITA East Region Arthur Ashe Award winner
- All-American Championship Singles Quarterfinalist
- ITA National Indoor Singles Championship Semifinalist
- All-American Championship Doubles Semifinalist
- Two-time East Region Singles Champion
- Two-time East Region Doubles Champion
- Four-time CAA Singles Player of the Week
- Six-time CAA Doubles Team of the Week





# KLAUDYNA KASZTELANIEC





## KLAUDYNA KASZTELANIEG

JUNIOR • 5-9 KRAKOW, POLAND SPORT CHAMPIONSHIP

#### Sophomore Year (2006-07)

Earned Third-Team All-CAA honors in singles and second-team accolades in doubles .... Clinched both W&M wins in the NCAA Regional with victories at the No. 4 singles slot against Richmond and Wake Forest ... Also claimed the Tribe's lone point in a 4-1 defeat to No. 2 Georgia in the NCAA Round of 16 ... Finished the year ranked No. 23 in the East Region .. Was ranked as high as No. 59 in the national singles rankings following the fall season ... Led W&M in victories during the fall with 13 ... Defeated three nationally ranked opponents during the season ... Finished the year on a six-match winning streak ... Finished the year with a 25-9 singles mark and a 20-8 doubles mark ... Teamed with Lauren Sabacinski to clinch the doubles point for the Tribe in the team's 4-2 regular season win over then-No. 14 Wake Forest with a victory at the No. 3 slot ... Earned ESPN The Magazine Second-Team Academic All-District III honors ... A W&M Provost Academic Award winner ... Earned CAA Doubles Team of the Week honors on March 28 ... A VaSID All-Academic team selection ... Won the top singles flight at the Hampton Roads Invitational, defeating teammate Ragini Acharya in the finals ... Won nine-straight matches from Sept. 22-Oct. 22 ... Competed in the ITA East Region Championship and advanced to the third round, including a victory over the No. 119-ranked player in the country ... Ranked No. 15 in the East Region rankings following the fall season and finished the year at No. 23 ... At the Kitty Harrison Invite, defeated the No. 35-ranked player in the country on her way to the semifinals ... Teamed with Magdalena Bresson to win the Flight B bracket at the Hampton Roads Invitational ... Also claimed a flight doubles title with Barbara Zidek, winning the Tar Heel Flight at the Kitty Harrison Invite.

#### Freshman Year (2005-06)

Came back to defeat then-No. 82 Anna Sydorska of Texas Christian, 3-6, 6-4, 7-6 (7), for her first collegiate career win over nationally ranked opponent ... Dropped a tight three-set match to then-No. 9 Anne Yelsey of Stanford, 6-4, 0-6, 1-0 (4) ... Posted an overall singles record of 13-14, playing mainly at the No. 4 and No. 5 positions ... Went 8-8 overall in doubles in 2005-06 ... Advanced to the finals of the Flight C-1 singles draw at the Hampton Roads Invitational.

#### **Juniors/High School**

Ranked as high as 259th in the ITF World Junior combined rankings and was the 169th ranked junior doubles player in the world at one point ... Won the doubles title at the ITF Corfu Junior Tournament in Greece in 2004 ... Runner-up in doubles at the Polish U21 national championship in 2003 ... Ranked as high as 25th in Europe in the under-16 age group ... Reached at least the quarter-finals of 23 ITF doubles tournaments in her career.

#### Personal

Full name is Klaudyna Anna Kasztelaniec ... Daughter of Edward and Elzbieta Kasztelaniec ... Born July 5, 1985 in Krakow, Poland.

Kasztelaniec's Career Statistics				
Year	Singles	Pct.	Doubles	Pct.
2005-06	13-14	.481	8-8	.500
2006-07	25-9	.735	20-8	.714
2007-08 (fall)	8-4	.667	13-6	.684
Career	46-27	.630	41-22	.651

# BARBARA ZIDEK



Tribe



#### Sophomore Year (2006-07)

A Second-Team All-CAA selection in doubles along with Klaudyna Kasztelaniec ... Finished with an overall doubles mark of 19-10 and a singles ledger of 17-10 ... Finished a perfect 2-0 at the No. 4 singles position ... Played both No. 2 and No. 3 doubles ... Played mainly with Kasztelaniec in doubles, but also teamed with Lauren Sabacinski, Carmen Pop and Ragini Acharya ... Clinched W&M victories over Maryland and Ohio State with singles victories ... Against the Terps, won at the No. 4 position, before tallying a straight-sets wins against OSU at No. 5 to cap the win ... Knocked off the first ranked opponent of her W&M career, defeating then-No. 94 Thaddea Lock of Marshall, 6-2, 6-2, on Feb. 16 ... Won a career-high six-straight singles matches, Sept. 23-Oct. 15 ... Won the Flight B-2 singles draw at the Hampton Roads Invitational ... Wor the Tar Heel doubles flight with Kasztelaniec at the Kitty Harrison Invitational ... Over the summer, competed in the ITA National Summer Championships in both singles and doubles ... Advanced to the quarterfinals of the doubles event along with Ragini Acharya.

#### Freshman Year (2005-06)

First-Team All-CAA in doubles, partnering with Megan Muth ... Finished with an overall doubles mark of 23-14 and a singles ledger of 10-10 ... With teammate Muth, defeated then-No. 16 Sara Anundsen and Jenna Long of North Carolina ... Had a five-match singles winning streak from Jan. 26-Feb. 10 ... Advanced to the semifinals of the Flight A singles and Flight A doubles draws at the Hampton Roads Invitational ... Over the summer, lost her opening match of the ITA Summer Nationals in three sets, but went on to sweep the consolation bracket, losing only one set.

#### **Juniors/High School**

Ended 2004 ranked 56th in singles and 15th in doubles in the USTA Girls 18s ... She and doubles partner Christian Tara were ranked eighth in the nation at one point ... Went 3-1 in USTA Junior Federation Cup doubles play in 2004 ... Advanced to the quarterfinals of doubles at the National Clay Court Championships in 2004 ... Ranked as high as eighth in the nation in doubles.

#### Personal

Full name is Barbara Jean Zidek ... Daughter of Kevin and Donna Zidek ... Majoring in sociology ... Born February 19, 1987 in Oak Lawn, Illinois.

Zidek's Career Statistics				
Year	Singles	Pct.	Doubles	Pct.
2005-06	10-10	.500	23-14	.622
2006-07	17-10	.630	19-10	.655
2007-08 (fall)	4-8	.333	4-6	.400
Career	31-28	.525	46-30	.605







# KATARINA ZORICIC





## KATARINA ZORICIC

JUNIOR • 5-9 Etobicoke, Ontario Silverthorn Collegiate Institute

#### Sophomore Year (2006-07)

Earned ITA All-America honors in doubles along with Megan Moulton-Levy ... The pair spent most of the season ranked No. 1 in doubles before finishing at No. 2 ... Along with Moulton-Levy finished as the national runner ups at the NCAA Doubles Championship ... Won the ITA National Indoor Doubles Championship along with Moulton-Levy in November ... Ranked as high as No. 51 nationally in singles and finished the year ranked No. 69 ... ... Ranked No. 3 in the East Region in singles and No. 1 in doubles ... Finished the year with

a 30-8 singles mark and a 47-4 doubles mark ... The 47 doubles wins are the most in W&M history, while her single season doubles winning percentage (.922) and her career doubles winning percentage (.812) are the best in school history ... A first-team All-CAA choice in both singles and doubles ... Garnered First-Team VaSID All-State honors in singles and doubles .. Defeated six ranked singles player, including a trio of top 30 opponents ... Clinched the Tribe's 4-3 upset of then-No. 1 and eventual national champion Georgia Tech with a three-set win at No. 2 ... Defeated then-No. 25 Kristen Flowers, 7-5, 5-7, 6-2, despite battling serve leg cramps in the second and third sets ... Defeated No. 29 Samantha Murray of Northwestern in straight sets, 6-4, 7-6 (2), during the team's dual match ... Won a school-record 24 straight doubles matches during the season with Zoricic ... Claimed winning streaks of 10 matches (Nov. 11-Feb. 11) and seven matches (March 11-April 6) during the season ... Won the ITA East Region Doubles Championship ... An alternate for the NCAA Singles Championships ... Earned CAA Doubles Team of the Week honors on two occasions (3/11, 4/17), while being named the CAA Singles Player of the Week on April 10 ... Earned a spot in the quarterfinals of the ITA East Region Championship ... Knocked off No. 26 Dominika Diescova of Oregon at the All-America Championship.

#### Freshman Year (2005-06)

Named CAA Co-Freshman of the Year ... Selected First-Team All-CAA in singles and doubles ... Teammed with Megan Moulton-Levy to earn a spot in the NCAA Doubles Championship ... Posted a 6-3 record against nationally ranked singles opponents ... Compiled an overall singles record of 25-9 and a doubles ledger of 22-12 ... Her doubles win total ranked second, while her singles victory total was third ... Ranked as high as 21st nationally in doubles with Moulton-Levy, and finished the year at No. 45 ... Fell to teammate Megan Muth in semifinals of ITA East Region Championship ... Defeated ITA East Region Senior Player of the Year Ramona But of Maryland to advance to the semifinals of the regional championship event ... Took then-No. 7 (eventual No. 4 and NCAA singles semifinalist) Theresa Logar of Stanford to a third-set super-tiebreaker, falling 4-6, 6-2, 1-0 (1) in March ... Finished the year ranked No. 86 in singles ... Earned VaSID First-Team All-State honors in singles and doubles.

#### **Juniors/High School**

Ranked as high as 41st in singles and 32nd in doubles in the ITF World Junior rankings ... Ranked as high as 675th in singles and 618th in doubles in the WTA world rankings ... Partnered with current W&M senior Megan Moulton-Levy in doubles ... They won the doubles title at the Argentina Bowl and finished second at the Banana Bowl (Brazil) in the spring of 2003 ... Ranked seventh in the Canadian Girls' 18s ... In singles play, she advanced to the quarterfinals of the Banana Bowl and the semifinals of the Argentina Bowl in 2003 ... Member of the second place Canadian Junior Fed Cup team in 2003 ... Played in all four junior grand slam events in 2003 and 2004 and competed three times for the Canadian Open Rogers Cup.

#### Personal

Daughter of Predrag and Silvia Zoricic ... Brother, Nick, was a member of the Canadian national men's ski team ... Father was a skier for Team Yugoslavia ... Born January 9, 1987 in Sarajevo, Bosnia.

Zoricic's Career Statistics				
Year	Singles	Pct.	Doubles	Pct.
2005-06	25-9	.735	22-12	.647
2006-07	30-8	.789	47-4	.922
2007-08 (fall)	7-7	.500	15-7	.682
Career	62-24	.721	84-23	.785

# **RAGINI ACHARYA**

**RAGINI** ACHARYA

SADDLEBROOK PREP (FLA.)

Sophomore • 5-7 Pulaski, Va.

#### Freshman Year (2006-07)

Named CAA and VaSID State Rookie of the Year ... Finished the season with a 32-5 singles mark and a 25-9 doubles ledger ... Her 32 wins ranked third on the W&M Freshman record list, while her singles winning percentage of .865 was the highest for a Tribe freshman in school history ... Her singles winning percentage was also the second-best overall in school history ... Her 25 doubles wins ranked as the eighth-best total for a W&M freshman in the program's annals ... Won a school-record 27 straight singles matches during the season ... Defeated three ranked singles player and was ranked as high as No. 96 in the national singles rankings during the season ... Finished the year ranked No. 12 in the East Region in singles .. A First-Team All-CAA selection in singles ... Honored as a First-Team VaSID All-State player in singles ... Earned CAA Singles Player of the Week honors on March 11 ... Notched an important singles win upsetting then-No. 95 Christy Striplin at the No. 3 position in the Tribe's 4-3 win over then-No. 1 and eventual national champion Georgia Tech ... Defeated then-No. 121 Olga Borisova in straight sets at the No. 3 slot in the College's CAA Championship win over VCU ... Knocked off her highest ranked opponent defeating then-No. 90 Ute Schnoy of Denver at the No. 2 singles position ... Teaming with Magdalena Bresson, clinched the doubles point for the Tribe in its upset over eventual national champion and then-No. 1 Georgia Tech with a doubles win at the No. 2 position ... Clinched the doubles point for the Tribe in the CAA Championship match against VCU as well ... Along with Lauren Sabacinski, won doubles matches at the No. 3 position in both NCAA Regional wins ... Over the summer, won the ITA National Summer Singles Championship and garnered a wild card entry into the 2007 Riviera/ITA All-American Championships ... Defeated four seeded players during the tournament, including the top-seeded and 2007 ITA All-American in both singles and doubles, Lindsey Burdette of Stanford.

#### **Juniors/High School**

Compiled a 38-9 overall record in singles during the 2005-06 season ... Won tournament titles in the Texas Open (singles and doubles) and the Southern Open (singles) over the summer... Ranked as high as No. 11 by the Tennis Recruiting Network in August of 2006... A five-star recruit according to the Tennis Recruiting Network ... Ranked as high as No. 4 by USTA in the Girls U18 National Ranking... Ranked No. 37 nationally in doubles according to the USTA in July of 2006 ... Rated as the top player in Virginia according to the Tennis Recruiting Network ... Trained at Saddlebrook Prep in Florida ... Rated No. 4 in the Tennis Recruiting Network RPI on Aug. 30, 2006 ... Part of W&M's No. 2 ranked Signing Class according to the Tennis Recruiting Network.

#### Personal

Daughter of Ajay and Parasmani Acharya ... Born Aug. 26, 1988.

Acharya's Career Statistics				
Year	Singles	Pct.	Doubles	Pct.
2006-07	32-5	.865	25-9	.735
2007-08 (fall)	13-5	.722	14-6	.700
Career	45-10	.818	39-15	.722





# MAGDALENA BRESSON





## MAGDALENA BRESSON

SOPHOMORE • 5-7 Delray Beach, Fla. Florida Virtual School

#### Freshman Year (2006-07)

A Second-Team All-CAA selection in singles ... Compiled a singles ledger of 24-14 and a doubles mark of 30-8 ... Her doubles win total ranks as the second best for a Tribe freshman in school history, while her doubles winning percentage of .789 is the fifth best rookie mark in school history ... The 30 doubles victories are also tied for the 10th best mark in school history ... Finished with seven victories at the No. 4 singles position ... Played mainly with Ragini Acharya in doubles, compiling an 18-6 mark, including a 16-5 dual match mark ... Clinched the Tribe's 4-0 CAA Championship victory over VCU with a straight-sets win over Olena Leonchuck at the No. 5 position ... Clinched the Tribe's win over Richmond during the regular season with her singles victory ... Teaming with Acharya, clinched the doubles point for the Tribe in its upset over eventual national champion and then-No. 1 Georgia Tech with a doubles win at the No. 2 position ... Clinched the doubles point for the Tribe in the CAA Championship match against VCU as well ... Went 9-6 in singles and 10-3 in doubles during the fall ... One of four Tribe players with double-digit doubles victories during the fall ... Won five-straight matches, all in straight sets, to claim the Flight B-1 singles draw at the Hampton Roads Invitational ... Teamed with Klaudyna Kasztelaniec to go 7-1 in doubles ... The pair advanced to the finals of the Flight B doubles bracket at the W&M Invitational, before winning the Flight B draw at the Hampton Roads Invite.

#### Juniors/High School

Top-ranked player in the W&M recruiting class according to Tennis Recruiting Network ... Tennis Recruiting Network labeled her a blue-chip recruit ... Ranked as high as No. 9 in the nation by the Tennis Recruiting Network in both September 2005 and June 2006 ... Reached at least the quarterfinals of 12 USTA singles tournaments since March 2003... Won the National Open event in May of 2005 and the Florida Open during the summer of 2005 ... Advanced to the quarterfinals of the USTA Spring National Championships in March of 2006 ... Ranked as high as No. 10 in the USTA Girls U18 Rankings in 2006 ... Was No. 4 in the January 2006 Tennis Recruiting Network Singles RPI Standings ... Part of W&M's No. 2 ranked Signing Class according to the Tennis Recruiting Network.

#### Personal

Daughter of Thomas and Marta Bresson ... Born July 1, 1988.

<b>Bresson's Career Statistics</b>				
Year	Singles	Pct.	Doubles	Pct.
2006-07	24-14	.632	30-8	.789
2007-08 (fall)	14-4	.778	13-2	.867
Career	38-18	.679	43-10	.811



# **CARMEN POP**



Sophomore • 5-8 Nijmegen, Holland Stedelijk Gymnasium Schiedam

#### Freshman Year (2006-07)

Won the first 11 matches of her W&M career ... Finished the year at 14-3 in singles and 7-4 in doubles ... In her first action of the spring dual-match season, clinched the Tribe's win at Illinois ... Clinched the Tribe's home victory over Winthrop ... Completed the fall season with an unblemished singles record of 10-0 ... One of four W&M players to garner double-digit singles victories during the fall and the lone freshman ... Did not drop a set in any of her 10 singles matches during the fall ... Won the Flight F bracket at the season-opening W&M Invitational ... Claimed the Flight C-2 draw crown at the Hampton Roads Invitational ... Won the Flight C doubles bracket with Lauren Sabacinski at the Hampton Roads Invitational.

#### Juniors/High School


Lone International student in the 2006 signing class ... Ranked as high as the Top 10 of her age group nationally in Holland ... Ranked among the Top 60 in singles, Top 40 in doubles in Holland ... Won several national junior tournaments ... Reached at least the quarterfinals nine times, including four final match appearances and two championships in her most recent play in Holland ... Part of W&M's No. 2 ranked Signing Class according to the Tennis Recruiting Network.

#### Personal

Daughter of Gheorghe and Monica Pop ... Born Nov. 10, 1988.

<b>Pop's Career Statistics</b>				
Year	Singles	Pct.	Doubles	Pct.
2006-07	14-3	.824	7-4	.636
2007-08 (fall)	1-1	.500	1-1	.500
Career	15-4	.789	8-5	.615









# LAUREN SABACINSKI







#### Freshman Year (2006-07)

Amassed an impressive 26-7 record during her rookie campaign ... Her singles winning percentage of .788 ranked as the ninth best by a Tribe freshman in school history ... Finished with a 15-4 dual match record in singles playing primarily at the No. 6 position ... Went a perfect 5-0 at the No. 5 singles slot ... Tallied an important victory in the Tribe's 4-3 regular season win over then-No. 26 VCU with a victory at the No. 6 position ... Tallied a victory at the No. 5 position in NCAA Regional win over Richmond ... Along with Ragini Acharya, won doubles matches at the No. 3 position in both NCAA Regional wins ... Teamed with Klaudyna Kasztelaniec to clinch the doubles point for the Tribe in the team's 4-2 regular season win over then-No. 14 Wake Forest with a victory at the No. 3 slot ... Compiled a season doubles mark of 18-8, including 10 dual match wins ... Put together winning streaks of nine (Feb. 11-March 24) and eight (Sept. 16-Nov. 11) matches ... Finished the fall with an 8-3 singles mark and a 6-3 doubles ledger ... Won the Flight C doubles bracket with Carmen Pop at the Hampton Roads Invitational ... After dropping her first collegiate contest at the W&M Invitational, won the next eight matches ... Claimed the Flight C-1 singles bracket at the Hampton Roads Invitational ... Defeated her first career ranked foe, No. 105 Lynzee Kever of Marshall in the White Flight of the Kitty Harrison Invitational.

#### **Juniors/High School**

Ranked as high as No. 22 nationally, sixth in the Southeast Region and fourth in the state of Florida according to the Tennis Recruiting Network ... A five-star recruit according to the Tennis Recruiting Network ... A five-star recruit according to the Tennis Recruiting Network ... A five-star recruit according to the Tennis Recruiting Network ... In 2005-06, compiled a junior singles tennis mark of 21-11, including a 4-0 ledger at the USTA Junior Fed Cup in August ... Went 4-2 at the National Clay Court Championships in July of 2005 ... In 2006, ranked as high as No. 29 in the USTA Girls U18 National Rankings ... Won the 2005 Florida High School Athletic Association Class 3A Division I Singles title ... Won the 2004 FHSAA Class 3A Division 2 singles title, helping St. Thomas Aquinas to the state title ... Attended St. Thomas Aquinas High School, same as Chris Evert, former No. 1 women's tennis player ... Part of W&M's No. 2 ranked Signing Class according to the Tennis Recruiting Network.

#### Personal

Daughter of Kenneth and Diana Sabacinski ... Born Aug. 16, 1988.

Sabacinski's Career Statistics					
Year	Singles	Pct.	Doubles	Pct.	
2006-07	26-7	.788	18-8	.692	
2007-08 (fall)	13-3	.813	11-2	.846	
Career	39-10	.796	29-10	.744	



# 2006-07 Review

The Tribe women's tennis program put together one of the best seasons in school history in 2006-07, earning a berth in the NCAA Round of 16, while also capturing the program's 19th CAA Championship in the 22-year history of the league. W&M finished the year ranked No. 15 nationally, it highest since completing the 2003 campaign at No. 8. The College posted a 22-3 overall mark, posting 20-plus wins for the 10th time in the last 13 seasons and the third time under head coach Kevin Epley. The 22 victories also ranked fifth in W&M history.

W&M was ranked as high as No. 9 nationally and spent 13 weeks ranked among the national top 20. The Tribe opened the season with a school-record 11-straight victories, including a 4-3 win over then-No. 1, and eventual NCAA Champion, Georgia Tech in Champaign, Ill. The College went on to defeat No. 26 VCU, 4-0, in the title match of the CAA Tournament and claim its 19th CAA title. W&M defeated Richmond and Wake Forest in the NCAA Regional, which the College hosted in Williamsburg, before falling to No. 2-seeded Georgia in the NCAA Round of 16. It marked the first time since 2003 that the Tribe advanced to the NCAA Round of 16.

During the fall season, Megan Moulton-Levy and Katarina Zoricic captured the program's second individual national championship, taking home of the ITA National Indoor Championship in November (2006). The pair also advanced to the semifinals of the ITA All-American Championships in October. In the third and final national championship event of the season, Moulton-Levy and Zoricic became the first Tribe doubles team to earn a spot in the NCAA Doubles Championship. The duo won four straight matches in the tournament, before falling in the national championship match in three sets. The finish earned the pair ITA All-America honors in doubles. Moulton-Levy also competed in the NCAA Singles Championship for the third straight season and was seeded No. 8 in the tournament, which earned her the second All-America accolade of the season and fourth of her Tribe career.

The Tribe dominated both the CAA and VaSID year awards. Five Tribe singles players and two doubles teams earned All-CAA honors, highlighted by a trio of first teamers in Moulton-Levy, Zoricic and Ragini Acharya. Magdalena Bresson was a second-team all-league choice in singles, while Klaudyna Kasztelaniec was a third-team selection. Kasztelaniec was joined by Barbara Zidek on the second team in doubles, while Moulton-Levy and Zoricic were first-team honorees in doubles. Moulton-Levy won her third straight CAA Player of the Year honors, while Acharya was a CAA Rookie of the Year. Epley claimed his third CAA Coach of the Year accolade as well.

In the all-state awards, Moulton-Levy was a state Player of the Year for the second-straight campaign, while Acharva and Epley were the Rookie and Coach of the Year, respectively. Moulton-Levy, Zoricic and Acharya were first-team allstate choices, while Kasztelaniec was a second-team selection. Moulton-Levy and Zoricic were also first-team honorees in doubles.

Moulton-Levy and Zoricic were ranked No. 1 nationally in doubles for most of the season, before finishing the year ranked No. 2. Moulton-Levy finished the campaign ranked No. 12 in singles, while Zoricic was ranked No. 69 in the final singles poll of the year.

A number of records fell for the Tribe in 2007-08. Moulton-Levy and Zoricic became the winningest doubles team in Tribe history, with a 44-4 overall mark on the year, including a school-record 24-straight victories. Zoricic finished the season with 47 doubles wins, which were the most for a singles player in W&M history, followed by the 45 of Moulton-Levy. Both of their doubles winning percentages were over .900 topping the school record led by the .922 of Zoricic.

The Tribe's fab four freshman class of Acharya, Bresson, Lauren Sabacinski and Carmen Pop made their impact as well. Acharya broke a number of school records during her rookie campaign with the Tribe. Her singles winning percentage of .865 (32-5) was the best for a W&M freshman and the second-highest in school history. She also won a school record 27-straight matches during the year. Bresson also got her name on the W&M freshman charts, winning the second-most doubles matches (30) for a W&M rookie in school history. Sabacinski finished with the ninth-best freshman singles winning percentage in school history, racking up a 26-7 overall mark.

#### 2007 DUAL MATCH RESULTS

#### 22-3 overall, 2-0 CAA

<b>Jan. 27</b> <b>Jan. 28</b> Feb. 9 Feb. 10 Feb. 11	East Tennessee State #25 Virginia at Illinois vs. #1 Georgia Tech \$ at #35 Purdue	<b>W</b> , 7-0 <b>W</b> , 5-2 W, 6-1 W, 4-3 W, 5-2
Feb. 14	#32 Maryland	W, 5-2
Feb. 16	#58 Marshall	<b>W</b> , 7-0
Feb. 18	Ohio State	W, 6-1
March 2	at #61 Harvard	W, 6-1
March 11	at #46 Denver	W, 7-0
March 12	at Air Force	W, 7-0
March 14	at #29 Colorado	L, 3-4
March 21	at #14 Wake Forest	W, 5-2
March 24	#60 Penn	<b>W</b> , 7-0
April 4	Old Dominion *	W, 5-2
April 6	#11 Northwestern	L, 3-4
April 7	Winthrop	<b>W</b> , 7-0
April 10	at #26 VCU *	W, 4-3
April 14	Richmond	<b>W</b> , 7-0
April 20	vs. Towson #	W, 4-0
April 21	vs. Georgia State #	W, 4-0
April 22	vs. #26 VCU #	W, 4-0
May 11	Richmond!	W, 4-0
May 12	#19 Wake Forest!	W, 4-1
May 18	at #2 Georgia ^	L, 1-4

\$ - in Champaign, Ill.

# - CAA Championship (Newport News, Va.)

! - NCAA Regional (Williamsburg, Va.)

^ - NCAA Championships (Athens, Ga.)

#### INDIVIDUAL HONORS

#### **ITA All-Americans**

Megan Moulton-Levy (singles) Megan Moulton-Levy/Katarina Zoricic (doubles)

**ITA National Indoor Doubles Champion** Megan Moulton-Levy/Katarina Zoricic

All-CAA

Ragini Acharya (1) Magdalena Bresson (2) Klaudyna Kasztelaniec (3) Megan Moulton-Levy (1) Katarina Zoricic (1) Megan Moulton-Levy/Katarina Zoricic (1) Klaudyna Kasztelaniec/Barbara Zidek (2)

CAA Coach of the Year: Kevin Epley CAA Player of the Year : Megan Moulton-Levy CAA Rookie of the Year: Ragini Acharya

> **ITA National Arthur Ashe Award** Megan Moulton-Levy

ITA East Region Senior Player of the Year Megan Moulton-Levy

VaSID All-State

Megan Moulton-Levy (1) Katarina Zoricic (1) Ragini Acharya (1) Klaudyna Kasztelaniec (2) Megan Moulton-Levy/Katarina Zoricic (1)

VaSID State Player of the Year : Megan Moulton-Levy VaSID State Rookie of the Year: Ragini Acharya VaSID State Coach of the Year: Kevin Epley

# **RECORD VS. OPPONENTS**

Opponent         M         Overall         H         A         N         Pet.         ist         Last         Op           Air Force         2         2-0         10         10         0.00         1/22/06         3/12/07         Mc           Alabama         4         3-1         10         0.0         2.0         3/167         2/28/91         Wc           Arkanas								Mee	ting	1
Alabama       4       3.1       1.1       1.0       2.0       2.70       3/1/87       2/2/8/99       IV.         Arkansa       IFIST Meeting       Na         Arizona       2       0.2       0.1       0.1       0.10       2/28/91       2/26/91       IV.       Na         Arizona State       4       0.4       0.1       0.2       0.1       0.00       2/28/91       2/26/03       IV.         Boston Chilege       8       8.0       4.0       1.0       0.0       0.1000       3/14/95       4/1299       Nd         Boston Chilege       1       1.0       1.0       0.0       0.0       1.000       3/14/07       3/14/07       3/14/07         Bridgewater       2       2.00       0.0       0.1       2.000       3/191       2/10/0       Qu         Clainfornia       5       1.4       0.0       0.1       1.000       9/16/81       2/10/0       Pu         Clainfornia       5       1.4       0.0       0.1       0.0       0.01       1/107       3/14/07       1/14/07         Clain Charleston       1       0.0       0.0       0.0       0.0       0.0       1	Opponent	M	<b>Overall</b>	Н	А	N	Pct.		-	Op
American         8         8-0         6-0         1-0         1-0         100         10/8/83         3/29/03         Not Arkansa           Arizona         2         0-2         0-0         0-1         1-00         0/2/28/91         2/2/92         UN Arkansa           Arizona State         4         0-4         0-1         0-0         0/0         0/0         2/28/92         1/26/03         UN Arkansa           Baylor         2         2-0         1-0         0-0         0/0         3/21/04         3/21/04         No Brigham Young         3         1-2         0-0         0-0         1.00         3/17/92         2/7/04         Ok Brown         3         3-0         0-0         1-1         3.20         0/0         1/2         3/33         3/7/98         2/1/04         Ok Brown         0         1-1         0.00         3/1/97         2/2/04         Ok           Collad         1         1-4         0-0         0-1         1.00         0/1/00         3/1/107         3/1/107         Per           Collad         1         0-1         0-0         1/1         0/1         0/0         1/1/10         1/1         0/1         0/1         0/1	Air Force	2	2-0	1-0	1-0	0-0	1.000	1/22/06	3/12/07	Mo
Arizona       2       0-0       0-1       0-1       0-0       2/2/92       1/2/2/02       1/2/2/03       UN         Arizona       2       0-0       1-0       1-0       1-0       0/2       1/2/2/02       1/2/2/03       UN         Boston Chiversity       1       1-0       1-1       3-300       1-1       1-3       2-00       1-1       1-0       0-0       1-1       1-0       0-0       1-1       1-0       0-0       1-1       1-0       0-0       1-1       1-0       0-0       1-1       1-0       0-0       1-1       1-0       0-0       1-1       1-0       0-0       1-1       1-0       0-0       1-1       1-1       1-0       0-0       1-0       1-1       1-0       0-0       1-1       1-0       0-0       1-1       1-0       0-0       1-1       1-0       0-0       1-0       1-0 <th< td=""><td>Alabama</td><td>4</td><td>3-1</td><td>1-1</td><td>0-0</td><td>2-0</td><td>.750</td><td>3/1/87</td><td>2/28/99</td><td>UN</td></th<>	Alabama	4	3-1	1-1	0-0	2-0	.750	3/1/87	2/28/99	UN
Arizona State       2       0-2       0-0       0-1       0.00       2/28/92       1/26/03         Baylor       2       2.0       1-0       0.00       3/14/96       4/2/99       NX         Boston College       8       8-0       1-0       100       0.01/14/96       4/2/99       NX         Boston University       1       10       10       0-0       1.00       5/13/72       4/6/73       Oh         Brigham Young       3       1-2       0-0       0-0       1.00       5/13/72       4/6/73       Oh         Brown       3       3-0       0-0       1-0       2-0       1.000       5/15/96       3/99       Per         Colliof Charleston       4       4-0       3-0       0-2       1.000       3/14/07       3/14/07       Per         Colarda       1       0-0       0-0       1-0       1.00       1.01       1.00       1/14/17       3/14/07       NR         Colardi Charleston       1       1-0       0-0       1.00       1/24/21       2/24/27       Ra         Control Clab V1       1-0       0-0       1.00       1/100       3/11/07       St       St       St <td< td=""><td>American</td><td>8</td><td>8-0</td><td>6-0</td><td>1-0</td><td>1-0</td><td>1.000</td><td>10/8/89</td><td>3/29/03</td><td>No</td></td<>	American	8	8-0	6-0	1-0	1-0	1.000	10/8/89	3/29/03	No
Arizona State       4       0.4       0.1       0.2       0.1       0.00       2/28/92       1/26/03       UR         Baylor       2       2.0       1.0       0.0       1.0       0.00       3/14/96       4/2199         Boston Cluiversity       1       1.0       1.0       0.0       0.0       0.1000       5/13/72       4/6/73       OR         Bridgewater       2       2.0       0.0       0.1       0.00       1.000       3/21/04       3/21/04       NG         Bridgewater       2       2.0       0.0       0.1       1.3       200       3/7/98       2/7/1/4       OK         California       5       1.4       0.0       0.2       1.1       2.00       3/7/99       Pito         Coll of Charleston       4       0.3       0.00       1.2       0.00       3/14/07       9/16/84       2/2/10/66       Pito         Coll or Charleston       4       0.3       0.00       1.0       0.00       0.1000       1/2/12/10       Pito         Coll or Moto       0.1       0.00       0.0       1.000       0.1/2/93       1/2/10/6       Ri         Callemson       2       2.0       0.0 <td>Arkansas</td> <td></td> <td></td> <td></td> <td>Fir</td> <td>rst M</td> <td>eeting</td> <td></td> <td></td> <td>No</td>	Arkansas				Fir	rst M	eeting			No
Baylor         2         2-0         1-0         0-0         1-1.000         3/14/96         4/2/99         Not           Boston Colleges         8         8-0         4-0         1-0         3-0.00         4/3/88         10/14/94         Not           Boston University         1         10         1-0         0-0.01         1.000         5/13/72         4/6/73         OR           Brigham Young         3         1-2         0-0         0-1         1-2         3.33         3/7/98         2/7/04         OR           Brown         3         0-0         0-1         1-3         2.00         3/1/91         2/6/03         OR           Claffornia         5         1-4         0-0         0-1         1-3.200         3/1/97         1/1/92         Ox           Claffornia         6         1-4         1-0         0-0         0.00         1/1/07         3/1/1/97         Per           Colarado         1         1-0         1-0         0-0         0.01         0/1.000         1/2/1/2         1/2/2/2         Ra           Colarado         2         0-2         0-0         0-0         1.00         1/2/2/1/2         Ra         1/2/2/1/2	Arizona	2	0-2	0-0	0-1	0-1	.000	2/28/91	2/2/92	UN
Boston College         8         8-0         4-0         1-0         3-0         1.000         4/8/88         10/14/94         No           Boston University         1         1-0         1-0         0-0         0.00         3/21/04         3/21/04         No           Bridgewatter         2         2-0         0-0         0-1         0.00         1/97         2/1/04         Ok           Brown         3         3-0         0-0         1-1         3.200         3/1/91         2/1/04         Ok           California         4         0-0         0-1         1-3         2000         3/1/91         2/1/04         Ok           Coll of Charleston         4         0-0         0-1         1-00         0/1/07         3/1/407         Pite           Contrado         1         0-1         0-0         0-0         10/00         1/2/73         1/2/06         Pite           Contrado         2         0-2         0-0         1-0         0.00         1/2/73         1/2/1/2/6         Pite           Contrado         1         1-0         0-0         1-0         0.00         1/2/1/74         Xit         Pite           Cottrados <t< td=""><td>Arizona State</td><td></td><td>0-4</td><td>0-1</td><td>0-2</td><td>0-1</td><td>.000</td><td>2/28/92</td><td>1/26/03</td><td>UN</td></t<>	Arizona State		0-4	0-1	0-2	0-1	.000	2/28/92	1/26/03	UN
Boston University         1         1-0         1-0         0-0         0-0         1.000         3/21/04         3/21/04         Net           Bridgeam Young         3         3-0         0-0         1-2         33         3/7/98         2/7/04         Ok           Browm         3         3-0         0-0         1-2         33         3/7/98         2/7/04         Ok           California         5         1-4         0-0         0-1         1-3         200         3/1/91         2/6/03         OI           Cland         4         1-3         0-0         0-2         1-10         0.00         1/4/07         Per           Coll of Charleston         4         0-0         0-1         0-10         00         1/2/05         7/1/07         CR           Commol         1         1-0         0-0         0-0         1.000         1/2/2/3         1/2/06         Per           Commol         1         1-0         0-0         0-0         1.000         1/2/2/2         Ra         Davidson         2         2/0         0-0         1.00         1/2/2         1/2/2/2         Ra         Davidson         2         1/2/2         1/2/2/2 <t< td=""><td>Baylor</td><td>2</td><td>2-0</td><td>1-0</td><td>0-0</td><td>1-0</td><td>1.000</td><td>3/14/96</td><td>4/2/99</td><td>N.0</td></t<>	Baylor	2	2-0	1-0	0-0	1-0	1.000	3/14/96	4/2/99	N.0
Bridgewater         2         2-0         2-0         0-0         0-0         1.000         5/13/72         4/6/73         Or           Brigham Young         3         1-2         0-0         0-0         1-2         3.33         3/7/98         2/7/04         Ok           Brown         3         0-00         1-0         2-0         1.000         2/17         1.13         0.00         1.000         2/17         1.13         0.00         1.01         0.00         2/17         1.13         0.00         1.01         0.00         2/17         1.13         0.00         1.01         0.00         2/17         1.13         0.00         1.01         0.00         2/17         0.00         1.01         0.00         1.01         0.00         1.01         0.00         1.01         0.00         1.01         0.00         1.01         0.00         1.01         0.00         1.01         0.00         1.01         0.01         1.00         1.02         1.02         1.02         1.02         1.02         1.02         1.02         1.02         1.02         1.02         1.02         1.02         1.02         1.02         1.02         1.02         1.02         1.02         1.02 <t< td=""><td>0</td><td></td><td></td><td>4-0</td><td></td><td>3-0</td><td>1.000</td><td></td><td></td><td>No</td></t<>	0			4-0		3-0	1.000			No
Brigham Young         3         1-2         0-0         0.0         1-2         3.33         3/7/98         2/7/04         Ok           Brown         3         3-0         0-0         1-2         2.333         3/7/98         2/7/04         Ok           California         5         1-4         0-0         0-1         1.000         3/191         2/6/03         Ok           UCLA         4         1-3         0-0         0-2         1.0         0         3/5/6         3/9/9         Per           Coll of Chaleston         4         0-1         0-0         0-0         0.00         9/16/84         2/5/06         Per           Colmano         6         2-4         1-0         1-0         3.33         3/7/89         2/12/06         Pri           Commy Club of VA         1         1-0         0-0         0-0         1.000         1/2/272         1/2/2/72         Ra           Davidson         2         2-0         0-0         1-0         1.00         1/2/1/2         Ra           Davidson         2         2-0         0-0         1-0         1.00         3/11/07         St           Drexet         1         1-0	,								· · ·	No
Brown         3         3-0         0-0         1-0         2-0         1.000         1979         5/10/97         Ok           California         5         1-4         0-0         0-1         1-3         2000         3/191         2/6033         Ok           UCS Anta Barbara         2         0-0         0-0         1-0         1.000         2/16/34         2/16/34         Ok           Clorado         1         0-0         0-1         0-0         0-0         0.00         3/14/07         S/16/07           Chattanooga         2         0-2         0-0         0-0         1.00         0.00         3/14/07         Pur           Cornell         1         1-0         0-0         0-1         1.00         0.00         1/2/2/2         4/2/2/2         Ra           Davidson         2         2-0         0-0         1-0         1.00         0/2/2/2         4/2/1/2         Ra           Davidson         2         2-0         0-0         1-0         1.00         1/2/2/2         4/2/2         4/2/2         4/2/2         4/2/2         4/2/2         4/2/2         4/2/2         4/2/2         4/2/2         1/2/2/2         1/2/2/2         1/2/2/2 <td>0</td> <td></td> <td></td> <td></td> <td></td> <td></td> <td></td> <td></td> <td></td> <td>Oh</td>	0									Oh
California         5         1.4         0.0         0.1         1.3         2.00         3/1/91         2/6/03         Oh           UC Santa Barbara         2         2.0         0.0         0.2         1.00         2/2/91         1/31/92         Gy           Coll. of Charleston         4         4.0         3.0         0.0         1.0         1.000         9/16/84         2/5/06         Per           Colarado         1         0.1         0.0         0.0         0.00         1/7         3/1/407         Per           Chattanooga         2         0.2         0.0         0.00         1/7         3/1/407         Per           Chattanooga         2         0.2         0.0         0.00         1/2/72         1/2/2/3         Per           Country Club of VA         1         1.0         0.0         1.00         4/21/72         4/24/72         Ki         Na           Dartmouth         1         1.0         0.0         1.00         1.000         3/11/07         St         Na           Delaware         1         1.0         0.0         1.0         0.0         1.000         1/11/01         St         Na           Desta <td>0 0</td> <td></td> <td></td> <td></td> <td></td> <td></td> <td></td> <td></td> <td></td> <td>Ok</td>	0 0									Ok
UC Santa Barbara       2       2-0       0-0       0-0       2-1       1.000       2/2/91       1/31/92       Ox         UCLA       4       1-3       0-0       0-2       1-1       2.50       3/5/96       3/9/99       Per         Coll. of Charleston       1       0-1       0-0       0-1       1-0000       9/16/84       2/5/06       Per         Colorado       1       0-1       0-0       0-0       1-0       1000       19/2/93       10/2/93       Pur         Cornell       1       1-0       0-0       0-0       1.000       19/2/17       4/2/472       4/2/472       Kar         Davidson       2       0-0       0-0       1.000       4/2/172       4/2/472       Kar         Davidson       2       0-0       0-0       1.000       4/2/172       Kar       Ru         Davidson       2       0-0       0-0       1.000       1/107       3/11/07       St.         Durke       26       9-17       6-4       2.8       1.5       3/46       1/3/71       2/16/06       Sar         Ersto       6       6-0       3-0       0-1.000       1/13/88       1/1/17       St.<										Ok
UCLA         4         1-3         0-0         0-2         1-1         2.50         3/5/96         3/9/99         Per           Colorado         1         0-1         0-0         0-1         0-0         000         3/14/07         Per           Calorado         2         0-2         0-0         0-2         0-00         3/14/07         Per           Clemson         6         2.4         1-0         1-0         0-00         0-01         10/2/93         10/2/93         Pur           Conntry Club of VA 1         1         0-0         0-0         10-0         1000         4/24/72         4/24/72         Rai           Dartmouth         1         1-0         0-0         1-0         1000         4/21/06         Ru           Delaware         1         1-0         0-0         1-0         0-0         1000         4/21/06         Ku           Duke         26         0-7         7.4         28         1-5         3/46         11/3/17         2/16/06         Sat           Ersus         6         6-0         3-0         1-0         1-0         1-00         1/3/88         3/11/07         Sat           Darkee										
Coll. of Charleston 4         4-0         3-0         0-0         1-0         1-0         0-1         0-0         000         3/14/07         Signal           Colorado         1         0-1         0-0         0-0         000         3/14/07         Signal         Signal <td></td>										
Colorado         1         0-0         0-0         0-1         0-0         3/14/07         3/14/07         Per           Chatanooga         2         0-2         0-0         0-0         0.00         1976         3/385         Per           Clemson         6         2.4         1-0         0-0         0.00         1000         10/2/93         10/2/93         10/2/93           Connell         1         1-0         0-0         0-0         1.000         4/24/72         4/24/72         Katanood           Davidson         2         0-0         0-0         1.000         4/21/06         4/21/06         Katanood         Ratanood         1         1-0         0-0         1-0         1.000         4/21/06         Katanood         Ratanood         1         1-0         0-0         1-0         1.000         4/11/07         Xtt         Xtt </td <td></td>										
Chattanooga         2         0-2         0-0         0-2         0-0         0176         3/3/85         Per           Clemson         6         2-4         1-0         1-1         0-3         333         3/7/89         2/12/06         Pru           Connerl         1         1-0         0-0         0-0         1.00         0/2/93         10/2/93         Pru           Country Club of VA         1         1-0         0-0         0-0         1.00         4/24/72         4/24/72         Kara           Davidson         2         2-0         0-0         1.00         4/21/06         4/21/06         Kara           Delaware         1         1-0         0-0         1-0         1.000         4/19/02         4/19/02         Kara           Duke         26         9-17         6-4         2-8         1-5         3.46         1/1/17/13         Sara										
Clemson       6       2.4       1.0       1.1       0.3       3.33       3/7/89       2/12/06       Pri         Connell       1       1.0       0.0       0.0       1.0       1.000       1/2/93       10/2/93       Puka         Country Club of VA       1       1.0       0.0       0.0       1.000       4/24/72       4/24/72       Ria         Dartmouth       1       1.0       0.0       1.00       1.000       4/21/06       Kia         Delaware       1       1.0       0.0       1.00       0.01       0.00       3/11/07       3/11/07       St.         Drexel       1       1.0       0.0       1.00       4/19/02       4/17/01       St.         Drexel       1       1.0       0.0       0.0       1.00       1.000       1/101       St.         Drexel       1       1.0       0.0       0.0       1.00       1.000       1/17/01       St.         Torka       2       0.2       0.0       0.1       0.00       1/1/193       3/11/93       St.         Torka       2       0.2       0.0       0.0       1.0       1.000       1/1/193       St.      <										
Cornell       1       1-0       0-0       1-0       1.00       1/2/93       10/2/103       10/2       10/2       10/0       10/0       10/0       1/2/104       10/2	0									^
Country Club of VA 1       1-0       1-0       0-0       0-0       1.00 $4/24/72$ $4/24/72$ Rar         Dartmouth       1       1-0       0-0       1-0       1.000 $4/24/72$ $4/24/72$ Rar         Davidson       2       2-0       0-0       1-0       1.000 $1/21/06$ Kir         Delaware       1       1-0       0-0       1-0       1.000 $4/21/06$ $4/21/06$ Kir         Denver       1       1-0       0-0       1-0       1.000 $4/19/02$ $4/19/02$ Str         Duke       26       9-17       6-4       2-8       1-5       3.46       11/3/71       2/16/06       Sar         East Carolina       3       3-0       2-0       1-0       1-0       0.00 $1/31/87$ 3/11/04       Sor         Florida       2       0-2       1-0       1-0       0.00 $1/31/87$ $1/31/87$ Sor         Frankin and Marshall       1-0       0-0       0-0       1-0       1-000       1980 $3/9/89$ Sor         George Mason       7       7-0       3-0       1-0       0-0       1000										
Dartmouth         1         1-0         0-0         1-0         1-0         0-0         1-0         1-0         0-1         1000         1/21/06         Ku           Delaware         1         1-0         0-0         1-0         0-0         1.000         4/21/06         Ku           Denver         1         1-0         0-0         1-0         0-0         1.000         4/11/07         St.           Drexel         1         1-0         0-0         1-0         1.000         4/19/02         4/17/01         Sat           East Carolina         3         3-0         2-0         1-0         0-0         1.000         4/13/86         4/7/01         Sat           ETSU         6         6-0         3-0         0-0         1.000         3/11/93         3/11/93         Sot           Florida         2         0-2         0-0         0-1         1.000         3/11/93         3/11/93         Sot           Frankin and Mashall         1         1-0         0-0         1-0         1.000         1976         1/18/04         Sw           George Mashington 11         1-0         0-0         1-0         1.000         1980         1/18/04										
Davidson         2         2-0         0-0         2-0         0-0         1.000         1982         3/3/84         Ric           Delaware         1         1-0         0-0         1-00         0.00         3/11/07         3/11/07         St.           Denver         1         1-0         0-0         1-0         0.00         3/11/07         3/11/07         St.           Duck         26         9-17         6-4         2-8         1-5         3.46         11/3/71         2/16/06         Sar           East Carolina         3         3-0         2-0         1-0         0-0         1.000         4/13/86         4/7/01         Sar           Florida         2         0-2         0-0         0-1         0.00         3/11/93         Sot           Florida State         1         0-1         0-0         0-0         1-0         1.000         177         3/80/65         SM           Furman         3         3-0         1-0         1-0         1.00         1977         4/18/03         Sa           George Mason         7         7-0         3-0         1-0         1.00         1980         1/18/04         Sw	,									
Delaware         1         1-0         0-0         1-0         0-0         1.000         4/21/06         4/21/06         Ka           Denver         1         1-0         0-0         1-0         0-0         1.000         3/11/07         3/11/07         St.           Drexel         1         1-0         0-0         1-0         1-00         4/19/02         4/19/02         St.           Duke         26         9-17         6-4         2-8         1-5         3.46         1/3/71         2/16/06         Sar           East Carolina         3         3-0         2-0         1-0         1-00         0.00         3/13/98         3/11/04         Sor           Florida State         1         0-1         0-0         0-0         1-0         1.000         1/31/87         1/31/87         Sor           Fresno State         4         2-2         1-1         1-1         0-0         500         5/16/99         3/8/66         SM           George Mason         7         7-0         3-0         1-0         0-0         1980         1/8/04         Sw           Georgia State         1         1-0         0-0         1-0         0-0         <								· ·		
Denver       1       1-0       0-0       1-0       0-0       1.000       3/11/07       Str.         Drexel       1       1-0       0-0       0-0       1-0       1.000       4/19/02       4/19/02       St.         Duke       26       9-17       6-4       2-8       1-5       3-64       11/3/71       2/16/06       Sar         East Carolina       3       3-0       2-0       1-0       0-0       1.000       4/13/86       4/7/01       Sar         Florida       2       0-2       0-0       0-1       0-0       3/11/03       3/11/04       Sor         Florida State       1       0-1       0-0       0-0       1.000       3/11/93       3/11/93       Sor         Franklin ad Marshall       1       1-0       0-0       0-1       0.000       1976       1976       US         Fresno State       4       2-2       1-1       1-1       1-0       1.00       1976       1976       US         George Mason       7       7-0       3-0       1-0       1.00       1980       1/18/03       Sar         Georgia State       1       1-0       0-0       1-0       1.000										
Drexel         1         1-0         0-0         0-0         1-0         1.000         4/19/02         4/19/02         St.           Duke         26         9-17         6-4         2-8         1-5         346         11/3/71         2/16/06         Sar           East Carolina         3         3-0         2-0         1-0         0-0         3.00         4/13/86         4/7/01         Sar           ETSU         6         6-0         3.0         0-0         3.0         1.000         3/13/98         3/11/04         Sor           Florida State         1         0-1         0-0         0-0         1-0         1.000         1976         1976         US           Franklin and Marshall         1         0-0         0-0         1-0         1.00         1976         1976         US           Franklin and Marshall         1         0         0-0         1-0         1.000         1976         1976         US           George Mason         7         7-0         3-0         1-0         1.000         1980         1/18/03         Sar           Georgia Mason         1         1-0         0-0         1-0         1.000         1/18/03										
Duke         26         9-17         6-4         2-8         1-5         3.46         11/3/71         2/16/06         Sar Sar Sar Sar Sar Sar Sar Sar Sar Sar										
East Carolina       3 $3-0$ $2-0$ $1-0$ $0-0$ $1.000$ $4/13/86$ $4/7/01$ Satter										
ETSU       6       6-0       3-0       0-0       3-0       1.000       1980       1/27/07       Set         Florida       2       0-2       0-0       0-1       0-1       0.00       3/13/98       3/11/04       Sot         Fla. International       1       0-0       0-0       0-1       0.00       1/31/87       1/31/87       Sot         Franklin and Marshall       1       0-0       0-0       1-0       1.000       1976       US         Fresno State       4       2-2       1-1       1-1       0-0       500       5/16/99       3/8/06       SM         George Mason       7       7-0       3-0       1-0       1-0       1.000       1980       3/9/89       Sot         George Mason       7       7-0       3-0       1-0       2-0       1.000       1980       1/18/04       Sw         Georgia       10       2-8       0-0       1-6       1-2       200       3/5/86       5/18/07       Ter         Georgia Tech       4       4-0       0-0       2-0       1.000       1982       1982       196         Georgia Tech       4       4-0       1-0       0-0										
Florida       2       0-2       0-0       0-1       0-1       0.00       3/13/98       3/11/04       Sor         Fla. International       1       1-0       0-0       0-0       1-0       1.000       3/11/93       3/11/93       Sor         Florida State       1       0-1       0-0       0-0       1-0       1.000       1731/87       1/31/87       Sor         Frasho State       4       2-2       1-1       1-1       0-0       5/16/99       3/8/06       SM         Furman       3       3-0       1-0       1-0       1.00       1977       4/18/03       State         George Mason       7       7-0       3-0       1-0       2-0       1.000       1980       1/18/04       Sw         Georgia Mason       1       1-0       0-0       1-0       0-0       1.000       1/18/04       Sw       Sy         Georgia State       1       1-0       0-0       1-0       1.00       1/21/07       Ter         Georgia Tech       4       4-0       0-0       1.00       1/802       1/14/02       Ter         Georgia Tech       4       4-0       1-0       0-0       1.000 <td< td=""><td></td><td></td><td></td><td></td><td></td><td></td><td></td><td>· ·</td><td></td><td></td></td<>								· ·		
Fla. International       1       1-0       0-0       0-0       1-0       1.000       3/11/93       3/11/93       Sou         Florida State       1       0-1       0-0       0-0       1-0       1.000       1/31/87       1/31/87       Sou         Franklin and Marshall       1       1-0       0-0       0-0       1-0       1.000       1976       1976       US         Furman       3       3-0       1-0       1-0       1-0       0-0       1980       3/9/89       Sou         George Mason       7       7-0       3-0       1-0       1-0       0-0       1980       1/18/04       Sw         George Mason       7       7-0       3-0       1-0       0-0       1980       1/18/04       Sw         Georgia       10       2-8       0-0       1-6       1-2       200       3/5/86       5/18/07       Ter         Georgia Tech       4       4-0       0-0       2-0       1000       1982       1982       TiC         Hampton       2       2-0       1-0       1-0       0-0       1.000       1981       1981       TuL         Illinois       4       4-0 <td< td=""><td></td><td></td><td></td><td></td><td></td><td></td><td></td><td></td><td></td><td></td></td<>										
Florida State10-10-00-00-1.000 $1/31/87$ $1/31/87$ SorFranklin and Marshall11-00-00-01-01.00019761976USFresno State42-21-11-10-0500 $5/16/99$ $3/8/06$ SMFurman33-01-01-01-01.0001980 $3/9/89$ SorGeorge Mason7 $7-0$ 3-01-02-01.0001980 $3/18/04$ SwGeorge Washington 1111-08-01-02-01.0001980 $1/18/04$ SwGeorgia102-80-01-61-22.00 $3/5/86$ $5/18/07$ TerGeorgia102-80-01-61-22.00 $3/5/86$ $5/18/07$ TerGeorgia Tech44-00-02-02-01.000 $1982$ $1982$ TerGuilford11-01-00-00-01.000 $1982$ $1982$ TotHarvard2519-66-04-19-5 $7.60$ $10/16/82$ $3/20/07$ $707$ High Point11-00-00-01.000 $2/27/87$ $2/9/07$ $707$ Illinois44-01-01-00-0 $2/27/87$ $2/9/07$ $707$ James Madison3433-118-15-010-00 $2/27/87$ $2/23/95$ $707$ Illinois4 <td></td>										
Franklin and Marshall 1       1-0       0-0       0-0       1-0       1.00       1976       1976       US         Fresno State       4       2-2       1-1       1-1       0-0       500       5/16/99       3/8/06       SM         Furman       3       3-0       1-0       1-0       1-00       1980       3/9/89       Son         George Mason       7       7-0       3-0       1-0       2-0       1.000       1980       1/18/04       Sw         George Mashington       1       11-0       0-0       1-0       0-0       1.000       9/11/82       9/11/82       Syr         Georgia State       1       1-0       0-0       1-0       1.000       4/21/07       4/21/07       Ter         Georgia Tech       4       4-0       0-0       2-0       1.000       1982       1982       TC         Hampton       2       2-0       1-0       1-0       0-0       1.000       1981       1981       Tui         Illinois       4       4-0       1-0       0-0       1.000       2/27/87       2/9/07       Va         Illinois State       1       1-0       1-0       0-0       0-0										
Fresno State         4         2-2         1-1         1-1         0-0         500         5/16/99         3/8/06         SM           Furman         3         3-0         1-0         1-0         1-0         1000         1980         3/9/89         So           George Mason         7         7-0         3-0         1-0         2-0         1.000         1980         1/18/04         Sw           George Washington         1         1-0         0-0         1-0         0-0         1.900         9/11/82         9/11/82         Syr           Georgia         10         2-8         0-0         1-6         1-2         2.00         3/5/86         5/18/07         Ter           Georgia Tech         4         4-0         0-0         2-0         1.000         1987         2/10/07         Ter           Guilford         1         1-0         1-0         0-0         1.000         1982         1982         TC           Hampton         2         2-0         1-0         1-0         0-0         1.00         1/18/172         2/14/02         Ter           Hampton         2         2-0         1-0         1.00         1/18/18         1/10										
Furman         3         3-0         1-0         1-0         1-0         1.000         1980         3/9/89         Sou           George Mason         7         7-0         3-0         1-0         3-0         1.000         1977         4/18/03         Sta           George Washington 11         11-0         8-0         1-0         2-0         1.000         9/11/82         9/11/82         Syr           Georgia         10         2-8         0-0         1-6         1-2         2.00         3/5/86         5/18/07         Ter           Georgia Tech         4         4-0         0-0         1-0         1-00         1.000         4/21/07         4/21/07         Ter           Guilford         1         1-0         1-0         0-0         0-0         1.000         1982         1982         TC           Harvard         25         19-6         6-0         4-1         9-5         7.60         10/16/82         3/2/07         Va           Illinois         4         4-0         1-0         0-0         1.000         2/27/87         2/9/07         Va           Illinois State         1         1-0         1-0         0-0         1.000										SM
George Mason       7       7-0       3-0       1-0       3-0       1.000       1977       4/18/03       Sta         George Washington 11       11-0       8-0       1-0       2-0       1.000       1980       1/18/04       Sw         George Washington 11       11-0       0-0       1-0       0-0       1.000       9/11/82       9/11/82       Syr         Georgia       10       2-8       0-0       1-6       1-2       2.00       3/5/86       5/18/07       Ter         Georgia Tech       4       4-0       0-0       2-0       1-00       1987       2/10/07       Ter         Guilford       1       1-0       0-0       0-0       1.000       1982       1982       TC         Harvard       25       19-6       6-0       4-1       9-5       760       10/16/82       3/20/7       Va         Illinois       4       4-0       1-0       1-0       0-0       1.000       2/27/87       2/9/07       Va         Illinois       4       4-0       1-0       1-0       0.00       3/16/86       3/16/86       Vin         Indiana       3       0-3       0-0       1-1       0.	Furman	3	3-0	1-0	1-0	1-0	1.000	1980	3/9/89	Sou
Georgetown11-00-01-00-01.000 $9/11/82$ $9/11/82$ SyrGeorgia102-80-01-61-22.00 $3/5/86$ $5/18/07$ TerGeorgia State11-00-00-01-01.000 $4/21/07$ $4/21/07$ TerGeorgia Tech44-00-02-02-01.000 $1987$ $2/10/07$ TerGuilford11-01-00-01.000 $4/18/72$ $2/14/02$ TerHampton22-01-01-00-0 $1.000$ $4/18/72$ $2/14/02$ TerHarvard2519-66-04-19-5.760 $10/16/82$ $3/207$ ToHigh Point11-00-01-00.00 $2/27/87$ $2/9/07$ ToHinois44-01-01-0 $2.0$ $1.000$ $2/27/87$ $2/9/07$ YaIllinois44-01-01-0 $0.00$ $3/16/86$ $3/16/86$ VirIndiana30-30-00-1 $1.000$ $2/15/91$ $2/23/95$ VirIowa54-13-00-0 $1.000$ $3/20/98$ $3/22/03$ VirKalamazoo11-01-00-0 $0.01$ $1.002/71$ $2/5/06$ VirKansas64-23-01-1 $0.1$ $0.00$ $4/14/72$ $1975$ WitLongwood55-02-02-	George Mason	7	7-0	3-0	1-0	3-0	1.000	1977	4/18/03	Sta
Georgetown       1       1-0       0-0       1-0       0-0       1.000       9/11/82       9/11/82       Syr         Georgia       10       2-8       0-0       1-6       1-2       2.00       3/5/86       5/18/07       Ter         Georgia State       1       1-0       0-0       0-0       1-0       1.000       4/21/07       4/21/07       4/21/07       Ter         Georgia Tech       4       4-0       0-0       2-0       1.000       1987       2/10/07       Ter         Georgia Tech       4       4-0       0-0       2-0       1.000       1982       1982       TC         Hampton       2       2-0       1-0       1-0       0-0       1.000       4/18/72       2/14/02       Ter         Harvard       25       19-6       6-0       4-1       9-5       760       10/16/82       3/2/07       Var         High Point       1       1-0       0-0       1-0       0.00       2/17/87       2/9/07       Var         Illinois       4       4-0       1-0       1-0       0.00       2/15/91       2/23/95       Vir         Iowa       5       4-1       3-0	George Washington	11	11-0	8-0	1-0	2-0	1.000	1980	1/18/04	Sw
Georgia State       1       1-0       0-0       0-0       1-0       1.00       4/21/07       4/21/07       4/21/07       Ter         Georgia Tech       4       4-0       0-0       2-0       2-0       1.000       1/21/07       4/21/07       Ter         Guilford       1       1-0       1-0       0-0       0-0       1.000       1/82       1/82       TC         Guilford       1       1-0       1-0       0-0       1.000       4/18/72       2/14/02       Ter         Harvard       25       19-6       6-0       4-1       9-5       .760       10/16/82       3/2/07       To         High Point       1       1-0       0-0       1-0       0-0       1.000       2/27/87       2/9/07       Var         Illinois       4       4-0       1-0       1-0       0-0       0-1       1.000       2/15/91       2/23/95       VC         Iowa       5       4-1       3-0       0-0       1-1       800       3/20/98       3/22/03       Vir         Kalamazoo       1       1-0       1-0       0-0       971       10/28/71       2/5/06       Vir         Kalamazoo	0 0		1-0	0-0	1-0	0-0	1.000	9/11/82	9/11/82	Syr
Georgia State11-00-00-01-01.00 $4/21/07$ $4/21/07$ TerGeorgia Tech44-00-02-02-01.0001987 $2/10/07$ TerGuilford11-01-00-00-01.00019821982TCHampton22-01-01-00-01.000 $4/18/72$ $2/14/02$ TerHarvard2519-66-04-19-5.760 $10/16/82$ $3/2/07$ ToHigh Point11-00-01-00-01.0001981181TalIllinois44-01-01-02-01.000 $2/27/87$ $2/9/07$ VarIllinois44-01-01-00-01.000 $2/15/91$ $2/23/95$ VarIllinois44-01-01-00-01.000 $2/15/91$ $2/23/95$ VarIllinois54-13-00-01.000 $3/16/86$ $3/16/86$ VinIndiana30-30-00-11.00 $2/15/91$ $2/23/95$ VarJames Madison3433-118-15-010-0 $971$ $10/28/71$ $2/5/06$ Kalamazoo11-01-00-01.000 $1979$ $2/8/03$ WeLongwood55-02-02-01.000 $4/14/72$ $1975$ WiLSU21-11-00-00-0	0	10	2-8	0-0	1-6	1-2	.200	3/5/86	5/18/07	Ter
Guilford       1       1-0       1-0       0-0       0-0       1.000       1982       1982       TC         Hampton       2       2-0       1-0       1-0       0-0       1.000       4/18/72       2/14/02       Ter         Harvard       25       19-6       6-0       4-1       9-5       .760       10/16/82       3/2/07       To         High Point       1       1-0       0-0       1-0       0-0       1.000       2/27/87       2/9/07       Vait         Illinois       4       4-0       1-0       1-0       0-0       1.000       2/27/87       2/9/07       Vait         Illinois       4       4-0       1-0       1-0       0-0       0-0       1.000       2/27/87       2/9/07       Vait         Illinois       4       4-0       1-0       1-0       0-0       0-1       1.000       2/15/91       2/23/95       VC         Iowa       5       4-1       3-0       0-0       1-1       800       3/20/98       3/22/03       Vir         Kalamazoo       1       1-0       1-0       0-0       971       10/28/71       2/5/06       Vir         Kalamazoo <td>Georgia State</td> <td>1</td> <td>1-0</td> <td>0-0</td> <td>0-0</td> <td>1-0</td> <td>1.000</td> <td>4/21/07</td> <td>4/21/07</td> <td>Ter</td>	Georgia State	1	1-0	0-0	0-0	1-0	1.000	4/21/07	4/21/07	Ter
Hampton22-01-01-00-01.000 $4/18/72$ $2/14/02$ TermHarvard2519-66-04-19-5.76010/16/82 $3/207$ ToHigh Point11-00-01-01-02-01.000 $2/27/87$ $2/9/07$ VarIllinois44-01-01-02-01.000 $2/27/87$ $2/9/07$ VarIllinois44-01-01-00-00-01.000 $3/16/86$ $3/16/86$ VirIndiana30-30-00-10-1.000 $2/27/87$ $2/9/07$ VarIllinois State11-01-00-00-01.000 $3/16/86$ $3/16/86$ VirIndiana30-30-00-10-1.000 $2/15/91$ $2/23/95$ VCIowa54-13-00-01-1 $800$ $3/20/98$ $3/22/03$ VirJames Madison3433-118-15-010-0 $971$ $10/28/71$ $2/5/06$ VirKalamazoo11-01-00-00-01.000 $1/72/94$ $1/31/99$ WeKentucky53-20-00-1 $3-1$ $600$ 1979 $2/8/03$ WeLogola11-01-00-00-01.000 $4/14/72$ 1975VirLSU21-11-00-00-01.000 $2/12/00$ Vir <tr< td=""><td>Georgia Tech</td><td>4</td><td>4-0</td><td>0-0</td><td>2-0</td><td>2-0</td><td>1.000</td><td>1987</td><td></td><td>Tex</td></tr<>	Georgia Tech	4	4-0	0-0	2-0	2-0	1.000	1987		Tex
Harvard         25         19-6         6-0         4-1         9-5         .760         10/16/82         3/2/07         Tor           High Point         1         1-0         0-0         1-0         0-0         1.000         1981         1981         Tul           Illinois         4         4-0         1-0         1-0         2-0         1.000         2/27/87         2/9/07         Var           Illinois State         1         1-0         1-0         0-0         0-0         1.000         3/16/86         3/16/86         Vir           Indiana         3         0-3         0-0         0-1         0-1         .000         2/15/91         2/23/95         VC           Iowa         5         4-1         3-0         0-0         1-1         .800         3/20/98         3/22/03         Vir           James Madison         34         33-1         18-1         5-0         10-0         .971         10/28/71         2/5/06         Vir           Kansas         6         4-2         3-0         1-1         0-1         .667         2/12/94         1/31/99         We           Kentucky         5         3-2         0-0         0-1	Guilford	1	1-0	1-0	0-0	0-0	1.000	1982		TC
High Point       1       1-0       0-0       1-0       0-0       1.000       1981       1981       Tul         Illinois       4       4-0       1-0       1-0       2-0       1.000       2/27/87       2/9/07       Var         Illinois State       1       1-0       1-0       0-0       0-0       1.000       3/16/86       3/16/86       Vin         Indiana       3       0-3       0-0       0-1       0-1       0.00       2/15/91       2/23/95       VC         Iowa       5       4-1       3-0       0-0       1-1       800       3/20/98       3/22/03       Vin         James Madison       34       33-1       18-1       5-0       10-0       971       10/28/71       2/5/06       Vin         Kalamazoo       1       1-0       1-0       0-0       0-0       1.000       1979       1979       Wa         Kansas       6       4-2       3-0       1-1       0-1       .667       2/12/94       1/31/99       We         Kentucky       5       3-2       0-0       0-1       3-0       100       4/14/72       1975       Wi         Longwood       5	Hampton	2	2-0	1-0	1-0	0-0	1.000	4/18/72	2/14/02	Tes
Illinois44-01-01-02-01.000 $2/27/87$ $2/9/07$ VarIllinois State11-01-00-00-01.000 $3/16/86$ $3/16/86$ VirIndiana30-30-00-10-10.00 $2/15/91$ $2/23/95$ VCIowa54-13-00-01-1 $800$ $3/20/98$ $3/22/03$ VirJames Madison3433-118-15-010-0 $971$ $10/28/71$ $2/5/06$ VirKalamazoo11-01-00-00-01.00019791979WaKansas64-23-01-10-1 $.667$ $2/12/94$ $1/31/99$ WeKentucky53-20-00-1 $3.1$ $.600$ 1979 $2/8/03$ WeLongwood55-02-02-01-0 $1.000$ $4/14/72$ 1975WiLoyla11-01-00-00-0 $1.000$ $5/12/00$ YaLoyla Marymount11-01-00-0 $1.000$ $2/14/04$ YaMarshall66-05-01-0 $1.000$ $1/23/99$ $2/16/07$ Mary Washington33-01-0 $0-0$ $1.000$ $5/15/99$ $5/15/99$ Michigan32-12-0 $0-0$ $1.000$ $5/15/99$ $5/15/99$ Michigan32-12-0 $0-0$ $1.000$ $5/15/99$	Harvard	25	19-6	6-0	4-1	9-5	.760	10/16/82	3/2/07	Tov
Illinois State       1       1-0       1-0       0-0       0-0       1.000       3/16/86       3/16/86       Vir         Indiana       3       0-3       0-0       0-1       0-1       0.00       2/15/91       2/23/95       VC         Iowa       5       4-1       3-0       0-0       1-1       800       3/20/98       3/22/03       Vir         James Madison       34       33-1       18-1       5-0       10-0       971       10/28/71       2/5/06       Vir         Kalamazoo       1       1-0       1-0       0-0       0-0       1.000       1979       1979       Wa         Kansas       6       4-2       3-0       1-1       0-1       .667       2/12/94       1/31/99       We         Kentucky       5       3-2       0-0       0-1       3-1       .600       1979       2/8/03       We         Longwood       5       5-0       2-0       2-0       1-0       1.000       4/14/72       1975       Wi         Loyala       1       1-0       1-0       0-0       0-0       1.000       2/14/04       Marshal       6       6-0       5-0       1.000       <	High Point	1	1-0	0-0	1-0	0-0	1.000	1981	1981	Tul
$ \begin{array}{c ccccccccccccccccccccccccccccccccccc$	Illinois	4	4-0	1-0	1-0	2-0	1.000	2/27/87	2/9/07	Var
Iowa         5         4-1         3-0         0-0         1-1         .800         3/20/98         3/22/03         Vir           James Madison         34         33-1         18-1         5-0         10-0         .971         10/28/71         2/5/06         Vir           Kalamazoo         1         1-0         1-0         0-0         0-0         1000         1979         1979         Wa           Kansas         6         4-2         3-0         1-1         0-1         .667         2/12/94         1/31/99         We           Kentucky         5         3-2         0-0         0-1         3-1         .600         1979         2/8/03         We           Longwood         5         5-0         2-0         2-0         1-0         1.000         4/14/72         1975         Wi           LSU         2         1-1         1-0         0-1         0-0         500         1981         3/26/97         Wi           Loyola         1         1-0         1-0         0-0         0-0         1.000         2/14/04         2/14/04           Marshall         6         6-0         5-0         1-0         0-0         1.000	Illinois State	1	1-0	1-0	0-0	0-0			3/16/86	Vir
$ \begin{array}{cccccccccccccccccccccccccccccccccccc$	Indiana	3	0-3	0-0	0-1	0-1	.000	2/15/91	2/23/95	VC
Kalamazoo       1       1-0       1-0       0-0       0-0       1.000       1979       1979       Wa         Kansas       6       4-2       3-0       1-1       0-1       .667       2/12/94       1/31/99       Wa         Kentucky       5       3-2       0-0       0-1       3-1       .600       1979       2/8/03       We         Longwood       5       5-0       2-0       2-0       1-0       1.000       4/14/72       1975       Wi         LSU       2       1-1       1-0       0-1       0-0       500       1981       3/26/97       Wi         Loyola       1       1-0       1-0       0-0       0-0       1.000       2/14/04       2/14/04         Marshall       6       6-0       5-0       1-0       0-0       1.000       2/29/71       1976         Mary Baldwin       6       3-3       0-1       0-2       3-0       500       9/29/71       1976         Mary Baldwin       6       3-3       12-0       5-2       6-1       .885       4/30/74       2/14/07         UMBC       1       1-0       1-0       0-0       0-0       1.000				3-0		1-1	.800	3/20/98	3/22/03	
Kansas       6       4-2       3-0       1-1       0-1       .667       2/12/94       1/31/99       Wee         Kentucky       5       3-2       0-0       0-1       3-1       .600       1979       2/8/03       Wee         Longwood       5       5-0       2-0       2-0       1-0       1.000       4/14/72       1975       Wie         LSU       2       1-1       1-0       0-1       0-0       500       1981       3/26/97       Wie         Loyola       1       1-0       0-0       0-0       1.000       5/12/00       5/12/00       Yal         Loyola Marymount       1       1-0       1-0       0-0       0-0       1.000       2/14/04       2/14/04         Marshall       6       6-0       5-0       1-0       0-0       1.000       1/23/99       2/16/07       200         Mary Baldwin       6       3-3       0-1       0-2       3-0       1.000       4/11/73       1976         Mary Washington       3       3-0       1-0       0-0       1.000       4/11/73       1976         Mary Washington       3       2-1       2-0       0-0       1.000	5			18-1	5-0					Vir
Kentucky         5         3-2         0-0         0-1         3-1         600         1979         2/8/03         We           Longwood         5         5-0         2-0         2-0         1-0         1.000         4/14/72         1975         Wi           LSU         2         1-1         1-0         0-1         0-0         500         1981         3/26/97         Wi           Loyola         1         1-0         1-0         0-0         0-0         1.000         5/12/00         5/12/00         Yal           Loyola Marymount         1         1-0         1-0         0-0         0-0         1.000         2/14/04         2/14/04         Yal           Marshall         6         6-0         5-0         1-0         0-0         1.000         1/23/99         2/16/07         200           Mary Baldwin         6         3-3         0-1         0-2         3-0         5.00         9/29/71         1978           Mary Washington         3         3-0         1-0         0-0         2-0         1.000         4/11/73         1976           Mary Washington         3         2-1         2-0         0-0         1.000         5/1	Kalamazoo			1-0	0-0	0-0		1979	1979	Wa
Longwood       5       5-0       2-0       2-0       1-0       1.00       4/14/72       1975       Wi         LSU       2       1-1       1-0       0-1       0-0       500       1981       3/26/97       Wi         Loyola       1       1-0       1-0       0-0       0-0       1.000       5/12/00       5/12/00       Yal         Loyola Marymount       1       1-0       1-0       0-0       0-0       1.000       2/14/04       2/14/04       Yal         Marshall       6       6-0       5-0       1-0       0-0       1.000       1/23/99       2/16/07       200         Mary Baldwin       6       3-3       0-1       0-2       3-0       5.00       9/29/71       1978         Mary Washington       3       3-0       1-0       0-0       2-0       1.000       4/11/73       1976         Maryland       26       23-3       12-0       5-2       6-1       .885       4/30/74       2/14/07         UMBC       1       1-0       1-0       0-0       0-1       1.667       4/2/94       4/6/97         Michigan       3       2-1       2-0       0-0       1.67<										We
LSU       2       1-1       1-0       0-1       0-0       500       1981       3/26/97       Wit         Loyola       1       1-0       1-0       0-0       0-0       1.000       5/12/00       5/12/00       Yal         Loyola Marymount       1       1-0       1-0       0-0       0-0       1.000       2/14/04       2/14/04       Yal         Marshall       6       6-0       5-0       1-0       0-0       1.000       1/23/99       2/16/07       200         Mary Baldwin       6       3-3       0-1       0-2       3-0       5.00       9/29/71       1978         Mary Washington       3       3-0       1-0       0-0       2-0       1.000       4/11/73       1976         Mary Washington       3       2-1       2-0       5-2       6-1       .885       4/30/74       2/14/07         UMBC       1       1-0       1-0       0-0       0-1       .667       4/2/94       4/6/97         Michigan       3       2-1       2-0       0-0       1-1       6-3       .600       1990       3/9/04         Minnesota       1       0-0       0-0       1-0	Kentucky									We
Loyola       1       1-0       1-0       0-0       0-0       1.000       5/12/00       5/12/00       Yal         Loyola Marymount       1       1-0       1-0       0-0       0-0       1.000       2/14/04       2/14/04         Marshall       6       6-0       5-0       1-0       0-0       1.000       1/23/99       2/16/07       200         Mary Baldwin       6       3-3       0-1       0-2       3-0       5.00       9/29/71       1978         Mary Washington       3       3-0       1-0       0-0       2-0       1.000       4/11/73       1976         Maryland       26       23-3       12-0       5-2       6-1       .885       4/30/74       2/14/07         UMBC       1       1-0       1-0       0-0       0-0       1.000       5/15/99       5/15/99         Michigan       3       2-1       2-0       0-0       0-1       .667       4/2/94       4/6/97         Michigan State       First Weeting         Miami (FL)       10       6-4       5-0       0-1       1-3       .600       1990       3/9/04         Minnesota       1       1-0	0									Wi
Loyola Marymount 1       1-0       1-0       0-0       0-0       1.000       2/14/04       2/14/04         Marshall       6       6-0       5-0       1-0       0-0       1.000       1/23/99       2/16/07         Mary Baldwin       6       3-3       0-1       0-2       3-0       5.00       9/29/71       1978         Mary Washington       3       3-0       1-0       0-0       2-0       1.000       4/11/73       1976         Maryland       26       23-3       12-0       5-2       6-1       .885       4/30/74       2/14/07         UMBC       1       1-0       1-0       0-0       0-0       1.000       5/15/99       5/15/99         Michigan       3       2-1       2-0       0-0       0-1       .667       4/2/94       4/6/97         Michigan State       First Weeting         Miami (FL)       10       6-4       5-0       0-1       1-3       .600       1990       3/9/04         Minnesota       1       1-0       0-0       0-0       1.00       2/22/03       2/22/03										Wi
Marshall         6         6-0         5-0         1-0         0-0         1.000         1/23/99         2/16/07         200           Mary Baldwin         6         3-3         0-1         0-2         3-0         5.00         9/29/71         1978           Mary Washington         3         3-0         1-0         0-0         2-0         1.000         4/11/73         1976           Mary Washington         26         23-3         12-0         5-2         6-1         .885         4/30/74         2/14/07           UMBC         1         1-0         1-0         0-0         0-0         1.000         5/15/99         5/15/99           Michigan         3         2-1         2-0         0-0         0-1         .667         4/2/94         4/6/97           Michigan State         First Weeting           Miami (FL)         10         6-4         5-0         0-1         1-3         .600         1990         3/9/04           Minnesota         1         1-0         0-0         0-0         1-0         1.000         2/22/03         2/22/03										Yal
Mary Baldwin         6         3-3         0-1         0-2         3-0         500         9/29/71         1978           Mary Washington         3         3-0         1-0         0-0         2-0         1.000         4/11/73         1976           Mary Washington         26         23-3         12-0         5-2         6-1         .885         4/30/74         2/14/07           UMBC         1         1-0         1-0         0-0         0-0         1.000         5/15/99         5/15/99           Michigan         3         2-1         2-0         0-0         0-1         .667         4/2/94         4/6/97           Michigan State         First Weeting           Miami (FL)         10         6-4         5-0         0-1         1-3         .600         1990         3/9/04           Minnesota         1         1-0         0-0         0-0         1.00         2/22/03         2/22/03										
Mary Washington         3         3-0         1-0         0-0         2-0         1.000         4/11/73         1976           Maryland         26         23-3         12-0         5-2         6-1         .885         4/30/74         2/14/07           UMBC         1         1-0         1-0         0-0         0-0         1.000         5/15/99         5/15/99           Michigan         3         2-1         2-0         0-0         0-1         .667         4/2/94         4/6/97           Michigan State         First Weeting           Miami (FL)         10         6-4         5-0         0-1         1-3         .600         1990         3/9/04           Minnesota         1         1-0         0-0         0-0         1-0         1.000         2/22/03         2/22/03										200
Maryland         26         23-3         12-0         5-2         6-1         .885         4/30/74         2/14/07           UMBC         1         1-0         1-0         0-0         0-0         1.000         5/15/99         5/15/99           Michigan         3         2-1         2-0         0-0         0-1         .667         4/2/94         4/6/97           Michigan State         First Meeting           Miami (FL)         10         6-4         5-0         0-1         1-3         .600         1990         3/9/04           Minnesota         1         1-0         0-0         0-0         1-0         1.000         2/22/03         2/22/03										
UMBC         1         1-0         1-0         0-0         0-0         1.000         5/15/99         5/15/99           Michigan         3         2-1         2-0         0-0         0-1         .667         4/2/94         4/6/97           Michigan State         First Meeting           Miami (FL)         10         6-4         5-0         0-1         1-3         .600         1990         3/9/04           Minnesota         1         1-0         0-0         0-0         1-0         1.000         2/22/03         2/22/03										
Michigan         3         2-1         2-0         0-0         0-1         .667         4/2/94         4/6/97           Michigan State         First Meeting         3         3/200         3/200         3/200         3/200           Miami (FL)         10         6-4         5-0         0-1         1-3         .600         1990         3/9/04           Minnesota         1         1-0         0-0         0-0         1-0         1.000         2/22/03         2/22/03										
Michigan State         First Meeting           Miami (FL)         10         6-4         5-0         0-1         1-3         .600         1990         3/9/04           Minnesota         1         1-0         0-0         0-0         1-0         1.000         2/22/03         2/22/03										
Miami (FL)         10         6-4         5-0         0-1         1-3         .600         1990         3/9/04           Minnesota         1         1-0         0-0         0-0         1-0         1.000         2/22/03         2/22/03	~	3	2-1					4/2/94	4/6/97	
Minnesota 1 1-0 0-0 0-0 1-0 1.000 2/22/03 2/22/03	U	4.0					0	4000	0 10 10 1	
	( )									
Mississippi 12 5-7 2-3 2-3 1-1 .417 2/29/92 1/24/03 1										
	Mississippi	12	5-7	2-3	2-3	1-1	.417	2/29/92	1/24/03	1

				•		<b>n</b> .	Meet	-	
pponent		<b>Overal</b>		<b>A</b>		<b>Pct.</b>	1st	Last	
ount St. Mary's	1	1-0	0-0	0-0		1.000	1976	1976	
NLV	3	2-1	0-0	2-1	0-0	.667	3/14/98	3/12/05	
orfolk Academy	2	2-0	2-0	0-0		1.000	4/26/72	4/4/75	
orth Carolina	20	7-13	3-5	3-7	1-1	.350	11/2/71	3/3/04	
IC Greensboro	2	2-0	1-0	1-0	0-0	1.000	9/12/80	1981	
NC Wilmington	6	6-0	3-0	1-0	2-0	1.000	1/23/00	4/23/05	
C. State orthwestern	13 5	10-3 <b>2-3</b>	5-1 1-2	3-1 <b>1-1</b>	2-1	.769 <b>.400</b>	1979 1/26/02	5/12/06 <b>4/6/07</b>	
otre Dame	ر 14	<b>2-3</b> 6-8	3-2	1-1 2-4	1-2	.429	2/16/91	4/9/05	
nio State	3	2-1	1-1	1-0	0-0	.667	2/10/91 2/29/04	2/18/07	
dahoma	1	0-1	0-1	0-0	0-0	.0007	3/17/04	3/17/04	
lahoma State	1	0-1	0-0	0-0	0-1	.000	2/1/91	2/1/91	
d Dominion	43	40-3		12-0		.930	10/22/73	4/4/07	
ford-Cambridge		1-0	1-0	0-0		1.000	1981	1981	
ace	4	4-0	1-0	1-0		1.000	1978	1981	
nnsylvania	4	4-0	3-0	0-0		1.000	1/20/02	3/24/07	
nn State	15	10-5	5-0	2-2	3-3	.750	5/5/73	3/30/02	
pperdine	3	2-1	0-0	1-1	1-0	.667	3/9/97	3/9/02	
inceton	12	6-6	2-3	4-3	0-0	.500	1982	4/1/94	
rdue	2	2-0	0-0	1-0	1-0	1.000	1990	2/11/07	
ndolph-Macon	2	2-0	0-0	1-0	1-0	1.000	4/17/74	1976	
ce	3	3-0	2-0	0-0	1-0	1.000	2/22/92	4/7/06	
chmond	38	37-1	20-0	11-0	6-1	.974	1979	5/11/07	
tgers	2	2-0	0-0	1-0	1-0	1.000	1982	4/23/83	
Catherine's	1	1-0	0-0	0-0	1-0	1.000	1977	1977	
Mary's (Calif.)	1	1-0	0-0	1-0		1.000	3/9/00	3/9/00	
n Diego	4	3-1	0-0	3-1	0-0	.750	3/5/95	3/7/99	
n Diego State	4	3-1	0-0	3-0	0-1	.750	5/10/89	3/8/96	
on Hall	1 4	1-0 2-2	0-0 1-2	0-0 1-0	1-0 0-0	1.000 .500	5/3/96 4/9/01	5/3/96	
uth Alabama uth Carolina	4	3-3	0-0	0-1	3-2	.500	1985	3/15/04 2/18/00	
uth Florida	2	2-0	1-0	1-0	0-0	1.000	3/7/04	4/1/05	
C	5	3-2	0-0	0-1	3-1	.600	3/1/90	3/8/01	
ſŬ	2	1-1	0-0	0-0	1-1	.500	2/5/91	2/1/92	
uthwest Louisian	a 1	0-1	0-0	0-0	0-1	.000	2/26/94	2/26/94	
inford	5	0-5	0-0	0-3	0-2	.000	5/16/97	3/9/06	
eet Briar	3	3-0	1-0	0-0	2-0	1.000	4/30/75	1976	
acuse	13	11-2	6-0	2-1	3-1	.846	3/29/86	1/22/00	
mple	3	3-0	3-0	0-0	0-0	1.000	2/3/02	2/14/04	
nnessee	10	5-5	2-1	0-2	3-2	.500	10/25/52	2/6/04	
kas	12	2-10	1-4	1-4		.167	5/14/92	3/13/06	
CU	2	1-1	1-0	0-1	0-0	.000	4/17/05	3/17/06	
xas A&M	1	1-0	0-0	1-0		1.000	4/12/03	4/12/03	
wson	3	3-0	1-0	0-0		1.000	4/23/04	4/20/07	
lane	1 7	1-0 2-5	0-0	1-0	1-5	1.000	3/6/05	3/6/05	
nderbilt r <b>ginia</b>	34		1-0 9-5	0-0 <b>2-3</b>	7-7	.286 <b>.559</b>	2/1/87 <b>4/17/72</b>	3/18/00 1/28/07	
CU	36		9-5 16-1			.889	5/10/72	4/22/07	
ginia State	1	1-0	0-0	0-0		1.000	1976	1976	
ginia Tech	15	13-2	7-1	3-1	3-0	.867	1979	4/3/05	
ake Forest	28	12-16	7-6	5-6		.429	1977	5/12/07	
est Virginia	3	3-0	3-0	0-0		1.000	10/5/91	1/28/06	
estwood Club	2	0-2	0-1	0-1	0-0	.000	9/28/72	9/26/73	
sconsin	5	3-2	0-0	2-2	1-0	.600	3/3/90	5/13/05	
nthrop	1	1-0	1-0	0-0	0-0	1.000	4/7/07	4/7/07	
le	10	6-4	2-0	1-2	3-2	.667	1977	10/2/93	

2008 opponents in BOLD. Includes all matches since 1977.





The Tribe advanced to the NCAA Round of 16 in 2007 after winning a pair of regional matches in Williamsburg as the No. 15 seed.

William and Mary's rise to national prominence is due, at least in part, to the team's success at the NCAA Championships. In 12 of the last 13 seasons and 16 overall, the Tribe has competed in the NCAA Championships as a team, while also sending numerous individuals to the NCAA Championships in singles and doubles. Although the College had previously placed athletes in the NCAA Tournament as individuals or doubles teams, William and Mary first reached the NCAAs as a team in 1989. In the spring of 1992 the Tribe achieved its first victory at the NCAA Tournament, defeating 15th-ranked Miami in the first round.

Last season, the Tribe returned to the Round of 16 in the NCAA Tournament for the first time since the 2003 season. The College garnered the No. 15 seed in the tournament and hosted the NCAA Regional, while rolling past Richmond and Wake Forest.

In the spring of 1997 the Tribe earned its first victory in the round of 16. The Green and Gold posted a 5-0 victory over fifth-ranked Georgia to earn a trip to the quarterfinals for the first time in school history. In 1998, the Tribe again advanced to the quarterfinals earning a 5-3 victory over sixth-ranked California in the round of 16.

Although William and Mary can boast of team accomplishments at the NCAA Championships, numerous individuals and doubles teams have also had success at the NCAAs. Last season, Megan Moulton-Levy and Katarina Zoricic advanced to the championship round of the NCAA Doubles Tournament, the deepest a W&M doubles team or singles player has ever advanced at the event. The pair finished the year ranked No. 2 nationally and earned ITA All-America honors.

In 2006, Moulton-Levy left her mark on the NCAA Singles Championship, becoming the first W&M player to advance to the semifinals of the 64-player tournament. She earned All-America honors for the second time

in her career, defeating a pair of top-10 foes on the way to the semifinals. Moulton-Levy garnered the No. 8 in the NCAA Singles Championship and earned All-America accolades in singles for the second straight season.

The first individual to represent the Tribe was Namratha Appa-Roa, who qualified in the singles draw in 1986. During the past 19 years, W&M has placed a member of the team in the singles draw of the NCAAs 25 times, while 17 teams qualified for the doubles championship.

Moulton-Levy and then-senior Candice Fuchs competed in the NCAA Doubles Tournament in 2005, with Moulton-Levy also earning a berth in the singles tournament. The duo reached the quarterfinals of the event and earned All-American honors. It was the second straight year that a W&M doubles team reached the quarterfinals, as 2006 graduate Megan Muth and 2005 graduate Amy Wei also accomplished the feat in 2004.

The Tribe saw its first NCAA All-American in 1991 when Kristine Kurth advanced to the second round. Julie Shiflet would pick up the honor in 1992 when she reached the round of 16. Karen van der Merwe earned two of her three All-America honors in 1992 when she advanced to the round of 16 on the singles side and teamed with Michele Mair to reach the round of 16 on the doubles side. She added her third honor in doubles in 1993 when she teamed with Katrin Guenther to reach the quarterfinals. Guenther would add another All-America honor in 1995 when she teamed with Lauren Nikolaus to reach the quarterfinals at the NCAAs. Nikolaus would add a whopping five more All-America honors to the Tribe's trophy case, as she captured the award in singles in 1996, 1997 and 1998 and in doubles with Johanna Sones in 1997 and Michelle O in 1998.

In all, 13 different athletes have captured 24 All-America honors for William and Mary, while 29 different athletes have represented the team in 44 events at the NCAAs in either singles or doubles since 1986.



Katarina Zoricic and Megan Moulton-Levy finished as the national runner-ups at the NCAA Doubles Championship in 2007.

#### WILLIAM AND MARY IN THE NCAA TOURNAMENT

				/ / /	//20.11 M	W/ 5 0
		rst Round			vs. #28 Harvard <sup>6</sup>	W 5-3
	5/10	vs. #16 San Diego State <sup>1</sup>	L 3-6		irst Round	
					vs. #5 Georgia <sup>2</sup>	W 5-0
	1990 Fi	rst Round			Juarterfinal	
	5/9	vs. #13 South Carolina <sup>1</sup>	L 0-6	5/16	at #2 Stanford <sup>2</sup>	L 0-6
	1991 Fi	rst Round		1998 E	ast Regional	
	5/8	vs. #14 Miami <sup>2</sup>	L 3-6	5/15	vs. #53 Richmond <sup>7</sup>	W 5-1
				5/16	at #39 Virginia Tech <sup>7</sup>	W 5-1
	1992 Fi	rst Round		5/17	vs. #24 VCU7	W 5-3
	5/13	vs. #15 Miami <sup>2</sup>	W 5-4	1998 F	irst Round	
	1992 Se	cond Round		5/21	vs. #6 California <sup>8</sup>	W 5-3
	5/14	vs. #3 Texas <sup>2</sup>	L 3-5	1998 C	Juarterfinal	
	- / .			5/22	vs. #4 Georgia <sup>8</sup>	L 2-5
	1995 Se	cond Round			Ũ	
	5/13	vs. #5 California <sup>3</sup>	L 2-5	1999 R	legional	
	,			5/15	UMBC <sup>9</sup>	W 6-0
	1996 Ea	ast Regional		5/16	#T20 Fresno State9	L 3-5
		vs. Seton Hall <sup>4</sup>	W 5-0			
		vs. #47 Virginia <sup>4</sup>	W 5-0	2000 R	legional	
	5/5	vs. #24 Harvard <sup>4</sup>	W 5-2	5/12	Loyola <sup>9</sup>	W 5-0
	- / -				#18 Tennessee9	L 3-5
	1996 Fi	rst Round				
	5/18	vs. #7 Texas <sup>5</sup>	L 4-5	2002 R	legional	
	- / -				vs. #40 Clemson <sup>10</sup>	L 3-4
	1997 Ea	ast Regional				
	5/9		W 5-0			
		vs. #35 Brown <sup>6</sup>	W 5-0			
1	.,					

2003 R	legional	
5/9	Temple <sup>9</sup>	W 4-0
5/10	#14 South Alabama <sup>9</sup>	W 4-1
2003 R	lound of 16	
5/15	vs. #3 Duke <sup>1</sup>	L 0-5
	legional	
5/14	vs. #22 Illinois <sup>11</sup>	W 4-2
5/15	at #4 Duke <sup>11</sup>	L 0-4
2005 R	legional	
5/13	vs. #34 Wisconsin <sup>12</sup>	W 4-1
5/14	at #11 Clemson <sup>12</sup>	L 0-4
2006 R	legional	
5/12	vs. #37 N.C. State 13	L 3-4
2007 R	legional	
5/11	vs. Richmond 9	W 4-0
5/12	vs. #19 Wake Forest <sup>9</sup>	W 4-1
2007 R	lound of 16	
5/18	vs. #2 Georgia <sup>14</sup>	L 1-4
1-Gaine	sville, FL; 2-Palo Alto, CA; 3-Mah	bu CA:4-Syracuse
	Tallahassee, FL; 6-Providence, RI;	
	Bend, IN; 9-Williamsburg, VA;	

NY; 5-Tallabasse, FL; 6-Providence, RI; 7-Blackshurg, VA; 8-South Bend, IN; 9-Williamsburg, VA; 10-Winston-Salem, NG; 11-Durham, NG; 12-Clemson, SC; 13-Richmond, VA; 14-Athens, GA

#### CAREER RECORDS SINGLES VICTORIES

1.	Lauren Nikolaus	1994-98	137-46
2.	Michelle O	1994-98	132-53
3.	Megan Muth	2002-06	117-48
	Johanna Sones	1993-97	117-49
	Carolijn van Rossum	1996-00	117-64
6.	Tari Ann Toro	1995-99	111-48
7.	Lindsay Sullivan	1997-01	103-49
8.	Lena Sherbakov	2001-05	102-48
9.	M. Moutlon-Levy	2004-P	101-30
10.	Jessyca Arthur	1998-02	95-62
	Katrin Guenther	1991-95	95-47

#### SINGLES WINNING PERCENTAGE

(Minimum 50 Matches)

1.	Ragini Acharya	2006-P	45-10 (.818)
2.	Karen van der Merwe	1990-93	78-21 (.788)
3.	Kirsten Caister	1986-90	84-23 (.785)
4.	M. Moutlon-Levy	2004-P	101-30 (.771)
5.	Karen Gallego	1989-92	55-17 (.764)
6.	Lauren Nikolaus	1994-98	137-46 (.749)
7.	Katarina Zoricic	2005-P	62-24 (.721)
8.	Margie Waters	1980-82	38-15 (.717)
9.	Cherie Dow	1981-83	43-17 (.717)
10.	Michelle O	1994-98	132-53 (.714)

#### **DOUBLES VICTORIES**

1.	Johanna Sones	1993-97	107-36
2.	Lauren Nikolaus	1994-98	105-36
3.	Amy Wei	2001-05	103-48
4.	M. Moutlon-Levy	2004-P	102-35
	Chris Mast	1978-82	102-47
6.	Michelle O	1994-98	98-45
7.	Megan Muth	2002-06	97-61
8.	Tari Ann Toro	1995-99	96-27
9.	Kari Olsen	1999-03	91-43
10.	. Jessyca Arthur	1998-02	88-45

#### DOUBLES WINNING PERCENTAGE

(Minimum 40 Matches)

1.	Magdalena Bresson	2006-P	43-10 (.811)
2.	Katarina Zoricic	2005-P	84-23 (.785)
3.	Tari Ann Toro	1995-99	96-27 (.780)
4.	Kirsten Caister	1986-90	79-23 (.775)
5.	Katrin Guenther	1991-95	83-25 (.769)
6.	Johanna Sones	1993-97	107-36 (.748)
7.	Lauren Nikolaus	1994-98	105-36 (.745)
8.	M. Moulton-Levy	2004-P	102-35 (.745)
9.	Karen Dudley	1980-84	64-22 (.744)
10.	Elizabeth O	1996-00	37-13 (.740)

#### SEASON RECORDS SINGLES VICTORIES

1.	Michelle O	1996-97	39-16
2.	Tari Ann Toro	1998-99	37-11
	Lauren Nikolaus	1997-98	37-14
	Tari Ann Toro	1996-97	37-12
5.	Nina Kamp	2002-03	36-11
	Lindsay Sullivan	1998-99	36-11
	Carolijn van Rossum	1996-97	36-11
8.	Megan Moulton-Levy	2005-06	35-9
	Lauren Nikolaus	1994-95	35-8
10.	Katrin Guenther	1992-93	34-8

#### SINGLES WINNING PERCENTAGE

Mini	imum 20 Matches)		
1.	Kari Olsen	2002-03	26-4 (.867)
2.	Ragini Acharya	2006-07	32-5 (.865)
3.	Julie Shiflet	1991-92	29-5 (.853)
4.	Danielle Durak	1988-89	27-5 (.844)
5.	Caroline Gaskin	1983-84	20-4 (.833)
6.	Amy Wei	2002-03	30-6 (.833)
7.	Karen Gallego	1990-91	24-5 (.828)
	Kirsten Caister	1986-87	24-5 (.828)
9.	Michelle O	1994-95	28-6 (.824)
10.	Karen van der Merwe	1991-92	32-7 (.821)

#### **DOUBLES VICTORIES** 1. Katarina Zoricic 2006-07 47-4 2. Megan Moulton-Levy 2006-07 45-5 Johanna Sones 1996-97 32-10 3. 4. Candice Fuchs 2004-05 31-14 Megan Muth 2003-04 31-12 Amy Wei 2003-04 31-13 Lauren Nikolaus 1996-97 31-7 Katrin Guenther 1994-95 31-6 Lauren Nikolaus 1994-95 31-6 2006-07 30-8 10. Magdalena Bresson Megan Moulton-Levy 2004-05 30-13 Tari Ann Toro 1997-98 30-9 Anne Shoemaker 1981-82 30-4 Chris Mast 1980-81 30-11 Margie Waters 1980-81 30-11

#### **DOUBLES WINNING PERCENTAGE** (*Minimum 20 Matches*)

1.	Katarina Zoricic	2006-07	47-4 (.922)
2.	M. Moulton-Levy	2006-07	45-5 (.900)
3.	Anne Shoemaker	1981-82	30-4 (.882)
4.	Tari Ann Toro	1996-97	24-4 (.857)
5.	Kirsten Caister	1988-89	22-4 (.846)
	Deb Herring	1988-89	22-4 (.846)
7.	Namratha Appa-Rao	1986-87	26-5 (.839)
8.	Katrin Guenther	1994-95	31-6 (.838)
	Lauren Nikolaus	1994-95	31-6 (.838)
10.	Kirsten Caister	1986-87	28-6 (.824)

#### FRESHMEN RECORDS SINGLES VICTORIES

			-
1.	Carolijn van Rossum	1996-97	36-11
2.	Lauren Nikolaus	1994-95	35-8
3.	Ragini Acharya	2006-07	32-5
	Megan Muth	2002-03	32-12
	Julie Kaczmarek	1985-86	32-11
6.	Jessyca Arthur	1998-99	31-12
7.	Johanna Sones	1993-94	30-8
8.	Delphine Troch	1998-99	29-14
	Annette Oosters	1997-98	29-14
	Julie Shiflet	1991-92	29-5

#### SINGLES WINNING PERCENTAGE

(Minimum 20 Matches)					
1.	Ragini Acharya	2006-07	32-5 (.865)		
2.	Julie Shiflet	1991-92	29-5 (.853)		
3.	Caroline Gaskin	1983-84	20-4 (.833)		
4.	Kirsten Caister	1986-87	24-5 (.828)		
5.	Michelle O	1994-95	28-6 (.824)		
6.	Lauren Nikolaus	1994-95	35-8 (.814)		
7.	Megan Coakley	1993-94	28-7 (.800)		
8.	Johanna Sones	1993-94	30-8 (.789)		
9.	Lauren Sabacinski	2006-07	26-7 (.788)		
10.	Chris Mast	1978-79	22-6 (.786)		

#### **DOUBLES VICTORIES**

1.	Lauren Nikolaus	1994-95	31-6
2.	Magdalena Bresson	2006-07	30-8
3.	Kirsten Caister	1986-87	28-6
	Chris Mast	1978-79	28-4
5.	Amy Wei	2001-02	26-12
	Karen Dudley	1980-81	26-8
	Johanna Sones	1993-94	26-9
8.	Ragini Acharya	2006-07	25-9
	Lingda Yang	2002-03	25-12
	Danielle Webster	1986-87	25-15

#### **DOUBLES WINNING PERCENTAGE**

Л

Minimum 20 Matches)					
1.	Deb Herring	1988-89	22-4 (.846)		
2.	Lauren Nikolaus	1994-95	31-6 (.838)		
3.	Kirsten Caister	1986-87	28-6 (.824)		
4.	Shawn Arrowsmith	1993-94	19-5 (.792)		
5.	Magdalena Bresson	2006-07	30-8 (.789)		
6.	Nina Kamp	1999-00	22-6 (.786)		
	Nina Kamp Candice Fuchs	1999-00 2001-02	22-6 (.786) 21-6 (.778)		
7.	1		( )		
7. 8.	Candice Fuchs	2001-02	21-6 (.778)		
7. 8. 9.	Candice Fuchs Annette Oosters	2001-02 1997-98	21-6 (.778) 17-5 (.773)		



# 2007-08 TRIBE WOMEN'S TENNIS

# Honors



#### **TEAM HONORS** NCAA Tournaments (16)

1989, 1990, 1991, 1992, 1995, 1996, 1997, 1998, 1999, 2000, 2002, 2003, 2004, 2005, 2006, 2007

#### **National Indoor** Appearances (12)

1990, 1991, 1992, 1995, 1996, 1997, 1998, 1999, 2000, 2003, 2004, 2008

East Region No. | Ranking (13) 1989, 1990, 1991, 1992, 1994, 1995, 1996, 1997, 1998, 1999, 2000, 2002, 2007

#### CAA Championships (19)

1986, 1987, 1988, 1989, 1990, 1991, 1992, 1993, 1994, 1995, 1996, 1997, 1998, 1999, 2000, 2002, 2004, 2005, 2007

#### PLAYER AWARDS **National Champions**

1998 Lauren Nikolaus (ITA

National Clay Court Championship) Megan Moulton-Levy/ 2006 Katarina Zoricic (ITA National Indoor Championship) 2007 Ragini Acharya (ITA Summer National Championship) **All-Americans** 

	All-Alliel Ically
1981	Marion Gengler
	Margie Waters
1982	Cheri Dow
	Marion Gengler
	Margie Waters
1991	Kristine Kurth (S)
1992	Michele Mair (D)
	Julie Shiflet (S)
	Karen van der Merwe (S&D)
1993	Katrin Guenther (D)
	Karen van der Merwe (D)
1995	Katrin Guenther (D)
	Lauren Nikolaus (D)
1996	
1997	
	Johanna Sones (D)
1998	Lauren Nikolaus (S&D)
	Michelle O (D)
2004	Megan Muth (D)
	Amy Wei (D)
2005	Candice Fuchs (D)
	Megan Moulton-Levy (D)
2006	Megan Moulton-Levy (S)
2007	Megan Moulton-Levy (S&D)
	Katarina Zoricic (D)
NI - 43	
	onal Rookie of the Year
1991	Kristine Kurth
UST	A Sportsmanship Award
	Lauren Nikolaus
1771	Lauren i vinoiaus
Glad	dys H. Heldman Award
	Lauren Nikolaus

#### National ITA/Arthur Ashe Ir. Award

2000	Carolijn van Rossum
2002	Jessyca Arthur
2006	Megan Moulton-Levy
2007	Megan Moulton-Levy

- **National Senior**
- **Player of the Year** 1998 Lauren Nikolaus

#### **ITA East Region Senior Player of the Year**

1993 Karen van der Merwe 1997 Johanna Sones 1998 Lauren Nikolaus Megan Moulton-Levy 2007

**ITA East Region** 

Sportsmanship Award 1992 Karen Gallego

ITA East Region Arthur Ashe Jr. Award 2007 Megan Moulton-Levy

#### **ITA East Region**

Rookie of the Year 1991 Kristine Kurth 1995 Lauren Nikolaus

1999 Delphine Troch 2003 Megan Muth

2005 Megan Moulton-Levy

#### **ITA East Region**

**Player to Watch** Megan Muth 2004 2006 Megan Moulton-Levy

#### CAA Player of the Year

989	Julie Kaczmarek
.990	Danielle Durak
991	Kristine Kurth
.992	Julie Shiflet
.993	Karen van der Merwe
995	Katrin Guenther
996	Lauren Nikolaus
.997	Lauren Nikolaus
998	Lauren Nikolaus
999	Tari Ann Toro
2000	Carlijn Buis
2004	Megan Muth
2005	Megan Moulton-Levy
2006	Megan Moulton-Levy
2007	Megan Moulton-Levy
	1 20

#### **CAA Rookie of the Year**

#### Lauren Nikolaus 1995 1997 Carolijn van Rossum 1999 Delphine Troch 2002 Candice Fuchs

2003 Megan Muth 2006 Katarina Zoricic

2)

٠d

20

2

2007 Ragini Acharya

#### **CAA Tournament MVP**

1995 Katrin Guenther 1996 Johanna Sones 1997 Lauren Nikolaus 1998 Lauren Nikolaus 2000 Carlijn Buis 2004 Megan Muth 2005 Megan Moulton-Levy 2007 Megan Moulton-Levy **CAA Women's Tennis** 

Scholar Athlete of the Year 2005 Lena Sherbakov

	VaSID State
	<b>Player of the Year</b>
006	Megan Moulton-Levy
007	Megan Moulton-Levy

VaSID Rookie of the Year 2007 Ragini Acharya

VaSID All-State 2006 Megan Moulton-Levy (1) Katarina Zoricic (1)

M. Moulton-Levy/K. Zoricic (1) Megan Muth (2) 2007 Megan Moulton-Levy (1) Katarina Zoricic (1) Ragini Acharya (1) M. Moulton-Levy/K. Zoricic (1) Klaudyna Kasztelaniec (2)			
С Ас 2007	ESPN The Magazine ademic All-District III Klaudyna Kasztelaniec (2)		
1	1ark H. McCormack MVP Award		
1993	Karen van der Merwe		
1994	Johanna Sones		
1995	Michelle O		
1996	Lauren Nikolaus		
1997 1998	Johanna Sones Michelle O		
1999	Tari Ann Toro		
2000	Carlijn Buis		
2001	Lindsay Sullivan		
2002	Jessyca Arthur		
2003	Candice Fuchs		
2004	Megan Muth		
2005	Candice Fuchs		
2006	Megan Moulton-Levy		
2007	Megan Moulton-Levy		
м	ost Improved Award		
1993	Katrin Guenther and		
	Shannon Blackwell		
1994	Megan Coakley		
1995	Johanna Sones		
1996	Maya Klavora		
1997	Christine Caltoum		
1998 1999	Carolijn van Rossum Lindsay Sullivan		
2000	Jessyca Arthur		
2001	Kari Olsen		
2002	Amy Wei		
2003	Nina Kamp		
2004	Megan Muth		
2005	Amy Wei		
2005 2007	Lingda Yang Lauren Sabacinski		
2007	Lauren Sabacinski		
	Game Day Player		
2004	Lena Sherbakov		
2005	Megan Muth		
2007	Ragini Acharya		
2004	Crunch Time Player Amy Wei		
2004	Candice Fuchs		
2007	Katarina Zoricic		
	Player to Watch		
2004	Emily Mowery		
2005	Megan Moulton-Levy		
2007	Ragini Acharya		
C	OACH AWARDS		
	ional Coach of the Year		
1998	Brian Kalbas		
	ITA East Region		
1991	Coach of the Year		
1991	Ray Reppert Brian Kalbas		
1000	Brian Valbas		

#### **CAA Coach of the Year**

- 1987 Ray Reppert 1991 Ray Reppert
- 1992 Ray Reppert
- 1995 Brian Kalbas 1996 Brian Kalbas
- 1999 Brian Kalbas
- 2002 Brian Kalbas
- Brian Kalbas 2003
- 2004 Kevin Epley 2005 Kevin Epley
- 2007 Kevin Epley

VaSID State Coach of the Year 2007 Kevin Epley

## **W&M WINS VS. THE TOP 10**

William and Mary has enjoyed considerable success against the top women's programs in the nation. Since 1995, the year the Tribe defeated top-ranked and defending team indoor, NCAA outdoor and ITA indoor champion Georgia in Athens, 17 top 10 teams have fallen to the Green and Gold. In 2007, the Tribe knocked off then-No. 1, ITA indoor champion and eventual NCAA National Champion Georgia Tech, 4-3, in Champaign, Ill.

#### 2007

Feb. 10 #1 Georgia Tech W 4-3 2006 Feb. 16 #5 Duke W 4-3 2005 March 2 #2 Duke W 4-3 2002 Jan. 26 #9 Northwestern W 5-4 2000 Feb. 9 #5 Duke W 5-4 1999 Jan. 29 #2 Duke W 5-4 1998 Feb. 14 #4 Texas W 5-4 Feb. 19 #2 UCLA W 6-3 April 5 #10 Wake Forest W 5-4 May 15 #6 California W 5-3 1997 Feb. 2 #3 Duke W 5-4 March 2 #6 Mississippi W 5-4 March 9 #7 Pepperdine W 6-3 May 15 #5 Georgia W 5-0 1996 April 5 #9 Wake Forest W 6-3 1995 Feb. 10 #7 Kansas W 6-3 April 11 #1 Georgia W 5-4

1998 Brian Kalbas

Brian Kalbas

Brian Kalbas

1997 Brian Fleishman

1999 Tyler Thomson

**ITA East Region** 

Assistant Coach of the Year

1999

2002



#### CAA Women's Tennis Champions

Year	Champion	Runner-Up
2007	William and Mary	Virginia Commonwealth
2006	Virginia Commonwealth	William and Mary
2005	William and Mary	Virginia Commonwealth
2004	William and Mary	Virginia Commonwealth
2003	Virginia Commonwealth	William and Mary
2002	William and Mary	Virginia Commonwealth
2001	Old Dominion	William and Mary
2000	William and Mary	Virginia Commonwealth
1999	William and Mary	Richmond
1998	William and Mary	Virginia Commonwealth
1997	William and Mary	Richmond
1996	William and Mary	Virginia Commonwealth
1995	William and Mary	Richmond
1994	William and Mary	Richmond
1993	William and Mary	Richmond
1992	William and Mary	Richmond
1991	William and Mary	James Madison
1990	William and Mary	James Madison
1989	William and Mary	Richmond
1988	William and Mary	James Madison
1987	William and Mary	James Madison
1986	William and Mary	James Madison
1985	Richmond	William and Mary

#### FINAL 2007 STANDINGS

		Ov	Overall		۹A
		W-L	Pct.	W-L	Pct.
1.	(15) William and Mary	22-3	.880	2-0	1.000
2.	(34) Virginia Commonwealth	21-9	.700	6-1	.857
3.	Old Dominion	18-7	.720	6-2	.750
4.	Georgia State	11-9	.550	1-2	.333
5.	UNC Wilmington	17-13	.567	4-3	.571
6.	James Madison	10-11	.476	3-2	.600
7.	Delaware	11-11	.500	4-3	.571
8.	Towson	11-9	.550	3-3	.500
9.	Drexel	7-8	.467	2-2	.500
10.	George Mason	6-15	.286	0-4	.000
11.	Hofstra	3-16	.158	0-4	.000

Numbers in parentheses indicate final 2007 national ranking. Teams were seeded in the CAA Tournament by vote of the league's head coaches.

#### **CAA TOURNAMENT RESULTS**

First Round: Towson 4, Drexel 1; James Madison 4, Hofstra 0; Delaware 4, George Mason 0

*Quarterfinals:* Georgia State 4, UNC Wilmington 2; **William and Mary 4, Towson 0**; Virginia Commonwealth 4, Delaware 0; Old Dominion 4, James Madison 0 *Semifinals:* **William and Mary 4, Georgia State 0**; Virginia Commonwealth 4, Old Do-

initian 0.

Championship: William and Mary 4, Virginia Commonwealth 0

## ALL-COLONIAL ATHLETIC ASSOCIATION FIRST TEAM

Singles: Ragini Acharya (W&M), Olga Borisova (VCU), Megan Moulton-Levy (W&M), Tatsiana Uvarova (VCU), Marianna Yuferova (VCU), Katarina Zoricic (W&M).

Doubles: Olga Borisova/Marianna Yuferova (VCU), Megan Moulton-Levy/Katarina Zoricic (W&M), Dariana Kozmina/Rachel Malina (GSU)

#### SECOND TEAM

Singles: Magdalena Bresson (W&M), Charleen Haarhoff (ODU), Viktoria Konstantinova (VCU), Dariana Kozmina (GSU), Fernanda Luiz (ODU), Molly Molony (UNCW) Doubles: Charleen Haarhoff/Fernanda Luiz (ODU), Molly Molony/Priscilla Roberts (UNCW), Barbara Zidek/Klaudyna Kasztelaniec (W&M)

#### THIRD TEAM

Singles: Maricel Ballester (GMU), Klaudyna Kasztelaniec (W&M), Gabriela Marginean (Drexel), Martina Nitkova (GSU)

PLAYER OF THE YEAR: Megan Moulton-Levy (W&M) ROOKIE OF THE YEAR: Raginia Acharya (W&M) COACH OF THE YEAR: Kevin Epley (W&M) TOURNAMENT MVP: Megan Moulton-Levy (W&M)

#### WILLIAM AND MARY ALL-CAA SELECTIONS

- 1985 Mimi Roche (3) Debbie MacColl (5) Tracy Ruoff (6) H. Clark/M. Roche (1) D. MacColl/T. Ruoff (2)
- 1986 Namratha Appa-Rao (1)
   Mimi Roche (3)
   Kathy Chronister (6)
   N. Appa-Rao/K. Chronister (3)
- 1987 Namratha Appa-Rao (1) Leslie Whipple (4) Kirsten Caister (6) N. Appa-Rao/K. Caister (2) C. Mitchell/M. O'Bryan (3)
- 1988 Danielle Webster (4)
  Cynthia Mitchell (5)
  Kirsten Caister (6)
  D. Durak/J. Kaczmarek (1)
  K. Caister/D. Webster (2)
- 1989 Julie Kaczmarek (1)
  Danielle Durak (2)
  Kirsten Caister (3)
  Danielle Webster (4)
  Cynthia Mitchell (5)
  Lindsay Whipple (6)
  D. Durak/J. Kaczmarek (1)
  C. Mitchell/D. Webster (2)
  K. Caister/D. Herring (3)
- 1990 Danielle Durak (1)
  Cynthia Mitchell (2)
  Kirsten Caister (3)
  Deb Herring (5)
  Danielle Webster (6)
  D. Webster/J. Wood (2)
  D. Herring/C. Mitchell (3)
- 1991 (Singles not played)
  K. Kurth/J. Wood (1)
  M. Mair/K. van der Merwe (2)
  K. Gallego/D. Herring (3)
- Julie Shiflet (1)
  Karen van der Merwe (3)
  Michele Mair (4)
  Deb Herring (5)
  Katrin Guenther (6)
  M. Mair/K. van der Merwe (1)
  K. Guenther/J. Shiflet (2)
  D. Herring/K. Siegel (3)
- 1993 Karen van der Merwe (1) Katrin Guenther (2) Allegra Milholland (3) Shannon Blackwell (5) Raissa Remandaban (6) K. Guenther/K. van der Merwe (1) S. Blackwell/A. Milholland (2)
- 1994 Allegra Milholland (2) Johanna Sones (3) Megan Coakley (4) Christine Caltoum (5) Shawn Arrowsmith (6) K. Guenther/A. Milholland (1) C. Caltoum/J. Sones (2)

- 1997 Lauren Nikolaus Michelle O Johanna Sones Carolijn van Rossum L. Nikolaus/J. Sones M. O/C. van Rossum
- 1998 Michelle O Lauren Nikolaus L. Nikolaus/M. O
- 1999 Carolijn van Rossum (1) Tari Ann Toro (1) Delphine Troch (1) Lindsay Sullivan (2) T. Toro/L. Tsaggaris (1) D. Troch/C. van Rossum (1)
- 2000 Carlijn Buis (1) Delphine Troch (1) Carolijn van Rossum (1) Jessyca Arthur (2) Lindsay Sullivan (2) C. Buis/D. Troch (1) J. Arthur/L. Sullivan (2)
- 2001 Delphine Troch (1) Jessyca Arthur (2) Lindsay Sullivan (2) J. Arthur/D. Troch (1)
- 2002 Jessyca Arthur (1) Candice Fuchs (1) J. Arthur/C. Fuchs (1) Delphine Troch (2) K. Olsen/A. Wei (2)
- 2003 Candice Fuchs (1) Megan Muth (1) Amy Wei (1)
  K. Boomershine/C. Fuchs (1)
  M. Muth/A. Wei (1)
  Kate Boomershine (2)
  Nina Kamp (2)
  K. Olsen/L. Yang (2)
- 2004 Megan Muth (1) Lena Sherbakov (1) Amy Wei (1) M. Muth/A. Wei (1) Emily Mowery (2)
- 2005 Candice Fuchs (1) Megan Moulton-Levy (1) Megan Muth (1) C. Fuchs/M. Moulton-Levy (1) M. Muth/A. Wei (1) Lena Sherbakov (2) Amy Wei (2) K. Boomershine/L. Sherbakov (2)
- 2006 Megan Moulton-Levy (1) Katarinia Zoricic (1) M. Moulton-Levy/K. Zoricic (1) M. Muth/B. Zidek (1) Megan Muth (2)
- 2007 Ragini Acharya (1) Megan Moulton-Levy (1) Katarina Zoricic (1) Magdalena Bresson (2) Klaudyna Kasztelaniec (3) M. Moulton-Levy/K. Zoricici (1) K. Kasztelaniec/B. Zidek (2)

2007-08 TRIBE WOMEN'S TENNIS

# **MATCH-BY-MATCH RESULTS**

1984-85

L



Tribe

William and Mary match-by-match results for every season since 1978-79. Women's tennis competition began at W&M in the 1921-22 academic year, but results are not consistently available until the 1978-79 season. W&M began playing women's tennis as a member of the Colonial Athletic Association in the 1984-85 season. The CAA champion has been determined by a dual-match tournament beginning with the 1995 season. Prior to that, the league champion was determined by an individual tournament.

· indicates CAA match

## 1978-79

1978	-79		
Location	ns and dates not available		
	rd: 9-3		
Coac	h: Millie West		
	Peace College	W	7-5
	VCU	W	8-1
	Mary Baldwin	W	7-2
	Maryland	W	5-4
	Old Dominion	W	6-3
	James Madison	W	8-1
	Kalamazoo		12-(
	Penn State	L	0-9
	Brown	W	9-(
	Virginia	L	3-0
	Virginia Tech	W	7-5
	Duke	L	0-9
1979	-80		
	ns and dates not available		
	rd: 13-6		
	h: Millie West		
	Peace College	W	6-3
	NC State	W	8-1
	Maryland	W	7-2
9/29	Wake Forest	L	2-7
.,	VCU	W	9-(
	Old Dominion	W	5-4
	Richmond	W	8-1
	Kentucky	W	5-4
	Furman	W	7-2
	ETSU	W	6-3
	VCU	W	7-2
	George Washington	W	7-2
	Old Dominion	L	1-8
	Virginia Tech	W	5-4
	Penn State	L	2-7
	James Madison	W	9-(
	Virginia	L	0-9
	Richmond	L	2-7
	North Carolina	L	0-9
1980	-01		
	-oi rd: 9-7		
	h: Candi Cowd	en	

#### Record: 9-7 Coach: Candi Cowden 9/12 UNC Greensboro W

9/13	Peace College	W	9-(
9/18	Maryland	W	8-1
9/21	NC State	W	8-1
9/23	at Richmond	W	7-2
9/27	at Wake Forest	L	3-0
9/29	VCU	W	9-(
10/16	Duke	L	4-5
11/11	Old Dominion	W	8-1
	North Carolina	L	0-9
	Old Dominion	L	4-5
	Virginia Tech	L	4-5
	at Richmond	W	5-4
	at High Point	W	8-1
	at Louisiana State	L	2-7
	at Penn State	L	0-9

#### 1981-82 Record: 17-

Record: 17-3					
	at UNC Greensboro	W	9-0		
	at Peace	W	9-0		
	at Maryland	W	7-2		
9/19	Wake Forest	W	5-4		
	Oxford-Cambridge	W	9-0		
	Richmond	W	5-4		
	at Duke	L	3-6		
	VCU	W	9-0		
	at Old Dominion	W	8-1		
	Yale	W	6-3		
	Duke	L	2-7		
	Guilford	W	7-2		
	at Davidson	W	8-1		
	at Princeton	L	3-6		
	at Rutgers	W	8-1		
	at Richmond	W	5-4		
	James Madison	W	8-1		
	Penn State	W	8-1		
	Virginia	W	7-2		
	Old Dominion	W	9-0		
1982	-83				

#### Record: 15-4

Coach: Elizabeth Sharp							
9/11	at Georgetown	W	7-2				
9/12	at George Wash.	W	8-1				
9/29	Virginia	W	8-1				
10/6	Richmond	W	7-2				
10/12	Old Dominion	W	8-1				
10/15	at Yale	L	3-6				
10/16	vs. Harvard1	L	3-6				
10/14	Princeton	L	1-5				
2/24	vs. ETSU2	W	9-0				
2/25	at Virginia Tech2	L	4-5				
2/26	vs. Old Dominion2	W	9-0				
3/17	at James Madison	W	7-2				
3/20	at NC State	W	6-3				
3/23	at Old Dominion	W	7-2				
3/29	at Richmond	W	7-2				
4/4	Wake Forest	W	forf.				
4/20	Duke	W	forf.				
4/23	at Penn State	W	7-2				
4/23	vs. Rutgers3	W	8-1				
1-New I	1-New Haven, CT; 2-Virginia Classic, Blacks-						
burg, VA; 3-State College, PA							

1983-84							
Record: 14-4							
Coach: Elizabeth Sharp							
9/18	Wake Forest	w	5-4				
9/29	Richmond	W	6-3				
10/4	Old Dominion	W	9-0				
10/14	vs. Yale1	W	6-3				
10/15	vs. Harvard1	L	2-7				
10/16	at Virginia	W	8-1				
10/21	at Princeton	L	1-8				
3/16	Charleston	W	6-3				
3/17	Virginia Tech	W	8-1				
3/18	NC State	W	6-3				
3/21	at Old Dominion	W	7-2				
3/24	George Washington	W	7-2				
3/27	at Richmond	W	6-3				
3/31	at Davidson	W	9-0				
4/1	at Duke	L	2-7				
4/3	Virginia	W	5-4				
4/7	Penn State	W	8-1				
4/8	James Madison	L	4-5				
1-Chari	ottesville, VA						

1093-94

9-0

#### Record: 11-8 **Coach: Ray Reppert** 9/18 at Wake Forest L 4-5 10/10 Richmond W 5-4 10/13 at Harvard L 1-8 10/14 vs. Yale1 W 6-3 10/16 at Old Dominion W 8-1 10/20 Princeton L 4-5 10/21 Virginia L 3-6 3/1 at Virginia Tech W 8-1 3/2vs. Maryland2 L 3-6 vs. UT Chattanooga2 L 1-5 3/3 vs. Charleston W 9-0 vs. South Carolina L 2-7 3/9at NC State W 7-2 3/26 at Virginia L 4-5 W 3/27 Old Dominion 8-1 4/6 at James Madison W 5-4 4/6vs. Penn State3 W 5-1 at George Wash. W 9-0 5-4 4/16 at Richmond W 1-Cambridge, MA; 2-Blacksburg, VA; 3-Harrisonburg, VA 1985-86 Record: 15-8 **Coach: Ray Reppert** CAA Champion 9/17 at Old Dominion W 7-2 9/24 at Richmond 9-0 W 10/16 Duke W 5-4 10/22 Virginia L 2-7 10/25 Tennessee W 5-4 10/26 vs. Yale1 W 7-2 10/27 vs. Harvard1 L 2-7 2/22 at Princeton L 2-7 3/3 at Furman W 6-3 at South Carolina L 3-6 3/5at Georgia L 0-9 3/7at North Carolina L 4-5 3/16 Illinois State W 8-1 3/26 Old Dominion W 8-1 3/28 at Penn State W 6-3 3/29 vs. Syracuse L 4-5 3/31 NC State L 3-6 George Washington W 9-0 4/44/5James Madison W 5-4 4/6Wake Forest W 6-3 4/10Richmond W 6-3 4/12 Virginia Tech W 7-2 4/13 East Carolina W 9-0 1-Charlottesville, VA 1986-87 Record: 11-9 Coach: Ray Reppert CAA Champion

CAA	Champion		
10/2	at Richmond	W	7-2
10/4	North Carolina	L	3-6
10/19	vs. Harvard1	W	5-4
10/18	at Yale	L	3-6
10/29	Princeton	L	4-5
1/30	at Tennessee	L	4-5
1/31	vs. Florida State2	L	4-5
2/1	vs. Vanderbilt2	W	5-4
2/8	Maryland	W	8-1
2/27	vs. Illinois3	W	8-1
2/28	at Kentucky	L	1-8
3/1	vs. Alabama3	W	6-3
3/9	at Georgia	L	2-7
	at Georgia Tech	W	6-0
3/19	Virginia	L	4-5
3/21	at NC State	L	3-6
3/22	at Wake Forest	W	6-3
3/29	Syracuse	W	7-2
	Old Dominion	W	8-1
4/14	Richmond	W	7-2
1-New	Haven, CT; 2-Knoxville	, TN;	3-Lex-
ington, 1	KY		

1987-88 Record: 13-4 Coach: Ray Reppert CAA Champion							
10/3	at North Carolina	L	3-6				
10/4	at Duke	L	4-5				
10/17	Yale	W	8-1				
10/18	Harvard	W	6-3				
10/23	Virginia1	W	5-4				
10/24	James Madison1	W	6-3				
10/25	Harvard1	L	3-6				
2/21	at Maryland	W	9-0				
3/6	Wake Forest	L	3-6				
3/10	NC State	W	6-3				
3/11	College of Charlest	on W					
9-0							
3/27	at Princeton	W	9-0				
3/30	Richmond	W	8-1				
4/1	Penn State	W	7-2				
4/2	James Madison	W	9-0				
4/8	Boston College	W	5-0				
4/9	at Virginia	W	8-1				
1-Prince	ton Invitational Princet	on NI					

1-Princeton Invitational, Princeton, NJ							
1988-89 Locations not available Record: 14-3							
	h: Ray Repper	t					
	Champion						
	A Tournament						
,	North Carolina	W	7-2				
	Virginia1	W	6-3				
10/22	Boston College1	W	7-2				
10/23	Harvard1	L	1-5				
2/4	Syracuse	W	6-1				
2/11	Maryland	W	6-1				
2/17	at Wake Forest	W	5-4				
2/26	Yale	L	4-5				
2/27	Harvard	W	5-4				
3/5	South Carolina	W	7-2				
3/7	Clemson	W	7-2				
3/9	Furman	W	9-0				
3/10	Virginia Tech	W	9-0				
4/6	Old Dominion	W	8-1				
4/9	Richmond	W	7-2				
4/21	Virginia	W	6-3				
5/10	vs. #16 San Diego St	t.2 L	3-6				
1-ITCA	1 Team Indoor Qualifier,	Princet	on, Nj				
	A Tournament, Gainesv						

#### 1989-90 Locations not available Record: 13-10 Coach: Ray Reppert CAA Champion NCAA Tournament 10/8 American W

10/8	American	W	5-0
10/14	at North Carolina	L	3-6
10/20	vs. Harvard1	W	8-1
10/21	vs. Princeton1	W	5-4
10/22	vs. Brown1	W	6-3
	Maryland	W	7-1
	Purdue	W	7-2
	Indiana	L	4-5
	Miami	L	4-5
	Kentucky	L	4-5
	Tennessee	L	1-5
3/1	vs. #6 Southern Cal2	L	1-5
3/2	vs. #12 Duke2	L	0-6
3/3	at Wisconsin2	L	1-5
	NC State	W	6-0
	James Madison	W	5-2
	Penn State	W	7-2
	Virginia	W	8-1
	Harvard	W	8-1
4/8	Wake Forest	L	3-6
	Old Dominion	W	8-1
	Richmond	W	7-1
5/9	vs. #13 South Carolin	a3 L	0-6

# **MATCH-BY-MATCH RESULTS**

L 1-5 3/30 at North Carolina W 8-1

1-Eastern Indoor Championships, Princeton, NJ; 2-ITCA National Indoor Championship, Madison, WI; 3-NCAA Tournament, Gainesville, FL 1990-91 Record: 17-6 Coach: Ray Reppert CAA Champion **NCAA Tournament** 10/19 at Princeton1 W 6-3 10/20 vs. Virginia1 W 6-3 10/21 vs. Boston College1 W 6-3 2/1vs. Oklahoma State2 L 4-5 4/10 2/2 vs. UCSB2 W 6-3 vs. SMU2 2/5L 3-5 L 2-7 W 7-1 2/15at #16 Indiana vs. Notre Dame3 W 2/162/17vs. South Carolina3 W 9-0 at Wake Forest 2/23 W 5-2 2/24 North Carolina W 6-3 L 1-5 2/28vs. Arizona4 vs. California4 3/1L 4-5 vs Southern Cal4 W 5-2 3/2#13 Tennessee 3/16 W 6-3 3/23 Penn State W 9-0 Virginia 3/27 W 8-1 4/5 • James Madison W 8-1 4/6Boston College W 9-0 4/7 Harvard W 8-1 at Old Dominion 4/89-0 W 4/9 Richmond W 5-1 5/8vs. #14 Miami5 L 3-6 1-ITCA East Region Championships, Prin eton, NJ; 2-Tucson, AZ; 3-Bloomington, IN 4-ITCA National Indoor Championshi Madison, WI; 5-NCAA Tournament, Pa Alto, CA 1991-92 Record: 16-7 **Coach: Ray Reppert** CAA Champion **NCAA Tournament** 10/5 West Virginia1 W 9-0 10/6 Richmond1 W 9-0 10/19 vs. Harvard2 6-0 W 10/20 vs. Virginia2 W 5-1 1/31vs UCSB3 W 6-3 2/1vs. SMU3 W 5-2 2/2at #7 Arizona L 2-6 2/15Princeton W 9-0 2/22 Rice W 5-1 2/27vs. #6 Duke4 L 1-5 vs. #9 Arizona State4 L 3-6 2/282/29vs. #16 Mississippi4 W 5-1 at Georgia Tech W 9-0 3/103/11 at #4 Georgia L 1-6 3/14 at #12 Tennessee L 4-5

	vs. Boston College1	W	6-3	4/4	Boston College	W
2/1	vs. Oklahoma State2	L	4-5	4/10	at North Carolina	L
2/2	vs. UCSB2	W	6-3	4/13	<ul> <li>at Old Dominion</li> </ul>	W
2/5	vs. SMU2	L	3-5	4/24	vs. Harvard5	W
2/15	at #16 Indiana	L	2-7	4/25	at Princeton	W
2/16	vs. Notre Dame3	W	7-1		Team Regionals, Willia	mshuro.
2/17	vs. South Carolina3	W	9-0		Team Final Four, Philad	
2/23		W	5-2			1 .
	at Wake Forest			Syracuse	e, NY; 4-Miami, FL; 5-1	Princelos
2/24	North Carolina	W	6-3		• •	
2/28	vs. Arizona4	L	1-5	1993		
3/1	vs. California4	L	4-5	Reco	rd: 17-7	
3/2	vs. Southern Cal4	W	5-2	Coac	h: Brian Kalbas	5
3/16	#13 Tennessee	W	6-3	CAA	Champion	
3/23	Penn State	W	9-0	10/2	at Yale1	W
3/27	Virginia	W	8-1	10/2	vs. Cornell1	W
4/5	James Madison	W	8-1	10/15	vs. VCU2	W
· · · ·	<i>v</i>			,		
4/6	Boston College	W	9-0	10/15	vs. #21 Virginia2	L
4/7	Harvard	W	8-1	1/29	<ul> <li>Richmond</li> </ul>	W
4/8	at Old Dominion	W	9-0	1/30	Boston College	W
4/9	<ul> <li>Richmond</li> </ul>	W	5-1	2/12	vs. #15 Kansas3	L
5/8	vs. #14 Miami5	L	3-6	2/13	at #18 Notre Dame	L
1-ITC/	4 East Region Champie	nshits	Princ-	2/19	vs. Syracuse4	W
	]; 2-Tucson, AZ; 3-Blo			2/20	at #22 Wake Forest	L
	1 National Indoor	~		2/26	vs. SW Louisiana5	L
		-	-	2/20		L
	ı, WI; 5-NCAA Tou	mamer	и, гаю	,	at #9 Mississippi	
Alto, C.	A			3/6	at San Diego	L
				3/9	vs. Illinois6	W
1991				3/11	at San Diego State	W
Reco	rd: 16-7			3/19	#30 North Carolina	W
Coac	h: Ray Repper	t		3/23	<ul> <li>at James Madison</li> </ul>	W
CAA	Champion			4/1	Princeton	W
	A Tournament			4/2	Michigan	W
10/5	West Virginia1	W	9-0	4/7	Old Dominion	W
· · ·	Richmond1	w	9-0 9-0			
10/6				4/9	George Washington	W
10/19	vs. Harvard2	W	6-0	4/12	Maryland	W
					T T	
10/20	vs. Virginia2	W	5-1	4/13	Virginia	W
1/31	vs. Virginia2 vs UCSB3	W	6-3	4/13 4/23	Virginia VCU	W W
	0			4/23	0	W
1/31	vs UCSB3	W	6-3	4/23 1-ITA	VCŬ	W Iaven, O
1/31 2/1 2/2	vs UCSB3 vs. SMU3 at #7 Arizona	W W	6-3 5-2	4/23 1-ITA ITA T	VCU Team Regionals, New H eam Final Eight, Prince	W Iaven, C eton, Nj
1/31 2/1 2/2 2/15	vs UCSB3 vs. SMU3 at #7 Arizona Princeton	W W L W	6-3 5-2 2-6 9-0	4/23 1-ITA ITA T Notre 1	VCU Team Regionals, New H eam Final Eight, Prince Dame, Notre Dame, IN	W Iaven, C eton, NJ N; 4-W
1/31 2/1 2/2 2/15 2/22	vs UCSB3 vs. SMU3 at #7 Arizona Princeton Rice	W W L W W	6-3 5-2 2-6 9-0 5-1	4/23 1-ITA ITA Ta Notre 1 Salem, 1	VCU Team Regionals, New H eam Final Eight, Prince Dame, Notre Dame, IN NC; 5-University, MS; 6	W Iaven, C eton, NJ N; 4-W
1/31 2/1 2/2 2/15 2/22 2/27	vs UCSB3 vs. SMU3 at #7 Arizona Princeton Rice vs. #6 Duke4	W W L W W L	6-3 5-2 2-6 9-0 5-1 1-5	4/23 1-ITA ITA T Notre 1	VCU Team Regionals, New H eam Final Eight, Prince Dame, Notre Dame, IN NC; 5-University, MS; 6	W Iaven, C eton, Nj N; 4-W
1/31 2/1 2/2 2/15 2/22 2/27 2/28	vs UCSB3 vs. SMU3 at #7 Arizona Princeton Rice vs. #6 Duke4 vs. #9 Arizona States	W W W W L 4 L	6-3 5-2 2-6 9-0 5-1 1-5 3-6	4/23 1-ITA ITA Ta Notre I Salem, I San Die	VCU Team Regionals, New F eam Final Eight, Prince Dame, Notre Dame, IN NC; 5-University, MS; 6 go, CA	W Iaven, C eton, NJ N; 4-W
1/31 2/1 2/2 2/15 2/22 2/27 2/28 2/29	vs UCSB3 vs. SMU3 at #7 Arizona Princeton Rice vs. #6 Duke4 vs. #9 Arizona State4 vs. #16 Mississippi4	W W W W L 4 L W	6-3 5-2 2-6 9-0 5-1 1-5 3-6 5-1	4/23 1-ITA ITA TA Notre I Salem, I San Die	VCU Team Regionals, New F eam Final Eight, Prince Dame, Notre Dame, IN NC; 5-University, MS; 6 go, CA -95	W Iaven, C eton, NJ N; 4-W
1/31 2/1 2/2 2/15 2/22 2/27 2/28 2/29 3/10	vs UCSB3 vs. SMU3 at #7 Arizona Princeton Rice vs. #6 Duke4 vs. #9 Arizona State- vs. #16 Mississippi4 at Georgia Tech	W W W L 4 L W W	6-3 5-2 2-6 9-0 5-1 1-5 3-6 5-1 9-0	4/23 1-ITA ITA TA Notre I Salem, I San Die 1994 Reco	VCU Team Regionals, New F- eam Final Eight, Prince Dame, Notre Dame, IN NC; 5-University, MS; 6 ga, CA -95 rd: 23-6	W Iaven, C eton, Nj N; 4-W (-at San
1/31 2/1 2/2 2/15 2/22 2/27 2/28 2/29 3/10 3/11	vs UCSB3 vs. SMU3 at #7 Arizona Princeton Rice vs. #6 Duke4 vs. #9 Arizona Statev vs. #16 Mississippi4 at Georgia Tech at #4 Georgia	W W W W L 4 L W W L	6-3 5-2 2-6 9-0 5-1 1-5 3-6 5-1 9-0 1-6	4/23 1-ITA ITA TA Notre I Salem, 1 San Dia 1994 Reco Coac	VCU Team Regionals, New F eam Final Eight, Prince Dame, Notre Dame, IN NC; 5-University, MS; 6 go, CA -95 rd: 23-6 h: Brian Kalbas	W Iaven, C eton, Nj N; 4-W (-at San
1/31 2/1 2/2 2/15 2/22 2/27 2/28 2/29 3/10 3/11 3/14	vs UCSB3 vs. SMU3 at #7 Arizona Princeton Rice vs. #6 Duke4 vs. #9 Arizona State- vs. #16 Mississippi4 at Georgia Tech at #4 Georgia at #12 Tennessee	W W W W L 4 L W W L L	6-3 5-2 2-6 9-0 5-1 1-5 3-6 5-1 9-0 1-6 4-5	4/23 1-ITA ITA TA Notre I Salem, 1 San Did 1994 Reco Coac CAA	VCU Team Regionals, New F eam Final Eight, prince Dame, Notre Dame, IN NC; 5-University, MS; 6 go, CA -95 rd: 23-6 h: Brian Kalbas Champion	W Iaven, C eton, Nj J; 4-W (-at San
1/31 2/1 2/2 2/15 2/22 2/27 2/28 2/29 3/10 3/11	vs UCSB3 vs. SMU3 at #7 Arizona Princeton Rice vs. #6 Duke4 vs. #9 Arizona Statev vs. #16 Mississippi4 at Georgia Tech at #4 Georgia	W W W W L 4 L W W L	6-3 5-2 2-6 9-0 5-1 1-5 3-6 5-1 9-0 1-6	4/23 1-ITA ITA T Notre I Salem, 1 San Dia 1994 Reco Coac CAA NCA	VCU Team Regionals, New F cam Final Eight, Prince Dame, Notre Dame, IN NC; 5-University, MS; 6 go, CA -95 rd: 23-6 h: Brian Kalbas Champion A Tournament	W Iaven, C eton, Nj J; 4-W (-at San
1/31 2/1 2/2 2/15 2/22 2/27 2/28 2/29 3/10 3/11 3/14	vs UCSB3 vs. SMU3 at #7 Arizona Princeton Rice vs. #6 Duke4 vs. #9 Arizona State- vs. #16 Mississippi4 at Georgia Tech at #4 Georgia at #12 Tennessee	W W W W L 4 L W W L L	6-3 5-2 2-6 9-0 5-1 1-5 3-6 5-1 9-0 1-6 4-5	4/23 1-ITA ITA T Notre I Salem, 1 San Dia 1994 Reco Coac CAA NCA	VCU Team Regionals, New F eam Final Eight, prince Dame, Notre Dame, IN NC; 5-University, MS; 6 go, CA -95 rd: 23-6 h: Brian Kalbas Champion	W Iaven, C eton, Nj J; 4-W (-at San
1/31 2/1 2/2 2/15 2/22 2/27 2/28 2/29 3/10 3/11 3/14 3/21	vs UCSB3 vs. SMU3 at #7 Arizona Princeton Rice vs. #6 Duke4 vs. #9 Arizona State- vs. #16 Mississippi4 at Georgia Tech at #4 Georgia at #42 Tennessee Syracuse	W W W W 4 L W W L W	$\begin{array}{c} 6-3\\ 5-2\\ 2-6\\ 9-0\\ 5-1\\ 1-5\\ 3-6\\ 5-1\\ 9-0\\ 1-6\\ 4-5\\ 9-0\\ \end{array}$	4/23 1-ITA ITA T Notre I Salem, 1 San Dia 1994 Reco Coac CAA NCA	VCU Team Regionals, New F cam Final Eight, Prince Dame, Notre Dame, IN NC; 5-University, MS; 6 go, CA -95 rd: 23-6 h: Brian Kalbas Champion A Tournament	W Haven, C eton, Nj S; 4-W. (-at San
1/31 2/1 2/2 2/15 2/22 2/27 2/28 2/29 3/10 3/11 3/14 3/21 3/25	vs UCSB3 vs. SMU3 at #7 Arizona Princeton Rice vs. #6 Duke4 vs. #9 Arizona State- vs. #16 Mississippi4 at Georgia Tech at #4 Georgia at #12 Tennessee Syracuse • Richmond vs. #18 Miami5	W W W W L 4 L W W W W W	$\begin{array}{c} 6-3\\ 5-2\\ 2-6\\ 9-0\\ 5-1\\ 1-5\\ 3-6\\ 5-1\\ 9-0\\ 1-6\\ 4-5\\ 9-0\\ 9-0\\ 9-0 \end{array}$	4/23 1-ITA ITA TT Notre I Salem, 1 San Did I994 Reco Coac CAA NCA 10/14	VCU Team Regionals, New F eam Final Eight, Prince Dame, Notre Dame, IN NC; 5-University, MS; 6 go, CA -95 rd: 23-6 h: Brian Kalbas Champion A Tournament vs. Boston College1	W Haven, C eton, Nj S; 4-W (-at San
1/31 2/1 2/2 2/15 2/22 2/27 2/28 2/29 3/10 3/11 3/14 3/21 3/25 3/28 4/4	vs UCSB3 vs. SMU3 at #7 Arizona Princeton Rice vs. #6 Duke4 vs. #9 Arizona State- vs. #16 Mississippi4 at Georgia Tech at #4 Georgia at #12 Tennessee Syracuse • Richmond vs. #18 Miami5 at Boston College	W W W W L L L W W W L W	$\begin{array}{c} 63\\ 52\\ 26\\ 90\\ 51\\ 15\\ 36\\ 51\\ 90\\ 16\\ 45\\ 90\\ 90\\ 35\\ 71 \end{array}$	4/23 1-ITA ITA TA Notre I Salem, 1 San Dia Coace CAA NCA 10/14 10/14	VCU Team Regionals, New F cam Final Eight, Prince Dame, Notre Dame, IN NC; 5-University, MS; 6 go, CA -95 rd: 23-6 h: Brian Kalbas Champion A Tournament vs. Boston College1 vs. Penn State1 vs. Harvard1	W Haven, C teton, Nj J; 4-W J; 4-W S -at San S S W W W W
1/31 2/1 2/2 2/15 2/22 2/27 2/28 2/29 3/10 3/11 3/14 3/21 3/25 3/28 4/4 4/5	vs UCSB3 vs. SMU3 at #7 Arizona Princeton Rice vs. #6 Duke4 vs. #9 Arizona State- vs. #16 Mississippi4 at Georgia Tech at #4 Georgia at #12 Tennessee Syracuse • Richmond vs. #18 Miami5 at Boston College at Harvard	W W W W L 4 L W W W W L W W W W	$\begin{array}{c} 63\\ 52\\ 26\\ 90\\ 51\\ 15\\ 36\\ 51\\ 90\\ 16\\ 45\\ 90\\ 90\\ 35\\ 71\\ 81\\ \end{array}$	4/23 1-ITA ITA T Notre 1 Salem, 1 San Did 1994 Reco Coace CAA NCAA 10/14 10/15 10/16	VCU Team Regionals, New F team Final Eight, Prince Dane, Notre Dame, IN NC; 5-University, MS; 6 go, CA -95 rd: 23-6 h: Brian Kalbas Champion A Tournament vs. Boston College1 vs. Penn State1 vs. Penn State1 vs. Harvard1 vs. Syracuse2	W Haven, C eton, Nj S; 4-W S-at San
1/31 2/1 2/2 2/15 2/22 2/27 2/28 2/29 3/10 3/11 3/14 3/21 3/25 3/28 4/4 4/5 4/10	vs UCSB3 vs. SMU3 at #7 Arizona Princeton Rice vs. #6 Duke4 vs. #9 Arizona State- vs. #16 Mississippi4 at Georgia Tech at #4 Georgia at #12 Tennessee Syracuse • Richmond vs. #18 Miami5 at Boston College at Harvard • Old Dominion	W W L W W L L L W W W W U L W W W W W W	$\begin{array}{c} 6\text{-}3\\ 5\text{-}2\\ 2\text{-}6\\ 9\text{-}0\\ 5\text{-}1\\ 1\text{-}5\\ 3\text{-}6\\ 5\text{-}1\\ 9\text{-}0\\ 1\text{-}6\\ 4\text{-}5\\ 9\text{-}0\\ 3\text{-}5\\ 7\text{-}1\\ 8\text{-}1\\ 9\text{-}0\\ \end{array}$	4/23 1-ITA ITA TE Notre I Salem, 1 San Die 1994 Reco Coace CAAA NCAA 10/14 10/15 10/16 1/22	VCU Team Regionals, New Fram Final Eight, Prince Dame, Notre Dame, IN NC; 5-University, MS; 6 go, CA -95 rd: 23-6 h: Brian Kalbas: Champion A Tournament vs. Boston College1 vs. Penn State1 vs. Penn State1 vs. Yarcuse2 #6 Duke	W Haven, C eton, Nj S; 4-W, S-at San S S W W W W W W W L
1/31 2/1 2/2 2/15 2/22 2/27 2/28 2/29 3/10 3/11 3/14 3/21 3/25 3/28 4/4 4/5 4/10 5/13	vs UCSB3 vs. SMU3 at #7 Arizona Princeton Rice vs. #6 Duke4 vs. #9 Arizona State- vs. #16 Mississippi4 at #4 Georgia at #12 Tennessee Syracuse • Richmond vs. #18 Miami5 at Boston College at Harvard • Old Dominion vs. #15 Miami6	W W L W W L 4 L W W L L W W W L W W W W W W W W	$\begin{array}{c} 6\text{-}3\\ 5\text{-}2\\ 2\text{-}6\\ 9\text{-}0\\ 5\text{-}1\\ 1\text{-}5\\ 3\text{-}6\\ 5\text{-}1\\ 9\text{-}0\\ 1\text{-}6\\ 4\text{-}5\\ 9\text{-}0\\ 3\text{-}5\\ 7\text{-}1\\ 8\text{-}1\\ 9\text{-}0\\ 5\text{-}4 \end{array}$	4/23 1-ITA ITA TT Notre I Salem, 1 San Die 1994 Reco Coac CAA NCA 10/14 10/14 10/15 10/16 1/22 1/28	VCU Team Regionals, New F- team Final Eight, Prince Dame, Notre Dame, IN NC; 5-University, MS; 6 go, CA -95 rd: 23-6 h: Brian Kalbas Champion A Tournament vs. Boston College1 vs. Penn State1 vs. Harvard1 vs. Syracuse2 #6 Duke • Richmond	W Haven, C teton, Nj S; 4-W G-at San S S W W W W W W W W W W W W
1/31 2/1 2/2 2/25 2/22 2/27 2/28 2/29 3/10 3/11 3/14 3/21 3/25 3/28 4/4 4/5 4/10 5/13 5/14	vs UCSB3 vs. SMU3 at #7 Arizona Princeton Rice vs. #6 Duke4 vs. #9 Arizona State- vs. #16 Mississippi4 at Georgia Tech at #12 Tennessee Syracuse • Richmond vs. #18 Miami5 at Boston College at Harvard • Old Dominion vs. #15 Miami6 vs. #3 Texas6	W W L W W L 4 L W W L W W W L W W W W L L	$\begin{array}{c} 6\text{-}3\\ 5\text{-}2\\ 2\text{-}6\\ 9\text{-}0\\ 5\text{-}1\\ 1\text{-}5\\ 3\text{-}6\\ 5\text{-}1\\ 9\text{-}0\\ 1\text{-}6\\ 4\text{-}5\\ 9\text{-}0\\ 9\text{-}0\\ 3\text{-}5\\ 7\text{-}1\\ 8\text{-}1\\ 9\text{-}0\\ 5\text{-}4\\ 3\text{-}5\\ \end{array}$	4/23 1-ITA ITA TT Notre I Salem, I San Dia 1994 Recco COAC COAC COAC COAC COAC COAC COAC 10/14 10/14 10/15 10/16 1/22 1/28 1/29	VCU Team Regionals, New Fram Final Eight, Prince Dame, Notre Dame, IN NC; 5-University, MS; 6 go, CA -95 rd: 23-6 h: Brian Kalbas Champion A Tournament vs. Boston College1 vs. Penn State1 vs. Harvard1 vs. Syracuse2 #6 Duke • Richmond • Old Dominion	W Haven, C teton, Nj S; 4-W G-at San S S W W W W W W W W W W W W W W
1/31 2/1 2/2 2/25 2/22 2/27 2/28 2/29 3/10 3/11 3/14 3/21 3/25 3/28 4/4 4/5 4/10 5/13 5/14 <i>1-East</i>	vs UCSB3 vs. SMU3 at #7 Arizona Princeton Rice vs. #6 Duke4 vs. #9 Arizona State- vs. #16 Mississippi4 at Georgia Tech at #4 Georgia at #12 Tennessee Syracuse • Richmond vs. #18 Miami5 at Boston College at Harvard • Old Dominion vs. #15 Miami6 vs. #3 Texas6 Region Team Qualifier,	W W W L L W W L W W U L W W U L W W U L	6-3 5-2 2-6 9-0 5-1 1-5 3-6 5-1 9-0 1-6 4-5 9-0 9-0 3-5 7-1 8-1 9-0 5-4 3-5 <i>msburg,</i>	4/23 1-ITA ITA TI Notre I Salem. 1 San Did 1994 Reco Coac CAAA NCAA 10/14 10/14 10/15 10/16 1/22 1/28 1/29 2/10	VCU Team Regionals, New F eam Final Eight, Prince Dane, Notre Dame, IN NC; 5-University, MS; 6 go, CA -95 rd: 23-6 h: Brian Kalbas Champion A Tournament vs. Boston College1 vs. Penn State1 vs. Harvard1 vs. Syracuse2 #6 Duke • Richmond • Old Dominion #10 Kansas	W Haven, C ton, Nj S; 4-W -at San S S S W W W W W W W W W W W W W W W
1/31 2/1 2/2 2/15 2/22 2/27 2/28 2/29 3/10 3/11 3/14 3/21 3/25 3/28 4/4 4/5 4/10 5/13 5/14 5/13 5/14 VA; 2-	vs UCSB3 vs. SMU3 at #7 Arizona Princeton Rice vs. #6 Duke4 vs. #9 Arizona State- vs. #16 Mississippi4 at Georgia at #12 Tennessee Syracuse • Richmond vs. #18 Miami5 at Boston College at Harvard • Old Dominion vs. #15 Miami6 vs. #3 Texas6 Region Team Qualifier, East Region Indoor Tea	W W W W W U U W W U U W W U U U U U U U	6-3 5-2 2-6 9-0 5-1 1-5 3-6 5-1 9-0 1-6 4-5 9-0 9-0 3-5 7-1 8-1 9-0 5-4 3-5 <i>msburg,</i> <i>ampion</i> -	4/23 1-TTA TTA TT Notre I Salem, 1 San Dia 1994 Recco Coace CAAA NCA 10/14 10/14 10/15 10/16 1/22 1/28 1/29 2/10 2/12	VCU Team Regionals, New F team Final Eight, Prince Dame, Notre Dame, IN NC; 5-University, MS; 6 go, CA -95 rd: 23-6 h: Brian Kalbas Champion A Tournament vs. Boston College1 vs. Penn State1 vs. Penn State1 vs. Boston College1 vs. Penn State1 vs. Syracuse2 #6 Duke • Richmond • Old Dominion #10 Kansas #15 Notre Dame	W Haven, C ton, Nj N; 4-W -at San S S S W W W W W W W W W W W W W W W W
1/31 2/1 2/2 2/15 2/22 2/27 2/28 2/29 3/10 3/11 3/14 3/21 3/25 3/28 4/4 4/5 4/10 5/13 5/14 5/13 5/14 VA; 2-	vs UCSB3 vs. SMU3 at #7 Arizona Princeton Rice vs. #6 Duke4 vs. #9 Arizona State- vs. #16 Mississippi4 at Georgia Tech at #4 Georgia at #12 Tennessee Syracuse • Richmond vs. #18 Miami5 at Boston College at Harvard • Old Dominion vs. #15 Miami6 vs. #3 Texas6 Region Team Qualifier,	W W W W W U U W W U U W W U U U U U U U	6-3 5-2 2-6 9-0 5-1 1-5 3-6 5-1 9-0 1-6 4-5 9-0 9-0 3-5 7-1 8-1 9-0 5-4 3-5 <i>msburg,</i> <i>ampion</i> -	4/23 1-ITA ITA TI Notre I Salem. 1 San Did 1994 Reco Coac CAAA NCAA 10/14 10/14 10/15 10/16 1/22 1/28 1/29 2/10	VCU Team Regionals, New F eam Final Eight, Prince Dane, Notre Dame, IN NC; 5-University, MS; 6 go, CA -95 rd: 23-6 h: Brian Kalbas Champion A Tournament vs. Boston College1 vs. Penn State1 vs. Harvard1 vs. Syracuse2 #6 Duke • Richmond • Old Dominion #10 Kansas	W Haven, C ton, Nj S; 4-W -at San S S S W W W W W W W W W W W W W W W
1/31 2/1 2/1 2/2 2/25 2/22 2/27 2/28 2/29 3/10 3/11 3/14 3/21 3/25 3/28 4/4 4/5 4/10 5/13 5/14 <i>t</i> -East VA; 2- ships, F tional In	vs UCSB3 vs. SMU3 at #7 Arizona Princeton Rice vs. #6 Duke4 vs. #9 Arizona State- vs. #16 Mississippi4 at #4 Georgia Tech at #4 Zennessee Syracuse • Richmond vs. #18 Miami5 at Boston College at Harvard • Old Dominion vs. #15 Miami6 vs. #3 Texas6 Region Team Qualifer, East Region Indoor Tea rinceton, NJ; 3-Tucson, door Championship, Maa	W W W W W W W W W W W W W W W W W W W	6-3 5-2 2-6 9-0 5-1 1-5 3-6 5-1 9-0 1-6 4-5 9-0 3-5 7-1 8-1 9-0 5-4 3-5 <i>ampion</i> - 4-Na- WI; 5-at	4/23 1-TTA TTA TT Notre I Salem, 1 San Dia 1994 Recco Coace CAAA NCA 10/14 10/14 10/15 10/16 1/22 1/28 1/29 2/10 2/12	VCU Team Regionals, New F team Final Eight, Prince Dame, Notre Dame, IN NC; 5-University, MS; 6 go, CA -95 rd: 23-6 h: Brian Kalbas Champion A Tournament vs. Boston College1 vs. Penn State1 vs. Penn State1 vs. Boston College1 vs. Penn State1 vs. Syracuse2 #6 Duke • Richmond • Old Dominion #10 Kansas #15 Notre Dame	W Haven, C ton, Nj N; 4-W -at San S S S W W W W W W W W W W W W W W W W
1/31 2/1 2/1 2/2 2/25 2/22 2/27 2/28 2/29 3/10 3/11 3/14 3/21 3/25 3/28 4/4 4/5 4/10 5/13 5/14 <i>t</i> -East VA; 2- ships, F tional In	vs UCSB3 vs. SMU3 at #7 Arizona Princeton Rice vs. #6 Duke4 vs. #9 Arizona State- vs. #16 Mississippi4 at Georgia Tech at #4 Georgia at #12 Tennessee Syracuse • Richmond vs. #18 Miami5 at Boston College at Harvard • Old Dominion vs. #15 Miami6 vs. #3 Texas6 Region Team Qualifier; East Region Indoor Tea Princeton, NJ; 3-Tucson,	W W W W W W W W W W W W W W W W W W W	6-3 5-2 2-6 9-0 5-1 1-5 3-6 5-1 9-0 1-6 4-5 9-0 3-5 7-1 8-1 9-0 5-4 3-5 <i>ampion</i> - 4-Na- WI; 5-at	4/23 1-TTA TTA TT Notre I Salem, 1 San Dia 1994 Recco Coase CAA NCA 10/14 10/15 10/16 1/22 1/28 1/29 2/10 2/12 2/17	VCU Team Regionals, New Fram Final Eight, Prince Dame, Notre Dame, IN NC; 5-University, MS; 6 go, CA -95 rd: 23-6 h: Brian Kalbas: Champion A Tournament vs. Boston College1 vs. Penn State1 vs. Penn State1 vs. Syracuse2 #6 Duke • Richmond • Old Dominion #10 Kansas #15 Notre Dame #41 Syracuse	W Laven, C ton, NJ J; 4-W S S S S W W W W W W W W W W W W W W W
1/31 2/1 2/1 2/2 2/25 2/27 2/28 2/29 3/10 3/11 3/14 3/21 3/25 3/28 4/4 4/5 4/10 5/13 5/14 <i>t</i> -East VA; 2- ships, F tional In Wake F	vs UCSB3 vs. SMU3 at #7 Arizona Princeton Rice vs. #6 Duke4 vs. #9 Arizona State- vs. #16 Mississippi4 at #4 Georgia Tech at #4 Georgia at #12 Tennessee Syracuse • Richmond vs. #18 Miami5 at Boston College at Harvard • Old Dominion vs. #15 Miami6 vs. #3 Texas6 Region Team Qualifier, East Region Indoor Tea rinceton, NJ; 3-Tucson, door Championship, Maa	W W W W W W W W W W W W W W W W W W W	6-3 5-2 2-6 9-0 5-1 1-5 3-6 5-1 9-0 1-6 4-5 9-0 3-5 7-1 8-1 9-0 5-4 3-5 <i>ampion</i> - 4-Na- WI; 5-at	4/23 1-ITA ITA TT Notre I Salem, 1i San Dia 1994 Recoc Coac CAA NCA 10/14 10/14 10/15 10/16 1/22 1/28 1/29 2/10 2/12 2/17 2/19	VCU Team Regionals, New Fram Final Eight, Prince Dame, Notre Dame, IN NC; 5-University, MS; 6 go, CA -95 rd: 23-6 h: Brian Kalbas Champion A Tournament vs. Boston College1 vs. Penn State1 vs. Harvard1 vs. Syracuse2 #6 Duke • Richmond • Old Dominion #10 Kansas #15 Notre Dame #41 Syracuse #14 Wake Forest	W Laven, C ton, NJ N; 4-W S S S S W W W W W W W W W W W W W W W
1/31 2/1 2/1 2/2 2/25 2/27 2/28 2/29 3/10 3/11 3/14 3/21 3/25 3/28 4/4 4/5 4/10 5/13 5/14 <i>t</i> -East VA; 2- ships, F tional In Wake F	vs UCSB3 vs. SMU3 at #7 Arizona Princeton Rice vs. #6 Duke4 vs. #9 Arizona State- vs. #16 Mississippi4 at #4 Georgia Tech at #12 Tennessee Syracuse • Richmond vs. #18 Miami5 at Boston College at Harvard • Old Dominion vs. #15 Miami6 vs. #3 Texas6 Region Team Qualifier, East Region Indore Tea Princeton, NJ; 3-Tucson, door Championship, Maa iorest, Winston-Salem, N	W W W W W W W W W W W W W W W W W W W	6-3 5-2 2-6 9-0 5-1 1-5 3-6 5-1 9-0 1-6 4-5 9-0 3-5 7-1 8-1 9-0 5-4 3-5 <i>ampion</i> - 4-Na- WI; 5-at	4/23 1-ITA ITA TI Notre I Salem, 1 San Did 1994 Reco Coac CAA NCA 10/14 10/15 10/16 1/22 1/28 1/29 2/10 2/12 2/17 2/23 2/24	VCU Team Regionals, New F eam Final Eight, Prince Dare, Notre Dame, IN NC; 5-University, MS; 6 go, CA -95 rd: 23-6 h: Brian Kalbas Champion A Tournament vs. Boston College1 vs. Penn State1 vs. Boston College1 vs. Penn State1 vs. Syracuse2 #6 Duke • Richmond • Old Dominion #10 Kansas #15 Notre Dame #14 Wake Forest #11 Indiana3 #11 Southern Cal3	W laven, C tion, NJ; N; 4-W -at San S S S W W W W W W W W W W W W W W W W
1/31 2/1 2/2 2/15 2/22 2/27 2/28 2/29 3/10 3/11 3/14 3/21 3/25 3/28 4/4 4/5 4/10 5/13 5/14 5/13 5/14 5/13 5/14 VA; 2- ships, F tional h Wake F Tournan	vs UCSB3 vs. SMU3 at #7 Arizona Princeton Rice vs. #6 Duke4 vs. #9 Arizona State- vs. #16 Mississippi4 at Georgia Tech at #4 Georgia at #12 Tennessee Syracuse • Richmond vs. #18 Miami5 at Boston College at Harvard • Old Dominion vs. #15 Miami6 vs. #3 Texas6 Region Team Qualifier, East Region Indoor Tea Princeton, NJ; 3-Tucson, door Championship, Maa iorest, Winston-Salem, N ment, Palo Alto, CA	W W W W W W W W W W W W W W W W W W W	6-3 5-2 2-6 9-0 5-1 1-5 3-6 5-1 9-0 1-6 4-5 9-0 3-5 7-1 8-1 9-0 5-4 3-5 <i>ampion</i> - 4-Na- WI; 5-at	4/23 1-TTA ITA TI Notre I Salem, I San Dia 1994 Reco Coac CAA NCA 10/14 10/15 10/16 1/22 1/28 1/29 2/10 2/12 2/17 2/19 2/23 2/24 2/25	VCU Team Regionals, New Fram Final Eight, Prince Dame, Notre Dame, IN NC; 5-University, MS; 6 go, CA -95 rdt: 23-6 h: Brian Kalbas Champion A Tournament vs. Boston College1 vs. Penn State1 vs. Penn State1 vs. Bastan College1 vs. Penn State1 vs. Syracuse2 #6 Duke • Richmond • Old Dominion #10 Kansas #15 Notre Dame #41 Syracuse #11 Indiana3 #11 Southern Cal3 at #34 Wisconsin3	W laven, C tion, NJ N; 4-W: -at San S S S W W W W W W W W W W W W W W W W
1/31 2/1 2/1 2/2 2/25 2/27 2/28 2/29 3/10 3/11 3/14 3/21 3/25 3/28 4/4 4/5 4/10 5/13 5/14 1-East V/A; 2- ships, F tional Ih Wake F Tournar	vs UCSB3 vs. SMU3 at #7 Arizona Princeton Rice vs. #6 Duke4 vs. #9 Arizona State- vs. #16 Mississippi4 at Georgia Tech at #12 Tennessee Syracuse • Richmond vs. #18 Miami5 at Boston College at Harvard • Old Dominion vs. #15 Miami6 vs. #3 Texas6 Region Team Qualifier, East Region Indoor Tea Princeton, NJ; 3-Tucson, door Championsbip, Mac iorest, Winston-Salem, N ment, Palo Alto, CA -93	W W W W W W W W W W W W W W W W W W W	6-3 5-2 2-6 9-0 5-1 1-5 3-6 5-1 9-0 1-6 4-5 9-0 3-5 7-1 8-1 9-0 5-4 3-5 <i>ampion</i> - 4-Na- WI; 5-at	4/23 1-TTA TTA TT Notre I Salem, 1 San Dia 1994 Recco Coace CAA NCA 10/14 10/15 10/16 1/22 1/28 1/29 2/10 2/12 2/17 2/19 2/23 2/24 2/25 3/5	VCU Team Regionals, New Fram Final Eight, Prince Dame, Notre Dame, IN NC, 5-University, MS; 6 go, CA -95 rd: 23-6 h: Brian Kalbas: Champion A Tournament vs. Boston College1 vs. Penn State1 vs. Penn State1 vs. Syracuse2 #6 Duke • Richmond • Old Dominion #10 Kansas #15 Notre Dame #41 Syracuse #14 Wake Forest #11 Indiana3 #11 Southern Cal3 at #34 Wisconsin3 at #20 San Diego	W Haven, C tion, NJ N; 4-W: -at San S S S S W W W W W W W W W W W W W W W
1/31 2/1 2/1 2/2 2/25 2/22 2/27 2/28 2/29 3/10 3/11 3/14 3/21 3/25 3/28 4/4 4/5 4/10 5/13 5/14 4/5 4/10 5/13 5/14 4/5 4/10 5/13 5/14 4/5 4/10 5/13 5/14 4/5 4/10 5/13 5/14 4/5 4/10 5/13 5/14 7/2 2/2 2/2 2/2 2/2 2/2 2/2 2/2 2/2 2/2	vs UCSB3 vs. SMU3 at #7 Arizona Princeton Rice vs. #6 Duke4 vs. #9 Arizona State- vs. #16 Mississippi4 at Georgia Tech at #4 Georgia at #12 Tennessee Syracuse • Richmond vs. #18 Miami5 at Boston College at Harvard • Old Dominion vs. #15 Miami6 vs. #3 Texas6 Region Team Qualifer, East Region Indoor Tea Princeton, NJ; 3-Tucson, door Championsbip, Mad orest, Winston-Salem, Novent, Palo Alto, CA -93 rds: 13-6	W W W W W W W W W W W W W W W W W W W	6-3 5-2 2-6 9-0 5-1 1-5 3-6 5-1 9-0 1-6 4-5 9-0 3-5 7-1 8-1 9-0 5-4 3-5 <i>ampion</i> - 4-Na- WI; 5-at	4/23 1-TTA ITA TT Notre I Salem, 1 San Dia 1994 Recoc Caaa NCA 10/14 10/15 10/16 1/22 1/28 1/29 2/10 2/12 2/17 2/19 2/23 2/25 3/7	VCU Team Regionals, New Fram Final Eight, Prince Dame, Notre Dame, IN NC; 5-University, MS; 6 go, CA -95 rdt: 23-6 h: Brian Kalbas Champion A Tournament vs. Boston College1 vs. Penn State1 vs. Penn State1 vs. Bastan College1 vs. Penn State1 vs. Syracuse2 #6 Duke • Richmond • Old Dominion #10 Kansas #15 Notre Dame #41 Syracuse #11 Indiana3 #11 Southern Cal3 at #34 Wisconsin3	W Haven, C tion, NJ N; 4-W: -at San S S S S W W W W W W W W W W W W W W W
1/31 2/1 2/2 2/15 2/22 2/27 2/28 2/29 3/10 3/11 3/14 3/21 3/21 3/21 3/21 3/28 4/4 4/5 4/10 5/13 5/14 <i>1-East</i> <i>VA</i> ; 2- <i>sbips</i> , <i>F</i> <i>tional In</i> <i>Wake F</i> <i>Tournan</i>	vs UCSB3 vs. SMU3 at #7 Arizona Princeton Rice vs. #6 Duke4 vs. #9 Arizona State- vs. #16 Mississippi4 at Georgia Tech at #4 Georgia Tech at #12 Tennessee Syracuse • Richmond vs. #18 Miami5 at Boston College at Harvard • Old Dominion vs. #15 Miami6 vs. #3 Texas6 Region Team Qualifier, East Region Indoor Tea Princeton, NJ; 3-Tucson, door Championsbip, Max forest, Winston-Salem, N ment, Palo Alto, CA -93 rd: 13-6 h: Brian Kalbase	W W W W W W W W W W W W W W W W W W W	6-3 5-2 2-6 9-0 5-1 1-5 3-6 5-1 9-0 1-6 4-5 9-0 3-5 7-1 8-1 9-0 5-4 3-5 <i>ampion</i> - 4-Na- WI; 5-at	4/23 1-ITA ITA TT Notre I Salem, 1i San Dia 1994 Recoc Coac CAA NCA 10/14 10/14 10/15 10/16 1/22 1/28 1/29 2/10 2/12 2/17 2/19 2/23 2/24 2/25 3/7 5-4	VCU Team Regionals, New Fram Final Eight, Prince Dame, Notre Dame, IN NC; 5-University, MS; 6 go, CA -95 rd: 23-6 h: Brian Kalbass Champion A Tournament vs. Boston College1 vs. Penn State1 vs. Harvard1 vs. Syncuse2 #6 Duke • Richmond • Old Dominion #10 Kansas #15 Notre Dame #41 Syracuse #14 Wake Forest #11 Indiana3 #11 Southern Cal3 at #34 Wisconsin3 at #20 San Diego Sta	W laven, C tion, NJ, S; 4-W -at San S S S W W W W W W W W W W W W W W W W
1/31 2/1 2/2 2/15 2/22 2/27 2/28 2/29 3/10 3/11 3/14 3/21 3/25 3/28 3/28 4/4 4/5 4/10 5/13 5/14 <i>1-East</i> <i>V</i> :A; 2- sbips, F tional In Wake F Tournal <b>1992</b> <b>Reco</b> <b>Coac</b> <b>Caac</b>	vs UCSB3 vs. SMU3 at #7 Arizona Princeton Rice vs. #6 Duke4 vs. #9 Arizona State- vs. #16 Mississippi4 at Georgia Tech at #4 Georgia at #12 Tennessee Syracuse • Richmond vs. #18 Miami5 at Boston College at Harvard • Old Dominion vs. #15 Miami6 vs. #15 Miami6 vs. #3 Texas6 Region Team Qualifier; East Region Indoor Tea rinceton, NJ; 3-Tucson, door Championsbip, Mad orest, Winston-Salem, Nu- ent, Palo Alto, CA -93 rd: 13-6 h: Brian Kalbas Champion	W W W L L W W W U L W W W U L W W U L W W U L W W U L W W U L C; 6-1	6-3 5-2 2-6 9-0 5-1 1-5 3-6 5-1 9-0 9-0 9-0 3-5 7-1 8-1 9-0 5-4 3-5 msburg, ampion- 4-Na- WI; 5-at NCAA	4/23 1-TTA ITA TI Notre I Salem, I San Did 1994 Reco Coac CAA NCA 10/14 10/15 10/16 1/22 1/28 2/10 2/12 2/17 2/19 2/23 2/24 2/25 3/7 5-4 3/17	VCU Team Regionals, New F team Final Eight, Prince Dame, Notre Dame, IN NC; 5-University, MS; 6 go, CA -95 rd: 23-6 h: Brian Kalbas Champion A Tournament vs. Boston College1 vs. Penn State1 vs. Boston College1 vs. Penn State1 vs. Syracuse2 #6 Duke • Richmond • Old Dominion #10 Kansas #15 Notre Dame #44 Syracuse #14 Wake Forest #11 Indiana3 #11 Southern Cal3 at #34 Wisconsin3 at #20 San Diego at #40 San Diego Sta #15 Vanderbilt	W laven, C tion, NJ S; 4-W -at San S S S W W W W W W W W W W W W W W W W
1/31 2/1 2/2 2/15 2/22 2/27 2/28 2/29 3/10 3/11 3/14 3/21 3/25 3/28 4/4 4/5 4/10 5/13 5/14 4/5 4/10 5/13 5/14 <i>VA</i> ; 2- ships, F tional In Wake F Tournar	vs UCSB3 vs. SMU3 at #7 Arizona Princeton Rice vs. #6 Duke4 vs. #9 Arizona State- vs. #16 Mississippi4 at Georgia at #12 Tennessee Syracuse • Richmond vs. #18 Miami5 at Boston College at Harvard • Old Dominion vs. #15 Miami6 vs. #3 Texas6 Region Team Qualifier, East Region Indoor Tea Princeton, NJ: 3-Tucson, door Championsbih, Maa Jorest, Winston-Salem, N ment, Palo Alto, CA -93 rdt: 13-6 h: Brian Kalbase Champion James Madison1	W W W L L W W W W W W W W W W W W W W W	6-3 5-2 2-6 9-0 5-1 1-5 3-6 5-1 9-0 1-6 4-5 9-0 9-0 3-5 7-1 8-1 9-0 5-4 3-5 msburg, ampion- 4-Na- VI; 5-at NCAA	4/23 1-TTA ITA TI Notre I Salem, 1 San Dia 1994 Reco Coace CAA NCA 10/14 10/15 10/16 1/22 1/28 1/29 2/10 2/12 2/17 2/19 2/23 2/24 2/25 3/5 3/7 5-4 3/17 3/18	VCU Team Regionals, New Fram Final Eight, Prince Dame, Notre Dame, IN NC; 5-University, MS; 6 go, CA -95 rd: 23-6 h: Brian Kalbas Champion A Tournament vs. Boston College1 vs. Penn State1 vs. Penn State1 vs. Barvard1 vs. Syracuse2 #6 Duke • Richmond • Old Dominion #10 Kansas #15 Notre Dame #41 Syracuse #14 Wake Forest #11 Indiana3 #115 Nother Dame #41 Syracuse #14 Wake Forest #11 Indiana3 at #34 Wisconsin3 at #20 San Diego at #40 San Diego Sta #15 Vanderbilt #20 Mississippi	W laven, C tion, NJ N; 4-W: -at San S S S W W W W W W W W W W W W W W W W
1/31 2/1 2/2 2/15 2/22 2/27 2/28 2/29 3/10 3/11 3/14 3/21 3/25 3/28 3/28 4/4 4/5 4/10 5/13 5/14 <i>1-East</i> <i>V</i> :A; 2- sbips, F tional In Wake F Tournal <b>1992</b> <b>Reco</b> <b>Coac</b> <b>Caac</b>	vs UCSB3 vs. SMU3 at #7 Arizona Princeton Rice vs. #6 Duke4 vs. #9 Arizona State- vs. #16 Mississippi4 at Georgia Tech at #4 Georgia at #12 Tennessee Syracuse • Richmond vs. #18 Miami5 at Boston College at Harvard • Old Dominion vs. #15 Miami6 vs. #15 Miami6 vs. #3 Texas6 Region Team Qualifier; East Region Indoor Tea rinceton, NJ; 3-Tucson, door Championsbip, Mad orest, Winston-Salem, Nu- ent, Palo Alto, CA -93 rd: 13-6 h: Brian Kalbas Champion	W W W L L W W W U L W W W U L W W U L W W U L W W U L W W U L C; 6-1	6-3 5-2 2-6 9-0 5-1 1-5 3-6 5-1 9-0 9-0 9-0 3-5 7-1 8-1 9-0 5-4 3-5 msburg, ampion- 4-Na- WI; 5-at NCAA	4/23 1-TTA ITA TI Notre I Salem, I San Did 1994 Reco Coac CAA NCA 10/14 10/15 10/16 1/22 1/28 2/10 2/12 2/17 2/19 2/23 2/24 2/25 3/5 5-4 3/17	VCU Team Regionals, New F team Final Eight, Prince Dame, Notre Dame, IN NC; 5-University, MS; 6 go, CA -95 rd: 23-6 h: Brian Kalbas Champion A Tournament vs. Boston College1 vs. Penn State1 vs. Boston College1 vs. Penn State1 vs. Syracuse2 #6 Duke • Richmond • Old Dominion #10 Kansas #15 Notre Dame #44 Syracuse #14 Wake Forest #11 Indiana3 #11 Southern Cal3 at #34 Wisconsin3 at #20 San Diego at #40 San Diego Sta #15 Vanderbilt	W laven, C tion, NJ S; 4-W -at San S S S W W W W W W W W W W W W W W W W

10/17 vs. Virginia2

VCU

NC State

2/13

2/19

2/20

3/10

3/11

3/14

3/25

3/27

3/28

4/2

4/4

10/18 vs. Dartmouth2

at Syracuse

George Mason

vs. #19 Wake Forest3

vs. Fla International3 W

vs. #17 Mississippi3

vs. #23 Clemson4

at Richmond

James Madison

Boston College

W

W

L

L

T

W

W

W

W

W

L 1-5 5-3 9-0 L 4-5 L 3-6 L 1-5 7-2 9-0 6-3 6-3 9-0 L 3-6 6-3 9-0 L 3-6 8-1 8-1	<ul> <li>3/30 at North Caronna W 8-1</li> <li>3/31 vs. #29 Kentucky4 W 6-0</li> <li>4/8 • James Madison W 9-0</li> <li>4/9 Maryland W 5-1</li> <li>4/11 at #1 Georgia W 5-4</li> <li>4/14 American5 W 6-0</li> <li>4/14 James Madison5 W 5-0</li> <li>4/15 Richmond5 W 5-0</li> <li>4/15 Richmond5 W 5-0</li> <li>4/15 Richmond5 W 5-0</li> <li>4/15 Richmond5 L 2-5</li> <li>1-ITA Team Regionals, Philadelphia, PA; 2-</li> <li>1/17 Team Regionals, Philadelphia, PA; 2-</li> <li>17.A Team Regionals, Princeton, NJ; 3-ITA</li> <li>National Indoor Championship, Madison, WI,</li> <li>4-Chapel Hill, NC; 5-CAA Tournament,</li> <li>Williamsburg, VA; 6-NCAA Tournament,</li> <li>Malibu, CA</li> </ul>
nurg, VA; nia, PA; 3- nceton, NJ	1996 Record: 20-8 Coach: Brian Kalbas
8-1 8-0 5-2 1. 2-6 7-2 9-0 1. 2-7 6-3 1. 0-9 1. 4-5 1. 3-6 7-2 7-2 8-1 9-0 8-1 5-4 6-0 6-0 6-0 5-4 7-2 NJ; 3-at I-Winston- San Diego,	CAA Champion           1/20         North Carolina         W         8-1           1/21         • Old Dominion         W         9-0           1/28         • James Madison         W         7-0           2/2         at #25 Kansas         W         4-3           2/3         vs. #16 Notre Damel         L         3-4           2/17         Maryland         W         7-2           2/23         vs. #16 Notre Damel         L         3-4           2/17         Maryland         W         7-2           2/23         vs. #16 Notre Damel         L         1-6           2/24         vs. #9 Tennessee2         W         6-1           3/5         at #20 Wisconsin2         L         1-6           2/24         vs. #9 Tennessee2         W         6-1           3/5         at #40 San Diego St.         W         6-3           3/14         Baylor         W         8-1           3/16         #50 Syracuse         W         6-0           3/21         #38 NCU         W         7-2           3/30         at #12 Mississippi         L         2-7           3/30         at #12 Mississipi
4.1 4.0 4.1 L 2-6 8-1 9-0 6-3 5-4 L 1-5 L 4-5 S-4 L 2-7 W 5-4 L 2-7	I 997         Record: 23-7         Coach: Brian Kalbas         CAA Champion         NCAA Tournament         1/19       •Old Dominion       W       9-0         1/19       •Old Dominion       W       9-0         1/26       at #51 Syracuse       W       9-0         1/31       #20 Kansas       W       9-0         2/2       #3 Duke       W       5-4         2/14       #37 Maryland       W       8-1         2/16       #21 Alabama       L       4-5         2/19       vs. #15 Vanderbilt1       L       3-4         2/21       vs. #15 Vanderbilt1       L       3-4         2/20       vs. #15 Vanderbilt1       L       3-4         2/21       vs. #21 Alabama1       W       5-2         2/28       #25 Miami       W       6-0         3/2       #6 Mississippi       W       5-4         3/8       at #5 Texas       L       3-5         3/9       vs. #7 Pepperdine2       W       6-3         3/12       at #26 San Diego       W       9-0         3/23       #51 NC State       W       9-0

	110	#10 Mi-1 2	т	4 5
	4/6	vs. #19 Michigan3	L	4-5
	4/10	• at VCU	W	6-0
	4/14	#29 Harvard	W	6-3
	4/18	vs. VCU4	W	5-0
	4/19	at Old Dominion4	W	5-0
	4/20	vs. #52 Richmond4	W	5-0
	5/9	vs. #53 Richmond5	W	5-0
	5/10	at #35 Brown5	W	5-0
	5/11	vs. #28 Harvard5	W	5-3
	5/15	vs. #5 Georgia6	W	5-0
?-	5/16	at #2 Stanford6	L	0-6
4	1-ITA	National Indoor Champ	ionship	Madi
I;		I; 2-Austin, TX; 3-Notre		
t,		Tournament, Norfolk, V		
t,				NCAA
,		ment, Stanford, CA	-,	
	1011111	noni, oranjora, c. i		
	1998	2		
		, ord: 23-9		
		ch: Brian Kalba	~	
			5	
		Champion		
		A Tournament		
	1/25	George Washington	W	9-0
	1/25	<ul> <li>James Madison</li> </ul>	W	8-1
	1/31	Syracuse	W	8-1
	2/1	#23 Miami	W	6-3
	2/10	<ul> <li>Old Dominion</li> </ul>	W	8-1
	2/14	#4 Texas	W	5-4
	2/15	• VCU	W	6-3
	2/19	vs. #2 UCLA1	W	6-3
	2/20	vs. #3 Duke1	L	1-6
	2/21	vs. #12 Tennessee1	L	4-5
	2/28	at #3 Duke	L	4-5
	3/1	at #57 NC State	w	5-4
	3/7	vs. #14 BYU2	Ľ	4-5
	3/8	at #27 Kansas	L	3-5
	3/13	vs. #1 Florida3	L W	3-6
	3/14	at #37 UNLV		5-4
	3/20	Iowa	W	7-2
	3/28	vs. #17 Vanderbilt4	L	1-5
	3/29	at #7 Mississippi	L	4-5
	4/4	#16 Notre Dame	W	6-3
	4/5	#10 Wake Forest	W	5-4
	4/9	at Maryland	W	5-1
	4/11	Virginia Tech	W	8-1
	4/17	American5	W	6-0
	4/18	Old Dominion6	W	6-0
	4/19	#23 VCU5	W	5-1
	4/26	at #29 Harvard	W	8-1
	5/15	vs. #53 Richmond7	W	5-1
r	5/16	at #39 Virginia Tech	7 W	5-1
у,	5/17	vs. #24 VCU7	W	5-3
<i>,</i>	5/21	vs. #6 California8	W	5-3
<i>.</i>	5/22	vs. #4 Georgia8	L	2-5
´		National Indoor Champ		
- 1		T; 2-Lawrence, KS; 3-La		
		ersity, MS; 5-CAA		nament,
		nsburg, VA; 6-CAA		
		nd, VA; 7-NCAA B		
		burg, VA; 8-NCAA		
			1041	numeni,
	50000 1	Bend, IN		
	1000			
	1999 Bocc	, ord: 21-7		
	-			
		ch: Brian Kalba	,	
			-	
	NCA	A Tournament	-	

САА	Champion			
NCA	A Tournament			
1/23	Marshall	W	9-0	
1/24	<ul> <li>James Madison</li> </ul>	W	9-0	
1/24	George Washington	W	9-0	
1/29	#2 Duke	W	5-4	
1/31	#17 Kansas	W	6-3	
2/13	#22 Miami	W	6-3	
2/14	#57 Harvard	W	7-2	
2/18	vs. #13 USC1	W	5-4	
2/19	vs. #5 Stanford1	L	1-7	
2/20	vs. #11 Vanderbilt1	L	4-5	
2/26	#43 Maryland	W	5-1	
2/27	• American	W	8-0	
2/28	#65 Alabama	W	8-1	

2007-08 TRIBE WOMEN'S TENNIS

Tribe

at #9 Wake Forest

at #17 Notre Dame W

L 4-5

8-1

3/29

4/5

4-5

5-1



# **MATCH-BY-MATCH RESULTS**

2007-08 TRIBE WOMEN'S TENNIS

3/7 3/9 3/13 3/20 3/23	at #33 San Diego at #10 UCLA vs. #63 Iowa at Syracuse • #44 VCU	W L W W	8-0		
3/26 4/2 4/3	#14 Mississippi vs. #41 Baylor2 at #9 Texas	W L	4-5 5-4 1-5		
4/10 4/11 4/16	vs. BYU at #15 Notre Dame vs. George Mason3	W L W	8-1 4-5 6-0		
4/17 4/18	0	W W W	5-1 5-0		
5/16 #T20 Fresno State4 L 3-5 1-ITA National Indoor Championship, Madi- son, WI; 2-Austin, TX; 3-CAA Tournament,					
Richmond, VA; 4-NCAA Tournament, Wil- liamsburg, VA (Dillard Courts)					
2000	D				

#### Record: 20-9 **Coach: Brian Kalbas CAA Champion**

NCAA Tournament				
1/22	#75 Syracuse	W	8-1	
1/23	<ul> <li>#60 Richmond</li> </ul>	W	9-0	
1/23	• UNCW	W	9-0	
1/29	at #5 Georgia	L	0-9	
2/9	#5 Duke	W	6-3	
2/12	<ul> <li>East Carolina</li> </ul>	W	9-0	
2/12	<ul> <li>James Madison</li> </ul>	W	9-0	
2/17	vs. #17 Notre Dame1	L 2-5	5	
2/18	vs. #14 S. Carolina1	W	4-3	
2/19	vs. #15 Tennessee1	W	5-2	
3/1	at #28 North Carolina	ιW	6-3	
3/7	at #10 Arizona State	L	2-7	
3/9	at St. Mary's (CA)	W	7-1	
3/10	at #4 California	L	3-6	
3/15	#T56 Iowa	W	7-2	
3/18	vs. #12 Vanderbilt	L	3-6	
3/19	at #16 Mississippi	W	5-2	
3/22	• #26 VCU	W	7-2	
3/26	<ul> <li>at George Mason</li> </ul>	W	9-0	
3/26	<ul> <li>at American</li> </ul>	W	8-1	
4/1	#4 Wake Forest	L	3-6	
4/8	#9 Texas	L	2-6	
4/9	#14 Notre Dame	L	3-6	
4/14	vs. UNCW2	W	6-0	
4/15	vs. Old Dominion2	W	5-0	
4/16	vs. #40 VCU2	W	5-2	
4/21	vs. Virginia Tech	W	7-1	
5/12	Loyola3	W	5-0	
5/13	#18 Tennessee3	L	3-5	
	National Indoor Champi			
	VI; 2-CAA Tournamen			
VA; 3-NCAA Tournament, Williamsburg,				
VA (2	Adair Courts)			
2001				

#### 2001 Record: 10-12 **Coach: Brian Kalbas**

1/21	Marshall	W	6-1
1/25	• #75 Old Dominion	W	5-2
1/28	at #8 Wake Forest	L	2-5
2/11	• American	W	5-2
2/11	<ul> <li>George Mason</li> </ul>	W	7-0
2/24	#68 Maryland	W	5-2
2/28	#19 North Carolina	L	2-5
3/3	at #6 Texas	L	2-4
3/6	at #9 Pepperdine	L	0-7
3/8	at #12 Southern Cal	L	2-5
3/16	#30 Mississippi	L	3-4
3/22	at #2 Duke	L	0-7
3/24	•at Richmond	W	6-1
3/31	vs. #32 Iowa1	L	3-4
4/1	at #7 Notre Dame	L	0-7
4/5	<ul> <li>at James Madison</li> </ul>	W	7-0
4/7	• at UNCW	W	7-0
4/7	<ul> <li>at East Carolina</li> </ul>	W	7-0

			_
4/9	#20 South Alabama	L	3-4
4/14	• at #42 VCU	L	3-4
4/21	~	W	4-0
4/22	vs. #45 ODU2 re Dame, IN; 2-CAA	L Tour	0-4 nament,
	ond, VA	1000	ameni,
	-		
2002			
	ord: 19-8 abs Brian Kalba	_	
	ch: Brian Kalbas A Champion	5	
	A Tournament		
1/20	#36 Pennsylvania	W	5-2
1/26	#9 Northwestern	W	6-1
2/3	Temple	W	7-0
$\frac{2}{3}$	James Madison	W	7-0
2/12 2/17	• #47 VCU #74 Richmond	W W	4-3 7-0
2/17		W	7-0
2/20	at #10 North Carolina	ı L	1-6
2/23	#6 Wake Forest	L	2-4
2/24	#25 Miami (FL)	W	4-3
3/3 3/6	at #8 Arizona State at #41 UNLV	L L	1-6 1-5
3/9	at #42 Pepperdine	W	6-1
3/17	at #60 Maryland	W	5-1
3/23	vs. #24 S. Alabama1	W	5-2
3/24	at #25 Mississippi	W	6-1
3/28	#4 Duke	L	1-6
3/30 4/2	Penn State • at Old Dominion	W W	7-0 4-3
4/4	Marshall	W	6-1
4/7	#12 Texas	L	3-4
4/13	#25 Notre Dame	L	2-5
4/19		W	4-0
4/20 4/21	vs. James Madison2 #21 VCU3	W W	4-0 4-3
4/27	Virginia Tech	W	7-0
5/11	vs. #40 Clemson4	L	3-4
1-Unit	versity, MS; 2-CAA	Tour	nament,
	ond, VA; 3-CAA Tour		
	urg, VA (McCormack-N ); 4-NCAA Tournament,		
lem, N		, w m	1011-34-
,			
2003			
	ord: 25-6 abs Brian Kalbar	_	
	ch: Brian Kalbas AA Tournament		
	#T75 Marshall	w	7-0
	#36 Mississippi	W	7-0
1/26	#6 Arizona State	L	1-6
2/2	• UNCW	W	7-0
2/2	James Madison     #10 California1	W	7-0
2/6 2/7	vs. #10 California1 at #27 Wisconsin1	L W	0-7 5-2
2/8	vs. #34 Kentucky1	W	4-3
2/15	#7 North Carolina	L	3-4
2/22	vs. #51 Minnesota2	W	6-1
2/23	at #42 Wake Forest	W	5-2
3/1 3/4	at #15 Northwestern at #3 Stanford	W L	4-3 2-5
3/4 3/6	at #16 Fresno State	W	2-5 5-2
3/16	#63 Maryland	W	6-1
3/16	• George Mason	W	7-0
3/22	vs. Iowa3	W	7-0
3/23 3/29	at #27 Notre Dame	W	4-3 7-0

3/29 American

5/9 Temple5

5/15 vs. #3 Duke6

4/1

4/1 • Old Dominion

4/6 #19 Miami (FL)

4/13 at #33 Texas 4/18 vs. George Mason4 W 4-0 4/19 vs. James Madison4 W 4-0 4/20 vs. #13 VCU4

George Washington W

5/10 #14 South Alabama5 W 4-1

4/5 #61 Virginia Tech W

4/12 at #30 Texas A&M W

1-ITA National Indoor Championship, Madison, WI; 2-Winston-Salem, NC; 3-Notre Dame, IN; 4-CAA Tournament, Richmond, VA; 5-NCAA Tournament, Williamsburg, VA; 6-NCAA Tournament, Gainesville, FL

#### 2004 Record: 20-13 **Coach: Kevin Epley** CAA Champion NCAA Tournament

1/18	George Washington	W	7-0
1/18	Richmond	W	7-0
1/24	#27 Texas	L	3-4
1/25	#14 Northwestern	L	2-5
1/31	vs. #29 Georgia Tech1	W	4-3
2/1	vs. #75 Rice1	W	7-0
2/5	vs. #2 Stanford2	L	1-6
2/6	vs. #23 Tennessee2	W	4-3
2/7	vs. #45 BYU2	L	3-4
2/14	#63 LMU	W	7-0
2/14	Temple	W	7-0
2/22	#45 Pennsylvania	W	4-3
2/22	<ul> <li>James Madison</li> </ul>	W	6-1
2/27	#42 Wake Forest	L	2-5
2/29	#52 Ohio State	L	3-4
3/3	at #5 North Carolina	L	1-6
3/7	at #75 South Florida	W	4-3
3/9	at #20 Miami (FL)	L	1-6
3/11	at #3 Florida	L	0-7
3/15	#41 South Alabama	L	2-4
3/17	#24 Oklahoma	L	3-4
3/21	Boston University	W	5-2
3/30	at #68 Maryland	L	2-5
4/4	• at ODU3	W	4-3
4/10	#23 Notre Dame	W	4-3
4/14	• #53 VCU	W	5-2
4/17	at #65 Virginia Tech	W	6-1
4/17	vs. ETSU4	W	4-0
4/23	Towson5	W	4-0
4/24	UNCW5	W	4-0
4/25	#51 VCU5	W	4-3
5/14	vs. #22 Illinois6	W	4-2
5/15	at #4 Duke6	L	0-4
1-Mini	nesota Court Classic, Mini	neapoli.	, MN;
	National Indoor Champi		
	7; 3-Owl's Creek County		
	each, VA; 4-Blacksburg,		
	ament, Williamsburg, V2	4; 6-N	ICAA
Tourna	ament, Durham, NC		

2005 Record: 20-6 **Coach: Kevin Epley** CAA Champion

NC/	A Tournament	t	
1/23	ETSU	W	7-0
1/23	Richmond	W	7-0
1/30	West Virginia	W	7-0
2/11	at #5 Northwestern	L	2-5
2/12	at #65 Ohio State	W	6-1
2/26	#53 Virginia	W	6-1
2/27	#16 Clemson	W	6-1
3/2	at #5 Duke	W	4-3
3/6	at #14 Tulane	W	5-2
3/9	vs. #57 Penn1	W	6-1
3/12	at #30 UNLV	W	5-2
3/20	at #33 Wake Forest	L	0-7
3/27	#59 Maryland	W	5-2
4/1	#50 South Florida	W	5-2
4/2	#52 Fresno State	W	6-1
4/3	Virginia Tech	W	7-0
4/6	• at #48 VCU	W	6-1
4/9	at #31 Notre Dame	L	3-4
4/13	<ul> <li>Old Dominion</li> </ul>	W	7-0
4/16	at #11 Texas	L	0-7
4/17	at #19 TCU	L	1-6
4/22	vs. Towson2	W	4-0
4/23	vs. UNCW2	W	4-0
4/24	vs. #54 VCU2	W	4-2

5/13 vs. #34 Wisconsin3 W 4-1 5/14 at #11 Clemson3 L 0-4 1-Las Vegas, NV; 2-CAA Tournament, Huntington Park TC (Newport News, VA); 3-NCAA Tournament, Hoke Sloan Tennis Center (Clemson, SC)

#### 2006 Record: 16-9 **Coach: Kevin Epley** NCAA Tournament

1407		-		
1/22	Air Force	W	7-0	
1/26	at #7 Georgia	L	3-4	
1/28	ETSU	W	7-0	
1/28	West Virginia	W	7-0	
2/5	Coll. of Charleston	W	7-0	
2/5	<ul> <li>James Madison</li> </ul>	W	7-0	
2/10	#49 Illinois	W	7-0	
2/12	at #34 Clemson	L	3-4	
2/16	#5 Duke	W	4-3	
2/26	at #69 Virginia	W	4-3	
3/4	at #33 Maryland	W	5-2	
3/8	at #35 Fresno State	L	3-4	
3/9	at #1 Stanford	L	1-6	
3/13	#10 Texas	L	2-5	
3/17	#19 TCU	W	5-2	
3/18	#18 Wake Forest	L	2-5	
3/19	#16 Harvard	W	4-3	
3/25	at #73 Marshall	W	6-1	
4/5	<ul> <li>at Old Dominion</li> </ul>	W	6-1	
4/7	Rice	W	7-0	
4/12	• #19 VCU	L	3-4	
4/21	vs. Delaware1	W	5-0	
4/22	vs. Old Dominion1	W	4-0	
4/23	vs. #14 VCU1	L	1-4	
5/12	vs. #37 NC State2	L	3-4	
1CAA Tournament, Huntington Park TC				
(Newport News, VA); 2-NCAA Tournament,				
Richmond, VA)				

#### 2007 Record: 22-3 **Coach: Kevin Epley CAA Champions NCAA Tournament**

1/27	ETSU	W	7-0		
1/28	#25 Virginia	W	5-2		
2/09	at Illinois	W	6-1		
2/10	vs. #1 Georgia Tech1	W	4-3		
2/11	at #35 Purdue	W	5-2		
2/14	#32 Maryland	W	5-2		
2/16	#58 Marshall	W	7-0		
2/18	Ohio State	W	6-1		
3/2	at #61 Harvard	W	6-1		
3/11	at #46 Denver	W	7-0		
3/12	at Air Force	W	7-0		
3/14	at #29 Colorado	L	3-4		
3/21	at #14 Wake Forest	W	5-2		
3/24	#60 Penn	W	7-0		
4/4	Old Dominion *	W	5-2		
4/6	#11 Northwestern	L	3-4		
4/7	Winthrop	W	7-0		
4/10	at #26 VCU *	W	4-3		
4/14	Richmond	W	7-0		
4/20	vs. Towson2	W	4-0		
4/21	vs. Georgia State2	W	4-0		
4/22	vs. #26 VCU2	W	4-0		
5/11	Richmond3	W	4-0		
5/12	#19 Wake Forest 3	W	4-1		
5/18	#2 Georgia4	L	1-4		
1 - at Champaign, Ill.; 2 - CAA Champi-					
onship (Newport News, Va.); 3 - NCAA					
Regional (Williamsburg, Va.); 4 - NCAA					
Cham	bionships (Athens, Ga.)				

W 7-0

7-0

6-1

4-3 W 5-2

L 3-4

L 0-5

W 6-1

W 5-2

W 4-0

# ITA HALL OF FAME

#### ITA Women's Collegiate Tennis Hall of Fame Inductees

#### 1995

Pauline Betz Addie Althea Gibson Doris Hart Shirley Fry Irvin Billie Jean King Helen Lewis Betsy Nagelsen McCormack Mark Hume McCormack Dr. Anne Pittman Hazel Hotchkiss Wightman

#### 1996

Margaret Varner Bloss E. Marguerite Chesney Louise Brough Clapp Margaret Osborne duPont Helen Hull Jacobs Dr. Joan D. Johnson Eve F. Kraft Helen Wills Moody Roark

#### 1997

Lois Blackburn Bryan Donna Floyd Fales Carole Caldwell Graebner Darlene Hard Virginia Mack

#### 1998

Florence 'Flo' Blanchard Dorothy Bundy Cheney Gladys M. Heldman Julie M. Heldman Margaret 'Peggy' Michel Mildred B. West

#### 1999

Janet Hopps Adkisson Tory Ann Fretz Nancy Pearce Jeffett Fern 'Peachy' Kellmeyer

#### 2000

Julie Anthony Emilie Burrer Foster Jane Albert Willens Patricia Henry Yeomans

#### 2002

Pam Richmond Champagne Laura DuPont Ann Valentine Betty Rosenquest Pratt Nancy Reed Jeanne Arth

#### 2004

Barbara Scofield Davidson Belmar Gunderson Barbara Jordan Kathryn Jordan

**2006** 

Frank Brennan Lori McNeil Stephanie Tolleson Madge "Bunny" Vosters The ITA Women's Collegiate Tennis Hall of Fame was created to celebrate the milestones in women's collegiate tennis, from the early struggles for recognition to the achievement of full-fledged intercollegiate competition. Established by the Intercollegiate Tennis Association, the Hall of Fame is operated by the College of William and Mary and is housed in the McCormack-Nagelsen Tennis Center on the William and Mary campus.

The Hall of Fame aspires to preserve the history and further the development of women's intercollegiate tennis through the collection of printed materials, trophies, photographs, equipment and other significant items.

Each year, the Hall of Fame enshrines exceptional players, coaches and contributors in women's intercollegiate tennis. The ITA Hall of Fame Committee selects inductees from the following categories:

- · Outstanding collegiate players
- Players who attended college and had a significant impact on women's tennis
- · Outstanding collegiate coaches
- Individuals or corporations playing a major role in the development of women's intercollegiate tennis





Millie West serves as the curator of the ITA Women's Collegiate Tennis Hall of Fame. An integral part of William and Mary athletics for more than 40 years, she is currently Director of Special Projects for W&M, after retiring in 1991 as the College's Associate Athletics Director. West also served as Women's Athletics Director and coached both tennis and swimming in her tenure.

A highly successful fundraiser, she has been a key in the success of the four BASF Wightman Cup tennis tournaments held at the College, as well as the annual Joseph J. Plumeri/W&M



Pro-Am golf tournament which has reaped great benefits for the Tribe. West coordinated W&M's Indoor Tennis Center Project, which brought the state-of-the-art McCormack-Nagelsen Tennis Center to the Williamsburg campus. She was inducted into the ITA Women's Collegiate Tennis Hall of Fame in 1998, and has also been selected to the William and Mary and Mid-Atlantic Tennis Hall of Fame.


A 1957 graduate of Georgia College, West received that school's Alumni Achievement Award. She serves on executive committees for the Virginia Sports Hall of Fame and Williamsburg Community Health Foundation and is a member of the Old Point National Bank Advisory Board.

#### Contact the Hall of Fame

705 South Henry Street Williamsburg, VA 23187

Phone: (757) 221-3331 Fax: (757) 221-1730 Email: mbwest@aol.com Web Site: www.ITAHallofFame.com





William and Mary lost a favorite son on May 16, 2003, with the death of **Mark Hume Mc-Cormack**, a 1951 graduate of the College. Mc-Cormack had been in coma since January after suffering a heart attack. Named by ESPN as one of the century's most influential people in the business of sport, he revolutionized the world of sports marketing with the founding of International Management Group (IMG).

A devoted and dedicated supporter of Tribe athletics, he and his wife, Betsy Nagelsen founded W&M's McCormack-Nagelsen Tennis Center, endowed a tennis scholarship and were continuing sponsors of the ITA Women's Tennis Hall of Fame. Also a member of W&M's Board of Visitors, McCormack chaired the College's fund-raising campaign in 1993 that raised \$153 million and was the honorary chair of the College's current \$500 million campaign.

## WILLIAM AND MARY REFLECTS ON THE LIFE OF MARK MCCORMACK

"Mark McCormack was truly an honored son of the College. Few individuals in the course of their lifetime have the chance to see and feel and know the influence they have had on the quality and character of an institution. Mark's influence on William and Mary can be seen not only in the physical buildings he made possible by his generosity, but in the highest level of excellence he expected from his alma mater and from those of us fortunate enough to call him a friend." —Former W&M President Timothy J. Sullivan

"Obviously his loss is enormous, to both the athletics department and the general campus community. He was an icon and a founder of an industry and his generosity touched many within the W&M community. What made Mark even more special was, despite his hectic schedule, he always found the time to show a special interest in the lives of our student-athletes and took the time to establish lasting personal relationships."

–W&M Director of Athletics Terry Driscoll

"There is no way that I can adequately express the loss of a person like Mark Mc-Cormack. He was a devoted contributor of time, resources and talent to the College of William and Mary, and especially the men's and women's tennis programs. —W&M Director of Special Projects Millie West

"Personally, the area that impressed me most about Mark McCormack was that he always wanted to blend in and not stand out. He came to the tennis center he built for our program and would just want to watch, he wasn't out to call attention to himself or make himself look impressive. Professionally, he was the W&M men's tennis program. He donated the money and vision to build the best tennis center in the nation, but he also gave the program much more in terms of his time and interest in its progress and success."

–W&M Head Men's Tennis Coach Peter Daub

"There are not enough words to describe what Mark McCormack has done for me and the W&M women's tennis program. His generosity and support played a direct role in all of pur team's successes. One of the many traits that I truly admired was his ability to treat everyone with respect and make them feel special and appreciated."

—Former W&M Head Women's Tennis Coach Brian Kalbas



Mark McCormack with W&M's Director of Special Projects Millie West and former president Timothy J. Sullivan.



Mark McCormack provided the funding for the McCormack-Nagelsen Tennis Center, one of the finest indoor college tennis facilities in the nation.

# **TRIBE ATHLETICS**



#### **ATHLETIC SUCCESS**

The 2006-07 season was another strong year for the College, as Tribe teams added four more CAA titles to bring the school's all-time league-leading total to 88.

The men's cross country squad won its seventh consecutive CAA crown in the fall, while the women's cross country team won its fourth straight. The women's swimming team won its first CAA Championship, while the women's tennis team added its 19th all-time CAA crown in the spring.

Individually, the women's tennis doubles team of Megan Moulton-Levy and Katarina Zoricic reached the title match of the NCAA Doubles Championship, earning All-America honors. Katie Radloff became the first female swimmer to advance to the NCAA's since 1983. Additionally, Keith Bechtol raced to a 14thplace finish in the 10,000m, while Bonnie Meekins placed 16th in the heptathlon at the NCAA Track and Field Championships.

#### ACADEMIC **EXCELLENCE**

The Tribe's athletic accomplishments do not come at the expense of its student-athlete's academic responsibilities.

This year, the NCAA honored 13 W&M teams as recipients of its public recognition award. The Tribe teams recognized are baseball, men's and women's cross country, football, men's and women's golf, men's and women's gymnastics, men's and women's indoor and outdoor track and field

and volleyball. Additionally, in the latest NCAA graduation rate reports, three Tribe teams posted 100% graduation rates, including football, women's basketball and women's cross country/track.

Since 1992, 39 student-athletes have been designated Academic All-Americans, including three in the past academic year. Keith Bechtol (men's track) was a First-Team selec-tion, Ryan Overdevest (men's soccer) was a Second-Team selection and Anna Young (women's soccer) was a Third-Team selection.

In 2002-03, the CAA created a Scholar-Athlete of the Year Award in each of its sports, and not surprisingly, W&M has set the pace with 22 winners. Bechtol was the CAA Scholar-Athlete of the Year in both cross country and track and field, bringing his career award total to five. Meghan Bishop (women's cross country) earned her fourth CAA Scholar-Athlete of the Year award in the fall in cross

In addition, four of W&M's five Rhodes scholars participated in varsity sports.



Tell


















# ATHLETIC ADMINISTRATION



## Terry Driscoll Athletics Director

Under the steady guidance and watchful eye of Terry Driscoll, the William and Mary Athletics Department has solidified its standing as one of the nation's preeminent broad-based programs. As Driscoll enters his 12th year as athletics director, he has overseen an unprecedented era of improvement in terms of funding and facilities while also maintaining the College's rich history of producing well-rounded student-athletes.

Driscoll oversees a program that William and Mary President Gene Nichol proclaimed "The nation's gold standard" when it came to balancing academic demands with athletic success. One of the department's stated goals each year is to finish among the top 100 in the annual Director's Cup rankings, which has happened in all but one of the years that Driscoll has been the director.

In the last four years alone, the Tribe's program has combined for a total of 19 Colonial Athletic Association (CAA) titles. This past season, W&M claimed four CAA titles (Men's and Women's Cross Country, Women's Swimming and Women's Tennis). In 2004-05, the Tribe captured five CAA championships and an Atlantic 10 Football title. As recently as 2002-03, W&M had a school-record 10 teams compete in the NCAA Tournament, with four teams winning conference titles and six that finished in the top 25 at the end of their respective seasons. Overall, no team in the CAA can claim more all-time league championships than the 88 William and Mary has earned.

As impressive as the athletic accomplishments have been during Driscoll's tenure, the program's academic successes have been even greater. In the NCAA's inaugural (2004) APR rankings, a measurement of academic progress based on academic eligibility, retention, and graduation of student-athletes, W&M was fourth in the nation overall and first among institutions offering athletic performance-based scholarships. Additionally, the Tribe football team has twice posted a 100 percent graduation rate, while the majority of the program's squads have consistently ranked among the nation's finest in terms of graduation. In 2002, the CAA started recognizing Scholar-Athletes of the Year for each of the 22 sports it sponsors, and the College has had a conference-high 22 individuals receive the honor.

Despite the many academic and athletic successes, Driscoll's impact on the program has been equally impressive in terms of physical and financial improvements. Since taking over as athletics director, Driscoll has overseen the construction of more than \$20 million in new facilities, including Plumeri Park (baseball), Albert-Daly Field (soccer, lacrosse) and the Busch Courts (tennis). The total increased significantly when Driscoll announced plans to build the \$11 million, 30,000-square foot Jimmye Laycock Football Center at Zable Stadium, which is scheduled to open in time for the 2008 season. This impressive structure follows closely on the heels of the installation of a \$650,000 permanent lighting system (2006) and an \$840,000 state-of-theart Field Turf Pro artificial playing surface (2006) inside the stadium. Yet another significant upgrade will be unveiled inside the venerable structure for 2007, as the department will install an \$800,000-plus brand new video scoreboard by the season opener.

In addition to the physical structures, Driscoll has also worked with the Associate Athletics Director for Development, Bobby Dwyer, to increase the annual fundraising totals for non-capital projects from \$1.36 million in 1995 to the current annual total of approximately \$2.7 million.

A true student-athlete himself, Driscoll's leadership skills were developed during his collegiate years. As a student-athlete at Boston College, Driscoll captained the basketball team to the National Invitation Tournament Finals as a senior, and was named the tournament MVP. In addition to being named an All-American, his success in the classroom as a biology major garnered him an Academic All-America honor.

After graduating from BC, he was the fourth overall pick of the 1969 NBA Draft, selected by the Detroit Pistons, just three spots after the Milwaukee Bucks chose UCLA's Lew Alcindor, later to be known as Kareem Abdul-Jabbar. Driscoll chose to play a year in Italy first, but then returned to the U.S. to play for the Pistons, Washington Bullets and Milwaukee Bucks before going back to Italy as a player and then coach until 1980. Driscoll then entered the corporate world in 1980, working for Kazmaier Associates, Inc., an international sporting goods sales and sports marketing firm. After Kazmaier purchased Bike Athletic in 1986, KSG Inc. was formed with the objective of becoming the first, and only, national sales agency in the sporting goods industry. By 1987, Driscoll was president of the company and had expanded the agency to all 50 states just two years later. In early 1990, Driscoll's contribution to a marketing research project for the NCAA was the initial step moving him from product marketing and sales to sports marketing and management. The result of the project was a joint venture between Kazmaier Associates and Host Communications - with Driscoll being named managing director and chief operating officer of NCAA International.

In 1993, Driscoll diversified his experience in the athletic world by working as the executive director of the 1994 World Cup site in Boston. In September of that year, Driscoll was again enlisted to launch a new business, Eagle International Group, an event management and services company. As vice president, Driscoll worked with Hawaii Pacific Sports to organizing the Women's World Volleyball Grand Prix competition in Honolulu.

Driscoll resides in Williamsburg with his wife, Susan. The couple has two children – Keith, a 1997 graduate of Holy Cross, and Leslie, a 2001 graduate of William and Mary.



## Barbara Blosser Senior Associate Athletics Director

Few names in the William and Mary Athletics Department are as familiar, or respected, as that of Senior Associate Athletics Director Barbara Blosser. Since first arriving on campus in 1978, Blosser has touched the lives of thousands of Tribe studentathletes.

She has held her current title since April of 2004, after spending the previous 12 years as the associate athelet-

ics director. In each role, Blosser has served as an integral part of nearly every facet of the department's daily operations.

Blosser started her career at William and Mary as the head women's basketball coach in 1978 and guided the Tribe to a VAIAW crown in her first season with a then school-record 16 wins (16-13). Her 1980 Tribe team (11-14) placed third, while the 1981 squad (16-16) was VAIAW runner-up. She was also at the helm during the 1984-85 season when William and Mary made the jump to NCAA Division I. Overall, she finished her coaching career with 115 wins, 84 of which came at William and Mary.

When the College's men's and women's athletic programs merged in May of 1986, she moved to administration, first serving as the assistant to the associate athletics director. Over the past 17 years, her administrative responsibilities at W&M have included the monitoring of financial aid matters, coordinating the scheduling of athletic facilities, supervision of coaches and staff and, currently, serving as the person primarily responsible for administering the day-to-day operations of the department.

From October 1992 to June 1993 and August 1995 to July 1996, Blosser also served as acting athletics director in an interim capacity. For her efforts, she was named the first recipient of the John Randolph Inspiration Award. Blosser has served on various committees such as the NCAA Strategic Planning Committee and the Colonial Athletic Association Competition Committee.

Blosser began her coaching career at the helm of the women's basketball program at Ashland College in Ohio. During two seasons there, she led the Eagles to successive 15-7 and 16-8 ledgers. Her 1977 squad won the AIAW Region V Championship, while her 1978 team took the OAISW Small College title.

A former three-sport standout at Ohio State, Blosser graduated Cum Laude in 1975 with a Bachelor of Science degree in physical education. At OSU, she was selected to both Phi Beta Kappa and Mortar Board. She competed in basketball, field hockey and tennis and captained both the basketball and field hockey squads her senior year. She went on to earn her master's degree from the University of North Carolina Greensboro in 1978.

2007-08 TRIBE WOMEN'S TENNIS

# **W** ි **M ADMINISTRATION**

#### **Board of Visitors**

Michael K. Powell '85, D.P.S. '02 Rector Fairfax Station, Va.

Henry C. Wolf '64, J.D. '66 Vice Rector Norfolk, Va.

Suzann W. Matthews '71 Secretary McLean, Va.

Charles A. Banks III Gloucester, Va.

Robert A. Blair '68 Washington, D.C.

Janet M. Brashear '82 Virginia Beach, Va.

Thomas E. Capps Richmond, Va.

John W. Gerdelman '75 Williamsburg, Va.

> Sarah I. Gore '56 Newark, Del.

R. Philip Herget III Alexandria, Va.

Kathy Y. Hornsby '79 Williamsburg, Va.

Jeffrey L. McWaters Virginia Beach, Va.

Joseph J. Plumeri II '66 Bedminster, N.J.

Anita O. Poston I.D. '74 Norfolk, Va.

John Charles Thomas Richmond, Va.

Jeffrey B. Trammell '73 Washington, D.C.

Barbara B. Ukrop '61 Richmond, Va.

#### 2007-2008 Student **Representatives:**

Zachary B. Pilchen College of William and Mary

> Yvonne M. Rosa Richard Bland College

#### 2007-2008 Faculty **Representatives:**

Colleen S. Kennedy College of William and Mary

> Roger E. Franklin, Jr. Richard Bland College



## **Gene R. Nichol President**

Gene R. Nichol became the 26th president of the College of William and Mary on July 1, 2005. Before returning to Williams-

burg, where he taught two decades ago, Nichol was Burton Craige Professor and Dean of the law school at the University of North Carolina. He served as Law Dean at the University of Colorado from 1988 to 1995, and as James Gould Cutler Professor and Director of the Institute of Bill of Rights Law at William and Mary from 1985 to 1988. Nichol was also a faculty member at the University of Florida and West Virginia University. He founded the Byron R. White Center for the Study of American Constitutional Law at the University of Colorado (1990) and the Center for Civil Rights at the University of North Carolina (2001).

Nichol teaches courses in constitutional law and civil rights. He is the co-author of Federal Courts: Cases, Comments, and Questions (West, 2000) and a contributor to Where We Stand: Voices of Southern Dissent (NewSouth Books, 2004). Nichol has published articles and essays in the Harvard Law Review, the Yale Law Journal, the University of Chicago Law Review, the University of Pennsylvania Law Review, the Michigan Law Review, the California Law Review, the Virginia Law Review and an array of other leading legal journals. From 1998 to 1999, he was a political columnist for the Rocky Mountain News and the Colorado Daily. From 1999 to 2005, he was a regular op-ed writer for the Raleigh News & Observer. He has also written for The Nation and other periodicals.

Nichol has been significantly involved in public affairs. He has testified before a number of committees of the United States Congress and various state legislatures. In 1991, he was appointed special master by a three-judge federal court in Colorado to mediate a redistricting dispute between the governor and the legislature. The accord was ratified by statute. A year later he helped head the Colorado Reapportionment Commission. In 2004, Nichol led the North Carolina Bi-Partisan Commission on Lobbying Reform; legislation was passed enacting com-

Justice O'Connor spent her child-

Justice O'Connor earned a B.A.

LL.B. from Stanford Law School.

She was an editor of the law re-

view and graduated third in her law

class-two spots behind her friend

and future colleague, the late Chief

Justice O'Connor served as Deputy

County Attorney of San Mateo

County, California, from 1952 to

1953, and as a civilian attorney for

the U.S. Army Quartermaster Mar-

ket Center in Frankfurt, Germany,

from 1954 to 1957. From 1958 to

After being admitted to the bar,

Justice William Rehnquist.

mission recommendations. He ran unsuccessfully for national political office while in Colorado. He has been elected to membership in the American Law Institute and the American Bar Foundation Fellows.

In 2003, Nichol won the American Bar Association's Edward R. Finch Award for delivering the nation's best Law Day address. Two years later, Governor Michael Easley inducted Nichol into the Order of the Long Leaf Pine, the state of North Carolina's highest civilian honor, and the national judicial access organization, Equal Justice Works, named him outstanding law school dean of the year.

At the College of William and Mary, Nichol has markedly increased access for students of color. He also created the Gateway William and Mary program, an innovative financial aid program that puts a quality education within the reach of all Virginians, regardless of their ability to pay.

Nichol attended Oklahoma State University, where he received a degree in philosophy and played varsity football. He obtained his J.D. from the University of Texas, graduating Order of the Coif in 1976. He is married to Glenn George, a scholar of employment and labor law and a member of the faculty at the William and Mary's Marshall-Wythe School of Law. They have three daughters: Jesse (19), Jenny (18), and Soren (14).

1960, she practiced law in Maryvale, Arizona, and served as Assistant Attorney General of Arizona from 1965 to 1969. She was appointed to the Arizona State Senate in 1969, and was subsequently reelected to two two-year terms, during which she served as Majority Leader. In 1975, she was elected Judge of the Maricopa County Superior Court and served until 1979, when she was appointed to the Arizona Court of Appeals.

President Reagan nominated her as an Associate Justice of the Supreme Court, and she took her seat September 25, 1981. She succeeded the Honorable Henry A. Kissinger as Chancellor of the College of William and Mary in 2005. In the year since her investiture, she has visited the College several times, visiting classes, talking with students, and addressing two academic conferences.

She is married to John Jay O'Connor III, whom she met in law school. They have three sons: Scott, Brian, and Jay.

hood on an isolated cattle ranch in southeastern Arizona tending to a variety of ranch chores, raising farm animals, and reading voraciously. After completing school in El Paso, Texas, she journeyed west to continue her education at Stanford University, where her professors inspired and challenged her to make a difference in her nation and the world in economics (magna cum laude) from Stanford University and a

## Sandra Dav O'Connor Chancellor

Sandra Day O'Connor, one of the most distinguished jurists in the history of the United States Supreme Court-and its first female justiceaddressed the most profound legal issues of her age with wisdom, courage, and skill. After a long career in public service, including nearly a quarter century on the nation's highest court, she retired in 2006.

2007-08 TRIBE WOMEN'S TENNIS

## THE COLLEGE

For more than 300 years, William and Mary has been a symbol of academic distinction in America. Now, in its fourth century, the College is prepared to educate the leaders of the 21st century.

The College of William and Mary was founded in 1693 by King William III and Queen Mary II of England. Four Presidents of the United States received their education at the College - George Washington, Thomas Jefferson, James Monroe and John Tyler.

William and Mary was the first college to institute an honor code of conduct. The premier academic society, Phi Beta Kappa, was founded by William and Mary students in 1776. The Society of the Alumni, founded in 1842, is the sixth oldest alumni group in the nation. Now the College is designated as a "Public lvy", and ranks sixth among all public universities (U.S. News and World Report).

#### •W&M FACTS•

• W&M is the best small public university in the nation in terms of commitment to teaching, according to an analysis by U.S. News and World Report.

• W&M ranked sixth among all public universities in the analysis.

• W&M ranked tied for 31st overall among the nation's best universities.

• W&M ranked 17th in graduation rates.

• The average SAT score of William and Mary's incoming first-year students is higher than that of any other Virginia institution.

• William and Mary earned the fivestar (highest) academic ranking awarded by the Fiske Guide to Colleges, edited by the former *New York Times* education reporter.

• The College's student/faculty ratio is approximately 12/1.

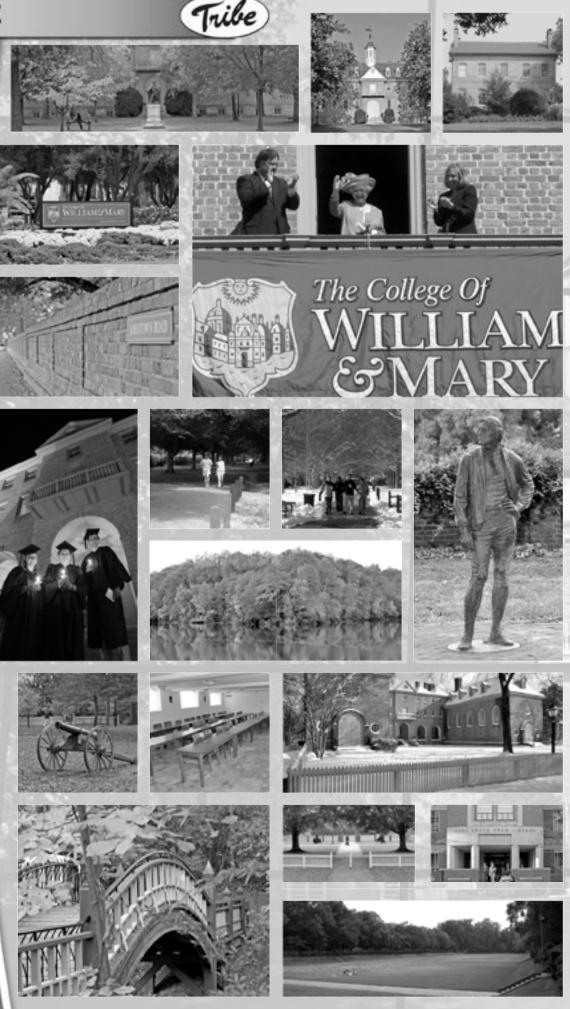
• Over 42% of the classes at W&M have less than 20 students.

• The maximum enrollment for freshman seminars is 15 students.

• Over 20,000 internships are posted on the school's web site.

• 10,722 high school students applied for 1,349 spots in the freshman class for the 2006-07 school year.

• The retention rate for freshmen who entered in the fall of 2005 was 95%.



## SUPPORT SERVICES



#### Sports Psychology

Deidre Connelly, Ph.D., is the College's full-time sport psychologist. All consultations are confidential and all studentathletes, teams or coaches are welcome regardless of the issues they wish to discuss. Consultation is available for sport psychology education, performance enhancement skills training, strategies for dealing with stress or injury, or for personal issues that may affect performance.

#### Compliance, Academic Support

As members of the Colonial Athletic Association and the NCAA, the College is committed to full compliance with all NCAA and conference regulations. The department has a full-time Director of Compliance, Pamela Mason, who is committed to assisting students, staff and coaches through education and monitoring of compliance issues.

The department offers a variety of study, life and career building skills programs, but holds firm to the concept of self-determination—each student must take responsibility for his or her collegiate experience. Our goal is to ensure that there is a support system in place to assist students to make <u>positive</u> and informed decisions.

#### Speed, Strength, Conditioning

Tribe Athletics is very proud of the Joseph W. Montgomery Strength Training Center, a 5,000 square foot weight training facility. Under the guidance of the Head Speed, Strength and Conditioning Coach John Sauer, each sport is provided with a program designed to enhance individual strength and flexibility development specific to the skills and movements required for their sport. Individuals are educated on proper lifting techniques and workouts are monitored to ensure safety at all times.

#### Sports Medicine

The Division of Sports Medicine provides a comprehensive health care program for the department of intercollegiate athletics. The staff consists of Assistant Athletics Director for Health Services, Steve Cole, a team physician, seven full-time certified athletic trainers, two graduate assistant athletic trainers and medical specialists from the local community. The team physician has overall responsibility for supervision of the sports medicine program. Tribe athletes have the luxury of rehabilitating and treating injuries in a state-of-the-art athletic training facility.

## **Athletics Department Goals**

We take pride in the many achievements of William and Mary athletes, both in the classroom and on the playing fields. These support services and many others are in place to help each student-athlete achieve their goals. It is our hope that at the completion of their undergraduate career they can reflect upon:

- 1. An academic experience that prepared them for a successful career.
- 2. An athletic challenge that brought many rewards.
- 3. A feeling of loyalty and pride in identifying themselves as a varsity athlete with a degree from the College of William and Mary.





# ATHLETICS FACILITIES



#### **Albert-Daly Field**

 Home of soccer and lacrosse Made possible by a generous grant from Mr. and Mrs. Jim Ukrop Natural grass playing surface Named after longtime soccer coaches Al Albert and John Daly

#### **Busch Courts**

• Home of tennis in outdoor season • Eight individual hard court surfaces • Features California Corners, a unique design that includes guarter fences that run along the sidelines to allow uninterrupted play Stadium seating for 500 • State of the art lighting

#### **Busch Turf Field**

• Home of the field hockey team Made possible by a generous grant from Anheuser-Busch, Inc. • Playing surface is a unique combination of a poured pad with AstroTurf playing surface Seats over 2,200 • Computerized lighting and an elevated press box

#### McCormack-Nagelsen Tennis Center

- Home of the tennis teams • Six indoor courts Houses the ITA Women's Tennis Hall of Fame
- Mezzanine and stadium seating
   Built with a gift from W&M
  graduate Mark McCormack and his wife Betsy Nagelsen • Lighting and scoreboard

#### **Plumeri Park**

- Home of the baseball program Made possible by a generous grant from Joe Plumeri
- Seating for over 1,000Indoor and outdoor batting cages
- Lighting for night games
   Lockers, box seats and concessions

#### Kaplan Arena at W&M Hall

- Home of the basketball, gymnastics and volleyball teams and the ticket office
- Seats over 8,500
- Three-level building includes 12 locker rooms, training room, 5,000 square foot weight room and gymnastics training center • The concourse and lower levels house administrative and coaches offices

- Zable Stadium
- Home of football and track and field
   Campus landmark since 1935
   Seating for more than 12,000
   Field Turf surface

- Permanent lighting
- Brand new state-of-the-art track
- Joseph Montgomery football practice facility is located adjacent to the stadium





## **Busch Turf Field**



**Busch Courts** 



## **Zable Stadium**



## **Plumeri Park**





## McCormack-Nagelsen **Tennis Center**

## Kaplan Arena at William and Mary Hall