



2009 Tribe Football Results

Overall: 11-3 CAA: 6-2 Home: 6-0 Away: 5-3 Final National Ranking: No. 3

Date	Opponent	Location	Result	Attendance
Sept. 5	at Virginia	Charlottesville, Va.	W, 26-14	54,587
Sept. 12	Central Connecticut St.	Williamsburg, Va.	W, 33-14	9,546
Sept. 19	at Norfolk State	Norfolk, Va.	W, 27-15	10,005
Sept. 26	Delaware	Williamsburg, Va.	W, 30-20	12,259
Oct. 3	at #2 Villanova	Villanova, Pa.	L, 28-17	8,217
Oct. 10	at Northeastern	Brookline, Mass.	W, 34-14	1,829
Oct. 24	James Madison	Williamsburg, Va.	W, 24-3	12,259
Oct. 31	at Rhode Island	Kingston, R.I.	W, 39-14	5,117
Nov. 7	Towson	Williamsburg, Va.	W, 31-0	8,037
Nov. 14	#7 New Hampshire	Williamsburg, Va.	W, 20-17	9,246
Nov. 21	at #4 Richmond	Richmond, Va.	L, 13-10	17,527
Nov. 28	#15 Weber State	Williamsburg, Va.	W, 38-0	6,497
Dec. 5	at #1 Southern Illinois	Carbondale, III.	W, 24-3	5,860
Dec. 11	at #2 Villanova	Villanova, Pa.	L, 14-13	4,171

2009 Season Honor Roll

College Sporting News All-America Team

Adrian Tracy, DE Sean Lissemore, DT

Sports Network All-America Team

Sean Lissemore, DT (First Team) Adrian Tracy, DE (Second Team)

Associated Press All-America Team

Adrian Tracy, DE (Second Team)

American Football Coaches Association All-America Team

Adrian Tracy, DE

Walter Camp All-America Team

Adrian Tracy, DE

All-Colonial Athletic Association

David Caldwell, S (First Team)
Jonathan Grimes, RB (First Team), KR (Third Team)
Sean Lissemore, DT (First Team)
David Miller, P (First Team)
Adrian Tracy, DE (First Team)
R.J. Archer, QB (Second Team)
D.J. McAulay, WR (Second Team)
C.J. Muse, OL (Second Team)
Brian Pate, PK (Second Team)
Jake Trantin, LB (Second Team)
Rob Varno, TE (Second Team)
B.W. Webb, CB (Second Team), PR (Third Team),
Defensive Rookie of the Year

AII-ECAC

Adrian Tracy, DE B.W. Webb, CB/PR - Rookie of the Year

VaSID All-State

R.J. Archer, QB (First Team)
David Caldwell, S (First Team)
Jonathan Grimes, RB (First Team)
Sean Lissemore, DT (First Team)
C.J. Muse, C (First Team)
Adrian Tracy, DE (First Team)
Rob Varno, TE (First Team)
B. W. Webb, CB (First Team)
D.J. McAulay, WR (Second Team)
Jake Trantin, LB (Second Team)

CAA Football Academic All-Conference Team

Sheldon Alexander, LB Chase Hill, WR Andy Topping, TE/LS

Bronko Nagurski National Defensive Player of the Week

B.W. Webb - Sept. 7

Sports Network National Defensive Player of the Week

B.W. Webb - Sept. 7

College Sporting News National All-Star

B.W. Webb - Sept. 7 Adrian Tracy - Nov. 16

2009 Season Honor Roll

CAA Offensive Player of the Week

R.J. Archer - Sept. 28

Jonathan Grimes - Oct. 26

CAA Defensive Player of the Week

B.W. Webb - Sept. 7 Jake Trantin - Nov. 9 Adrian Tracy - Nov. 16

CAA Special Teams Player of the Week

B.W. Webb - Sept. 14 David Miller - Nov. 2

Bronko Nagurski Trophy Watch List

B.W. Webb, CB

Buck Buchanan Award Watch List

Adrian Tracy, DE

College Sporting News Preseason All-American

David Caldwell, S Jonathan Grimes, RB David Miller, P Brian Pate, PK Adrian Tracy, DE

The Sports Network Preseason All-American

Brian Pate, PK Adrian Tracy, DE

Phil Steele Preseason All-American

Adrian Tracy, DE

Preseason All-CAA

Jonathan Grimes, RB David Miller, P Brian Pate, PK

Adrian Tracy, DE - Co-Defensive Player of the Year

Phil Steele Preseason All-CAA

Adrian Tracy, DE Sean Lissemore, DT Jonathan Grimes, RB David Miller, P Brian Pate, PK Rob Varno, TE C.J. Herbert, DE

Richmond Quarterback Club Division I Virginia Coach of the Year

Jimmye Laycock

VaSID Coach of the Year

Jimmye Laycock

FootballScoop.com Coordinator of the Year

Bob Shoop, Defensive Coordinator

FootballScoop.com Game Changing Coaching Staff

Tribe Defensive Coaching Staff - Sept. 7



Cornerback B.W. Webb was selected as the CAA Defensive Rookie of the Year and also earned all-conference honors as a punt returner in 2009.

2009 W&M Quarterback Club Players of the Week

Virginia

O: R.J. Archer, QB D: J. Trantin, LB ST: D. Miller, P

Central Connecticut St.

O: R.J. Archer, QB D: C.J. Herbert, DE ST: B.W. Webb, CB/PR

Norfolk State

O: R. Varno, TE D: S. Lissemore, DT ST: F. Johnson, DB

Delaware

O: R.J. Archer, QB D: W. Steinman, LB ST: D. Cook, LB

Villanova

O: J. Grimes, RB D: R. Pradhanang, DE ST: B. Pate, PK

Northeastern

O: C. Marriner, RB D: A. Tracy, DE ST: B. Jean-Pierre, DT

James Madison

O: J. Grimes, RB D: C.J. Herbert, DE ST: B. Pate, PK

Rhode Island

O: C. Marriner, RB D: E. Franks, LB ST: D. Miller, P

Towson

O: R. Varno D: E. Francks, LB ST: D. Miller, P

New Hampshire

O: J. Grimes, RB
D: S. Lissemore, DT
ST: Andy Topping, TE/SS

Richmond

O: R. Varno, TE D: S. Lissemore, DT ST: David Caldwell, SS

Weber State

O: J. Grimes, RB D: B.W. Webb, CB ST: E. Lee, DB

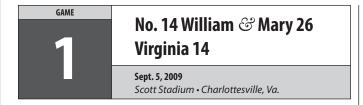
Southern Illinois

O: J. Grimes, RB D: M. Stover, DT ST: D. Cook, LB

Villanova

O: R.J. Archer, QB
D: M. Stover, DT
ST: K. O'Brien, DL/FB

O: Offense D: Defense ST: Special Teams



CHARLOTTESVILLE, Va. (9/5/09) -- Redshirt-freshman cornerback B.W. Webb intercepted three passes, including a 50-yard pick-six late in the fourth quarter, as the 14th-ranked William and Mary football team earned a 26-14 victory at Virginia in both teams' season opener.

The victory was the Tribe's first against an FBS opponent (formerly Division I-A) since defeating Temple, 45-38, in 1998.

W&M's defensive effort was outstanding all night long, as it caused seven turnovers and held the Cavaliers scoreless in the second half. Additionally, the Tribe limited Virginia to just 269 yards of total offense and 12 first downs, with just 79 yards and four first downs coming

Both teams found the end zone in the opening quarter as the Cavaliers scored on a 34-yard run by quarterback Vic Hall, while R.J. Archer found Rob Varno with a five-yard strike.

An 8-yard touchdown run by Jameel Sewell put UVA up 14-7 midway through the second quarter, but a pair of Brian Pate field goals (40/26 yds) drew the Tribe within one at halftime.

After redshirt freshman Dante Cooke recovered a muffed punt by Hall at Virginia's 9-yard line, Pate gave the Tribe its first lead of the contest, 16-14, when he booted in a 20-yard field goal from the right hash with 5:35 left in the third quarter.

The Tribe's defensive unit remained tough and came up with a huge stop on a fourth-andone at midfield with 9:48 left when Trantin and senior defensive end Sean Lissemore stopped guarterback Marc Verica for no gain.

Francks' second fumble recovery of the night, coming on UVA's 36-yard line with 5:46 showing, helped set up another score for the Green and Gold. A 23-yard run by Archer on the first play of the drive helped set a 24-yard field goal by Pate, his fourth of the night, with

W&M then sealed the triumph on Virginia's ensuing drive when Webb intercepted Sewell and raced 50 yards down the Tribe sideline for touchdown to give the College a 26-14 cushion and its first victory against Virginia since 1986.

			_						
Willia	ım and Mary	7	6	3	10		26		
Virgir	nia	7	7	0	0		14		
Scori	ng Summary								
Qtr	Team	Score							Time
1st	UVA	Hall 34 run (Ra	ndolp	h ki	ck)				12:15
1st	W&M	Varno 5 pass fr	om Ai	cher	(Pat	e kick	()		4:57
2nd	UVA	Sewell 8 run (R	ando	lph k	ick)		•		7:29
2nd	W&M	Pate 40 field go	oal						3:21
2nd	W&M	Pate 26 field go	oal						0:00
3rd	W&M	Pate 20 field go	oal						5:35
4th	W&M	Pate 24 field go	oal						3:50
4th	W&M	Webb 50 interd		n ret	urn (Pate	kick)		2:39

2 3 4 Final

	W&M	UVA
First Downs	15	12
Rushes - Yards	37-125	39-131
Att-Cmp-Int	44-23-1	33-18-3
Pass Yards	184	137
Total Offense	309	268
Total Plays	81	72
Fumbles - Lost	0-0	5-4
3rd Down Conv.	5-20	5-17
Penalties - Yards	12-100	8-75
Sacks by - Yards	1-7	1-4
Time of Possession	35:36	24:24

Rushing - W&M: Grimes 19-46, Archer 9-46, Riggins 4-22, Marriner 5-11. UVA: Hall 8-54 (TD), Sewell 13-40 (TD), Simpson 5-32, Wallace 2-7, Mack 3-7, Team 1-0, Verica 7-<9>.

Passing - W&M: Phillips 44-23-1, 184 (TD). UVA: Sewell 17-9-3, Verica 11-7-0, Hall 5-2-0.

Receiving - W&M: McAulay 5-51, Grimes 4-8, Marriner 4-5, Moody 3-70, Varno 3-28 (TD), Hill 2-15, Dohse 2-7. UVA: Simpson 6-28, Burd 5-46, Green 3-28, Mack 1-15, Horne 1-13, Brown 1-4, Snyder 1-3. Defense - W&M: Trantin 11 (7 solo, sack, 2 TFL, FF, FR), Tracy 9 (7 solo), Caldwell 6 (4 solo), Francks 5 (2 TFL, 2 FR, PBU), Webb (3 INT, TD).

Attendance: 54,587; Time: 3:10; Weather: 82, Partly Cloudy

GAME	Central Connecticut State 14 No. 7 William ℰ Mary 33
	Sept. 12, 2009 Zable Stadium • Williamsburg, Va.

WILLIAMSBURG, Va. (9/12/09) -- For the second consecutive week the William and Mary defensive unit held its opponent scoreless in the second half, as the No. 7 Tribe improved to 2-0 with a 33-14 victory against Central Connecticut State in its home opener at Zable Stadium on Sept. 12.

Sophomore running back Jonathan Grimes made history in the triumph, as he became the fastest player in school history to total 1,000 career rushing yards — doing so in just 13 games. Among the College's top 10 career rushers, Derek Fitzgerald and Jon Smith were the quickest to accomplish the feat (15 games) prior to Grimes.

As a team, the Tribe out-gained CCSU, 372-237, and dominated the ground game, 243-78. Senior quarterback R.J. Archer posted a good all-around effort, as he threw a pair of touchdowns and scored another on the ground. Grimes finished as the game's leading rusher with 80 yards on 19 carries, while senor wideout D.J. McAulay led all receivers with three catches for 70 yards and a touchdown.

The Tribe wasted little time getting on the scoreboard, as it logged a 13-play, 86-yard drive on the game's opening series that culminated with a 1-yard touchdown run by Archer with 7:56 showing. A forced fumble by senior defensive end C.J. Herbert resulted in a safety, $while \, a\, 37 - yard \, touchdown \, run \, by \, junior \, running \, back \, Courtland \, Marriner \, increased \, the \, lead \, courtland \, Cour$ to 16-0.

Although CCSU's James Mallory scored a pair of rushing touchdowns in the second guarter, Archer connected with Hobson (17 yds) and McAulay (21 yds) on touchdown strikes to give the Tribe a 30-14 advantage at the half.

W&M scored touchdowns on four of its five possessions in the opening half and outgained the Blue Devils, 281-110.

The lone score in the second half by either team was a 42-yard field goal by senior placekicker Brian Pate.

Final

0:36

11:15

	,		
Scori	ng Summary		
Qtr	Team	Score	Time
1st	W&M	Archer 1 run (Pate kick)	7:56
1st	W&M	B.W. Webb safety	3:35
1st	W&M	Marriner 37 run (Pate kick)	1:45
2nd	CCSU	Mallory 5 run (Izzo kick)	12:35
2nd	W&M	Hobson 17 pass from Archer (Pate kick)	11:58
2nd	CCSU	Mallory 8 run (Izzo kick)	3:50

McAulay 21 pass from Archer (Patek kick)

0

	CCSU	W&M
First Downs	14	19
Rushes - Yards	40-78	42-243
Att-Cmp-Int	23-14-0	16-9-1
Pass Yards	159	129
Total Offense	237	372
Total Plays	63	58
Fumbles - Lost	3-1	2-0
3rd Down Conv.	7-15	4-11
Penalties - Yards	6-70	6-54
Sacks by - Yards	0-0	2-4
Time of Possession	31:48	28:12

Pate 42 field goal

Central Connecticut St.

William and Mary

W&M

W&M

2nd

3rd

Rushing - W&M: Grimes 19-80, Archer 11-63 (TD), Marriner 4-48 (TD), Jones 3-33, Ri9ggins 4-17, Hobson 1-6. *CCSU*: Mallory 20-56 (2TD), Norris 3-12, Fowler 5-12, Richardson 4-11, Woolfolk 1-8, Wanket 7-<21>. Passing - W&M: Archer 16-9-1, 129 (2 TD). CCSU: Wanket 17-10-0, 125, Norris 6-4-0, 34.

Receiving - **W&M**: McAulay 3-70 (TD), Hobson 3-36 (TD), Varno 1-19, Grimes 1-9, Marriner 1-<5>. CCSU: Fisher 5-53, Martin 3-61, Paul 2-15, Colagiovanni 2-13, Fowler 1-10, Norris 1-7.

Defense - W&M: Trantin 10 (1.5 TFL), Francks 9 (sack), Tracy 8 (FF, PBU, QBH), Lissemore 6 (0.5 TFL), Pradhanang 5 (0.5 sack), Livingston 5 (PBU).

Attendance: 9,546; Time: 2:42; Weather: 78, Partly Cloudy

Tribe Football

National Semifinalists • 2004 & 2009

3

No. 5 William & Mary 27 Norfolk State 15

Sept. 19, 2009
William "Dick" Price Stadium • Norfolk, Va.

NORFOLK, Va. (9/19/09) -- The fifth-ranked Tribe remained unbeaten as it improved to 3-0 with a 27-15 victory at Norfolk State on Sept. 19. With the victory, W&M continued its best start since posting an identical mark to begin the 1998 season.

Senior quarterback R.J. Archer threw three touchdown passes — all of which came in the first half — and completed 15-of-20 passes for 153 yards. Senior wide receiver D.J. McAulay totaled a game-high six catches for 74 yards with a pair of touchdowns, while sophomore running back Jonathan Grimes totaled a game-high 73 yards rushing to go with two catches for 28 yards and a touchdown.

The Tribe's defensive unit was dominant for much of the contest, as it held the Spartans scoreless until late in the fourth quarter. Additionally, the College limited NSU to 216 yards of total offense and allowed just 39 rushing yards. W&M also controlled the time of possession, 37:15-22:45.

After forcing Norfolk State to a three-and-out on the contest's opening series, the Tribe got on the scoreboard first when Archer found Grimes on a short pass on the left side that went for a 10-yard touchdown strike.

An interception by sophomore linebacker Jake Trantin on the first play of NSU's next possession gave the Tribe excellent starting field position at the Spartans' 32-yard line, and Archer connected with McAulay on a 13-yard touchdown strike three plays later to push the advantage to 14-0 midway through the opening quarter.

McAulay recorded his second touchdown catch of the evening when he made a diving grab in the front right side of the end zone on a 30-yard pass from Archer with 3:18 remaining in the opening half to give the Tribe a 21-0 lead.

A pair of second half field goals by Pate pushed W&M's lead to 27-0.

NSU avoided the shutout by putting 15 points on the scoreboard in the final 6:37, as quarterback Dennis Brown threw a pair of touchdown passes, and a bad snap by the Tribe on a punt attempt resulted in a safety.

	1	2	3	4	Final
William and Mary	14	7	3	3	27
Norfolk State	0	0	0	15	15

Scoring	Summary
---------	---------

Qtr	Team	Score	Time
1st	W&M	Grimes 10 pass from Archer (Pate kick)	9:23
1st	W&M	McAulay 13 pass from Archer (Pate kick)	8:15
2nd	W&M	McAulay 30 pass from Archer (Pate kick)	3:18
3rd	W&M	Pate 24 field goal	9:07
4th	W&M	Pate 32 field goal	13:26
4th	NSU	Hayden 32 pass from Brown (Castellat kick)	6:37
4th	NSU	Team safety	4:28
4th	NSU	Bell 16 pass from Brown (Castellat kick)	1:07

	W&M	NSU
First Downs	20	12
Rushes - Yards	45-159	20-39
Att-Cmp-Int	20-15-0	27-11-1
Pass Yards	153	177
Total Offense	312	216
Total Plays	66	47
Fumbles - Lost	4-2	0-0
3rd Down Conv.	6-11	3-10
Penalties - Yards	3-36	7-54
Sacks by - Yards	2-12	1-8
Time of Possession	37-15	22.45

Rushing - *W&M*: Grimes 14-73, Riggins 12-68, Marriner 7-35, Miller 1-12, Jones 3-6, Archer 5-0, Team 4-<35>. *NSU*: Branche 7-31, Brown 11-5, Cotton 1-4, Estep 1-<1>.

Passing - W&M: Archer 20-15-0 (3TD). **NSU**: Brown 27-11-1 (2TD).

Receiving - W&M: McAulay 6-74 (2TD), Varno 5-36, Grimes 2-28 (TD), Conyers 1-8, Marriner 1-7. **NSU**: Hayden 4-84 (TD), Bell 4-66 (TD), Childress 1-15, McCowan 1-7, Cotton 1-5.

Defense - W&M: Caldwell 4 (TFL), Herbert 4 (TFL), Lissemore 4 (Sack, Blk), Francks 3 (TFL), Trantin 3 (INT), Stover (Sack).

Attendance: 10,005; Time: 2:25; Weather: 73, Mostly Cloudy

GAME

Delaware 20 No. 5 William & Mary 30

Sept. 26, 2009 *Zable Stadium • Williamsbura. Va.*

WILLIAMSBURG, Va. (9/26/09) -- The fifth-ranked Tribe improved to 4-0 with a 30-20 victory against Delaware in its conference opener before a sold-out crowd of 12,259 at Zable Stadium on Sept. 26. The Tribe's 4-0 start is the program's best record to begin a season since it posted the same mark in 1994.

Senior quarterback R.J. Archer completed 23-of-37 passes for a career-high 313 yards with two touchdowns, while junior wide receiver hauled in six-catches for a career-high 148 yards with two touchdowns. Sophomore running back Jonathan Grimes also came up big with 98 yards rushing and a pair of scores.

W&M completely shut down the Blue Hens' rushing attack and allowed -2 yards rushing on 18 carries. Additionally, Delaware had -22 yards rushing until its final offensive drive yielded 20 yards on the ground. The rushing total was the second-fewest by the Blue Hens in school history.

The College jumped out to a 7-0 lead midway through the opening quarter when Archer connected with Hill on a 91-yard touchdown strike deep down the middle of the field. The electrifying play was the longest touchdown pass in the 115-year history of the program.

W&M increased its lead to 14-0 on its next possession when Archer found Hill on another scoring strike. Hill hauled in a short pass across the middle of the field and broke a tackle before racing into the right side of the end zone with less than a minute remaining in the first quarter.

W&M pushed the lead to 17-0 on a 29-yard field goal by Brian Pate with 1:45 left in the second quarter, while Delaware answered with a 30-yard touchdown pass from Pat Devlin to Phillip Taxton with just 17 seconds remaining in the half.

The Tribe opened the second half with a 12-play, 70-yard touchdown drive that culminated with a hard-fought 9-yard scamper by Grimes to extend the margin to 23-7.

In what was a defensive battle for much of the second half neither team scored again until the final 2:37 when UD added a pair of touchdown pass by Devlin and Grimes found paydirt with a 4-yard scoring run.

	1	2	3	4	Final
Delaware	0	7	0	13	20
William and Mary	14	3	6	7	30

Scoring Summary

Qtr	Team	Score	Time
1st	W&M	Hill 91 pass from Archer (Pate kick)	7:19
1st	W&M	Hill 20 pass from Archer (Pate kick)	0:52
2nd	W&M	Pate 29 field goal	1:45
2nd	UD	Thaxton 30 pass from Devlin	0:17
3rd	W&M	Grimes 9 run (Pate Kick)	10:03
4th	UD	Jones 25 pass from Devlin (2pt pass failed)	1:47
4th	W&M	Grimes 4 run (Pate kick)	1:47
4th	UD	White 2 pass from Devlin (Jon kick)	

	UD	W&M
First Downs	18	22
Rushes - Yards	18-<-2>	42-145
Att-Cmp-Int	49-33-0	37-23-0
Pass Yards	302	313
Total Offense	300	458
Total Plays	67	79
Fumbles - Lost	1-1	2-0
3rd Down Conv.	5-15	8-17
Penalties - Yards	4-42	5-43
Sacks by - Yards	0-0	5-28
Time of Possession	24:08	35:52

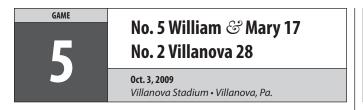
Rushing - W&M: Grimes 24-98 (2TD), Marriner 7-27, Riggins 6-17, Archer 3-3. **UD**: Hayes 5-8, Devlin 11-<-2>, Thaxton 1-<-3>, Butler1-<-5>.

Passing - W&M: Archer 37-23-0 (2TD). UD: Devlin 49-33-0 (3TD).

Receiving - W&M: Hill 6-148 (2TD), Varno 5-40, Dohse 4-54, McAulay 4-33, Grimes 2-12, Marriner 1-17, Riggins 1-9. *UD*: Jones 10-113 (TD), Crosby 8-63, Mackey 7-33, Thaxton 2-33 (TD), Hayes 2-25, Schenauer 2-23, Javier 1-10, White 1-2 (TD).

Defense - W&M: Tracy 6 (4 solo, 2 Sacks, 3.5 TFL, PBU), Lissemore 6 (0.5 Sack, 2.5 TFL), Steinman 6 (0.5 Sack, 1.5 TFL), Francks 6 (5 solo, 2 PBU), Caldwell 4 (FF, FR), Pradhanang 3 (Sack, 1.5 TFL).

Attendance: 12,259; Time: 2:52; Weather: 70, Mostly Cloudy



VILLANOVA, Pa. (10/3/09) -- The fifth-ranked William and Mary football team had its fourgame season-opening winning streak snapped with a 28-17 loss at No. 2 Villanova on Oct. 3.

The College dominated total yards, 472-283, and controlled the time of possession by more than five minutes. However, W&M committed a pair of turnovers and only scored one touchdown in its five trips into the red zone. The total yardage was especially lopsided in the second half when the Tribe outgained the Wildcats, 252-81.

Senior quarterback R.J. Archer completed 35-of-55 passes for a career-high 354 yards with one touchdown. The 35 completions equaled a school record while the 55 attempts established a new program mark. Additionally, the 354 yards ranks as the 15th-best performance in school history.

Villanova struck first on the contest's first play from scrimmage when quarterback Chris Whitney delivered a 57-yard touchdown strike to wideout Brandyn Harvey deep down the middle of the field on a flea flicker.

VU added another touchdown early in the second quarter on a 5-yard run by Matt Szczur, while W&M put its first points on the board midway through the quarter on a 44-yard field goal by Brian Pate.

A 3-yard touchdown run by Angelo Babbaro with 1:53 showing in the second quarter pushed the margin to 21-3, but the College answered with another field goal when Pate's try from 28 yards was good as time expired.

Although W&M opened the second half with a 15-play drive that lasted 7:32 and ended with a 29-yard field goal by Pate, Villanova took its biggest lead of the contest, 28-9, when Szczur rushed for his second touchdown of the day late in the third quarter.

A leaping 3-yard touchdown catch by junior wideout Chase Hill with 4:18 remaining proved to be the Tribe's final score of the contest, as Villanova recovered the ensuing kick and was able to hold on to preserve the victory.

Willia Villan	m and Mary ova		1 0 7	2 6 14	3 3 7	4 8 0	Final 17 28	
Scori	ng Summary							
Qtr	Team	Score						Time
1st	VU	Harvey 57	7 pas	s from	Whit	ney	(Yako kick)	14:41
2nd	VU	Szczur 5 r	٠. un (۱	/ako ki	ck)	,		14:54
2nd	W&M	Pate 44 fi	eld g	oal				6:08
2nd	VU	Babbaro 3	3 run	(Yako	kick)			1:53
2nd	W&M	Pate 28 fi	eld g	oal				0:00
3rd	W&M	Pate 29 fi	eld g	oal				7:28
3rd	VU	Szczur 4 r	un (۱	/ako ki	ck)			2:38
4th	W&M	Hill 3 pass	s fror	n Arch	er (Va	arno	pass from Ar	ther) 4:18

	W&M	VU
First Downs	27	15
Rushes - Yards	31-118	35-114
Att-Cmp-Int	55-35-1	17-13-0
Pass Yards	354	169
Total Offense	472	283
Total Plays	86	52
Fumbles - Lost	1-1	1-0
3rd Down Conv.	10-19	3-10
Penalties - Yards	8-75	2-15
Sacks by - Yards	5-26	4-19
Time of Possession	32:36	27:24


Rushing - *W&M*: Grimes 17-95, Riggins 4-20, Marriner 3-11, Archer 7-<8>. *VU*: Ball 13-50, Whitney 10-31, Szczur 6-30 (2TD), Babbaro 3-7 (TD), Doss 1-1, Young 2-<5>.

Passing - W&M: Archer 55-35-1, 354 (TD). **W**: Whitney 13-10-0, 146 (TD), Young 4-3-0, 23.

Receiving - W&M: Hill 8-87 (TD), McAulay 7-100, Grimes 7-51, Marriner 6-37, Varnó 4-36, Dohse 1-32, Gottlieb 1-6, Ribble 1-5. VV: Szczur 3-26, Harvey 2-65 (TD), Reynolds 2-23, Babbaro 2-0, White 1-31, Canci 1-10. Farmer 1-9. Wells 1-5.

Defense - W&M: Lissemore 8 (7 solo, 2 sacks), Caldwell 5 (5 solo), Steinman 5 (1.5 TFL), Tracy 4 (sack, 1.5 TFL), Pradhanang 3 (2 sacks), Francks 3 (TFL).

Attendance: 8,217; Time: 2:54; Weather: 74, Partly Cloudy



BROOKLINE, Mass. (10/10/09) -- The eighth-ranked William and Mary football team forced three second half turnovers and scored four unanswered touchdowns to earn a 34-14 victory at Northeastern on Oct. 10.

Sophomore running back Jonathan Grimes scored a pair of touchdowns and rushed for a game-high 91 yards on 14 car-ries (6.5 yards per carry). Highlighting his performance was a season-long 55-yard touchdown run in the third quarter that gave the Tribe its first lead of the contest.

As a team, the College outgained Northeastern (0-6, 0-3), 396-277, and limited the Huskies to just 39 yards rushing (1.2 yards per carry). The defensive unit was especially impressive in the second half when it allowed just 125 total yards and 15 yards rushing (0.9 yards per carry).

Senior kicker Brian Pate made a pair of field goals (39 and 41 yards) in the opening quarter, while NU got on the scoreboard with a 76-yard touchdown pass from Matt Carroll to Tony Lott.

Despite trailing at the half, 7-6, W&M outgained the Huskies 184-152 and allowed just 24 yards rushing (on 16 carries).

W&M took its first lead of the contest, 13-7, when Grimes broke a 55-yard touchdown run with 6:28 remaining in the third quarter.

Grimes found the end zone again less than four minutes later when he capped off a sixplay, 37-yard drive with a 4-yard touchdown run to push W&M's advantage to 20-7.

W&M registered its third unanswered touchdown of the half when Marriner scored on a 4-yard scamper with 9:45 re-maining. The scoring drive covered just 8 yards, as an interception by Lissemore gave the Tribe starting field position inside Northeastern's 10.

The College pushed across its final score when Archer rolled out to his right and raced 8 yards into the end zone with 2:57 remaining to extend the lead to 34-7.

Northeastern recorded a late touchdown when Carroll connected on a 25-yard strike to wideout Jordan Batts in the back left side of the end zone with 1:51 remaining.

Final

North	heastern	7 0 0 7 14	
Scor	ing Summa	ry	
Qtr	Team	Score	Time
1st	W&M	Pate 39 kick	7:53
1st	NU	Lott 76 pass from Carroll (Johnson kick)	6:38
1st	W&M	Pate 41 field goal	2:01
3rd	W&M	Grimes 55 run (Pate kick)	6:28
3rd	W&M	Grimes 4 run (Pate kick)	2:40
4th	W&M	Marriner 4 run (Pate kick)	9:45
4th	W&M	Archer 8 run (Pate kick)	2:57
4th	NU	Batts 25 pass from Carroll	1:51
		W/Q.M MII	

0 14 14

	W&M	NU
First Downs	19	14
Rushes - Yards	38-194	39-33
Att-Cmp-Int	32-23-0	28-16-2
Pass Yards	202	238
Total Offense	396	277
Total Plays	70	61
Fumbles - Lost	2-1	1-1
3rd Down Conv.	4-15	3-14
Penalties - Yards	6-60	2-14
Sacks by - Yards	4-36	1-6
Time of Possession	33:45	26:15

William and Marv

Rushing - W&M: Grimes 14-91 (2 TD), Marriner 10-42 (TD), Riggins 5-38, Archer 7-20 (TD), Jones 2-3. **NU:** Griffin 14-41, Harris 3-18, Conway 2-11, Kenney 1-9, Batts 2-3.

Passing - W&M: Archer 22-31-0, 188. **NU**: Carroll 16-28-2, 238 (2TD).

Receiving - *W&M*: McAulay 7-86, Grimes 5-10, Hill 4-55, Marriner 3-16, Varno 2-21, Dill 2-18, Marcey 0-<4>. *NU*: Batts 6-57 (TD), Griffin 5-75, Conway 2-19, Harris 2-11, Lott 1-76 (TD).

Defense - **W&M**: Francks 11 (6 solo), Trantin 10, Tracy 6 (4 solo, 2.5 sacks, 3.5 TFL), Steinman 5 (sack, 2 TFL, FR), Lissemore 4 (INT), Jean-Pierre 3 (TFL), Robertson 3 (0.5 sack), Webb 2 (INT).

Attendance: 1,829; Time: 2:33; Weather: 64, Cloudy

No. 5 William & Mary 24 **James Madison 3** Oct. 24, 2009 Zable Stadium • Williamsbura, Va.

WILLIAMSBURG, Va. (10/24/09) -- Sophomore running back Jonathan Grimes rushed for a career-high 158 yards and scored a touchdown to help the fifth-ranked William and Mary football team earn a 24-3 victory against James Madison in front of a sold-out crowd at Zable Stadium on Homecoming.

With the victory, W&M improved to 6-1 overall and equals the program's best record through seven games since 1998. The triumph also secures the program of its 20th winning season in head coach Jimmye Laycock's 30 years on campus.

While the Tribe piled up 258 yards on the ground, senior guarterback R.J. Archer also came up big with a pair of touchdown passes and completed 15-of-22 passes.

W&M's defensive unit continued its stellar play and limited the Dukes (2-5, 0-4) to just 216 total yards while registering 11 tackles for a loss. The College was especially tough against JMU's passing attack and allowed just 66 yards through the air. Additionally, JMU's three points were the fewest allowed by the Tribe this season.

After forcing JMU to three-and-outs on two of its first three possessions, W&M got on the scoreboard first when Archer rolled out to the right side and found Varno open on a 9-yard touchdown strike with 3:26 left in the opening guarter. Varno's score capped off a 3-play, 69-yard drive that lasted just 1:15 and was highlighted by a 61-yard run down the Tribe sideline by Grimes.

The Dukes answered the Green and Gold's touchdown with a 9-play, 40-yard drive that culminated with a career-long 44-vard field goal by Dixon Wright early in the second guarter.

While neither team was able to generate much offense for much of the remainder of the half, the Tribe increased its lead to 10-3 when senior place-kicker Brian Pate made a 34-yard field goal as time expired to push the lead to 10-3 at halftime.

The Tribe extended its lead to 17-3 late in the third guarter when Archer found Gottlieb wide open in the left side of the end zone from 18 yards out to give the Delray Beach, Fla., native his first career touchdown reception.

After sophomore defensive end Marcus Hyde recovered a fumble caused by senior end C.J. Herbert at the W&M 41-yard line, the Tribe marched 59 yards in eight plays and pushed across the final score when Grimes scampered into the end zone from 9 yards out with 5:45 remaining.

,	Madison n and Mary		1 0 7	2 3 3	3 0 7	4 0 7	Final 3 24
Scorin Qtr 1st 2nd 2nd 3rd 4th	ng Summary Team W&M JMU W&M W&M W&M	Wright Pate 34 Gottlie	9 pass fr 44 field 1 field g b 18 pas 9 run (1	l goal oal ss fron	n Arcl	`	e kick) Pate kick)
			JN	IU			w&w

	JMU	W&M
First Downs	15	22
Rushes - Yards	50-150	45-258
Att-Cmp-Int	17-7-0	22-15-1
Pass Yards	66	127
Total Offense	216	385
Total Plays	67	67
Fumbles - Lost	2-2	1-1
3rd Down Conv.	6-16	8-14
Penalties - Yards	3-30	2-20
Sacks by - Yards	2-13	3-8
Time of Possession	30:07	29:53

Rushing - *W&M*: Grimes 20-158 (TD), Marriner 15-62, Archer 5-24, Jones 3-16, Team 2-<2>. *JMU*: Thorpe 15-76, Sullivan 19-67, Yancey 14-26, Reynolds 1-3, Team 1-<22>.

Passing - *W&M*: Archer 15-22-1, 127 (2 TD). *JMÚ*: Toman 7-17-0, 66.

Receiving - W&M: Varno 5-46 (TD), Grimes 3-12, Gottlieb 2-41 (TD), McAulay 2-9, Conyers 1-13, Ribble 1-8, Marriner 1-<2>. JMU: Yancey 2-27, Caussin 2-5, Noble 1-18, Turner 1-9, McCarter 1-7.

Defense - W&M: Francks 11 (FR, PBU), Tracy 8 (1.5 sacks, 2.5 TFL), Caldwell 8, Lissemore 8 (0.5 sacks, 2 TFL), Trantin 7 (PBU), Herbert 6 (1.5 TFL, FF), Hyde (sack, FR).

Attendance: 12,259; Time: 2:39; Weather: 75, Partly Cloudy

GAME	No. 5 William & Mary 39 Rhode Island 14
U	0ct. 31, 2009 Meade Stadium • Kingston, R.I.

KINGSTON, R.I. (10/31/09) -- The fifth-ranked William and Mary football team established a school record by allowing -46 rushing yards and junior running back Courtland Marriner rushed for three touchdowns as the Tribe earned a 39-14 victory at Rhode Island on a windy Saturday afternoon in Kingston.

With the victory, W&M improved to 7-1 and owns its best record through eight games since 1986.

Defensively, the Tribe recorded season highs with six sacks and 14 tackles for a loss. Senior All-American defensive end Adrian Tracy tallied 3.5 tackles for a loss and a sack, while sophomore defensive end Marcus Hyde had 3.0 TFL, two sacks and a forced fumble.

After taking over at the Tribe's 26-yard line following a bad snap on a W&M punt attempt, Rhode Island recorded the contest's initial points when guarterback Chris Paul-Etienne connected on a 5-yard touchdown pass to wide receiver Shawn Leonard with 7:38 showing in

The College evened the contest later in the quarter when Marriner capped off a four-play, 36-yard drive with a 9-yard cutback touchdown run up the middle.

The Tribe took its first lead on an 18-yard touchdown run by junior running back Terrence Riggins up the middle with 5:44 remaining in the second guarter.

Archer engineered another scoring drive on the Tribe's next possession, as he connected with Varno on 4-yard touch-down strike with just 14 seconds remaining in the half to put W&M ahead, 21-7.

Marriner added a pair of second half touchodown runs, and kicker Brian Pate converted a 19-vard field goal as the Tribe extended the lead to 37-7 early in the fourth guarter.

Defensive end Kyle O'Brien registered a safety with 3:29 remaining, while URI's Leonard hauled in a 29-yard touchdown pass in the final minutes for the final score of the contest.

	1	2	3	4	Final
William and Mary	7	14	9	9	39
Rhode Island	7	0	0	7	14

Scori	ng Summary		
Qtr	Team	Score	Time
1st	URI	Leonard 5 pass from Paul-Etienne (Feinstein kick)	7:38
1st	W&M	Marriner 9 run (Pate kick)	1:51
2nd	W&M	Riggins 18 run (Pate kick)	5:44
2nd	W&M	Varno 5 pass from Archer (Pate kick)	0:14
3rd	W&M	Marriner 16 run (Pate kick)	11:06
3rd	W&M	Pate 19 field goal	3:05
4th	W&M	Marriner 39 run (Pate kick)	12:32
4th	W&M	O'Brien safety	3:29
4th	URI	Leonard 29 pass from Paul-Etienne (Feinstein kick)	1:29

	W&M	URI
First Downs	21	11
Rushes - Yards	44-199	28-<46>
Att-Cmp-Int	25-18-0	34-19-0
Pass Yards	175	195
Total Offense	374	149
Total Plays	69	62
Fumbles - Lost	1-1	2-0
3rd Down Conv.	4-14	3-16
Penalties - Yards	8-60	4-23
Sacks by - Yards	6-38	1-4
Time of Possession	32:19	27:41

Rushing - W&M: Marriner 9-93 (3 TD), Grimes 18-54, Riggins 7-34 (TD), Archer 6-24, Jones 3-6, Miller 1-<12>. URI: Isijola 10-11, Lawrence 2-1, Ferrer 2-<2>, Paul-Etienne 14-<56>.

Passing - W&M: Archer 18-23-0, 175 (TD), Schmand 0-2-0. URI: Paul-Etienne 19-34-0, 195 (2 TD). **Receiving - W&M**: Dohse 6-76, Varno 4-27 (TD), Hill 3-44, Grimes 2-19, Marriner 2-<2>, Conyers 1-11. **URI**: Bynum 6-53, Leonard 5-49 (2 TD), Bellini 4-42, Wilson 2-15, Lang 1-26, Isijola 1-10.

Defense - W&M: Francks 6 (5 solo), Tracy 6 (4 solo, sack, 3.5 TFL), Stover 6 (4 solo, sack, 3.0 TFL), Hyde 3 (2 sacks, 3 TFL, FF), O'Brien 2 (sack, safety), Herbert 1 (sack).

Attendance: 5,117; Time: 2:43; Weather: 68, Cloudy and windy

Time 3:26 13:48 0.00 3:41

GAME Towson 0 No. 5 William & Mary 31 Nov. 7, 2009 Zable Stadium • Williamsburg, Va.

WILLIAMSBURG, Va. (11/7/09) -- The fifth-ranked William and Mary football team extended its winning streak to four games with a 31-0 victory against Towson at Zable Stadium on Saturday afternoon. The victory marked the Tribe's first shutout since blanking Liberty, 56-0, in 2005.

With the win, W&M improves to 8-1 and equals the program's best mark through nine games since 1986.

W&M nearly doubled Towson's total yardage, outgaining the Tigers 396-201. Entering the game as the nation's top-ranked defense against the run, the Tribe posted another impressive showing by allowing just 72 yards on the ground.

Senior quarterback R.J. Archer threw for 206 yards accounted for two touchdowns – one through the air and one on the ground – while sophomore running back Jonathan Grimes rushed for a game-high 91 rushing yards and a touchdown.

After holding TU to a three-and-out on its opening possession of the contest, the Tribe got on the scoreboard first when senior place-kicker Brian Pate kicked a 39-yard field goal.

The Tribe increased its lead to 10-0 when Archer scored on an 8-yard guarterback keeper that capped off a 18-play, 68-yard drive with 10:29 remaining in the second quarter.

A 2-yard touchdown run by Grimes with 3:13 left in the opening half pushed the margin to 17-0. Grimes' score punctu-ated W&M's longest scoring drive of the season, which covered 92 yards in eight plays.

The College added another score when Robertson hauled in a 25-yard touchdown, the first of his career, with 4:16 re-maining in the third quarter.

Towson's lone trip into the Red Zone came midway through the fourth guarter and was stopped when Wells intercepted Tommy Chroniger at the W&M 2-yard line.

Sophomore guarterback Terrance Schmand engineered the Tribe's final scoring drive, which covered 83 yards on 11 plays and ended with a 2-yard scamper by Marriner on a fourth-andgoal. It was the College's third touchdown drive of the afternoon that covered more than 80 yards.

			1	2	3	4	Final			
Tows	on		0	0	0	0	0			
Willia	am and Mary		3	14	7	7	31			
Scori	ing Summa	ry								
Qtr	Team	Score								
1ct	M.S.M	Pate 30	Pata 30 field goal							

Ųtr	leam	Score	Time
1st	W&M	Pate 39 field goal	9:02
2nd	W&M	Archer 8 run (Pate kick)	10:29
2nd	W&M	Grimes 2 run (Pate kick)	3:13
3rd	W&M	Robertson 25 pass from Archer (Pate kick)	4:16
4th	W&M	Marriner 2 run (Pate kick)	1:01

	TU	W&M
First Downs	11	22
Rushes - Yards	72-29	147-42
Att-Cmp-Int	29-15-2	30-17-0
Pass Yards	129	249
Total Offense	201	396
Total Plays	58	72
Fumbles - Lost	1-1	0-0
3rd Down Conv.	4-14	4-14
Penalties - Yards	3-30	5-40
Sacks by - Yards	5-35	2-8
Time of Possession	27:38	32:22

Rushing - *W&M*: Grimes 21-91 (TD), Marriner 9-65 (TD), Riggins 3-5, Archer 9-<14>. *TU*: Dameron 11-49, Booker 7-9, Newsom 1-7, Moore 1-5, Blake 1-3, Chroniger 8-<1>

Passing - W&M: Archer 14-26-0, 206 (TD), Schmand 3-4-0, 43. TU: Jayne 9-16-0, 86, Chroniger 6-12-2, 43. Peterson 0-1-0.

Receiving - W&M: Varno 4-70, Hill 4-48, Grimes 3-11, Dohse 2-52, Robertson 2-48 (TD), Conyers 1-12, Marriner 1-8. TU: Moore 4-54, Dameron 3-2, Stefanik 2-11, Booker 1-17, Banks 1-15, Ryan 1-10, Godlasky 1-9, Blake 1-7, Newsom 1-4.

Defense - W&M: Trantin 8 (5 solo, TFL, INT), Francks 7 (4 solo, TFL), Steinman 5 (0.5 TFL), Stover 5 (0.5 TFL, PBU), Jean-Pierre (Sack), Wells (INT).

Attendance: 8,037; Time: 2:37; Weather: 62, Partly Sunny, Breeze

No. 7/8 New Hampshire 17 No. 4/5 William & Mary 20

Nov. 14, 2009 Zable Stadium • Williamsbura, Va.

WILLIAMSBURG, Va. (11/14/09) -- Senior placekicker Brian Pate kicked a go-ahead 37yard field goal from the left hash with 2:54 remaining to help lift No. 4/5 William and Mary to a 20-17 victory against No. 7/8 New Hampshire on Senior Day at Zable Stadium. With the victory, W&M improves to 9-1 and now owns the program's best record through 10 games since the 1947 season.

The College's defensive unit posted another outstanding performance and limited the Wildcats to just 226 yards of total offense, 147 fewer than its average entering the contest.

Sophomore running back Jonathan Grimes totaled a game-high 136 yards rushing.

After forcing a three-and-out on UNH's opening possession, W&M got on the scoreboard first when Pate made a 32-yard field goal from the right hash midway through the opening

New Hampshire answered with a touchdown on its next drive when guarterback R.J. Toman connected with tight end Scott Sicko on a 13-yard strike, while Tom Manning made a 42-yard field goal late in the guarter to give the Wildcats a 10-3 advantage.

W&M guickly answered with its first touchdown of the afternoon on its ensuing drive to knot the score at 10-10. Mar-riner provided the tying score, his seventh rushing touchdown this season, on a 5-yard rush up the middle.

After an interception by Lissemore, his second this season, gave the Tribe great starting field position at the UNH 16, Hill pulled down a leaping, 10-yard touchdown reception on the left edge of the end zone to put W&M ahead, 17-10, with 6:33 left in the third quarter.

Facing a fourth-and-seven at the Tribe's 35 midway through the fourth quarter, Toman completed a short pass to Joey Orlando, who picked up a key block and raced down the Wildcats' side line for the tying score.

After Pate's go-ahead field goal with 2:54 showing, the Tribe's defense did not allow another UNH first down. The Wildcats managed just 2 yards on its first three plays, and junior defensive tackle Mike Stover broke up Toman's fourth down pass near the line of scrimmage.

	1	2	3	4	Final
New Hampshire	10	0	0	7	17
William and Mary	3	7	7	3	20

Scoring Summary Qtr Team Score Time W&M Pate 39 field goal 7:37 1st 1st UNH Sicko 13 pass from Toman (Manning kick) 4:35 Manning 42 field goal UNH 0:19 1st W&M Marriner 5 run (Pate kick) 11:18 2nd W&M Hill 10 pass from Archer (Pate kick) 3rd 6:33 Orlando 35 pass from Toman (Manning kick) 4th UNH 8:17 4th W&M Pate 37 field goal 2:54

UNH	W&M
11	18
27-24	191-41
37-18-2	32-19-1
199	122
226	313
61	73
0-0	2-1
4-16	9-18
7-65	5-45
1-8	3-24
24:39	35:21
	11 27-24 37-18-2 199 226 61 0-0 4-16 7-65 1-8

Rushing - W&M: Grimes 23-136, Archer 9-37, Marriner 8-19 (TD), Team 1-<1>. UNH: Kackert 11-20, Cosgrove 1-11, Toman 10-0, Jellison 2-<4>

Passing - W&M: Archer 19-32-1 (TD). UNH: Toman 18-37-2 (2 TD).

Receiving - W&M: McAulay 5-33, Grimes 5-21, Hill 3-24 (TD), Dohse 3-17, 1-12, Marriner 1-8, Riggins 1-7. UNH: Sicko 5-41 (TD), Orlando 3-64 (TD), Jellison 3-32, Mason 3-16, Wright 2-8, Negron 1-30, Jeannot 1-8. Defense - W&M: Tracy 7 (2 sacks, 3 TFL), Livingston 6 (4 solo,), Francks 6 (4 solo, PBU), Cottingham 6 (2 PBU), Lissemore 5 (0.5 sack, 1.5 TFL, INT), Webb (INT).

Attendance: 9,246; Time: 2:41; Weather: 60, Overcast

No. 5 William & Mary 10 No. 4 Richmond 13

Nov. 21, 2009 UR Stadium • Richmond, Va.

RICHMOND, Va. (11/21/09) -- Richmond place-kicker Andrew Howard kicked a 48-yard field goal as time expired to give the fourth-ranked Spiders a 13-10 victory against fifthranked William and Mary before a crowd of 17,527 at Richmond Stadium in both teams' regular-season finale.

W&M outgained UR, 274-239, and limited the Spiders to just 18 rushing yards on 27 carries (0.7 yards per rush). With the effort, the College has outgained all 11 of its opponents this

Junior wideout Cam Dohse totaled a career-high 130 receiving yards and hauled in a 60yard touchdown catch, while senior defensive tackle Sean Lissemore equaled a career high with 10 tackles.

After both teams punted on their opening possessions, the Tribe got on the scoreboard first when senior place-kicker Brian Pate connected on a 20-yard field goal with 5:18 remaining in the opening quarter. The 10-play, 89-yard drive was highlighted by a 49-yard completion deep down the middle to Dohse.

Richmond answered W&M's score on its ensuing drive when place-kicker Andrew Howard kicked a 42-yard field goal from the left hash to tie the count at 3-3 with 14:48 remaining.

Richmond took its first lead of the contest, 10-3, when running back Justin Forte scored on a 4-yard run with 14:16 showing in the fourth quarter. The touchdown capped off a short drive that covered just 30 yards, as UR took good starting field position after W&M was forced to punt out of its own end zone.

W&M answered moments later when Archer connected with Dohse on a 60-yard touchdown strike over the middle to tie the score at 10-10 with 12:09 remaining. The catch was the longest of Dohse's career.

After Steinman made a diving interception in front of the W&M sideline at UR's 32 with 5:44 left, the Tribe put itself in position to take the lead. However, a holding penalty stalled the drive, and Pate's 52-yard field goal attempt into the wind came up short.

The Tribe drove to UR's 39 in the final minute, but Justin Rogers intercepted Archer at the 36 and returned it to the UR 47 with 14 seconds remaining. Richmond quarterback Eric Ward then completed an 18-yard pass to Tre Gray and a 4-yard pass to Kevin Grayson to set up Howard's game-winning kick.

	1	2	3	4	Final
William and Mary	3	0	0	7	10
Richmond	0	3	0	10	13

Scoring Summary

Qtr	Team	Score	Time
1st	W&M	Pate 20 field goal	5:18
2nd	UR	Howard 42 field goal	14:48
4th	UR	Forte 4 run (Howard kick)	14:16
4th	W&M	Dohse 60 pass from Archer (Pate kick)	12:09
4th	UR	Howard 48 field goal	0:00

	W&M	UR
First Downs	12	13
Rushes - Yards	65-25	18-27
Att-Cmp-Int	36-17-2	36-24-1
Pass Yards	209	221
Total Offense	27	239
Total Plays	61	63
Fumbles - Lost	0-0	0-0
3rd Down Conv.	5-16	5-15
Penalties - Yards	5-56	3-22
Sacks by - Yards	5-35	2-13
Time of Possession	27:37	32:23

Rushing - W&M: Grimes 13-41, Archer 6-9, Marriner 4-9, Riggins 2-6. UR: Forte 15-32 (TD), Gaskins 3-4, Ward 9-<18>.

Passing - W&M: Archer 17-36-2, 209 (TD). UR: Ward 24-36-1.

Receiving - *W&M*: Dohse 5-130 (TD), Varno 5-36, McAulay 3-22, Grimes 3-14, Hill 1-7. *UR*: Gray 7-95, Grayson 5-49, Boston 4-27, Bischoff 2-15, Wilkins 2-12, Forte 2-9, Mitchell 1-8, Finney 1-6.

Defense - W&M: Lissemore 10 (0.5 sack), Trantin 9 (sack, 1.5 TFL), Francks 7 (0.5 sack), Tracy 7 (sack, 1.5 TFL), Caldwell 5 (sack, PBU), Jean-Pierre 2 (sack), Steinman (INT).

Attendance: 17,527 Time: 2:53; Weather: 65, Partly Cloudy

GAME

No. 15/18 Weber State 0 No. 6 William & Mary 38

Nov. 28, 2009

Zable Stadium • Williamsburg, Va. • NCAA Playoffs - First Round

WILLIAMSBURG, Va. (11/28/09) -- Sophomore linebacker Jake Trantin and redshirt freshman cornerback B.W. Webb returned a pair of first-half interceptions for touchdowns to help the sixth-ranked William and Mary football team defeat No. 15/18 Weber State, 38-0, in the opening round of the NCAA Playoffs at Zable Stadium. With the win, W&M advanced to the NCAA Quarterfinals for the fourth time in school history and will play at Southern Illinois.

The victory secured the program's fourth 10-win season and extended its winning streak against non-conference FCS schools to 16 games. Additionally, the triumph marked head coach Jimmye Laycock's 199th career win.

En route to posting its second shutout of the season, the College's (10-2) defense registered a season-high four intercep-tions and limited Weber State (7-5) to just 161 yards of total offense. The Wildcats entered the contest with one of the nation's top-ranked offensive units and was averaging more than 30 points per game and 420 yards of total offense per game. Additionally, W&M held WSU to -6 yards rushing, which marked the third time this season that the Tribe has held an opponent to negative yards rushing.

Sophomore running back Jonathan Grimes set a W&M playoff record with 139 rushing yards, as he became the 12th player in school history to rush for more than 1,000 yards in a season.

Trantin and Webb returned interceptions for 60 and 58 yards, respectively, in the second guarter (Webb's coming with just 0:12 left in the half), while senior place-kicker Brian Pate kicked a 27-yard field goal to give the Tribe a 17-0 lead at halftime.

W&M extended its advantage to 24-0 with a 10-play, 73-yard touchdown drive to open the second half that ended with a 1-yard QB sneak by senior quarterback R.J. Archer.

Archer's second rushing touchdown of the afternoon, a 6-yard scamper with 4:21 remaining, pushed the lead to 31-0.

Following a Weber State fumble deep in W&M territory, junior running back Terrence Riggins provided the final score of the afternoon with a 23-yard touchdown run with 3:01 left.

W&M allowed just 20 yards of total offense in the second half.

	- 1		3	4	Finai	
Weber State	0	0	0	0	0	
William and Mary	0	17	7	14	38	

Scoring Summary

Qtr	Team	Score	Time
2nd	W&M	Trantin 60 interception return (Pate kick)	9:05
2nd	W&M	Pate 27 field goal	0:36
2nd	W&M	Webb 58 interception return (Pate kick)	0:12
3rd	W&M	Archer 1 run (Pate kick)	10:23
4th	W&M	Archer 6 run (Pate kick)	4:21
4th	W&M	Riggins 23 run (Pate kick)	3:01

	WSU	W&M
First Downs	9	23
Rushes - Yards	18-<6>	47-221
Att-Cmp-Int	40-21-4	28-15-0
Pass Yards	167	187
Total Offense	161	408
Total Plays	58	75
Fumbles - Lost	1-1	0-0
3rd Down Conv.	4-15	6-15
Penalties - Yards	9-65	7-70
Sacks by - Yards	0-0	2-13
Time of Possession	25:52	34:08

Rushing - W&M: Grimes 23-139, Riggins 6-41 (TD), Archer 10-29 (2 TD), Jones (5-17), Team 2-<2>, Hill 1-<3>. WSU: Smith, 13-22, Team 1-<1>, Higgins 4-<27>.

Passing - W&M: Archer 15-28-0, 187. WSU: Higgins 21-40-4, 167.

Receiving - W&M: Grimes 4-66, McAulay 3-32, Varno 3-26, Riggins 2-12, Robertson 1-27, Dohse 1-20, Jones 1-4. WSU: Toone 6-46, Smith 5-22, Collins 4-44, Bolen 4-27, Phillips 2-28.

Defense - W&M: Trantin 6 (5 solo, INT, TD, PBU), Francks 5 (5 solo), Lissemore 5 (4 solo, sack), Tracy 4 (4 solo, TFL), Steinman 3 (3 solo, 2 PBU), Hyde 2 (sack), Webb 2 (2 INT, TD, TFL, 2 PBU), Cottingham 2 (FR), Herbert 2 (TFL), Livingston 1 (INT).

Attendance: 6,497 Time: 2:48; Weather: 54, Sunny, Breezy

13

No. 6 William & Mary 24 No. 1/2 Southern Illinois 3

Dec. 5, 2009

McAndrew Stadium • Carbondale, III. • NCAA Playoffs - Ouarterfinals

CARBONDALE, III. (12/5/09) -- Sophomore running back Jonathan Grimes rushed for three touchdowns as the No. 6 William and Mary football team earned a 24-3 victory at No. 1/2 Southern Illinois in the NCAA Quarterfinals on Dec. 5. In addition to advancing W&M to the NCAA Semifinals for the second time in the last six years, the win was also significant in that it was the 200th of head coach Jimmye Laycock's career. He becomes just the 13th head coach in FCS history to accomplish the feat.

W&M's victory snapped the top-ranked Salukis' 11-game winning streak and improved the Tribe's mark to 11-2, as it equals a school record for most wins in a season with the 2004 team that also advanced to the NCAA Semifinals.

Although the Tribe was outgained 102-2 and trailed 3-0 after the first quarter, it posted a dominant performance in the final three quarters — outscoring SIU, 24-0, and outgaining it, 371-85. Southern Illinois (11-2) entered the contest with one of the nation's top offenses and was averaging 36.6 points per game and 412 yards of total offense per game.

Individually, All-American senior defensive end Adrian Tracy and senior place-kicker Brian Pate both etched their names in the Tribe's single-season record book. Tracy earned his 12th sack of the season and equaled Luke Cullinane's mark established in 1996, while Pate kicked his 21st field goal of the season and equaled the mark set by Steve Christie in 1989.

In addition to rushing for three touchdowns, Grimes piled up 133 yards on the ground as he eclipsed the 130-yard mark for the second straight week.

The Salukis' lone points of the day came on a 46-yard field goal by place-kicker Kyle Dougherty on the contest's opening drive.

W&M answered with a 36-yard field goal by Pate and a 6-yard run touchdown run by Grime in the second quarter.

Grimes later found the end zone again with a 7-yard run late in the third quarter and a 5-yard run with less than two minutes remaining in the contest.

 Milliam and Mary
 1
 2
 3
 4
 Final

 0
 10
 7
 7
 24

 Southern Illinois
 3
 0
 0
 0
 3

corina	Summary

e
8
6
7
6
5
3

	W&M	SIU
First Downs	22	11
Rushes - Yards	49-181	27-84
Att-Cmp-Int	28-15-1	22-11-1
Pass Yards	192	103
Total Offense	373	187
Total Plays	77	49
Fumbles - Lost	0-0	1-0
3rd Down Conv.	8-17	1-11
Penalties - Yards	1-5	6-65
Sacks by - Yards	4-30	1-6
Time of Possession	36:50	23:04

Rushing - W&M: Grimes 30-133 (3TD), Marriner 7-30, Miller 1-12, Riggins 2-9, Archer 6-2, Team 3-<5>. *SIU*: McIntosh 13-63, Karim 12-27, Team 1-<1>, Dieker 1-<5>.

Passing - W&M: Archer 15-28-1, 192. **SIU**: Dieker 5-11-1, 54, McIntosh 6-11-0, 49.

Receiving - W&M: McAulay 5-61, Varno 5-54, Hill 2-35, Grimes 2-12, Dohse 1-30. **SIU**: Morris 4-34, Karim 3-40, Hoffman 1-10, Allaria 1-7, Cheatham 1-7, Evans 1-5.

Defense - W&M: Francks 10 (9 solo, TFL), Caldwell 7 (5 solo, PBU), Tracy 4 (4 solo, sack, 2.0 TFL, 2 PBU), Stover 4 (4 solo, 2 sacks) Webb 1 (INT).

Attendance: 5,860 Time: 2:53; Weather: 34, Sunny



No. 6 William & Mary 13 No. 2/3 Villanova 14

Dec. 11, 2009

Villanova Stadium • Villanova, Pa. • NCAA Playoffs - Semifinals

VILLANOVA, **Pa.** (12/11/09) -- The sixth-ranked William and Mary football team concluded one of the best seasons in the program's 115-year history with a 14-13 loss at No. 2/3 Villanova in the NCAA Semifinals on Dec. 11.

Despite the loss, W&M finished the season with an 11-3 mark, which equals the school record for victories established in 2004. Additionally, the squad set school records for fewest points allowed per contest (since going to an 11-game schedule) (12.1 ppg), fewest rushing yards allowed per game (61.1), most sacks (49) and most tackles for a loss (112).

As it did against all 14 opponents this season, the Tribe outgained Villanova, 336-267. Individually, junior wide receiver Cam Dohse finished with a five catches for a career-high 148 yards, which included a school and NCAA Playoff record 98-yard touchdown reception from senior guarterback R.J. Archer.

While neither team was able to generate much offense in the first quarter, the Tribe got on the scoreboard first when Dohse hauled in an NCAA playoff-record 98-yard touchdown reception down the left sideline with 10:45 showing in the second quarter.

W&M tacked on another score when senior place-kicker Brian Pate made a career-long 46-yard field goal as the first half clock expired to give the Tribe a 10-0 advantage.

Villanova narrowed the margin to 10-7 on its second offensive possession of the second half when wide receiver Matt Szczur took a direct snap from center and raced 62 yards for a touchdown with 9:03 remaining in the third quarter.

W&M answered on its ensuing possession with a 15-play, 55-yard drive that culminated with a 40-yard field goal from the right hash by Pate with 2:13 showing in the third quarter.

Villanova responded with a touchdown on the following drive to go ahead, 14-13, when quarterback Chris Whitney scored on rush from a less than a yard out with 10:57 remaining. Szczur helped set up the score with a 9-yard run on a fake punt near midfield to keep the drive alive.

While the Tribe had two more possessions down the stretch, it was unable to generate any first downs.

Still trailing by one with 2:40 remaining, the Tribe had a chance to gain on more possession but VU converted a fourth-and-less-than-one from the W&M 14 and was able to run out the

	1	2	3	4	Final
William and Mary	0	10	3	0	13
Villanova	0	0	7	7	14

Scoring Summary 0tr Team Score Time 2nd W&M Dohse 98 pass from Archer (Pate kick) 10:45 2nd W&M Pate 46 field goal 0:00 Szczur 62 run (Yako kick) 3rd ۷U 9:03 W&M Pate 40 field goal 3rd 2:13 Whitney 1 run (Yako kick) 4th 10:57

	W&M	VU
First Downs	19	12
Rushes - Yards	37-97	38-168
Att-Cmp-Int	35-21-1	21-8-0
Pass Yards	239	99
Total Offense	336	267
Total Plays	72	59
Fumbles - Lost	3-0	1-0
3rd Down Conv.	9-18	3-15
Penalties - Yards	5-40	3-35
Sacks by - Yards	3-13	2-11
Time of Possession	33.14	26:46

Rushing - W&M: Grimes 22-59, Archer 8-15, Riggins 2-13, Marriner 5-10. **VU**: Szczur 8-91 (TD), Whitney 17-37 (TD), Ball 7-35, Babbaro 4-9, Team 2-<5>.

Passing - W&M: Archer 21-35-1, 239 (TD). **VU**: Whitney 7-20-0, 98, Szczur 1-1-0, 1.

Receiving - W&M: McAulay 7-49, Dohse 5-148 (TD), Varno 3-16, Grimes 3-16, Riggins 1-8, Hill 1-6, Marriner 1-<4>. VU: Harvey 3-65, Szczur 2-8, White 1-18, Farmer 1-7, Reynolds 1-1.

Defense - W&M: Stovere 11 (9 solo, sack, 3.0 TFL), Trantin 7 (6 solo), Tracy 6 (5 solo), Steinman 3 (sack).

Attendance: 4,171 Time: 3:15; Weather: 28, Clear



Led by senior quarterback R.J. Archer and an outstanding defensive unit, the Tribe outgained all 14 of its opponents in 2009.

TEAM STATISTICS	W&M	OPP
SCORING	366	169
Points Per Game	26.1	12.1
_ FIRST DOWNS	281	178
Rushing	123	61
Passing	131	103
Penalty	27	14
RUSHING YARDAGE	2343	856
Yards gained rushing	2622	1414
Yards lost rushing	279	558
Rushing Attempts	567	427
Average Per Rush	4.1	2.0
Average Per Game	167.4	61.1
TDs Rushing	23	10
PASSING YARDAGE	2835	2361
Comp-Att-Int	265-440-9	228-412-16
Average Per Pass	6.4	5.7
Average Per Catch	10.7	10.4
Average Per Game	202.5	168.6
TDs Passing	16	12
TOTAL OFFENSE	5178	3217
Total Plays	1007	839
Average Per Play	5.1	3.8
Average Per Game	369.9	229.8
KICK RETURNS: #-Yards	35-557	67-1289
PUNT RETURNS: #-Yards	30-245	18-122
INT RETURNS: #-Yards	16-267	9-66
KICK RETURN AVERAGE	15.9	19.2

TEAM STATISTICS	W&M	OPP
PUNT RETURN AVERAGE	8.2	6.8
INT RETURN AVERAGE	16.7	7.3
FUMBLES-LOST	20-7	19-11
PENALTIES-Yards	78-704	67-595
Average Per Game	50.3	42.5
PUNTS-Yards	65-2634	91-3589
Average Per Punt	40.5	39.4
Net punt average	35.9	35.0
TIME OF POSSESSION/Game	33:13	26:47
3RD-DOWN Conversions	91/220	56/199
3rd-Down Pct	41%	28%
4TH-DOWN Conversions	14/22	10/24
4th-Down Pct	64%	42%
SACKS BY-Yards	49-303	22-133
MISC YARDS	0	0
TOUCHDOWNS SCORED	42	22
FIELD GOALS-ATTEMPTS	23-35	5-11
ON-SIDE KICKS	0-1	0-4
RED-ZONE SCORES	43-50 869	% 12-21 57%
RED-ZONE TOUCHDOWNS	29-50 589	% 12-21 57%
PAT-ATTEMPTS	39-40 989	% 20-20 100%
ATTENDANCE	57844	107313
Games/Avg Per Game	6/9641	8/13414
Score By Quarters 1st	2nd 3rd	4th Total
Score By Quarters 1st	ziiu stu	4tii lotal

Score By Quarters	1st	2nd	3rd	4th	Total	
William and Mary	80	111	79	96	366	
Opponents	41	48	14	66	169	



All-CAA running back Jonathan Grimes rushed for 1,294 yards last fall, a figure that ranks third on the program's single-season list.



Rob Varno was one of the CAA's top pass-catching tight ends last season and earned all-conference honors after recording 50 catches for 467 yards.



B.W. Webb earned all-conference honors as a punt returner after averaging more than eight yards per return.

RUSHING		GP	Att	Gain	Los	s Ne	et	Avg	TD	Long	Avg/G
Jonathan Grime	S	14	277	1337	43	12	94	4.7	9	61	92.4
Courtland Marri		14	93	481	23	45		4.9	7	39	32.7
Terrence Riggins	S	13	57	291	1	29		5.1	2	34	22.3
R.J. Archer		14	100	397	142			2.5	5	25	18.2
Meltoya Jones		12	19	84	3	81		4.3	0	24	6.8
David Miller		14	3	24	12	12		4.0	0	12	0.9
Jimmy Hobson		4	1	6	0	6		6.0	0	6	1.5
D.J. McAulay		12	1	0	0	0		0.0	0	0	0.0
Chase Hill		14	1	0	3	-3		-3.0	0	0	-0.2
Terrance Schma	nd	4	1	0	5	-5		-5.0	0	0	-1.2
TEAM		8	14	2	47	-4		-3.2	0	2	-5.6
Total		14	567	2622			43	4.1	23	61	167.4
Opponents		14	427	1414				2.0	10	62	61.1
	GΡ	Effic		tt-Cmp				'ds	TD	Lng	Avg/G
	14	122.2		51-433		60.3		778	16	98	198.4
	1	125.5		7-0		57.1		57	0	23	14.2
	14	122.3		55-440		60.2		2835	16	98	202.5
Opponents 1	14	105.3	22	28-412	2-16	55.3	2	2361	12	76	168.6
RECEIVING		GP	N	o. \	/ds	A	vg	TI	0	Long	Avg/G
D.J. McAulay		12	5	7 6	520	1	0.9	3		53	51.7
Rob Varno		14	5	0 4	167	9.	.3	3		39	33.4
Jonathan Grime	S	14	4		289	6.		1		30	20.6
Chase Hill			3-		169		3.8			91	33.5
Cameron Dohse		12	3		566	18.9		2	98		47.2
Courtland Marriner		14	2		35	3.9		0	17		6.1
Terrence Riggin:		13	5		36	7.2		0		9	2.8
Terreon Conyers		6	4		14			0		13	7.3
Eric Robertson		5	3	7	75		5.0	1		27	15.0
Ryan Moody		2	3		70		3.3	0		48	35.0
Alex Gottlieb		14	3		17	15.7		1		23	3.4
Jimmy Hobson		4	3	3	36		12.0 1			17	9.0
Marshall Dill		6	2	•	18	9.0		0		14	3.0
John Ribble		6	2	-	13	6.	6.5 0			8	2.2
Meltoya Jones		12	1	4	1	4.	4.0 0			4	0.3
Jake Marcey		14	0	-	4	0.0		0		0	-0.3
Total		14	2	65 2	2835	1	0.7	10	5	98	202.5
Opponents		14	2	28 2	2361	1	0.4	12	2	76	168.6
PUNT RETURN	S	No.		Yds		Avg	ı	Т	D	Lon	a
B.W. Webb	-	30		245		8.2	'	0		42	3
Total		30		245		8.2		0		42	
Opponents		18		122		6.8		0		22	
VICV DETUDUO	,	M -		V.J.		۸		-	n	1	_
KICK RETURNS		No.		Yds		Avg		T		Lon	g
Jonathan Grime	S	25		460		18.4	ł	0		29	
Meltoya Jones		3		20		6.7		0		14	
David Caldwell		2		29		14.5		0		19	
B.W. Webb		2		26		13.0)	0		26	
TEAM Dvan Woolfolk		1		14		0.0	١	0		14	
Ryan Woolfolk		1		14		14.0)	0		14	
Alex Gottlieb		1		8		8.0	n	0		8	
Total Opponents		35		557		15.		0		29	
Opponents		67		1289		19.	4	0		38	



Courtland Marriner ranked second on the team with 458 rushing yards last season.

|-----PATs-----|



First-team All-CAA selection David Miller averaged more than 40 yards per punt in 2009.

				P	A15				
SCORING	TD	FGs	Kick	Rus	h Rcv	Pass	DXI	P Saf	Pts
Brian Pate	0	23-25	39-4	0 0-1	0	0-0	0	0	108
Jonathan Grimes	10	0-0	0-0	0-0	0	0-0	0	0	60
Courtland Marriner	7	0-0	0-0	0-0	0	0-0	0	0	42
R.J. Archer	5	0-0	0-0	0-0	0	1-1	0	0	30
Chase Hill	4	0-0	0-0	0-0	0	0-0	0	0	24
Rob Varno	3	0-0	0-0	0-0	1	0-0	0	0	20
D.J. McAulay	3	0-0	0-0	0-0	0	0-0	0	0	18
Cameron Dohse	2	0-0	0-0	0-0	0	0-0	0	0	12
Terrence Riggins	2	0-0	0-0	0-0	0	0-0	0	0	12
B.W. Webb	2	0-0	0-0	0-0	0	0-0	0	0	12
Eric Robertson	1	0-0	0-0	0-0	0	0-0	0	0	6
Jimmy Hobson	1	0-0	0-0	0-0	0	0-0	0	0	6
Jake Trantin	1	0-0	0-0	0-0	0	0-0	0	0	6
Alex Gottlieb	1	0-0	0-0	0-0	0	0-0	0	0	6
Kyle O'Brien	0	0-0	0-0	0-0	0	0-0	0	1	2
TEAM	0	0-0	0-0	0-0	0	0-0	0	1	2
Total	42	23-35	39-4	0 0-1	1	1-1	0	2	366
Opponents	22	5-11	20-2	0-0	0	0-2	0	1	169
TOTAL OFFENSE	G	Pla	ys	s Rush		Tot	al	Avg/	G
R.J. Archer	14	533		255	2778	303	3	216.	6
Jonathan Grimes	14	277		1294	0	129	4	92.	4
Courtland Marriner	14	93		458	0	458		32.	7
Terrence Riggins	13	57		290	0	290		22.	3
Meltoya Jones	12	19		81	0	81		6.	8
Terrance Schmand	4	8		-5	57	52		13.	0
David Miller	14	3		12	0	12		0.	9
Jimmy Hobson	4	1		6	0	6		1.	5
Chase Hill	14	1		-3	0	-3		-0.	2
TEAM	8	14		-45	0	-45		-5.	6
Total	14	100	7	2343	2835	517	8	369.	9
Opponents	14	839)	856	2361	321	7	229.	8

FIELD GOALS	FGM-FGA	Pct	10-19	20-29	30-39	40-49	50 +	Lg	Bk
Brian Pate	23-35	65.7	1-1	9-11	7-10	6-12	0-1	46	0

PUNTING	No.	Yds	Avg	Long	TB	FC	120	50 +	Blkd
David Miller	65	2634	40.5	71	9	18	15	11	0
Total	65	2634	40.5	71	9	18	15	11	0
Opponents	91	3589	39.4	68	8	15	30	12	0
ALL PURPOSE		G	Rush	Rec	PR	KOR	IR	Tot	Avg/G
Jonathan Grime	es	14	1294	289	0	460	0	2043	145.9
D.J. McAulay		12	0	620	0	0	0	620	51.7
Cameron Dohse	<u>ة</u>	12	0	566	0	0	0	566	47.2
Courtland Marr	iner	14	458	85	0	0	0	543	38.8
Rob Varno		14	0	467	0	0	0	467	33.4
Chase Hill		14	-3	469	0	0	0	466	33.3
B.W. Webb		14	0	0	245	26	160	431	30.8
Terrence Riggin	ıs	13	290	36	0	0	0	326	25.1
R.J. Archer		14	255	0	0	0	0	255	18.2
Meltoya Jones		12	81	4	0	20	0	105	8.8
Eric Robertson		5	0	75	0	0	0	75	15.0
Ryan Moody		2	0	70	0	0	0	70	35.0
Jake Trantin		14	0	0	0	0	66	66	4.7
Alex Gottlieb		14	0	47	0	8	0	55	3.9
Terreon Conyers	S	6	0	44	0	0	0	44	7.3
Jimmy Hobson		4	6	36	0	0	0	42	10.5
David Caldwell		14	0	0	0	29	0	29	2.1
Terrell Wells		12	0	0	0	0	20	20	1.7
Marshall Dill		6	0	18	0	0	0	18	3.0
Robert Livingst	on	14	0	0	0	0	17	17	1.2
Ryan Woolfolk		12	0	0	0	14	0	14	1.2
John Ribble		6	0	13	0	0	0	13	2.2
David Miller		14	12	0	0	0	0	12	0.9
Sean Lissemore	,	14	0	0	0	0	4	4	0.3
Jake Marcey		14	0	-4	0	0	0	-4	-0.3
Terrance Schma	and	4	-5	0	0	0	0	-5	-1.2
TEAM		8	-45	0	0	0	0	-45	-5.6
Total		14	2343	2835	245	557	267	6247	446.2
Opponents		14	856	2361	122	1289	66	4694	335.3



		1	-	ackles		l Caelee l	Pa	ssas Daf		Fumbl	aa 1	Blkd	
Defensive Leaders	GP	Solo	Ast	Total	TFL-Yds	-Sacks- No-Yds	Int-Yds	SSES DEI-	QBH	Rcv-Yds	FF F	Kick	Saf
Jake Trantin	GP 14	3010 49	4 1	90	10.0-36	2.5-19	3-66	6	цъп 6	1-0	1 1	KICK	Sai
Evan Francks	14	49	30	89	7.5-17	2.5-19	3-00	6	 1	3-0		•	•
Adrian Tracy	14	50	28	78	22.0-103	12.0-70	•	4	5	1-0	1	•	•
Sean Lissemore	14	30	36	66	14.0-46	6.5-29	2-4	4	4	1-0	1	 1	•
David Caldwell	14	41	17	58	2.0-13	1.0-12	Z- 4	3	1	1-0	1	ı	•
Robert Livingston	14 14	33	15	48	2.0-13	1.0-12	1-17	4	<u> </u>	1-0	- 1	•	•
Wes Steinman	14	30	14	44	11.5-54	3.5-30	1-17	4	•	1-0	•	•	•
Michael Stover	13	26	12	38	12.0-51	5.5-39	1-0	4	3	1-0	•	•	•
	14	21	11	32	12.0-31	5.5-39	•		<u> </u>	1-0	•	•	•
Ben Cottingham								6		1-0	٠	•	•
C.J. Herbert	13	18	14	32	8.5-39	2.5-22	•	<u>4</u> 1	3		2	•	<u>·</u>
Dante Cook	14	13	15	28	100		1 20	<u> </u>	. 1	1-0	•	•	•
Terrell Wells	12	20	5	25	1.0-0		1-20	3	1	•		•	•
B.W. Webb	14	16	7	23	3.0-16		8-160	11		•	•	•	•
Harold Robertson III	11	8	12	20	2.0-6	0.5-4			_1	•		•	•
Ravi Pradhanang	8	9	11	20	4.0-24	3.5-23			1				
Marcus Hyde	14	13	5	18	7.0-33	4.5-29		1	2	1-0	1		
Michael Alvarado	14	13	5	18	0.5-0					1-11			
Fred Johnson	13	12	5	17	•								
Jabrel Mines	13	10	5	15	0.5-1			1					
Sheldon Alexander	13	11	4	15	0.5-1	0.5-1		1					
Bryan Jean-Pierre	13	5	8	13	4.0-23	2.0-13					1		
Kyle O'Brien	14	8	5	13	1.0-0	1.0-1							1
Brian Thompson	13	5	4	9									
Ryan Woolfolk	12	5		5									
Brian Pate	14	4		4									
Ethan Lee	11	3		3									
Derek Toon	13	1		1									
Keith Hill, Jr.	14		1	1									
Chris Johnson	2		1	1									
Jake O'Connor	4	1		1									
Alex Gottlieb	14	1		1									
Ryan Moody	2	1		1				<u> </u>			<u> </u>		
Meltoya Jones	12	1	-	1	· ·			-	•	•	•	•	
R.J. Archer	14	1		1	•			•	•	•	•	•	<u> </u>
Terrence Riggins	13	1	•	1	•	•	•	•	•	•	•	•	•
Chase Hill	14	1	•	1	•		•	•	•	•	•	•	•
Cameron Dohse	12		1	1	•	•	•	•	•	•	•	•	•
D.J. McAulay	12	1	'	1	•		•	•	•	•	•	•	•
Team	8	1	•	1	1.0-5	1.0-5	•	•	•	•	•	•	1
TOTALS	<u>°</u> 14	522	312	834	112-470	49-303	16-267	63	26	11-11	7	1	2
Opponents	14	607	408	1015	75-275	22-133	9-66	40	31	6-26	13		1
opponents	14	007	400	1013	13-213	22-133	7-00	40	31	0-20	13	•	

2009 Game-by-Game Starters

	Virginia	CCSU	Norfolk St.	Delaware	Villanova	N'Eastern	JMU	R. Island	Towson	N. Hamp.	Richmond	Weber St.	SIU	Villanova
QB	Archer													
TB	Grimes													
WR	Hill	McAulay	McAulay	McAulay	McAulay	McAulay	McAulay	Hill	Hill	McAulay	McAulay	McAulay	McAulay	Hill
WR	Moody	Moody	Hill	Hill	Hill	Hill	Hill	Dohse	Dohse	Hill	Hill	Hill	Hill	Gottlieb*
WR	Gotttlieb*	Gottlieb*	Hobson^	Marriner!	Gottlieb*	Marriner!	Marriner!	Gottlieb*	Marriner!	Gottlieb*	Gottlieb*	Gottlieb*	Riggins^	Riggins ^
TE	Varno													
LT	Marcey													
LG	Sutton	Gumbita	Sutton	Sutton	Sutton	Sutton								
C	Muse													
RG	Toon	Gumbita	Toon	Toon	Toon	Toon	Toon	Toon						
RT	Hill, Jr.													
DE DT	Tracy Lissemore													
DT	Stover	Stover	Stover	Stover	Stover	Robertson	Robertson	Robertson	Robertson	Robertson	Robertson	Stover	Stover	Stover
DE	Herbert	Herbert	Herbert	Pradhanang	Pradhanang	Pradhanang	Pradhanang	Herbert						
OLB	Steinman	Cook	Steinman	Steinman	Steinman	Steinman								
ILB	Trantin													
OLB	Francks													
SS	Caldwell													
FS	Livingston													
CB	Cottingham	Cottinham												
CB	Webb													

^{*}W&M started with two tight ends; ^W&M started a fullback; !W&M started two running backs.

2009 Top Offensive Performances

Top Passing Performanes					
1. 354	R.J. Archer at Villanova	0ct. 3			
2. 313	R.J. Archer vs. Delaware	Sept. 26			
3. 239	R.J. Archer at Villanova	Dec. 11			
4. 209	R.J. Archer at Richmond	Nov. 21			
5. 206	R.J. Archer at Towson	Nov. 7			
6. 192	R.J. Archer at So. Illinois	Dec. 5			
7. 188	R.J. Archer at Northeastern	0ct. 10			
8. 187	R.J. Archer vs. Weber State	Nov. 28			
9. 184	R.J. Archer at Villanova	Sept. 5			
10. 175	R.J. Archer at Rhode Island	0ct. 31			

Top Rushing Performances

1.	158	J. Grimes vs. James Madison	0ct. 24
2.	139	J. Grimes vs. Weber State	Nov. 28
3.	136	J. Grimes vs. New Hampshire	Nov. 14
4.	133	J. Grimes at So. Illinois	Dec. 5
5.	98	J. Grimes vs. Delaware	Sept. 26
6.	95	J. Grimes at Villanova	0ct. 3
7.	93	C. Marriner at Rhode Island	0ct. 31
8.	91	J. Grimes vs. Towson	Nov. 7
	91	J. Grimes at Northeastern	Oct. 10
10.	80	J. Grimes vs. CCSU	Sept. 12

Top Receiving Performances

1.	148	C. Dohse at Villanova	Dec. 11
	148	C. Hill vs. Delaware	Sept. 26
3.	130	C. Dohse at Richmond	Nov. 21
4.	100	D.J. McAulay at Villanova	0ct. 3
<u>5.</u>	87	C. Hill at Villanova	0ct. 3
6.	86	D.J. McAulay at Northeastern	Oct. 10
7.	76	C. Dohse at Rhode Island	0ct. 31
8.	74	D.J. McAulay at Norfolk St.	Sept. 19
9.	70	Three players	

Tribe's Longest Plays of the Season

Rush:	61, J. Grimes vs. James Madison, 10/24
Rushing TD:	55, J. Grimes at Northeastern, 10/10
Pass:	98, R.J. Archer to C. Dohse at Villanova, 12/11
Passing TD:	98, R.J. Archer to C. Dohse at Villanova, 12/11
Punt Return:	
Kickoff Ret:	29, J. Grimes at Rhode Island, 10/31
INT Return:	
Punt:	71, D. Miller at Rhode Island, 10/31
Field Goal:	46, B. Pate at Villanova, 12/11
Drive:	98 yards, 3 plays, 0:55, TD, at Villanova, 12/11

Opponents' Longest Plays of the Season

Rush:	62, M. Szczur at Villanova, 12/11
-	
Passing TD:	76, M. Carroll to j. Griffin at Northeastern, 10/10
_	22, S. McGee vs. James Madison, 10/24
Kickoff Return:	38, twice, last by B. Bolen vs. Weber State, 11/28
INT Return:	19, M. Dorsey vs. CCSU, 9/12
Punt:	68, T. Edger at Rhode Island, 10/31
Field Goal:	48, A. Howard, at Richmond, 11/21
Drive:	85 yards, 10 plays, 4:44, TD, at Villanova, 10/3

Individual Single-Game Highs

Pass Attempts:	55, R.J. Archer at Villanova, 10/3
	35, R.J. Archer at Villanova, 10/3
	354, R.J. Archer at Villanova, 10/3
	3, R.J. Archer at Norfolk St., 9/19
	30, J. Grimes at So. Illinois, 12/5
	158, J. Grimes vs. James Madison, 10/24
	3, twice, last by J. Grimes at So. Illinois, 12/5
Receptions:	8, C. Hill at Villanova, 10/3
	148, twice, last by C. Dohse at Villanova, 12/11
Receiving TDs:	2, twice, last by C. Hill vs. Delaware, 9/26
Total Offensive Yards:	
All-Purpose Yards:	226, J. Grimes vs. Weber State, 11/28
	18, twice, last by J. Grimes at So. Illinois, 12/5
Points Kicking:	12, B. Pate at Virginia, 9/5
Points Rushing:	18, twice, last by J. Grimes at So. Illinois, 12/5
	12, twice, last by C. Hill vs. Delaware, 9/26
	4, B. Pate at Virginia, 9/5
	7, B. Pate at Virginia, 9/5
	5, twice, last by B. Pate vs. Weber State, 11/28
	5, B. Pate vs. Weber State, 11/28
Punts:	8, D. Miller, twice, last at Richmond, 11/21
	355, D. Miller at Virginia, 9/5
Punting Average:	48.7, D. Miller at Rhode Island, 10/31
Punt Returns:	6, B.W. Webb at Rhode Island, 10/31
Punt Return Yards:	89, B.W. Webb vs. CCSU, 9/12
	4, J. Grimes vs. New Hampshire, 11/14
	65, J. Grimes at Villanova, 12/11
Kickoff Return Avg:	29.0, J. Grimes at Rhode Island, 10/31
	3, B.W. Webb at Virginia, 9/5
•	68, B.W. Webb at Virginia, 9/5
	our times, last by M. Stover at Villanova, 12/11
	. 9, twice, last by M. Stover at Villanova, 12/11
	e times, last by A. Tracy at Rhode Island, 10/31
	2.5, A. Tracy at Northeastern, 10/10
Pass Breakups:2,	eight times, last by A. Tracy at So. Illinois, 12/5

Team Single-Game Highs

Pass Attempts:	55, at Villanova, 10/3
•	35, at Villanova, 10/3
	354, at Villanova, 10/3
	3, at Norfolk St., 9/19
	14.6, vs. Towson, 11/7
	49, at So. Illinois, 12/5
	258, vs. James Madison, 10/24
	\dots 3, four times, last at So. Illinois, 12/5
	458, vs. Delaware, 9/26
	39, at Rhode Island, 10/31
	5, twice, last vs. Weber State, 11/28
	86, at Villanova, 10/3
	4, at Virginia, 9/5
	5, twice, last vs. Weber State, 11/28
	5, vs. Weber State, 11/28
	48.7, at Rhode Island, 10/31
	6, at Rhode Island, 10/31
	89, vs. CCSU, 9/12
	4, vs. New Hampshire, 11/14
3	27.5, at Rhode Island, 10/31
	4, vs. Weber State, 11/28
Interception Yards:	135, vs. Weber State, 11/28
	2, vs. CCSU, 9/12
	11, vs. CCSU, 9/12
	7, at Virginia, 9/5
	2, four times, last at Richmond, 11/21
	6, at Rhode Island, 10/31
	5, vs. Towson, 11/7
First Downs:	27, at Villanova, 10/3
	57.1 (8-14), vs. James Madison, 10/24
	nree times, most att. vs. Towson (3-3), 11/7
Penalties:	
Penalty Yards:	
Possession Time:	37:15, at Norfolk St., 9/19

Game-By-Game Individual Highs									
Opponent	Pass Att.	Pass Yards	Rushes	Rush. Yds	Receptions	Rec. Yds.	Tackles	TFLs	Sacks
Virginia	44, Archer	184, Archer	19, Grimes	46, Grimes/Archer	5, McAulay	70, Moody	11, Trantin	3, Trantin	1, Trantin
CCSU	16, Archer	129, Archer	19, Grimes	80, Grimes	3, McAulay/Hobson	70, McAulay	10, Trantin	1.5, Trantin	1, Francks
Norfolk St.	20, Archer	153, Archer	14, Grimes	73, Grimes	6, McAulay	74, McAulay	4, Three players	1, Five players	1, Lissemore/Stover
Delaware	37, Archer	313, Archer	24, Grimes	98, Grimes	6, Hill	148, Hill	6, Five players	3.5, Tracy	2, Tracy
Villanova	55, Archer	354, Archer	17, Grimes	95, Grimes	8, Hill	100, McAulay	8, Lissemore	2, Lissemore/Pradha	nang 2, Liss./Prad.
N'Eastern	31, Archer	188, Archer	14, Grimes	91, Grimes	7, McAulay	86, McAulay	11, Francks	3.5, Tracy	2.5, Tracy
JMU	22, Archer	127, Archer	20, Grimes	158, Grimes	5, Varno	46, Varno	11, Francks	2.5, Tracy	1.5, Tracy
R. Island	23, Archer	175, Archer	18, Grimes	93, Marriner	6, Dohse	76, Dohse	6, Tracy/Francks	3.5, Tracy	2, Hyde
Towson	26, Archer	206, Archer	21, Grimes	91, Grimes	4, Varno/Hill	70, Varno	8, Trantin	1.5, Herbert	1/Francks/Jean-Pierre
N. Hamp.	32, Archer	122, Archer	23, Grimes	136, Grimes	5, McAulay	33, McAulay	7, Tracy	3, Tracy	2, Tracy
Richmond	36, Archer	209, Archer	13, Grimes	41, Grimes	5, Dohse/Varno	130, Dohse	10, Lissemore	1.5, Three players	1, Four players
Weber St.	28, Archer	187, Archer	23, Grimes	139, Grimes	4, Grimes	66, Grimes	6, Trantin	1, Five players	1, Lissemore/Hyde
So. Illinois	28, Archer	192, Archer	30, Grimes	133, Grimes	5, McAulay/Varno	61, McAulay	10, Francks	2, Tracy/Stover	2, Stover
Villanova	35, Archer	239, Archer	22, Grimes	59, Grimes	7, McAulay	148, Dohse	11, Stover	3, Stover	1, Three players