1 2010 Season Outlook	General Information
2010 Scason Gatiook	Location Williamsburg, Va.
Contents	Founded1693
Quick Facts	Enrollment
2010 Preview	NicknameTribe
Roster	School Colors Green, Gold and Silver
Pronunciation Guide	Stadium Walter J. Zable Stadium at Cary Field
Roster Breakdown	Opened1935
Depth Chart	Capacity
Start Chart11 2010 Opponent All-Time Series Results12	Surface FieldTurf Pro
2010 CAA Football Composite/TV Schedule14	PresidentW. Taylor Reveley, III
2010 CAA FOOTBall Composite/17 Schedule14	Chancellor Sandra Day O'Connor
	Athletics Director Terry Driscoll
16 Tribe Coaching Staff	Athletic Department Phone (757) 221-3400
Head Coach Jimmye Laycock	Ticket Office Phone
Assistant Coaches	
	Program History
22 - 11 - 12 - 13	First year of football
22 Tribe Player Profiles	Season of football
Top Returning Player Bios22	Bowl/Playoff record10-9 (8-8 in FCS)
	Years in postseason play
44 Review	Last playoff appearance
2009 Season Recap	Results L, 14-13, at Villanova, Semifinals
Game-by-Game Results	W, 24-3, at Southern Illinois, Quarterfinals
Statistics	
Statistics	, ,
	All-time CAA Football record
60 History and Records	Tribe Coaching Staff
Tribe in the Pros60	Head Coach Jimmye Laycock
All-Americans62	Alma Mater, Year
All-Time Honors and Awards	Record at W&M/Years
Record Book67	Career Record/Years Same
Individual Single-Season Records69	Football Office Phone (757) 221-3337
Career Records	Best time to reach Call Sports Information
Top Performances	•
The Last Time	Assistant Coaches
All-Time Coaches and Captains	Offensive Coordinator/WRZbig Kepa
Coaching Records	Defensive Coordinator/DB Bob Shoop
All-Time Series Results	Assistant Head Coach/OL Bob Solderitch
Year-by-Year Results80	DL/Recruiting Coordinator Trevor Andrews
	LB/Special TeamsScott Boone
88 Media	QuarterbacksDavid Corley, Jr.
Sports Information Staff and Policies	Video Coord./CBTrey Henderson
Media Outlets and Tribe Radio Network89	Offensive Assistant/RB Brendan Nugent
	Offensive Assistant/TE Mike Godsil

Team Information
$Affiliation \dots NCAA\ Championship\ Subdivision\ (FCS)$
Conference
2008 Record
Conference Finish 6-2, Third (Southern Div.)
NCAA Playoffs Semifinals
Final National Ranking
Offensive Starters Returning/Lost 6/5
Defensive Starters Returning/Lost 6/5
Special Teams Starters Returning/Lost 1/1
Sports Information
Web site TribeAthletics.com
Office phone(757) 221-3344
Office fax(757) 221-2989
Press Box(757) 221-3414
Assistant AD for Media Relations,
Primary Football ContactPete Clawson
Phone (757) 221-3369
E-mail
Associate Director,
Secondary Football ContactRob Turner
Phone
E-mail rrturn@wm.edu
Associate Director Kris Sears
Associate Director Jake Skipper
Assistant DirectorScott Burns
Assistant Director Julia Martin
Mailing AddressW&M Sports Information
PO Box 399, Williamsburg, VA 23187
Shipping AddressW&M Sports Information

CREDITS

..... William and Mary Hall 751 Ukrop Way, Williamsburg, VA 23185

Editor: Pete Clawson

Layout and Design: Rob Turner

Cover Design: Pete Clawson and Rob Turner

Assistant Editors: Rob Turner, Kris Sears, Jacob

Skipper, Scott Burns, Julia Martin

Photography: Bob Keroack, Jim Agnew, Guy Crittenden, Pete Clawson, Julia Martin, Al Owens, Mark Campbell, Will King, Helen Orderisi, Ray Gilbert, New Orleans Saints, Jacksonville Jaguars, Arizona Cardinals, New York Giants, Dallas Cowboys, Indianapolis Colts

Printing: W&M Copy Center

Defensive Assistant/LB..... John Bowes



After posting a school-record tying 11-win season in 2009, including an appearance in the National Semifinals, William and Mary enters fall drills as a consensus top-five team in the preseason polls. Some would view this sort of lofty billing as added pressure, but high expectations are the norm at the College. Under the guidance of head coach Jimmye Laycock, the Tribe has set the gold standard for sustained excellence. He has led his alma mater to 200 wins and eight postseason appearances, all while never compromising the high academic standards of the College.

While none in the Tribe program are likely to get caught up in preseason predictions, there is every reason for optimism in Williamsburg, as W&M returns 13 starters from last season's squad (six on offense and defense, and one specialist). Perhaps even more encouraging is the fact that Laycock's entire full-time staff remains intact for its third-consecutive season and brings more than 100 years of combined coaching experience to the field.

A person only needed to be a casual observer of the program to know the College's calling card was its defense last season. In fact, the 2009 unit was among the nation's elite in nearly every statistical category and featured a pair of senior All-Americans, and eventual NFL draft picks, in defensive tackle Sean Lissemore and defensive end Adrian Tracy. While the loss of that duo will certainly be felt, the overall talent level of fourth-year Tribe defensive coordinator Bob Shoop's crew remains high. The return of a trio of all-conference caliber linebackers in Jake Trantin (middle), Wes Steinman and Evan Francks will form the foundation of the corps, with Trantin likely to challenge for national honors as a junior. The team's defensive backfield also returns both starting corners in senior team-captain Ben Cottingham and returning CAA Defensive Rookie of the Year B.W. Webb. Senior defensive tackles Michael Stover and Harold Robertson give the Tribe a pair of experienced veterans to anchor the front four.

W&M's offense will feature little mystery this fall, as the unit returns one of the league's most versatile and talented performers in two-time All-CAA tailback Jonathan Grimes. Though just a junior, Grimes is already one of the most-decorated players in both school and league history, collecting a total of five conference honors. Grimes, who is averaging 5.0 yards per carry during his career, enters the year on the Payton Award Watch List and is a returning first-team All-CAA selection. The battle to replace the loss of steady senior all-conference signal caller R.J.

Archer was among the most heated in the team's spring drills, and it figures to get even more intense during the fall camp. Junior transfer Michael Paulus (North Carolina) and redshirt freshman Brent Caprio will be among a group of at least five different players looking to earn the starting nod. On the offensive front, the Tribe will count on senior team-captain Keith Hill, Jr,. to lead what could shape up to be a very young, but talented, group from his left tackle position. At receiver, the Tribe will rely on the sure-handed senior duo of Chase Hill and Cam Dohse to carry the load early in the season while some of the team's younger talent has a chance to adjust to increased roles.

The graduation of two-time all-conference place-kicker Brian Pate will be a difficult loss to replace, as he was a three-year starter. Coming into the season, the College will rely on two-time returning all-conference punter David Miller to assume both duties, but he figures to be pressed by promising younger talent for placement kicks. Otherwise, the Tribe's special teams should remain a strength for the College, as Webb and Grimes each return as all-conference performers at punt and kick return positions, respectively.

The Tribe's 2010 schedule is challenging, as usual, as no less than six of the 11 opponents will start the season nationally ranked. No game will be more crucial than the team's opener, which sees the program traveling to Amherst, Mass., to take on UMass in what will also be the squad's CAA opener. The College will then play a pair of non-conference opponents during the following two weeks, as it hosts Virginia Military Institute on Sept. 11 and travels to Norfolk for a meeting with Old Dominion on Sept. 18. The matchup against the Keydets will not only serve as the Tribe's home opener, but also renew a long-standing rivalry that took a one-year hiatus last season after meeting 65 consecutive years. W&M's game at ODU will mark the first meeting between the two programs.

Following the two non-conference tilts, the Tribe will resume league play with a road contest at Maine on Sept. 25. W&M will then square off against a pair of league opponents at Zable Stadium, as the defending national champions Villanova Wildcats make a visit to Williamsburg on Oct. 2 for the College's Family Weekend before Rhode Island comes to town on Oct. 9.

After a bye week, the Green and Gold will play its third consecutive home game when longtime rival Delaware visits for Homecoming on Oct. 23.

The Tribe takes a break from conference action the following Saturday, as it

looks to knock off an ACC opponent for the second consecutive year when it plays at North Carolina on Oct. 30. W&M nearly defeated the Tar Heels in the teams' last matchup in 2004, as W&M led by 10 points in the second half before UNC rallied back with three fourth-quarter touchdowns.

The College will remain on the road for two more weeks when it returns to league action, as it will play at New Hampshire on Nov. 6 and at James Madison on Nov. 13.

The Tribe closes out the regular season with a home game versus Richmond on Nov. 20. The contest will mark the 120th meeting between the two programs.

Quarterbacks

Finding a replacement for graduated all-conference quarterback R.J. Archer was the main focus on the offensive side of the ball this spring. Junior transfer Michael Paulus and redshirt freshman Brent Caprio were in a relentless competition throughout the practice season. While both showed the potential to be a solid choice under center, neither earned the starting nod coming into the fall. Likely, some of the cause for this is that an additional pair of potential starters, senior Mike Callahan and junior D.J. Mangas, will be introduced into the mix during preseason drills. Each was forced to miss the spring due to injury. Taken as a whole, the quarterback competition first-year position coach David Corely, Jr., will oversee figures to be fierce from day one of camp.

From a physical skills standpoint, Paulus brings the complete package. He stands a solid 6-4, 220-pounds and is closing in on multiple school position records in the weight room. While he has only been working with the Tribe's system since his January arrival on campus, Paulus will be one of only two Tribe players on the current roster to have a collegiate pass attempt to his credit, as he saw limited action while playing at North Carolina. One of the nation's most highly regarded quarterback prospects out of Syracuse's Christian Brothers Academy, he has an NFL-caliber arm and the mobility to extend plays.

Caprio came into the College's fold last fall as one of the top prep players out of the state of New Jersey (as he was selected First-Team All-State by the Star Ledger). Though he was able to save his redshirt season last fall, Caprio spent the entire season on the travel squad and picked up valuable practice experience. An extremely gifted student, both on and off the field, Caprio has a solid grip on the team's schemes. He blends good athleticism with an accurate arm and will challenge for the opportunity to become just the second player in the Laycock era to start the first game of his freshman season (of eligibility) at quarterback. The last was Stan Yaqiello in 1982.

Both Callahan and Mangas missed the majority of action this past spring recovering from knee injuries, but each expects to make a healthy return in time for fall drills. As a fifth-year senior, Callahan is the most experienced of all the Tribe's quarterbacks. A tireless worker, he also is one of the team's most respected leaders who can bring a great deal of intangibles to the huddle. Mangas, when healthy, is the team's most athletic quarterback candidate, as he spent his redshirt freshman season as a wide receiver. A dual threat, he was the No. 2 quarterback for the College last year before an injury ended his season.

Once Mangas was injured (prior the third game), junior Terrance Schmand took over the top reserve position for the remainder of the year. He gained valuable experience and saw some limited game action for the College. Schmand is a strong-armed quarterback with good size (6-3, 215) and potentially could also find his way into the mix at the position with a strong fall showing. Redshirt freshmen Connor Farrell and Michael Graham will add depth to the position and look to gain more experience this fall.

Running Backs

First-year Tribe tailback mentor Brendan Nugent can look at the 2010 season as a good news/bad news scenario. The good news is he has some of the top talent in the FCS football world returning to his backfield, the bad news is that there is only so many opportunities to spread the ball amongst his top three ball carriers — junior Jonathan Grimes and seniors Courtland Marriner and Terrence Riggins.

That being said, it is no secret that Nugent and the offensive staff will find multiple ways to get the ball to returning first-team all-conference tailback Jonathan Grimes. Last season Grimes set the school record for single-season rushing attempts (277) and amassed the third-highest single-season rushing total (1,294), while scoring 10 total touchdowns (nine rushing, one receiving). His rushing total led the league, while he was second in total all-purpose yardage with an average of 145.9 yds/game (his 2,043 all-purpose yards set a single-season school record). Grimes was at his best in the post-season, as he ran for 331 yards during the Tribe's three-playoff competitions, including a 133-yard, three-touchdown performance over then top-ranked Southern Illinois in the quarterfinals. By earning all-conference recognition as both a running back and kick returner in 2009, Grimes now has four career All-CAA honors and is tied with all-time W&M great wide receiver Rich Musinski (2000-03) for the most in school history. Each earned the league's Rookie of the Year honors, as well. His career-rushing total of 2,223 yards ranks 10th in school history. Equally adept as a receiver, Grimes has 85 career receptions to his credit, including a career-high 46 for 289 yards last season.

Beyond Grimes, Nugent also has another two explosive tailback options in the speedy Marriner and powerful Riggins. Marriner's pure speed makes him a legitimate big-play threat from anywhere on the field, either as a runner or receiver. Not just a sprinter, Marriner has freakish strength in his compact frame and the willingness to seek contact, both with the ball and in pass protection. Last year, he was a great compliment to Grimes, as he carried the ball 93 times for 458 yards (4.9 a tote) and scored seven rushing touchdowns. At 6-1, 224-pounds, Riggins is the biggest of the Tribe's backfield options and his blend of speed and power gives him the versatility to see playing time in a variety of situations, as he can contribute in short yardage as either a tailback or fullback and also has the hands to make plays



Tribe Football

National Semifinalists • 2004 & 2009

in the passing game. Last season he set his career high in carries (57), rushing for a total of 290 yards and two scores.

Look for the staff to be creative in its scheming to take full advantage of the versatility of the trio, with the likely result that two, or more, might be on the field at the same time.

The wealth of talent at tailback does not stop with the trio, however, as the Tribe also values the potential of sophomore Meltoya Jones, who has shown flashes of brilliance in his limited playing opportunities. A physical runner who has good hands out of the backfield, Jones will provide able depth if needed.

While Riggins enters the fall listed as the starting fullback, senior Jimmy Hobson also figures to see significant action in the role. Despite missing a large portion of 2009 with an injury, he still is the most experienced player on the roster in the role and brings great toughness and technique to the position. He is also versatile enough to play tailback in a pinch. When Hobson went down, sophomore John Ribble rose to the occasion and provided the team with quality snaps. His toughness and experience figure to earn him spot action this fall as a quality reserve. Also adding quality depth will be another sophomore, T.J. Ptachick, who converted to the position from linebacker last fall. As the most athletic among the options at fullback, Ptachick figures to challenge for immediate playing time in the fall.

Receivers/Tight Ends


One of the stated challenges coming into the spring drills for long-time Tribe offensive coordinator Zbig Kepa and his staff was to maximize the consistency and production from a talented corps of receivers.

A pair of seniors in Chase Hill and Cameron Dohse headline group, as each brings as wealth of experience to the field.

While Hill had an up and down '09 season (only 15 receiving yards on two catches through the first three games), he has the talent to be a playmaker for the Tribe, as witnessed by his six-catch, 148-yard effort in the win over Delaware that included a then-school record 91-yard catch and run. Standing at 6-2, 200 pounds, he has excellent size and strength to line up in the slot, while he also possesses the speed to play outside. He brings 73 career receptions to the field (907 total receiving yards) and 11 total TDs.

Dohse is team's leading returning receiver with 1,141 yards on just 63 grabs (an average of 18.1 yds/catch). He is the epitome of a player maximizing his abilities, as he has deceptive speed along with exceptional hands and toughness. After be-

ing one the team's more pleasant surprises during his sophomore season in 2007 (31 grabs for 557 yards and five TDs), multiple nagging injuries limited him to just spot action as a junior. However, he reemerged with a vengeance late in the 2009 season, as he went over the 100-yard receiving mark twice in the last four games (130 at Richmond and 148 at Villanova) including a school- and NCAA-Playoff record 98-yard catch and run in the National Semifinals. Dohse will enter the fall poised to have a breakout senior year as



the squad's No. 1 receiver.

Senior Terreon Conyers and sophomore C.J. Thomas fill out the two deep, but each will be pushed for playing time by a group of younger players, led by sophomore Ryan Moody. Conyers has seen spot action in the program for the last three seasons and blends this experience with good hands. Thomas seems to have the most physical promise, as he is coming off a tremendous spring, where he used his size and speed to showcase his playmaking ability. Moody was among the team's top-three receivers at the start of last season before an injury ended his year in the second game. Prior to his injury, he had a standout performance in the team's season-opening upset at Virginia, as he turned in three catches for 70 yards. He made a healthy return this spring,

though, and will seriously challenge for reps in the fall.

Beyond this group, senior Marshall Dill, junior Ryan Woolfolk and a host of others all have the potential to challenge for reserve rolls in the fall.

At tight end, junior Alex Gottlieb will enter his first season as the starter after backing up the graduated all-conference standout Rob Varno the last two years. Gottlieb is the complete package in terms of size, strength and physicality for the position and should compete for postseason honors. At 6-3, 240-pounds,



Gottlieb is ready for an increased role in both the run and pass games for the College. He has eight career receptions to his credit for 131 yards and a TD.

Depth at the tight end will come in the form of sophomore Nolan Kearney and senior Gareth Hissong. Kearney converted to the position from quarterback at the start of last fall camp and has made tremendous strides. With excellent size (6-4, 246-pounds) and athleticism, he will look to make an impact this season as he continues to improve on his work at the line of scrimmage. Hissong is another player with great character who maximizes both his abilities and any opportunity to see playing time. He is versatile enough to also see action at h-back, should the need arise.


Offensive Line

Veteran Tribe offensive line coach Bob Solderitch returns three starters to his offensive front for the 2010 season. He will count on the senior duo of tackle Keith Hill, Jr., and guard Derek Toon for leadership and to be the foundation of the crucial unit.

Hill, one of five team captains, comes into his final year with 24 games of starting experience and the size (6-4, 312 pounds) and strength to be an all-conference caliber performer. Despite his extensive game experience, he will be seeing his first action at left tackle this fall after spending the previous two years at the right side position. He made the switch during spring drills and his successful transition to the role will be one of the keys to the Tribe's offensive successes this year. Sophomore Mike Salazar comes into the fall at top of the depth chart in Hill's old position and will look to make an immediate impact. The projected first-year starter showed well in the spring and has good size (6-5, 296) and footwork. If he

is able to continue his development and meet his potential, he will have a major impact on the team's attack.

At the guard position, Toon is currently paired with redshirt freshman James Johnson III as the starting duo. At 6-3, 288 pounds, Toon is the most physical and aggressive of the Tribe's front five. He converted from defensive tackle in the fall of 2008 and saw starting action later the same season. With a complete year of experience under his belt, he should be poised for a standout senior campaign. Johnson came to the College as a



walk-on last fall, but earned his way onto the travel squad by season's end. This spring he earned the starting role but will be pushed throughout camp by the incumbent, junior Chris Sutton (6-2, 295). Johnson (6-1, 299) quickly proved to be the best athlete among the Tribe's offensive front and has the strength and toughness to be an immediate asset. Sutton started 13 of the team's 14 games a year ago at left guard and will challenge for playing time.

Coming into the fall, junior James Pagliaro (6-3, 284) is listed as the squad's starter at center. He brings a very physical presence to the middle of the Tribe's front five, and, like Toon, is a converted defensive lineman. He will be pushed for playing time throughout the fall by both Sutton and redshirt freshman Matt Crisafi (6-4, 302). Crisafi has good size and strength and could make contributions at any of the middle three positions up front.

Junior Dan Donker (6-3, 311) and Robert Gumbita (6-5, 300) add depth at the left and right tackle positions, respectively. Donker has the athletic potential to be an impact player with continued development in the Tribe's system, while Gumbita saw starting action one game last fall, subbing at quard for an injured Sutton.

Defensive Line

When Sean Lissemore, Adrian Tracy and C.J. Herbert collected their respective diplomas this past May, the Tribe's defense lost not only the core of what was arguably one of the greatest defensive lines in school history, but also more than 120 games of combined starting experience. The trio combined for more than 44 TFLs, including 23 sacks, and powered what was the nation's stingiest rush defense (which allowed just 61.5 yds/game last season). While a team does not reload and replace this sort of production and leadership over the course of an offseason, veteran Tribe defensive line coach Trevor Andrews is optimistic the talent remains to field another extremely effective unit.

In drastic contrast to last season, the 2010 Tribe front four will feature just one senior listed as a starter on the preseason two-deep — defensive tackle Michael Stover. Stover is the embodiment of the type of player that has served as the backbone of the Tribe program under Laycock, as he came in as a walk-on and tirelessly worked his way into an all-conference caliber performer. He collected 12 TFLs and 2.5 sacks in 13 games last season, playing through several injuries along the way. Perhaps his most impressive accomplishment was being named as the team's Defensive MVP in the team's final two postseason games (at Southern Illinois and at

Villanova). A leader by example in all phases of game, Stover will be counted on to keep the unit focused.

Working alongside Stover on the inside will be standout junior run-stopper, Harold Robertson. Robertson and Stover shared starting duties at tackle for much of last season, while Robertson made every start in 2008 as a redshirt freshman. Always a strong run-stopper, he has made significant strides in graining more lean muscle mass in the off-season and will be a more active force along the line of scrimmage this fall and could play his way into an all-conference caliber performer.

The Tribe will feature a pair of active defensive ends in the junior duo of Ravi Pradhanang and Marcus Hyde. The defensive staff believes Pradhanang has the potential to be an elite talent, as he possesses all of the necessary physical tools and intangible skills to be a dominant player. At 6-3, 250-pounds, his blend of speed, strength and technique has made him a productive player when healthy. In just four starts last season, he collected 20 tackles, 4.0 TFLs, including 3.5 sacks. However, injuries have taken its toll in each of the last two seasons, as a concussion severally limited his playing time last fall. He has a clean bill of health coming into 2010 and should be full go at the start of camp. Hyde (6-3, 242 pounds) will enter his first year as a starter, after being a key reserve in each of the last two seasons. A converted linebacker, Hyde has been very productive in limited playing time, collecting a remarkable 7.0 TFLs, including 4.5 sacks last season. He plays with a high motor and his speed and quickness make him a challenging match-up for most offensive tackles. He could also be poised for a breakout season, as he is exposed to significantly more playing time this fall.

While on the subject of breakout seasons, versatile senior Brian Jean-Pierre is yet another player with all the tools to be an impact player. Standing at 6-4, 275 pounds Jean-Pierre is extremely athletic for his size. Whether he is slotted at tackle or end, he will bring a unique set of skills to his position. He made tremendous strides in all phases of the game the past two years and his continued development will provide the College with another premier force along the defensive front.

Fellow senior Kyle O'Brien (6-0, 247) is another key reserve who can spot at either tackle or end. A special team's staple, O'Brien plays with a great motor and brings tremendous toughness to the field. He is a proven contributor who has seen spot action in each of the last two seasons. Sophomore Nick Zaremba (6-2, 224) and redshirt freshman Bryan Stinnie (6-4, 230) are a pair of promising young players who will also challenge for reserve rolls this fall at tackle and end, respectively.




Linebackers

W&M linebackers coach Scott Boone finds himself in the enviable position of overseeing a unit that returns talent, experience and depth this fall. In terms of playing time, five of the top six linebackers from the 2009 squad are back in the fold, including all-conference junior middle linebacker Jake Trantin and both of his senior running mates, outside backers Wes Steinman and Evan Francks.

While the Tribe's front four collected most of the national attention a year ago, the squad's starting trio of linebackers was amazingly productive, as they collectively accounted for the following stat line: 223 total tackles, 29 TFLs, 8.5 sacks, 10 PBUs, four interceptions and four fumble recoveries.

Leading the way for the unit was Trantin, who had a team-high 90 stops, three interceptions and 10 TFLs last fall. Moving forward, the staff will rely heavily on Trantin's on-field leadership abilities to get the defense organized and aligned. Already one of the league's top playmakers, Trantin is more than capable of challenging for the highest national honors. Entering his third season as a starter, Trantin has demonstrated the ability to make plays from sideline-to-sideline, or to attack the backfield. His toughness and



athleticism make him equally dangerous for opponent pass or running games.

Francks, who shares part of the team captaincy with Trantin, is another proven player who has appeared in all 36 games (with 22 starts) over the last three years. Despite being slightly undersized (5-11, 212), he uses all of his physical skills to his best advantage and understands and executes his role. While finishing just one tackle shy of the team lead with 89, there is no argument he was one of the team's most consistent playmakers (7.5. TFLs, six PBUs, three fumble recoveries). Francks was typically at his best during the team's biggest games, as he had double-digit tackle totals in the homecoming win over James Madison and in the NCAA quarterfinal victory at Southern Illinois. He also played a pivotal in the season-opening triumph at Virginia with five stops, two TFLs, a pair of fumble recoveries and a PBU.

Steinman had a breakout year in 2009, as he earned the starting OLB job during fall camp and never looked back. An athletic 6-2, 225-pound frame makes him the ideal fit for his role in the defensive scheme, as he has the size and strength to attack the line of scrimmage and the speed and quickness to play in space. Last season he proved to be an extremely capable playmaker, as he contributed 11.5 TFLs, 3.5 sacks and an interception. Like Trantin and Francks, he continued the momentum of a solid season by turning in an impressive showing in spring drills and appears poised for a stellar senior campaign.

The Tribe can feel good about its depth at the position, as explosive sophomores Dante Cook and Jabrel Mines back up at the outside positions. Cook was a valuable special teams performer a season ago who also saw situational defensive reps. He turned in one of the most impressive springs on the defensive side of the ball and will see increased playing time this fall. Mines has a solid grasp of the Tribe scheme and will be a key reserve and special teams player. After a solid spring showing, redshirt freshman Ben Casper enters the fall backing up Trantin in the middle. He impressed the staff with his feel for the game and should challenge for reps while contributing on special teams.

Defensive Backs

While defensive coordinator Bob Shoop will have the luxury of entering the fall with two proven performers as his starting corners, graduation was unkind to the middle of his backfield, as a pair of veteran starters in free safety Robert Livingston and all-conference strong safety David Caldwell finished stellar careers last fall.

Sophomore B.W. Webb headlines the returnees, as he made quite a splash in his debut season, earning the CAA's Defensive Rookie of the Year honors. He led the league, and was tied for second nationally, with eight interceptions. Webb, who was also earned second-team all-conference honors, literally burst on the scene with a historic performance in the Tribe's season-opening win at Virginia, as he recorded three interceptions - including a fourth-quarter 50-yard return for the game-sealing points. This effort earned him the FWAA Bronko Nagurski National Defensive Player of the Week honor, making him the first FCS player selected for the recognition in the history of the award. Webb had an equally important touchdown return in the first-round playoff win against Weber State, as his pick-six came with just 0:12 remaining in the first half and put the Tribe up 17-0. A sure tackler, Webb also contributed 23 total tackles and three TFLs. His impact was not just limited to defense, as he also handled all the Tribe's punt return chores and was second in the league with an average of 8.2 yards per attempt, earning him thirdteam all-league recognition. While his resume is already impressive, it is likely Webb could come out with an even better sophomore year, as he has all the tools to challenge for national honors and be the premier cover corner in the FCS world.

While Webb understandably garnered most of the recognition, senior team-captain Ben Cottingham quietly and consistently holds down the boundary corner position. A three-year veteran, Cottingham sets the gold standard for preparation and approach to the game. No better example of his work ethic and character is needed than the fact that he worked his way from being a school-start walk-on to his current leadership position. A sure tackler with outstanding technique, he set his personal single-season best with six PBUs last season.



Looking toward the safety positions, the staff was excited with the spring showing by junior Terrell Wells at free safety. He has the most game experience of any of the candidates for the role, as he has seen action in 26 career games at cornerback. He proved to have great instincts for the position and is a physical presence. Wells also has the speed and ball skills to play in space and will excel playing over slot receivers.

Sophomore Brian Thompson enters the fall as the No. 1 strong safety, as he proved to be the most consistent of all the safeties during the spring session. Primarily a special teams performer a year ago, Thompson is a hard-hitting compliment to Wells. A dedicated player to the off-season training program, he has the strength to hold his own at the point of attack and be a force in the run defense.

Also positioned to see significant action in the defensive backfield is talented sophomore Ethan Lee. The Buckingham, Va., native emerged from a walk-on to a valued special team's contributor a season ago and has played his way into an expanded role this fall, as he can fill in at either safety or corner. He will see game action as both a defensive back and special team's performer.

Also pushing for reps in the secondary will be junior Jake O'Connor and a trio of redshirt freshmen in Jerome Couplin III, Takeo Hester and Ryan Smith. O'Connor has experience at both safety positions and is versatile enough to provide quality depth at either position. One of the team's most coachable athletes, O'Connor possesses a premier work ethic and will contribute on special teams while challenging for defensive reps. Couplin will mainly focus on the strong safety position, after seeing spring action at free. A physical player, he will focus on continuing to learn the new position this fall while contributing on special teams. Hester is the primary reserve behind Webb at field corner and has a wealth of athletic ability for the position. His primary goal this fall will be to work on improving his overall consistency that, when successful, will make him a dangerous cover corner. Smith was solid this spring and will be a key reserve at the boundary corner position.

Special Teams

Just as the quarterback position holds a special place in the Tribe program's tradition, the punting and kicking specialists have been no less credentialed. Since starting league play in 1993, the program has earned a total of 17 all-conference honors between the punter and placekicker positions.

Returning senior punter David Miller figures to continue to build on this legacy, as he has already earned two all-conference certificates, including first-team accolades this past fall. He has averaged nearly 40 yards an attempt for his career and last season helped the College have the league's best net punting average (35.9 yds/att). As one of the top returning punters in the FCS world, he will challenge for national honors this fall. As an added responsibility, Miller's powerful right leg may also be called on to handle the team's placement kicks as the replacement for graduated two-time all-conference honoree Brian Pate.

While Miller enters the camp with starting place-kicking duties, he will be pushed throughout by group of younger talent led by redshirt freshman Drake Kuhn.

The Tribe will also have the luxury of returning key talent at both return specialist positions, as both Jonathan Grimes (KR) and B.W. Webb (PR) were all-conference caliber players a season ago. Grimes has averaged better than 21 yards an attempt over his 47 career kick returns, while Webb was one of the top punt return specialists in the league with an average of better than 8.0 yards a return. While each possesses the speed and quickness necessary to excel in the role, both are also sure-handed with outstanding ball security. In fact, the staff will likely take advantage of Webb's sure hands and give him the added duty of holding on placement kicks.

The College also returns Chase Hill for his third season of handling the long-snapping duties, while sophomore Andy Topping will assume his first full year of short snapping after seeing limited duty at the end of last season.



NUMERICAL ROSTER

NO	NAME	POS.	ELG.	HT.	WT.	HOMETOWN (HICH/DDED CCHOOL)
NO. 2	B.W. Webb	DB	So.	5-11	160	HOMETOWN (HIGH/PREP SCHOOL) Newport News, Va. (Warwick)
3	Marshall Dill	WR	Sr.	5-10	183	Woodbridge, Va. (C.D. Hylton)
5	Tyler Bailey	WR	So.	6-1	183	Abingdon, Va. (Abingdon)
6	Michael Paulus	QB	Jr.	6-4	220	Syracuse, N.Y. (Christian Brothers)
7	Mike Callahan	QB	Sr.	5-11	185	Mountville, Pa. (Hempfield)
8	Terrell Wells	S	Jr.	5-10	177	Louisa, Va. (Louisa County)
9	Ryan Moody	WR	So.	5-10	171	Ashburn, Va. (Stone Bridge)
10	Jabrel Mines	LB	So.	6-0	206	Doswell, Va. (Caroline)
11	Michael Graham	QB	R-Fr.	6-4	224	Charlottesville, Va. (Monticello)
12	Brent Caprio	QB	R-Fr.	6-1	221	Somers Point, N.J. (Mainland)
13	C.J. Thomas	WR	So.	6-2	203	Mount Airy, Md. (Linganore)
14	Will Honbarrier	WR	Jr.	6-3	200	Bedford, Va. (Jefferson Forrest)
15	Chase Hill	WR	Sr.	6-2	195	Virginia Beach, Va. (Princess Anne)
16	Connor Farrell	QB	R-Fr.	6-0	180	Princeton Junction, N.J. (West Windsor Plainsboro South
17	Brett Fox	DB	R-Fr.	6-2	187	Laureldale, Pa. (Muhlenberg Senior)
18	Terrance Schmand	QB	Jr.	6-3	215	Buffalo, N.Y. (St. Joseph's Collegiate)
19	D.J. Mangas	QB	Jr.	6-1	194	Chantilly, Va. (Paul VI)
21	Evan Francks	LB	Sr.	5-11	212	Medford, N.J. (Shawnee)
21	Sam Plazak	WR	R-Fr.	6-0	185	Columbia, Md. (Hammond, Md.)
22	Jerome Couplin III	DB	R-Fr.	6-1	183	Upper Marlboro, Md. (Bishop McNamara)
23	Terrence Riggins	RB	Sr.	6-1	224	Newport News, Va. (Denbigh)
24	Ben Cottingham	CB	Sr.	5-9	159	Abingdon, Md. (Edgewood)
24	Keith Taylor	WR	R-Fr.	6-3	185	Virginia Beach, Va. (Tallwood)
25	Courtland Marriner	RB	Sr.	5-9	182	Chesapeake, Va. (Western Branch)
26	Ryan Smith	DB	R-Fr.	5-11	180	King George, Va. (Blue Ridge Academy)
27	Brian Thompson	DB	So.	5-11	197	Somerset, N.J. (Franklin)
28	Ryan Woolfolk	WR	Jr.	5-11	191	Atlanta, Ga. (Holy Innocents)
29	Takeo "TK" Hester	DB	R-Fr.	5-9	175	Richmond, Va. (Varina)
30	Andy Topping	LB	So.	6-2	243	Suffolk, Va. (Nansemond River)
31	Jake O'Connor	S	Jr.	6-0	185	Richmond, Va. (Douglas S. Freeman)
32	Jake Trantin	LB	Jr.	6-1	235	Odenton, Md. (Archbishop Spalding)
33	Joey Brady	WR	Jr.	6-2	190	Pembroke Pines, Fla. (Everglades)
34	Jonathan Grimes	RB	Jr.	5-10	201	Palmyra, N.J. (Paul VI)
35	Dante Cook	LB	So.	5-11	213	Fredericksburg, Va. (Stafford)
36	Nick Downey	WR	Jr.	5-10	186	Lancaster, Pa. (Lancaster Catholic)
36	Eric Mendenhall	RB	R-Fr.	5-11	190	Wheeling, W.Va. (Wheeling Park)
37	Kelly FitzGerald	WR	So.	5-10	162	Springfield, Va. (Robert E. Lee)
38	Jimmy Hobson	FB	Sr.	5-11	218	Cincinnati, Ohio (St. Xavier)
39	John Ribble	FB	So.	6-2	227	Salem, Va. (Salem)
40	Kyle O'Brien	DE	Sr.	6-0	247	Cockeysville, Md. (McDonogh)
42	Mike Smith	FB	R-Fr.	6-0	216	Amelia, Va. (Amelia County)
43	T.J. Ptachick	FB	So.	6-2	225	Williamsburg, Va. (Lafayette)
43	Quincey September	DB	R-Fr.	6-3	192	Kwazula Natal, South Africa (Saint Anne's Belfield)
44	Meltoya Jones	RB	So.	5-9	200	Hampton, Va. (Tabb)
45	Paul Amakihe	LB	R-Fr.	6-3	194	Manalapan, N.J. (Freehold Township)
46	Omar Francis	LB	So.	6-1	215	Pennington, N.J. (Pennington School)
47	Ethan Lee	DB	So.	5-11	171	Buckingham, Va. (Buckingham-County)
48	Wes Steinman	LB	Sr.	6-2	225	Wilmington, N.C. (Hoggard)
49	Neil Bishop	WR	R-Fr.	6-2	159	Winchester, Va. (Millbrook)
50	Bryan Jean-Pierre	DL	Sr.	6-4	275	Dunwoody, Ga. (Dunwoody)
51	Callen Larus	0L	R-Fr.	6-3	262	Midlothian, Va. (Midlothian)
52	Marcus Hyde	DE	Jr.	6-3	242	Manassas, Va. (Osbourn)
53	Zach Johnson	DE	R-Fr.	6-2	218	Norfolk, Va. (Norfolk Academy)
54	Ben Casper	LB	R-Fr.	6-1	218	Centreville, Va. (Westfield)
55	Brian Hoysa	K	R-Fr.	6-1	160	Warrenton, Va. (Fauquier)
58	Bryan Stinnie	DL	R-Fr.	6-4	230	Troy, Va. (Saint Anne's Belfield)
60	Robert Gumbita	0L	So.	6-5	300	Mount Pleasant, Pa. (Mount Pleasant)
61	Trevor Springman	0L	R-Fr.	6-4	290	Lansdowne, Va. (Stone Bridge)
62	James Johnson III	0L	R-Fr.	6-1	299	Covington, Ga. (Eastside)
						•

AL	PHABETICAL ROS	TER
NO. 45	NAME Paul Amakihe	POS. LB
82	Robert Asmar	TE
5	Tyler Bailey	WR
	Sean Ballard	WR
	George Beerhalter	DL
	Alex Berry	0L
33	Joey Brady	WR
49	Neil Bishop	WR
_	Dalton Boyd	WR
7	Mike Callahan	QB
12	Brent Caprio	QB
54	John Carpenter Ben Casper	K/P LB
88	Terreon Conyers	WR
35	Dante Cook	LB
33	Jarrell Cooper	RB
24	Ben Cottingham	CB
22	Jerome Couplin III	DB
75	Matt Crisafi	0L
3	Marshall Dill	WR
	Keli Doe	DT
81	Cameron Dohse	WR
71	Dan Donker	0L
36	Nick Downey	WR
64	Jason Faipler	0L
16	Connor Farrell	QB
17	Brett Fox	DB
21	Evan Francks	LB LB
46 37	Omar Francis Kelly FitzGerald	WR
37	Jake Franklin	OL OL
	Brennen Glover	DT
	Alex Goodman	LB
	Baron Goodman	0L
86	Alex Gottlieb	TE
11	Michael Graham	QB
	Airek Green	DB
34	Jonathan Grimes	RB
60	Robert Gumbita	0L
29	Takeo "TK" Hester	DB
15	Chase Hill	WR
72	Keith Hill, Jr.	OL
83 38	Gareth Hissong Jimmy Hobson	TE FB
	Will Honbarrier	WR
<u>14</u> 55	Brian Hoysa	K
52	Marcus Hyde	DE DE
50	Bryan Jean-Pierre	DL
91	Chris Johnson	DE
62	James Johnson III	0L
90	Samuel Johnson III	DE
53	Zach Johnson	DE
44	Meltoya Jones	RB
85	Nolan Kearney	TE
65	Ryan Kearns	OL WD/DD
00	Jordan King	WR/DB
96 97	Sean Kroeger Drake Kuhn	P PK
51	Callen Larus	OL OL
JI	Cancii Latus	UL

63	Chris Sutton	0L	le.	6-2	295	Warrenton Va (Equation)
64	Jason Faipler	OL OL	Jr. R-Fr.	6-4	271	Warrenton, Va. (Fauquier) Erie, Pa. (Cathedral Prep)
65	Ryan Kearns	OL OL	So.	6-5	293	Midlothian, Va. (Midlothian)
66	Derek Toon	OL OL	R-Jr.	6-3	288	Chester, Va. (Matoaca)
68	James Pagliaro	OL OL	Jr.	6-3	284	Schnecksville, Pa.(Parkland)
69	Nick Zaremba	DL	So.	6-2	240	Fredericksburg, Va. (Stafford)
71	Dan Donker	OL OL	Jr.	6-3	311	Gibbsboro, N.J. (Eastern)
72	Keith Hill, Jr.	OL OL	Sr.	6-4	312	Hamilton Square, N.J. (Lawrenceville School)
74	Mike Salazar	OL OL	So.	6-5	296	Lawrenceville, N.J. (The Hun School)
75	Matt Crisafi	OL OL	R-Fr.	6-4	302	Marietta, Ga. (Blessed Trinity)
78	Dexter Strong	OL OL	R-Fr.	6-3	292	Ashburn, Va. (Stone Bridge)
81	Cameron Dohse	WR	Sr.	6-0	185	Clifton, Va. (Centreville)
82	Robert Asmar	TE	R-Fr.	6-3	219	Alexandria, Va. (St. Stephens & St. Agnes)
83	Gareth Hissong	TE	Sr.	6-3	236	Hanover, Pa. (Delone Catholic)
84	Scott Schneider	TE	R-Fr.	6-4	221	Doylestown, Pa. (Central Bucks East)
85	Nolan Kearney	TE	So.	6-4	246	Glenmoore, Pa. (Downingtown West)
86	Alex Gottlieb	TE	Jr.	6-4	255	Delray Beach, Fla. (American Heritage School)
87	David Miller	P	Sr.	6-0	183	Centreville, Va. (Westfield)
88	Terreon Conyers	WR	Sr.	5-11	175	Norfolk, Va. (Booker T. Washington)
90	Samuel Johnson III	DE	R-Fr.	6-1	250	Fredericksburg, Va. (Courtland)
91	Chris Johnson	DE	So.	6-3	229	Virginia Beach, Va. (Tallwood)
92	Michael Stover	DT	Sr.	6-3	265	Millersville, Pa. (Penn Manor)
94	Ravi Pradhanang	DE	Jr.	6-3	250	Paramus, N.J. (St. Peter's Prep)
96	Sean Kroeger	P P	So.	6-2	160	New Providence, N.J. (New Providence)
97	Drake Kuhn	PK	R-Fr.	5-10	170	Williamsburg, Va. (Lafayette)
99	Harold Robertson II	DT	Jr.	6-2	300	Richmond, Va. (Hermitage)
	Sean Ballard	WR	Fr.	5-11	177	Plano, Texas (Plano West)
	George Beerhalter	DL	Fr.	6-6	250	Pittsburgh, Pa. (Montour)
	Alex Berry	OL OL	Fr.	6-4	275	Roanoke, Va. (Cave Spring)
	Dalton Boyd	WR	Fr.	5-11	177	Winchester, Va. (Sherando)
-	John Carpenter	K/P	Fr.	6-1	190	Cumberland, Md. (Allegany)
	Jarrell Cooper	RB	Fr.	5-7	183	Newport News, Va. (Woodside)
	Keli Doe	DT	Fr.	6-1	325	Burke, Va. (Lake Braddock)
	Jake Franklin	OL OL	Fr.	6-4	263	New Bern, N.C. (New Bern)
	Brennen Glover	DT	Fr.	6-4	285	Charlotte, N.C. (Ardrey Kell)
	Alex Goodman	LB	Fr.	6-0	215	Fredericksburg, Va. (Brooke Point)
	Baron Goodman	OL OL	Fr.	6-3	284	Smithfield, Va. (Nansemond-Suffolk Academy)
	Airek Green	DB	Fr.	6-1	198	Chester, Va. (Thomas Dale)
	Jordan King	WR/DB	Fr.	5-10	185	Stafford, Va. (Mountain View)
	Darnell Laws	RB	Fr.	5-11	211	Sicklerville, N.J. (Augustine Prep)
	Kadeem Lyttle	DE	Fr.	6-2	235	Brooklyn, N.Y. (Lawrenceville Prep)
	Jesse McNeal III	WR/DB	Fr.	5-11	170	Spotsylvania, Va. (Riverbend)
	Raphael Ortiz	QB	Fr.	6-2	214	Rahway, N.J. (St. Peter's Prep — New Jersey)
	Nic Platt	WR/DB	Fr.	6-2	184	Miami, Fla. (Belen Jesuit Prep)
	Matthew Pocta	LB	Fr.	6-0	226	Hanover, Va. (Hanover)
	Mike Reilly	DL	Fr.	6-4	240	Old Tappan, N.J. (Northern Valley Regional)
	Bo Revell	QB	Fr.	6-6	220	Haymarket, Va. (Battlefield)
	Stephen Sinnott	DL	Fr.	6-3	222	Lansdale, Pa. (La Salle)
	Ivan Tagoe	DB/WR	Fr.	6-0	203	Burtonsville, Md. (Paint Branch)
	,	-				,

	Darnell Laws	RB
47	Ethan Lee	DB
	Kadeem Lyttle	DE
19	D.J. Mangas	QB
25	Courtland Marriner	RB
	Jesse McNeal III	WR/DB
36	Eric Mendenhall	RB
87	David Miller	Р
10	Jabrel Mines	LB
9	Ryan Moody	WR
40	Kyle O'Brien	DE
31	Jake O'Connor	S
	Raphael Ortiz	QB
68	James Pagliaro	0L
6	Michael Paulus	QB
	Nic Platt	WR/DB
21	Sam Plazak	WR
	Matthew Pocta	LB
94	Ravi Pradhanang	DE
43	T.J. Ptachick	FB
	Mike Reilly	DL
	Bo Revell	QB
39	John Ribble	FB
23	Terrence Riggins	RB
99	Harold Robertson II	DT
74	Mike Salazar	0L
18	Terrance Schmand	QB
84	Scott Schneider	TE
43	Quincey September	DB
43	Stephen Sinnott	DL
42	Mike Smith	FB
26	Ryan Smith	DB
61	Trevor Springman	OL_
48	Wes Steinman	LB
58	Bryan Stinnie	DL
92	Michael Stover	DT
78	Dexter Strong	0L
63	Chris Sutton	OL OL
	Ivan Tagoe	DB/WR
24	Keith Taylor	WR
13	C.J. Thomas	WR
27	Brian Thompson	DB
66	Derek Toon	0L
30	Andy Topping	LB
32	Jake Trantin	LB
2	B.W. Webb	DB
8	Terrell Wells	S
28	Ryan Woolfolk	WR
69	Nick Zaremba	DL

PRONUNCIATION GUIDE

Paul Amakihe	ah-ma-key-he
Terreon Conyers	terry-on
Jerome Couplin III	cope-lynn
Matt Crisafi	chris-ah-fee
Cameron Dohse	dohs
Jason Faipler	fay-plur
Alex Gottlieb	got-leeb
Robbie Gumbita	gum-beeta
Bryan Jean-Pierre	gene-pee-air

Sean Kroeger	craig-er
	pag-lee-air-oh
	rah-vee prod-ha-nong
D.J. Mangas	main-gus
Jabrel Mines	juh-brel
T.J. Ptachick	puh-tah-chick
Terrance Schmand	shmond
Nick 7aremba	zur-em-ha

National Semifinalists • 2004 & 2009

Roster by State/Country

HO	rida (3)	
85	Brady, Joey	Pembroke
86	Gottlieb, Alex	Delray Beach
	Platt, Nic	Miami

Georgia (4)

=1 .1 (5)

50	Bryan Jean-Pierre	Dunwoody
75	Crisafi, Matt	Marietta
62	Johnson III, James	Covington
28	Woolfolk, Ryan	Atlanta

Maryland (8)

IVIa	i yiaiiu (o <i>)</i>	
	Carpenter, John	Cumberland
24	Cottingham, Ben	Abingdon
22	Couplin III, Jerome	Upper Marlboro
40	O'Brien, Kyle	Cockeysville
21	Plazak, Sam	Columbia
	Tagoe, Ivan	Burtonsville
13	Thomas, C.J.	Mount Airy
32	Trantin, Jake	Odenton

New Jersey (15)

45	Amakiĥe, Paul	Manalapan
12	Caprio, Brent	Somers Point
71	Donker, Dan	Gibbsboro
16	Farrell, Connor	Princeton Junction
46	Francis, Omar	Pennington
21	Francks, Evan	Medford
34	Grimes, Jonathan	Palmyra
72	Hill Jr., Keith	Hamilton Square
82	Kroeger, Sean	New Providence
	Laws, Darnell	Sicklerville
	Ortiz, Raphael	Rahway
94	Pradhanang, Ravi	Paramus
	Reilly, Mike	Old Tappan
74	Salazar, Michael	Lawrenceville
27	Thompson, Brian	Somerset

New York (3)				
	Lyttle, Kadeem	Brooklyn		
6	Paulus, Mike	Syracuse		
18	Schmand, Terrance	Buffalo		

North Carolina (3)

Franklin, Jake	New Ber
Glover, Brennen	Charlott
Steinman, Wes	Wilmingto

Ohio (1)

8	Hobson, Jimmy	Cincinnati
88	Hobson, Jimmy	Cincinnati

Pennsylvania (12)

	Beerhalter, George	Pittsburgh
7	Callahan, Mike	Mountville
36	Downey, Nick	Lancaster
64	Faipler, Jason	Erie
17	Fox, Brett	Laureldale
60	Gumbita, Robbie	Mount Pleasant
83	Hissong, Gareth	Hanover
85	Kearney, Nolan	Glenmoore
68	Pagliaro, James	Schecksville
84	Schneider, Scott	Doylestown
	Sinnott, Stephen	Lansdale
92	Stover, Michael	Millersville

Ballard, Sean

Virg	Virginia (58)					
82	Asmar, Robert	Alexandria				
5	Bailey, Tyler	Bristol				
	Berry, Alex	Roanoke				
49	Bishop, Neil	Winchester				
	Boyd, Dalton	Winchester				
54	Casper, Ben	Centreville				
88	Conyers, Terreon	Norfolk				
35	Cook, Dante	Fredericksburg				
	Cooper, Jarrell	Newport News				
3	Dill, Marshall	Woodbridge				
	Doe, Keli	Burke				
81	Dohse, Cameron	Clifton				
37	Fitzgerald, Kelly	Springfield				

Graham, Michael Green, Airek

Goodman, Baron

29	Hester, Takeo "TK"

rn te on

	Beerhalter, George	Pittsburgh
7	Callahan, Mike	Mountville
36	Downey, Nick	Lancaster
54	Faipler, Jason	Erie
17	Fox, Brett	Laureldale
60	Gumbita, Robbie	Mount Pleasant
33	Hissong, Gareth	Hanover
35	Kearney, Nolan	Glenmoore
58	Pagliaro, James	Schecksville
2.4	Calianatalan Caras	D I 4

Texas (1)

82	Asmar, Robert	Alexandri
5	Bailey, Tyler	Bristo
	Berry, Alex	Roanok
49	Bishop, Neil	Wincheste
	Boyd, Dalton	Wincheste
54	Casper, Ben	Centrevill
88	Conyers, Terreon	Norfol
35	Cook, Dante	Fredericksbur
	Cooper, Jarrell	Newport New
3	Dill, Marshall	Woodbridg
	Doe, Keli	Burk
81	Dohse, Cameron	Clifto
37	Fitzgerald, Kelly	Springfiel
	Goodman, Alex	Fredericksbur

Charlottesville

Hester, Takeo "TK"	Richmond	55

Smithfield

Chester

Starters Returning Offense (6): WR Chase Hill, TB Jonathan Grimes, FB Terrence Riggins, LG Chris Sutton, RG

Derek Toon, LT Keith Hill, Jr. Defense (6): DT Mike Stover, LB Jake Trantin, LB Wes Steinman, LB Evan Francks, CB Ben Cottingham, CB B.W. Webb

Special Teams (1): P David Miller

Starters Lost

Offense (5): QB R.J. Archer, WR D.J. McAulay, TE Rob Varno, LT Jake Marcey, C C.J. Muse Defense (5): DE Adrian Tracy, DT Sean Lissemore, DE C.J. Herbert, SS David Caldwell, FS Robert Livingston

Lettermen Returning

Offense (12): QB, Michael Callahan, WR, Terreon Conyers, TE Alex Gottlieb, RB Jonathan Grimes, OL Robert Gumbita, WR Chase Hill, LT Keith Hill, Jr., FB Jimmy Hobson, RB Courtland Marriner, FB Terrence Riggins, LG Chris Sutton, RG Derek Toon,

Defense (16): LB Dante Cook, CB Ben Cottingham, LB Evan Francks, DE Marcus Hyde, DE Bryan Jean-Pierre, LB Jabrel Mines, DE Kyle O'Brien, S John O'Connor, DE Ravi Pradhanang, DT Harold Robertson, LB Wes Steinman, DT Michael Stover, DB Brian Thompson, LB Jake Trantin, CB B.W. Webb, S Terrell Wells

Special Teams (1): P David Miller

Lettermen Lost

Offense (8): Kyle Allison, QB R.J. Archer, LT Jake Marcey, WR D.J. McAulay, OL Tyler Miller, C C.J. Muse, WR, Eric Robertson, TE Rob Varno

Defense (10): LB Sheldon Alexander, S Michael Alvarado, SS David Caldwell, DE C.J. Herbert, CB Fred Johnson, DT Sean Lissemore, FS Robert Livingston, DT Daniel Pulley, DE Adrian Tracy Special Teams (1): PK Brian Pate



15	Hill, Chase	Virginia Beach
14	Honbarrier, Will	Lynchburg
55	Hoysa, Brian	Warrenton
52	Hyde, Marcus	Manassas
91	Johnson, Chris	Virginia Beach
62	Johnson, James	Covington
90	Johnson III, Samuel	Fredericksburg
53	Johnson, Zach	Norfolk
44	Jones, Meltoya	Hampton
65	Kearns, Ryan	Midlothian
UJ	King, Jordan	Stafford
97		
	Kuhn, Drake	Williamsburg
51	Larus, Callen	Midlothian
47	Lee, Ethan	Buckingham
19	Mangas, D.J.	Chantilly
25	Marriner, Courtland	Chesapeake
	McNeal III, Jesse	Spotsylvania
87	Miller, David	Centreville
10	Mines, Jarbel	Doswell
9	Moody, Ryan	Ashburn
31	O'Connor, Jake	Richmond
	Pocta, Matthew	Hanover
55	Ptachick, T.J.	Williamsburg

	Revell, Bo	Haymarket
39	Ribble, John	Salem
23	Riggins, Terrence	Newport News
99	Robertson, Harold	Richmond
42	Smith, Mike	Amelia
26	Smith, Ryan	King George
61	Springman, Trevor	Lansdowne
58	Stinnie, Bryan	Troy
78	Strong, Dexter	Ashburn
63	Sutton, Chris	Warrenton
24	Taylor, Keith	Virginia Beach
66	Toon, Derek	Chester
30	Topping, Andy	Suffolk
2	Webb, B.W.	Newport News
8	Wells, Terrell	Louisa
58	Yount, Richard	Springfield
69	Zaremba, Nick	Fredericksburg
We	st Virginia (1)	
36	Mendenhall, Eric	Whelling

South Africa (1)

43 September, Quincey Kwazula Natal

Roster by Class

Seniors (17) - Callahan, Conyers, Cottingham, Dill, Dohse, Francks, Hill (Chase), Hill (Keith), Hissong, Hobson, Jean-Pierre, Marriner, Miller, O'Brien, Riggins, Steinman, Stover

Juniors (19) - Brady, Donker, Downey, Gottlieb, Grimes, Honbarrier, Hyde, Mangas, O'Connor, Pagliaro, Paulus, Pradhanang, Robertson, Schmand, Sutton, Toon, Trantin, Wells,

Sophomores (20) - Bailey, Cook, Francis, FitzGerald, Gumbita, Johnson (Chris), Jones, Kearney, Kearns, Kroeger, Lee, Mines, Moody, Ptachick, Ribble, Salazar, Thomas, Thompson, Topping, Webb, Zaremba

Redshirt Freshmen (26) - Bishop, Caprio, Casper, Couplin III, Crisafi, Faipler, Farrell, Fox, Graham, Hester, Hoysa, Johnson (James), Johnson (Samuel), Johnson (Zach), Kuhn, Larus, Mendenhall, Plazak, Schneider, September, Smith (Mike), Smith (Ryan), Springman, Stinnie, Strong, Taylor

Freshmen (23) - Ballard, Beerhalter, Berry, Boyd, Carpenter, Cooper, Doe, Franklin, Glover, Goodman (Alex), Goodman (Baron), Green, King, Laws, Lyttle, McNeal, Ortiz, Platt, Pocta, Reilly, Revell, Sinnott, Tagoe

Preseason Offensive Depth Chart Pos. No. Name Elg. Ht. Wt. Notes 81 Cameron Dohse Ranked second in CAA with 18.9 yds/rec.; 30 rec. for 566 yds in '09 WR SR 6-0 190 88 Terreon Conyers SR 5-11 175 Recorded 4 catches for 44 yards last season WR 15 Chase Hill Totaled 34 catches for 469 yds with 4 TDs in '09 SR 6-2 195 13 C.J. Thomas S0 6-2 203 On travel squad for 12 games but saw no game action last season TE 86 Alex Gottlieb JR 6-3 235 Appeared in all 14 games in '09, totaling 3 rec. for 47 yds with a TD Converted from QB; played in 3 games as a reserve TE last fall 85 Nolan Kearney S0 6-4 246 LT 72 Keith Hill, Jr. SR 6-4 312 Started all 14 games at RT last season 71 Dan Donker JR 6-3 311 Scout team offensive lineman Reserve who was on travel squad all 14 games in '09 62 James Johnson III RFR 6-1 299 295 Started 13 games at LG last season 63 Chris Sutton JR 6-2 68 James Pagliaro JR 284 Saw action in five games as a reserve 6-3 63 Chris Sutton JR 6-2 295 Earned 13 starts at LG last season Member of scout team last season 0r 75 Matt Crisafi RFR 6-4 302 6-3 66 Derek Toon SR 288 Started 13 games at RG 75 Matt Crisafi 302 Member of scout team last season RFR 6-4 RT 74 Mike Salazar Appeared in eight games as a reserve last year SO 6-5 296 60 Robert Gumbita S0 6-5 300 Appeared in 8 games and earned a pair of starts last season QB 8 Terrance Schmand JR 6-3 215 Reserve in '09 who saw action in 4 games 0r 12 Brent Caprio RFR 6-1 221 Member of Scout Team last season 215 6 Michael Paulus JR 6-4 UNC transfer who appeared in 4 games during his career 0r Mike Callahan 185 Entered '09 as backup but missed entire season with injury 0r 7 SR 5-11 19 D.J. Mangas Reserve who missed last season with an injury 0r JR 6-1 194 34 Jonathan Grimes 5-10 201 All-CAA First Team; Rushed for 1,294 yards in '09 TB JR Rushed for 458 yds with 7 TDs last season 25 Courtland Marriner SR 5-9 182 FB 23 Terrence Riggins SR 6-1 224 Rushed for 290 yds on 57 carries with 2 TDs in '09 38 Jimmy Hobson SR 5-11 218 Played in first 3 games in '09 before suffering season-ending injury

Preseason Defensive Depth Chart						
Pos.	No.	Name	Elg.	Ht.	Wt.	Notes
DE	52	Marcus Hyde	JR	6-3	242	Reserve in '09 who totaled 4.5 sacks, 7 TFLs and a FF
	58	Bryan Stinnie	RFR	6-4	230	Scout team defensive lineman last season
DT	92	Mike Stover	SR	6-3	265	Earned 8 starts in '09, totaling 5.5 sacks and 12 TFLs
	50	Bryan Jean-Pierre	SR	6-4	275	Totaled 4 TFLs and 2 sacks as a reserve last season
DT	99	Harold Robertson	JR	6-2	300	Earned six starts in '09 and had 20 tackles, 2 TFLs and a half sack
	69	Nick Zaremba	SO.	6-2	224	Scout team defensive lineman in '09
DE	94	Ravi Pradhanang	JR	6-3	250	Missed final 6 games in '09 to injury; 3.5 sacks and 4TFL
	40	Kyle O'Brien	SR	6-0	247	Appeared in all 14 games as DE and FB; Recorded a safety vs. URI
OLB	48	Wes Steinman	SR	6-2	218	Earned 13 starts in '09; totaled 3.5 sacks, 11.5 TFLs, INT, FR 3 PBUs
	35	Dante Cook	SO	5-11	213	Appeared in all 14 games and totaled 28 tackles and a FR
MLB	32	Jake Trantin	JR	6-1	224	All-CAA Second Team; Led team with 90 tackles; 2.5 sacks, 10 TFLs
	54	Ben Casper	RFR	6-1	218	W&M QB Club Scout Team Defensive Player of the Year
OLB	21	Evan Francks	SR	5-11	212	Second on team with 89 tackles last season; 2.5 sacks, 7.5 TFLs
	10	Jabrel Mines	SO.	6-0	206	Reserve who played in 13 games last season and totaled 15 tackles
CB	2	B.W. Webb	SO	5-11	160	CAA Def. R.O.Y.; All-CAA Second Team; 8 INTs - 2nd nationally
	29	Takeo Hester	RFR	5-9	175	Member of scout team as a true freshman in '09
SS	27	Brian Thompson	SO	5-11	197	Appeared in 13 games as a reserve last season
	22	Jerome Couplin III	RFR	6-1	183	Member of the scout team as a true freshman last season
FS	8	Terrell Wells	JR	5-10	177	Appeared in 12 games an totaled 25 tackles and an INT
	31	Jake O'Connor	JR	6-0	185	Saw action in four games last fall
CB	24	Ben Cottingham	SR	5-9	159	Made 24 career starts
	47	Ethan Lee	SO	5-11	171	Appeared in 11 games on special teams

Pres	Preseason Special Teams Depth Chart								
Pos.	No.	Name	Elg.	Ht.	Wt.	Notes			
PK/KO	87	David Miller	SR	6-0	183	All-CAA First Team punter last season			
	97	Drake Kuhn	RFR	5-10	170	Scout team kicker last year			
<u>P</u>	87	David Miller	SR	6-0	183	All-CAA First Team; ranked 21st nationally with 40.5 yds per punt			
<u>H</u>	3	B.W. Webb	SO	5-11	160	All-Conference cornerback			
LS	15	Chase Hill	JR	6-2	195	Returns as the starting long-snapper			
SS	30	Andy Topping	SO	6-2	243	Reserve tight end			

Start Chart			
Offense	2009	Streak	Career
Hill Jr. (RT)	14	22	24
Grimes (TB)	14	22	22
Hill (WR)	13	13	21
Sutton (LG)	13	4	14
Toon (RG)	13	6	14
Dohse (WR)	2	-	12
Marriner (TB)	3	-	10
Gottlieb (TE)	6	1	7
Riggins (TB)	2	2	5
Conyers (WR)	_	_	3
Moody (WR)	2	_	2
Hobson (FB)	1	_	2
Gumbita (LG)	2	_	2
- Cumpita (20)	_		_
Defense	2009	Streak	Career
Trantin (ILB)	14	25	25
Cottingham (CB)	14	19	24
Francks (LB)	14	14	22
Robertson, III (DT) 6	_	17
B.W. Webb (CB)	14	14	14
W. Steinman (LB)	13	4	13
Stover (DT)	8	3	9
Pradhanang (DE)	_	-	5
Johnson (CB)	_	_	1
Cook (OLB)	1	_	1
20011 (022)	·		·
Longest Active	Streal	(S	
Jake Trantin (LB)			25
Jonathan Grimes			
Keith Hill, Jr. (RT)			
Ben Cottingham			
Evan Francks (LB)			
B.W. Webb			
Chase Hill (WR) .			
Derek Toon (RG).			
Most Career Sta	rts (A	ctive)	
Jake Trantin (LB)			25
Keith Hill, Jr. (RT)			
Ben Cottingham	(CB)		24
Jonathan Grimes			
Evan Francks (LB)			22
Chase Hill (WR) .			
Harold Robertson			
Chris Sutton (LG)			
Derek Toon (RG).			
B.W. Webb (CB).			
Wes Steinman (L			
Cam Dohse (WR)			
Courtland Marrin	er (RR)		10
- Julium mumm	(110)		

National Semifinalists • 2004 & 2009

Massachusetts

Series Record: UMass leads, 7-4 Series in Williamsburg: UMass leads, 4-2 Series in Amherst: UMass leads, 3-2 1990.... 0 24 W........ 31 Williamsburg 1993 N 13 W 28 48 Amherst, MA 1995.... 0 21L.......209Amherst, MA 1996....N 9W630Williamsburg 2000 A 31L........... 36 16Amherst, MĀ 2001....S 1.........W........1031Amherst, MA 2003.... 0 11L........... 24 14 Williamsburg 2006....0 7L.......487Amherst, MA 2007.... 0 27L...........48 Williamsburg

Series Record: W&M leads, 51-33-2 Series in Williamsburg: W&M leads, 23-9 Series in Lexington: W&M leads, 17-16-1 Series at Neutral Sites: W&M leads, 11-8-1 1905....0 28Lexington, Va. 1907....0 5......Lexington, Va. 1908....0 3Lexington, Va. 1909....0 9Lexington, Va. 1913....0 4......Lexington, Va. 1914....0 10Lexington, Va. 1917....0 7 53 0 Lexington, Va. 1919....0 10L........213Richmond, Va. 1932.... N 5 W 7 20 Norfolk, Va. 1933....N 4.......W........014Norfolk, Va. 1934.... N 3 13 6 Norfolk, Va. 1935 N 2 19 0 Williamsburg 1936....N 7 21 Williamsburg 1938....0 22L.......140 Williamsburg 1940....N 2T........00Lexington, Va 1941....N 8W 21 Lexington, Va. 1942....N 14......W........6......27........Norfolk, Va. 1944....N 18......W.......0.....26....Portsmouth, Va. 1945....0 20W........913Richmond, Va. 1946.... 0 26 W........ 41 Williamsburg 1947 N 8 W 20 28 Williamsburg 1949.... 0 8 W........ 6 54 Williamsburg 1950....S 23......L.......2519Roanoke, Va. 1951....0 6L........207 Williamsburg 1952....S 20........W........1334Roanoke, Va 1954.... N 6 21 0 Roanoke, Va. 1955....0 29W........1320Williamsburg 1956....N 3L........206 Lynchburg, Va. 1957....0 19 14 13 Williamsburg 1958.... 0 11T.......... 6 Bluefield, WV 1959.... 0 17L........267Norfolk, Va.1 1960.... S 17L......3321Williamsburg 1961.... 0 28L............147 Williamsburg 1963....N 2 26 Williamsburg 1964....S 19.......W.......1214Lexington, Va. 1965....S 18.......W........21.......32........Williamsburg 1966....0 29 W........ 15 22 Lexington, Va. 1967....07.......W........28.......33......Richmond, Va.2 1968....0 26 W........ 10 20 Lexington, Va.

1969..... 25 Williamsburg 1970....0 17 W........ 10 24 Lexington, Va. 1971.... 0 23 W......... 12 Williamsburg 1972....0 21 W.......... 31 Lexington, Va.

19730 27	W	14	45	Williamsburg
19740 26	L	31	20	Lexington, Va.
1975N 11	W	7	13	Lexington, Va.
1976S 11	W	20	34	Williamsburg
1977S 10	L	23	13	Lexington, Va.
1978S 9	W	3	10	Williamsburg
19795 8	L	7	3	Lexington, Va.
1980S 13	L	13	10	Williamsburg
1981S 26	L	31	14	Lexington, Va.
1982S 18	W	12	24	Williamsburg
1983S 10	W	14	28	Lexington, Va.
1984\$ 8	W	13	24	Williamsburg
19850 26	L	39	38	Lexington, Va.
1986S 13	W	22	37	Williamsburg
19870 31	W	6	17	Norfolk, Va.1
1988S 10	W	7	30	Williamsburg
1989S 16	W	17	24	Lexington, Va.
19900 13	W	47	59	Norfolk, Va.1
19910 12	W	26	40	Lexington, Va.
1992S 12	W	16	21	Williamsburg
199302	W	6	49	Norfolk, Va.1
1994S 24	W	7	45	Williamsburg
1995S 30	W	7	27	Lexington, Va.
1996S 14	W	21	40	Williamsburg
1997S 13	W	12	41	Lexington, Va
1998S 12	W	0	49	Williamsburg
19990 23	W	14	35	Lexington, Va.
2000\$ 9	W	15	55	Williamsburg
2001 \$ 8	W	0	34	Lexington, Va.
2002S 14	W	31	62	Williamsburg
2003S 13	W	24	34	Lexington, Va.
2004\$ 25	W	6	42	Williamsburg
2005\$ 10	W	7	41	Lexington, Va.
2006S 23	W	6	38	Williamsburg
20075 8	W	16	63	Lexington, Va.
20085 13	W	17	52	Williamsburg

Old Dominion

First Meeting

Maine

Series Record: W&M leads, 6-2 Series in Williamsburg: W&M leads, 3-1 Series in Orono: W&M leads, 3-1 1994....N 5W 17 Williamsburg 1999....0 30 W 13 37 Williamsburg 2000....\$ 30.......W.......2831 Orono, ME 2001....0 27W.......2042 Williamsburg 2002 ... \$ 7 L 27 14 Orono, ME 2006 ... \$ 16 L 20 10 Williamsburg 2007....0 13 W........2021 Orono, ME

Villanova

Series in Williamsburg: W&M leads, 10-3-1 Series in Villanova: Villanova leads, 10-4 1966.... 0 8 W 14 34 Williamsburg 1968.... N 2 W........ 12 33 Williamsburg

Series Record: W&M leads, 14-13-1

1969N 15	L	35	21	Villanova, Pa.
1972S 23	L	20	17	Villanova, Pa.
197306	W	21	33	Williamsburg
197701	W	8	28	Williamsburg
1978S 23	W	17	21	Villanova, Pa.
19880 22	T	14	14	Williamsburg
19890 21	L	20	17	Villanova, Pa.
1990S 15	W	14	37	Williamsburg
19910 26	L	35	21	Villanova, Pa.
19930 23	W	17	51	Williamsburg
19940 29	W	28	53	Villanova, Pa.
19950 28	W	15	18	Williamsburg

1996019	W	21	30	Villanova, Pa.
19970 25	L	20	13	Williamsburg
1998S 26	L	45	28	Villanova, Pa.
199909	W	10	45	Williamsburg
2000N 11	W (OT).	41	48	Villanova, Pa.
2001\$ 15	W	44	47	Williamsburg
2002 N 2	L	41	20	Villanova, Pa.
2004N 6	W	29	37	Williamsburg
2005029	L	35	21	Villanova, Pa.
20060 28	L	35	31	Williamsburg
200706	L	63	24	Villanova, Pa.
200804	L	38	28	Williamsburg
200903	L	28	17	Villanova, Pa.
2009D 11	L	14	13	Villanova, Pa.

Rhode Island Series Record: W&M leads, 11-2						
Series in Willian	nsburg:	W&M lea	ads, 5-1			
Series in Kingst	on: W&A	A leads, (5-1			
1994S 4	W	17	38	Kingston, R.I.		
				Williamsburg		
				Kingston, R.Í.		
				Kingston, R.I.		
				Kingston, R.I.		
				Williamsburg		
				Kingston, R.I.		
				Williamsburg		
				Kingston, R.I.		
				Williamsburg		
				Kingston, R.I.		
				Williamsburg		
				Kingston, R.I.		
20070 31	*****		57	1111931011, 11.11.		

Delaware

Series Record: UD leads, 20-14 Series in Williamsburg: Tied, 9-9

Series in Newark:				
1915 N 25	.L	.93	0	Newark, Del.
1923 N 10	W	0	14	Williamsburg
197609	.L	.15	13	Williamsburg
19790 27				
19800 25				
1982030	.L	.62	21	Newark, Del.
1983 S 17	.L	.30	13	Williamsburg
1984S 15	W	.21	23	Newark, Del.
1985 S 21				
19860 18				
*1986 N 29				
19870 17	.L	.38	14	Williamsburg
198808	.L	.38	35	Newark, Del.
198907	W	.24	27	Williamsburg
199006	W	.12	22	Newark, Del.
1991S 14				
1993 S 11				
1994S 10	W	7	31	Williamsburg
1995 N 4				
1996 0 19 W	(OT)	7	10	Williamsburg
1997N 1	.L	14	0	Newark, Del.
19980 10	W	.45	52	Williamsburg
1999S 2L (2 OT)	.34	27	Newark, Del.
20000 14	.L	.28	17	Williamsburg
20010 21	W	.17	21	Newark, Del.
2002S 28	W	.42	45	Williamsburg
200304	.L	.41	27	Newark, Del.
20040 23	.L	.31		Newark, Del.
*2004D 4W	(2 OT)	.38	44	Williamsburg
2005 N 12	.L	.22	21	Williamsburg
2006N 11				
2007 A 30				
20080 18	W	3	27	Newark, Del.

2009 S 26....... W........ 20 30 Williamsburg

North Carolina

Series Record: UNC leads, 12-0-2 Series in Williamsburg: UNC leads, 2-0 Series in Chapel Hill: UNC leads, 8-0-2

Series at Neutral Si	tes: U	NC lead	ls, 2-0	
19070 19	L	14	0	. Chapel Hill, N.C
1944N 11	T	0	0	. Chapel Hill, N.C
1945N 10	L	6	0	Norfolk, Va
1946N 9	L	21	7	Richmond, Va
19470 18	L	13	7	Williamsburg
1948N 6	T	7	7	. Chapel Hill, N.C
1949N 5	L	20	14	Williamsburg
19500 28	L	40	7	. Chapel Hill, N.C
19710 30	L	36	35	. Chapel Hill, N.C
1973 S 15	L	34	27	. Chapel Hill, N.C
1975S 6	L	33	7	. Chapel Hill, N.C
1983S 24	L	51	20	. Chapel Hill, N.C
199105	L	59	36	. Chapel Hill, N.C
2004\$ 4				

New Hampshire

Series Record: W&M leads, 11-2 Series in Williamsburg: W&M leads, 7-1 Series in Durham: W&M leads, 4-1

Selies III Dulliai	II. VV QI	vi icaus, 4-	. 1	
19880 15	W	31	33	Williamsburg
1993 S 4	W	14	27	Williamsburg
1995 S 23	W	0	39	Durham, N.H.
199605	W	7	31	Williamsburg
1997 S 20	L	24	22	Durham, N.C
19980 24	L	31	19	Williamsburg
				Williamsburg
20020 19	W	27	34	Durham, N.H
2003 N 15	W	28	38	Williamsburg
20045 18	W	7	9	Durham, N.H
200508	W	10	42	Williamsburg
20080 11	W	34	38	Durham, N.H.
2009N 14	W	17	20	Williamsburg

James Madison

Series Record: JMU leads, 17-15

Series in Williamsburg: W&M leads, 10-8						
Series in Harrison	nburg: J	IMU lead	ls, 9-5			
19780 14	W	7	32	Williamsburg		
197906	W	0	33	Williamsburg		
19810 31	W	19	31	Williamsburg		
19820 23	L	24	18	Harrisonburg, Va.		
19830 15	W	21	24	Williamsburg		
1984S 29	W	10	20	Harrisonburg, Va.		
1985 S 28	W	14	31	Williamsburg		
19860 25	L	42	33	Harrisonburg, Va.		
19870 24	L	28	22	Williamsburg		
1988S 24	W	3	10	Harrisonburg, Va.		
1989N 11	W	21	24	Williamsburg		
				Harrisonburg, Va.		
1991S 28	L	29	28	Williamsburg		
19920 31	L	21	14	Harrisonburg, Va.		
19930 30	W	26	30	Williamsburg		
19940 22	L	33	7	Harrisonburg, Va.		
1995 S 9	L	24	17	Williamsburg		
19960 12	L	26	21	Harrisonburg, Va.		
19970 11	W	25	38	Williamsburg		
19980 17	W	12	24	Harrisonburg, Va.		
19990 16	L	30	20	Williamsburg		
20000 21	L	28	14	Harrisonburg, Va.		
2001N 10	W	10	17	Williamsburg		
2002N 16	L (OT)	34	31	Harrisonburg, Va.		
20030 18	L	24	17	Williamsburg		
2004N 13	W	24	27	Harrisonburg, Va.		
*2004Dec. 10	L	48	34	Williamsburg		
2005 N 5	L	30	29	Williamsburg		
20060 21	L	31	17	Harrisonburg, Va.		

2007N 10L	55	34	Williamsburg
2008N 15L	48	24 ł	Harrisonburg, Va.
20090 24W	3	24	Williamsburg

Richmond

Series Record: W&M leads, 59-55-5

Series Record: W				17
Series in William	isburg:	W&W lea	ads, 20-	-1/
Series in Richmo				
Series at Neutra				
				Richmond, Va.
18990 21	L	14	0	Richmond, Va.
				Williamsburg
1903 N 14	L	24	0	Richmond, Va.
1904N 4	W	6	15	Williamsburg
1905 0 11	T	0	0	Richmond, Va.
1905 0 18	W	0	4	Richmond, Va.
1905 N 8	L	23	4	Richmond, Va.
				Williamsburg
1906 N 28	L	6	0	. Newport News, Va.
				.Newport News, Va.
1908N 21	W	18	21	Richmond, Va.
1909N 20	W	0	15	Richmond, Va.
				Richmond, Va.
1911N 11	W	0	3	Williamsburg
1912N 9	L	20	0	Richmond, Va.
				Newport News, Va.
				Williamsburg
1914 0 24	I	7	3	Williamsburg
1914 N 21	L	32	0	Richmond, Va.
1915 0 23	L	32 28	0	Williamsburg
				Richmond, Va.
				Richmond, Va.
				Williamsburg
1910N 18	L	48	0	Williamsburg
				Richmond, Va.
				Williamsburg
1918N 30	L	/	0	Williamsburg
19190 18	W	0	/	Williamsburg
1919N 8	L	17	0	Richmond, Va.
1919N 28	L	21	0	Richmond, Va.
19200 20	L	13	0	Norfolk, Va.
1921N 24	L	17	7	Richmond, Va.
				Williamsburg
				Richmond, Va.
1924N 27	W	6	20	Richmond, Va.
1925 N 25	W	0	14	Richmond, Va.
1926N 25	W	0	14	Richmond, Va.
1927 N 23	T	0	0	Richmond, Va.
1928N 19	W	0	7	Richmond, Va.
1929N 28	W	0	25	Richmond, Va.
1930N 24	W	0	19	Richmond, Va.
				Richmond, Va.
				Richmond, Va.
1933N 26	W	0	6	Richmond, Va.
1939N 23	VV	۰	/ 16	Richmond, Va. Richmond, Va.
1940N Z I	VV	0	10	Niciiiiiiiiii, va.
				Richmond, Va.
				Richmond, Va.
				Richmond, Va.
1945 N 22	W	0	33	Richmond, Va.
1946N 28	W	0	40	Richmond, Va.
194/ N 27	W	0	35	Richmond, Va.
				Williamsburg
19490 29	W	0	34	Richmond, Va.
				Williamsburg
19510 27	W	14	20	Richmond, Va.
19520 25	W	13	42	Williamsburg

				Richmond, Va.
				Richmond, Va.
1955 N 24		6	6	Richmond, Va.
1956N 22	Ļ	6	0	Richmond, Va.
1957N 28	L	12	/	Richmond, Va.
				Richmond, Va.
1964N 26	W	13	33	Richmond, Va.
				Williamsburg
1966 N 19	W	19	35	Richmond, Va.
				Williamsburg
				Richmond, Va.
				Williamsburg
1970N 21	W	33	34	Richmond, Va.
1971N 20	L	21	19	Williamsburg
1972N 18	L	20	3	Richmond, Va.
				Williamsburg
				Richmond, Va.
1975 N 22	W	21	31	Williamsburg
1976N 20	L	21	10	Richmond, Va.
1977 N 19	W	13	29	Williamsburg
1978N 18	L	17	3	Richmond, Va.
				Williamsburg
				Richmond, Va.
1981N 21	W	21	35	Williamsburg
1982 N 20	W	17	28	Richmond, Va.
				Williamsburg
				Richmond, Va.
1985 N 16	W	17	28	Williamsburg
1986 N 22	W	14	21	Richmond, Va.
				Williamsburg
				Richmond, Va.
				Williamsburg
1990 N 17	W	10	31	Richmond, Va.
1991N 23	W	7	49	Williamsburg
				Richmond, Va.
1993 N 20	W	17	31	Williamsburg
1994N 19	W	20	21	Richmond, Va.
1995 N 11	W	7	27	Williamsburg
				Richmond, Va.
				Williamsburg
				Richmond, Va.
1999 N 20	W	14	31	Richmond, Va.
2000 N 18	L	21	18	Williamsburg
				Richmond, Va.
				Williamsburg
2003 N 21	W	21	59	Richmond, Va.
				Williamsburg
				Richmond, Va.
2006N 18	L	31	14	Williamsburg
				Richmond, Va.
2008N 22	L (OT)	23	20	Williamsburg
2009N 21	L	13	10	Richmond, Va.

*NCAA I-AA Playoffs ¹Oyster Bowl ²Tobacco Bowl ³Harvest Bowl

National Semifinalists • 2004 & 2009

2010 CAA Composite Schedule

Thursday, September 2

West Chester at Delaware Albany at Maine Rhode Island at Buffalo Towson at Indiana

Friday, September 3

Villanova at Temple

Saturday, September 4

*William and Mary at Massachusetts

Morehead State at James Madison Central Connecticut State at New Hampshire Richmond at Virginia

Saturday, September 11

South Dakota State at Delaware James Madison at Virginia Tech Maine at Monmouth **Holy Cross at Massachusetts** New Hampshire at Pittsburgh Rhode Island at Fordham Coastal Carolina at Towson Villanova at Lehigh

VMI at William and Mary

Saturday, September 18

*New Hampshire at Rhode Island

*Towson at Villanova

Duquesne at Delaware

Maine at Syracuse

Massachusetts at Michigan

Elon at Richmond

William and Mary at Old Dominion

Saturday, September 25

*William and Mary at Maine

*Delaware at Richmond Liberty at James Madison Massachusetts at Stony Brook Lehigh at New Hampshire Towson at Columbia Penn at Villanova

Saturday, October 2

- *Delaware at James Madison
- *New Hampshire at Maine
- *Massachusetts at Towson

*Villanova at William and Mary

Brown at Rhode Island Coastal Carolina at Richmond

Saturday, October 9

- *Maine at Delaware
- *Richmond at New Hampshire
- *James Madison at Towson
- *Rhode Island at William and Mary

Saturday, October 16

- *Rhode Island at Delaware
- *New Hampshire at James Madison
- *Villanova at Maine
- *Richmond at Massachusetts

Saturday, October 23

- *Massachusetts at New Hampshire
- *Maine at Rhode Island
- *Towson at Richmond
- *James Madison at Villanova
- *Delaware at William and Mary

Saturday, October 30

- *Massachusetts at James Madison
- *Rhode Island at Towson
- *Richmond at Villanova

William and Mary at North Carolina

Saturday, November 6

- *Towson at Delaware
- *Maine at Massachusetts

*William and Mary at New Hampshire

- *Villanova at Rhode Island
- *James Madison at Richmond

Saturday, November 13

*William and Mary at James Madison

- *Delaware at Massachusetts
- *Rhode Island at Richmond
- *Maine at Towson
- *New Hampshire at Villanova

Saturday, November 20

- *Villanova at Delaware
- *James Madison at Maine
- *Towson at New Hampshire
- *Massachusetts at Rhode Island
- *Richmond at Williama and Mary

Saturday, November 27

NCAA Division I Football Championship First Round

Saturday, December 4

NCAA Division I Football Championship Second Round

Saturday, December 17 & 18

NCAA Division | Football Championship Quarterfinals

Friday & Saturday, December 17 & 18

NCAA Division I Football Championship Semifinals

Friday, January 7

NCAA Division I Football Championship Title Game (Pizza Hut Park/Frisco, Texas)

* - CAA Football league match-up

2010 CAA Television Schedule

Thursday, September 2

Rhode Island at Buffalo [TWCS] - 7 p.m. Towson at Indiana [B10] - 7:30 p.m.

Friday, September 3

Villanova at Temple [ESPN3] - 5:00 p.m.

Saturday, September 4

W&M at UMass [TCN/CSN-NE] - 3:30 p.m. Richmond at Virginia [ESPN3] - 6:00 p.m.

Saturday, September 11

James Madison at Virginia Tech [ESPN3] - 1:30 p.m.

Saturday, September 18

New Hampshire at Rhode Island [CSN-NE] - Noon Towson at Villanova [TCN/CSN-NE] - 3:30 p.m. Massachusetts at Michigan [B10] - Noon W&M at Old Dominion [CSN-MA] - 7 p.m.

Saturday, September 25

Delaware at Richmond [TCN/CSN-NE] - 3:30 p.m. W&M at Maine [WABI] - 6 p.m. Penn at Villanova [TCN] - 6 p.m.

Saturday, October 2

Delaware at James Madison [TCN/CSN-NE] - Noon Villanova at W&M [CSN-MA] - 3:30 p.m. New Hampshire at Maine [WABI] - 6 p.m.

Saturday, October 9

Richmond at New Hampshire [TCN/CSN-NE] - Noon

Saturday, October 16

Villanova at Maine [CSN-NE] - Noon New Hampshire at JMU [TCN/CSN-NE] - 3:30 p.m.

Saturday, October 23

Delaware at W&M [TCN/CSN-NE] - Noon UMass vs. New Hampshire [CSN-NE] - 3:30 p.m.

Saturday, October 30

Richmond at Villanova [TCN/CSN-NE] - Noon UMass at James Madison [CSN-MA/CSN-NE] - 3:30 p.m.

Saturday, November 6

Maine at Massachusetts [CSN-NE] - 3:30 p.m. James Madison at Richmond [CSN-MA] - 3:30 p.m.

Saturday, November 13

New Hampshire at Villanova [TCN/CSN-NE] - Noon

Saturday, November 20

Villanova at Delaware [TCN/CSN-NE] - Noon Richmond at W&M [TCN/CSN-NE] - 3:30 p.m.

B10 Big Ten Network

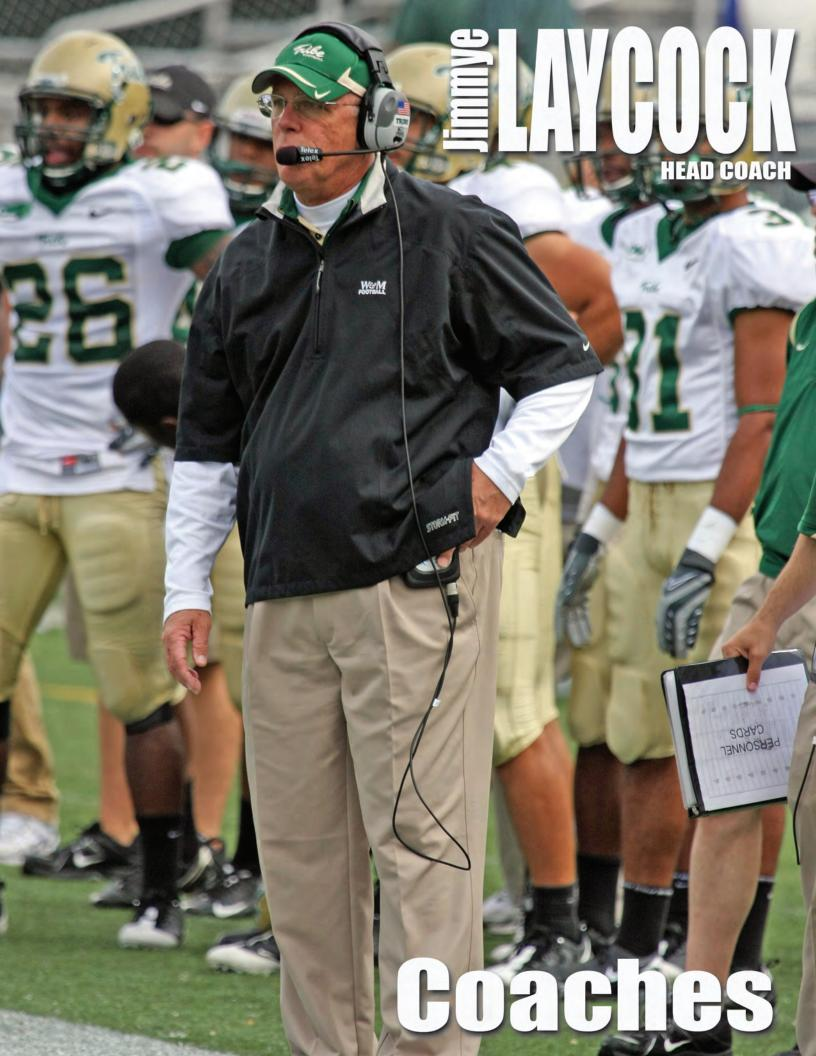
CSN-MA Comcast SportsNet Mid-Atlantic CSN-NE Comcast SportsNet New England

ESPN3 FSPN3.com

TCN The Comcast Net. Mid-Atlantic and Phil. Time Warner Cable Sportsnet (Buffalo, N.Y.) TWCS

WABI WABI-TV (Orono, Maine)

All times Eastern; Schedule Dates, Times and Broadcasts subject to change





31st Season • 200-141-2

FeW schools feature a better match at the helm of its program than the College of William and Mary has with Jimmye Laycock. In a tenure that now reaches its third decade, Laycock has worked hand-in-hand with the College's world-class academic tradition and fashioned a program that is a point of pride for the campus, alumni and community.

Laycock is one of the nation's longest tenured and most respected head coaches. He has authored a school-record 200 wins (against 141 losses and two ties) and 20 winning ledgers since first taking over the program in 1980. The Tribe has also appeared in 12 postseason contests with Laycock at the helm and advanced to the NCAA Semifinals twice in the last six years.

On June 21, 2008, the College dedicated the \$11 million Jimmye Laycock Football Center with a ceremony that featured more than 500 friends and alumni of the program. While the building carries his name and stands as a strong symbol of what Laycock has meant to the Tribe, it makes a stronger statement about the school's commitment to football and the program's proud tradition. The state-of-the-art center provides the College with one of the finest facilities in the Football Championship Subdivision and, paired with Laycock's steady leadership, gives the Tribe the necessary resources to compete at the highest level.

As the architect of what is easily the most extended run of success in William and Mary's 115-year football history, Laycock has never compromised academic standards for athletic success, as his program earned recognition from the NCAA in each of the first six seasons the organization has awarded outstanding academic achievement. When Laycock, a 1970 grad,

returned to coach his alma mater prior to the 1980 season, he inherited a program that had won six or more games in a season just four times in the previous 25 years. Few could have predicted that the College would produce more than three times that amount of seven-win seasons over the next quarter century.

The accumulated successes, both on and off the

"William and Mary sets the stage to address the challenges you face. Coach Jimmye Laycock has been the blueprint for me. He is what the job of coaching is all about."

Mike Tomlin '95 Pittsburgh Steelers Head Coach

field, have led to an era of unprecedented interest and support for his program. Evidence of this is provided in the fact the Tribe averaged more than 10,000 fans per game over the last four seasons.

During Laycock's tenure, the fans at Zable have consistently been treated to a winner on the field, as the program's mentor ranks in the top 10 of all active FCS head coaches in terms of career wins. Laycock is also second among active conference head coaches in career league wins with 82.

Laycock has made the home turf in Zable Stadium into unfriendly territory for opponents as the Tribe has won 71.7 percent of its games (107-42-1) in Williamsburg in the last 26 years. W&M has turned in eight undefeated regular season home campaigns.

Individual accomplishments under Laycock have been plentiful, as he has also tutored 33 players to 86 All-America honors from the William and Mary ranks and has coached 11 Academic All-Americans. Former quarterback Lang Campbell is the most decorated of all, as the 2004 season saw him earn the prestigious Payton Award, given annually to the nation's top offensive player in the FCS ranks, consensus first team All-America honors, as well as the A-10's Offensive Player of the Year and Scholar-Athlete of the Year. The Tribe has produced an astounding 161 all-conference selections since 1993.

While no one season can define a career that spans three decades, the 2009 campaign



was exceptionally remarkable. The Tribe equaled a school record with 11 victories and advanced to the NCAA Semifinals for the second time in the last six seasons. En route to being ranked as high as third nationally in the final polls, the College led the nation in rushing defense by surrendering just 61.14 yards per game — a school record. Additionally, W&M ranked second nationally in total defense (229.79) and scoring defense (12.07), while it ranked third in sacks (3.43) and eighth in tackles for a loss (8.00). Laycock also became part of the exclusive 200-win club as he became just the 13 FCS head coach to reach the milestone with the NCAA Quarterfinal victory at top-ranked Southern Illinois.

Prior to the '09 season, the 2004 campaign highlighted Laycock's resume as W&M set a school record for wins (11), won the Atlantic 10 Football Conference's automatic NCAA bid, hosted a NCAA semifinal game before a standing room only crowd at Zable Stadium in front of a national television audience and finished the year with a school record No. 3 final national ranking. Along the way, a bevy of school single-season records fell; total points (486), total yards (6,044) and home wins (seven), to name just a few.

But, none of these achievements spoke more succinctly to Laycock's approach than the program's 100 percent official NCAA graduation-rate report for all student-athletes receiving athletics aid. This showed W&M graduated all of its scholarship football players who entered the program as freshmen during the 1997-98 school year. The Tribe not only carried the highest graduation rate in the conference, but also was far and away the top figure of any team ranked in the final national top 25 for that season. To prove this lofty number was no fluke, the team repeated the feat just two years later, as the 1999-2001 cohort also graduated at 100 percent.

When looking at the NCAA Division I Championship Division world, the Tribe's stellar 185-89-2 (.674) record against fellow Championship Division foes during

Layc	ock by the Numbers
2	Laycock has led W&M to the FCS Semifinals twice in the last six seasons. The Tribe recorded a school-record 11 wins during both campaigns, while it also finished the year ranked No. 3 in the nation.
8	Under Laycock's watch, the Tribe has recorded eight playoff appearances. The College has advanced at least as far as the quarterfinals in four of those trips.
27	During Laycock's tenure at W&M, 27 players have gone on to sign NFL contracts. Highlighting the list of players is five-time All-Pro safety Darren Sharper, who was a second-round pick in 1997.
86	Thirty-three players have earned 86 All-America honors during Lay-cock's tenure at the College. Highlighting the long list of honorees is Lang Campbell ('05), who won the prestigious Payton Award in 2004.
161	Since 1993, Laycock has helped Tribe players garner 161 all-conference honors. Last season was especially impressive, as 12 players earned a school-record 15 all-league honors
200	Laycock enters his 31st season at the helm of the William and Mary football program with 200 career victories - an impressive total that ranks him as the sixth-winningest active FCS coach. Additionally, only Joe Paterno (Penn State, 45) and Bob Ford (Albany, 38) have longer tenures at their respective schools than Laycock.

				ear-by		-,	,							
					nce	nfere	Co					verall	0	
Postseas	Finish	Орр	Pts	Pct.	T	L	W	Орр	Pts	Pct.	T	L	W	Season
								254	117	.182	0	9	2	1980
								278	192	.455	0	6	5	1981
								333	204	.273	0	8	3	1982
								320	259	.545	0	5	6	1983
								285	261	.545	0	5	6	1984
								287	276	.636	0	4	7	1985
NCAA First Rou								297	352	.750	0	3	9	1986
								272	232	.455	0	6	5	1987
Epson Ivy Bo								230	260	.591	1	4	6	1988
NCAA First Rou								261	286	.773	1	3	8	1989
NCAA Quarterfin								322	467	.769	0	3	10	1990
								320	343	.455	0	6	5	1991
Epson Ivy Bo								205	328	.818	0	2	9	1992
NCAA First Rou	First^	173	320	.875	0	1	7	220	442	.750	0	3	9	1993
	Tied-1st^	140	198	.750	0	2	6	210	274	.727	0	3	8	1994
	Tied-3rd^	103	185	.625	0	3	5	184	276	.636	0	4	7	1995
NCAA Quarterfin	First ^/A-10 Champs	110	194	.875	0	1	7	214	394	.769	0	3	10	1996
	Tied-4th^	157	153	.500	0	4	4	203	254	.636	0	4	7	1997
	Tied-2nd^	243	211	.500	0	4	4	315	346	.636	0	4	7	1998
	Tied-4th	162	245	.625	0	3	5	266	295	.545	0	5	6	1999
	Tied-4th	213	196	.500	0	4	4	314	268	.455	0	6	5	2000
NCAA First Rou	Tied-1st/A-10 Champs	217	278	.778	0	2	7	295	362	.667	0	4	8	2001
	Fifth	187	247	.556	0	4	5	284	326	.545	0	5	6	2002
	Sixth	219	229	.500	0	4	4	299	287	.500	0	5	5	2003
NCAA Semifin	First*/A-10 Champs	180	249	.875	0	1	7	373	486	.786	0	3	11	2004
	Tied-3rd*	240	237	.375	0	5	3	283	358	.455	0	6	5	2005
	Sixth*	237	143	.125	0	7	1	283	209	.273	0	8	3	2006
	Fifth*	326	205	.250	0	6	2	427	319	.364	0	7	4	2007
	Third*	201	243	.625	0	3	5	264	361	.636	0	4	7	2008
NCAA Semifin	Third*	109	205	.750	0	2	6	169	366	.786	0	3	11	2009
NCAA Playoff Bert				.594	0	56	82			.586	2	141	200	Totals

National Semifinalists • 2004 & 2009

Laycock's career also confirms the success of his formula. The College also boasts a 82-56 mark in league play.

The 2001 campaign stood as a testament to Laycock's program's stability, as the team rebounded from a then nine-year low 5-6 record in 2000 to post an 8-4 mark, claiming a share of the Atlantic 10 Crown and earning a spot in the NCAA Division I-AA Playoffs.

The 1996 campaign is another prime example of how Laycock has perpetuated a winning tradition within W&M's rigorous classroom standards, as he led a youth-laden squad to a guarterfinal showing in the NCAA playoffs, a 10-3 overall record (7-1 in league play), the Tribe's first Yankee Conference Championship, and a fifth-place national ranking.

One trademark of a Laycock-coached team is a prolific and intricate offensive attack. The Tribe offense has averaged nearly 400 yards a game over Laycock's 29 previous years in the program.

Prior to the deep playoff runs during the last six years, the 1990 season stood as the benchmark for the Tribe program. That season, Laycock was honored by his peers as Coach of the Year in Region II and the state of Virginia for guiding the Tribe to 10 wins and an appearance in the quarterfinals of the Division I-AA playoffs.

Winningest Active NCAA FCS Coaches

	(By Victories - Through 2009)	
1.	Bob Ford (Albany, 41)	241
2.	Jerry Moore (Appalachian State, 28)	216
3.	Joe Taylor (Florida A&M, 27)	211
4.	Al Bagnoli (Penn, 28)	208
5.	Andy Talley (Villanova, 30)	206
6.	Jimmye Laycock (W&M, 30)	200
7.	Walt Hameline (Wagner, 29)	195
8.	Pete Richardson (Southern, 22)	175
9.	Mike Ayers (Wofford, 25)	155
10	. K.C. Keeler (Delaware, 17)	150

Division I Coaches Most Years at Current Schools

3.	Jimmye Laycock (W&M, 1980-2010)	31
2.	Bob Ford (Albany, 1973-2010)	38
1.	Joe Paterno (Penn State, 1966-2010)	45

Career CAA Football Coaching Victories

Career CAA FUULDAII CUACIIIII VICTUITES								
1.	Andy Talley* (VU, 1985-)	107						
2.	Bill Bowes (UNH, 1972-98)	97						
3.	"Tubby" Raymond (UD, 1966-01)	89						
4.	Jimmye Laycock* (W&M, 1993-)	82						
5.	Jim Reid (UMass, 1986-91, UR, 95-03)	61						
6.	Jack Cosgrove* (UM, 1993-)	58						
7.	Mickey Matthews* (JMU, 1999-)	55						
8.	Sean McDonnell* (UNH, 1999-)	48						
9.	Don Brown* (NU, 2000-03, UMass, 2003-08)	47						
10.	Tom Jackson (UC, 1983-93)	42						

*Active CAA Football Coaches

That 1990 squad, ranked No. 7 in the final NCAA poll, refashioned many pages in the school record book. W&M led the country in total offense by averaging almost 500 yards per game and claimed the Lambert Cup for I-AA supremacy in the East. Even the Virginia General Assembly passed a resolution commending Laycock's accomplishments. The Tribe's 1996 squad led the conference in both total offense and defense en route to earning its own Lambert Cup and ECAC Team of the Year honors.

After some lean years early in his tenure, Laycock's teams began building respectability among all opponents. After a pair of 6-5 seasons, W&M carved out a 7-4 mark in 1985 and a national ranking of No. 16. The winning wavs continued in 1986 with a 9-3 record and an eighth-place final ranking. In that season, the Tribe advanced to the I-AA playoffs for the first time and had three players drafted by the NFL.

Although William and Mary dipped to a 5-6 slate in 1987, the Tribe recovered to post a 6-4-1 overall record in 1988. That memorable season climaxed with a trip to Japan and a 73-3 victory over the Japanese College All-Stars in the first Epson Ivy Bowl. The Tribe returned to the NCAAs in 1989 with an 8-2-1 regular season re-

The Tribe is well represented in the pro ranks, as 2008 team captain Derek Cox was drafted in the third round of the 2009 NFL Draft by the Jacksonville Jaguars. The College is also represented in the NFL by four-time Pro Bowl free safety Darren Sharper (New Orleans Saints), a second round draft pick of the Green Bay in 1997, and Mike Leach (Arizona Cardinals). Including Cox, the College has had a total of six players

sign free agent contracts after their senior season since the end of the 2004; Lang Campbell (2005, Cleveland Browns), Dominique Thomspon (2005, St. Louis Rams), Adam O'Connor (2007, Carolina Panthers), Drew Atchison (2008, Dallas Cowboys) and Mike Potts (2008, Pittsburgh Steelers). Former all-conference defensive back Billy Parker also played professionally in 2008, as he started every game for the New York Dragons of the Arena League. Former standout wide receiver Rich Musinski has been a fixture with the Scranton Wilkes-Barre Barons for the past two seasons. Michael Clemons (Class of 1987) had been one of the CFL's most explosive players after joining the Toronto Argonauts in 1989, and now serves as the team's Vice Chair.

As a 1970 graduate of the College, Laycock played football under two gurus of the game. For three years, he learned the details under the watchful eyes of Marv Levy,

the legendary former head coach of the Buffalo Bills. In his last season, collegiate coaching legend Lou Holtz schooled Laycock in the finer aspects of psyche and motivation. As a sophomore, Laycock was a starter in the defensive secondary, but he was soon switched to quarterback where he completed 96 of 218 passes for 1,366 yards.

Laycock's first full-time coaching position came at The Citadel as the offensive backfield coach under Bobby Ross, who went on to coach the NFL's San Diego Chargers and Detroit Lions. In 1975, Memphis State tabbed Laycock as its quarterback's coach and he helped the Tigers to consecutive 7-4 records.

In 1977, Laycock traveled to Clemson to serve as offensive coordinator for three years. During his tenure, he helped the Tigers fashion records of 8-3-1, 11-1 and 8-4. Clemson played in bowl games each year, defeating Ohio State 17-15 in the 1978 Gator Bowl. At that time, Laycock coached two-time All-ACC performer Steve Fuller, the Tiger quarterback who later played in the NFL, and Dwight Clark, an All-Pro receiver for the San Francisco 49ers.

A native Virginian, Laycock played football, basketball and baseball at Loudoun Valley High School, where he won 12 letters and has since had his number

Laycock is married to Deidre Connelly, a sports psychology consultant at the College. They have three children: Michael, Mimi and James.

Laycock's daughter Melanie is married to Doug Johnson and is a school administrator in Atlanta, Ga. The couple had a daughter, Grail, last spring.

Laycock At a Glance

Personal

Birth Date: February 6, 1948 Hometown: Hamilton, Va.

Alma Mater: William and Mary (1970) Graduate Degree: Clemson (1972)

Wife: Deidre Connelly

Children: Melanie, Michael, Mimi, James

Grand Child: Grail

Playing Career

1962-66	Loudoun Valley High School
	12 varsity letters (football, basketball, baseball)

1966-69 College of William and Mary Lettered at both defensive back and quarterback

Coaching Career

Coucili	ily career	
1970	Offensive coach, Newport News High S	choo
1971-7	2 Graduate Assistant, Clemson Unive	ersity
1973-7	4 Offensive Backfield Coach, The Ci	tade
1975-7	6 Quarterbacks Coach, Memphis	State
1977-7	9 Offensive Coordinator, Clemson Unive	ersity
	Gator Bowl (1977, 1978), Peach Bowl (1	1979
1980-	Head Coach, College of William and	Mary
	NCAA Playoffs (1986, 1989, 1990, 1993, 1996, 2001, 2004, 2	2009
	Lambert Cup (1990, 1	1996

ECAC Team of the Year (1990, 1996)

Epson Ivy Bowl (1988, 1992) Region II Coach of the Year (1990)

Virginia Coach of the Year (1990) Richmond Touchdown Club Coach of the Year (2001, 2009)

Opponent

Laycock Era Highlights ...

- Jimmye Laycock enters his 31st season as the Tribe's head coach in 2010. The school's all-time winningest coach, Laycock has compiled a 200-143-2 career record at W&M.
- Among active Division I (FBS and FCS) head coaches, Laycock's 200 victories rank tied for 11th. The total also ranks inside the top 20 of active coaches in all divisions. Among only active FCS head coaches, Laycock's total is sixth.
- Laycock ranks fourth on the all-time CAA Football career victories list with 82. Among active coaches, Laycock trails only Villanova's Andy Talley (107).
- In 2009, W&M equaled school records with 11 wins and a No. 3 final national ranking, made its 10th postseason appearance under Laycock, and advanced to the NCAA Semifinals for the second time in six seasons.
- In 2004, W&M set a school record with 11 victories and advanced to the NCAA Semifinals for the first time in school history en route to earning a No. 3 final national ranking.
- The Tribe has posted winning ledgers in 20 of the past 27 seasons under Laycock.
- Laycock has guided the Tribe to a total of 55 career 40-plus point outings in his 343 games as the College's head coach, a number that represents more than 16 percent of his total games. By comparison, the College had seen only 12 total 40-plus point outings in the 30 seasons prior to Laycock taking the reigns of the program in 1980.
- Since joining what is now the CAA Football conference in 1993, a William and Mary quarterback has earned all-conference honors in 12 of the 17 seasons, including seven-straight campaigns from 1998 to 2004. Going hand-in-hand with the postseason honors is the fact that in seven of the 16 seasons in league play, a Tribe quarterback has turned in the conference's top passer efficiency rating.
- The College has earned 161 total all-conference citations under Laycock.
- The Tribe has posted a 110-44-1 record (.713) at Zable Stadium under Laycock, which includes eight undefeated regular seasons in Williamsburg. In Laycock's 30 seasons, the College has failed to post a .500 or better record at home just four times (1980, 1999, 2006, 2007).
- Since joining the CAA Football Conference, W&M has gone 122-69 (.639) against FCS opponents.
- During Laycock's 30-year tenure, 27 Tribe players have gone on to sign with NFL teams, including five-time Pro Bowl selection Darren Sharper.
- Laycock has mentored 34 student-athletes to All-America honors at the College, including a career-high four in 2004 that earned either Sports Network or Associated Press All-America citations (Lang Campbell, Dominique Thompson, Greg Kuehn, Adam O'Connor). Campbell was a consensus First Team All-American (AFCA, Walter Camp, AP, Sports Network) and was also the winner of the 2004 Walter Payton Award.
- Since the NCAA began its academic reform with graduation rates surveys and APR rankings in 2004, the Tribe football program has posted a 100 percent graduation rate three times (2004, 2006, 2007).
- Under Laycock, 11 Tribe football players have been named Academic All-Americans, including the most recent selection of Bryce Lee in 2001.
- W&M has had 62 players earn academic all-conference honors since 1997 under Laycock, including a career-high tying seven in 2007, and one conference Scholar-Athlete of the Year (Lang Campbell, 2004).

Laycock in NCAA FCS Playoffs

1986	Delaware, 17-51 (L), First Round
1989	Furman, 10-24 (L), First Round
1990	Massachusetts, 38-0 (W), First Round
	Central Florida, 38-52 (L), Quarterfinals
1993	McNeese State, 28-34 (L), First Round
1996	Jackson State, 45-6 (W), First Round
	Northern Iowa, 35-38 (L), Quarterfinals
2001	Appalachian State, 27-40 (L), First Round
2004	Hampton, 42-35 (W), First Round
	Delaware, 44-38, 2 OT (W), Quarterfinals
	James Madison, 34-48 (L), Semifinals
2009	Weber State, 38-0 (W), First Round
	So. Illinois, 24-3 (W), Quarterfinals
	Villanova, 13-14 (L), Semifinals

Laycock vs. CAA Football Conference

<u>Team</u>	W	L	<u>T</u>
Delaware	13	17	0
James Madison	13	17	0
Maine	6	2	0
Massachusetts	4	7	0
New Hampshire	11	2	0
Rhode Island	11	2	0
Richmond	19	11	0
Towson	7	0	0
Villanova	9	11	1

Laycock vs. The Nation

W

L T

Pct.

Opponent	W	L	- !	Pct.
Appalachian State	0	1	0	.000
Boston U	5	0	0	1.000
Brown	1	1	0	.500
Bucknell	4	0	0	1.000
C. Connecticut State	1	0	0	1.000
Central Florida	0	3	0	.000
Citadel, The	1	1	0	.500
Colgate	5	1	0	.833
	2	1	0	
Connecticut			_	.667
Dartmouth	4	0	0	1.000
Delaware	13	17	0	.433
East Carolina	1	4	0	.200
East Tennessee State	1	1	0	.500
Furman	2	3	0	.400
Georgia	0	1	0	.000
Georgia Southern	1	0	0	1.000
Hampton	3	0	0	1.000
Harvard	4	2	0	.667
Hofstra	2	3	0	.400
		2	-	
Holy Cross	0		0	.000
Indiana	0	1	0	.000
Jackson State	1	0	0	1.000
James Madison	13	17	0	.433
Lehigh	8	1	0	.889
Liberty	4	0	0	1.000
Maine	6	2	0	.750
Marshall	2	1	0	.667
Maryland	0	1	0	.000
Massachusetts	4	7	0	.364
	0	1	0	
McNeese State		-	_	.000
Miami (FL)	0	1	0	.000
Miami (OH)	0	1	0	.000
Navy	2	3	0	.400
New Hampshire	11	2	0	.846
Norfolk State	3	0	0	1.000
North Carolina	0	3	0	.000
N.C. State	0	3	0	.000
Northern Iowa	0	1	0	.000
Northeastern	12	2	0	.857
Pennsylvania	2	0	0	1.000
	0	1	0	.000
Penn State			-	
Princeton	2	0	1	.833
Rhode Island	11	2	0	.846
Richmond	19	11	0	.633
Rutgers	1	2	0	.333
Samford	0	1	0	.000
Southern Illinois	1	0	0	1.000
Temple	1	3	0	.250
Towson	7	0	0	1.000
Tulane	0	1	0	.000
Villanova	9	11	1	.463
	2			
Virginia Virginia Toch		6	0	.250
Virginia Tech	0	7	0	.000
VMI	26	3	0	.897
Wake Forest	0	3	0	.000
Weber State	1	0	0	1.000
Western Michigan	0	1	0	.000
Wofford	1	0	0	1.000
Yale	1	1	0	.500



ZBIG KEPA
Offensive Coordinator
Wide Receivers



BOB SOLDERITCH Assistant Head Coach Offensive Line



BOB SHOOP
Defensive Coordinator
Secondary



TREVOR ANDREWS
Recruiting Coordinator
Defensive Line




SCOTT BOONE
Linebackers
Special Teams Coordinator



DAVID CORLEY, JR. Quarterbacks



TREY HENDERSON
Video Coordinator
Cornerbacks



BRENDAN NUGENT Running Backs



JOHN BOWES
Linebackers



MIKE GODSIL Tight Ends



JOHN SAUER
Speed, Strength and Conditioning



JONATHAN SMALL Director of Operations





JUNIOR YEAR (2009)

Missed entire season with an injury . . .

SOPHOMORE YEAR (2008)

Member of travel squad who did not see any game action . . .

REDSHIRT FRESHMAN YEAR (2007)

Member of travel squad, but did not see game action ...

FRESHMAN YEAR (2006)

Scout team quarterback ... Earned scout team player of the week honors week prior to Villanova game ...

HIGH SCHOOL

Two-year letterwinning quarter-back for coach Tom Getz ... Compiled a 19-4 record as a starter and holds school's career records for passing yards (4,159) and touch-down passes (44) ... Holds school's single-season record for passing yards (2,249) and touchdown passes (27) ... Named team's MVP, first-team all-league and team captain as a senior ... Also lettered two years in basketball for coach Warren Goodling ...



PERSONAL

Son of Mike and Neysa Callahan ... Enjoys watching movies and swimming ... Majoring in business finance ... Born on April 1, 1988 in Lancaster, Pa.



FRESHMAN YEAR (2009)

Member of the travel squad for all 14 games but did not see any game action \dots

HIGH SCHOOL

Three-year starter at Mainland High School for head coach Bob Coffey ... Compiled a 27-7 record and finished career with school records in passing yards (4,298), passing touchdowns (46) and rushing touchdowns (42) ... Totaled 1,888 rushing yards during his career ... Earned a Mini-Maxwell Award in '08 ... Won the Jim Henry Award, honoring the area's top high school player, as a senior ... Served as a team captain as a senior and was selected first-team all-state and first-team

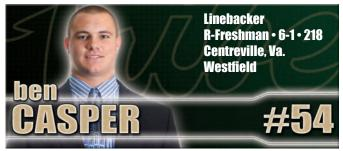
all-league after leading Mainland H.S. to an undefeated season and a South Jersey Section IV title ... Selected first-team all-state by the Newark Star-Ledger ... Garnered first-team Atlantic City Press honors ... Completed 140-of-223 passes for a school-record 2,065 yards and 27 touchdowns as a senior ... Also rushed for 890 yards on 159 carries with 21 touchdowns ... Completed 94-of-176 passes for 1,297 yards and threw 13 touchdowns as a junior ... Also totaled 474 yards and 12 touchdowns on the ground ... Selected to the Atlantic City Press First Team in '07 ... Also second-



team All-Cape-Atlantic League honoree and earned second-team South Jersey Group IV honors ... As a sophomore, he passed for 911 yards and seven touchdowns while rushing for 534 yards and nine touchdowns ... Named second-team all-league in '06 and was an honorable mention selection by the Press of Atlantic City ... Also lettered twice in baseball and once in basketball ... Member of the National Honor Society and D.A.R.E. (Drug Abuse Resistance Education) ...

PERSONAL

Son of Mark and Brenda Caprio ... Majoring in business ... Member of the National Honor Society ... Born on November 4, 1990 in Somers Point, N.J.



2009 FRESHMAN YEAR (2009)


Honored as Scout Team Defensive Player of the Year . . .

HIGH SCHOOL

Two-year starter as a linebacker and fullback at Westfield for head coach Tom Verbanic . . . Served as a captain during senior season and totaled 125 tackles . . . Helped team win the Virginia AAA Division 6 State Championship in 2007 . . . Received the 2009 Bulldog Award . . . Also earned a pair of letters as a midfielder in lacrosse and helped the team finish as the state runner-up in 2007 . . . Earned honor roll distinction numerous times . . .

PERSONAL

Son of Steve and Syluie Casper ... Plans to major in mathematics ... Born on Oc-



JUNIOR YEAR (2009)

Appeared in six games ... Registered four catches for 44 yards ... Tallied one catch in games against Norfolk State, James Madison, Rhode Island and Towson ... Longest catch was a 13-yard grab in the win against the Dukes ...

SOPHOMORE YEAR (2008)

Played in all 11 games and made three starts late in the season for an injured Elliott Mack . . . Finished the season with 10 receptions for 119 yards . . . Recorded three catches for 28 yards in the win at Towson . . . Hauled in a pair of receptions for 31 yards the following week in the victory against Northeastern . . . Recorded two grabs for 26 yards at James Madison . . . Totaled two catches for 22 yards in the triumph versus Rhode Island . . .

REDSHIRT FRESHMAN YEAR (2007)

Member of the travel squad as wide receiver, but saw limited game action ...

FRESHMAN YEAR (2006)

Scout team receiver ... Earned scout team player of the week honors in week prior to Liberty game ...

HIGH SCHOOL

Three-year starter and letterwinner for coach Larry Stepney ... Two-time all-district and All-Tidewater selection ... Received honorable mention all-state honors as a senior after recording a school-record 48 receptions for 1,060 yards and nine touchdowns ... Averaged a school-record 26.6 yards per catch ... Ended career with 2,010 yards and 17 touchdowns ... Also lettered two years in track ... Member of school's FBLA club and YOURS mentor group ...

PERSONAL

Son of Darlene Conyers and Terry Foreman ... Enjoys basketball, bowling and fishing ... Majoring in economics ... Born on May 29, 1987.





REDSHIRT FRESHMAN YEAR (2009)

Appeared in 14 games and earned a start in the win versus New Hampshire . . . Recorded 28 total tackles, a fumble recovery and a pass breakup . . . Earned a season-high five tackles (four solo) and a fumble recovery in the win at Virginia . . . Tallied four tackles in the victory against James Madison . . . Made three stops in the wins against Delaware and Southern Illinois . . . Honored as the QB Club Special Teams Player of the Week following the victory against the Salukis . . .

FRESHMAN YEAR (2008)

Scout team ...

HIGH SCHOOL

Three-year letterwinner as a running back, defensive back and linebacker at Stafford . . . Earned First-Team All-Commonwealth District as both a running back and kick returner as a senior . . . Also earned all-county honors at the same positions . . . Ended his senior season with 865 rushing yards and eight touchdowns on 123 carries and contributed an additional 328 yards and three TDs on 19 receptions . . . Defensively, he collected 72 total tackles as senior, including five sacks and one INT Second-Team All-Commonwealth District selection at both running back and defensive back as a junior . . . Finished junior campaign with 563 rushing yards (on 98 attempts), 187 receiving yards (on 15 catches) and seven total TDs (five rushing, two receiving) . . . Added three interceptions and 63 total tackles as a junior . . . Three-year letterwinner in basketball at quard . . .

PERSONAL

Son of Michelle and David Cook ... Majoring in business ... Member of FCA ... Volunteers as a Tribe Tudor at Mathew Whaley Elementary School ... Born on May 5, 1990.





CAPTAIN

JUNIOR YEAR (2009)

Earned starts in all 14 games ... Finished the season with 32 tackles (21 solo), a fumble recovery and six pass breakups ... Earned a season-high six tackles with two pass breakups and a quarterback hurry in the win against New Hampshire ... Posted four tackles twice, coming against Delaware and Richmond ... Tallied three stops and a pass breakup in the triumph against Towson en route to being selected as the QB Club Defensive Player of the Week ... Made a pair of solo stops and recovered a fumble in the opening-round playoff win against Weber State \dots

SOPHOMORE YEAR (2008)

Started 10 games at cornerback ... Tallied 36 tackles (24 solo), an interception and a recovered fumble . . . Recorded an interception and a fumble recovery in the victory against Norfolk State ... Posted a season-high seven tackles on two occa-

sions, against Villanova and Rhode Island ... Made six stops at James Madison . . .

REDSHIRT **FRESHMAN YEAR (2007)**

Appeared in nine games ... Recorded 19 tackles during the year ... Had seven tackles against Hofstra ... Recorded a pair of interceptions and six tackles in the season finale at Richmond

FRESHMAN YEAR (2006)

Joined the team during the fall season as a walk-on and redshirted as a defensive


back ... Earned scout team defensive player of the week honors after week eight ...

HIGH SCHOOL

Saw action at corner, wide receiver and running back, earning three letters for coach Fred Myers ... Earned first-team all-county honors and was a honorable mention all-state selection ... Received the Pro Football Hall of Fame Baltimore Chapter Scholar-Athlete Award ... Member of the Spanish Honors Society ...

PERSONAL

Son of Paul and Sheri Cottingham ... Enjoys basketball, music and driving ... Majoring in education ... Member of Tribe Tutors and volunteers as a coach in the Neighborhood Basketball League ... Born on July 23, 1988 in Fayetteville, N.C.





FRESHMAN YEAR (2009)

Scout team defensive back . . .

HIGH SCHOOL

Two-year letterwinner as a wide receiver and safety for head coach Bryce Bevill at Bishop McNamara ... Earned all-state honorable mention accolades at wide receiver in '08 ... Also garnered first-team all-county and all-conference honors as a senior ... Washington Post All-Met Honorable Mention selection ... Also earned honorable mention honors from The Capital Newspaper (Annapolis, Md.) ... Chosen to the All-DCSportsfan First Team ... Registered 685 receiving yards and six touchdowns in '08 ... Also totaled 67 tackles, two sacks and an interception as a defensive back ... Member of the nationally-ranked Bishop McNamara basketball team ... Earned all-conference honors with the track team as a triple jumper ... Member of the National Honor Society, the Science National Honor Society and the FCA (Fellowship of Christian Athletes) ... Recipient of the University of Rochester George Eastman Young Leaders Award ... Won the Outstanding Achievement Award in Sports Medicine ... Served as a student ambassador and is a peer minister ...

PERSONAL

Son of Jerome Couplin Jr., and Adrienne Montague ... Plans to major in kinesiology and health science ... Enjoys music, video games, African drums and basketball ... Born on August 31, 1991 in Washington, D.C.



FRESHMAN SEASON (2009)

Scout team offensive lineman who traveled with the team to all but two games . . .

HIGH SCHOOL

Three-year starter as an offensive and defensive lineman at Blessed Trinity High School for head coach Rick Turner ... Played for the North squad in the GACA North-South Georgia High School All-Star Game as a senior . . . Earned first-team all-state (Class AA) honors by the Atlanta Journal Constitution ... Selected firstteam All-North Fulton County as a junior and a senior ... Second-team All-North Fulton County as a sophomore . . . Served as a team captain as a senior Beaconcast. com All-County accolades as senior . . . Totaled 33 pancake blocks and graded out at 90 percent as a senior . . . Recipient of the team's St. Sebastian Award as a senior ... Was a 2008 Georgia High School Football Magazine Preseason All-State selection . . . Recorded 30 pancake blocks in '07 . . . Member of the National Honor Society . . . Earned the Theology Award as a sophomore and garnered the Best Business Project Award as a junior . . .

PERSONAL

Son of Frank and Diane Crisafi ... Grandfather, Frank Crisafi played D-I football at Western Reserve University ... Majoring in accounting ... Member of FCA ... Earned the Provost Student-Athlete Award ... Born on October 4, 1990 in Atlanta, Ga.



JUNIOR YEAR (2009)

Appeared in 12 games and earned a pair of starts ... Led the team and ranked

second in the conference with 18.9 yards per catch ... Ranked second on the team with 566 receiving yards ... Hauled in 30 catches and a pair of touchdowns ... Best performance of the season came in the NCAA semifinal contest at Villanova. totaling five catches for 148 yards and a touchdown ... His 98-yard touchdown reception in the second quarter set a school and NCAA playoff record for longest reception ... Registered five catches for 130 yards, including a 60-yard touchdown, at Richmond ... Tallied a season-high six catches for 76 yards in the win at



Rhode Island ... Posted four receptions for 54 yards in the win against Delaware

SOPHOMORE YEAR (2008)

Saw action in seven games and made one start against VMI . . . Finished the season with a pair of catches for 18 yards ... Recorded one catch for 10 yards in the win at New Hampshire . . . Registered a catch for eight yards in the victory at Towson . . .

REDSHIRT FRESHMAN YEAR (2007)

Appeared in all 11 games with nine starts ... Was second on the team with 557 receiving yards ... Recorded five receiving touchdowns ... Caught seven passes for 123 yards and two touchdowns at Maine ... Honored as CAA Rookie of the Week on Oct. 15 after his performance against the Black Bears ... Caught six passes for 117 yards and a touchdown at Villanova ... Had one touchdown reception against Liberty and VMI ...

FRESHMAN YEAR (2006)

Scout team ... Earned Scout Team Player of the Week prior to Towson game ...

HIGH SCHOOL

Three-time All-Concorde District First Team and two-time second team AP all-state selection for coach Mike Skinner ... Named second-team All-Metro by the Washington Post for the second-straight year after hauling in 53 receptions for 825 yards and 13 touchdowns as a senior ... Also named Times Community Wide Receiver of the Year as a senior after averaging 15.6 yards per receptions and 82.5 yards receiving per game ... Brought in a school-record 96-yard touchdown reception against T.C. Williams as a junior ... Finished career with 2,522 yards receiving and 37 touchdown receptions on 124 catches ... Holds school single-season records and career records for catches, receiving yards and touchdown receptions ... Also was a member of indoor and outdoor track and field teams for coach Ray Ferri ... Served as team captain for football and both track teams ... Member of NHS ...

PERSONAL

Son of Jeff and Sally Dohse ... Father played tennis and mother played volleyball at SUNY Potsdam ... Enjoys fishing, basketball and music ... Majoring in economics ... Born on October 14, 1987 in Alexandria, Va.



SOPHOMORE YEAR (2009)

Scout team offensive lineman . . .

REDSHIRT FRESHMAN YEAR (2008)

Missed the season for personal reasons ...

FRESHMAN YEAR (2007)

Scout team offensive lineman . . .

HIGH SCHOOL

Four-year letterwinner and starter under coach Dan Spittal ... Named First-Team All-South Jersey by Philadelphia Inquirer and Courier Post after anchoring an offensive line that helped Eastern post a 6-4 record and win a share of the Burlco/ Olympic American title as a senior ... Also earned all-conference and All-Group IV honors as a senior ... Named to the list of Top 100 Players by the New Jersey Coaches Association ... Member of the 2003 state championship team ... Holds school records in the bench press and squat ... Also earned two letters in wrestling and was named the team's co-MVP in 2005 and most-improved in 2004 . . . Served as a FCA leader for three years and participated in the FCA leadership camp ...

PERSONAL

Son of John and Beverly Donker ... Grandfather, Fred Donker, played football at Upsala ... Enjoys art and drawing, archery and paintball ... Majoring in government ... Born on December 31, 1988 in Willingboro, N.J.




CAPTAIN

JUNIOR YEAR (2009)

Started all 14 games at outside linebacker . . . Ranked second on the team with 89 tackles ... Also finished the season with 7.5 tackles for a loss, 2.5 sacks, six pass breakups and a team-high three fumble recoveries ... Totaled three double-digit

tackle performances . . . Posted back-to-back 11-tackle efforts in wins against Northeastern and Jams Madison ... Also added a fumble recovery and a PBU versus the Dukes ... Registered 10 stops (nine solo) and a TFL in the NCAA quarterfinal win at top-ranked Southern IIlinois ... Posted nine tackles, a sack and a TFL in the victory against Central Connecticut State ... Made five stops with a pair of TFLs, two fumble recoveries and a PBU in the win at Virginia ... Totaled seven tackles and a sack in the tri-



umph against Towson ... Tallied six tackles and a pair of PBUs in the win against JMU . . . Had seven tackles and a half sack at Richmond . . . Honored as the QB Club Defensive Player of the Week after totaling six tackles (five solo) in the victory at Rhode Island . . .

SOPHOMORE YEAR (2008)

Played in all 11 games and earned five starts ... Recorded 47 tackles, 2.0 tackles for a loss, an interception and a recovered fumble . . . Tallied a season-high 10 tackles in the win at New Hampshire ... Registered seven stops and a tackle for a loss the following week in the win at Delaware ... Totaled six tackles and an interception in the triumph versus Rhode Island ... Earned seven tackles in the win at Towson . . . Posted a tackle for a loss in the victory against Norfolk State . . . Recovered a fumble in the win versus VMI ... Made six stops in the season finale against Richmond ...

REDSHIRT FRESHMAN YEAR (2007)

Appeared in 11 games, earning three starts ... Tied for sixth on the team with 51 tackles ... Recorded a career-high 12 tackles at Richmond ... Had 10 tackles against Hofstra ... Registered a sack at VMI ... Also had five tackles against the Keydets ...

FRESHMAN YEAR (2006)

Redshirted as a scout team defensive back ... Earned scout team player of the week honors from the coaching staff during the final week of the season ...

HIGH SCHOOL

Member of two South Jersey Group 4 championship teams under coach Tim Gushue ... Named to AP all-state first-team as a senior after recording 58 total tackles and two interceptions and rushing for 1,055 yards and 17 touchdowns on 190 attempts ... Added eight receptions for 90 yards ... Four-year letterwinner and a two-time All-South Jersey selection ... Earned all-county recognition three years and was a three-time first team all-conference pick ... Named Burlington County's Offensive Player of the Year as a junior by the William Gordon-George Masters Burlington County Football Club after leading the county with 114 total points on 17 rushing touchdowns and two receiving scores ... Rushed for 1,086 yards on 170 attempts as a junior to become just the second Shawnee player to ever rush for 1,000 yards in a season ... Also tallied 270 yards receiving on 18 receptions to lead Shawnee to a perfect 12-0 season and its second Group 4 championship in three years ... Also earned four letters in basketball and one letter in lacrosse ...

PERSONAL

Son of Frank and Barbara Francks ... Father played football at Albright College and is a member of the school's Hall of Fame ... Brother, Adam, was a member of two Ivy League champion football squads at Penn ... Enjoys fishing, golf, boating and the beach ... Majoring in economics ... Born on May 30, 1988 in Medford, N.J.



SOPHOMORE YEAR (2009)

Appeared in all 14 games and earned six starts ... Recorded three catches for 47 yards and a touchdown . . . Totaled two catches, including an 18-yard touchdown reception, for 41 yards in the win against James Madison . . .

FRESHMAN YEAR (2008)

Saw action in nine games ... Recorded five catches for 84 yards ... Registered a pair of catches for 29 yards at James Madison . . . Made one grab for 30 yards in the victory at Rhode Island ... Recorded a reception for 22 yards in the triumph versus Northeastern ...

HIGH SCHOOL

Three-year letterwinner at quarterback and tight end for American Heritage School ... Co-captain of squad that captured the Florida 1A State Championship ... Earned a bid to the prestigious Outback Bowl All-Star Game ... Earned honorable mention all-area honors from the Palm Beach Post ... Ended the season as team's third-leading receiver with 250 yards and one touchdown on 13 receptions ... Started scholastic playing career as a quarterback ... Member of school's Dean's List ... Lettered in lacrosse and baseball ...

PERSONAL

Son of Gary Gottlieb and the late Deborah Gottlieb ... Majoring in economics ... Born on July 4, 1990.



SOPHOMORE YEAR (2009)

Selected to the All-CAA First Team as a running back while garnering third-team all-league honors as a kick returner ... Garnered first-team VaSId All-State honors ... Became the fastest player in school history to rush for 1,000 career yards, reaching the milestone in just 13 games (coming in the Week 2 win against Central Connecticut State) ... Led the conference with 1,294 rushing yards, a figure that ranks third on W&M's single-season list ... Impressive total ranked eighth nationally ... Ranked 18th in the country with 92.4 rushing yards per game ... Ranked second in the league and 13th nationally with 145.9 all-purpose yards per game ... Set a single-season school record with 2,043 all-purpose yards, breaking the previous mark of 1,953 established by Michael "Pinball" Clemons in 1986 ... Rushed for nine touchdowns ... Set a single-season school record with 277 rushing attempts ... Hauled in 46 catches for 289 yards with a score ... Rushed for more than 130 yards four times . . . Honored as the CAA Offensive Co-Player of the Week after rushing for 158 yards with a touchdown in the win against James Madison ... Broke off a season-long 61-yard run against the Dukes ... Rushed for 133 yards with a career-high three touchdowns in the NCAA guarterfinal win at No. 1 Southern Illinois ... Totaled 139 rushing yards to go with four catches for 66 yards the previous week in the opening-round playoff win against Weber State ... Registered 136 rushing yards and five receptions for 21 yards in the victory against New Hampshire ... Tallied 98 rushing yards and a pair of touchdowns in the triumph versus Delaware ... Also found the end zone twice in the win at Northeastern, totaling 91 yards rushing (including a 55-yard touchdown scamper) to go with five catches ... Rushed for 95 yards and hauled in seven grabs for 51 yards in the regular-season game at Villanova ... Piled up 91 yards on the ground with a score in the triumph against Towson . . . Chosen as a College Sporting News Preseason All-American ... Tabbed to the Preseason All-CAA Team ... Also garnered preseason all-conference distinction by Phil Steele . . .

FRESHMAN YEAR (2008)


Selected as a College Sporting News Honorable Mention National Rookie of the Year . . . Chosen as an honorable mention all-America kick returner by The Sports Network . . . Tabbed as the CAA Offensive Rookie of the Year and the ECAC Rookie of the Year ... Fourth Tribe player to earn conference Rookie of the Year honors ... Earned first-team all-conference distinction as a kick returner and second-team all-league accolades as a running back ... Led the CAA and ranked 12th nationally with 162 all-purpose yards per game, a school record and leading the nation among freshmen ... His 1,782 all-purpose yards ranked third on the program's single-season list at the time . . . Established a W&M freshman rushing record with 929 yards on 164 carries ... Ranked fourth in the CAA with 84.5 yards rushing per game, a figure that ranked third nationally among all freshmen ... Scored seven rushing touchdowns ... Also hauled in a pair of touchdown receptions to go with 39 catches for 314 yards receiving . . . Led the conference with 24.5 yards per kickoff return ... Honored as The Sports Network Special Teams Player of the Week as well as the CAA Rookie of the Week and Special Teams Player of the Week following the Villanova game in which he piled up 324 all-purpose yards, coming just one yard shy of equaling the school record ... Totaled 161 return yards, six catches for 105 yards receiving and 58 rushing yards versus the Wildcats ... Highlighting the effort was a 97-yard kickoff return for a touchdown ... Totaled 282 all-purpose yards, the fourth most in school history, the following weekend in the win at New Hampshire . . . Racked up 144 rushing yards with a score, caught eight passes for 47 yards and recorded 91 return yards versus UNH ... Selected as the CAA Rookie of the Week after piling up 130 yards rushing on 16 carries in the win against Northeastern ... Tabbed as the CAA Rookie of the Week after rushing for 97 yards on just five carries with a pair of touchdowns against VMI ... Posted 111 yards rushing with a touchdown in the win versus Rhode Island . . . Registered 96 yard rushing with a score in the victory at Towson ... Also had five catches for 23 yards versus the Tigers . . . Tallied 92 yards rushing with a touchdown in the victory at Delaware ... Rushed for 71 yards on nine carries with a touchdown in the win against Norfolk State . . . Also hauled in a 20-yard touchdown reception versus the Spartans ... Had a 16-yard touchdown grab at James Madison ...

HIGH SCHOOL

Four-year letterman at tailback and defensive back at Paul VI for Head Coach John Doughtery . . . Named to All-State squad as a running back and was also honored as the All-South Jersey Running Back of the Year ... First-Team All-Patriot Conference and All-Parochial League running back . . . Ran for a single-season school record 1,925 yards and 33 touchdowns as a senior ... Named to the All-South Jersey squad by the Philadelphia Inquirer ... Brooks Irvine Scholar-Athlete ... Maxwell Club Mini-Max Scholar-Athlete awardee ... Three-year letterwinner as a forward in basketball ... Four-year letterwinner in track as a triple-jumper and high-hurdler ... Also an accomplished pianist ... Member of the National Honor Society ...

PERSONAL

Son of Nancy and Gregory Grimes ... Member of Ebony Expressions Gospel Choir and 1 in 4 . . . Born on December 21, 1989 in Willingboro, N.J.



REDSHIRT FRESHMAN YEAR

Appeared in eight games and earned a pair of starts against Rhode Island and New Hampshire . . .

FRESHMAN YEAR

Redshirted as a scout team offensive lineman . . .

HIGH SCHOOL

Two-year letterwinner at defensive end, tackle and offensive tackle at Mount Pleasant for Head Coach Mark Lyons ... Captained squad in senior season ... Selected to participate in the Pennsylvania Big 33 football game ... First-team All-Keystone Conference offensive tackle in 2006 and 2007 ... Named to second-team AAA all-state squad as a senior after earning third-team honors as a junior ... Named squad's outstanding lineman after both junior and senior seasons ... Named team MVP as a senior ... Rated a two-star recruit by both Scout.com and Rivals.com ... Started the final 22 games of his scholastic career ... A member of SADD (students against destructive decisions) and Quiz Bowl ...

PERSONAL

Son of Dawn and Robert Gumbita, Sr. ... Father played football at California University of Pennsylvania ... Majoring in kinesiology ... Born on May 5, 1990 in Pittsburgh, Pa.



FRESHMAN YEAR (2009)

Practice squad defensive back ...

HIGH SCHOOL

Three-year starter and four-year letterwinner as a wide receiver and defensive back at Varina High School for head coach Stu Brown ... Garnered first-team all-region honors as a senior after earning second-team distinction as a junior ... Two-time first-team all-district honoree ... Named second-team All-Metro as a senior ... Served as team captain and garnered team MVP honors as a senior ... Recipient of the Rivalry Series U.S. Marine Scholarship Award ... Totaled 82 tackles, five sacks and four interceptions (all returned for touchdowns) in '08 ... Recorded two interceptions as a junior ... Helped lead team to a pair of district

and regional championships during his career ... Helped team earn a 31-5 record during his three seasons as a starter ... Also earned four letters in track and one in basketball ... Honor Roll student ... Served as the Forensics Club President from 2006-09 and was a journalist for the school newspaper ...

PERSONAL

Son of Richard Hester and Tomiko Hester-Moses ... Double majoring in business marketing and psychology ... Born on February 16, 1991 in Richmond, Va.



JUNIOR YEAR

Earned starts in 13 contests ... Ranked third on the team with 469 receiving yards ... Finished the season with 34 catches and four touchdowns ... Hauled in six catches for a career-high 148 yards and two touchdowns in the win against Delaware ... Caught a then-school record 91-yard touchdown reception midway through the first quarter against the Blue Hens ... Registered eight catches for 87 yards with a touchdown the following week at Villanova ... Added four catches for 55 yards the following week in the win at Northeastern ... Tallied four receptions for 48 yards in the triumph against Towson ... Hauled in a touchdown catch in the win versus New Hampshire ... Academic All-Conference ...

SOPHOMORE YEAR

Played in 10 games and earned eight starts ... Finished the year with 39 receptions for 438 yards ... Ranked tied for fourth in the CAA with seven touchdown catches ... Ranked 10th in the conference with 3.9 receptions per game ...

Hauled in at least four receptions in six contests ... Registered seven catches for 105 yards and a touchdown (44-yd catch) in the win at Delaware ... Totaled five grabs for 60 yards with a pair of touchdowns in the victory at New Hampshire ... Also recorded two touchdown receptions at James Madison ... Notched five catches for 67 yards in the season finale versus Richmond ... Tallied five receptions for 55 yards in the triumph against Rhode Island ... Had four receptions for 45



yards in the season opener at N.C. State ... Also registered four catches for 37 yards against Villanova ... Recorded touchdown receptions in the win at Towson and in the triumph versus Towson ... Honored as the W&M QB Club Offensive Player of the Week twice (N.C. State and Richmond) ...

REDSHIRT FRESHMAN YEAR (2007)

Travel squad wide out ...

FRESHMAN YEAR (2006)

Scout team quarterback ... Earned Scout Team Player of the Week in first week of season ...

HIGH SCHOOL

Two-year varsity letter winner for coaches Jimmy DiNardo and Curt Brown ... Earned second-team All-Beach District honors as a senior, while serving as team captain ... Completed 55 percent of his passes in throwing for 1,285 yards and 10 touchdowns ... Also rushed for 501 yards and six touchdowns in just eight games ... Named team's MVP both junior and senior seasons ... Earned coaches award of excellence ... Nominated for 2005 Wendy's High School Heisman ... Passed for 773 yards and six touchdowns in eight games as a junior and rushed for 420 yards and six more scores ... Named Princess Anne's fall male student-athlete of the year as a senior ... Member of the SCA executive council and editor of school yearbook for three years ... Member of National Honor Society and Latin Honor Society ... Served as the president of the Latin Club ... Honor roll student and member of principal's list ...

PERSONAL

Son of Jeff and Veronica Hill ... Enjoys surfing, fishing and wood working ... Majoring in PMC with and entrepreneur concentration as well as kinesiology ... Born on January 2, 1988 in San Diego, Calif.



CAPTAIN

JUNIOR YEAR (2009)

Earned starts in all 14 games at right tackle

SOPHOMORE YEAR (2008)

Started 10 games at right tackle ...

REDSHIRT FRESHMAN YEAR (2007)

Scout team offensive lineman ...

FRESHMAN YEAR (2006)

Scout team offensive lineman ... Earned the Scout Team Player of the Week honors in the week leading up to the Hofstra game ...

HIGH SCHOOL

Four-year letterwinning lineman for coach Ken Mills ... Two-time first-team allstate New Jersey Prep selection ... Also earned first-team all-area and All-Mid Atlantic Prep League honors both junior and senior seasons ... Voted team captain as a senior in 2005 and was invited to the NJ/NY Governor's Bowl ... Nominated for

the 2004 "Unsung Hero" award by the Mercer County Touchdown Club ... Recipient of the 2005 national Black Lion Award ... Recorded 28 "pancake" blocks as a senior ... Two-year letterwinner in track ... Earned spot on 2005 Dean's List ... Active in community service projects and a member of St. Gregory the Great's youth group ...

PERSONAL

Son of Keith and Carla Hill ... Enjoys cards, paint ball, chess, billiards, im-

ber 23, 1987 in Trenton, N.J.

port racing, muscle cars and hot rods ... Majoring in kinesiology ... Born on Novem-



JUNIOR YEAR (2009)

Saw action in three games and earned a start before suffering a season-ending injury ... Recorded three catches for 36 yards, including a 17-yard touchdown reception, in the win against Central Connecticut State ...

SOPHOMORE YEAR (2008)

Played in all 11 games and earned a start ... Finished the year with a pair of catches for four yards and a touchdown ... Recorded a 3-yard touchdown reception in the win against Northeastern . . . Also tallied a catch in the triumph at New Hampshire . . .

REDSHIRT FRESHMAN YEAR (2007)

Member of travel squad, but saw limited game action ...

FRESHMAN YEAR (2006)

Scout team ... Earned Scout Team Player of the Week honors in the week leading up to the VMI game ...

HIGH SCHOOL

Two-year varsity performer for coach Steve Specht ... Earned all-city, All-Greater Catholic League and second-team all-district honors ... Rushed for 354 yards and a pair of touchdowns as a senior ... Named team's most improved player as a junior ... Honors student all four years ...

PERSONAL

Son of Mary and Anthony Hobson ... Cousin, Sarah Catlin, played field hockey at Bucknell ... Cousin, Tyler Garratt, played basketball at UC San Diego ... Enjoys piano, fishing, hunting, golf, tennis and basketball ... Majoring in history ... Born on January 30, 1988 in Cincinnati, Ohio.



SOPHOMORE YEAR (2009)

Appeared in all 14 games as a reserve defensive end ... Recorded 18 tackles, 7.0 tackles for a loss, 4.5 sacks and a forced fumble . . . Posted a huge game in the win at Rhode Island, totaling 3.0 TFLs, 2.0 sacks and a forced fumble ... Recorded a season-high five tackles with 1.5 TFLs at Richmond . . . Tallied a sack and a fumble recovery in the win against James Madison ... Posted a sack versus Weber State ... Added a half sack in the victory against Delaware ...

REDSHIRT FRESHMAN YEAR (2008)

Appeared in the first six games at defensive end before suffering a season-ending injury ... Recorded 11 tackles, 2.5 tackles for a loss and 2.0 sacks ... Tallied a pair of tackles and a sack against Villanova . . . Also posted a pair of tackles with a sack in the win at Delaware ... Registered two tackles with 0.5 tackles for a loss in the win at New Hampshire . . . Earned a season-high three stops in the victory against VMI ...

FRESHMAN YEAR (2007)

Scout team linebacker ...

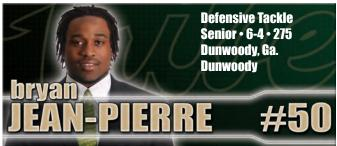
HIGH SCHOOL

Named the AAA State Defensive Player of the Year by the Virginia High School League Coaches Association as a senior after leading Osbourn to a perfect 14-0 record and the AAA State Championship ... Tallied 181 tackles, 10 sacks, eight forced fumbles and two blocked punts to also earn first-team all-state honors under head coach Steve Schultz ... Named a Second-Team All-Met selection by the Washington Post and the Northwest Region Defensive Player of the Year ... Recorded three quarterback sacks and forced two fumbles that led to touchdowns in the state championship game ... Collected 149 tackles as a junior and 67 as a sophomore ... Also lettered three years in track and field and earned two letters in lacrosse ...

PERSONAL

Son of Gary D. Hyde, Jr. and Vivien Hyde ... Enjoys training ... Majoring in sociology ... Born on October 24, 1988 in Cape Coral, Fla.





JUNIOR YEAR (2009)

Saw action in 13 games as a reserve defensive tackle ... Finished the year with 13 total tackles, 4.0 tackles for a loss, 2.0 sacks and a forced fumble . . . Recorded a sack and a forced fumble in the triumph versus Towson ... Totaled three tackles and a TFL in the win at Northeastern en route to being selected as the QB Club Special Teams Player of the Week ... Registered a sack at Richmond ... Tallied a TFL in the triumph against James Madison . . .

SOPHOMORE YEAR (2008)

Missed season for personal reasons . . .

REDSHIRT FRESHMAN YEAR (2007)

Saw limited action in nine games as a defensive tackle ... Contributed eight tackles, including one sack and a .5 TFL ...

FRESHMAN YEAR (2006)

Scout team defensive lineman . . .

HIGH SCHOOL

Three-year starter and letterman on the defensive line for coach James Teeter . . . Recorded 44 solo stops and had 23 assisted tackles for a total of 67 his senior season . . . Also contributed four sacks, six TFLs and caused and recovered a fumble . . . Lettered in track and field as a thrower ... Member of the National Honor Society ... Played the cello in the school orchestra ... Won three high school weight lifting competitions ...

PERSONAL

Son of Ernst Jean-Pierre and Theresa Jean-Pierre ... A volunteer with Dream Catchers on camps along with being a youth volunteer ... Majoring in economics with a minor in sociology ... Enjoys lifting weights, swimming, orchestra and fishing ... Born on June 22, 1988 in Boyton Beach, Fla.



Tribe Football

National Semifinalists • 2004 & 2009



FRESHMAN YEAR (2009)

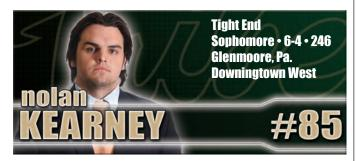
Reserve offensive lineman who was on the travel squad for all 14 games but did not see any game action . . .

HIGH SCHOOL

Three-year letterwinner as an offensive and defensive lineman at Eastside for head coach Rick Hurst ... Earned all-region, all-county and all-area honors as a senior after totaling 40 pancake blocks ... Selected as the team's most valuable offensive lineman in 2008 ... Chosen as the Atlanta Touchdown Club Lineman of the Week once as a senior ... Garnered all-county accolades in '07 after recording 33 pancake blocks ... Elected as president of student government in 2008-09 ... Also served as the treasurer of student government the prior academic year ... DECA vice president, member o Men of Distinction, concert band and an honor roll student ...

PERSONAL

Son of Horace and Michelle Johnson ... Majoring in business ... Member of Live and Distinguished Gentlemen ... Born on February 3, 1991 in Atlanta, Ga.



REDSHIRT FRESHMAN YEAR (2009)

Saw action in three games as a reserve tight end . . .

FRESHMAN YEAR (2008)

Redshirted as the scout team guarterback . . .

HIGH SCHOOL

Three-year starter at quarterback at Downingtown West for Head Coach Michael Milano ... A three-time all-league and all-area selection ... Garnered all-state accolades as a senior ... Led his team to a 10-2 record and the third round of the state playoffs in 2007 ... Completed 145-of-238 passes for 21 touchdowns (with just three interceptions) as a senior ... Also contributed 555 yards and nine touchdowns rushing ... Threw for 1,500 yards and 14 TDs as a junior, completing 99 passes in 148 attempts and ran for an additional 447 yards ... Passed for 1,305 yards while running for 355 yards during sophomore season ... Set every passing record at Downingtown West ... Also a starter on Downingtown West's baseball

and basketball teams ... Averaged 10 points per game in basketball as a senior ... An honor roll student in high school ...

PERSONAL

Son of Robin and Thomas Kearney ... Father played center and nose tackle at Pennsylvania, while his uncle, Kevin Nolan, played guard at North Carolina ... Majoring in economics ... Born on December 8, 1989 in Chester County, Pa.



FRESHMAN YEAR (2009)

Member of the travel squad for all three playoff games but did not see any game action . . .

HIGH SCHOOL

Four-year letterwinner as a kicker and punter at Lafayette for head coach Paul Wheeler . . . First-team all-state and all-region selection as a punter . . . Two-time all-district selection as a kicker and punter . . . Chosen to the Daily Press All-Star Team . . . Also named to the All-Virginia Gazette Team . . . Averaged 42 yards per punt . . . Earned four letters in soccer as a goalkeeper and a pair of letters in indoor track as a sprinter . . . Garnered all-state accolades in soccer twice . . . Honored as the 2009 Lafayette H.S. Outstanding Male Athlete of the Year . . . Selected to the Athletic Honor Roll 10 times . . . Served as high school class president twice and was the Student Body President as a senior . . . Extracurricular activities included the National Honor Society, Mu Alpha Theta National Math Honor Society, Project Out Reach (Club Reporter) and Key Club . . . Earned Principal's Leadership Award . . . Active in Boy Scouts and was an Eagle Scout and Troop Leadership Award Winner . . .

PERSONAL

Son of C. William and Kathy Kuhn . . . Plans to major in business . . . Born on October 29, 1990 in Williamsburg, Va.





FRESHMAN YEAR (2009)

Appeared in 11 games on special teams ... Finished the season with three solo tackles . . . Honored as the QB Club Special Teams Player of the Week following the NCAA opening-round win against Weber State ...

HIGH SCHOOL

Three-year letterwinner as a quarterback and free safety at Buckingham County ... Earned second-team all-district honors as a quarterback twice ... Finished his career with 2,300 yards passing and 15 touchdowns . . . Also rushed for 20 touchdowns . . . Also garnered four letters in baseball as a centerfielder and two letters in basketball as a point guard ... A second-team all-district honoree in baseball in '08 . . . Led basketball team to the state quarterfinals in '08 . . . Member of the National Honor Society, Future Business Leaders of America, BETA Club and was a SCA Senior Class Representative.

PERSONAL

Son of Larry Lee and Carolyn Smith-Lee ... Uncle Donald lee Played football at Norfolk State ... Enjoys swimming, playing piano and playing drums ... Majoring in public policy ... Member of Ebony Expressions ... Born on June 25, 1990 in Buckingham, Va.



SOPHOMORE YEAR (2009)

Appeared in the victory against Central Connecticut State . . .

REDSHIRT FRESHMAN YEAR (2008)

Member of the travel squad who saw limited reps at wide out ...

FRESHMAN YEAR (2007)

Scout team quarterback/athlete ...

HIGH SCHOOL

Three-year letterwinner and two-time First-Team All-Washington Catholic Athletic Conference quarterback for coach Pat McGroarty ... Passed for 2,007 yards and 21 touchdowns, completing 143 of 270 attempts as a senior ... Finished career with 4,176 yards and 36 touchdowns, having completed 298 of 595 career attempts ...

Two-time honorable mention All-Met selection by the Washington Post ... Also lettered two years in basketball and one year in track ... Member of FCA and a student ambassador ... Served as a United States Senate page summer of 2005 ...

Son of Robert and Patricia Mangas ... Father played football at Kentucky (1978-82) ... Enjoys basketball and golf and is a general sports enthusiast ... Majoring in economics . . . Born on February 22, 1989 in Arlington, Va.



CAPTAIN JUNIOR YEAR (2009)

Appeared in all 14 games and earned four starts ... Ranked second on the team with 458 rushing yard on 93 carries with seven touchdowns . . . Also hauled in 22 catches for 85 yards . . . Rushed for 93 yards on nine carries and scored a career-high three touchdowns in the win at Rhode Island ... Earned QB Club Offensive Player of the Week honors for his effort against the Rams ... Rushed for 65 yards with a score the following week in the victory against Towson ... Recorded 62 yards on the ground in the triumph versus James Madison ... Honored as the QB Club Offensive Player of the Week after rushing for 42 yards with a touchdown in the win at Northeastern . . . Recorded a 37-yard touchdown run in the win against Central Connecticut State ... Posted a career-high six catches in the regular-season contest at Villanova . . . Found the end zone in the victory against New Hampshire . . .

SOPHOMORE YEAR (2008)

Appeared in eight games with 141 rushing yards on 29 carries and a touchdown ... Entered preseason camp as the team's starting tailback, but sustained a knee injury during fall scrimmage . . . Also made four catches for 34 yards . . . Registered a season-high 52 rushing yards on eight carries in the win at Towson . . . Totaled 43 yards on the ground on five attempts the following weekend in the victory at Northeastern ... Found the end zone and tallied a 14-yard reception in the triumph against Rhode Island ...



REDSHIRT FRESHMAN YEAR (2007)

Appeared in nine games, earning seven starts ... Leading rusher on the team with 518 yards on 115 carries and one touchdown ... Had four carries in the season opener against Delaware ... Saw more action due to injuries and had double-digit rushing attempts the rest of the season ... Registered a season-high 86 yards on 21 carries against UMass ... Racked up 78 yards on 11 carries against Richmond ... Totaled 10 catches for 22 yards on the season ... Hauled in two catches for 18 yards and a touchdown against JMU ... Also had a touchdown reception against Hofstra ... Started the season as a key special teams contributor with nine kick returns for 203 yards in the first three games ... Opened the season with six kick returns for 137 yards ...

FRESHMAN YEAR (2006)

Scout team tailback ... Earned Special Teams Player of the Week honors in the week leading up to the Maine game ...

HIGH SCHOOL

Four-year letterwinner as both a running back and defensive back for coach Lew Johnston ... Earned all-district honors at both positions as a senior ... Named team MVP as a senior ... Averaged nearly 9.0 yards per rushing attempt in his senior season, finishing year as team's leading rusher with 780 yards and 13 touchdowns ... Earned team's leadership award ... Rushed for 1,866 yards and 36 touchdowns in scholastic career ... Four-year letterwinner in track and field for coach Claude Toukene ... One of state's top scholastic 55-meter runners with a personal record time of 6.40 ... Two-time district champion in the event ... Also a two-time district champion in long jump ... Won district title in 100-meter and finished second in 200-meter ... Holds school record in 55m, 60m (6.86), 100m (10.30), 200m (21.20) and 300m (34.72) ... Served as secretary of Student Council Association ... Member of School Planning Council and various youth ministries ... Activities: Tribe United, President's Aide, Founder of Bridging the Gap Organization, NAACP member, and mentor for Project DREAM at Yorktown Elementary School ...

PERSONAL

Son of Melvin and Melody Marriner ... Uncle, Antonio Thomas, played football at James Madison ... Enjoys reading books, music, movies, billiards and swimming ... Member of Omega Psi Phi Fraternity, Inc. and President's Aides ... Serves as the NAACP Public Relations Chair ... Serves as a Project Dream mentor ... Won the NAACP Leadership Award ... Majoring in kinesiology ... Born on May 18, 1988 in Norfolk, Va.



JUNIOR YEAR (2009)

Earned All-CAA First Team honors ... Ranked 21st nationally and second in the conference with 40.5 yards per punt ... Totaled 11 punts longer than 50 yards ... Pinned the opposition inside the 20-yard line 15 times ... Honored as the CAA Special Teams Player of the Week following the win at Rhode Island after averaging

48.7 yards per punt and pinning the Rams inside the 20 three times . . . Also recorded a career-long 71-yard punt versus URI . . . Averaged 44.5 yards per punt and pinned the opposition inside the 20 on all four of his punts in the win at Northeastern ... Also tallied a 67-yard punt against the Huskies . . . Averaged more than 45.0 yards per punt in wins against Delaware and James Madison ... Pinned Towson inside the 20 three times ... Selected as a College Sporting News Preseason All-American ... Chosen to the Preseason All-



CAA Team . . . Also earned preseason all-league honors from Phile Steele . . .

SOPHOMORE YEAR (2008)

Selected to the All-CAA Third Team ... Ranked second in the conference with 41.5 yards per punt ... Totaled 45 punts for 1,869 yards ... Pinned the opposition inside the 20-yard line 12 times ... Recorded four punts of 50 or more yards in the season opener at N.C. State ... Also pinned the Wolfpack inside the 20-yard line twice ... Pinned Villanova inside the 20-yard line twice ... Recorded a 60-yard punt and had a pair of punts downed inside the 20 twice at James Madison ... Registered a season-long 65-yard punt in the season finale against Richmond ... Averaged 49.0 yards per punt (four attempts) versus the Spiders ...

REDSHIRT FRESHMAN YEAR (2007)

Started all 11 games at punter ... Averaged 35.1 yds/attempt over 43 punts last on year ... Placed nine punts inside the 20-yard line ... Had a career long 48-yard effort vs. Va. Tech .. Also included in his afternoon vs. the Hokies was a career-high 11 attempts ...

FRESHMAN YEAR (2006)

Spent season on travel squad, but did not see any game action ...

HIGH SCHOOL

Three-year letterwinner who was named one of Virginia's Top 60 recruits by the Roanoke Times ... Named All-Met by Washington Post for AAA Concorde District ... Connected on 20 of 26 career field goal attempts, including a school record 48-yarder ... Had 37 touchbacks on 49 kickoffs and was 6-for-7 on field goals as a senior, including the 48-yarder ... Earned first team all-district and second team all-region honors as a senior ... Named the 2005 Times Kicker of the Year ... Also handled punting duties and averaged 35 yards an attempt ... First team All-Examiner punter ... Cum laude student all four years and also captained soccer team ...

PERSONAL

Son of David and Barbara Miller ... Sister, Amanda, is an All-American diver at Purdue ... Enjoys playing kickball with the neighborhood kids ... Assistant coach of the Neighborhood Basketball League U-12 Eagles ... Majoring in kinesiology ... Born on September 15, 1988 in Va.



REDSHIRT FRESHMAN YEAR (2009)

Appeared in 13 games as a reserve linebacker ... Finished the season with 15 tackles, 0.5 tackle for a loss and a pass breakup ... Recorded a season-high four tackles in the victory at Towson ... Tallied two stops with a 0.5 TFL in the win at Rhode Island ...

FRESHMAN YEAR (2008)

Redshirted as a scout team linebacker . . .

HIGH SCHOOL

A three-year letterwinner at running back and linebacker at Caroline for Head Coach Robert Jenkins ... A three-time first-team all-district, all-region and allarea choice at both running back and linebacker ... A first-team all-state linebacker as a senior ... Old Spice Red Zone Player of the Year (top 50 in the nation) as a junior ... Graduated as Caroline's all-time leading tackler ... President of the National Honor Society and his high school class as a sophomore, junior and senior ... A member of the BETA Club and FCA ...

PERSONAL

Son of Alvin and Elaine Mines ... Majoring in kinesiology ... Sings in Ebony Expression (Campus Gospel Choir) . . . Member of the Fellowship of Christian Athletes ... Born on February 8, 1990 in Richmond, Va.



JUNIOR YEAR (2009)

Appeared in all 14 games as a reserve defensive end and fullback ... Finished the season with 13 tackles, a sack and a safety . . . Registered two tackles and a safety in the win at Rhode Island ... Honored as the QB Club Special Teams Player of the Week in the victory against Towson and in the NCAA Semifinal game versus Villanova ...

SOPHOMORE YEAR (2008)

Key reserve at defensive end who appeared in all 11 games . . . Finished the year with 18 tackles ... Recorded a career-high six tackles (three solo) in the victory against Norfolk State ... Made three stops in the season opener at N.C. State ... Totaled a pair of tackles versus New Hampshire, Towson and James Madison . . .

REDSHIRT **FRESHMAN** (2007)

Missed season due to ACL surgery ...

FRESHMAN YEAR (2006)

Joined the program as a walk-on in the fall and redshirted as a scout team linebacker ...

HIGH SCHOOL

Played under coach Dom Damico ... Earned all-county honors at linebacker and was named honorable mention all-state for big schools in Maryland ...



PERSONAL

Son of Terry and Susan O'Brien ... Enjoys lacrosse, fishing and water sports ... Majoring in economics ... Born on April 15, 1988 in Baltimore, Md.



SOPHOMORE YEAR (2009)

Appeared in four games and made a tackle in the win at Norfolk State . . .

REDSHIRT FRESHMAN YEAR (2008)

Saw action in seven games primarily on special teams . . . Registered a tackle in the win at New Hampshire ...

FRESHMAN YEAR (2007)

Scout team defensive back ...

HIGH SCHOOL

Two-year varsity letterwinning running back and defensive back for coach Bob Brinkley ... Earned All-Colonial District honors at running back as a junior ... Served as team captain as a senior ... Lettered four years running hurdles in outdoor track and two years of indoor track ... Two-time team captain (2005, 2006) for both indoor and outdoor track and field teams ... Also lettered one season in wrestling ... Vice President of National Honor Society as a senior ... Latin Club President as a senior and Interact Club President as a junior and senior ... Beta Club member ...

Son of John and Suzy O'Connor ... Father played baseball at Richmond (1977-80) ... Enjoys guitar, snowboarding and reading ... Majoring in English with a economics minor ... Born on January 25, 1989 in Blacksburg, Va.



JUNIOR YEAR (2009)

Saw action in five games as a reserve . . .

SOPHOMORE YEAR (2008)

Appeared in two games at defensive tackle ... Made a tackle in the win against VMI . . . Also made a stop the following week in the win against Norfolk St. . . .

FRESHMAN YEAR (2007)

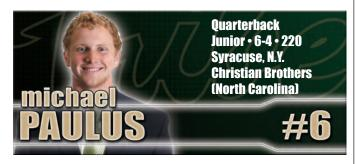
Scout team defensive lineman ...

HIGH SCHOOL

Two-year letterwinner and team captain as a senior under head coach Jim Morgans ... Earned first-team all-conference and second-team all-area honors at defensive end ... Selected to play in the Pennsylvania East-West All-Star Game ... Named team's defensive MVP both as a junior and senior ... Tallied nine sacks, an interception and scored two defensive touchdowns in 2006 ... Finished career with 15 sacks and eight fumble recoveries ... Also lettered two years in basketball as a power forward and was named to the conference all-star team as a senior ... Member of National Honor Society and Latin Club ...

PERSONAL

Son of Mike and Cheryl Pagliaro ... Enjoys basketball, listening to music, video games, ping-pong and spending time with friends ... Majoring in kinesiology ... Born on January 10, 1989 in Allentown, Pa.



AT NORTH CAROLINA

Played in four games and was 4-for-13 for 33 yards with two interceptions ... Made first career start at Miami and was 1-for-4 for 10 yards . . . Entered the Virginia Tech game for an injured T.J. Yates and was 3-for-8 for 23 yards and two picks . . .

HIGH SCHOOL

SuperPrep All-America ... Ranked the No. 1 player in New York by SuperPrep ... Ranked the No. 4 pro-style quarterback in the country by Rivals.com ... Considered the No. 7 quarterback in the country by PrepStar ... Named the New York state Gatorade Player of the Year . . . Member of Tom Lemming's All-America team ... Ranked the No. 10 quarterback in the country by Scout.com ... Considered the No. 15 quarterback in the country by SuperPrep ... Completed 58 percent of his passes for 2,304 yards and 29 touchdowns as a senior . . . Led team to an 11-1 record as a junior, falling in the state semifinals . . . Completed 131 of 234 attempts for 2,084 yards and 23 touchdowns and nine interceptions ... Earned third-team all-state honors as a junior . . . Coached by Joe Casamente . . .

PERSONAL

Son of Denise and David Paulus ... Looking to pursue a degree in marketing at the College . . . His brother, Greg, played point guard for Duke's basketball team, then started a season at quarterback for Syracuse . . . Brothers David, Matt, Danny and Chris played football at Georgetown ... His sister, Sarah, is a basketball player at Fairfield ... Born October 12, 1988.



SOPHOMORE YEAR (2009)

Appeared in the first eight games as a reserve defensive end before missing the final six contests due to injury ... Recorded 20 total tackles with 3.5 sacks and 4.0 tackles for a loss ... Honored as the QB Club Defensive Player of the Week after totaling three tackles and two sacks at Villanova ... Totaled three tackles, 1.5 TFL and a sack in the win against Delaware . . . Posted five tackles and a half sack in the triumph against Central Connecticut State ...

REDSHIRT FRESHMAN YEAR

Played in nine games and started the season finale against Richmond at defensive end ... Recorded 24 tackles, 4.0 tackles for a loss and 0.5 sacks ... Totaled a career-high six tackles at James Madison ... Registered three stops and a pair of tackles for a loss in the season finale against Richmond ... Made three stops, a half sack and a tackle for a loss in the triumph versus Rhode Island . . . Tallied four tackles (three solo) and a tackle for a loss in the victory versus Northeastern . . .

FRESHMAN YEAR (2007)

Missed season due to ankle injury ...

HIGH SCHOOL

Helped lead St. Peter's to an 11-1 record and its seventh consecutive Hudson County Interscholastic Athletic Association Championship under head coach Rich Hanson ... St. Peter's extended its winning streak over Hudson County opponents to 60 with a perfect 8-0 conference record ... Named to the Jersey Journal All-County First-Team ... Recorded 72 total tackles with 7.5 quarterback sacks in 2006 ... Added five quarterback hurries and recovered two fumbles ... Caught five passes for 44 yards and a touchdown ... Also lettered one season in basketball ...

PERSONAL

Son of Neil and Liliabeth Pradhanang ... Enjoys working out, fishing and spending time with family ... Majoring in kinesiology ... Born on October 5, 1989 in Secaucus, N.J.

SOPHOMORE YEAR (2009)

Appeared in 13 games and earned two starts ... Rushed for 290 yards on 57 carries and scored a pair of touchdowns ... Averaged a team-best 5.1 yards per carry ... Rushed for a season-high 68 yards in the win at Norfolk State ... Totaled 41 yards on six carries with a touchdown in the opening-round playoff triumph versus Weber State ... Also hauled in a pair of catches against the Wildcats ... Rushed for 34 yards and found the end zone in the victory at Rhode Island ...

SOPHOMORE YEAR (2008)

Earned starts in the first three games of the season before suffering an injury ... Appeared in nine games ... Totaled 323 rushing yards on 40 carries for 8.1 yards per rush ... Made three catches for 32 yards ... Registered 180 rushing yards on just 15 carries in the win against VMI ... Honored as the W&M QB Club Offensive Player of the Week following the performance versus the Keydets ... Rushed for 51 yards on 12 carries in the season opener at N.C. State ...


FRESHMAN YEAR (2007)

Started season on scout team, but moved to travel squad for final three games

of season due to injuries at tailback position ... Saw action in final three games, carrying the ball 19 times for 61 yards ... Scored first touchdown in first career game at Hofstra ... Also found end zone vs. James Madison ...

HIGH SCHOOL

Four-year letterwinner and a four-year starter at running back and linebacker for head coach Tracy Harrod ... Named Second-Team All-Peninsula District on offense as a senior ... Earned team's offensive MVP award as a senior and de-



fensive MVP award as a junior ... Rushed for 825 yards and seven touchdowns in 2006 ... Also collected a combined six letters in indoor and outdoor track ... Named indoor track's top newcomer as a sophomore and team MVP as a junior ... Named most inspirational for indoor track ... Member of National Honor Society ...

PERSONAL

Son of Terry and Jowanda Riggins ... Enjoys sports, video games and hanging out with friends ...Majoring in kinesiology with a minor in psychology ... Born on August 17, 1989 in Fort Riley, Kan.



SOPHOMORE YEAR (2009)

Appeared in all 11 regular-season contests and earned six starts before missing the playoffs with an injury suffered in the Richmond game . . . Registered 20 total tackles, 2.0 tackles for a loss and a half sack . . . Recorded a season-high four tackles with a quarterback hurry in the win against New Hampshire . . . Posted a TFL in the triumph versus James Madison . . . Tallied three tackles and a half sack in the victory at Northeastern . . .

REDSHIRT FRESHMAN YEAR (2008)

Started all 11 games at defensive tackle ... Totaled 26 tackles and 0.5 tackles for a loss ... Recorded a career-high five tackles in the win at New Hampshire ... Made four stops in the victory against VMI ... Tallied three tackles (all solo) in the win at Delaware ... Registered three tackles in the season finale versus Richmond ... Earned half tackle for a loss in the win at Towson ...

FRESHMAN YEAR (2007)

Scout team defensive lineman ...

HIGH SCHOOL

Three-year starter at offensive guard and defensive tackle for head coach Patrick Kane ... First-Team All-Colonial District pick at guard and First-Team All-Metro at defensive tackle by Richmond

Times-Dispatch in 2006 ... Recorded 108 total tackles as a senior, the second-most in school history, to earn Second-Team All-Central Region honors ... Also named team MVP ... Earned Second-Team All-Colonial District honors on both offense and defense as a junior in 2005 ... Received team's Panther Award as a junior ... Three-time all-district qualifying thrower in track and field ... Named all-region in 2005 and 2006 in track ... Also a three-time all-district academic team selection ...



PERSONAL

Son Harold and Willnette Robertson ... Cousin, Devin Allen, played semi-pro football for the Virginia Ravens ... Enjoys basketball, music, playing the drums and video games ... Major is undecided ... Born on December 7, 1988 in Richmond, Va.



REDSHIRT FRESHMAN YEAR (2009)

Appeared in eight games as a reserve offensive lineman . . .

FRESHMAN YEAR (2008)

Redshirted as scout team offensive lineman ...

HIGH SCHOOL

Three-year letterwinner at offensive and defensive tackle at The Hun School for Head Coach Dave Dudeck ... First-Team All-Mid Atlantic Prep League performer at both offensive and defensive tackle as a senior . . . Selected to play in both the New Jersey North/South All-Star game and the Governor's Bowl (a game featuring top players from New York vs. New Jersey) ... Helped team to 9-0 record and the New Jersey Prep State Title and the Mid-Atlantic Prep League Championship as a senior ... Finished senior season with 21 total tackles, five tackles for losses, a blocked kick and one interception returned for a touchdown ... Named to First-Team All-Prep honors as an offensive lineman by the Trenton Times, Star Ledger and Princeton Packet . . . Trenton Times also selected him to Second-Team All-Prep Honors as a defensive lineman ... Also a three-year letterwinner as a member of the tennis squad ...

PERSONAL

Son of Kim Dean and Dan Salazar ... Father played hockey at Princeton ... Majoring in kinesiology and health sciences ... Member of Tribe Against Drunk Driving (TADD) . . . Born on November 28, 1990 in Overland Park, Kan.



SOPHOMORE YEAR (2009)

Saw action in four games as a reserve quarterback . . . Finished the season competing 4-of-7 passes for 57 yards . . . Completed 3-of-4 passes four 43 yards in the win against Towson ...

REDSHIRT FRESHMAN YEAR (2008)

Member of the travel squad for the N.C. State game . . .

FRESHMAN YEAR (2007)

Scout team quarterback ...

HIGH SCHOOL

Named All-Western New York and a Fourth-Team All-State (AA) selection at quarterback by the New York State Sportswriters Association ... Led St. Joseph's to second-straight Monsignor Martin League title after passing for a school-record 2,212 yards and 30 touchdowns under head coach Bob O'Connor ... Completed 160-of-261 passing attempts in nine games, which included five 300-yard games and two games with six touchdown tosses ... Passed for a school-record 349 yards and four touchdowns in league championship victory and earned the game's offensive MVP award ... Named to the Towanda News and Greater Niagara First-Teams ... Invited to play in the Governor's Bowl at Rutgers and selected to the New York state "Golden 50" ... Connolly Cup finalist, given to the western New York player of the year ... Also a two-time team MVP in lacrosse ... Student council representative, Kairos retreat leader and member of Philosophy and French clubs ...

PERSONAL

Son of Michael and Elizabeth Schmand ... Father was a guarterback at Upper Iowa ... Enjoys football and photography ... Majoring in history and kinesiology ... Born on December 1, 1988 in Buffalo, N.Y.



JUNIOR YEAR (2009)

Appeared in all 14 games and earned 13 starts ... Finished the season with 44 total tackles (30 solo), 11.5 tackles for a loss, 3.5 sacks, an interception, a fumble recovery and three pass breakups ... Recorded five tackles, 2.0 TFLs, a sack and a fumble recovery in the

win at Northeastern ... Honored as the QB Club Defensive Player of the Week after totaling a career-high six tackles with 1.5 TFLs and a half sack in the victory against Delaware ... Tallied four tackles, all solo, with a sack and 2.0 TFLs in the NCAA semifinal game at Villanova ... Also posted five tackles and 1.5 TFLs in the regular-season contest versus the Wildcats ... Other TFLs came against Norfolk State, James Madison, Rhode



Island, Towson and New Hampshire . . . Recorded an interception late in the fourth quarter at Richmond . . .

Tribe Football

National Semifinalists • 2004 & 2009

SOPHOMORE YEAR (2008)

Played in just one game before suffering season-ending injury . . . Registered three tackles and a tackle for a loss in the season opener at N.C. State . . .

REDSHIRT FRESHMAN YEAR (2007)

Appeared in seven games, earning one start ... Amassed 11 tackles on the season ... Had three tackles against Virginia Tech and Maine, while racking up two stops against Villanova and UMass ... Had one TFL against Villanova for a two-yard loss ...

FRESHMAN YEAR (2006)

Scout team defensive back ... Earned scout team defensive player of the week honors in week seven ...

HIGH SCHOOL

Four-year letterwinner as a wide receiver and free safety for coach Scott Braswell ... Two-time all-conference and all-district performer as a free safety ... Named conference's Defensive Player of the Year (2005) ... Also selected as an all-state performer (2005) ... Participated in the North/South Shrine game and was an East-West All-Star selection ... Helped program to streak of four consecutive conference titles ... Recorded 185 tackles, 12 interceptions, four forced fumbles, 21 pass breakups and three fumble recoveries in career ... Added 25 career receptions for 800 yards and 10 touchdowns ... Also played baseball and track and field ... Former high school teammate of current Tribe tight end Rob Varno ... Member of school's senior BETA club and National Honor Society ... Activities: Member of FCA...

PERSONAL

Son of Bill and PJ Steinman ... Enjoys family time, sports and music ... Majoring in kinesiology with a minor in economics ... Born on November 28, 1987, in Sarasota,



FRESHMAN YEAR (2009)

Scout teamd defensive lineman . . .

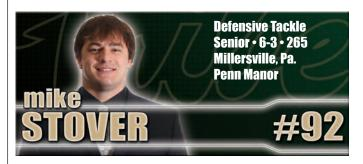
HIGH SCHOOL

Three-year starter as a defensive and offensive lineman at St. Anne's Belfield School for head coach John Blake ... A First-Team Virginia Independent Schools selection in '08 as a defensive end and offensive tackle ... Also earned first-team all-conference honors on both sides of the ball as a senior . . . First-team all-region on defense and second-team all-region on offense in '08 ... Played in nine of 11 games as a senior, totaling 72 tackles, eight tackles for a loss and seven sacks ... Also registered 60 pancake blocks as an offensive lineman . . . Led team to DII state title game in '08 . . . Selected first-team all-state, all-region and all-district as both a defensive end and offensive tackle in '07 ... Recorded 65 tackles, 10 tackles for a loss, six sacks and an interception as a junior . . . Helped team win back-to-back state championships in 2006 and 2007 ... Named to the All-Combine team at an

event held in North Carolina ... Had an offer from Duke and was recruited by numerous D-I programs . . . Earned two letters on the basketball team . . .

PERSONAL

Son of Phil and Julia Stinnie ... Father was a third-round draft pick by the New York Knicks . . . Plans to major in business . . . Born on January 18, 1990 in Charlottesville, Va.



JUNIOR YEAR (2009)

Appeared in 13 games and earned eight starts ... Finished the season with 38 total tackles (26 solo), 5.5 sacks, 12.0 tackles for a loss and four pass breakups . . . Earned QB Club Defensive Player of the Week honors following the final two contests . . . Totaled a career-high 11 tackles (nine solo) with 3.0 TFLs and a sack versus Villanova in the NCAA semifinals . . . Posted four stops (all solo) with a pair of sacks and a PBU in the triumph at top-ranked Southern Illinois in the NCAA quarterfinals ... Totaled four tackles (all solo) with 3.0 TFLs and a sack in the win at Rhode Island ... Registered a sack and a PBU in the victory at Norfolk State ... Tallied a TFL in the win versus James Madison ... Earned a half sack in the victory against New Hampshire . . .

SOPHOMORE YEAR (2008)

Appeared in all 11 games at defensive tackle . . . Totaled 28 tackles, 4.5 tackles for a loss and 1.5 sacks ... Recorded four tackles, a sack and 1.5 tackles for a loss in the win at Delaware ... Registered three tackles, a half sack and 1.5 tackles for a loss in the victory at Towson . . . Earned three tackles and a half tackle for a loss in the season opener at N.C. State ... Also had a half tackle for a loss in the triumph against VMI ... Posted four tackles (three solo) in the win versus VMI ...



FRESHMAN YEAR (2007)

Saw action in 10 games at defensive tackle ... Contributed 16 total tackles on the season ... Saw his first career action at VMI, making three tackles ... Established career-high five tackles in season-ending game at Richmond ...

HIGH SCHOOL

Three-year letterwinning fullback and linebacker for coach Bob Forgrave ... Rushed for 1,485 yards on 315 carries, averaging 4.7 yard per attempt as a senior ... Stands as the school's all-time fifth-leading rusher ... First-team all-star on both offense and defense ... Named team MVP and received the Manor-Pride Award ... Also lettered two years and was a sectional champion wrestler ... Received the Jay Donald Herr Memorial Award for wrestling ...

PERSONAL

Son of David and Mary Stover ... Mother played basketball for two seasons at Kutztown ... Uncle, Bill Piel, played four seasons of football at Lehigh ... Enjoys hunting and fishing ... Majoring in public policy ... Born on March 18, 1989 in Lancaster, Pa.



SOPHOMORE YEAR (2009)

Earned starts in all 13 games in which he appeared at left guard . . .

REDSHIRT FRESHMAN YEAR (2008)

Split time between travel and practice squad . . . Made first career start vs. VMI . . .

FRESHMAN YEAR (2007)

Scout team lineman ...


HIGH SCHOOL

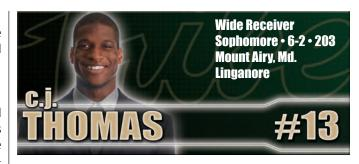
Earned three varsity letters at tight end and offensive line ... Served as team captain as a senior ... Received Cedar Run All-District honors as both a junior and senior

... Also lettered one season as a thrower for the track and field team ...

PERSONAL

Son of Bryan and Sandra Sutton ... Enjoys fishing, shooting and lifting weights ... Majoring in government ... Born on July 9, 1988 in Prince William, Va.





REDSHIRT FRESHMAN YEAR (2009)

On the travel squad for 12 games but did not see any game action . . .

FRESHMAN YEAR (2008)

Redshirted as scout team wide receiver . . .

HIGH SCHOOL

Three-year letterwinner as a wide receiver at Linganore for Head Coach Rick Conner ... First-team all-state selection as a senior ... Named the Frederick Area's Offensive Player of the Year after senior season saw him bring down 50 catches for 867 yards and 19 touchdowns ... Ended career with 104 catches for 1722 yards and 26 TDs ... Three-time first-team all-area and all-county selection (2005-07) ... Second-team All-Met squad in 2007 ... Holds league records for most regular season receiving TDs (25) and career receptions (104) . . . Also holds the Maryland Scholastic State record for single-season touchdown receptions (19) ... His 1722 career receiving yards is second all-time in league history ... Selected to the Baltimore TD Club's Super 22 squad ... Six-time Scholar-Athlete Awardee at school ... Nominated as Scholar-Athlete of the Year for the Baltimore Chapter of the National Football Foundation College Football Hall of Fame . . . Also started for three years on the basketball squad (freshman through junior seasons) and is a two-year letterwinner in indoor track ... Earned Dr. Martin Luther King Jr. award and was a member of the National Society of High School Scholars . . .

PERSONAL

Son of Peta and Calvin Thomas ... Father ran track at Michigan State ... Played the saxophone in his high school marching and jazz bands . . . Now plays the saxophone at various churches and in a band ... Born on October 17, 1990 in Rockville, Md.





REDSHIRT FRESHMAN YEAR (2009)

Appeared in 13 games as a reserve safety ...

FRESHMAN YEAR (2008)

Redshirted as scout team defensive back ...

HIGH SCHOOL

Three-year letterwinner as a defensive back and wide receiver at Franklin for Head Coach Louis Soloman ... Two-time First-Team Skyland Conference selection as defensive back (2006-07) ... Also two-time first-team all-county selection on defense (2006-07) ... Two-time second-team all-area selection as defensive back (2006-07) ... First-Team All-Swall-Swall-Swall-Swall-Swall-Swall Conference (East Division) Offensive (2007) ... Ended senior season with 896 rushing yards (on 182 attempts) and 11 TDs ... Had seven career INTs, including four in senior season ... Recorded a pair of INT returns for TDs in career ... Contributed 67 total tackles as a senior, with one sack ... Had 39 career receptions for 490 yards and two scores ... Also returned punts and kicks for squad ... Earned additional letters in track and basketball ...

PERSONAL

Son of Jackie and Chuck Thompson . . . Member of 1 in 4 . . . Born on June 17, 1990 in New Brunswick, N.J.



JUNIOR YEAR (2009)

Started all 13 games in which he appeared at right guard . . .

SOPHOMORE YEAR (2008)

Made the transition from defensive tackle to offensive guard during the fall and worked his was into game action . . .

REDSHIRT FRESHMAN YEAR (2007)

Appeared in 10 games, earning two starts ... Racked up 21 tackles on the season ... Had a season-high four tackles against Maine ... Recorded three tackles against JMU, Richmond, Delaware and VMI ... Had one assisted sack in the game against VMI for a two-yard loss ...

FRESHMAN YEAR (2006)

Redshirted as a scout team defensive lineman ... Also spent time on the team's travel squad ... Earned scout team defensive player of the week award after first week of the season ...

HIGH SCHOOL

Two-year letterwinner as an offensive and defensive lineman for coach Pat Manuel ... Helped lead team to a AAA Central Regional Championship as a senior ... Hugh O'Bryan Youth Leadership Alumni award winner ...



Played in summer baseball league as outfielder ... Volunteer for Special Olympics and a mentor for at-risk ninth graders ... Member of National Honor Society ...

PERSONAL

Son of Patrick and Andree Toon ... Enjoys playing guitar and working out ... Majoring in elementary education ... Born on May 23, 1988 in Lakenheath, England.



CAPTAIN SOPHOMORE YEAR (2009)

Earned All-CAA Second Team honors ... Also selected to the VaSID All-State Second Team ... Started all 14 games at middle linebacker ... Led the team with 90 total tackles ... Also finished the season with 2.5 sacks, 10.0 tackles for a loss, three interceptions, a forced fumble, a fumble recovery and three pass breakups ... Recorded a season-high 11 tackles with a sack, two TFLs, a forced fumble and a fumble recovery in the win at Virginia ... Honored as the QB Club Defensive Player of the Week following his effort against UVA ... Posted 10 tackles with 1.5 TFLs the following week in the triumph versus Central Connecticut State ... Tallied 10 stops in the victory at Northeastern ... Honored as the CAA Defensive Player of the Week after totaling eight tackles, a sack and an interception in the victory against Towson ... Registered nine tackles, a sack, and 1.5 TFLs at Richmond ... Made six tackles and returned an interception 60 yards for a touchdown in the NCAA opening round win against Weber State ... Totaled a pair of TFLs in the NCAA quarterfinal victory at Southern Illinois ... Recorded seven tackles (six solo) with a TFL versus Villanova in the NCAA semifinals ... Posted an interception in the win at Norfolk State ...

REDSHIRT FRESHMAN YEAR (2008)

Started all 11 games, seven at outside linebacker and the other four at inside linebacker ... Ranked second on the team with 76 tackles ... Also finished the year with 6.5 tackles for a loss, 0.5 sacks, an interception, four pass breakups and two forced fumbles ... Led the conference in tackles among freshmen with 6.9 per game ... Figure ranked 10th in the league among all linebackers ... Recorded a season-high 13 tackles (nine solo), a tackle for a loss, a forced fumble and an interception in the victory against Rhode Island ... Honored as the CAA Rookie of the Week following the effort versus the Rams ... Equaled a season-high with 13 tackles (12 solo) in the win against Northeastern ... Posted nine tackles (seven solo) with 1.5 tackles for a loss versus Villanova . . . Also registered nine tackles at James Madison . . . Tallied six tackles (five solo) and forced a fumble in the triumph against Norfolk State ... Had 1.5 tackles for a loss and a half sack in the victory versus VMI . . . Recorded tackles for a loss at N.C. State and against Richmond . . .

FRESHMAN YEAR (2007)

Scout team linebacker ...

HIGH SCHOOL

Led head coach Mike Whittles' squad to an undefeated 11-0 season and No. 4 state ranking as a senior ... Named First-Team All-Met linebacker by the Washington Post and First-Team All-Met tailback by the Baltimore Sun ... Earned county defensive player of the year honors by the Washington Post and offensive player of the year honors by the Baltimore Sun ... Named best player in the county by Anne Arundel coaches with the Rhodes Memorial Trophy and a consensus all-state pick at linebacker ... Recorded 117 total tackles with three forced fumbles, three fumble recoveries, including one returned 68 yards for a touchdown ... Rushed for 1,096 yards and 11 touchdowns ... Earned MIAA B First-Team All-Conference honors and Baltimore Sun and Washington Post all-county honors as both a junior and senior ... Named best player in the county, offensive player of the year and first-team allcounty honors by the Capital-Gazette ...

PERSONAL

Son of Robert and Lisa Trantin ... Father played football and was a member of the track team at Coe College ... Nephew of former NFL head coach Marty Schottenheimer and current Green Bay assistant coach Kurt Schottenheimer ... Cousin, Kurt Kittner, played quarterback at Illinois ... Enjoys working out ... Majoring in kinesiology ... Born on December 12, 1988 in Fort Campbell, Ky.





REDSHIRT FRESHMAN YEAR (2009)

Honored as the CAA Defensive Rookie of the Year and the ECAC Rookie of the Year ... Selected to the All-CAA Second Team as a cornerback and to the all-league third team as a punt returner ... Named an ECAC All-Star and earned first-team VaSID All-State honors . . . Ranked tied for second nationally with eight interceptions . . . The impressive total set a single-season freshman school record and ranked tied for third on W&M's single-season list ... Posted a pair of pick-sixes and totaled 160 interception return yards ... Ranked second in the conference with 8.2 yards per punt return . . . Became the first FCS player honored as the FWAA Bronko Nagurski National Defensive Player of the Week after intercepting three passes, one of which he returned 50 yards for a touchdown, in the win at Virginia ... Also added to the Bronko Nagurski Trophy Watch List and was selected as the Sports Network National Player of the Week, a College Sporting News National All-Star and the CAA Defensive Player of the Week following his performance at UVA ... Chosen as the CAA Special Teams Player of the Week the following week after returning three punts for 89 yards in the victory against Central Connecticut State ... Also made five stops and a TFL against the Blue Devils ... Intercepted two passes, one of which he returned 58 yard for a score, and notched a TFL in the NCAA opening round victory against Weber State ... Also registered interceptions in wins versus Northeastern and New Hampshire, as well as the NCAA quarterfinal victory at topranked Southern Illinois . . . Tallied a TFL in the triumph against Delaware . . .

FRESHMAN YEAR (2008)

Member of travel squad but did not see any game action . . .

HIGH SCHOOL

Two-year starter at defensive back and wide receiver at Warwick for Head Coach Stan Sexton ... Played safety and corner during scholastic career ... Also was team's return specialist . . . Had seven career interceptions, two of which were returned for scores ... Averaged 18.2 yards/attempt on punt returns as a senior and returned three for scores ... Tabbed as team's 'shut-down' corner ... First-Team All-Peninsula District as a defensive back

(2007) ... Earned honorable mention distinction as a junior . . . Also a standout track athlete at Warwick with a career best time of 6.6 in the 55m dash ... Excelled in triple jump and long jump as well ... Named to the All-America Team in track . . . Letterman in basketball . . .

PERSONAL

Son of Avis and William Webb . . . Majoring in kinesiology ... Member of Omega Psi Phi Fraternity Incorporated ... Born on May 3, 1990 in Newport News, Va.





SOPHOMORE YEAR (2009)

Saw action in 12 games as a reserve cornerback ... Finished the season with 25 total tackles (20 solo), an interception, a tackle for a loss and two pass breakups ... Recorded an interception and returned it 20 yards in the win against Towson ... Totaled a career-high five tackles at Richmond ... Posted a TFL in the victory at Northeastern ... Tallied a pair of pass breakups in the triumph versus Rhode Island ...

REDSHIRT FRESHMAN YEAR (2008)

Appeared in three games before receiving redshirt with season-ending elbow injury . . . Finished the season with three tackles, a tackle for a loss and a pass breakup ... Made a solo tackle in games against N.C. State, VMI and Norfolk State ...

FRESHMAN YEAR (2007)

Saw action in all 11 games as a reserve cornerback and special teams performer ... Contributed 13 total tackles ... Had a career-high three solo tackles vs. Towson ... Scored a touchdown after 28-yard fumble recovery return in first career game vs. Delaware ...


HIGH SCHOOL

Earned AP First-Team All-state and all-region honors under head coach Mark Fischer after leading Louisa to a 13-1 record, its first Region II Championship and first appearance in the AA state title game ... Named all-area cornerback by Free Lance-Star ... Tallied 38 total tackles with six interceptions and 11 pass break-ups ... Rushed for 549 yards and nine touchdowns and hauled in 12 catches for 254 yards and another score ... Totaled 68 points in 14 games ... Also earned all-district honors and was an all-region selection as a junior ... Four-year letterwinner and

three-time all-district and all-region selection in track ... Served as vice president of National Honor Society ... Member of athletic council, Interact, student council and FCA ...

PERSONAL

Son of Janice and Curtis Wells ... Enjoys playing basketball and spending time with friends ... Majoring in kinesiology with a minor in process management consulting ... Born on December 11, 1988 in Charlottesville, Va.





REDSHIRT FRESHMAN YEAR (2009)

Scout team defensive lineman . . .

FRESHMAN YEAR (2008)

Redshirted as scout team defensive lineman . . .

HIGH SCHOOL

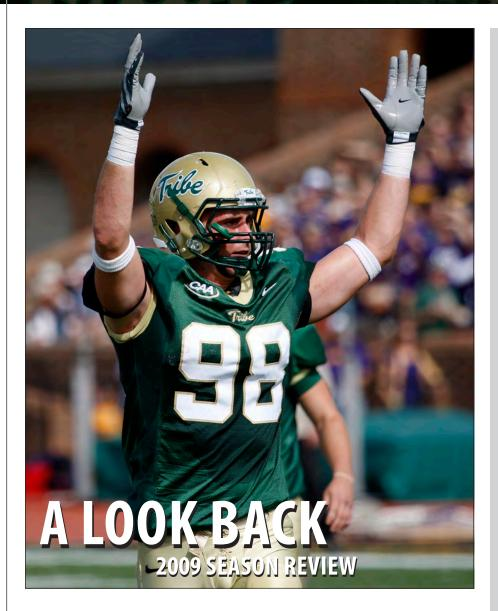
Prep: Two-year letterwinner as a defensive and offensive lineman at Stafford for head coach Chad Lewis . . . Served as a captain during senior season . . . Garnered Outstanding Lineman Award ... Earned Commonwealth District All-Academic Award ... Finished the '08 season with 59 tackles ... Played three years of varsity baseball as a first baseman and an outfielder ... Also competed in track and field ... Served as a Committee Chair with the National Honor Society ... Other extracurricular activities included the Fellowship of Christian Athletes, DECA and various church activities ... Enjoys fishing and boating ...

PERSONAL

Son of Richard and Amelia Zaremba ... Majoring in international relations ... Member of the Coast Guard Auxiliary, W&M Detachment ... Assisted with the Campus Initiative for UNICEF ... Member of the African American Male Coalition ... Born on March 20, 1990 in Fredericksburg, Va.







2009 Tribe Football Results

Overall: 11-3 CAA: 6-2 Home: 6-0 Away: 5-3 Final National Ranking: No. 3

Date	Opponent	Location	Result	Attendance
Sept. 5	at Virginia	Charlottesville, Va.	W, 26-14	54,587
Sept. 12	Central Connecticut St.	Williamsburg, Va.	W, 33-14	9,546
Sept. 19	at Norfolk State	Norfolk, Va.	W, 27-15	10,005
Sept. 26	Delaware	Williamsburg, Va.	W, 30-20	12,259
Oct. 3	at #2 Villanova	Villanova, Pa.	L, 28-17	8,217
Oct. 10	at Northeastern	Brookline, Mass.	W, 34-14	1,829
Oct. 24	James Madison	Williamsburg, Va.	W, 24-3	12,259
Oct. 31	at Rhode Island	Kingston, R.I.	W, 39-14	5,117
Nov. 7	Towson	Williamsburg, Va.	W, 31-0	8,037
Nov. 14	#7 New Hampshire	Williamsburg, Va.	W, 20-17	9,246
Nov. 21	at #4 Richmond	Richmond, Va.	L, 13-10	17,527
Nov. 28	#15 Weber State	Williamsburg, Va.	W, 38-0	6,497
Dec. 5	at #1 Southern Illinois	Carbondale, III.	W, 24-3	5,860
Dec. 11	at #2 Villanova	Villanova, Pa.	L, 14-13	4,171

2009 Season Honor Roll

College Sporting News All-America Team

Adrian Tracy, DE Sean Lissemore, DT

Sports Network All-America Team

Sean Lissemore, DT (First Team) Adrian Tracy, DE (Second Team)

Associated Press All-America Team

Adrian Tracy, DE (Second Team)

American Football Coaches Association All-America Team

Adrian Tracy, DE

Walter Camp All-America Team

Adrian Tracy, DE

All-Colonial Athletic Association

David Caldwell, S (First Team)
Jonathan Grimes, RB (First Team), KR (Third Team)
Sean Lissemore, DT (First Team)
David Miller, P (First Team)
Adrian Tracy, DE (First Team)
R.J. Archer, QB (Second Team)
D.J. McAulay, WR (Second Team)
C.J. Muse, OL (Second Team)
Brian Pate, PK (Second Team)
Jake Trantin, LB (Second Team)
Rob Varno, TE (Second Team)
B.W. Webb, CB (Second Team), PR (Third Team),
Defensive Rookie of the Year

AII-ECAC

Adrian Tracy, DE B.W. Webb, CB/PR - Rookie of the Year

VaSID All-State

R.J. Archer, QB (First Team)
David Caldwell, S (First Team)
Jonathan Grimes, RB (First Team)
Sean Lissemore, DT (First Team)
C.J. Muse, C (First Team)
Adrian Tracy, DE (First Team)
Rob Varno, TE (First Team)
B. W. Webb, CB (First Team)
D.J. McAulay, WR (Second Team)
Jake Trantin, LB (Second Team)

CAA Football Academic All-Conference Team

Sheldon Alexander, LB Chase Hill, WR Andy Topping, TE/LS

Bronko Nagurski National Defensive Player of the Week

B.W. Webb - Sept. 7

Sports Network National Defensive Player of the Week

B.W. Webb - Sept. 7

College Sporting News National All-Star

B.W. Webb - Sept. 7 Adrian Tracy - Nov. 16

2009 Season Honor Roll

CAA Offensive Player of the Week

R.J. Archer - Sept. 28

Jonathan Grimes - Oct. 26

CAA Defensive Player of the Week

B.W. Webb - Sept. 7 Jake Trantin - Nov. 9 Adrian Tracy - Nov. 16

CAA Special Teams Player of the Week

B.W. Webb - Sept. 14 David Miller - Nov. 2

Bronko Nagurski Trophy Watch List

B.W. Webb, CB

Buck Buchanan Award Watch List

Adrian Tracy, DE

College Sporting News Preseason All-American

David Caldwell, S Jonathan Grimes, RB David Miller, P Brian Pate, PK Adrian Tracy, DE

The Sports Network Preseason All-American

Brian Pate, PK Adrian Tracy, DE

Phil Steele Preseason All-American

Adrian Tracy, DE

Preseason All-CAA

Jonathan Grimes, RB David Miller, P Brian Pate, PK

Adrian Tracy, DE - Co-Defensive Player of the Year

Phil Steele Preseason All-CAA

Adrian Tracy, DE Sean Lissemore, DT Jonathan Grimes, RB David Miller, P Brian Pate, PK Rob Varno, TE C.J. Herbert, DE

Richmond Quarterback Club Division I Virginia Coach of the Year

Jimmye Laycock

VaSID Coach of the Year

Jimmye Laycock

FootballScoop.com Coordinator of the Year

Bob Shoop, Defensive Coordinator

FootballScoop.com Game Changing Coaching Staff

Tribe Defensive Coaching Staff - Sept. 7



Cornerback B.W. Webb was selected as the CAA Defensive Rookie of the Year and also earned all-conference honors as a punt returner in 2009.

2009 W&M Quarterback Club Players of the Week

Virginia

O: R.J. Archer, QB D: J. Trantin, LB ST: D. Miller, P

Central Connecticut St.

O: R.J. Archer, QB D: C.J. Herbert, DE ST: B.W. Webb, CB/PR

Norfolk State

O: R. Varno, TE D: S. Lissemore, DT ST: F. Johnson, DB

Delaware

O: R.J. Archer, QB D: W. Steinman, LB ST: D. Cook, LB

Villanova

O: J. Grimes, RB D: R. Pradhanang, DE ST: B. Pate, PK

Northeastern

O: C. Marriner, RB D: A. Tracy, DE ST: B. Jean-Pierre, DT

James Madison

O: J. Grimes, RB D: C.J. Herbert, DE ST: B. Pate, PK

Rhode Island

O: C. Marriner, RB D: E. Franks, LB ST: D. Miller, P

Towson

O: R. Varno D: E. Francks, LB ST: D. Miller, P

New Hampshire

O: J. Grimes, RB
D: S. Lissemore, DT
ST: Andy Topping, TE/SS

Richmond

O: R. Varno, TE D: S. Lissemore, DT ST: David Caldwell, SS

Weber State

O: J. Grimes, RB D: B.W. Webb, CB ST: E. Lee, DB

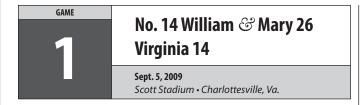
Southern Illinois

O: J. Grimes, RB D: M. Stover, DT ST: D. Cook, LB

Villanova

O: R.J. Archer, QB
D: M. Stover, DT
ST: K. O'Brien, DL/FB

O: Offense D: Defense ST: Special Teams



CHARLOTTESVILLE, Va. (9/5/09) -- Redshirt-freshman cornerback B.W. Webb intercepted three passes, including a 50-yard pick-six late in the fourth quarter, as the 14th-ranked William and Mary football team earned a 26-14 victory at Virginia in both teams' season opener.

The victory was the Tribe's first against an FBS opponent (formerly Division I-A) since defeating Temple, 45-38, in 1998.

W&M's defensive effort was outstanding all night long, as it caused seven turnovers and held the Cavaliers scoreless in the second half. Additionally, the Tribe limited Virginia to just 269 yards of total offense and 12 first downs, with just 79 yards and four first downs coming

Both teams found the end zone in the opening quarter as the Cavaliers scored on a 34-yard run by quarterback Vic Hall, while R.J. Archer found Rob Varno with a five-yard strike.

An 8-yard touchdown run by Jameel Sewell put UVA up 14-7 midway through the second quarter, but a pair of Brian Pate field goals (40/26 yds) drew the Tribe within one at halftime.

After redshirt freshman Dante Cooke recovered a muffed punt by Hall at Virginia's 9-yard line, Pate gave the Tribe its first lead of the contest, 16-14, when he booted in a 20-yard field goal from the right hash with 5:35 left in the third quarter.

The Tribe's defensive unit remained tough and came up with a huge stop on a fourth-andone at midfield with 9:48 left when Trantin and senior defensive end Sean Lissemore stopped guarterback Marc Verica for no gain.

Francks' second fumble recovery of the night, coming on UVA's 36-yard line with 5:46 showing, helped set up another score for the Green and Gold. A 23-yard run by Archer on the first play of the drive helped set a 24-yard field goal by Pate, his fourth of the night, with

W&M then sealed the triumph on Virginia's ensuing drive when Webb intercepted Sewell and raced 50 yards down the Tribe sideline for touchdown to give the College a 26-14 cushion and its first victory against Virginia since 1986.

			_						
Willia	ım and Mary	7	6	3	10		26		
Virgir	nia	7	7	0	0		14		
Scori	ng Summary								
Qtr	Team	Score							Time
1st	UVA	Hall 34 run (Ra	ndolp	h ki	ck)				12:15
1st	W&M	Varno 5 pass fr	om Ai	cher	(Pat	e kick	()		4:57
2nd	UVA	Sewell 8 run (R	ando	lph k	ick)		•		7:29
2nd	W&M	Pate 40 field go	oal						3:21
2nd	W&M	Pate 26 field go	oal						0:00
3rd	W&M	Pate 20 field go	oal						5:35
4th	W&M	Pate 24 field go	oal						3:50
4th	W&M	Webb 50 interd		n ret	urn (Pate	kick)		2:39

2 3 4 Final

	W&M	UVA
First Downs	15	12
Rushes - Yards	37-125	39-131
Att-Cmp-Int	44-23-1	33-18-3
Pass Yards	184	137
Total Offense	309	268
Total Plays	81	72
Fumbles - Lost	0-0	5-4
3rd Down Conv.	5-20	5-17
Penalties - Yards	12-100	8-75
Sacks by - Yards	1-7	1-4
Time of Possession	35:36	24:24

Rushing - W&M: Grimes 19-46, Archer 9-46, Riggins 4-22, Marriner 5-11. UVA: Hall 8-54 (TD), Sewell 13-40 (TD), Simpson 5-32, Wallace 2-7, Mack 3-7, Team 1-0, Verica 7-<9>.

Passing - W&M: Phillips 44-23-1, 184 (TD). UVA: Sewell 17-9-3, Verica 11-7-0, Hall 5-2-0.

Receiving - W&M: McAulay 5-51, Grimes 4-8, Marriner 4-5, Moody 3-70, Varno 3-28 (TD), Hill 2-15, Dohse 2-7. UVA: Simpson 6-28, Burd 5-46, Green 3-28, Mack 1-15, Horne 1-13, Brown 1-4, Snyder 1-3. Defense - W&M: Trantin 11 (7 solo, sack, 2 TFL, FF, FR), Tracy 9 (7 solo), Caldwell 6 (4 solo), Francks 5 (2 TFL, 2 FR, PBU), Webb (3 INT, TD).

Attendance: 54,587; Time: 3:10; Weather: 82, Partly Cloudy

GAME	Central Connecticut State 14 No. 7 William ℰ Mary 33
	Sept. 12, 2009 Zable Stadium • Williamsburg, Va.

WILLIAMSBURG, Va. (9/12/09) -- For the second consecutive week the William and Mary defensive unit held its opponent scoreless in the second half, as the No. 7 Tribe improved to 2-0 with a 33-14 victory against Central Connecticut State in its home opener at Zable Stadium on Sept. 12.

Sophomore running back Jonathan Grimes made history in the triumph, as he became the fastest player in school history to total 1,000 career rushing yards — doing so in just 13 games. Among the College's top 10 career rushers, Derek Fitzgerald and Jon Smith were the quickest to accomplish the feat (15 games) prior to Grimes.

As a team, the Tribe out-gained CCSU, 372-237, and dominated the ground game, 243-78. Senior quarterback R.J. Archer posted a good all-around effort, as he threw a pair of touchdowns and scored another on the ground. Grimes finished as the game's leading rusher with 80 yards on 19 carries, while senor wideout D.J. McAulay led all receivers with three catches for 70 yards and a touchdown.

The Tribe wasted little time getting on the scoreboard, as it logged a 13-play, 86-yard drive on the game's opening series that culminated with a 1-yard touchdown run by Archer with 7:56 showing. A forced fumble by senior defensive end C.J. Herbert resulted in a safety, $while \, a\, 37 - yard \, touchdown \, run \, by \, junior \, running \, back \, Courtland \, Marriner \, increased \, the \, lead \, courtland \, Cour$ to 16-0.

Although CCSU's James Mallory scored a pair of rushing touchdowns in the second guarter, Archer connected with Hobson (17 yds) and McAulay (21 yds) on touchdown strikes to give the Tribe a 30-14 advantage at the half.

W&M scored touchdowns on four of its five possessions in the opening half and outgained the Blue Devils, 281-110.

The lone score in the second half by either team was a 42-yard field goal by senior placekicker Brian Pate.

Final

0:36

11:15

	,		
Scori	ng Summary		
Qtr	Team	Score	Time
1st	W&M	Archer 1 run (Pate kick)	7:56
1st	W&M	B.W. Webb safety	3:35
1st	W&M	Marriner 37 run (Pate kick)	1:45
2nd	CCSU	Mallory 5 run (Izzo kick)	12:35
2nd	W&M	Hobson 17 pass from Archer (Pate kick)	11:58
2nd	CCSU	Mallory 8 run (Izzo kick)	3:50

McAulay 21 pass from Archer (Patek kick)

0

	CCSU	W&M
First Downs	14	19
Rushes - Yards	40-78	42-243
Att-Cmp-Int	23-14-0	16-9-1
Pass Yards	159	129
Total Offense	237	372
Total Plays	63	58
Fumbles - Lost	3-1	2-0
3rd Down Conv.	7-15	4-11
Penalties - Yards	6-70	6-54
Sacks by - Yards	0-0	2-4
Time of Possession	31:48	28:12

Pate 42 field goal

Central Connecticut St.

William and Mary

W&M

W&M

2nd

3rd

Rushing - W&M: Grimes 19-80, Archer 11-63 (TD), Marriner 4-48 (TD), Jones 3-33, Ri9ggins 4-17, Hobson 1-6. *CCSU*: Mallory 20-56 (2TD), Norris 3-12, Fowler 5-12, Richardson 4-11, Woolfolk 1-8, Wanket 7-<21>. Passing - W&M: Archer 16-9-1, 129 (2 TD). CCSU: Wanket 17-10-0, 125, Norris 6-4-0, 34.

Receiving - **W&M**: McAulay 3-70 (TD), Hobson 3-36 (TD), Varno 1-19, Grimes 1-9, Marriner 1-<5>. CCSU: Fisher 5-53, Martin 3-61, Paul 2-15, Colagiovanni 2-13, Fowler 1-10, Norris 1-7.

Defense - W&M: Trantin 10 (1.5 TFL), Francks 9 (sack), Tracy 8 (FF, PBU, QBH), Lissemore 6 (0.5 TFL), Pradhanang 5 (0.5 sack), Livingston 5 (PBU).

Attendance: 9,546; Time: 2:42; Weather: 78, Partly Cloudy

Tribe Football

National Semifinalists • 2004 & 2009

3

No. 5 William & Mary 27 Norfolk State 15

Sept. 19, 2009
William "Dick" Price Stadium • Norfolk, Va.

NORFOLK, Va. (9/19/09) -- The fifth-ranked Tribe remained unbeaten as it improved to 3-0 with a 27-15 victory at Norfolk State on Sept. 19. With the victory, W&M continued its best start since posting an identical mark to begin the 1998 season.

Senior quarterback R.J. Archer threw three touchdown passes — all of which came in the first half — and completed 15-of-20 passes for 153 yards. Senior wide receiver D.J. McAulay totaled a game-high six catches for 74 yards with a pair of touchdowns, while sophomore running back Jonathan Grimes totaled a game-high 73 yards rushing to go with two catches for 28 yards and a touchdown.

The Tribe's defensive unit was dominant for much of the contest, as it held the Spartans scoreless until late in the fourth quarter. Additionally, the College limited NSU to 216 yards of total offense and allowed just 39 rushing yards. W&M also controlled the time of possession, 37:15-22:45.

After forcing Norfolk State to a three-and-out on the contest's opening series, the Tribe got on the scoreboard first when Archer found Grimes on a short pass on the left side that went for a 10-yard touchdown strike.

An interception by sophomore linebacker Jake Trantin on the first play of NSU's next possession gave the Tribe excellent starting field position at the Spartans' 32-yard line, and Archer connected with McAulay on a 13-yard touchdown strike three plays later to push the advantage to 14-0 midway through the opening quarter.

McAulay recorded his second touchdown catch of the evening when he made a diving grab in the front right side of the end zone on a 30-yard pass from Archer with 3:18 remaining in the opening half to give the Tribe a 21-0 lead.

A pair of second half field goals by Pate pushed W&M's lead to 27-0.

NSU avoided the shutout by putting 15 points on the scoreboard in the final 6:37, as quarterback Dennis Brown threw a pair of touchdown passes, and a bad snap by the Tribe on a punt attempt resulted in a safety.

	1	2	3	4	Final
William and Mary	14	7	3	3	27
Norfolk State	0	0	0	15	15

Scoring	Summary
---------	---------

Qtr	Team	Score	Time
1st	W&M	Grimes 10 pass from Archer (Pate kick)	9:23
1st	W&M	McAulay 13 pass from Archer (Pate kick)	8:15
2nd	W&M	McAulay 30 pass from Archer (Pate kick)	3:18
3rd	W&M	Pate 24 field goal	9:07
4th	W&M	Pate 32 field goal	13:26
4th	NSU	Hayden 32 pass from Brown (Castellat kick)	6:37
4th	NSU	Team safety	4:28
4th	NSU	Bell 16 pass from Brown (Castellat kick)	1:07

	W&M	NSU
First Downs	20	12
Rushes - Yards	45-159	20-39
Att-Cmp-Int	20-15-0	27-11-1
Pass Yards	153	177
Total Offense	312	216
Total Plays	66	47
Fumbles - Lost	4-2	0-0
3rd Down Conv.	6-11	3-10
Penalties - Yards	3-36	7-54
Sacks by - Yards	2-12	1-8
Time of Possession	37-15	22.45

Rushing - *W&M*: Grimes 14-73, Riggins 12-68, Marriner 7-35, Miller 1-12, Jones 3-6, Archer 5-0, Team 4-<35>. *NSU*: Branche 7-31, Brown 11-5, Cotton 1-4, Estep 1-<1>.

Passing - W&M: Archer 20-15-0 (3TD). **NSU**: Brown 27-11-1 (2TD).

Receiving - W&M: McAulay 6-74 (2TD), Varno 5-36, Grimes 2-28 (TD), Conyers 1-8, Marriner 1-7. **NSU**: Hayden 4-84 (TD), Bell 4-66 (TD), Childress 1-15, McCowan 1-7, Cotton 1-5.

Defense - W&M: Caldwell 4 (TFL), Herbert 4 (TFL), Lissemore 4 (Sack, Blk), Francks 3 (TFL), Trantin 3 (INT), Stover (Sack).

Attendance: 10,005; Time: 2:25; Weather: 73, Mostly Cloudy

GAME

Delaware 20 No. 5 William & Mary 30

Sept. 26, 2009 *Zable Stadium • Williamsbura. Va.*

WILLIAMSBURG, Va. (9/26/09) -- The fifth-ranked Tribe improved to 4-0 with a 30-20 victory against Delaware in its conference opener before a sold-out crowd of 12,259 at Zable Stadium on Sept. 26. The Tribe's 4-0 start is the program's best record to begin a season since it posted the same mark in 1994.

Senior quarterback R.J. Archer completed 23-of-37 passes for a career-high 313 yards with two touchdowns, while junior wide receiver hauled in six-catches for a career-high 148 yards with two touchdowns. Sophomore running back Jonathan Grimes also came up big with 98 yards rushing and a pair of scores.

W&M completely shut down the Blue Hens' rushing attack and allowed -2 yards rushing on 18 carries. Additionally, Delaware had -22 yards rushing until its final offensive drive yielded 20 yards on the ground. The rushing total was the second-fewest by the Blue Hens in school history.

The College jumped out to a 7-0 lead midway through the opening quarter when Archer connected with Hill on a 91-yard touchdown strike deep down the middle of the field. The electrifying play was the longest touchdown pass in the 115-year history of the program.

W&M increased its lead to 14-0 on its next possession when Archer found Hill on another scoring strike. Hill hauled in a short pass across the middle of the field and broke a tackle before racing into the right side of the end zone with less than a minute remaining in the first quarter.

W&M pushed the lead to 17-0 on a 29-yard field goal by Brian Pate with 1:45 left in the second quarter, while Delaware answered with a 30-yard touchdown pass from Pat Devlin to Phillip Taxton with just 17 seconds remaining in the half.

The Tribe opened the second half with a 12-play, 70-yard touchdown drive that culminated with a hard-fought 9-yard scamper by Grimes to extend the margin to 23-7.

In what was a defensive battle for much of the second half neither team scored again until the final 2:37 when UD added a pair of touchdown pass by Devlin and Grimes found paydirt with a 4-yard scoring run.

	1	2	3	4	Final
Delaware	0	7	0	13	20
William and Mary	14	3	6	7	30

Scoring Summary

Qtr	Team	Score	Time
1st	W&M	Hill 91 pass from Archer (Pate kick)	7:19
1st	W&M	Hill 20 pass from Archer (Pate kick)	0:52
2nd	W&M	Pate 29 field goal	1:45
2nd	UD	Thaxton 30 pass from Devlin	0:17
3rd	W&M	Grimes 9 run (Pate Kick)	10:03
4th	UD	Jones 25 pass from Devlin (2pt pass failed)	1:47
4th	W&M	Grimes 4 run (Pate kick)	1:47
4th	UD	White 2 pass from Devlin (Jon kick)	

	UD	W&M
First Downs	18	22
Rushes - Yards	18-<-2>	42-145
Att-Cmp-Int	49-33-0	37-23-0
Pass Yards	302	313
Total Offense	300	458
Total Plays	67	79
Fumbles - Lost	1-1	2-0
3rd Down Conv.	5-15	8-17
Penalties - Yards	4-42	5-43
Sacks by - Yards	0-0	5-28
Time of Possession	24:08	35:52

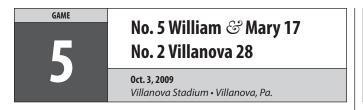
Rushing - W&M: Grimes 24-98 (2TD), Marriner 7-27, Riggins 6-17, Archer 3-3. **UD**: Hayes 5-8, Devlin 11-<-2>, Thaxton 1-<-3>, Butler1-<-5>.

Passing - W&M: Archer 37-23-0 (2TD). UD: Devlin 49-33-0 (3TD).

Receiving - W&M: Hill 6-148 (2TD), Varno 5-40, Dohse 4-54, McAulay 4-33, Grimes 2-12, Marriner 1-17, Riggins 1-9. *UD*: Jones 10-113 (TD), Crosby 8-63, Mackey 7-33, Thaxton 2-33 (TD), Hayes 2-25, Schenauer 2-23, Javier 1-10, White 1-2 (TD).

Defense - W&M: Tracy 6 (4 solo, 2 Sacks, 3.5 TFL, PBU), Lissemore 6 (0.5 Sack, 2.5 TFL), Steinman 6 (0.5 Sack, 1.5 TFL), Francks 6 (5 solo, 2 PBU), Caldwell 4 (FF, FR), Pradhanang 3 (Sack, 1.5 TFL).

Attendance: 12,259; Time: 2:52; Weather: 70, Mostly Cloudy



VILLANOVA, Pa. (10/3/09) -- The fifth-ranked William and Mary football team had its fourgame season-opening winning streak snapped with a 28-17 loss at No. 2 Villanova on Oct. 3.

The College dominated total yards, 472-283, and controlled the time of possession by more than five minutes. However, W&M committed a pair of turnovers and only scored one touchdown in its five trips into the red zone. The total yardage was especially lopsided in the second half when the Tribe outgained the Wildcats, 252-81.

Senior quarterback R.J. Archer completed 35-of-55 passes for a career-high 354 yards with one touchdown. The 35 completions equaled a school record while the 55 attempts established a new program mark. Additionally, the 354 yards ranks as the 15th-best performance in school history.

Villanova struck first on the contest's first play from scrimmage when quarterback Chris Whitney delivered a 57-yard touchdown strike to wideout Brandyn Harvey deep down the middle of the field on a flea flicker.

VU added another touchdown early in the second quarter on a 5-yard run by Matt Szczur, while W&M put its first points on the board midway through the quarter on a 44-yard field goal by Brian Pate.

A 3-yard touchdown run by Angelo Babbaro with 1:53 showing in the second quarter pushed the margin to 21-3, but the College answered with another field goal when Pate's try from 28 yards was good as time expired.

Although W&M opened the second half with a 15-play drive that lasted 7:32 and ended with a 29-yard field goal by Pate, Villanova took its biggest lead of the contest, 28-9, when Szczur rushed for his second touchdown of the day late in the third quarter.

A leaping 3-yard touchdown catch by junior wideout Chase Hill with 4:18 remaining proved to be the Tribe's final score of the contest, as Villanova recovered the ensuing kick and was able to hold on to preserve the victory.

Willia Villan	m and Mary ova		1 0 7	2 6 14	3 3 7	4 8 0	Final 17 28	
Scori	ng Summary							
Qtr	Team	Score						Time
1st	VU	Harvey 57	7 pas	s from	Whit	ney	(Yako kick)	14:41
2nd	VU	Szczur 5 r	٠. un (۱	/ako ki	ck)	,		14:54
2nd	W&M	Pate 44 fi	eld g	oal				6:08
2nd	VU	Babbaro 3	3 run	(Yako	kick)			1:53
2nd	W&M	Pate 28 fi	eld g	oal				0:00
3rd	W&M	Pate 29 fi	eld g	oal				7:28
3rd	VU	Szczur 4 r	un (۱	/ako ki	ck)			2:38
4th	W&M	Hill 3 pass	s fror	n Arch	er (Va	arno	pass from Ar	ther) 4:18

	W&M	VU
First Downs	27	15
Rushes - Yards	31-118	35-114
Att-Cmp-Int	55-35-1	17-13-0
Pass Yards	354	169
Total Offense	472	283
Total Plays	86	52
Fumbles - Lost	1-1	1-0
3rd Down Conv.	10-19	3-10
Penalties - Yards	8-75	2-15
Sacks by - Yards	5-26	4-19
Time of Possession	32:36	27:24


Rushing - *W&M*: Grimes 17-95, Riggins 4-20, Marriner 3-11, Archer 7-<8>. *VU*: Ball 13-50, Whitney 10-31, Szczur 6-30 (2TD), Babbaro 3-7 (TD), Doss 1-1, Young 2-<5>.

Passing - W&M: Archer 55-35-1, 354 (TD). **W**: Whitney 13-10-0, 146 (TD), Young 4-3-0, 23.

Receiving - W&M: Hill 8-87 (TD), McAulay 7-100, Grimes 7-51, Marriner 6-37, Varnó 4-36, Dohse 1-32, Gottlieb 1-6, Ribble 1-5. VV: Szczur 3-26, Harvey 2-65 (TD), Reynolds 2-23, Babbaro 2-0, White 1-31, Canci 1-10. Farmer 1-9. Wells 1-5.

Defense - W&M: Lissemore 8 (7 solo, 2 sacks), Caldwell 5 (5 solo), Steinman 5 (1.5 TFL), Tracy 4 (sack, 1.5 TFL), Pradhanang 3 (2 sacks), Francks 3 (TFL).

Attendance: 8,217; Time: 2:54; Weather: 74, Partly Cloudy



BROOKLINE, Mass. (10/10/09) -- The eighth-ranked William and Mary football team forced three second half turnovers and scored four unanswered touchdowns to earn a 34-14 victory at Northeastern on Oct. 10.

Sophomore running back Jonathan Grimes scored a pair of touchdowns and rushed for a game-high 91 yards on 14 car-ries (6.5 yards per carry). Highlighting his performance was a season-long 55-yard touchdown run in the third quarter that gave the Tribe its first lead of the contest.

As a team, the College outgained Northeastern (0-6, 0-3), 396-277, and limited the Huskies to just 39 yards rushing (1.2 yards per carry). The defensive unit was especially impressive in the second half when it allowed just 125 total yards and 15 yards rushing (0.9 yards per carry).

Senior kicker Brian Pate made a pair of field goals (39 and 41 yards) in the opening quarter, while NU got on the scoreboard with a 76-yard touchdown pass from Matt Carroll to Tony Lott.

Despite trailing at the half, 7-6, W&M outgained the Huskies 184-152 and allowed just 24 yards rushing (on 16 carries).

W&M took its first lead of the contest, 13-7, when Grimes broke a 55-yard touchdown run with 6:28 remaining in the third quarter.

Grimes found the end zone again less than four minutes later when he capped off a sixplay, 37-yard drive with a 4-yard touchdown run to push W&M's advantage to 20-7.

W&M registered its third unanswered touchdown of the half when Marriner scored on a 4-yard scamper with 9:45 re-maining. The scoring drive covered just 8 yards, as an interception by Lissemore gave the Tribe starting field position inside Northeastern's 10.

The College pushed across its final score when Archer rolled out to his right and raced 8 yards into the end zone with 2:57 remaining to extend the lead to 34-7.

Northeastern recorded a late touchdown when Carroll connected on a 25-yard strike to wideout Jordan Batts in the back left side of the end zone with 1:51 remaining.

Final

North	heastern	7 0 0 7 14	
Scor	ing Summa	ry	
Qtr	Team	Score	Time
1st	W&M	Pate 39 kick	7:53
1st	NU	Lott 76 pass from Carroll (Johnson kick)	6:38
1st	W&M	Pate 41 field goal	2:01
3rd	W&M	Grimes 55 run (Pate kick)	6:28
3rd	W&M	Grimes 4 run (Pate kick)	2:40
4th	W&M	Marriner 4 run (Pate kick)	9:45
4th	W&M	Archer 8 run (Pate kick)	2:57
4th	NU	Batts 25 pass from Carroll	1:51
		W/Q.M MII	

0 14 14

	W&M	NU
First Downs	19	14
Rushes - Yards	38-194	39-33
Att-Cmp-Int	32-23-0	28-16-2
Pass Yards	202	238
Total Offense	396	277
Total Plays	70	61
Fumbles - Lost	2-1	1-1
3rd Down Conv.	4-15	3-14
Penalties - Yards	6-60	2-14
Sacks by - Yards	4-36	1-6
Time of Possession	33:45	26:15

William and Marv

Rushing - W&M: Grimes 14-91 (2 TD), Marriner 10-42 (TD), Riggins 5-38, Archer 7-20 (TD), Jones 2-3. **NU:** Griffin 14-41, Harris 3-18, Conway 2-11, Kenney 1-9, Batts 2-3.

Passing - W&M: Archer 22-31-0, 188. **NU**: Carroll 16-28-2, 238 (2TD).

Receiving - *W&M*: McAulay 7-86, Grimes 5-10, Hill 4-55, Marriner 3-16, Varno 2-21, Dill 2-18, Marcey 0-<4>. *NU*: Batts 6-57 (TD), Griffin 5-75, Conway 2-19, Harris 2-11, Lott 1-76 (TD).

Defense - **W&M**: Francks 11 (6 solo), Trantin 10, Tracy 6 (4 solo, 2.5 sacks, 3.5 TFL), Steinman 5 (sack, 2 TFL, FR), Lissemore 4 (INT), Jean-Pierre 3 (TFL), Robertson 3 (0.5 sack), Webb 2 (INT).

Attendance: 1,829; Time: 2:33; Weather: 64, Cloudy

No. 5 William & Mary 24 **James Madison 3** Oct. 24, 2009 Zable Stadium • Williamsbura, Va.

WILLIAMSBURG, Va. (10/24/09) -- Sophomore running back Jonathan Grimes rushed for a career-high 158 yards and scored a touchdown to help the fifth-ranked William and Mary football team earn a 24-3 victory against James Madison in front of a sold-out crowd at Zable Stadium on Homecoming.

With the victory, W&M improved to 6-1 overall and equals the program's best record through seven games since 1998. The triumph also secures the program of its 20th winning season in head coach Jimmye Laycock's 30 years on campus.

While the Tribe piled up 258 yards on the ground, senior guarterback R.J. Archer also came up big with a pair of touchdown passes and completed 15-of-22 passes.

W&M's defensive unit continued its stellar play and limited the Dukes (2-5, 0-4) to just 216 total yards while registering 11 tackles for a loss. The College was especially tough against JMU's passing attack and allowed just 66 yards through the air. Additionally, JMU's three points were the fewest allowed by the Tribe this season.

After forcing JMU to three-and-outs on two of its first three possessions, W&M got on the scoreboard first when Archer rolled out to the right side and found Varno open on a 9-yard touchdown strike with 3:26 left in the opening quarter. Varno's score capped off a 3-play, 69-yard drive that lasted just 1:15 and was highlighted by a 61-yard run down the Tribe sideline by Grimes.

The Dukes answered the Green and Gold's touchdown with a 9-play, 40-yard drive that culminated with a career-long 44-vard field goal by Dixon Wright early in the second guarter.

While neither team was able to generate much offense for much of the remainder of the half, the Tribe increased its lead to 10-3 when senior place-kicker Brian Pate made a 34-yard field goal as time expired to push the lead to 10-3 at halftime.

The Tribe extended its lead to 17-3 late in the third guarter when Archer found Gottlieb wide open in the left side of the end zone from 18 yards out to give the Delray Beach, Fla., native his first career touchdown reception.

After sophomore defensive end Marcus Hyde recovered a fumble caused by senior end C.J. Herbert at the W&M 41-yard line, the Tribe marched 59 yards in eight plays and pushed across the final score when Grimes scampered into the end zone from 9 yards out with 5:45 remaining.

			1	2	3	4	Final
Jame	s Madison		0	3	0	0	3
Willia	ım and Mary		7	3	7	7	24
Scori	ng Summary						
Qtr	Team	Score					
1ct	M,S,M	Varno C	nacc fr	om Ar	char	(Pati	kick)

Qtr	Team	Score	Time
1st	W&M	Varno 9 pass from Archer (Pate kick)	3:26
2nd	JMU	Wright 44 field goal	13:48
2nd	W&M	Pate 34 field goal	0:00
3rd	W&M	Gottlieb 18 pass from Archer (Pate kick)	3:41
4th	W&M	Grimes 9 run (Pate kick)	5:45

	JMU	W&M
First Downs	15	22
Rushes - Yards	50-150	45-258
Att-Cmp-Int	17-7-0	22-15-1
Pass Yards	66	127
Total Offense	216	385
Total Plays	67	67
Fumbles - Lost	2-2	1-1
3rd Down Conv.	6-16	8-14
Penalties - Yards	3-30	2-20
Sacks by - Yards	2-13	3-8
Time of Possession	30:07	29:53

Rushing - *W&M*: Grimes 20-158 (TD), Marriner 15-62, Archer 5-24, Jones 3-16, Team 2-<2>. *JMU*: Thorpe 15-76, Sullivan 19-67, Yancey 14-26, Reynolds 1-3, Team 1-<22>.

Passing - *W&M*: Archer 15-22-1, 127 (2 TD). *JMÚ*: Toman 7-17-0, 66.

Receiving - W&M: Varno 5-46 (TD), Grimes 3-12, Gottlieb 2-41 (TD), McAulay 2-9, Conyers 1-13, Ribble 1-8, Marriner 1-<2>. JMU: Yancey 2-27, Caussin 2-5, Noble 1-18, Turner 1-9, McCarter 1-7.

Defense - W&M: Francks 11 (FR, PBU), Tracy 8 (1.5 sacks, 2.5 TFL), Caldwell 8, Lissemore 8 (0.5 sacks, 2 TFL), Trantin 7 (PBU), Herbert 6 (1.5 TFL, FF), Hyde (sack, FR).

Attendance: 12,259; Time: 2:39; Weather: 75, Partly Cloudy

GAME	No. 5 William & Mary 39 Rhode Island 14
U	0ct.31,2009 Meade Stadium • Kingston, R.I.

KINGSTON, R.I. (10/31/09) -- The fifth-ranked William and Mary football team established a school record by allowing -46 rushing yards and junior running back Courtland Marriner rushed for three touchdowns as the Tribe earned a 39-14 victory at Rhode Island on a windy Saturday afternoon in Kingston.

With the victory, W&M improved to 7-1 and owns its best record through eight games since 1986.

Defensively, the Tribe recorded season highs with six sacks and 14 tackles for a loss. Senior All-American defensive end Adrian Tracy tallied 3.5 tackles for a loss and a sack, while sophomore defensive end Marcus Hyde had 3.0 TFL, two sacks and a forced fumble.

After taking over at the Tribe's 26-yard line following a bad snap on a W&M punt attempt, Rhode Island recorded the contest's initial points when guarterback Chris Paul-Etienne connected on a 5-yard touchdown pass to wide receiver Shawn Leonard with 7:38 showing in

The College evened the contest later in the quarter when Marriner capped off a four-play, 36-yard drive with a 9-yard cutback touchdown run up the middle.

The Tribe took its first lead on an 18-yard touchdown run by junior running back Terrence Riggins up the middle with 5:44 remaining in the second guarter.

Archer engineered another scoring drive on the Tribe's next possession, as he connected with Varno on 4-yard touch-down strike with just 14 seconds remaining in the half to put W&M ahead, 21-7.

Marriner added a pair of second half touchodown runs, and kicker Brian Pate converted a 19-vard field goal as the Tribe extended the lead to 37-7 early in the fourth guarter.

Defensive end Kyle O'Brien registered a safety with 3:29 remaining, while URI's Leonard hauled in a 29-yard touchdown pass in the final minutes for the final score of the contest.

	1	2	3	4	Final
William and Mary	7	14	9	9	39
Rhode Island	7	0	0	7	14

Scoring Summary Time 0tr Team Score URI Leonard 5 pass from Paul-Etienne (Feinstein kick) 7:38 1st W&M Marriner 9 run (Pate kick) 1:51 1st Riggins 18 run (Pate kick) 5:44 W&M 2nd 0:14 W&M Varno 5 pass from Archer (Pate kick) 2nd 11:06 Marriner 16 run (Pate kick) W&M 3rd Pate 19 field goal 3rd W&M 3:05 Marriner 39 run (Pate kick) 4th W&M 12:32 4th W&M O'Brien safety 3:29 Leonard 29 pass from Paul-Etienne (Feinstein kick) 4th

	W&M	URI
First Downs	21	11
Rushes - Yards	44-199	28-<46>
Att-Cmp-Int	25-18-0	34-19-0
Pass Yards	175	195
Total Offense	374	149
Total Plays	69	62
Fumbles - Lost	1-1	2-0
3rd Down Conv.	4-14	3-16
Penalties - Yards	8-60	4-23
Sacks by - Yards	6-38	1-4
Time of Possession	32:19	27:41

Rushing - W&M: Marriner 9-93 (3 TD), Grimes 18-54, Riggins 7-34 (TD), Archer 6-24, Jones 3-6, Miller 1-<12>. URI: lsijola 10-11, Lawrence 2-1, Ferrer 2-<2>, Paul-Etienne 14-<56>.

Passing - W&M: Archer 18-23-0, 175 (TD), Schmand 0-2-0. URI: Paul-Etienne 19-34-0, 195 (2 TD). **Receiving - W&M**: Dohse 6-76, Varno 4-27 (TD), Hill 3-44, Grimes 2-19, Marriner 2-<2>, Conyers 1-11. **URI**: Bynum 6-53, Leonard 5-49 (2 TD), Bellini 4-42, Wilson 2-15, Lang 1-26, Isijola 1-10.

Defense - W&M: Francks 6 (5 solo), Tracy 6 (4 solo, sack, 3.5 TFL), Stover 6 (4 solo, sack, 3.0 TFL), Hyde 3 (2 sacks, 3 TFL, FF), O'Brien 2 (sack, safety), Herbert 1 (sack).

Attendance: 5,117; Time: 2:43; Weather: 68, Cloudy and windy

GAME Towson 0 No. 5 William & Mary 31 Nov. 7, 2009 Zable Stadium • Williamsburg, Va.

WILLIAMSBURG, Va. (11/7/09) -- The fifth-ranked William and Mary football team extended its winning streak to four games with a 31-0 victory against Towson at Zable Stadium on Saturday afternoon. The victory marked the Tribe's first shutout since blanking Liberty, 56-0, in 2005.

With the win, W&M improves to 8-1 and equals the program's best mark through nine games since 1986.

W&M nearly doubled Towson's total yardage, outgaining the Tigers 396-201. Entering the game as the nation's top-ranked defense against the run, the Tribe posted another impressive showing by allowing just 72 yards on the ground.

Senior quarterback R.J. Archer threw for 206 yards accounted for two touchdowns – one through the air and one on the ground – while sophomore running back Jonathan Grimes rushed for a game-high 91 rushing yards and a touchdown.

After holding TU to a three-and-out on its opening possession of the contest, the Tribe got on the scoreboard first when senior place-kicker Brian Pate kicked a 39-yard field goal.

The Tribe increased its lead to 10-0 when Archer scored on an 8-yard guarterback keeper that capped off a 18-play, 68-yard drive with 10:29 remaining in the second quarter.

A 2-yard touchdown run by Grimes with 3:13 left in the opening half pushed the margin to 17-0. Grimes' score punctu-ated W&M's longest scoring drive of the season, which covered 92 yards in eight plays.

The College added another score when Robertson hauled in a 25-yard touchdown, the first of his career, with 4:16 re-maining in the third quarter.

Towson's lone trip into the Red Zone came midway through the fourth guarter and was stopped when Wells intercepted Tommy Chroniger at the W&M 2-yard line.

Sophomore guarterback Terrance Schmand engineered the Tribe's final scoring drive, which covered 83 yards on 11 plays and ended with a 2-yard scamper by Marriner on a fourth-andgoal. It was the College's third touchdown drive of the afternoon that covered more than 80 yards.

Tows Willia	on am and Mary	1 0 3	2 0 14	3 0 7	4 0 7	Final 0 31	
Scori	ing Summary						
Qtr	Team	Score					Time
1st	W&M	Pate 39 field	goal				9:02
2nd	W&M	Archer 8 run (Pate ki	ck)			10:29
2nd	W&M	Grimes 2 run	(Pate k	ick)			3:13
3rd	W&M	Robertson 25	pass fr	om A	rche	r (Pate kick)	4:16
4th	W&M	Marriner 2 ru	n (Pate	kick)			1:01
		т				W.S.M	

TU	W&M
11	22
72-29	147-42
29-15-2	30-17-0
129	249
201	396
58	72
1-1	0-0
4-14	4-14
3-30	5-40
5-35	2-8
27:38	32:22
	72-29 29-15-2 129 201 58 1-1 4-14 3-30 5-35

Rushing - *W&M*: Grimes 21-91 (TD), Marriner 9-65 (TD), Riggins 3-5, Archer 9-<14>. *TU*: Dameron 11-49, Booker 7-9, Newsom 1-7, Moore 1-5, Blake 1-3, Chroniger 8-<1>

Passing - W&M: Archer 14-26-0, 206 (TD), Schmand 3-4-0, 43. TU: Jayne 9-16-0, 86, Chroniger 6-12-2, 43. Peterson 0-1-0.

Receiving - W&M: Varno 4-70, Hill 4-48, Grimes 3-11, Dohse 2-52, Robertson 2-48 (TD), Conyers 1-12, Marriner 1-8. TU: Moore 4-54, Dameron 3-2, Stefanik 2-11, Booker 1-17, Banks 1-15, Ryan 1-10, Godlasky 1-9, Blake 1-7, Newsom 1-4.

Defense - W&M: Trantin 8 (5 solo, TFL, INT), Francks 7 (4 solo, TFL), Steinman 5 (0.5 TFL), Stover 5 (0.5 TFL, PBU), Jean-Pierre (Sack), Wells (INT).

Attendance: 8,037; Time: 2:37; Weather: 62, Partly Sunny, Breeze

No. 7/8 New Hampshire 17 No. 4/5 William & Mary 20

Nov. 14, 2009 Zable Stadium • Williamsbura, Va.

WILLIAMSBURG, Va. (11/14/09) -- Senior placekicker Brian Pate kicked a go-ahead 37yard field goal from the left hash with 2:54 remaining to help lift No. 4/5 William and Mary to a 20-17 victory against No. 7/8 New Hampshire on Senior Day at Zable Stadium. With the victory, W&M improves to 9-1 and now owns the program's best record through 10 games since the 1947 season.

The College's defensive unit posted another outstanding performance and limited the Wildcats to just 226 yards of total offense, 147 fewer than its average entering the contest.

Sophomore running back Jonathan Grimes totaled a game-high 136 yards rushing.

After forcing a three-and-out on UNH's opening possession, W&M got on the scoreboard first when Pate made a 32-yard field goal from the right hash midway through the opening

New Hampshire answered with a touchdown on its next drive when guarterback R.J. Toman connected with tight end Scott Sicko on a 13-yard strike, while Tom Manning made a 42-yard field goal late in the guarter to give the Wildcats a 10-3 advantage.

W&M guickly answered with its first touchdown of the afternoon on its ensuing drive to knot the score at 10-10. Mar-riner provided the tying score, his seventh rushing touchdown this season, on a 5-yard rush up the middle.

After an interception by Lissemore, his second this season, gave the Tribe great starting field position at the UNH 16, Hill pulled down a leaping, 10-yard touchdown reception on the left edge of the end zone to put W&M ahead, 17-10, with 6:33 left in the third quarter.

Facing a fourth-and-seven at the Tribe's 35 midway through the fourth quarter, Toman completed a short pass to Joey Orlando, who picked up a key block and raced down the Wildcats' side line for the tying score.

After Pate's go-ahead field goal with 2:54 showing, the Tribe's defense did not allow another UNH first down. The Wildcats managed just 2 yards on its first three plays, and junior defensive tackle Mike Stover broke up Toman's fourth down pass near the line of scrimmage.

	1	2	3	4	Final
New Hampshire	10	0	0	7	17
William and Mary	3	7	7	3	20

Scor	ing Summaı	ry	
Qtr	Team	Score	Time
1st	W&M	Pate 39 field goal	7:37
1st	UNH	Sicko 13 pass from Toman (Manning kick)	4:35
1st	UNH	Manning 42 field goal	0:19
2nd	W&M	Marriner 5 run (Pate kick)	11:18
3rd	W&M	Hill 10 pass from Archer (Pate kick)	6:33
4th	UNH	Orlando 35 pass from Toman (Manning kick)	8:17
4th	W&M	Pate 37 field goal	2:54

	UNH	W&M
First Downs	11	18
Rushes - Yards	27-24	191-41
Att-Cmp-Int	37-18-2	32-19-1
Pass Yards	199	122
Total Offense	226	313
Total Plays	61	73
Fumbles - Lost	0-0	2-1
3rd Down Conv.	4-16	9-18
Penalties - Yards	7-65	5-45
Sacks by - Yards	1-8	3-24
Time of Possession	24:39	35:21

Rushing - W&M: Grimes 23-136, Archer 9-37, Marriner 8-19 (TD), Team 1-<1>. UNH: Kackert 11-20, Cosgrove 1-11, Toman 10-0, Jellison 2-<4>

Passing - W&M: Archer 19-32-1 (TD). UNH: Toman 18-37-2 (2 TD).

Receiving - W&M: McAulay 5-33, Grimes 5-21, Hill 3-24 (TD), Dohse 3-17, 1-12, Marriner 1-8, Riggins 1-7. UNH: Sicko 5-41 (TD), Orlando 3-64 (TD), Jellison 3-32, Mason 3-16, Wright 2-8, Negron 1-30, Jeannot 1-8. Defense - W&M: Tracy 7 (2 sacks, 3 TFL), Livingston 6 (4 solo,), Francks 6 (4 solo, PBU), Cottingham 6 (2 PBU), Lissemore 5 (0.5 sack, 1.5 TFL, INT), Webb (INT).

Attendance: 9,246; Time: 2:41; Weather: 60, Overcast

No. 5 William & Mary 10 No. 4 Richmond 13

Nov. 21, 2009 UR Stadium • Richmond, Va.

RICHMOND, Va. (11/21/09) -- Richmond place-kicker Andrew Howard kicked a 48-yard field goal as time expired to give the fourth-ranked Spiders a 13-10 victory against fifthranked William and Mary before a crowd of 17,527 at Richmond Stadium in both teams' regular-season finale.

W&M outgained UR, 274-239, and limited the Spiders to just 18 rushing yards on 27 carries (0.7 yards per rush). With the effort, the College has outgained all 11 of its opponents this

Junior wideout Cam Dohse totaled a career-high 130 receiving yards and hauled in a 60yard touchdown catch, while senior defensive tackle Sean Lissemore equaled a career high with 10 tackles.

After both teams punted on their opening possessions, the Tribe got on the scoreboard first when senior place-kicker Brian Pate connected on a 20-yard field goal with 5:18 remaining in the opening quarter. The 10-play, 89-yard drive was highlighted by a 49-yard completion deep down the middle to Dohse.

Richmond answered W&M's score on its ensuing drive when place-kicker Andrew Howard kicked a 42-yard field goal from the left hash to tie the count at 3-3 with 14:48 remaining.

Richmond took its first lead of the contest, 10-3, when running back Justin Forte scored on a 4-yard run with 14:16 showing in the fourth quarter. The touchdown capped off a short drive that covered just 30 yards, as UR took good starting field position after W&M was forced to punt out of its own end zone.

W&M answered moments later when Archer connected with Dohse on a 60-yard touchdown strike over the middle to tie the score at 10-10 with 12:09 remaining. The catch was the longest of Dohse's career.

After Steinman made a diving interception in front of the W&M sideline at UR's 32 with 5:44 left, the Tribe put itself in position to take the lead. However, a holding penalty stalled the drive, and Pate's 52-yard field goal attempt into the wind came up short.

The Tribe drove to UR's 39 in the final minute, but Justin Rogers intercepted Archer at the 36 and returned it to the UR 47 with 14 seconds remaining. Richmond quarterback Eric Ward then completed an 18-yard pass to Tre Gray and a 4-yard pass to Kevin Grayson to set up Howard's game-winning kick.

	1	2	3	4	Final
William and Mary	3	0	0	7	10
Richmond	0	3	0	10	13

Scoring Summary

Qtr	Team	Score	Time
1st	W&M	Pate 20 field goal	5:18
2nd	UR	Howard 42 field goal	14:48
4th	UR	Forte 4 run (Howard kick)	14:16
4th	W&M	Dohse 60 pass from Archer (Pate kick)	12:09
4th	UR	Howard 48 field goal	0:00

	W&M	UR
First Downs	12	13
Rushes - Yards	65-25	18-27
Att-Cmp-Int	36-17-2	36-24-1
Pass Yards	209	221
Total Offense	27	239
Total Plays	61	63
Fumbles - Lost	0-0	0-0
3rd Down Conv.	5-16	5-15
Penalties - Yards	5-56	3-22
Sacks by - Yards	5-35	2-13
Time of Possession	27:37	32:23

Rushing - W&M: Grimes 13-41, Archer 6-9, Marriner 4-9, Riggins 2-6. UR: Forte 15-32 (TD), Gaskins 3-4, Ward 9-<18>.

Passing - W&M: Archer 17-36-2, 209 (TD). UR: Ward 24-36-1.

Receiving - *W&M*: Dohse 5-130 (TD), Varno 5-36, McAulay 3-22, Grimes 3-14, Hill 1-7. *UR*: Gray 7-95, Grayson 5-49, Boston 4-27, Bischoff 2-15, Wilkins 2-12, Forte 2-9, Mitchell 1-8, Finney 1-6.

Defense - W&M: Lissemore 10 (0.5 sack), Trantin 9 (sack, 1.5 TFL), Francks 7 (0.5 sack), Tracy 7 (sack, 1.5 TFL), Caldwell 5 (sack, PBU), Jean-Pierre 2 (sack), Steinman (INT).

Attendance: 17,527 Time: 2:53; Weather: 65, Partly Cloudy

GAME

No. 15/18 Weber State 0 No. 6 William & Mary 38

Nov. 28, 2009

Zable Stadium • Williamsburg, Va. • NCAA Playoffs - First Round

WILLIAMSBURG, Va. (11/28/09) -- Sophomore linebacker Jake Trantin and redshirt freshman cornerback B.W. Webb returned a pair of first-half interceptions for touchdowns to help the sixth-ranked William and Mary football team defeat No. 15/18 Weber State, 38-0, in the opening round of the NCAA Playoffs at Zable Stadium. With the win, W&M advanced to the NCAA Quarterfinals for the fourth time in school history and will play at Southern Illinois.

The victory secured the program's fourth 10-win season and extended its winning streak against non-conference FCS schools to 16 games. Additionally, the triumph marked head coach Jimmye Laycock's 199th career win.

En route to posting its second shutout of the season, the College's (10-2) defense registered a season-high four intercep-tions and limited Weber State (7-5) to just 161 yards of total offense. The Wildcats entered the contest with one of the nation's top-ranked offensive units and was averaging more than 30 points per game and 420 yards of total offense per game. Additionally, W&M held WSU to -6 yards rushing, which marked the third time this season that the Tribe has held an opponent to negative yards rushing.

Sophomore running back Jonathan Grimes set a W&M playoff record with 139 rushing yards, as he became the 12th player in school history to rush for more than 1,000 yards in a season.

Trantin and Webb returned interceptions for 60 and 58 yards, respectively, in the second guarter (Webb's coming with just 0:12 left in the half), while senior place-kicker Brian Pate kicked a 27-yard field goal to give the Tribe a 17-0 lead at halftime.

W&M extended its advantage to 24-0 with a 10-play, 73-yard touchdown drive to open the second half that ended with a 1-yard QB sneak by senior quarterback R.J. Archer.

Archer's second rushing touchdown of the afternoon, a 6-yard scamper with 4:21 remaining, pushed the lead to 31-0.

Following a Weber State fumble deep in W&M territory, junior running back Terrence Riggins provided the final score of the afternoon with a 23-yard touchdown run with 3:01 left.

W&M allowed just 20 yards of total offense in the second half.

	- 1		3	4	rınaı
Weber State	0	0	0	0	0
William and Mary	0	17	7	14	38

Scoring Summary

Qtr	Team	Score	Time
2nd	W&M	Trantin 60 interception return (Pate kick)	9:05
2nd	W&M	Pate 27 field goal	0:36
2nd	W&M	Webb 58 interception return (Pate kick)	0:12
3rd	W&M	Archer 1 run (Pate kick)	10:23
4th	W&M	Archer 6 run (Pate kick)	4:21
4th	W&M	Riggins 23 run (Pate kick)	3:01

	WSU	W&M
First Downs	9	23
Rushes - Yards	18-<6>	47-221
Att-Cmp-Int	40-21-4	28-15-0
Pass Yards	167	187
Total Offense	161	408
Total Plays	58	75
Fumbles - Lost	1-1	0-0
3rd Down Conv.	4-15	6-15
Penalties - Yards	9-65	7-70
Sacks by - Yards	0-0	2-13
Time of Possession	25:52	34:08

Rushing - W&M: Grimes 23-139, Riggins 6-41 (TD), Archer 10-29 (2 TD), Jones (5-17), Team 2-<2>, Hill 1-<3>. WSU: Smith, 13-22, Team 1-<1>, Higgins 4-<27>.

Passing - W&M: Archer 15-28-0, 187. WSU: Higgins 21-40-4, 167.

Receiving - W&M: Grimes 4-66, McAulay 3-32, Varno 3-26, Riggins 2-12, Robertson 1-27, Dohse 1-20, Jones 1-4. WSU: Toone 6-46, Smith 5-22, Collins 4-44, Bolen 4-27, Phillips 2-28.

Defense - W&M: Trantin 6 (5 solo, INT, TD, PBU), Francks 5 (5 solo), Lissemore 5 (4 solo, sack), Tracy 4 (4 solo, TFL), Steinman 3 (3 solo, 2 PBU), Hyde 2 (sack), Webb 2 (2 INT, TD, TFL, 2 PBU), Cottingham 2 (FR), Herbert 2 (TFL), Livingston 1 (INT).

Attendance: 6,497 Time: 2:48; Weather: 54, Sunny, Breezy

13

No. 6 William & Mary 24 No. 1/2 Southern Illinois 3

Dec. 5, 2009

McAndrew Stadium • Carbondale, III. • NCAA Playoffs - Ouarterfinals

CARBONDALE, III. (12/5/09) -- Sophomore running back Jonathan Grimes rushed for three touchdowns as the No. 6 William and Mary football team earned a 24-3 victory at No. 1/2 Southern Illinois in the NCAA Quarterfinals on Dec. 5. In addition to advancing W&M to the NCAA Semifinals for the second time in the last six years, the win was also significant in that it was the 200th of head coach Jimmye Laycock's career. He becomes just the 13th head coach in FCS history to accomplish the feat.

W&M's victory snapped the top-ranked Salukis' 11-game winning streak and improved the Tribe's mark to 11-2, as it equals a school record for most wins in a season with the 2004 team that also advanced to the NCAA Semifinals.

Although the Tribe was outgained 102-2 and trailed 3-0 after the first quarter, it posted a dominant performance in the final three quarters — outscoring SIU, 24-0, and outgaining it, 371-85. Southern Illinois (11-2) entered the contest with one of the nation's top offenses and was averaging 36.6 points per game and 412 yards of total offense per game.

Individually, All-American senior defensive end Adrian Tracy and senior place-kicker Brian Pate both etched their names in the Tribe's single-season record book. Tracy earned his 12th sack of the season and equaled Luke Cullinane's mark established in 1996, while Pate kicked his 21st field goal of the season and equaled the mark set by Steve Christie in 1989.

In addition to rushing for three touchdowns, Grimes piled up 133 yards on the ground as he eclipsed the 130-yard mark for the second straight week.

The Salukis' lone points of the day came on a 46-yard field goal by place-kicker Kyle Dougherty on the contest's opening drive.

W&M answered with a 36-yard field goal by Pate and a 6-yard run touchdown run by Grime in the second quarter.

Grimes later found the end zone again with a 7-yard run late in the third quarter and a 5-yard run with less than two minutes remaining in the contest.

 1
 2
 3
 4
 Final

 William and Mary
 0
 10
 7
 7
 24

 Southern Illinois
 3
 0
 0
 0
 3

Ccarina	Summary
ocorniu	Julilliai v

Team	Score	Time
SIU	Dougherty 46 field goal	12:58
W&M	Pate 36 field goal	6:06
W&M	Grimes 6 run (Pate kick)	1:37
W&M	Grimes 7 run (Pate kick)	2:56
W&M	Grimes 5 run (Pate kick)	1:45
	SIU W&M W&M W&M	SIU Dougherty 46 field goal W&M Pate 36 field goal W&M Grimes 6 run (Pate kick) W&M Grimes 7 run (Pate kick)

	W&M	SIU
First Downs	22	11
Rushes - Yards	49-181	27-84
Att-Cmp-Int	28-15-1	22-11-1
Pass Yards	192	103
Total Offense	373	187
Total Plays	77	49
Fumbles - Lost	0-0	1-0
3rd Down Conv.	8-17	1-11
Penalties - Yards	1-5	6-65
Sacks by - Yards	4-30	1-6
Time of Possession	36:50	23:04

Rushing - W&M: Grimes 30-133 (3TD), Marriner 7-30, Miller 1-12, Riggins 2-9, Archer 6-2, Team 3-<5>. *SJU*: McIntosh 13-63, Karim 12-27, Team 1-<1>, Dieker 1-<5>.

Passing - W&M: Archer 15-28-1, 192. **SIU**: Dieker 5-11-1, 54, McIntosh 6-11-0, 49.

Receiving - W&M: McAulay 5-61, Varno 5-54, Hill 2-35, Grimes 2-12, Dohse 1-30. **SIU**: Morris 4-34, Karim 3-40, Hoffman 1-10, Allaria 1-7, Cheatham 1-7, Evans 1-5.

Defense - W&M: Francks 10 (9 solo, TFL), Caldwell 7 (5 solo, PBU), Tracy 4 (4 solo, sack, 2.0 TFL, 2 PBU), Stover 4 (4 solo, 2 sacks) Webb 1 (INT).

Attendance: 5,860 Time: 2:53; Weather: 34, Sunny

14

No. 6 William & Mary 13 No. 2/3 Villanova 14

Dec. 11, 2009

Villanova Stadium • Villanova, Pa. • NCAA Playoffs - Semifinals

VILLANOVA, **Pa.** (12/11/09) -- The sixth-ranked William and Mary football team concluded one of the best seasons in the program's 115-year history with a 14-13 loss at No. 2/3 Villanova in the NCAA Semifinals on Dec. 11.

Despite the loss, W&M finished the season with an 11-3 mark, which equals the school record for victories established in 2004. Additionally, the squad set school records for fewest points allowed per contest (since going to an 11-game schedule) (12.1 ppg), fewest rushing yards allowed per game (61.1), most sacks (49) and most tackles for a loss (112).

As it did against all 14 opponents this season, the Tribe outgained Villanova, 336-267. Individually, junior wide receiver Cam Dohse finished with a five catches for a career-high 148 yards, which included a school and NCAA Playoff record 98-yard touchdown reception from senior guarterback R.J. Archer.

While neither team was able to generate much offense in the first quarter, the Tribe got on the scoreboard first when Dohse hauled in an NCAA playoff-record 98-yard touchdown reception down the left sideline with 10:45 showing in the second quarter.

W&M tacked on another score when senior place-kicker Brian Pate made a career-long 46-yard field goal as the first half clock expired to give the Tribe a 10-0 advantage.

Villanova narrowed the margin to 10-7 on its second offensive possession of the second half when wide receiver Matt Szczur took a direct snap from center and raced 62 yards for a touchdown with 9:03 remaining in the third quarter.

W&M answered on its ensuing possession with a 15-play, 55-yard drive that culminated with a 40-yard field goal from the right hash by Pate with 2:13 showing in the third quarter.

Villanova responded with a touchdown on the following drive to go ahead, 14-13, when quarterback Chris Whitney scored on rush from a less than a yard out with 10:57 remaining. Szczur helped set up the score with a 9-yard run on a fake punt near midfield to keep the drive alive.

While the Tribe had two more possessions down the stretch, it was unable to generate any first downs.

Still trailing by one with 2:40 remaining, the Tribe had a chance to gain on more possession but VU converted a fourth-and-less-than-one from the W&M 14 and was able to run out the

		2	3	4	Finai
William and Mary	0	10	3	0	13
Villanova	0	0	7	7	14

Scoring Summary Team 0tr Score Time 2nd W&M Dohse 98 pass from Archer (Pate kick) 10:45 2nd W&M Pate 46 field goal 0:00 Szczur 62 run (Yako kick) 3rd ۷U 9:03 W&M Pate 40 field goal 3rd 2:13 4th Whitney 1 run (Yako kick) 10:57

wii

	AA CKIAI	VU
First Downs	19	12
Rushes - Yards	37-97	38-168
Att-Cmp-Int	35-21-1	21-8-0
Pass Yards	239	99
Total Offense	336	267
Total Plays	72	59
Fumbles - Lost	3-0	1-0
3rd Down Conv.	9-18	3-15
Penalties - Yards	5-40	3-35
Sacks by - Yards	3-13	2-11
Time of Possession	33:14	26:46

14/ 9.14

Rushing - W&M: Grimes 22-59, Archer 8-15, Riggins 2-13, Marriner 5-10. **VU**: Szczur 8-91 (TD), Whitney 17-37 (TD), Ball 7-35, Babbaro 4-9, Team 2-<5>.

Passing - W&M: Archer 21-35-1, 239 (TD). **VU**: Whitney 7-20-0, 98, Szczur 1-1-0, 1.

Receiving - W&M: McAulay 7-49, Dohse 5-148 (TD), Varno 3-16, Grimes 3-16, Riggins 1-8, Hill 1-6, Marriner 1-<4>. VU: Harvey 3-65, Szczur 2-8, White 1-18, Farmer 1-7, Reynolds 1-1.

Defense - W&M: Stovere 11 (9 solo, sack, 3.0 TFL), Trantin 7 (6 solo), Tracy 6 (5 solo), Steinman 3 (sack).

Attendance: 4,171 Time: 3:15; Weather: 28, Clear



Led by senior quarterback R.J. Archer and an outstanding defensive unit, the Tribe outgained all 14 of its opponents in 2009.

TEAM STATISTICS	W&M	OPP
SCORING	366	169
Points Per Game	26.1	12.1
FIRST DOWNS	281	178
Rushing	123	61
Passing	131	103
Penalty	27	14
RUSHING YARDAGE	2343	856
Yards gained rushing	2622	1414
Yards lost rushing	279	558
Rushing Attempts	567	427
Average Per Rush	4.1	2.0
Average Per Game	167.4	61.1
TDs Rushing	23	10
PASSING YARDAGE	2835	2361
Comp-Att-Int	265-440-9	228-412-16
Average Per Pass	6.4	5.7
Average Per Catch	10.7	10.4
Average Per Game	202.5	168.6
TDs Passing	16	12
TOTAL OFFENSE	5178	3217
Total Plays	1007	839
Average Per Play	5.1	3.8
Average Per Game	369.9	229.8
KICK RETURNS: #-Yards	35-557	67-1289
PUNT RETURNS: #-Yards	30-245	18-122
INT RETURNS: #-Yards	16-267	9-66
KICK RETURN AVERAGE	15.9	19.2

TEAM STATISTICS	W&M	OPP
PUNT RETURN AVERAGE	8.2	6.8
INT RETURN AVERAGE	16.7	7.3
FUMBLES-LOST	20-7	19-11
PENALTIES-Yards	78-704	67-595
Average Per Game	50.3	42.5
PUNTS-Yards	65-2634	91-3589
Average Per Punt	40.5	39.4
Net punt average	35.9	35.0
TIME OF POSSESSION/Game	33:13	26:47
3RD-DOWN Conversions	91/220	56/199
3rd-Down Pct	41%	28%
4TH-DOWN Conversions	14/22	10/24
4th-Down Pct	64%	42%
SACKS BY-Yards	49-303	22-133
MISC YARDS	0	0
TOUCHDOWNS SCORED	42	22
FIELD GOALS-ATTEMPTS	23-35	5-11
ON-SIDE KICKS	0-1	0-4
RED-ZONE SCORES	43-50 86%	12-21 57%
RED-ZONE TOUCHDOWNS	29-50 58%	12-21 57%
PAT-ATTEMPTS	39-40 98%	20-20 100%
ATTENDANCE	57844	107313
Games/Avg Per Game	6/9641	8/13414
Score By Quarters 1st	2nd 3rd	4th Total

Score By Quarters	1st	2nd	3rd	4th	Total	
William and Mary	80	111	79	96	366	
Opponents	41	48	14	66	169	



All-CAA running back Jonathan Grimes rushed for 1,294 yards last fall, a figure that ranks third on the program's single-season list.



Rob Varno was one of the CAA's top pass-catching tight ends last season and earned all-conference honors after recording 50 catches for 467 yards.



B.W. Webb earned all-conference honors as a punt returner after averaging more than eight yards per return.

RUSHING		GP	Att	Gain	Los	s Ne	et	Avg	TD	Long	Avg/G
Jonathan Grime	S	14	277	1337	43	12	94	4.7	9	61	92.4
Courtland Marri		14	93	481	23	45		4.9	7	39	32.7
Terrence Riggins	S	13	57	291	1	29		5.1	2	34	22.3
R.J. Archer		14	100	397	142			2.5	5	25	18.2
Meltoya Jones		12	19	84	3			4.3	0	24	6.8
David Miller		14	3	24	12	12		4.0	0	12	0.9
Jimmy Hobson		4	1	6	0	6		6.0	0	6	1.5
D.J. McAulay		12	1	0	0	0		0.0	0	0	0.0
Chase Hill		14	1	0	3	-3		-3.0	0	0	-0.2
Terrance Schma	nd	4	1	0	5	-5		-5.0	0	0	-1.2
TEAM		8	14	2	47	-4		-3.2	0	2	-5.6
Total		14	567	2622			43	4.1	23	61	167.4
Opponents		14	427	1414				2.0	10	62	61.1
	GΡ	Effic		tt-Cmp				'ds	TD	Lng	Avg/G
	14	122.2		51-433		60.3		778	16	98	198.4
	1	125.5		7-0		57.1		57	0	23	14.2
	14	122.3		55-440		60.2		2835	16	98	202.5
Opponents 1	14	105.3	22	28-412	2-16	55.3	2	2361	12	76	168.6
RECEIVING		GP	N	o. \	/ds	A	vg	TI	0	Long	Avg/G
D.J. McAulay		12	5	7 6	520	1	0.9	3		53	51.7
Rob Varno		14	5	0 4	167	9.	.3	3		39	33.4
Jonathan Grime	S	14	4		289	6.		1		30	20.6
Chase Hill		14	3-		169		3.8	4		91	33.5
Cameron Dohse			3		566	18.9		2		98	47.2
Courtland Marri	Courtland Marriner		2		35	3.9		0		17	6.1
Terrence Riggin:		13	5		36		.2	0		9	2.8
Terreon Conyers		6	4		14	11.0		0		13	7.3
Eric Robertson		5	3	7	75		5.0	1		27	15.0
Ryan Moody		2	3		70		3.3	0		48	35.0
Alex Gottlieb		14	3		17		5.7	1		23	3.4
Jimmy Hobson		4	3	3	36		2.0	1		17	9.0
Marshall Dill		6	2	•	18	9.0				14	3.0
John Ribble		6	2	-	13	6.	6.5 0			8	2.2
Meltoya Jones		12	1	4	1	4.	.0	0		4	0.3
Jake Marcey		14	0	-	4	0.0		0		0	-0.3
Total		14	2	65 2	2835	1	0.7	10	5	98	202.5
Opponents		14	2	28 2	2361	1	0.4	12	2	76	168.6
PUNT RETURN	S	No.		Yds		Avg	ı	Т	D	Lon	a
B.W. Webb	-	30		245		8.2	'	0		42	3
Total		30		245		8.2		0		42	
Opponents		18		122		6.8		0		22	
VICV DETUDUO	,	M -		V.J.		۸		-	n	1	_
KICK RETURNS		No.		Yds		Avg		T		Lon	g
Jonathan Grime	S	25		460		18.4	ł	0		29	
Meltoya Jones		3		20		6.7		0		14	
David Caldwell		2		29		14.5		0		19	
B.W. Webb		2		26		13.0)	0		26	
TEAM Dvan Woolfolk		1		14		0.0	١	0		14	
Ryan Woolfolk		1		14		14.0)	0		14	
Alex Gottlieb		1		8		8.0	n	0		8	
Total Opponents		35		557		15.		0		29	
Opponents		67		1289		19.	4	0		38	



Courtland Marriner ranked second on the team with 458 rushing yards last season.

|-----PATs-----|



First-team All-CAA selection David Miller averaged more than 40 yards per punt in 2009.

				P	A15				
SCORING	TD	FGs	Kick	Rus	h Rcv	Pass	DXI	Saf	Pts
Brian Pate	0	23-25	39-4	0 0-1	0	0-0	0	0	108
Jonathan Grimes	10	0-0	0-0	0-0	0	0-0	0	0	60
Courtland Marriner	7	0-0	0-0	0-0	0	0-0	0	0	42
R.J. Archer	5	0-0	0-0	0-0	0	1-1	0	0	30
Chase Hill	4	0-0	0-0	0-0	0	0-0	0	0	24
Rob Varno	3	0-0	0-0	0-0	1	0-0	0	0	20
D.J. McAulay	3	0-0	0-0	0-0	0	0-0	0	0	18
Cameron Dohse	2	0-0	0-0	0-0	0	0-0	0	0	12
Terrence Riggins	2	0-0	0-0	0-0	0	0-0	0	0	12
B.W. Webb	2	0-0	0-0	0-0	0	0-0	0	0	12
Eric Robertson	1	0-0	0-0	0-0	0	0-0	0	0	6
Jimmy Hobson	1	0-0	0-0	0-0	0	0-0	0	0	6
Jake Trantin	1	0-0	0-0	0-0	0	0-0	0	0	6
Alex Gottlieb	1	0-0	0-0	0-0	0	0-0	0	0	6
Kyle O'Brien	0	0-0	0-0	0-0	0	0-0	0	1	2
TEAM	0	0-0	0-0	0-0	0	0-0	0	1	2
Total	42	23-35	39-4	0 0-1	1	1-1	0	2	366
Opponents	22	5-11	20-2	0-0	0	0-2	0	1	169
TOTAL OFFENSE	G	Pla	ys	s Rush		Tot	al	Avg/	G
R.J. Archer	14	533		255	2778	303	3	216.	6
Jonathan Grimes	14	277		1294	0	129	4	92.	4
Courtland Marriner	14	93		458	0	458		32.	7
Terrence Riggins	13	57		290	0	290		22.	3
Meltoya Jones	12	19		81	0	81		6.	8
Terrance Schmand	4	8		-5	57	52		13.	0
David Miller	14	3		12	0	12		0.	9
Jimmy Hobson	4	1		6	0	6		1.	5
Chase Hill	14	1		-3	0	-3		-0.	2
TEAM	8	14		-45	0	-45		-5.	6
Total	14	100	7	2343	2835	517	8	369.	9
Opponents	14	839)	856	2361	321	7	229.	8

FIELD GOALS	FGM-FGA	Pct	10-19	20-29	30-39	40-49	50+	Lg	Bk
Brian Pate	23-35	65.7	1-1	9-11	7-10	6-12	0-1	46	0

PUNTING	No.	Yds	Avg	Long	TB	FC	120	50 +	Blkd
David Miller	65	2634	40.5	71	9	18	15	11	0
Total	65	2634	40.5	71	9	18	15	11	0
Opponents	91	3589	39.4	68	8	15	30	12	0
ALL PURPOSE		G	Rush	Rec	PR	KOR	IR	Tot	Avg/G
Jonathan Grime	es	14	1294	289	0	460	0	2043	145.9
D.J. McAulay		12	0	620	0	0	0	620	51.7
Cameron Dohse	į	12	0	566	0	0	0	566	47.2
Courtland Marr	iner	14	458	85	0	0	0	543	38.8
Rob Varno		14	0	467	0	0	0	467	33.4
Chase Hill		14	-3	469	0	0	0	466	33.3
B.W. Webb		14	0	0	245	26	160	431	30.8
Terrence Riggin	ıs	13	290	36	0	0	0	326	25.1
R.J. Archer		14	255	0	0	0	0	255	18.2
Meltoya Jones		12	81	4	0	20	0	105	8.8
Eric Robertson		5	0	75	0	0	0	75	15.0
Ryan Moody		2	0	70	0	0	0	70	35.0
Jake Trantin		14	0	0	0	0	66	66	4.7
Alex Gottlieb		14	0	47	0	8	0	55	3.9
Terreon Conyers	S	6	0	44	0	0	0	44	7.3
Jimmy Hobson		4	6	36	0	0	0	42	10.5
David Caldwell		14	0	0	0	29	0	29	2.1
Terrell Wells		12	0	0	0	0	20	20	1.7
Marshall Dill		6	0	18	0	0	0	18	3.0
Robert Livingst	on	14	0	0	0	0	17	17	1.2
Ryan Woolfolk		12	0	0	0	14	0	14	1.2
John Ribble		6	0	13	0	0	0	13	2.2
David Miller		14	12	0	0	0	0	12	0.9
Sean Lissemore	,	14	0	0	0	0	4	4	0.3
Jake Marcey		14	0	-4	0	0	0	-4	-0.3
Terrance Schma	and	4	-5	0	0	0	0	-5	-1.2
TEAM		8	-45	0	0	0	0	-45	-5.6
Total		14	2343	2835	245	557	267	6247	446.2
Opponents		14	856	2361	122	1289	66	4694	335.3



		1	-	ackles		l Caelee l	Pa	ssas Daf		Fumbl	aa 1	Blkd	
Defensive Leaders	GP	Solo	Ast	Total	TFL-Yds	-Sacks- No-Yds	Int-Yds	SSES DEI-	QBH	Rcv-Yds	FF F	Kick	Saf
Jake Trantin	GP 14	3010 49	4 1	90	10.0-36	2.5-19	3-66	6	цъп 6	1-0	1 1	KICK	Sai
Evan Francks	14	49	30	89	7.5-17	2.5-19	3-00	6	 1	3-0		•	•
Adrian Tracy	14	50	28	78	22.0-103	12.0-70	•	4	5	1-0	1	•	•
Sean Lissemore	14	30	36	66	14.0-46	6.5-29	2-4	4	4	1-0	1	 1	•
David Caldwell	14	41	17	58	2.0-13	1.0-12	Z- 4	3	1	1-0	1	ı	•
Robert Livingston	14 14	33	15	48	2.0-13	1.0-12	1-17	4	<u> </u>	1-0	- 1	•	•
Wes Steinman	14	30	14	44	11.5-54	3.5-30	1-17	4	•	1-0	•	•	•
Michael Stover	13	26	12	38	12.0-51	5.5-39	1-0	4	3	1-0	•	•	•
	14	21	11	32	12.0-31	5.5-39	•		<u> </u>	1-0	•	•	•
Ben Cottingham								6		1-0	٠	•	•
C.J. Herbert	13	18	14	32	8.5-39	2.5-22	•	<u>4</u> 1	3		2	•	<u>·</u>
Dante Cook	14	13	15	28	100		1 20	<u> </u>	. 1	1-0	•	•	•
Terrell Wells	12	20	5	25	1.0-0		1-20	3	1	•		•	•
B.W. Webb	14	16	7	23	3.0-16		8-160	11		•	•	•	•
Harold Robertson III	11	8	12	20	2.0-6	0.5-4			_1	•		•	•
Ravi Pradhanang	8	9	11	20	4.0-24	3.5-23			1				
Marcus Hyde	14	13	5	18	7.0-33	4.5-29		1	2	1-0	1		
Michael Alvarado	14	13	5	18	0.5-0					1-11			
Fred Johnson	13	12	5	17	•								
Jabrel Mines	13	10	5	15	0.5-1			1					
Sheldon Alexander	13	11	4	15	0.5-1	0.5-1		1					
Bryan Jean-Pierre	13	5	8	13	4.0-23	2.0-13					1		
Kyle O'Brien	14	8	5	13	1.0-0	1.0-1							1
Brian Thompson	13	5	4	9									
Ryan Woolfolk	12	5		5									
Brian Pate	14	4		4									
Ethan Lee	11	3		3									
Derek Toon	13	1		1									
Keith Hill, Jr.	14		1	1									
Chris Johnson	2		1	1									
Jake O'Connor	4	1		1									
Alex Gottlieb	14	1		1									
Ryan Moody	2	1		1				<u> </u>			<u> </u>		
Meltoya Jones	12	1	-	1	· ·			-	•	•	•	•	
R.J. Archer	14	1		1	•			•	•	•	•	•	<u> </u>
Terrence Riggins	13	1	•	1	•	•	•	•	•	•	•	•	•
Chase Hill	14	1	•	1	•		•	•	•	•	•	•	•
Cameron Dohse	12		1	1	•	•	•	•	•	•	•	•	•
D.J. McAulay	12	1	'	1	•		•	•	•	•	•	•	•
Team	8	1	•	1	1.0-5	1.0-5	•	•	•	•	•	•	1
TOTALS	<u>°</u> 14	522	312	834	112-470	49-303	16-267	63	26	11-11	7	1	2
Opponents	14	607	408	1015	75-275	22-133	9-66	40	31	6-26	13		1
opponents	14	007	400	1013	13-213	22-133	7-00	40	31	0-20	13	•	

2009 Game-by-Game Starters

	Virginia	CCSU	Norfolk St.	Delaware	Villanova	N'Eastern	JMU	R. Island	Towson	N. Hamp.	Richmond	Weber St.	SIU	Villanova
QB	Archer													
TB	Grimes													
WR	Hill	McAulay	McAulay	McAulay	McAulay	McAulay	McAulay	Hill	Hill	McAulay	McAulay	McAulay	McAulay	Hill
WR	Moody	Moody	Hill	Hill	Hill	Hill	Hill	Dohse	Dohse	Hill	Hill	Hill	Hill	Gottlieb*
WR	Gotttlieb*	Gottlieb*	Hobson^	Marriner!	Gottlieb*	Marriner!	Marriner!	Gottlieb*	Marriner!	Gottlieb*	Gottlieb*	Gottlieb*	Riggins^	Riggins ^
TE	Varno													
LT	Marcey													
LG	Sutton	Gumbita	Sutton	Sutton	Sutton	Sutton								
C	Muse													
RG	Toon	Gumbita	Toon	Toon	Toon	Toon	Toon	Toon						
RT	Hill, Jr.													
DE DT	Tracy Lissemore													
DT	Stover	Stover	Stover	Stover	Stover	Robertson	Robertson	Robertson	Robertson	Robertson	Robertson	Stover	Stover	Stover
DE	Herbert	Herbert	Herbert	Pradhanang	Pradhanang	Pradhanang	Pradhanang	Herbert						
OLB	Steinman	Cook	Steinman	Steinman	Steinman	Steinman								
ILB	Trantin													
OLB	Francks													
SS	Caldwell													
FS	Livingston													
CB	Cottingham	Cottinham												
CB	Webb													

^{*}W&M started with two tight ends; ^W&M started a fullback; !W&M started two running backs.

2009 Top Offensive Performances

Top Pas	sing Performanes	
1. 354	R.J. Archer at Villanova	0ct. 3
2. 313	R.J. Archer vs. Delaware	Sept. 26
3. 239	R.J. Archer at Villanova	Dec. 11
4. 209	R.J. Archer at Richmond	Nov. 21
5. 206	R.J. Archer at Towson	Nov. 7
6. 192	R.J. Archer at So. Illinois	Dec. 5
7. 188	R.J. Archer at Northeastern	Oct. 10
8. 187	R.J. Archer vs. Weber State	Nov. 28
9. 184	R.J. Archer at Villanova	Sept. 5
10. 175	R.J. Archer at Rhode Island	0ct. 31

Top Rushing Performances

1.	158	J. Grimes vs. James Madison	0ct. 24
2.	139	J. Grimes vs. Weber State	Nov. 28
3.	136	J. Grimes vs. New Hampshire	Nov. 14
4.	133	J. Grimes at So. Illinois	Dec. 5
5.	98	J. Grimes vs. Delaware	Sept. 26
6.	95	J. Grimes at Villanova	0ct. 3
7.	93	C. Marriner at Rhode Island	0ct. 31
8.	91	J. Grimes vs. Towson	Nov. 7
	91	J. Grimes at Northeastern	Oct. 10
10.	80	J. Grimes vs. CCSU	Sept. 12

Top Receiving Performances

<u>1.</u>	148	C. Dohse at Villanova	Dec. 11
	148	C. Hill vs. Delaware	Sept. 26
3.	130	C. Dohse at Richmond	Nov. 21
4.	100	D.J. McAulay at Villanova	0ct. 3
<u>5.</u>	87	C. Hill at Villanova	0ct. 3
6.	86	D.J. McAulay at Northeastern	Oct. 10
7.	76	C. Dohse at Rhode Island	0ct. 31
8.	74	D.J. McAulay at Norfolk St.	Sept. 19
9.	70	Three players	

Tribe's Longest Plays of the Season

Rush:	61, J. Grimes vs. James Madison, 10/24
Rushing TD:	55, J. Grimes at Northeastern, 10/10
Pass:	98, R.J. Archer to C. Dohse at Villanova, 12/11
Passing TD:	98, R.J. Archer to C. Dohse at Villanova, 12/11
Punt Return:	
Kickoff Ret:	29, J. Grimes at Rhode Island, 10/31
INT Return:	
Punt:	71, D. Miller at Rhode Island, 10/31
Field Goal:	46, B. Pate at Villanova, 12/11
Drive:	98 yards, 3 plays, 0:55, TD, at Villanova, 12/11

Opponents' Longest Plays of the Season

Rush:	62, M. Szczur at Villanova, 12/11
	62, M. Szczur at Villanova, 12/11
-	
Passing TD:	76, M. Carroll to j. Griffin at Northeastern, 10/10
_	22, S. McGee vs. James Madison, 10/24
Kickoff Return:	38, twice, last by B. Bolen vs. Weber State, 11/28
INT Return:	19, M. Dorsey vs. CCSU, 9/12
Punt:	68, T. Edger at Rhode Island, 10/31
Field Goal:	48, A. Howard, at Richmond, 11/21
Drive:	85 yards, 10 plays, 4:44, TD, at Villanova, 10/3

Individual Single-Game Highs

Pass Attempts:	55, R.J. Archer at Villanova, 10/3
	35, R.J. Archer at Villanova, 10/3
	3, R.J. Archer at Norfolk St., 9/19
	158, J. Grimes vs. James Madison, 10/24
	3, twice, last by J. Grimes at So. Illinois, 12/5
Receptions:	
	.148, twice, last by C. Dohse at Villanova, 12/11
Receiving TDs:	2, twice, last by C. Hill vs. Delaware, 9/26
Total Offensive Yards:	346, R.J. Archer at Villanova, 10/3
All-Purpose Yards:	226, J. Grimes vs. Weber State, 11/28
	. 18, twice, last by J. Grimes at So. Illinois, 12/5
	12, B. Pate at Virginia, 9/5
	. 18, twice, last by J. Grimes at So. Illinois, 12/5
	12, twice, last by C. Hill vs. Delaware, 9/26
	4, B. Pate at Virginia, 9/5
	7, B. Pate at Virginia, 9/5
	. 5, twice, last by B. Pate vs. Weber State, 11/28
	5, B. Pate vs. Weber State, 11/28
	8, D. Miller, twice, last at Richmond, 11/21
	355, D. Miller at Virginia, 9/5
	48.7, D. Miller at Rhode Island, 10/31
	6, B.W. Webb at Rhode Island, 10/31
	89, B.W. Webb vs. CCSU, 9/12
	4, J. Grimes vs. New Hampshire, 11/14
	65, J. Grimes at Villanova, 12/11
Kickoff Return Avg:	29.0, J. Grimes at Rhode Island, 10/31
•	3, B.W. Webb at Virginia, 9/5
•	
	four times, last by M. Stover at Villanova, 12/11
	9, twice, last by M. Stover at Villanova, 12/11
	e times, last by A. Tracy at Rhode Island, 10/31
	2.5, A. Tracy at Northeastern, 10/10
Pass Breakups:2,	, eight times, last by A. Tracy at So. Illinois, 12/5

Team Single-Game Highs

Pass Attempts:	
Yards Per Completion:	
Rushing Attempts:	
Rushing Yards:	
Rushing TDs:	
Yards Per Rush:	
Total Yards:	
Points Scored:	
TDs Scored:	
Total Plays:	
Field Goals Made:	
Field Goals Attempted:	
PATs Attempted:	
PATs Made:	
Punts:	
Punting Yards:	
Punting Average:	
Punt Returns:	
Punt Return Yards:	
Kickoff Returns:	
Kickoff Return Yards:	
Kickoff Return Average:	
Interceptions:	
Interception Yards:	
Forced Fumbles:	
Turnovers Gained:	
Turnovers Lost:	
Sacks:	
Sacks Allowed:	
First Downs:	
Third Down Conv. %:	
Fourth Down Conv. %: 100.0, three	
Penalties:	
Penalty Yards:	
Possession Time:	
	* *

Game-By-Game Individual Highs									
<u>Opponent</u>	Pass Att.	Pass Yards	Rushes	Rush. Yds	Receptions	Rec. Yds.	Tackles	TFLs	Sacks
Virginia	44, Archer	184, Archer	19, Grimes	46, Grimes/Archer	5, McAulay	70, Moody	11, Trantin	3, Trantin	1, Trantin
CCSU	16, Archer	129, Archer	19, Grimes	80, Grimes	3, McAulay/Hobson	70, McAulay	10, Trantin	1.5, Trantin	1, Francks
Norfolk St.	20, Archer	153, Archer	14, Grimes	73, Grimes	6, McAulay	74, McAulay	4, Three players	1, Five players	1, Lissemore/Stover
Delaware	37, Archer	313, Archer	24, Grimes	98, Grimes	6, Hill	148, Hill	6, Five players	3.5, Tracy	2, Tracy
Villanova	55, Archer	354, Archer	17, Grimes	95, Grimes	8, Hill	100, McAulay	8, Lissemore	2, Lissemore/Pradha	anang 2, Liss./Prad.
N'Eastern	31, Archer	188, Archer	14, Grimes	91, Grimes	7, McAulay	86, McAulay	11, Francks	3.5, Tracy	2.5, Tracy
JMU	22, Archer	127, Archer	20, Grimes	158, Grimes	5, Varno	46, Varno	11, Francks	2.5, Tracy	1.5, Tracy
R. Island	23, Archer	175, Archer	18, Grimes	93, Marriner	6, Dohse	76, Dohse	6, Tracy/Francks	3.5, Tracy	2, Hyde
Towson	26, Archer	206, Archer	21, Grimes	91, Grimes	4, Varno/Hill	70, Varno	8, Trantin	1.5, Herbert	1/Francks/Jean-Pierre
N. Hamp.	32, Archer	122, Archer	23, Grimes	136, Grimes	5, McAulay	33, McAulay	7, Tracy	3, Tracy	2, Tracy
Richmond	36, Archer	209, Archer	13, Grimes	41, Grimes	5, Dohse/Varno	130, Dohse	10, Lissemore	1.5, Three players	1, Four players
Weber St.	28, Archer	187, Archer	23, Grimes	139, Grimes	4, Grimes	66, Grimes	6, Trantin	1, Five players	1, Lissemore/Hyde
So. Illinois	28, Archer	192, Archer	30, Grimes	133, Grimes	5, McAulay/Varno	61, McAulay	10, Francks	2, Tracy/Stover	2, Stover
Villanova	35, Archer	239, Archer	22, Grimes	59, Grimes	7, McAulay	148, Dohse	11, Stover	3, Stover	1, Three players









Derek Cox Jacksonville Jaguars




Mike Leach Arizona Cardinals

Name	Pro Team	Years	
R.J. Archer	Minnesota	2010	
Drew Atchison	Dallas Cowboys	2008	
Bill Bowman	Detroit Lions	1954, 1956	
	Pittsburgh Steelers	1957	
Tom Brown	Pittsburgh Steelers	1942	
Russ Brown	Honolulu Hawaiians	1974	
	New York Giants	1974	
	Washington Redskins	1975	
Todd Bushnell	Baltimore Colts	1973	
David Caldwell	Indianapolis Colts	2010	
Dennis Cambal	New York Jets	1973	
Lang Campbell	Cleveland Browns	2005 -06	
	Berlin Thunder	2006	
	Austin Wranglers	2007-08	
	Arizona Rattlers	2008	
John Cannon	Tampa Bay Buccaneers	1983-89	
Stephen Cason	Green Bay Blizzard	2007	
	Georgia Force	2008-09	
	Richmond Revolution	2010	
Winston Charles	Dayton Triangles	1928	
Steve Christie	Tampa Bay Buccaneers	1990-91	
	Buffalo Bills	1992-2001	
	San Diego Chargers	2001 - 2003	
	New York Giants	2004	
	Toronto Argonauts	2007	
Michael Clemons	Kansas City Chiefs	1987	
	Tampa Bay Buccaneers	1988	
	Toronto Argonauts	1989-2000	
Flyin' Jack Cloud	Green Bay Packers	1950-51	
	Washington Redskins	1952-53	
John Clowes	Detroit Lions	1951	
Mike Cook	Cleveland Browns	1999	

Calgary Stampeders200Derek CoxJacksonville Jaguars200Lou CreekmurDetroit Lions195Dan DarraghBuffalo Bills196	03-2004 06
Derek CoxJacksonville Jaguars200Lou CreekmurDetroit Lions195Dan DarraghBuffalo Bills196Otis DouglasPhiladelphia Eagles194	06
Lou CreekmurDetroit Lions195Dan DarraghBuffalo Bills196Otis DouglasPhiladelphia Eagles194	
Dan DarraghBuffalo Bills196Otis DouglasPhiladelphia Eagles194	09-
Otis Douglas Philadelphia Eagles 194	50-59
	58-70
Nick Forkovitch Brooklyn Dodgers 194	46-49
	48
Chris Garrity Washington Federals 198	32
Robert Green Washington Redskins 199	92-96
Chicago Bears 199	97
Minnesota Vikings 199	97
Chris Hakel Washington Redskins 199	92
Atlanta Falcons 199	93
Isham Hardy Akron Indians 192	23-26
Archie Harris Denver Broncos 198	37
Ron Harrison Jacksonville Jaguars 199	98
Dan Henning San Diego Chargers 196	56
George Hughes Pittsburgh Steelers 195	50-54
Harvey Johnson New York Yankees 194	47-48
Mark Kelso Buffalo Bills 198	36-93
David Knight New York Jets 197	73-77
Shawn Knight Toronto Argonauts 199	94-95
John Kreamcheck Chicago Bears 195	53-55
Ken Lambiotte Philadelphia Eagles 198	37
Mike Leach Tennessee Titans 200	00-01
Chicago Bears 200	02
Denver Broncos 200	02-08
Arizona Cardinals 200	09-
Buddy Lex Hamilton Tiger Cats 195	54
Sean Lissemore Dallas Cowboys 20°	10
Corey Ludwig Calgary Stampeders 199	95
Bob Lusk Detroit Lions 195	56
Art Matsu Dayton Triangles 192	28







Darren Sharper New Orleans Saints



Adrian Tracy New York Giants

Name	Pro Team	Years
Ed Mioduszewski	Baltimore Colts	1953
Melvin Martin	Saskatchewan	1979
Tom Mikula	Brooklyn Dodgers	1948
Joe Montgomery	Philadelphia Eagles	1974
	Charlotte Hornets	1975
Rich Musinski	Tennessee Titans	2004
	Nashville Kats	2004
	New England Patriots	2005-06
	Berlin Thunder	2006
	San Diego Chargers	2007
	Scranton Wilkes-Barre Pioneers	2008-09
Adam O'Connor	Carolina Panthers	2006
	Minnesota Vikings	2007
Scot Osborne	Seattle Seahawks	2000-01
	Buffalo Bills	2001
	New Orleans Saints	2003
	Cleveland Browns	2004
Billy Parker	Miami Dolphins	2005
	Carolina Panthers	2005-06
	New York Dragons2005, 2007-08	
	Montreal Alouettes	2009-
Rick Pawlewitz	New York Jets	1977
Mike Potts	Pittsburgh Steelers	2008
	Manchester Wolves	2009
	Tulsa Talons	2010
Vito Ragazzo	Hamilton Tiger Cats	1953-54
Garrard Ramsey	Chicago Cards	1947-49
Knox Ramsey	L.A. Dons	1948-51
	Chicago Cardinals	1950-51
	Philadelphia Eagles	1952
	Washington Redskins	1952-53
Chris Rosier	Cincinnati Bengals	2000

Name	Pro Team	Years
Tom Rozantz	Saskatchewan Roughriders	1979
	Hamilton Tiger Cats	1980
	Toronto Argonauts	1981-82
	Chicago Blitz	1983
	Pittsburgh Maulers	1984
	Birmingham Stallions	1985
Jim Ryan	Denver Broncos	1979-88
John Sapinsky	Oakland Raiders	1964
Jerry Sazio	Hamilton Tiger Cats	1955
Ralph Sazio	Brooklyn Dodgers	1948
	Hamilton Tiger Cats	1950-53
Darren Sharper	Green Bay Packers	1997-2004
	Minnesota Vikings	2005-08
	New Orleans Saints	2009-
Steve Shull	Miami Dolphins	1980-83
Bob Soleau	Pittsburgh Steelers	1964
Brett Sterba	Green Bay Packers	2000
Charlie Sumner	Chicago Bears	1955-59
	Minnesota Vikings	1961-62
Dominique Thompson	St. Louis Rams	2005-07
	Carolina Panthers	2008
	Orlando (UFL)	2009
Tommy Thompson	Cleveland Browns	1949-53
Adrian Tracy	New York Giants	2010
Al Vandeweghe	Buffalo Bisons	1946
Jude Waddy	Green Bay Packers	1998
	Denver Broncos	2002
	San Diego Chargers	2003-04
<u>Tex Warrington</u>	Brooklyn Dodgers	1946-47
Ed Weber	LA Rams	1952
Stan Yagiello	Pittsburgh Gladiators	1987
	New York Knights	1988







Robert Green ('92)



Tom Rozantz ('79)

1930	Hap Halligan, (Hon. Mention)
1933	Bill Palese, HB (All-American Board)
1934	Melville Bryant (AP - Hon. Mention)
1942	Garrard "Buster" Ramsey, G (AP - First)
1946	Knox Ramsey, G
1340	(Deke Houlgate - First; UP - Second)
	Jack Cloud, FB (AP - Hon. Mention)
	Bob Steckroth, E (Hon. Mention)
10.47	Tommy Korczowski, TB (Hon. Mention)
1947	Jack Cloud, FB (N.Y. Sun - First; AP - Third)
	Knox Ramsey, G
	(UP - Second; Deke Houlgate - First)
	Harry Caughron, OT (AP - Hon. Mention)
	Bob Steckroth, E (AP -Hon. Mention)
	Tommy Thompson, C (AP Hon. Mention)
1948	Jack Cloud, FB (N.Y. Sun - First;
	UP - Second; Deke Houlgate - Second)
	Tommy Thompson, C (AP - Third)
	Harry Caughron, OT (AP - Hon. Mention)
	Lou Hoitsma, E (AP - Hon. Mention)
	Jim McDowell, OL (AP - Hon. Mention)
1949	Vito Ragazzo, E (UP - Second)
4054	Buddy Lex, TB
1951	John Kreamcheck, T (AP, Hon. Mention)
	Dickie Lewis, B (UP - Hon. Mention)
	Sam Lupo, G (AP - Hon. Mention)
	Ed Mioduszewski, B (AP - Hon. Mention)
	George Parozzo, T (UP - Hon. Mention)
	Sam Lupo, G (UP - Hon. Mention)
1952	Ed Mioduszewski, B (AP - Second)
	Tom Keller, B (AP/UP - Hon. Mention)
	Linwood Cox, G (AP - Hon. Mention)
	John Kreamcheck (UP - Hon. Mention)
1953	Bill Bowman, FB (AP/UP - Hon. Mention)
	John Bednarik (UP - Hon. Mention)
1955	Bob Lusk, T (Williamson's - Third)
1956	Walter Brodie, E (AP - Second)
4057	
1957	
1050	
1963	Bob Soleau, G (AP - First)
1957 1959 1962 1963	Charlie Sidwell (AP - Hon. Mention) Larry Peccatiello (AP - Hon. Mention) Elliott Schaubach (AP - Hon. Mention) Mike Lashley, T (AP - Hon. Mention) Bob Soleau, G (AP/UP - Hon. Mention) Bob Soleau, G (AP - First)
1065	


George Pearce, E (AP - Second)

Bob Herb, C (AP - Second)

	1973	Joe Montgomery, OL (Football News - Third; AP - Hon. Mention)	
	1074		
	1974	Dick Pawlewicz, TE	
	1076	(AP - Third, Recap - Second)	
	1976	Tom Rozantz, QB (AP - Hon. Mention)	
	1077	Jim Kruis, TB (AP - Hon. Mention)	
	1977	Tom Rozantz, QB (AP - Hon. Mention)	
	1002	Hank Zimmerman, C (AP)	
	1983	Mario Shaffer, OG (AP - First; Kodak - First)	
	1984	Mark Kelso, DB (AP - Hon. Mention) Michael Clemons, TB (Kodak - First)	
	1986		
	1988	Scott Perkins, OL (AP - Second)	
		Steve Christie, PK (AP - Hon. Mention) Harry Mehre, WR (AP - Hon. Mention)	
	1000	-	
	1989	Steve Christie, P/PK (Kodak - First; SN, AP - Second)	
	1000	Reggie White, OG (SN - Second)	
	1990	Reggie White, OG	
		(SN, AP, WC, Kodak - First) Robert Green, TB (AP - Third)	
	1001		
	1991 1992	Peter Reid, OT (SN - Hon. Mention) Tom Walters, OG (SN - Hon. Mention)	
	1993		
	1993	Craig Staub, DT (SN, WC, FG - First; AP - Second)	
		Tom Walters, OG	
		(SN, AP - Second; FG - Third)	
		Shawn Knight, QB (SN - Hon. Mention)	
	1994	Darren Sharper, FS (SN - Hon. Mention)	
	1334	Greg Applewhite, LB (SN - Hon. Mention)	
	1995	Darren Sharper, FS	
	1993	(SN, Football Almanac - First)	
		Josh Beyer, OG (SN - Third)	
	1996	Darren Sharper, FS	
	1770	(SN, FG, AFCA, AP, WC – First)	
		Josh Beyer, OG	
		(SN, AFCA, AP, WC, FG - First)	
	1997	Brian Shallcross, PK (SN – Third)	
	1777	Luke Cullinane, DL (AP – Third)	
	1998	Mike Cook, QB (AP, ESPN, SN — Second)	
	1770		
Mike Leach, TE (AP, SN — Second)		Raheem Walker, DL (SN — Third)	
	1999	Brett Sterba, K (AFCA, SN, Burger King - First)	
	1777	Mike Leach, TE (Walter Camp - First)	
	2000	Todd Greineder, LB (FG - Hon. Mention)	
	2000	Matt Mazefsky, OT (FG - Second)	
ı	I	mate mazersky, or (rd - Jecona)	

	Chris Rosier, WR (FG - Hon. Mention) Raheem Walker, DT (SN - First; FG - Second)
2001	Rich Musinski, WR
	(FG - Third; FG - Hon. Mention)
	Dwight Beard, OT (FG - Hon. Mention)
2002	Dwight Beard, OL (AFCA- First; AP- First)
2003	Rich Musinski, WR (AFCA – First)
2004	Lang Campbell, QB
	(AFCA, AP, SN, WC, FG - First)
	Greg Kuehn, PK
	(SN - Second; AP, FG - Third)
	Adam O'Connor, DE (AP - Third)
	Dominique Thompson, WR
	(AP, SN, FG - Second)
2007	Drew Atchison, TE (SN - Hon. Mention)
2008	Adrian Tracy, DE (SN, CSN - Hon. Mention)
	Jonathan Grimes, KR
	(SN - Hon. Mention; CSN - Hon. Mention ROY)
2009	Adrian Tracy, DE
	(WC, AFCA, CSN - First; AP, SN - Second)
	Sean Lissemore, DT (SN, CSN - First)

KEY: AP - Associated Press; UP - United Press; SN - Sports Network; FG - Football Gazette; WC - Walter Camp Foundation; AFCA - American Football Coaches Association CSN - College Sporting News



1965

1970

Team Accomplishments

Atlantic 10 Championships (3) 1996, 2001, 2004

Southern Conf. Championships (4) 1942, 1947, 1966, 1970

NCAA Playoff Appearances (8)

1986, 1989, 1990, 1993, 1996 2001, 2004, 2009

Bowl Game Appearances (5)

1947 - Dixie Bowl 1948 - Delta Bowl 1970 - Tangerine Bowl

1988 - Epson Ivy Bowl

1992 - Epson Ivy Bowl

Player Awards

Walter Payton Award

2004 Lang Campbell, QB

CAA Defensive Rookie of the Year 2009 B.W. Webb

CAA Offensive Rookie of the Year

2008 Jonathan Grimes

A-10 Offensive Player of the Year

2004 Lang Campbell, QB

A-10 Special Teams Player of the Year

2004 Greg Kuehn, PK

Yankee/Atlantic 10 Conference **Defensive Player of the Year**

1993 Craig Staub, DT

1995 Jason Miller, LB

1996 Darren Sharper, FS

Yankee/A-10/CAA Rookie of the Year

1996 David Conklin, WR 1999 David Corley, Jr., QB

2000

Rich Musinski, WR

2008 Jonathan Grimes, RB

2009 B.W. Webb, CB

ECAC Player of the Year

2004 Lang Campbell, QB

Southern Conf. Player of the Year

1956 Walt Brodie, É

1962 Bob Soleau, G

George Pearce, E 1965

1970 Phil Mosser, FB

Southern Conf. Athlete of the Year

1966 Chuck Albertson

1971 Phil Mosser

All-Yankee Conference

1993 Craig Staub, DT - 1st Wally Vale, OT - 1st Tom Walters, OG - 1st Chris Dawson, P - 1st Greg Applewhite, LB - 2nd Derek Fitzgerald, RB - 2nd Shawn Knight, QB - 2nd Corey Ludwig, WR - 2nd Tony Tomich, C - 3rd Mike Bertoni, DE - 3rd Eric Lambert, LB - 3rd

1994 Darren Sharper, S - 1st Shawn Knight, QB - 2nd Greg Applewhite, LB - 2nd Mike Tomlin, WR - 2nd Troy Keen, RB - 2nd Josh Beyer, G - 2nd Jude Waddy, LB - 3rd

Derek Fitzgerald, RB -1st 1995 Jason Miller, LB - 1st Josh Bever, OG - 1st Darren Sharper, S - 1st Jim Simpkins, DT - 2nd Charlie White, C - 2nd Stefon Moody, LB - 2nd Troy Keen, TB - 3rd Pete Coyne, DT - 3rd Mark McCain, KR - 3rd Brian Shallcross, K - 3rd Jude Waddy, LB - 3rd Terry Hammons, WR - 3rd

1996 Darren Sharper, S - 1st Josh Beyer, OG - 1st Mike Bertoni, DE - 1st Luke Cullinane, DE - 1st Alvin Porch, RB - 1st Mike Cook, QB - 1st Brian Giamo, DT - 2nd Mike McGowan, LB - 2nd Stefon Moody, LB - 2nd Jude Waddy, LB - 2nd Dan Rossentini, OG - 2nd Peter Coyne, DT - 3rd

All-Atlantic 10 Conference

1997 Ron Harrison, CB - 1st Dan Rossentini, OG - 1st Jude Waddy, LB - 1st Brian Shallcross, PK - 1st Luke Cullinane, DE - 1st Alvin Porch, RB - 2nd Greg Whirley, OT - 2nd Pete Coyne, DT - 2nd Sean McDermott, S - 3rd Kendrick Ashton, CB - 3rd

1998 Mike Cook, QB - 1st Greg Whirley, OL - 1st Mike Leach, P - 1st Raheem Walker, DL - 1st Mike Leach, TE - 2nd Hameen Ali, RB - 3rd Sean Reid, OT - 3rd Brett Sterba, K - 3rd

1999 Brett Sterba, K - 1st Mike Leach, P - 1st Mike Beverly, CB - 2nd Khari Reynolds, CB - 2nd Dave Conklin, WR - 2nd Chris Morris, C - 2nd Justin Solomon, DE - 2nd Chris Stahl, DE - 3rd Matt Mazefsky, OT - 3rd

2000 Matt Mazefsky, OT - 1st Brett Sterba, K - 1st Raheem Walker, DT - 1st Jimmy Cerminaro, FS - 2nd Todd Greineder, LB - 2nd Chris Rosier, WR - 2nd Chris Stahl, DE - 2nd David Corley, QB - 3rd M. Youssofi, LB - 3rd

2001 Dwight Beard, OT - 1st Rich Musinski, WR - 1st David Corley, QB - 2nd Marty Magerko, LB - 2nd Rich Musinski- RS - 2nd Mike Nagelin, PK - 2nd Chris Stahl, DE - 2nd Scott Tompkins, C - 2nd Margues Bobo, S - 3rd Brandon Johnson, TE - 3rd Chad Richards, DT - 3rd

2002 Dwight Beard, OT - 1st Rich Musinski, WR - 1st Billy Parker, CB - 1st David Corley, Jr., QB - 2nd Greg Kuehn, K - 2nd Corey Paxton, TE - 2nd M. Youssofi, LB - 2nd Margues Bobo, S - 3rd Paul Carpenter, LB - 3rd Ray Loffredo, OG - 3rd Jon Smith, RB - 3rd M. Washington, DL - 3rd

2003 Rich Musinski, WR - 1st Billy Parker, CB - 1st Marques Bobo, S - 2nd Paul Carpenter, LB - 2nd Greg Kuehn, K - 2nd Steve Stocki, OG - 2nd Lang Campbell, QB - 3rd Travis McLaurin, LB - 3rd Mike Mesi, P - 3rd

2004 Lang Campbell, QB - 1st Greg Kuehn, PK - 1st Stephen Cason, DB - 2nd Cody Morris, OL - 2nd Adam O'Connor, DE - 2nd D. Thompson, WR - 2nd Mike Mesi, P - 3rd Jon Smith, RB - 3rd Chris Ndubueze, LB - 3rd

2005 Elijah Brooks, RB - 2nd Pat Mulloy, C - 2nd Matt Trinkle, FB - 2nd Adam Bratton, TE - 2nd Greg Kuehn, PK - 2nd Cody Morris, OG - 3rd Stephen Cason, CB - 2nd Adam O'Connor, DE - 3rd



David Conklin ('00) was selected as the Yankee Conference Rookie of the Year in 1996.

National Semifinalists • 2004 & 2009

Elijah Brooks, RB - 2nd	
Cody Morris, OL - 2nd	
Joe Nicholas, WR - 3rd	
Chris Ndubueze, LB - 2nd	

All-Colonial Athletic Association

- 2007 Jake Phillips, OB 3rd Elliott Mack, WR - 3rd Brad Stewart, OL - 3rd Derek Cox, CB - 3rd
- 2008 Adrian Tracy, DE 1st Brian Pate, PK - 1st J. Grimes, KR - 1st, RB - 2nd Derek Cox, CB - 2nd Rob Varno, TE - 2nd Jake Phillips, QB - 3rd D.J. McAulay, WR - 3rd Josh Rutter, LB - 3rd David Miller, P - 3rd
- 2009 David Caldwell, S 1st J. Grimes, RB - 1st, KR - 3rd Sean Lissemore, DT - 1st Adrian Tracy, DE - 1st David Miller, P - 1st R.J. Archer, QB - 2nd D.J. McAulay, WR - 2nd C.J. Muse, OL - 2nd Rob Varno, TE - 2nd Jake Trantin, LB - 2nd B.W. Webb, CB - 2nd, PR - 3rd Brian Pate, PK - 2nd

AII-ECAC

- 1973 Joe Montgomery, C
- 1976 Jim Kruis, TB Hank Zimmerman, C
- Joe Manderfield, WR
- 1980 Steve McNamee, FS Kurt Wrigley, WR (Rookie of the Year)
- 1985 Stan Yagiello, QB Michael Clemons, RB Archie Harris, OT Bob Solderitch, C
- Michael Clemons, RB 1986 Ken Lambiotte, QB Archie Harris, OT Dave Pocta, LB
- 1987 Steve Christie, PK John Menke, OL
- 1988 Steve Christie, PK Scott Perkins, OL Harry Mehre, WR

- Steve Christie, PK/P Reggie White, OG Alan Garlic, DE
- 1990 Reggie White, OG Tyrone Shelton, RB Alan Garlic, DE
- 1991 Greg Kalinyak, OC Mark Tyler, DT
- Tom Walters, OG 1992 Palmer Scarritt, CB Derek Fitzgerald, TB (Rookie of the Year)
- 1993 Craig Staub, DT Wally Vale, OT Shawn Knight, QB Eric Lambert, LB Marc Richards, CB
- 1994 Darren Sharper, S Shawn Knight, QB Greg Applewhite, LB
- 1995 Josh Bever, OG Jason Miller, LB Darren Sharper, S Jim Simpkins, DT
- Darren Sharper, S 1996 Josh Bever, OG Mike Cook, OB Luke Cullinane, DE Brian Giamo, DT Mike McGowan, LB Alvin Porch, RB
- 1997 Pete Coyne, DT Dan Rossettini, OG Jude Waddy, LB Luke Cullinane, DL Sean McDermott, SS
- 1998 Mike Cook, QB Greg Whirley, OT Raheem Walker, DT Mike Leach, P
- 1999 Mike Leach, TE Matt Mazefsky, OT Brett Sterba, K Chris Stahl, DE
- Matt Mazefsky, OT 2000 Brett Sterba, PK
- 2001 Rich Musinski, WR - 1st
- 2002 Rich Musinski, WR - 1st
- 2004 Lang Campbell, QB - 1st

- Adrian Tracy, DE 1st Jonathan Grimes, RB (Rookie of the Year)
- Adrian Tracy, DE 1st 2009 B.W. Webb, CB/PR (Rookie of the Year)

All-Southern Conference

- 1941 Garrard Ramsey, G Harvey Johnson, B
- 1942 Garrard Ramsey, G Marvin Bass, T Glenn Knox, E Harvey Johnson, B
- John Clowes, G 1944
- 1945 Knox Ramsey, T
- 1946 Knox Ramsey, G Jack Cloud, B
- 1947 Bob Steckroth, E Knox Ramsey, G Tommy Thompson, C Jack Cloud, B Harry Caughron, T Ralph Sazio, T
- 1948 Tommy Thompson, C Jack Cloud, B Harry Caughron, T Lou Hoitsma, E Jack McDowell, G Lou Creekmur, T
- 1949 Vito Ragazzo, E George Hughes, G Buddy Lex, B
- Ed Mioduszewski, B Sam Lupo, G Ted Filer, C Jerry Sazio, LB
- Linwood Cox, G Ed Mioduszewski, B
- 1953 George Parazzo, T Bill Bowman, B
- 1954 Jerry Sazio, LB
- 1955 Walt Brodie, E Bob Lusk, T
- 1956 Walt Brodie, E Charlie Sidwell, B
- Elliott Schaubach, T 1957 Bill Rush, C Larry Peccatiello, E

- Mike Lashley, T
- Eric Erdossy, G
- 1962 John Sapinsky, T Bob Soleau, G
- Bob Soleau, G 1963
- 1964 Scot Swan, DB George Pearce, DE Craig Smith, OG Jeff Craig, OT
- 1965 George Pearce, OE Tom Feola, C Tony Buccino, DT Jim LoFrese, DHB Bob Gadkowski, LB
- 1966 Chuck Albertson, E Bob Gadkowski, DE Adin Brown, LB Joe Nielson, DT
- Bob Gadkowski, DE 1967 Adin Brown, LB Chip Young, DB Brad Cashman, T Jim Cavanaugh, E
- Bob Herb, C 1968 Ralph Beatty, T Terry Morton, HB Jim Barton, S Burt Waite, LB
- 1969 Bob Herb, C Tom Duffey, S
- 1970 Phil Mosser, FB Paul Scolaro, S Wally Ake, LB Jackson Neall, G Bob Herb, C
- 1971 Phil Mosser, FB Paul Scolaro, S David Knight, E Jackson Neall, G
- 1972 Joe Montgomery, C Terry Regan, K Ron Chappell, DE Stan Victor, OG Paul Scolaro, S David Knight, E
- Joe Montgomery, C Russell Brown, P Dick Pawlewicz, TE
- Bill Deery, QB 1974 Dick Pawlewicz, TE Mike Stewart, SS

Tribe Football

National Semifinalists • 2004 & 2009

1976	Tom Rozantz, QB Ken Cloud, TE Jim Kruis, TB	1993
	Bruno Schmalhofer, DE	2007
	s <i>Illustrated</i> Silver Anniversary nerica Team	2009
	John W. Tuthill, E	2010
1936	Dan Edmondson, HB	NFL 1996
1937	Walter Zable, E	
1940	Col. Seymour Schwiller, G	"Ted
Jacob : 1950	s Blocking Trophy Lou Creekmur, T	1987 Th
1962	Bob Soleau, G	citize outs earn
1963	Bob Soleau, G	W&
1970	Bob Herb, C	
1971	Jackson Neall, G	Las 2004
	uth - First Team	2005
1980	, ,	Mag
1981	Steve Dowdy, LB Doug Martini, OG	2005
	Jerome Watters, DB	Blue 1942
1982	Steve Zeuli, DT	
	i ia Sports Hall of Fame Gerrard S. Ramsey	1945
1975	Tommy Thompson	1946
1978	Eric Tipton Dr. John B. Todd	1949
1979	Otis W. Douglas	4055
1981	Marvin Bass	1952
1982	Glenn Knox	1974
1983	H. Lester Hooker, Jr.	1978
	George S. Hughes	1986
1984	Jack Cloud Meb Davis	1991
1986	Buddy Lex	1999
1986	William "Pappy" Gooch	Coll 1943
1989	Lou Creekmur	
1990	S.B. Eason	1946
		1 10 10

	Pacific
1993	Vito Ragazzo Paul Webb
2007	Charlie Sumner
2009	Harry "Red" Caughron
2010	Larry Peccatiello
NFL H 1996	all of Fame Lou Creekmur
Honor 1987 The presen citizen outsta	y" Award-NCAA's Highest Walter J. Zable '37 Theodore Roosevelt Award is ted annually to a distinguished of national reputation and nding accomplishment who has I a varsity award.
W&N	l Players in Bowl Games
Las Ve 2004	e gas All-American Classic Lang Campbell, QB
2005	Stephen Cason, CB
Magn 2005	olia Grid-Iron Classic Stephen Cason, CB
Blue- 0 1942	Gray All-Star Football Classic Harvey Johnson, B Garrard Ramsey, G
1945	Doc Holloway, G
1946	Mel Wright, T
1949	George Hughes, G Jack Cloud, FB Buddy Lex, B Lou Creekmur, T
1952	Ed Mioduszewski, B
1974	Dick Pawlewicz, TE
1978	Tom Rozantz, QB
1986	Archie Harris, T
1991	Chris Hakel, QB
1999	Scot Osborne, TE
Colleg 1943	je-NFL All-Star Game Garrard Ramsey, G Harvey Johnson, HB
1946	Garrard Ramsey, G

1948

Knox Ramsey, G

1949	Tommy Thompson, C	Rotar 2002	y Gridiron Classic Dwight Beard, OL
1950	Lou Creekmur, T		,
1950	George Hughes, G	Texas 2009	vs. The Nation All-Star Gam Sean Lissemore, DT Adrian Tracy, DE
North 1951	- South Shrine Game Ed Weber, HB Vito Ragazzo, E	Academic Awards	
1953	Bill Bowman, FB	Acade 1974	emic All-America John Gerdelman, FB -1st
1964	Bob Soleau, G	1975	Ken Smith, DB - 1st
1965	George Pearce, E	1976	Ken Smith, DB - 1st
1972	David Knight, FL	1977	Ken Smith, DB - 1st
1973	Joe Montgomery, C	1978	Rob Muscalus, TE - 1st
1991	Chris Hakel, QB	1979	Clarence Gains, TB - 2nd
East-\ 2007	West Shrine Game Drew Atchison, TE	1981	Steve Dowdy, LB - 2nd
		1983	Mark Kelso, FS - 1st
AII-A r 1974	nerican Bowl Rick Pawlewicz	1984	Mark Kelso, FS - 1st
1990	Reggie White, OG	1986	Ken Lambiotte, QB - 2nd
Senio 1950	r Bowl Jack Cloud, FB Lou Creekmur, T	1988	Chris Gessner, CB - 1st
1930		1990	Jeff Nielsen, LB - 1st Greg Kalinyak, C - 2nd
1951	Vito Ragazzo, E	1991	Jeff Nielsen, LB - 2nd
1953	Ed Mioduszewski, B	1992	Craig Staub, DT - 2nd
1964 1990	T.W. Alley, T Steve Christie, PK	1993	
			Craig Staub, DT - 1st
		2001	Bryce Lee, WR - 2nd



Larry Peccatiello ('58) was inducted into the Virginia Sports Hall of Fame in 2010.

A-10 Academic Team

1997 Brian Shallcross, PK
Pete Coyne, DT
Sean McDermott, S
Sean Reid, OT
Justin Solomon, DE

1998 Mike Leach, P/TE Matt Mazefsky, OT Sean Reid, OT Greg Whirley, OL Mike Beverly, CB Justin Solomon, DE

1999 Mike Leach, P/TE Matt Mazefsky, OT Justin Solomon, DE

2000 Martin Magerko, DB Matt Mazefsky, OT Corey Paxton, HB Daron Pope, QB/P Matt Sanger, HB

2001 Eric Bengaard, DT Bryce Lee, WR Martin Magerko, LB Marc Matthie, LB Mike Nagelin, PK Corey Paxton, TE

2002 Corey Paxton, TE Lang Campbell, QB Corey Patterson, DB

2003 Lang Campbell, QB Corey Patterson, DB

2004 Lang Campbell, QB Corey Davis, WR Ryan Nickell, LB Corey Patterson, DB Craig Patterson, DB Jon Shaw, SS Matt Trinkle, TE

2005 Brian Neely, DT Ryan Nickell, LB Jon Shaw, SS Matt Trinkle, TE

2006 Sheldon Alexander, DB Drew Atchison, TE Corey Davis, WR Luke Hiteshew, OL Eric O'Brien, OL Zach Stout, DB Matt Trinkle, TE

Atlantic 10 Scholar-Athlete of the Year

2004 Lang Campbell, QB

CAA Academic Team

2007 Graham Falbo, FB Luke Hiteshew, OL Tim Kelley, OL Eric O'Brien, OL Brian Pate, PK Tom Schonder, RB

2008 Luke Hiteshew, OL Eric O'Brien, OL Brian Pate, PK Thomas Schonder, RB

2009 Sheldon Alexander, LB Chase Hill, WR Andy Topping, TE/LS

All-Southern Scholastic Team

1955 Denys Grant, G

1956 Denys Grant, G Charlie Sidwell, HB

1957 Denys Grant, G Bill Rush, C

1959 Ben Johnson, E Laurent Kardatzke, FB

1960 Bob Stoy, QB Loye Bechtold, T Joe Poist, E

1962 Dennis O'Toole, E

1963 Bill Corley, E

Postgraduate Scholarship Winners

1978 Ken Smith (NCAA)

1980 Clarence E. Gaines (NCAA)

1985 Mark Kelso (NCAA)

1986 Ken Lambiotte (NFF)

1988 Chris Gessner (NFF)

1990 Reggie White (NFF)

1993 Craig Staub (NFF)

NFF = National Football Foundation

Disney Spirit Award

2000 Hameen Ali III



Luke Hiteshew ('09) distinguished himself in the classroom and earned CAA All-Academic Team honors in 2007 and 2008.



In addition to winning the Payton Award, Lang Campbell ('05) earned A-10 All-Academic Team honors three times.



Craig Staub ('94) was awarded with a National Football Foundation Postgraduate Scholarship following his playing career at W&M.



Brian Pate ('10) established a single-season school record with 23 made field goals as a senior.



Adrian Tracy ('10) equaled a single-season school record set by Luke Cullinane ('97) with 12 sacks as a senior.

Scoring

Most Points

Game: 36, Bill Palese vs. Bridgewater, 1931

Season: 114, Greg Kuehn, 2004

114, Robert Green, 1990

Career: 343, Greg Kuehn (PK), 2002-05

279, Steve Christie (PK), 1985-89 270, Jack Cloud (RB), 1946-49

27 0/ Jack Cloud (

Most Touchdowns

Game: 6, Bill Palese vs. Bridgewater, 1931

Season: 19, Robert Green, 1991 **Career**: 45, Jack Cloud, 1946-49

Most PATs

Game: 9, Brian Pate at VMI, 2007

Season: 57, Greg Kuehn, 2004 **Career**: 166, Greg Kuehn, 2002-05

128, Brian Shallcross, 1994-97

Consecutive Made: 99, Greg Kuehn, 2002-04

Most Field Goals

Game: 4, Brian Pate at Virginia, 2009

4, Brett Sterba vs. Northeastern, 2000

4, Brian Shallcross vs. Villanova, 1995

4, Chris Dawson vs. Lehigh, 1992

Season: 23, Brian Pate, 2009

Career: 59, Greg Kuehn, 2002-05

57, Steve Christie, 1986-89

Total Offense

Most Yards

Game: 462, Jake Phillips vs. Delaware, 2007 **Season**: 4305, Lang Campbell, 2004

Career: 10948, Dave Corley, 1999 - 2002

Rushing

Rushing Attempts

Game: 37, Wes Meeteer vs. Davidson, 1969

37, Troy Keen, vs. Northeastern, 1994

37, Derek Fitzgerald vs. Penn, 1995

Season: 277, Jonathan Grimes, 2009

Career: 720, Derek Fitzgerald, 1995-98

Rushing Yards

Game: 257, Phil Mosser vs. Ohio Wesleyan, 1970

Season: 1408, Robert Green, 1990

Career: 3744, Derek Fitzgerald, 1995-98

<u>Passing</u>

Attempts

Game: 55, R.J. Archer at Villanova, 2009

Season: 455, Lang Campbell, 2004

Career: 1246, Stan Yagiello, 1981-85

Completions

Game: 35, R.J. Archer at Villanova, 2009

35, Dave Murphy vs. Rutgers, 1983

Season: 298, Lang Campbell, 2004

Career: 737, Stan Yagiello, 1981-85

Passing Yards

Game: 433, Jake Phillips vs. Delaware, 2007

Season: 3988, Lang Campbell, 2004

Career: 9805, Dave Corley, 1999-2002

Completion Percentage

Season: 69.4, Shawn Knight, 1993

Career: 65.5, Shawn Knight, 1991-94

Pass Efficiency

Season: *204.6, Shawn Knight, 1993

Career: *170.77, Shawn Knight, 1991-94

* NCAA FCS records

Touchdown Passes

Game: 6, Shawn Knight vs. Maine, 1993

Season: 30, Lang Campbell, 2004

Career: 73, Dave Corley, 1999-2002

Receiving

Receptions

Game: 13, Glen Bodnar vs. Colgate, 1984

13, Rich Musinski vs. URI, 2003

Season: 79, Dominique Thompson, 2004

Career: 223, Rich Musinski, 2000-2003

Receiving Yards

Game: 244, D. Thompson, vs. UD, 2004

Season: 1585, Dominique Thompson, 2004

Career: 4168, Rich Musinski, 2000-2003

Yards per Catch (500-yd. min.)

Season: 25.5, Mike Tomlin, 1992

Career: 20.1, Mike Tomlin, 1991-1994

TD Receptions

Game: 4, Dom. Thompson, vs. Delaware, 2004

4, Corey Ludwig vs. Maine, 1993

4, Vito Ragazzo vs. WFU, 1949

Season: 15, Vito Ragazzo, 1947

Career: 31, Rich Musinski, 2000-03

<u>Defense</u>

Sacks

Game: 6.0, Walt Brodie vs. VMI, 1955

3.5, Luke Cullinane vs. VU, 1996

Season: 12, Adrian Tracy, 2009

12, Luke Cullinane, 1996

Career: 31, Adrian Tracy, 2006-09

Interceptions

Game: 4, Jack Bruce vs. Richmond, 1947

Season: 10, Jack Bruce, 1947

10, Darren Sharper, 1996

Career: 24, Darren Sharper, 1993-96



Cameron Dohse's 98-yard touchdown catch in the NCAA Semifinals at Villanova set an NCAA Playoff and school record.



The Tribe defense set a school record by limiting Rhode Island to -46 rushing yards last fall.

· Individual Long Plays ·

Rush from Scrimmage

95 yds John Truehart vs. E&H, 1934

Pass Completion

98 yds R.J. Archer to Cameron Dohse

at Villanova, 2004 (NCAA Semifinals)

Punt

77 yds Russell Brown, 1972

Joe Agee, 1975

Jack Freeman, 1942

Punt Return

101 yds Dale Worrall vs. Bridgewater, 1932

Kickoff Return

100 yds Dick Pawlewicz vs. UVa, 1974

Run with Fumble

91 yds Meb Davis vs. Columbia, 1926

Run with Interception

93 yds Marvin Graham vs. Va Tech, 1946

Field Goal

53 yds Steve Christie vs. ETSU, 1987

Steve Christie vs. UVa, 1988 Brett Sterba vs. Delaware, 2000

Team Records

Most Points Scored

Game: 95, vs. Bridgewater, 1931

Season: 486, 2004

Most Points Allowed

Game: 93, by Delaware, 1915

Season: 427, 2007

Most Yards Gained

Game: 681, vs. Richmond, 1991

Season: 6438, 1990

Most Plays

Game: 100 vs. Virginia Tech, 1971

Season: 1004, 1990

Rushing Yards

Game: 453 vs. Ohio Wesleyan, 1970

Season: 3024, 1990

Pass Attempts

Game: 55 at Villanova, 2009

and vs. Virginia Tech, 1982

Season: 473, 2004

Pass Completions

Game: 35 at Villanova, 2009

and vs. Rutgers, 1983

Season: 305, 2004

Passing Yards

Game: 498 vs. VMI, 1997

Season: 4,072, 2004

First Downs

Game: 36 vs. VMI, 1991; vs. VMI, 1993

Season: 324, 1990

Most Interceptions

Game: 7 vs. George Washington, 1942

Season: 25, 1972

Team Passing Yards

1. 498 yds. vs. VMI, 1997

2. 433 yds. vs. Delaware, 2007

3. 426 yds. vs. Northeastern, 2000

4. 421 yds at Towson, 2007

5. 414 yds. vs. Miami (Ohio), 1982

Team Rushing Yards

1. 453 yds. vs. Ohio Wesleyan, 1970

2. 433 yds. vs. Villanova, 1993

3. 419 yds. vs. Delaware, 1973

4. 417 yds. vs. Richmond, 1974

5. 413 yds. vs. VMI, 1993

Best Defense Vs. The Run

1. -46 yds. at Rhode Island, 2009

2. -39 yds. vs. Colgate, 1988

-39 yds. vs. Villanova, 1996

4. -11 yds. vs. Quantico, 1967

5. -6 yds. vs. Weber State, 2009

-6 yds vs. Liberty, 2005

-6 yds. vs. Villanova, 1993

8. -2 yds. vs. Delaware, 2009

Best Defense Vs. The Pass

9 yds. vs. Massachusetts, 1995
 9 yds. vs. East Carolina, 1980
 9 yds. vs. Appalachian St., 1976

4. 10 yds. vs. Furman, 1999

5. 11 yds. vs. VMI, 1993

Consecutive ...

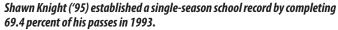
Victories: 9, 1985-86 **Losses**: 9, 1956-57

Shutouts: 5, 1923; 1930-31; 1941 Shutouts in one season: 7, 1928 Southern Conference wins: 7, 1970-71 Yankee Conference wins: 9, 1993-94

A-10 wins: 7, 2003-2004 **CAA wins:** 5, 2008; 2009 **Games scored**: 139, 1997-

Games without a victory: 12, 1955-57







Dominique Thompson ('05) set single-season school records for receptions (79) and receiving yards (1,585) in 2004.

PASSING YARDS

- 1. 3988, Lang Campbell, 2004
- 2. 3414, Chris Hakel, 1990
- 3. 3166, Mike Cook, 1996
- 4. 3028, Mike Cook, 1998
- 5. 2974, Chris Hakel, 1991
- 6. 2962, Stan Yagiello, 1985
- 7. 2808, Dave Corley, Jr., 2001
- 8. 2801, Jake Phillips, 2007 2801, Stan Yagiello, 1984
- 10. 2778, R.J. Archer, 2009

PASSES ATTEMPTED

- 1. 455, Lang Campbell, 2004
- 2. 433, R.J. Archer, 2009
- 3. 428, Stan Yagiello, 1984
- 4. 414, Chris Hakel, 1990
- 5. 413, Stan Yagiello, 1985
- 6. 385, Ken Lambiotte, 1986
- 7. 370, Mike Cook, 1998
- 8. 362, Mike Cook, 1996
- 9. 357, Chris Hakel, 1991
- 10. 336, Jake Phillips, 2007

PASSES COMPLETED

- 1. 298, Lang Campbell, 2004
- 2. 261, R.J. Archer, 2009
- 3. 261, Stan Yagiello, 1984
- 4. 246, Mike Cook, 1998
- 5. 245, Chris Hakel, 1990
- 6. 240, Stan Yagiello, 1985
- 7. 233, Ken Lambiotte, 1986
- 8. 232, Chris Hakel, 1991
- 9. 210, Mike Cook, 1996
- 10. 200, Dave Corley, Jr., 2002

TOUCHDOWN PASSES

- 1. 30, Lang Campbell, 2004
- 2. 26, Mike Cook, 1998
 - 26, Mike Cook, 1996
- 4. 23, Kenny Lambiotte, 1986
 - 23, Stan Yagiello, 1985
- 6. 22, Shawn Knight, 1993
 - 22, Chris Hakel, 1990
 - 22, Lang Campbell, 2003
- 9. 21, Jake Phillips, 2008
 - 21, Dave Corley, Jr., 2002
 - 21, Dave Corley, Jr., 2001

COMPLETION PERCENTAGE

- 1. .694, Shawn Knight, 1993
- 2. .665, Mike Cook, 1998
- 3. .655, Lang Campbell, 2004
- 4. .650, Chris Hakel, 1991
- 5. .644, Shawn Knight, 1994
- 6. .641, Jake Phillips, 2005
- 7. .639, Lang Campbell, 2003
- 8. .636, Shawn Knight, 1993 .636, Dave Murphy, 1983
- 10. .614, Mike Cook, 1997

TOUCHDOWN RECEPTIONS

- 1. 15, Vito Ragazzo, 1949
- 2. 13, Dominique Thompson, 2004
- 3. 12, Rich Musinski, 2001
 - 12, Josh Whipple, 1996
- 5. 10, Ned Carr, 1966
- 6. 9, Rich Musinski, 2002
 - 9, Chris Rosier, 1998
 - 9, Dave Conklin, 1996
 - 9, Corey Ludwig, 1993
- 10. 8, D.J. McAulay, 2008
 - 0, D.J. MICAUIAY, 2000
 - 8, Joe Nicholas, 2006
 - 8, Mark Compher, 1990
 - 8, Harry Mehre, 1987 8, Harry Mehre, 1986

- RECEIVING YARDS
 - 1585, Dominique Thompson, 2004
 - 1393, Rich Musinski, 2001
 - 3. 1180, Mark Compher, 1990
 - 4. 1140, Rich Musinski, 2002
 - 5. 1110, Ron Gillam, 19856. 1096, Josh Whipple, 1996
 - 7. 950, Corey Ludwig, 1993
 - 8. 930, Mike Sutton, 1983
 - 9. 925, David Conklin, 1998
 - 10. 911, Kurt Wrigley, 1982

RECEPTIONS

- 1. 79, Dominique Thompson, 2004
- 2. 73, Michael Clemons, 1986
- 3. 70, Michael Clemons, 1985
- 4. 69, Ron Gillam, 1985
 - 69, Glen Bodnar, 1984
- 6. 67, Chuck Albertson, 1966
- 7. 66, Joe Nicholas, 2004
 - 66, Mike Sutton, 1983
- 9. 65, Josh Whipple, 1996
- 10. 64, Mark Compher, 1990

RUSHING YARDS

- 1. 1408, Robert Green, 1990
- 2. 1316, Alvin Porch, 1997
- 3. **1294, Jonathan Grimes, 2009**
- 4. 1286, Phil Mosser, 1970
- 5. 1223, Derek Fitzgerald, 1995
- 6. 1210, Alvin Porch, 1996
- 7. 1175, Troy Keen, 1994
- 8. 1164, Jim Kruis, 1976
- 9. 1118, Michael Clemons, 1986
- 10. 1101, Derek Fitzgerald, 1993

RUSHING TOUCHDOWNS

- 1. 19, Robert Green, 1990
- 2. 15, Jon Smith, 2004
- 3. 14, Trov Keen, 1993
- 4. 13, Jon Smith, 2001 13, Robert Green, 1991
- 6. 12, Troy Keen, 1994
- 7. 11, Derek Fitzgerald, 1992 11, Chris Hakel, 1990
- 10, Derek Fitzgerald, 1993
 10, Troy Keen, 1995
 10, Michael Clemons, 1986
 10, John Gerdelman, 1974
 10, Phil Mosser, 1971

ALL-PURPOSE YARDS

- 1. 2043, Jonathan Grimes, 2009
- 2. 1953, Michael Clemons, 1986
- 3. 1880, Michael Clemons, 1985
- 4. 1782, Jonathan Grimes, 2008
- 5. 1763, Robert Green, 1999
- 6. 1520, Alvin Porch, 1997
- 7. 1453, Alvin Porch, 1996
- 8. 1404, Derek Fitzgerald, 1995
- 9. 1355, Derek Fitzgerald, 1993
- 10. 1350, Tyrone Shelton, 1990

TOTAL OFFENSE

- 1. 4305, Lang Campbell, 2004
- 2. 3466, Chris Hakel, 1990
- 3. 3159, Mike Cook, 1996
- 4. 3143, David Corley, Jr., 2001
- 5. 3057, Mike Cook, 1998
- 6. 3033, R.J. Archer, 2009
- 7. 3013, Stan Yagiello, 1985
- 8. 2993, Jake Phillips, 2007
- 9. 2950, Chris Hakel, 1991
- 10. 2939, David Corley, Jr., 2000

SCORING

- 114, Greg Kuehn, 2004
 114, Robert Green, 1990
- 3. 108, Brian Pate, 2009
- 4. 102, Jack Cloud, 1947
- 5. 99, Red Maxey, 1930
- 6. 96, Michael Clemons, 1986
- 7. 90, Steve Christie, 1989 90, Vito Ragazzo, 1949
- 9. 89, Dan Mueller, 1990
- 10. 86, Brett Sterba, 1999

FIELD GOALS

- 1. 23, Brian Pate, 2009
- 2. 21, Steve Christie, 1989
- 3. 19, Greg Kuehn, 2004
- 4. 18, Brett Sterba, 1999
- 5. 17, Brett Sterba, 2000
- 6. 15, Brian Shallcross, 1997
 - 15, Steve Christie, 1998 14, Brian Shallcross, 1995
 - 14, Greg Kuehn, 2002
 - 14, Dan Mueller, 1990



Robert Green ('92) established a single-season school record for touchdowns when he found the end zone 19 times in 1990.

PUNTING AVERAGE

- 1. 44.4, Mike Leach, 1998
- 42.8, Russell Brown, 1971
 42.8, Buddy Lex, 1942
- 4. 42.4, Steve Christie, 1988
- 5. 41.7, Dan Darragh, 1965

TACKLES

- 1. 244, Dave Pocta, 1986
- 2. 190, Dave Pocta, 1985
- 3. 146, Jim McHeffey, 1984
- 4. 144, Owen Costello, 1981
- 5. 143, Kerry Gray, 1988 143, Jeff Hosmer, 1976
- 7. 141, Mark Kelso, 1983
- 8. 139, Jim Ryan, 1976
- 9. 138, Brad Uhl, 1987 138, Karl Wernecke, 1984

PUNT RETURN AVERAGE

(Minimum 10 Returns)

- 1. 21.3, Jack Yohe, 1953
- 2. 19.2, Tommy Korczowki, 1948
- 3. 18.7, Chip Young, 1966
- 4. 17.1, Rich Musinski, 2001
- 5. 16.4, Derek Cox, 2008
- 6. 13.5, Buddy Lex, 1947
- 7. 13.2, Komlan Lonergan, 1998
- 8. 13.0, Charlie Sidwell, 1955
- 9. 12.2, Palmer Scarritt, 1992
- 10. 11.8, Jack Bruce, 1947

PUNT RETURN YARDS

- 1. 500, Darren Sharper, 1996
- 2. 415, Palmer Scarritt, 1992
- 333, Darren Sharper, 1995
 330, Michael Clemons, 1986
- 5. 317, Jack Bruce, 1947

KICKOFF RETURN AVERAGE

- 1. 28.4, Dick Pawlewicz, 1974
- 2. 25.5, Michael Clemons, 1985
- 3. 24.6, James Blocker-Bodley, 1990
- 4. 24.5, Jonathan Grimes, 2008
- 5. 24.3, David Caldwell, 2007 24.3, Dick Pawlewicz, 1973

KICKOFF RETURN YARDS

- 1. 743, Komlan Lonergan, 1999
- 2. 617, Phil Mosser, 1971
- 3. 587, Dave Scanlon, 1982
- 4. 584, Dick Pawlewicz, 1973
- 5. 572, Eddie Davis, 1987

INTERCEPTIONS

- 1. 10, Darren Sharper, 1996 10, Jack Bruce, 1947
- 3. 8, B.W. Webb, 2009
 - 8, Steve McNamee, 1980
 - 8, Dick Kern, 1963
- 5. 7, Ron Harrison, 1997
 - 7, Darren Sharper, 1995
 - 7, Darren Sharper, 1994
 - 7, Mark Kelso, 1983
 - 7, Paul Scolaro, 1972
- 10. 6, Six players, last Kelso, 1981

RUSHING YARDS

- 1. 3744, Derek Fitzgerald, 1992-95
- 2. 3543, Robert Green 1988-90
- 3. 2949, Troy Keen, 1992-95
- 4. 2750, Alvin Porch, 1994-97
- 5. 2546, Jon Smith, 2001-04
- 6. 2536, Elijah Brooks, 2004-06
- 7. 2534, Tyrone Shelton, 1987-90
- 8. 2404, Jim Kruis, 1975-77
- 9. 2401, Bill Deery, 1972-74
- 10. 2223, Jonathan Grimes, 2008-

RUSHING TOUCHDOWNS

- 1. 42, Troy Keen, 1992-95
- 2. 40, Robert Green, 1988-90
- 3. 39, John Smith, 2001-04
- 4. 32, Derek Fitzgerald, 1992-95
- 5. 22, Elijah Brooks, 2004-06
- 6. 20, Michael Clemons, 1983-86
- 7. 19, David Corley, Jr., 1999-02 19, Bill Deery, 1972-74 19, Phil Mosser, 1970-71
- 10. 18, Jake Phillips, 2005-08

ALL-PURPOSE YARDS

- 1. 4613, Robert Green, 1988-90
- 2. 4535, Derek Fitzgerald, 1992-95
- 3. 4448, Michael Clemons, 1983-86
- 4. 4124, Troy Keen, 1992-95
- 3825, Jonathan Grimes, 2008-
- 3215, Alvin Porch, 1994-97
- 7. 2985, Tyrone Shelton, 1987-80

PASSING YARDS

- 1. 9805, David Corley, Jr., 1999-02
- 8249, Stan Yagiello, 1981-85
- 7371, Jake Phillips, 2005-08
- 4. 7295, Mike Cook, 1995-98 5. 7025, Chris Hakel, 1988-91
- 6494, Lang Campbell, 2001-04
- 5705, Shawn Knight, 1991-94
- 4536, Chris Garrity, 1979-81
- 4019, Tom Rozantz, 1975-78
- 10. 3361, Dan Darragh, 1965-67

TOTAL OFFENSE

- 1. 10948, David Corley, Jr., 1999-02
- 8168, Stan Yagiello, 1981-85
- 7983, Jake Phillips, 2005-08
- 4. 7245, Mike Cook, 1995-98
- 5. 7149, Lang Campbell, 2001-04
- 6. 7058, Chris Hakel, 1988-91
- 6408, Shawn Knight, 1991-94 7.
- 5385, Tom Rozantz, 1975-78
- 4589, Bill Deery, 1972-74
- 10. 4320, Chris Garrity, 1979-81

PASS ATTEMPTS

- 1. 1246, Stan Yagiello, 1981-85
- 2. 1168, David Corley, Jr., 1999-02
- 3. 972, Jake Phillips, 2005-08
- 4. 913, Chris Garrity, 1979-81
- 5. 872, Mike Cook, 1995-98

- 869, Chris Hakel, 1988-91
- 763, Lang Campbell, 2001-04
- 696, Tom Rozantz, 1975-78
- 580, Shawn Knight, 1991-94
- 10. 535, Dan Darragh, 1965-67

PASS COMPLETIONS

- 1. 737, Stan Yagiello, 1981-85
- 2. 676, David Corley, Jr., 1999-02
- 3. 568, Jake Phillips, 2005-08
- 4. 540, Mike Cook, 1995-98
- 5. 523, Chris Hakel, 1988-91
- 6. 495, Lang Campbell, 2001-04
- 7. 407, Chris Garrity, 1979-81
- 8. 380, Shawn Knight, 1991-94
- 315, Tom Rozantz, 1975-78
- 10. 289, R.J. Archer, 2006-09

COMPLETION PERCENTAGE

- 1. 65.5, Shawn Knight, 1991-94
- 2. 64.9, Lang Campbell, 2001-04
- 3. 61.9, Mike Cook, 1995-98
- 4. 60.5, Kenny Lambiotte, 1985-86
- 5. 60.2, Chris Hakel, 1988-91
- 6. 59.9, Dave Murphy, 1980-83
- 7. 59.5, R.J. Archer, 2006-09
- 8. 59.1, Stan Yagiello, 1981-85
- 9. 58.4, Jake Phillips, 2005-08
- 10. 57.9, David Corley, Jr., 1999-02 57.9, John Brosnahan, 1987-88

TOUCHDOWN PASSES

- 1. 73, David Corley, Jr., 1999-02
- 62, Mike Cook, 1995-98
- 3. 57, Jake Phillips, 2005-08
- 4. 54, Lang Campbell, 2001-04
- 5. 51, Stan Yagiello, 1982-85
- 6. 46, Shawn Knight, 1991-94
- 43, Chris Hakel, 1988-91 36. Buddy Lex. 1946-49
- 30, Dan Darragh, 1965-67
- 10. 27, Chris Garrity, 1979-81

TOUCHDOWN RECEPTIONS

- 1. 31, Rich Musinski, 2000-03
- 27, Dave Conklin, 1996-99
- 26, Harry Mehre, 1985-88
- 20, Mike Tomlin, 1991-94 20, Joe Nicholas, 2004-07
- 19, Chris Rosier, 1997-00
- 18, Vito Ragazzo, 1948-50
- 17, Josh Whipple, 1994-96 16, Dominique Thompson, 2001-04
- 10. 15, Kurt Wrigley, 1980-82

RECEPTIONS

- 1. 223, Rich Musinski, 2000-03
- 2. 190, Dave Conklin, 1996-99
- 3. 175, Jeff Sanders, 1981-84
- 4. 174, Chris Rosier, 1997-00 5. 172, Michael Clemons, 1983-86
- 166, Joe Nicholas, 2004-07
- 161, Harry Mehre, 1985-88

- 145, Glenn Bodnar, 1982-84
- 9. 141, Kurt Wrigley, 1980-82
- 10. 140, Terry Hammons, 1991, 1993-95 140, Corey Ludwig, 1990-93

RECEIVING YARDS

- 1. 4168, Rich Musinski, 2000-03
- 2. 3269, Dave Conklin, 1996-99
- 3. 2884, Chris Rosier, 1997-00
- 4. 2748, Harry Mehre, 1985-88
- 5. 2352, Jeff Sanders, 1981-84 6. 2349, Corey Ludwig, 1990-93
- 7. 2278, Joe Nicholas, 2004-07
- 8. 2134, Terry Hammons, 1991, 1993-95
- 9. 2123, Dominique Thompson, 2001-04
- 10. 2054, Mike Tomlin, 1991-94

INTERCEPTIONS*

- 1. 24, Darren Sharper, 1993-96
- 2. 20, Mark Kelso, 1982-84
- 3. 17, Ron Harrison, 1994-97
- 4. 15, Paul Scolaro, 1970-72 15, Jack Bruce, 1946-48
- 6. 13, Steve McNamee, 1978-80
- 7. 12, Greg Wharton, 1985-87
- 8. 11, Billy Parker, 1999-03
 - 11, Palmer Scarritt, 1989-92
 - 11. Mike Stewart, 1972-74 11, Chip Young, 1965-67
- *Interception records incomplete prior to 1957

FIELD GOALS

- 1. 59, Greg Kuehn, 2002-05
- 3. 55, Brian Pate, 2006-2009
- 48, Brian Shallcross, 1994-97
- 6. 30, Brian Morris, 1982-85
- 8. 22, Chris Dawson, 1991-93
- 10. 14, Dan Mueller, 1988-91

- FIELD GOAL PERCENTAGE 1. .807, Brett Sterba, 1998-00
- .778, Dan Mueller, 1988-91
- .687, Steve Christie, 1986-89
- 4. .672, Brian Pate, 2006-09 5. .667, Brian Morris, 1982-85

- 1. 1772, Komlan Lonergan, 1998-01
- 1600, James Blocker-Bodley, 1990-93
- 4. 1292, Ron Harrison, 1994-97
- 5. 1069, Keith Best, 1978-80

PUNT RETURN YARDS

- 1. 1027, Darren Sharper, 1993-96
- 3. 521, Chip Young, 1965-67
- 5. 495, Charlie Sidwell, 1955-57

- 57, Steve Christie, 1986-89 2.
- 5. 46. Brett Sterba. 1998-00
- 7. 26, Steve Libassi, 1976-79
- 17, Terry Regan, 1972-74

- 2. 797, Palmer Scarritt, 1989-92
- 4. 508, Jack Bruce, 1947-48

Top Passing Performances

- 433, Jake Phillips vs. Delaware, 8/30/07
- 426, David Corley, Jr. vs. Northeastern, 10/28/00
- 409, Mike Potts at Towson, 11/4/06
- 406, Stan Yagiello vs. JMU, 9/28/85
- 401, David Murphy at Marshall, 11/5/83 5.
- 399, Chris Garrity at ECU, 11/14/81 6.
- 7. 385, Greg DeGennaro at Bucknell, 9/20/86
- 383, Kenny Lambiotte vs. Colgate, 9/6/86
- 381, Mike Cook at N. Iowa, 12/7/96*
- 10. 378, Lang Campbell vs. Northeastern, 10/2/04
- 11. 373, Mike Cook vs. UNH, 10/24/98
- 12. 368, Lang Campbell at Liberty, 10/9/04
- 13. 360, Dave Murphy vs. Rutgers, 10/22/83
- 14. 355, Lang Campbell at Delaware, 10/23/04
- 15. 354, R.J. Archer at Villanova, 10/3/09
- 16. 352, Mike Cook at Ga. Southern, 9/6/97
- 17. 346, David Corley, Jr. vs. VMI, 9/14/02
- 18. 345, Chris Hakel vs. Delaware, 9/14/91 345, Stan Yagiello vs. Norfolk St., 9/14/85
- 20. 342, Jake Phillips at Richmond, 11/16/07

Top Rushing Performances

- 257, Phil Mosser at Ohio Wes., 10/3/70
- 219, Derek Fitzgerald vs. Penn., 10/14/95
- 201, Alvin Porch at UConn., 10/18/97
- 198, Jon Smith at UNH, 10/19/02
- 189, Derek Fitzgerald at NU, 9/16/95 189, Derek Fitzgerald vs. Villanova, 10/23/93
- 7. 186, Alvin Porch vs. Boston, 9/27/97
- 183, Alvin Porch vs. Delaware, 11/2/96
- 181, Robert Green at Navy, 9/21/91
- 10. **180, Terrence Riggins vs. VMI, 9/13/08** 180, Robert Green at Citadel, 9/8/90
- 12. 177, Tyrone Shelton vs. ETSU, 11/4/89 177, Hameen Ali vs. Delaware, 10/10/98
- 14. 173, Alvin Porch vs. Richmond, 11/15/97
- 15. 172, Todd Bushnell at Ohio Wes., 10/3/70 172, Bill Bowman vs. WFU, 9/19/53
- 17. 171, Jim Kruis vs. Navy, 10/16/76
- 18. 170, Troy Keen at Furman, 9/17/94
- 19. 165, Elijah Brooks at Towson, 11/4/06 165, Robert Green vs. VMI, 10/13/90

Top Receiving Performances

- 244, Dominique Thompson at Delaware, 10/23/04
- 2. 240, David Conklin at VMI, 9/13/97
- 226, Mike Sutton at Marshall, 11/5/83 3.
- 221, Dominique Thompson at LU, 10/9/04
- 211, Kurt Wrigley vs. Richmond, 11/21/81 5.
- 201, Elliott Mack at Richmond, 11/16/07 6.
- 198, Ron Gilliam vs. JMU, 9/28/85 7.
- 195, Chris Rosier at UConn., 10/18/97 8.
- 9. 194, Rich Musinski vs. Delaware, 9/28/02
- 10. 191, Rich Musinski at URI, 10/25/03
- 11. 185. Dominique Thompson vs. UD. 12/4/04*
- 12. 184, Chris Rosier at URI, 10/7/00
- 13. 183, Glenn Bodnar at Colgate, 11/10/84
- 14. 182, Dave Szydlik vs. JMU, 9/28/85
- 15. 168, Chris Rosier at JMU, 10/28/00

- 16. 164, Rich Musinski vs. UNH, 9/29/01
- 17. 162, D.J. McAulay vs. Delaware, 8/30/07 162, Dave Conklin vs. UConn., 11/14/98
- 19. 161, Rich Musinski at UMass, 9/1/01
- 20. 158, Harry Mehre vs. Lehigh, 9/17/88

Top All-Purpose Performances

- 325, Komlan Lonergan vs. Villanova, 11/24/01
- 324, Jonathan Grimes vs. Villanova, 10/4/08
- 296, Dominque Thompson at Delaware, 10/23/04
- 283, Jonathan Grimes at New Hampshire, 10/11/08
- 274, Komlan Lonergan vs Furman, 9/18/99
- 257, Phil Mosser at Ohio Wes., 10/3/70
- 248, Rich Musinski at Rhode Island, 11/25/03 7.
- 244, Dominique Thompson at Liberty, 10/9/04
- 237, Dominique Thompson vs. Hampton, 11/27/04*
- 240, David Conklin at VMI, 9/13/97
- 231, Rich Musinski vs. Delaware, 9/28/02

- 226, Mike Sutton at Marshall, 11/5/83 12.
- 226, Jonathan Grimes vs. Weber State, 11/28/09* 13.
- 14. 225, Jonathan Grimes vs. Northeastern, 11/8/08
- 15. 219, Komlan Lonergan at VMI, 10/23/99

Most Receptions

- 1. 13, Rich Musinski, URI, 2003
 - 13, Glenn Bodnar, Colgate, 1984
- 12, Chuck Albertson, Virginia Tech, 1966
 - 12, George Pearce, Navy, 1965
 - 12, Jeff Sanders, Miami, 1982
- 6. 11, Joe Nicholas, Delaware, Dec. 4, 2004
 - 11, Marcus Howard, Villanova, 2000
 - 11, Harry Mehre, Lehigh, 1988
 - 11, Dave Szydlik, Bucknell, 1986
 - 11, Mike Sutton, Marshall, 1983
 - 11, Kurt Wrigley, Richmond, 1981
 - 11, Chuck Albertson, Villanova, 1966

Most 200-Yard Passing Games

1.	31	David Corley, Jr.	1998-2002
2.	24	Chris Hakel	1987-1991
3.	22	Mike Cook	1994-1998
4.	20	Jake Phillips	2005-2008
	20	Stan Yagiello	1982-1985
6.	18	Lang Campbell	2001-2004
7.	13	Shawn Knight	1990-1994
8.	7	Kenny Lambiotte	1985-1986
	7	David Murphy	1981-1983
10.	6	R.J. Archer	2006-2009
	6	Craig Argo	1986-1989

Most 100-Yard Rushing Games

995
991
997
977
995
990
,,,
<i>)</i>
986
986
986 2

Most 100-Yard Receiving Games

most roo rara neceiving dames				
1.	21	Rich Musinski	1999-2003	
2.	12	David Conklin	1995-1999	
3.	8	Chris Rosier	1996-2000	
	8	Mark Compher	1987-1990	
5.	7	Joe Nicholas	2004-2007	
	7	Josh Whipple	1992-1996	
7.	6	Ron Gilliam	1983-1985	
	6	Corey Ludwig	1989-1993	
	6	Dominique Thompson	2001-2004	
10.	5	Elliott Mack	2004-2008	
	5	Terry Hammons	1991-1995	
	5	Mike Sutton	1981-1983	



David Corley ('03) threw for at least 200 yards 31 times during his career.

^{*}NCAA Playoff Game

Scoring	20 - W I - C - (44/20/00 NCAA E' - D - 1)
Scored 30 or more points	
Scored 40 or more points	
Scored 50 or more points	
Scored 60 or more points	03 dt VWI (3/0/U/) 72 at Japan All Starr (1/0/90 Encon lay Royd)
Consecutive 40+ point games.	/) at Japlan Ani-Stats (17/07 - Lybun ivy bown) 10 VMA (52) vs. Norfolk 5+sts (/3) (2009)
Consecutive 40+ point games	
Was shutout	
was situtout	at Delaware, 0-14 (11/1/97)
Total Offense	
Had more than 400 total yards	408 vs. Weber State (11/28/09 - NCAA First Round)
Had more than 450 total yards	
Had more than 500 total yards	
Had more than 550 total yards	
Had more than 600 total yards	630 at Towson (11/4/06)
Had more than 650 total yards	
Had less than 100 total yards	None post 1981
Rushing Offense	400 (C.)
Rushed for 150 or more yards	
Rushed for 200 or more yards	
Rushed for 250 or more yards	
Rushed for 300 or more yards	
Rushed for 400 or more yards	
Rushed for 450 or more yards	
Rushed for less than 50 yards	
nusrica for icis tilan so yaras	13 13. Hittimoria (11/22/90)
Passing Offense	
Passed for 250 or more yards	354 at Villanova (10/4/09)
Passed for 300 or more yards	354 at Villanova (10/4/09)
Passed for 350 or more yards	
Passed for 400 or more yards	
Passed for 450 or more yards	
Passed for less than 50 yards	30 vs. Boston (9/19/92)
Rushing/Passing Offense	
nusililiy/rassiliy viielise	
Rushed/Passed for 200+ yards	at VMI (249 rush 275 pass) (9/8/07)
Rushing/Passing Offense Rushed/Passed for 200+ yards	at VMI (249 rush, 275 pass) (9/8/07)
Score Defense Allowed 0 points	0 vs. Weber State (11/28/09 - NCAA First Round) 3 at Southern Illinois (12/5/09 - NCAA Quarterfinals)
Score Defense Allowed 0 points	0 vs. Weber State (11/28/09 - NCAA First Round) 3 at Southern Illinois (12/5/09 - NCAA Quarterfinals) 3 at Southern Illinois (12/5/09 - NCAA Quarterfinals)
Score Defense Allowed 0 points	0 vs. Weber State (11/28/09 - NCAA First Round) 3 at Southern Illinois (12/5/09 - NCAA Quarterfinals) 3 at Southern Illinois (12/5/09 - NCAA Quarterfinals) 3 at Southern Illinois (12/5/09 - NCAA Quarterfinals)
Score Defense Allowed 0 points Allowed 3 or fewer points Allowed 7 or fewer points Allowed 10 or fewer points Allowed 14 or fewer points	0 vs. Weber State (11/28/09 - NCAA First Round) 3 at Southern Illinois (12/5/09 - NCAA Quarterfinals)
Score Defense Allowed 0 points	0 vs. Weber State (11/28/09 - NCAA First Round) 3 at Southern Illinois (12/5/09 - NCAA Quarterfinals)
Score Defense Allowed 0 points Allowed 3 or fewer points Allowed 7 or fewer points Allowed 10 or fewer points Allowed 10 or fewer points Consecutive Shutouts	0 vs. Weber State (11/28/09 - NCAA First Round) 3 at Southern Illinois (12/5/09 - NCAA Quarterfinals)
Score Defense Allowed 0 points Allowed 3 or fewer points Allowed 7 or fewer points Allowed 10 or fewer points Allowed 10 or fewer points Consecutive Shutouts Total Defense	O vs. Weber State (11/28/09 - NCAA First Round) 3 at Southern Illinois (12/5/09 - NCAA Quarterfinals) at Northeastern (32-0), at New Hampshire (39-0) (1995)
Score Defense Allowed 0 points Allowed 3 or fewer points Allowed 7 or fewer points Allowed 10 or fewer points Allowed 14 or fewer points Consecutive Shutouts Total Defense Allowed fewer than 100 total yards	0 vs. Weber State (11/28/09 - NCAA First Round) 3 at Southern Illinois (12/5/09 - NCAA Quarterfinals) at Northeastern (32-0), at New Hampshire (39-0) (1995)
Score Defense Allowed 0 points Allowed 3 or fewer points Allowed 7 or fewer points Allowed 10 or fewer points Allowed 14 or fewer points Consecutive Shutouts Total Defense Allowed fewer than 100 total yards Allowed fewer than 125 total yards	0 vs. Weber State (11/28/09 - NCAA First Round) 3 at Southern Illinois (12/5/09 - NCAA Quarterfinals) at Northeastern (32-0), at New Hampshire (39-0) (1995) 82 at Bucknell (9/20/96) 82 at Bucknell (9/20/96)
Score Defense Allowed 0 points Allowed 3 or fewer points Allowed 7 or fewer points Allowed 10 or fewer points Allowed 14 or fewer points Consecutive Shutouts Total Defense Allowed fewer than 100 total yards Allowed fewer than 125 total yards Allowed fewer than 150 total yards	0 vs. Weber State (11/28/09 - NCAA First Round) 3 at Southern Illinois (12/5/09 - NCAA Quarterfinals) 3 at Northeastern (32-0), at New Hampshire (39-0) (1995) 82 at Bucknell (9/20/96) 82 at Bucknell (9/20/96) 149 at Rhode Island (10/31/09)
Score Defense Allowed 0 points Allowed 3 or fewer points Allowed 7 or fewer points Allowed 10 or fewer points Allowed 14 or fewer points Consecutive Shutouts Total Defense Allowed fewer than 100 total yards Allowed fewer than 125 total yards Allowed fewer than 150 total yards Allowed fewer than 175 total yards Allowed fewer than 175 total yards	0 vs. Weber State (11/28/09 - NCAA First Round) 3 at Southern Illinois (12/5/09 - NCAA Quarterfinals) at Northeastern (32-0), at New Hampshire (39-0) (1995) 82 at Bucknell (9/20/96) 82 at Bucknell (9/20/96) 149 at Rhode Island (10/31/09) 161 vs. Weber State (11/28/09 - NCAA First Round)
Score Defense Allowed 0 points Allowed 3 or fewer points Allowed 7 or fewer points Allowed 10 or fewer points Allowed 14 or fewer points Consecutive Shutouts Total Defense Allowed fewer than 100 total yards Allowed fewer than 125 total yards Allowed fewer than 175 total yards Allowed fewer than 175 total yards Allowed fewer than 275 total yards Allowed fewer than 200 total yards Allowed fewer than 200 total yards	0 vs. Weber State (11/28/09 - NCAA First Round) 3 at Southern Illinois (12/5/09 - NCAA Quarterfinals) at Northeastern (32-0), at New Hampshire (39-0) (1995) 82 at Bucknell (9/20/96) 82 at Bucknell (9/20/96) 149 at Rhode Island (10/31/09) 161 vs. Weber State (11/28/09 - NCAA First Round) 187 at Southern Illinois (12/5/09 - NCAA Quarterfinals)
Score Defense Allowed 0 points Allowed 3 or fewer points Allowed 7 or fewer points Allowed 10 or fewer points Allowed 14 or fewer points Consecutive Shutouts Total Defense Allowed fewer than 100 total yards Allowed fewer than 125 total yards Allowed fewer than 150 total yards Allowed fewer than 175 total yards Allowed fewer than 175 total yards	0 vs. Weber State (11/28/09 - NCAA First Round) 3 at Southern Illinois (12/5/09 - NCAA Quarterfinals) at Northeastern (32-0), at New Hampshire (39-0) (1995) 82 at Bucknell (9/20/96) 82 at Bucknell (9/20/96) 149 at Rhode Island (10/31/09) 161 vs. Weber State (11/28/09 - NCAA First Round) 187 at Southern Illinois (12/5/09 - NCAA Quarterfinals)
Score Defense Allowed 0 points Allowed 3 or fewer points Allowed 7 or fewer points Allowed 10 or fewer points Allowed 14 or fewer points Consecutive Shutouts Total Defense Allowed fewer than 100 total yards Allowed fewer than 125 total yards Allowed fewer than 150 total yards Allowed fewer than 175 total yards Allowed fewer than 250 total yards	0 vs. Weber State (11/28/09 - NCAA First Round) 3 at Southern Illinois (12/5/09 - NCAA Quarterfinals) at Northeastern (32-0), at New Hampshire (39-0) (1995) 82 at Bucknell (9/20/96) 82 at Bucknell (9/20/96) 149 at Rhode Island (10/31/09) 161 vs. Weber State (11/28/09 - NCAA First Round) 187 at Southern Illinois (12/5/09 - NCAA Quarterfinals) 187 at Southern Illinois (12/5/09 - NCAA Quarterfinals)
Score Defense Allowed 0 points Allowed 3 or fewer points Allowed 7 or fewer points Allowed 10 or fewer points Allowed 14 or fewer points Consecutive Shutouts Total Defense Allowed fewer than 100 total yards Allowed fewer than 125 total yards Allowed fewer than 150 total yards Allowed fewer than 175 total yards Allowed fewer than 200 total yards Allowed fewer than 250 total yards	0 vs. Weber State (11/28/09 - NCAA First Round) 3 at Southern Illinois (12/5/09 - NCAA Quarterfinals) at Northeastern (32-0), at New Hampshire (39-0) (1995) 82 at Bucknell (9/20/96) 82 at Bucknell (9/20/96) 149 at Rhode Island (10/31/09) 161 vs. Weber State (11/28/09 - NCAA First Round) 187 at Southern Illinois (12/5/09 - NCAA Quarterfinals) 187 at Southern Illinois (12/5/09 - NCAA Quarterfinals)
Score Defense Allowed 0 points Allowed 3 or fewer points Allowed 7 or fewer points Allowed 10 or fewer points Allowed 14 or fewer points Consecutive Shutouts Total Defense Allowed fewer than 100 total yards Allowed fewer than 125 total yards Allowed fewer than 150 total yards Allowed fewer than 175 total yards Allowed fewer than 200 total yards Allowed fewer than 250 total yards Allowed -40 or fewer yards Allowed -30 or fewer yards	0 vs. Weber State (11/28/09 - NCAA First Round) 3 at Southern Illinois (12/5/09 - NCAA Quarterfinals) at Northeastern (32-0), at New Hampshire (39-0) (1995) 82 at Bucknell (9/20/96) 82 at Bucknell (9/20/96) 149 at Rhode Island (10/31/09) 161 vs. Weber State (11/28/09 - NCAA First Round) 187 at Southern Illinois (12/5/09 - NCAA Quarterfinals) 187 at Southern Illinois (12/5/09 - NCAA Quarterfinals)46 at Rhode Island (10/31/09)46 at Rhode Island (10/31/09)
Score Defense Allowed 0 points Allowed 3 or fewer points Allowed 7 or fewer points Allowed 10 or fewer points Allowed 14 or fewer points Consecutive Shutouts Total Defense Allowed fewer than 100 total yards Allowed fewer than 125 total yards Allowed fewer than 150 total yards Allowed fewer than 175 total yards Allowed fewer than 200 total yards Allowed fewer than 250 total yards Allowed fewer than 250 total yards Allowed fewer than 250 total yards Allowed -40 or fewer yards Allowed -30 or fewer yards Allowed -30 or fewer yards Allowed -20 or fewer yards	0 vs. Weber State (11/28/09 - NCAA First Round) 3 at Southern Illinois (12/5/09 - NCAA Quarterfinals) at Northeastern (32-0), at New Hampshire (39-0) (1995) 82 at Bucknell (9/20/96) 82 at Bucknell (9/20/96) 149 at Rhode Island (10/31/09) 161 vs. Weber State (11/28/09 - NCAA First Round) 187 at Southern Illinois (12/5/09 - NCAA Quarterfinals) 187 at Southern Illinois (12/5/09 - NCAA Quarterfinals) 46 at Rhode Island (10/31/09)46 at Rhode Island (10/31/09)46 at Rhode Island (10/31/09)
Score Defense Allowed 0 points Allowed 3 or fewer points Allowed 7 or fewer points Allowed 10 or fewer points Allowed 14 or fewer points Consecutive Shutouts Total Defense Allowed fewer than 100 total yards Allowed fewer than 125 total yards Allowed fewer than 150 total yards Allowed fewer than 175 total yards Allowed fewer than 175 total yards Allowed fewer than 200 total yards Allowed fewer than 250 total yards Allowed fewer than 250 total yards Allowed -80 or fewer yards Allowed -40 or fewer yards Allowed -30 or fewer yards Allowed -20 or fewer yards Allowed -10 or fewer yards Allowed -10 or fewer yards	0 vs. Weber State (11/28/09 - NCAA First Round) 3 at Southern Illinois (12/5/09 - NCAA Quarterfinals) at Northeastern (32-0), at New Hampshire (39-0) (1995) 82 at Bucknell (9/20/96) 82 at Bucknell (9/20/96) 149 at Rhode Island (10/31/09) 161 vs. Weber State (11/28/09 - NCAA Quarterfinals) 187 at Southern Illinois (12/5/09 - NCAA Quarterfinals) 187 at Southern Illinois (12/5/09 - NCAA Quarterfinals) 46 at Rhode Island (10/31/09)
Score Defense Allowed 0 points Allowed 3 or fewer points Allowed 7 or fewer points Allowed 10 or fewer points Allowed 14 or fewer points Consecutive Shutouts Total Defense Allowed fewer than 100 total yards Allowed fewer than 125 total yards Allowed fewer than 150 total yards Allowed fewer than 175 total yards Allowed fewer than 200 total yards Allowed fewer than 250 total yards Allowed -00 or fewer yards Allowed -00 or fewer yards Allowed -10 or fewer yards Allowed -10 or fewer yards Allowed -10 or fewer yards Allowed -00 or fewer yards Allowed -10 or fewer yards	0 vs. Weber State (11/28/09 - NCAA First Round) 3 at Southern Illinois (12/5/09 - NCAA Quarterfinals) at Northeastern (32-0), at New Hampshire (39-0) (1995) 82 at Bucknell (9/20/96) 82 at Bucknell (9/20/96) 149 at Rhode Island (10/31/09) 161 vs. Weber State (11/28/09 - NCAA First Round) 187 at Southern Illinois (12/5/09 - NCAA Quarterfinals) 187 at Southern Illinois (12/5/09 - NCAA Quarterfinals)46 at Rhode Island (10/31/09)46 at Rhode Island (10/31/09)
Score Defense Allowed 0 points Allowed 3 or fewer points Allowed 7 or fewer points Allowed 10 or fewer points Allowed 14 or fewer points Consecutive Shutouts Total Defense Allowed fewer than 100 total yards Allowed fewer than 125 total yards Allowed fewer than 150 total yards Allowed fewer than 175 total yards Allowed fewer than 200 total yards Allowed fewer than 250 total yards Allowed fewer than 250 total yards Allowed fewer than 250 total yards Allowed -40 or fewer yards Allowed -30 or fewer yards Allowed -20 or fewer yards Allowed -10 or fewer yards Allowed -10 or fewer yards Allowed 0 or fewer yards Allowed 10 or fewer yards Allowed 10 or fewer yards Allowed 10 or fewer yards	0 vs. Weber State (11/28/09 - NCAA First Round) 3 at Southern Illinois (12/5/09 - NCAA Quarterfinals) at Northeastern (32-0), at New Hampshire (39-0) (1995) 82 at Bucknell (9/20/96) 149 at Rhode Island (10/31/09) 161 vs. Weber State (11/28/09 - NCAA First Round) 187 at Southern Illinois (12/5/09 - NCAA Quarterfinals) 187 at Southern Illinois (12/5/09 - NCAA Quarterfinals) 46 at Rhode Island (10/31/09) 46 vs. Weber State (11/28/09 - NCAA First Round) 6 vs. Weber State (11/28/09 - NCAA First Round)
Score Defense Allowed 0 points Allowed 3 or fewer points Allowed 7 or fewer points Allowed 10 or fewer points Allowed 14 or fewer points Consecutive Shutouts Total Defense Allowed fewer than 100 total yards Allowed fewer than 125 total yards Allowed fewer than 150 total yards Allowed fewer than 175 total yards Allowed fewer than 250 total yards Allowed 70 or fewer yards Allowed -20 or fewer yards Allowed -00 or fewer yards Allowed -00 or fewer yards Allowed 0 or fewer yards Allowed 10 or fewer yards Allowed 10 or fewer yards Allowed 20 or fewer yards Allowed 20 or fewer yards	0 vs. Weber State (11/28/09 - NCAA First Round) 3 at Southern Illinois (12/5/09 - NCAA Quarterfinals) at Northeastern (32-0), at New Hampshire (39-0) (1995) 82 at Bucknell (9/20/96) 82 at Bucknell (9/20/96) 149 at Rhode Island (10/31/09) 161 vs. Weber State (11/28/09 - NCAA First Round) 187 at Southern Illinois (12/5/09 - NCAA Quarterfinals) 187 at Southern Illinois (12/5/09 - NCAA Quarterfinals) 46 at Rhode Island (10/31/09) 46 st Rhode Island (10/31/09) 46 st Rhode Island (10/31/09) 47 at Southern Illinois (12/5/09 - NCAA First Round) 6 vs. Weber State (11/28/09 - NCAA First Round) 6 vs. Weber State (11/28/09 - NCAA First Round)
Score Defense Allowed 0 points Allowed 3 or fewer points Allowed 7 or fewer points Allowed 10 or fewer points Allowed 14 or fewer points Consecutive Shutouts Total Defense Allowed fewer than 100 total yards Allowed fewer than 125 total yards Allowed fewer than 150 total yards Allowed fewer than 175 total yards Allowed fewer than 200 total yards Allowed fewer than 200 total yards Allowed fewer than 250 total yards Allowed fewer than 250 total yards Allowed 70 or fewer yards Allowed -40 or fewer yards Allowed -10 or fewer yards Allowed 10 or fewer yards Allowed 10 or fewer yards Allowed 20 or fewer yards Allowed 20 or fewer yards Allowed 10 or fewer yards	0 vs. Weber State (11/28/09 - NCAA First Round) 3 at Southern Illinois (12/5/09 - NCAA Quarterfinals) at Northeastern (32-0), at New Hampshire (39-0) (1995) 82 at Bucknell (9/20/96) 82 at Bucknell (9/20/96) 149 at Rhode Island (10/31/09) 161 vs. Weber State (11/28/09 - NCAA First Round) 187 at Southern Illinois (12/5/09 - NCAA Quarterfinals) 187 at Southern Illinois (12/5/09 - NCAA Quarterfinals) 46 at Rhode Island (10/31/09) 46 st Rhode Island (10/31/09) 47 at Southern Illinois (12/28/09 - NCAA First Round) 48 at Rhode Island (10/31/09) 49 at Rhode Island (10/31/09) 40 at Rhode Island (10/31/09)
Score Defense Allowed 0 points Allowed 3 or fewer points Allowed 7 or fewer points Allowed 10 or fewer points Allowed 10 or fewer points Consecutive Shutouts Total Defense Allowed fewer than 100 total yards Allowed fewer than 125 total yards Allowed fewer than 150 total yards Allowed fewer than 175 total yards Allowed fewer than 175 total yards Allowed fewer than 200 total yards Allowed fewer than 250 total yards Allowed fewer than 250 total yards Allowed fewer than 250 total yards Allowed -40 or fewer yards Allowed -30 or fewer yards Allowed -30 or fewer yards Allowed 0 or fewer yards Allowed 10 or fewer yards Allowed 10 or fewer yards Allowed 20 or fewer yards	0 vs. Weber State (11/28/09 - NCAA First Round) 3 at Southern Illinois (12/5/09 - NCAA Quarterfinals) at Northeastern (32-0), at New Hampshire (39-0) (1995) 82 at Bucknell (9/20/96) 82 at Bucknell (9/20/96) 149 at Rhode Island (10/31/09) 161 vs. Weber State (11/28/09 - NCAA First Round) 187 at Southern Illinois (12/5/09 - NCAA Quarterfinals) 187 at Southern Illinois (12/5/09 - NCAA Quarterfinals) 46 at Rhode Island (10/31/09) 46 at Rhode Island (11/28/09 - NCAA First Round) 6 vs. Weber State (11/28/09 - NCAA First Round) 6 vs. Weber State (11/28/09 - NCAA First Round) 6 vs. Weber State (11/28/09 - NCAA First Round) 6 vs. Weber State (11/28/09 - NCAA First Round)
Allowed 0 points	0 vs. Weber State (11/28/09 - NCAA First Round) 3 at Southern Illinois (12/5/09 - NCAA Quarterfinals) at Northeastern (32-0), at New Hampshire (39-0) (1995) 82 at Bucknell (9/20/96) 82 at Bucknell (9/20/96) 149 at Rhode Island (10/31/09) 161 vs. Weber State (11/28/09 - NCAA First Round) 187 at Southern Illinois (12/5/09 - NCAA Quarterfinals) 187 at Southern Illinois (12/5/09 - NCAA Quarterfinals) 46 at Rhode Island (10/31/09) 46 os Rhode Island (11/28/09 - NCAA First Round) 6 vs. Weber State (11/28/09 - NCAA First Round) 6 vs. Weber State (11/28/09 - NCAA First Round) 6 vs. Weber State (11/28/09 - NCAA First Round) 6 vs. Weber State (11/28/09 - NCAA First Round) 6 vs. Weber State (11/28/09 - NCAA First Round)
Allowed 0 points Allowed 3 or fewer points Allowed 7 or fewer points Allowed 10 or fewer points Allowed 10 or fewer points Allowed 14 or fewer points Consecutive Shutouts Total Defense Allowed fewer than 100 total yards Allowed fewer than 125 total yards Allowed fewer than 150 total yards Allowed fewer than 175 total yards Allowed fewer than 250 total yards Allowed -0 or fewer yards Allowed -10 or fewer yards Allowed -10 or fewer yards Allowed 10 or fewer yards Allowed 20 or fewer yards Allowed 30 or fewer yards Allowed 40 or fewer yards	0 vs. Weber State (11/28/09 - NCAA First Round) 3 at Southern Illinois (12/5/09 - NCAA Quarterfinals) at Northeastern (32-0), at New Hampshire (39-0) (1995) 82 at Bucknell (9/20/96) 82 at Bucknell (9/20/96) 82 at Bucknell (9/20/96) 149 at Rhode Island (10/31/09) 161 vs. Weber State (11/28/09 - NCAA First Round) 187 at Southern Illinois (12/5/09 - NCAA Quarterfinals) 187 at Southern Illinois (12/5/09 - NCAA Quarterfinals) 46 at Rhode Island (10/31/09) 46 os. Weber State (11/28/09 - NCAA First Round) 6 vs. Weber State (11/28/09 - NCAA First Round) 6 vs. Weber State (11/28/09 - NCAA First Round) 6 vs. Weber State (11/28/09 - NCAA First Round) 6 vs. Weber State (11/28/09 - NCAA First Round) 6 vs. Weber State (11/28/09 - NCAA First Round) 6 vs. Weber State (11/28/09 - NCAA First Round) 6 vs. Weber State (11/28/09 - NCAA First Round) 6 vs. Weber State (11/28/09 - NCAA First Round)
Allowed 0 points	0 vs. Weber State (11/28/09 - NCAA First Round) 3 at Southern Illinois (12/5/09 - NCAA Quarterfinals) at Northeastern (32-0), at New Hampshire (39-0) (1995) 82 at Bucknell (9/20/96) 82 at Bucknell (9/20/96) 82 at Bucknell (9/20/96) 149 at Rhode Island (10/31/09) 161 vs. Weber State (11/28/09 - NCAA First Round) 187 at Southern Illinois (12/5/09 - NCAA Quarterfinals) 187 at Southern Illinois (12/5/09 - NCAA Quarterfinals) 46 at Rhode Island (10/31/09) 46 os. Weber State (11/28/09 - NCAA First Round) 6 vs. Weber State (11/28/09 - NCAA First Round) 6 vs. Weber State (11/28/09 - NCAA First Round) 6 vs. Weber State (11/28/09 - NCAA First Round) 6 vs. Weber State (11/28/09 - NCAA First Round) 6 vs. Weber State (11/28/09 - NCAA First Round) 6 vs. Weber State (11/28/09 - NCAA First Round) 6 vs. Weber State (11/28/09 - NCAA First Round) 6 vs. Weber State (11/28/09 - NCAA First Round)
Allowed 0 points Allowed 3 or fewer points Allowed 7 or fewer points Allowed 10 or fewer points Allowed 10 or fewer points Allowed 14 or fewer points Consecutive Shutouts Total Defense Allowed fewer than 100 total yards Allowed fewer than 125 total yards Allowed fewer than 150 total yards Allowed fewer than 175 total yards Allowed fewer than 250 total yards Allowed 70 or fewer yards Allowed -40 or fewer yards Allowed -20 or fewer yards Allowed -0 or fewer yards Allowed 0 or fewer yards Allowed 10 or fewer yards Allowed 20 or fewer yards Allowed 30 or fewer yards Allowed 40 or fewer yards Allowed 40 or fewer yards Allowed 50 or fewer yards	0 vs. Weber State (11/28/09 - NCAA First Round) 3 at Southern Illinois (12/5/09 - NCAA Quarterfinals) at Northeastern (32-0), at New Hampshire (39-0) (1995) 82 at Bucknell (9/20/96) 82 at Bucknell (9/20/96) 82 at Bucknell (9/20/96) 149 at Rhode Island (10/31/09) 161 vs. Weber State (11/28/09 - NCAA First Round) 187 at Southern Illinois (12/5/09 - NCAA Quarterfinals) 187 at Southern Illinois (12/5/09 - NCAA Quarterfinals) 46 at Rhode Island (10/31/09) 46 os. Weber State (11/28/09 - NCAA First Round) 6 vs. Weber State (11/28/09 - NCAA First Round) 6 vs. Weber State (11/28/09 - NCAA First Round) 6 vs. Weber State (11/28/09 - NCAA First Round) 6 vs. Weber State (11/28/09 - NCAA First Round) 6 vs. Weber State (11/28/09 - NCAA First Round) 6 vs. Weber State (11/28/09 - NCAA First Round) 6 vs. Weber State (11/28/09 - NCAA First Round) 6 vs. Weber State (11/28/09 - NCAA First Round)
Allowed 0 points Allowed 3 or fewer points Allowed 7 or fewer points Allowed 10 or fewer points Allowed 10 or fewer points Allowed 14 or fewer points Consecutive Shutouts Total Defense Allowed fewer than 100 total yards Allowed fewer than 155 total yards Allowed fewer than 150 total yards Allowed fewer than 175 total yards Allowed fewer than 150 total yards Allowed fewer than 200 total yards Allowed fewer than 250 total yards Allowed fewer than 250 total yards Allowed rewer than 250 total yards Allowed rewer yards Allowed -40 or fewer yards Allowed -30 or fewer yards Allowed -10 or fewer yards Allowed 0 or fewer yards Allowed 10 or fewer yards Allowed 10 or fewer yards Allowed 10 or fewer yards Allowed 20 or fewer yards Allowed 30 or fewer yards Allowed 50 or fewer yards	0 vs. Weber State (11/28/09 - NCAA First Round) 3 at Southern Illinois (12/5/09 - NCAA Quarterfinals) at Northeastern (32-0), at New Hampshire (39-0) (1995) 82 at Bucknell (9/20/96) 82 at Bucknell (9/20/96) 149 at Rhode Island (10/31/09) 161 vs. Weber State (11/28/09 - NCAA First Round) 187 at Southern Illinois (12/5/09 - NCAA Quarterfinals) 187 at Southern Illinois (12/5/09 - NCAA Quarterfinals) 46 at Rhode Island (10/31/09) 46 os. Weber State (11/28/09 - NCAA First Round) 6 vs. Weber State (11/28/09 - NCAA First Round) 6 vs. Weber State (11/28/09 - NCAA First Round) 6 vs. Weber State (11/28/09 - NCAA First Round) 6 vs. Weber State (11/28/09 - NCAA First Round) 6 vs. Weber State (11/28/09 - NCAA First Round) 6 vs. Weber State (11/28/09 - NCAA First Round) 6 vs. Weber State (11/28/09 - NCAA First Round) 6 vs. Weber State (11/28/09 - NCAA First Round) 6 vs. Weber State (11/28/09 - NCAA First Round)
Allowed 0 points Allowed 3 or fewer points Allowed 7 or fewer points Allowed 10 or fewer points Allowed 10 or fewer points Allowed 14 or fewer points Consecutive Shutouts Total Defense Allowed fewer than 100 total yards Allowed fewer than 125 total yards Allowed fewer than 150 total yards Allowed fewer than 175 total yards Allowed fewer than 250 total yards Allowed 70 or fewer yards Allowed -40 or fewer yards Allowed -20 or fewer yards Allowed -0 or fewer yards Allowed 0 or fewer yards Allowed 10 or fewer yards Allowed 20 or fewer yards Allowed 30 or fewer yards Allowed 40 or fewer yards Allowed 40 or fewer yards Allowed 50 or fewer yards	0 vs. Weber State (11/28/09 - NCAA First Round) 3 at Southern Illinois (12/5/09 - NCAA Quarterfinals) at Northeastern (32-0), at New Hampshire (39-0) (1995) 82 at Bucknell (9/20/96) 82 at Bucknell (9/20/96) 82 at Bucknell (9/20/96) 82 at Suchern Illinois (12/5/09 - NCAA First Round) 161 vs. Weber State (11/28/09 - NCAA First Round) 187 at Southern Illinois (12/5/09 - NCAA Quarterfinals) 187 at Southern Illinois (12/5/09 - NCAA Quarterfinals) 46 at Rhode Island (10/31/09) 60 vs. Weber State (11/28/09 - NCAA First Round) 60 vs. Weber State (11/28/09 - NCAA First Round) 60 vs. Weber State (11/28/09 - NCAA First Round) 60 vs. Weber State (11/28/09 - NCAA First Round) 60 vs. Weber State (11/28/09 - NCAA First Round) 60 vs. Weber State (11/28/09 - NCAA First Round) 60 vs. Weber State (11/28/09 - NCAA First Round) 60 vs. Weber State (11/28/09 - NCAA First Round) 60 vs. Weber State (11/28/09 - NCAA First Round) 60 vs. Weber State (11/28/09 - NCAA First Round) 60 vs. Weber State (11/28/09 - NCAA First Round) 60 vs. Weber State (11/28/09 - NCAA First Round) 60 vs. Weber State (11/28/09 - NCAA First Round)
Allowed 0 points	0 vs. Weber State (11/28/09 - NCAA First Round) 3 at Southern Illinois (12/5/09 - NCAA Quarterfinals) 3 at Northeastern (32-0), at New Hampshire (39-0) (1995) 82 at Bucknell (9/20/96) 82 at Bucknell (9/20/96) 82 at Bucknell (9/20/96) 82 at Bucknell (9/20/96) 82 at Southern Illinois (12/5/09 - NCAA First Round) 187 at Southern Illinois (12/5/09 - NCAA Quarterfinals) 187 at Southern Illinois (12/5/09 - NCAA Quarterfinals) 46 at Rhode Island (10/31/09) 46 os. Weber State (11/28/09 - NCAA First Round) 6 vs. Weber State (11/28/09 - NCAA First Round) 6 vs. Weber State (11/28/09 - NCAA First Round) 6 vs. Weber State (11/28/09 - NCAA First Round) 6 vs. Weber State (11/28/09 - NCAA First Round) 6 vs. Weber State (11/28/09 - NCAA First Round) 6 vs. Weber State (11/28/09 - NCAA First Round) 6 vs. Weber State (11/28/09 - NCAA First Round) 6 vs. Weber State (11/28/09 - NCAA First Round) 6 vs. Weber State (11/28/09 - NCAA First Round) 6 vs. Weber State (11/28/09 - NCAA First Round) 6 vs. Weber State (11/28/09 - NCAA First Round) 6 vs. Weber State (11/28/09 - NCAA First Round) 6 vs. Weber State (11/28/09 - NCAA First Round) 6 vs. Weber State (11/28/09 - NCAA First Round)
Allowed 0 points	0 vs. Weber State (11/28/09 - NCAA First Round) 3 at Southern Illinois (12/5/09 - NCAA Quarterfinals) at Northeastern (32-0), at New Hampshire (39-0) (1995) 82 at Bucknell (9/20/96) 82 at Bucknell (9/20/96) 149 at Rhode Island (10/31/09) 161 vs. Weber State (11/28/09 - NCAA First Round) 187 at Southern Illinois (12/5/09 - NCAA Quarterfinals) 187 at Southern Illinois (12/5/09 - NCAA Quarterfinals) 46 at Rhode Island (10/31/09) 46 ot Rhode Island (10/31/09) 6 vs. Weber State (11/28/09 - NCAA First Round) 6 vs. Weber State (11/28/09 - NCAA First Round) 6 vs. Weber State (11/28/09 - NCAA First Round) 6 vs. Weber State (11/28/9 - NCAA First Round) 6 vs. Weber State (11/28/9 - NCAA First Round) 6 vs. Weber State (11/28/99 - NCAA First Round) 6 vs. Weber State (11/28/99 - NCAA First Round) 6 vs. Weber State (11/28/99 - NCAA First Round) 6 vs. Weber State (11/28/99 - NCAA First Round) 6 vs. Weber State (11/28/99 - NCAA First Round) 6 vs. Weber State (11/28/99 - NCAA First Round) 6 vs. Weber State (11/28/99 - NCAA First Round) 6 vs. Weber State (11/28/99 - NCAA First Round) 6 vs. Weber State (11/28/99 - NCAA First Round) 6 vs. Weber State (11/28/99 - NCAA First Round) 6 vs. Weber State (11/28/99 - NCAA First Round)
Allowed 0 points	0 vs. Weber State (11/28/09 - NCAA First Round) 3 at Southern Illinois (12/5/09 - NCAA Quarterfinals) 3 at Northeastern (32-0), at New Hampshire (39-0) (1995) 82 at Bucknell (9/20/96) 82 at Bucknell (9/20/96) 82 at Bucknell (9/20/96) 149 at Rhode Island (10/31/09) 161 vs. Weber State (11/28/09 - NCAA First Round) 187 at Southern Illinois (12/5/09 - NCAA Quarterfinals) 187 at Southern Illinois (12/5/09 - NCAA Quarterfinals) 46 at Rhode Island (10/31/09) 46 ot Rhode Island (10/31/09) 46 ot S. Weber State (11/28/09 - NCAA First Round) 6 vs. Weber State (11/28/09 - NCAA First Round) 6 vs. Weber State (11/28/09 - NCAA First Round) 6 vs. Weber State (11/28/09 - NCAA First Round) 6 vs. Weber State (11/28/09 - NCAA First Round) 6 vs. Weber State (11/28/09 - NCAA First Round) 6 vs. Weber State (11/28/09 - NCAA First Round) 6 vs. Weber State (11/28/09 - NCAA First Round) 6 vs. Weber State (11/28/09 - NCAA First Round) 6 vs. Weber State (11/28/09 - NCAA First Round) 6 vs. Weber State (11/28/09 - NCAA First Round) 6 vs. Weber State (11/28/09 - NCAA First Round) 6 vs. Weber State (11/28/09 - NCAA First Round) 6 vs. Weber State (11/28/09 - NCAA First Round) 6 vs. Weber State (11/28/09 - NCAA Semifinals) 99 at Villanova (12/11/09 - NCAA Semifinals) 99 at Villanova (12/11/09 - NCAA Semifinals) 99 at Villanova (12/11/09 - NCAA Semifinals)

Tribe Football


Individual Rushing	
Had a player rush for 150 or more yards	
Had a player rush for 200 or more yards	201 by Alvin Porch at Connecticut (10/18/97)
Had a player rush for 250 or more yards	
Had a player rush for 2 or more TDs	
Had a player rush for 4 or more TDs	
Had a TD ruching /rocciving	Jonathan Grimes (1 rush, 1 receiving) vs. Norfolk State (9/20/08)
Rushed for consecutive 100+ yard games	Jonathan Grimes vs. Weber State (11/28/09 - NCAA First Round) and at Southern Illinois (12/5/09 - NCAA Quarterfinals)
Had two players rush for 100+ yards	Troy Keen (158) and Derek Fitzgerald (140) vs. Rhode Island (10/7/95)
Had a player with 30+ carries	30 by Jonathan Grimes at Southern Illinois (12/5/09 - NCAA Quarterfinals)
Individual Dassing	
Individual Passing Had a player pass for 200 or more yards	239 by R.J. Archer at Villanova (12/11/09 - NCAA Semifinals)
Had a player pass for 250 or more yards.	
Had a player pass for 350 or more yards	
Had a player pass for 400 or more yards	433 by Jake Phillips vs. Delaware (10/30/07)
Had a player pass for 2 or more TDs	
Had a player pass for 3 or more TDs	3 by R.J. Archer at Norfolk State (9/19/09)
Had a player pass for 4 or more TDs	4 by Jake Phillips at New Hampshire (10/11/08)
Had a player pass for 5 or more TDs	5 by Mike Cook at Northern Iowa(12/7/96 - NCAA Ouarterfinals)
Had a player pass for 6 or more TDs	6 by Shawn Knight at Maine (11/6/93)
Had a player complete 20 or more passes	21 by R.J. Archer at Villanova (12/11/09 - NCAA Semifinals)
Had a player complete 25 or more passes	35 by R.J. Archer at Villanova (10/3/09)
Had a player complete 30 or more passes	
Had a player complete 35 or more passes	
Had a player throw 30 or more passes	35 by R.J. Archer at Villanova (12/11/09 - NCAA Semifinals)
Had a player throw 35 or more passes	35 by R.J. Archer at Villanova (12/11/09 - NCAA Semifinals)
Had a player throw 40 or more passes	
Had a player throw 45 or more passes	
Had a player throw 50 or more passes	
Had a player throw 55 or more passes	
Had a player pass/rush for 2 TDs	Davíd Corely (247 pass, 107 rush) at Villanova (11/11/00) Lang Campbell (2 pass, 2 rush) at North Carolina (9/4/04)
וומע מ אומאבו אמפפירותפוו וטו ב ומפירים מיים אומאבו אמפירים ווים וומע מ אומאבו	Lang Campuch (2 pass, 2 rush) at North Calonna (3/4/04)
Individual Receiving	
Had a player with 10 or more receptions	10 by Elliott Mack at Richmond (11/16/07)
Had a player with 11 or more receptions	11 by Joe Nicholas vs Delaware (12/4/04 - NCAA Quarterfinals)
Had a player with 12 or more receptions	13 by Rich Musinski at Rhode Island (10/25/03)
Had a player with 13 or more receptions	13 by Rich Musinski at Rhode Island (10/25/03)
Had a player with 100 or more receiving yards	148 by Cameron Dohse at Villanova (12/11/09 - NCAA Semifinals)
Had a player with 150 or more receiving yards	201 by Elliott Mack at Richmond (11/16/07)
Had a player with 200 or more receiving yards	201 by Elliott Mack at Richmond (11/16/07)
Had a player with 2 or more TD receptions	
Had a player with 3 or more TD receptions	
Had a player with 4 or more TD receptions	
nau two piayers with 100 receiving yards	Eiiiott Mack (119) aiid Cilase niii (100) at Deiaware (10/18/08)
Individual All-Purpose	
Had a player with 300+ all-purpose yards	324 by Jonathan Grimes vs. Villanova (10/4/08)
Special Teams/Special Situation/Defense	
Returned a kickoff for a TD	
Returned a punt for a TD	80 yds by Derek Cox vs. Richmond (11/22/08)
Returned a blocked punt for a TD	12 yds by Sean McDermott at Rhode Island (9/7/96)
Returned a blocked field goal for a TD	
	42 yds by Michael Pigram vs. Massachusetts (10/27/07)
Returned an interception for a touchdown	Jake Trantin (60 yds) and B.W. Webb (58 yds) vs. Weber State (11/28/09 - NCAA First Round)
	Sean Lissemore (47-yard att.) at Norfolk State (9/19/09)
Blocked a punt.	
	B.W. Webb vs. Weber State (11/28/09 - NCAA First Round)
Made 4 field goals	
Made a 50+ yard field goal	
Converted 2-point run	
converted 2 point reception	
Intercepted 4 passes	
Intercepted 5 passes	
Had 5 or more passes intercepted	
	2 INT Ret. vs. Weber State (11/28/09 - NCAA First Round)
	2 INT Ret. vs. Weber State (11/28/09 - NCAA First Round)
Allowed a defensive touchdown	
Scored a special teams touchodown	
Allowed a special teams touchdown	Blocked Punt Ret. at Richmond (11/16/07)
Scored a defensive and special teams touchdown	
Recorded a safety	
Surrendered a safety	
Won in overtime	
Lost in overtime	
Tied an opponent	31-31 at Princeton (9/23/89)

OPPONENTS

OPPONENTS	
Team Offense	
Scored 40 or more points	48 at James Madison (11/15/08)
Scored 50 or more points	
Scored 60 or more points	
Scored 70 or more points	
Scored 80 or more points	
Scored 90 or more points	93 at Delaware (11/25/15)
Had 500 or more total yards	
Had 600 or more total yards	638 at Western Michigan (9/6/03)
Rushed for 400 or more yards	E00 vs Eurman (0/10/00)
Rushed for 500 or more yards	
Rusiled for 500 of filore yards	
Passed for 300 or more yards	302 vs. Delaware (9/26/09)
Passed for 400 or more yards	
Team Defense	
Posted a shutout	at Delaware. 14-0 (11/1/97)
Allowed less than 100 total yards	
Allowed less than 50 yards rushing	
Allowed less than 50 yards passing	
Intercepted 5 or more passes	6 vs. Richmond (11/22/08)
Scored a defensive touchdown	
Recorded a safety	
Team Special Teams	
Scored a special teams touchdown	
Blocked a field goal	
Blocked a punt	at Towson (11/1/08)
Individual Offense	
Rushed for 100 yards	
Rushed for 200 yards	244 by Omar Cuff vs. Delaware (8/30/07)
Had two players rush for 100 or more yards	
Rushed for 3 or more touchdowns	
Rushed for 4 or more touchdowns	
Had 30 or more carries	
Had a rushing/receiving touchdown	
Passed for 300 or more yards	302 by Pat Devlin vs. Delaware (9/26/09)
Passed for 400 or more yards	
Threw 4 or more touchdown passes	4 by Antwan Young at Villanova (10/6/07)
Threw 6 touchodown passes	C Muison at Western Michigan (9/6/03)
Completed 30 or more passes	33 by Pat Devlin vs. Delaware (9/26/09)
Passed/Ran for 100 yards	
Passed/Ran for 2 touchdowns	R.J. Toman (2 pass, 2 rush) at New Hampshire (10/11/08)
Had 100 receiving yards	
Had 200 receiving yards	
Had two players with 100 receving yards	
Had 10 or more receptions	
Had 3 or more touchdown receptions	
nau a rusiinig/receiving touchdowii	
Individual Defense Had 15 or more tackles	16 by Hanson at Phoso Island (10/21/00)
Had 15 or more tackles	
Returned an interception for a touchdown	
necames a rample for a touchdown.	
Individual Special Teams	
Returned a kickoff for a touchdown	
Returned a blocked punt for a touchdown	
Made 4 field goals	
Converted a 2-point run	
Converted a 2-point pass	
	• ,



The 1948 team, led by Rube McCray and captains Harry Caughron (left) and Lou Hoitsma (right), defeated Oklahoma State, 20-0, in the Delta Bowl.



Current NFL Hall-of-Famer Marv Levy led W&M to the 1966 Southern Conference Championship.



Lou Holtz and the 1970 Tribe claimed the Southern Conference Championship and a berth in the Tangerine Bowl.

Year	Record	Coach	Captain	I		(Dixie Bowl, SoCon Champs)	Ralph Sazio
1893	2-1-0	None	H.G. Humphreys	1948	7-2-2	Rube McCray	Harry Caughron
1894	0-1-0	None	R.K. Slaughter			(Delta Bowl)	Lou Hoitsma
1895	None	None	Ralph Leigh	1949	6-4-0	Rube McCray	George Hughes
1896	0-2-0	R. Armstrong	W.P. Cole	_		•	Jack Cloud
1897	0-1-0	W.J. King	P.B. Jones	1950	4-7-0	Rube McCray	Vito Ragazzo
1898	1-1-0	W.J. King	J.E. Elliott			•	Joe Mark
1899	2-3-0	W.H. Burke	F.S. McCandish	1951	7-3-0	Marvin Bass	Dickie Lewis
1900	1-2-0	W.J. King	C.J. Corbitt	_			George Zupko
1901	2-1-1	None	O.L. Shewmake	1952	4-5-0		Jack Freeman
1902	1-1-1	None	O.L. Shewmake				Ed Miodusewski
1903	1-3-0	H.J. Duvall	S.C. Blackiston				John Flanagan
1904	3-3-0	J.M. Blanchard	H. Blankenship	1953	5-4-1	Jack Freeman	Tommy Martin
1905	2-4-1	J.M. Blanchard	C.E. Johnson				Steve Milkovich
1906	3-7-0	H.W. Withers	G.G. Hankins	1954	4-4-2	Jack Freeman	Charlie Sumner
1907	6-4-0	James H. Barry	G.A. Dovell	_			Jerry Sazio
1908	4-6-1	G.E. O'Hearn	C.A. Taylor, Jr.		1-7-1	Jack Freeman	Al Grieco
1909	6-4-0	G.E. O'Hearn	J.G. Driver	.,,,,		Julii I Celliali	Bill Marfizo
1910	1-7-1	J.M. Blanchard	W.B. Lee	₁₉₅₆	0-9-1	Jack Freeman	Jack Yohe
1911	1-5-2	W.J. Young	W.B. Lee	- 1950	4-6-0	Milt Drewer	Bill Rush
1912	0-7-0	W.J. Young	R.C. Tilley	.,,,,		······· brevier	Larry Peccatiello
1913	0-5-1	D.W. Draper	Jack Wright	1958	2-6-1	Milt Drewer	Dan Plummer
1914	1-7-0	D.W. Draper	S.L. Bertschlev	1750	201	mile brewer	Tom Secules
1915	0-9-1	D.W. Draper	C.R. Heflin	1959	4-6-0	Milt Drewer	Gray Lynn
1916	2-5-2	S.H. Hubbard	J.F. Wilson	— 1737	400	Will Diewei	Lauren Kardatzke
1917	3-5-0	H.J. Young	W.K. Close	— ₁₉₆₀	2-8-0	Milt Drewer	Jim Porach
1918	0-2-0	V.M. Geddy		_ 1500	200	Will Diewei	Wavne Woolwine
1919	2-6-1	J.G. Driver	R.W. Copeland	— ₁₉₆₁	1-9-0	Milt Drewer	Roger Hale
1920	4-5-0	J.G. Driver	W.K. Close	1701	170	Will Diewei	Eric Erdossy
1921	4-3-1	W.E. Fincher	J.F. Wilson	₁₉₆₂	4-5-1	Milt Drewer	Stan Penkunas
1922	6-3-0	Bill Ingram	F. Chandler	— ¹⁹⁰²	4-2-1	Willt Diewei	Dennis O'Toole
1923	7-3-0	J.W. Tasker	John Todd	— ₁₉₆₃	4-6-0	Milt Drewer	Bob Soleau
1923	5-2-1	J.W. Tasker	John Todd	1964	4-6-0	Mary Levy	Scott Swan
1924	7-4-0	J.W. Tasker	F. Elliott	1965	6-4-0	Mary Levy	Tom Feola
1925	7-4-0 7-3-0	J.W. Tasker J.W. Tasker	Art Matsu	1905	0-4-0	Mary Levy	Jim Dick
1920	7-3-0 4-5-1	J.W. Tasker	Meb Davis	1966	5-4-1	Mary Levy	Chuck Albertson
1927	6-3-2	Branch Bocock	W. Carmichael	1900	3-4-1	(SoCon Champs)	Bill Conaway
1926	8-2-0			1067	5-4-1	Mary Levy	Adin Brown
		Branch Bocock	Ted Bauserman	1967	J-4-1	marv Levy	
1930	7-2-1	Branch Bocock	Jim Murphy	_ 1060	2.7.0	Manuelana	Mike Madden
1931	5-2-2	John Kellison	Otis Douglas	1968	3-7-0	Marv Levy	Jim Barton
1932	8-4-0	John Kellison	Hap Halligan	1060	2.7.0	1 11 16	Burt Waite
1933	6-5-0	John Kellison	Gerald Quirk	1969	3-7-0	Lou Holtz	Dave Holland
1934	2-6-0	John Kellison	Joe Bridgers	_ 4070	F 7 0	1 11 16 /T : D I)	Jim Cavanaugh
1935	3-4-3	Tommy Dowler	M. Bryant	1970	5-7-0	Lou Holtz (Tangerine Bowl)	Joe Pilch
1936	1-8-0	Branch Bocock	Joe Marino	4074		(SoCon Champs)	Bob Herb
1937	4-5-0	Branch Bocock	John Coiner	1971	5-6-0	Lou Holtz	Bruce Hanson
		H. McGowan					Jackson Neall
1938	2-7-0	Branch Bocock	Herb Krueger	1972	5-6-0	Jim Root	Paul Scolaro
1939	6-2-1	Carl M. Voyles	John Dillard	1070			Todd Bushnell
4040		6 144 1/4	Lloyd Phillips	1973	6-5-0	Jim Root	Joe Montgomery
1940	6-2-1	Carl M. Voyles	Charles Gondak				Randy Rovesti
1941	8-2-0	Carl M. Voyles	Bill Goodlow	1974	4-7-0	Jim Root	Mike Stewart
1942	9-1-1	Carl M. Voyles (SoCon Champs)	Marvin Bass				Dick Pawlewicz
1944	5-2-1	Rube McCray	John Clowes	1975	2-9-0	Jim Root	Craig McCurdy
1945	6-3-0	Rube McCray	Eugene Holloway				Paul Kruis
1946	8-2-0	Rube McCray	Denver Mills	1976	7-4-0	Jim Root	Jack Kroeger
1947	9-2-0	Rube McCray	Bob Steckroth				Jeff Hosmer
174/	7-Z-U	nube Micciay	סטט אפנאוטנוו				זכוו נומצווופו

Tribe Football

National Semifinalists • 2004 & 2009

1977	6-5-0	Jim Root	Joe Agee Keith Fimian	1995	7-4	Jimmye Laycock	Terry Hammons Jim Simpkins
1978	5-5-1	Jim Root	Melvin Martin Jim Ryan	1996	10-3	Jimmye Laycock (NCAA Playoffs, A-10 Champs)	Josh Beyer Stefon Moody
1979	4-7-0	Jim Root	Tom Rozantz Steve Shull	1997	7-4	Jimmye Laycock	Mike McGowan Sean McDermott
1000			Bill Scott	_			Pete Coyne
1980	2-9-0	Jimmye Laycock	Steve McNamee Dennis Fitzpatrick				Dan Rossettini
1981	5-6-0	Jimmye Laycock	Owen Costello	1998	7-4	Jimmye Laycock	Jude Waddy Sean Reid
1701	3-0-0	Jillillye Laytock	Chris Garrity	1990	7-4	Jillillye Laycock	Mike Cook
1982	3-8-0	Jimmye Laycock	Wayne MacMasters				Greg Whirley
.,,,	3 0 0	Jiiiiiye Luyeseii	Kurt Wrigley				Tim Engel
1983	6-5-0	Jimmye Laycock	Steve Zeuli	1999	6-5	Jimmye Laycock	Chris Morris
		, ,	Bernie Marrazzo			, ,	Raheem Walker
1984	6-5-0	Jimmye Laycock	Mark Kelso				Ed Zaptin
			Bobby Wright	2000	5-6	Jimmye Laycock	Todd Greineder
			Bobby Crane				Matt Mazefsky
1005	7.4.0	Parameter de	Lee Glenn				Chris Rosier
1985	7-4-0	Jimmye Laycock	Bob Solderitch Todd Leeson	2001	8-4	limmus Laucack	Raheem Walker Nick Gilliland
			Graeme Miller	2001	0-4	Jimmye Laycock (NCAA Playoffs, A-10 Champs)	Marc Matthie
1986	9-3-0	Jimmye Laycock	Dave Pocta			(NCAAT layons, A-10 champs)	Mohammed Youssofi
1700	7 3 0	(NCAA Playoffs)	Dave Szydlik	2002	6-5	Jimmye Laycock	Dwight Beard
		(iterati layons)	Michael Clemons	2002	0 0	Jiiiiiye Zayesen	David Corley, Jr.
1987	5-6-0	Jimmye Laycock	Joe Monaco				Mohammed Youssofi
		,,,,,,,,,,,,,,,,,,,,,,,,,,,,,,,,,,,,,,,	Dave Szydlik	2003	5-5	Jimmye Laycock	Margues Bobo
			Dave Wiley			, ,	Rich Musinski
1988	6-4-1	Jimmye Laycock	John Brosnahan	2004	11-3	Jimmye Laycock	Lang Campbell
		(Epson Ivy Bowl Win)	Dave Wiley			(NCAA Playoffs, A-10 Champs)	Wade Harrell
1989	8-3-1	Jimmye Laycock	Craig Argo	2005	5-6	Jimmye Laycock	Josh Lustig
1000	10-3	(NCAA Playoffs)	Greg Kimball				Travis McLaurin
1990	10-3	Jimmye Laycock (NCAA Playoffs)	Alan Garlic Brad Uhl				Pat Mulloy Adam O'Connor
		(NCAA Flayotis)	Mac Partlow	2006	3-8	Jimmye Laycock	Elijah Brooks
			Reggie White	2000	3 0	Jillillye Laycock	Trevor McLaurin
			Tyrone Shelton				Cody Morris
1991	5-6	Jimmye Laycock	Tom Dexter				Alan Wheeling
		, ,	Robert Green	2007	4-7	Jimmye Laycock	Derek Cox
			Chris Hakel				Brad Stewart
			Jeff Nielsen	2008	7-4	Jimmye Laycock	Derek Cox
1992	9-2	Jimmye Laycock	Joe Person				Elliott Mack
		(Epson Ivy Bowl Win)	Palmer Scarritt				Jake Phillips
			Alex Utecht	2009	11-3	Jimmve Lavcock	Josh Rutter R.J. Archer
1993	9-3	Jimmye Laycock	Todd Durkin	2009	11-3	(NCAA Playoffs)	David Caldwell
1333	9-3	(NCAA Playoffs)	Eric Lambert			(NCAA Flayolis)	Sean Lissemore
		(IICAA I Idyolis)	Craig Staub				Adrian Tracy
			Tom Walters				Rob Varno
1994	8-3	Jimmye Laycock	Greg Applewhite				
		, , ,	Mike Tomlin				

ALL-TIME W&M COACHES AND RECORDS	
R. Armstrong, 1896	0-2
W.J. King, 1897-98; 1900	2-4
W.H. Burke, 1899	
H.J. Duvall, 1903	1-3
J.M. Blanchard, 1904-05; 1910	
H.W. Withers, 1906	
James Barry, 1907	6-4
G.E. O'Hearn, 1908-09	
W.J. Young, 1911-12	1-12-2
D.W. Draper, 1913-15	
S.H. Hubbard, 1916	
H.J. Young, 1917	3-5
V.M. Geddy, 1918	
J.G. Driver, 1919-20	
W.E. Fincher, 1921	4-3-1
Bill Ingram, 1922	6-3
J.W. Tasker, 1923-27	
Branch Bocock, 1928-30; 1936-38	28-29-3
John Kellison, 1931-34	21-17-2
Tommy Dowler, 1935	3-4-3

... -...

Carl Voyles, 1939-42	29-7-3
Rube McCray, 1944-50	
Marvin Bass, 1951	7-3
Jack Freeman, 1952-56	14-29-5
Milt Drewer, 1957-63	21-48-2
Marv Levy, 1964-68	23-25-2
Lou Holtz, 1969-71	13-20
Jim Root, 1972-79	39-48-1
Jimmye Laycock, 1980-Present	200-141-2

TRIBE HEAD COACHING RECORDS **COACHING VICTORIES** COACHING WIN PCT. LONGEST TENURE 1. Jimmye Laycock 200 1. Carl Voyles .782 1. Jimmye Laycock 30 2. Rube McCray 2. Rube McCray 45 .671 2. Jim Root 8 3. Jim Root 3. J.W. Tasker 3. Rube McCray 39 .622 4. J.W. Tasker 30 4. Jimmye Laycock .586 4. Milt Drewer 6 5. Carl Voyles 5. John Kellison .537 5. Marv Levy J.W. Tasker 5 5 Jack Freeman



Lang Campbell ('05) threw for 322 yards and accounted for four touchdowns (two passing/two rushing) in the Tribe's last contest against North Carolina in 2004.



In a series that dates back to 1905, this year's contest between W&M and VMI will mark the 87th time the two teams have lined up against each other.

				W&M	Орр	I				W&M	Орр
Teams	W	L	Т	Points	Points	Teams	W	L	T	Points	Points
Albright	2	0	0	54	0	Fredericksburg	1	0	1	6	0
American	1	0	0	38	0	Furman	7	8	0	254	302
Appalachian State	2	1	0	59	62	Galludet	2	0	0	59	7
Arkansas	2	1	0	48	21	Georgetown	1	2	0	12	75
Army	0	4	0	19	129	George Washington	12	9	2	377	258
Baltimore City College	1	0	0	6	5	Georgia	0	1	0	24	59
Boston College	0	3	1	60	90	Georgia Southern	1	0	0	29	28
Boston University	7	4	1	298	252	Georgia Tech	0	1	0	7	33
Bowling Green	1	0	0	20	0	Guilford	10	0	0	409	13
Brambleton AC	1	0	1	10	0	Hampden-Sydney	16	22	0	421	546
Bridgewater	5	0	0	380	0	Hampton AC	1	0	0	5	0
Brown	1	1	0	73	29	Hampton HS	1	0	0	41	0
Bucknell	4	0	0	153	36	Hampton University	3	0	0	124	75
Capitol City AC	1	0	0	6	4	Harvard	4	4	2	187	155
Catawba	1	0	0	19	6	Haskell	0	1	0	13	14
Catholic University	1	3	0	61	65	Hofstra	2	3	0	95	62
Central Connecticut St.	1	0	0	33	14	Holy Cross	0	2	0	14	71
Central Florida	0	3	0	78	143	Houston	1	1	0	32	49
Chattanooga	1	1	0	16	18	Indiana	0	1	0	17	25
Cincinnati	1	3	0	55	114	James Madison	15	17	0	777	771
The Citadel	18	7	0	520	339	Jackson State	1	0	0	45	6
Colgate	6	3	0	273	206	*Japan All-Stars	1	0	0	73	3
Columbia	0	1	0	10	13	King	1	0	0	27	0
Concord State	1	0	0	13	7	Lehigh	8	1	0	297	216
Connecticut	4	1	0	143	76	Lenoir-Rhyne	2	0	0	63	0
Dartmouth	6	1	0	112	102	Liberty	4	0	0	141	71
Davidson	9	4	1	377	194	Louisville	1	1	0	42	40
Delaware	14	20	0	744	984	Loyola (Baltimore)	1	0	0	19	0
Duke (Trinity)	6	1	0	123	70	Lynchburg	3	1	1	125	13
East Carolina	4	12	1	251	386	Maine	6	2	0	226	151
East Tennessee	1	1	0	59	77	Marshall	2	1	1	110	67
Emory & Henry	7	2	0	131	48	Maryland	2	1	0	88	58
Episcopal High	1	0	0	9	0	Maryland Ag. College	0	1	0	0	17
Florida State	1	1	0	9	22	Massachusetts	4	7	0	254	268
Fort McClellan	1	0	0	61	0	McNeese State	0	1	0	28	34
Fort Monroe	3	0	0	66	0	Merchant Marines	1	0	0	25	7



Jonathan Grimes rushed for 136 yards in last season's 20-17 win against New Hampshire, as W&M improved its all-time record against the Wildcats to 11-2.



This season's contest against Richmond on Nov. 20 will mark the 120th meeting between W&M and UR – "The Oldest Rivalry in the South."

				W&M	Орр					W&M	Орр
Teams	W	L	T	Points	Points	Teams	W	L	T	Points	Points
Albright	2	0	0	54	0	Fredericksburg	1	0	1	6	0
American	1	0	0	38	0	Furman	7	8	0	254	302
Appalachian State	2	1	0	59	62	Galludet	2	0	0	59	7
Arkansas	2	1	0	48	21	Georgetown	1	2	0	12	75
Army	0	4	0	19	129	George Washington	12	9	2	377	258
Baltimore City College	1	0	0	6	5	Georgia	0	1	0	24	59
Boston College	0	3	1	60	90	Georgia Southern	1	0	0	29	28
Boston University	7	4	1	298	252	Georgia Tech	0	1	0	7	33
Bowling Green	1	0	0	20	0	Guilford	10	0	0	409	13
Brambleton AC	1	0	1	10	0	Hampden-Sydney	16	22	0	421	546
Bridgewater	5	0	0	380	0	Hampton AC	1	0	0	5	0
Brown	1	1	0	73	29	Hampton HS	1	0	0	41	0
Bucknell	4	0	0	153	36	Hampton University	3	0	0	124	75
Capitol City AC	1	0	0	6	4	Harvard	4	4	2	187	155
Catawba	1	0	0	19	6	Haskell	0	1	0	13	14
Catholic University	1	3	0	61	65	Hofstra	2	3	0	95	62
Central Connecticut St.	1	0	0	33	14	Holy Cross	0	2	0	14	71
Central Florida	0	3	0	78	143	Houston	1	1	0	32	49
Chattanooga	1	1	0	16	18	Indiana	0	1	0	17	25
Cincinnati	1	3	0	55	114	James Madison	15	17	0	777	771
The Citadel	18	7	0	520	339	Jackson State	1	0	0	45	6
Colgate	6	3	0	273	206	*Japan All-Stars	1	0	0	73	3
Columbia	0	1	0	10	13	King	1	0	0	27	0
Concord State	1	0	0	13	7	Lehigh	8	1	0	297	216
Connecticut	4	1	0	143	76	Lenoir-Rhyne	2	0	0	63	0
Dartmouth	6	1	0	112	102	Liberty	4	0	0	141	71
Davidson	9	4	1	377	194	Louisville	1	1	0	42	40
Delaware	14	20	0	744	984	Loyola (Baltimore)	1	0	0	19	0
Duke (Trinity)	6	1	0	123	70	Lynchburg	3	1	1	125	13
East Carolina	4	12	1	251	386	Maine	6	2	0	226	151
East Tennessee	1	1	0	59	77	Marshall	2	1	1	110	67
Emory & Henry	7	2	0	131	48	Maryland	2	1	0	88	58
Episcopal High	1	0	0	9	0	Maryland Ag. College	0	1	0	0	17
Florida State	1	1	0	9	22	Massachusetts	4	7	0	254	268
Fort McClellan	1	0	0	61	0	McNeese State	0	1	0	28	34
Fort Monroe	3	0	0	66	0	Merchant Marines	1	0	0	25	7
						I					

1893		1903		190	9		1914
Record: 2-1		Record: 1-3		I	ord: 6-4		Record: 1-7
Coach: None		Coach: H.J. Duvall			ch: G.E. O'Hearn		Coach: D.W. Draper
4 @ Norfolk YMCA	16	15 Norfolk H.S.	0	0	@ Virginia	30	9 Richmond Blues 13
14 Old Dominion Club	4	0 Old Point Comfort	23	3	Norfolk Collegians	0	0 @VMI 38
8 @ Capital City A.C. (Richmond, VA)	4	0 vs. Randolph-Macon (Richmond, VA)	39	0	@ VMI	6	10 Randolph-Macon 7
26 Totals	24	0 @ Richmond	<u>24</u>	6	Medical College of Virginia	0	3 Richmond 7
1004		15 Totals	86	9	Episcopal H.S.	0	0 vs. Hampden-Sydney (Newp. News, VA) 19
1894		1004		3	vs. Randolph-Macon (Richmond, VA)	15	0 @ Randolph-Macon 63
Record: 0-1		1904		3	@ Hampden-Sydney	22	0 Hampden-Sydney 41
Coach: None	20	Record: 3-3 Coach: J.M. Blanchard		11	@ Norfolk H.S.	0	0 @ Richmond 32 22 Totals 220
0 Hampden-Sydney	28	18 Norfolk H.S.	٥	15	@ Richmond		22 101dis 220
190E no team		36 Portsmouth AC	0	1 <u>5</u>	@ Hampden-Sydney Totals	<u>8</u> 81	1915
1895 - no team			30	05	lotais	01	Record: 0-9-1
1896		0 @ Virginia Tech 5 @ Roanoke	6	191	0		Coach: D.W. Draper
Record: 0-2		15 Richmond	6		ord:1-7-1		
Coach: R. Armstrong			<u>6</u>		ch: J.M. Blanchard		0 Union Theo. Sem. 7 6 @ VMI 19
0 Randolph-Macon	10	<u>0</u> Randolph-Macon 69 Totals	<u>u</u> 48	0	@ Virginia	10	0 Richmond Blues 0
•		09 Iolais	40	3	Univ. Col. of Medicine	5	
<u>0</u> @ Randolph-Macon0 Totals	<u>4</u> 14	1905		5	Norfolk H.S.	5	0 @ Hampden-Sydney 28 0 Richmond 28
U IUIAIS	14	Record: 2-4-1		0	@ VMI	33	7 @ Randolph-Macon 34
1897		Coach: J.M. Blanchard		0	@ Norfolk Collegian	33 41	0 vs. Hampden-Sydney (Newp. News, VA) 38
Record: 0-1		6 Hampton AC	0	6	Hampden-Sydney	17	7 Randolph-Macon 15
Coach: W.J. King		0 @ Richmond	0	2	Randolph-Macon	11	0 @ Richmond 45
0 @ George Washington	26	4 @ Richmond	0	6	St. Vincent's Acad.	18	<u>0</u> @ Delaware <u>93</u>
o @ deorge washington	20	0 @VMI	23		@ Richmond		20 Totals 306
1898		0 Maryland A&M (Maryland)	23 17	18 40	@ Kicilliolid Totals	<u>6</u> 115	20 101d15 500
Record: 1-1		5 @ Richmond	23	40	IOIdis	113	1916
Coach: W. J. King		<u>0</u> vs. Randolph-Macon (<i>Richmond, VA</i>)	23 <u>27</u>	191	1		Record: 2-5-2
5 Randolph-Macon	0	15 Totals	90		ord: 1-5-2		Coach: S.H. Hubbard
0 @ Richmond	15	15 lotais	90	l	ch: W.J. Young		7 Union Theo. Sem. 0
5 Totals	15	1906		0	@ Virginia	81	0 @VMI 66
J lotais	15	Record: 2-6		0	@ Georgetown	66	13 @ Portsmouth Naval 13
1899		Coach: H.W. Withers		0	Univ. Col. of Medicine	0	0 Randolph-Macon 17
Record: 2-3		0 vs. Virginia Tech (Roanoke, VA)	12	0	Fredericksburg College	0	0 @ Richmond 48
Coach: W.H. Burke		0 @ Virginia Tech	28	0	Va. Medical	6	0 Hampden-Sydney 31
0 @ Richmond	14	10 Norfolk H.S.	0	11	vs. Randolph-Macon (Newp. News, VA)	14	14 @ Randolph-Macon 7
5 Hampden-Sydney	10	0 @ N.C. State	40	3	Richmond	0	0 Richmond 0
0 Portsmouth AC	6	10 Brambleton	0	0	@ Hampden-Sydney	<u>19</u>	0 vs. Hampden-Sydney (Norfolk, VA) 9
41 Hampton AC	0	0 Richmond	24	14	Totals	186	34 Totals 191
6 vs. Baltimore CC (Newport News, VA)	<u>5</u>	4 Randolph-Macon	6	'-	iotais	100	37 lotais 171
52 Totals	35	0 vs. Richmond (Newport News, VA)	<u>6</u>	191	2		1917
32 lotuis	33	30 Totals	160		ord: 0-7		Record: 3-5
1900		30 10(013	100		ch: W.J. Young		Coach: H.J. Young
Record: 1-2		1907		0	@ Virginia	60	0 @VMI 53
Coach: W.J. King		Record: 6-3		0	@ Norfolk Academy	13	0 @ Richmond 28
5 Newport News AC	0	Coach: James H. Barry		0	Univ. Col. of Medicine	20	13 Randolph-Macon 0
0 Hampden-Sydney	17	0 @VMI	58	0	Va. Medical	66	0 @ Hampden-Sydney 21
0 @ Randolph-Macon	<u>11</u>	4 vs. Randolph-Macon (Norfolk, VA)	0	0	Randolph-Macon	20	7 @ Emory & Henry 0
5 Totals	28	0 @ North Carolina	14	0	@ Richmond	20	21 @ Randolph-Macon 6
		16 Old Point Comfort	6	0	vs. Hampden-Sydney (Petersburg, VA)	<u>27</u>	0 Richmond 19
1901		19 vs. Med. College of VA (Petersburg, VA)	0	0	Totals	226	0 vs. Hampden-Sydney (Newp. News, VA) 32
Record: 2-1-1		15 Ft. Monroe	0				41 Totals 159
Coach: None		12 @ Randolph-Macon	4	191	3		
11 Old Point Comfort	6	4 @ Hampden-Sydney	0	Reco	ord: 0-5-1		1918
0 Randolph-Macon	0	0 vs. Richmond (Newport News, VA)	<u>48</u>	Coa	ch: D.W. Draper		Record: 0-2
11 Richmond	27	70 Totals	143	3	@ VMI	33	Coach: V.M. Geddy
6 Fredericksburg	0			0	Richmond Blues	0	0 @ Lynchburg College 13
28 Totals	33	1908		3	@ Randolph-Macon	37	<u>0</u> Richmond <u>7</u>
		Record: 4-6-1		13	vs. Richmond (Newport News, VA)	20	0 Totals 20
1902		Coach: G.E. O'Hearn		0	@ Hampden-Sydney	32	
Record: 1-1-1		0 @ Virginia	11	<u>13</u>	Richmond	<u>20</u>	
Coach: None		0 @VMI	21	51	Totals	157	
6 Old Point Comfort	0	0 @ N.C. State	24				
0 @ Hampden-Sydney	42	0 vs. Randolph-Macon (Petersburg, VA)	6				
0 vs. St. Vincent's H.S. (Newport News, VA)	0	0 Brambleton	0				
6 Totals	42	0 vs. Hampden-Sydney (Petersburg, VA)	10				
		5 Ft. Monroe	0				
		0 @ Randolph-Macon	15				
		21 @ Richmond	18				
		17 vs. Hampden-Sydney (Newp. News, VA)	0				
		6 vs. St. Vincent's Acad. (Newp. News, VA)	<u>5</u>				
		49 Totals	110				

1919)	- 1	1924		1929)		1933	
	ord: 2-6-1		Record: 5-2-1			ord: 8-2		Record: 6-5	
	h: J. G. Driver		Coach: J.W. Tasker			h: Branch Bocock		Coach: John Kellison	
0	@ Lynchburg College	0	7 @ Navy	14	19	St. John's	0	7 Roanoke	6
3	vs. VMI (<i>Richmond, VA</i>) Richmond	21	7 @ Syracuse 27 Randolph-Macon	24 7	0 7	@ Navy	15	12 Randolph-Macon 0 @ Navv	0 12
7 3	Randolph-Macon	0	27 Randolph-Macon 21 vs. Trinity (Duke) (<i>Norfolk, VA</i>)	3	, 14	@ Emory & Henry vs. Virginia Tech (<i>Richmond, VA</i>)	6 25	0 @ Washington & Lee	7
3	vs. Hampden-Sydney (Norfolk, VA)	7	27 vs. King (<i>Richmond, VA</i>)	0	59	Bridgewater	0	7 Virginia Tech	13
0	@ Richmond	17	27 Albright	0	51	George Washington	6	37 Guilford	7
6	vs. Randolph-Macon (Richmond, VA)	7	7 vs. Roanoke (Newport News, VA)	7	19	@ Roanoke	6	12 @ Georgetown	6
6	Hampden-Sydney	7	20 @ Richmond	<u>6</u>	36	Catholic University	13	14 vs. VMI (Norfolk, VA)	0
0	@ Richmond	<u>21</u>	170 Totals	61	25	@ Richmond	0	6 @ Emory & Henry	25
28	Totals	80			<u>20</u>	@ Hampden-Sydney	6	7 Davidson	12
102			1925		250	Totals	77	<u>6</u> @ Richmond 108 Totals	<u>0</u> 88
1920 Page	ord: 4-5		Record: 6-4 Coach: J.W. Tasker		1930	1		108 10tais	88
	:h: J.G. Driver		44 Lenoir-Rhyne	0		rd: 7-2-1		1934	
0	@ Virginia	27	0 @ Navy	25		h: Branch Bocock		Record: 2-6	
0	@ Virginia Tech	21	0 @ Syracuse	33	24	Guilford	0	Coach: John Kellison	
14	vs. Galludet (Richmond, VA)	7	54 vs. Randolph-Macon (Richmond, VA)	0	6	@ Navy	19	7 @ Navy	20
36	Lynchburg College	0	35 vs. Duke (Norfolk, VA)	0	19	Wofford	0	20 Emory & Henry	8
34	Union Theo. Sem.	0	7 @ Harvard	14	6	vs. Virginia Tech (Richmond, VA)	7	0 vs. Virginia Tech (Richmond, VA)	6
0	vs. Richmond (Norfolk, VA)	13	27 Albright	0	81	Bridgewater	0	0 @ Georgetown	3
0	@ N.C. A and E	81	13 vs. Haskell (Richmond, VA)	14	13	@ Harvard	13	15 Roanoke	6
34	vs. Randolph-Macon (Richmond, VA)	0	23 @ Roanoke	0	39	Roanoke	0	6 vs. VMI (Norfolk, VA)	13
7	vs. Hampden-Sydney (Newp. News, VA)	14 163	14 @ Richmond 230 Totals	0	27	Emory & Henry @ Richmond	0	0 Washington & Lee	7
125	Totals	103	230 IOLAIS	86	19 <u>13</u>	ws. Hampden-Sydney (Richmond, VA)	0 <u>0</u>	<u>0</u> @ Richmond 48 Totals	<u>6</u> 69
192	1		1926			Totals	39	40 lotais	09
	ord: 4-3-1		SOUTHERN TITLE		217	locals	,	1935	
Coad	h: W.E. Fincher		Record: 7-3		1931	I		··· CARY FIELD OPENS ···	
0	@ Virginia Tech	14	Coach: J.W. Tasker		Reco	rd: 5-2-2		Record: 3-4-3	
12	@ Trinity (Duke)	0	35 Randolph-Macon	0	Coac	h: John Kellison		Coach: Tommy Dowler	
7	vs. George Washington (Norfolk, VA)	7	19 Loyola	0	32	Guilford	0	0 Virginia	0
21	vs. Wake Forest (Norfolk, VA)	14	0 @ Syracuse	35	6	@ Navy	13	0 @ Navy	30
35	Randolph-Macon	0	7 @ Harvard	27	9	Randolph-Macon	2	0 @ Army	14
13	vs. Catholic (Newport News, VA)	27	14 George Washington	0	6	vs. Virginia Tech (<i>Richmond, VA</i>)	6	0 vs. Virginia Tech <i>(Richmond, VA)</i> 44 Guilford	0
76 7	Union Theo. Sem. @ Richmond	0 <u>17</u>	48 vs. Lynchburg (Newport News, VA) 10 @ Columbia	0 13	95 0	Bridgewater vs. Washington & Lee (Norfolk, VA)	0	44 Guilford 14 Roanoke	0 7
<u>7</u> 171	_	79	13 vs. Wake Forest (Norfolk, VA)	6	13	@ Roanoke	6	0 VMI	19
171	iotais	1)	14 @ Richmond	0	24	@ Emory & Henry	0	0 @ Dartmouth	34
192	2		9 @ Chattanooga	6	2	@ Richmond	6	22 Emory & Henry	0
Reco	ord: 6-3		169 Totals	87		_	33	6 @ Richmond	6
Coad	:h: Bill Ingram							86 Totals	110
7	@ Penn State	27	1927		932				
6	@ Virginia Tech	20	Record: 4-5-1			ord: 8-4		1936	
33	Randolph-Macon	7	Coach: J.W. Tasker	42		h: John Kellison		Record: 1-8	
13	vs. Trinity (Duke) (Norfolk, VA)	7	0 Catholic University	12	6	Roanoke	0	Coach: Branch Bocock	10
32	vs. Hampden-Sydney (Richmond, VA) vs. Wake Forest (Norfolk, VA)	6 0	0 @ Syracuse 19 Lenoir-Rhyne	18 0	27	Randolph-Macon	13	6 @ Navy O vs. Virginia <i>(Norfolk, VA)</i>	18 7
18 14	Roanoke	0	19 Lenoir-Rhyne 14 vs. Quantico (Newport News, VA)	20	6 47	@ Navy Guilford	0	0 vs. Virginia (Nortoik, VA) 0 vs. Virginia Tech (Richmond, VA)	14
45	vs. Gallaudet (Newport News, VA)	0	13 Concord St.	7	0	vs. Virginia Tech (Richmond, VA)	7	38 Guilford	0
3	Richmond	<u>13</u>	7 @ Princeton	35	7	vs. Washington & Lee (Norfolk, VA)	0	0 Roanoke	13
_ 171	Totals	80	7 vs. Chattanooga (Newport News, VA)	12	0	@ Army	33	0 Hampden-Sydney	19
			18 @ Roanoke	7	77	Bridgewater	0	0 VMI	21
1923	3		33 vs. Hampden-Sydney (Norfolk, VA)	7	20	vs. VMI (Norfolk, VA)	7	7 vs. Washington & Lee (Norfolk, VA)	13
	ord: 6-3		<u>0</u> @ Richmond	0	6	@ George Washington	12	<u>0</u> @ Richmond	<u>7</u>
	:h: J.W. Tasker		111 Totals	118	18	Emory & Henry	6	51 Totals	112
10	@ Navy	39	1030		7	@ Richmond	18	4027	
3	@ Syracuse	63	1928		221	Totals	96	1937	
74 21	Guilford vs. Trinity (Duke) (Rocky Mount, NC)	0	Record: 6-3-2 Coach: Branch Bocock					Record: 4-5 Coach: Branch Bocock	
27	Randolph-Macon	0	41 Lynchburg	0				0 @ Navy	45
20	vs. Hampden-Sydney (Norfolk, VA)	0	0 Marshall	0				9 vs. VMI (Norfolk, VA)	20
14	Delaware	0	0 @ Syracuse	32				12 vs. Virginia Tech (<i>Richmond, VA</i>)	0
7	@ Roanoke	9	0 Wake Forest	0				37 Guilford	0
<u>27</u>	@ Richmond	<u>6</u>	12 Catholic University	13				38 American	0
224	Totals	115	0 Emory & Henry	3				0 @ Virginia	6
			24 @ George Washington	0				21 Hampden-Sydney	12
			32 vs. Roanoke (<i>Richmond, VA</i>)	6				12 Washington & Lee	14
			68 Bridgewater	0				0 @ Richmond	<u>6</u>
			34 vs. Hampden-Sydney (Newp. News, VA)7 @ Richmond	0 <u>0</u>				129 Totals	103
			218 Totals	54					
		ı		1			I		


1938 Reco	8 ord: 2-7		1944 Reco	4 ord: 5-2-1			948 Elta Bowl		1952 Reco	2 ord: 4-5	
	ch: Branch Bocock			h: Rube McCrav			ecord: 7-2-2			h: Jack Freeman	
0	@ Navy	26	46	Fort Monroe	0	1	oach: Rube McCray		34	vs. VMI (Roanoke, VA)	1
8	Apprentice School (Newport News)	9	38	vs. Hampden-Sydney (Richmond, VA)	0	14	•	6	21	Wake Forest	2
0	@ Virginia Tech	27	0	@ Pennsylvania	46	12	_	21	23	@ Penn State	3.
45	Guilford	0	39	Richmond AB	0	31	vs. VMI (Oyster Bowl - Norfolk, VA)	0	0	@ Navy	1
0	VMI	14	2	vs. N.C. State (Norfolk, VA)	19	30) @ Virginia Tech	0	28	@ Boston University	3
0	@ Virginia	34	0	@ North Carolina	0	6	@ St. Bonaventure	7	42	Richmond	1
18	Hampden-Sydney	7	26	vs. VMI (Portsmouth, VA)	0	14	A Richmond	6	34	@ Virginia Tech	1
0	@ Washington & Lee	27	<u>40</u>	@ Richmond	0	7	@ North Carolina	7	41	N.C. State	
<u>7</u>	@ Richmond	<u>10</u>	191	Totals	65	14	- 3 1	14	<u>13</u>	Virginia	2
78	Totals	154				26		6	236	Totals	17
	_		1945			9	@ Arkansas	0			
1939				ord: 6-3		١.,	DELTA BOWL (Memphis, TN)	•	1953		
	ord: 6-2-1			h: Rube McCray	,	20		0		ord: 5-4-1	
	ch: Carl M. Voyles		19	Catawba	6	16	53 Totals	67		h: Jack Freeman	1
31 6	Guilford @ Navy	6 31	13 38	@ Tennessee vs. Virginia Tech (<i>Richmond, VA</i>)	48 0	10	949		16 6	vs. Wake Forest (Richmond, VA) @ Navy	'
39	@ Apprentice School (Newport News)	6	13	vs. VMI (Richmond, VA)	9	1	ecord: 6-4		7	@ Cincinnati	5
6	vs. Virginia Tech (Richmond, VA)	6	6	vs. N.C. State (Norfolk, VA)	20		pach: Rube McCray		13	Virginia Tech	,
26	Hampden-Sydney	0	33	@ Maryland	14	14	· '	13	12	George Washington	
6	vs. Virginia (Norfolk, VA)	26	0	vs. North Carolina (Norfolk, VA)	6	7		13	7	@ N.C. State	
19	Randolph-Macon	6	25	Merchant Marine	7	39	- · · · · J	13	19	vs. VMI (Roanoke, VA)	2
18	Washington & Lee	14	33	@ Richmond	0	54	3	6	21	@ Richmond	
7	@ Richmond	0	_	Totals	110	13		42	7	Washington & Lee	3
158	9	95				28	- 3	55	14	Boston University	4
			1946	ó		34	_	0		Totals	19
1940	0			ord: 8-2		14	_	20			
Reco	ord: 6-2-1			h: Rube McCray		20		0	1954	1	
	ch: Carl M. Voyles		61	Fort McClelland	0	33	_	7	Reco	ord: 4-4-2	
0	vs. N.C. State (Norfolk, VA)	16	3	@ Miami (Fla.)	13	25	56 Totals	169	Coac	h: Jack Freeman	
7	@ Navy	19	51	@ The Citadel	12				0	@ Navy	2
42	Apprentice School (Newport News)	0	49	Virginia Tech	0	19	950		27	@ Pennsylvania	
20	vs. Virginia Tech (Richmond, VA)	13	34	vs. Washington & Lee (Roanoke, VA)	18	Re	ecord: 4-7		0	vs. NC State (Oyster Bowl - Norfolk, VA)	2
41	Hampden-Sydney	0	41	VMI	0		oach: Rube McCray		14	@ Rutgers	
13	Virginia	6	41	Maryland	7	19	. , , ,	25	13	@ George Washington	1
0	VMI	0	7	vs. North Carolina (Richmond, VA)	21	20		14	7	@ Virginia Tech	
46	Randolph-Macon	6	20	@ George Washington	0	0	Wake Forest	47	0	vs. VMI (Roanoke, VA)	2
<u>16</u>	@ Richmond	0	<u>40</u>	@ Richmond	0	14	- 3	33	6	West Virginia	2
185	Totals	60	347	Totals	71	54	- 3	0	13	Wake Forest	
104	1		104	,		7	_	40	2	@ Richmond	12
194			1947			14	C	16	82	Totals	13
	ord: 8-2 ch: Carl M. Voyles		וועות	Southern Conference Champions EBOWL		18	@ Virginia B	13 36	1955	=	
53	Apprentice School (Newport News)	0		ord: 9-2		34	9	0		ord: 1-7-1	
0	@ Navy	34		:h: Rube McCray		40		<u>6</u>		h: Jack Freeman	
57	Randolph-Macon	7	21	vs. Davidson (Norfolk, VA)	0	_	10 Totals	230	0	@ Navy	
16	vs. Virginia Tech (Richmond, VA)	7	56	The Citadel	7	-	io rotais	230	7	Virginia Tech	1
28	@ Hampden-Sydney	0	21	vs. Virginia Tech (Richmond, VA)	7	19	951		7	@ Duke	4
48	vs. George Washington (Norfolk, VA)	0	7	North Carolina	13		ecord: 7-3		13	@ West Virginia	3
3	@ Dartmouth	0	47	@ Boston University (Fenway Park)	13		oach: Marvin Bass		0	George Washington	1
21	VMI	0	21	Wake Forest	0	34	Boston University	25	20	VMI	1
33	@ Richmond	3	28	VMI	20	7	@ Oklahoma	49	7	@ Wake Forest	1
0	N.C. State	<u>13</u>	45	vs. Washington & Lee (Roanoke, VA)	6	7	VMI	20	21	@ NC State	2
259	Totals	64	20	Bowling Green	0	7	vs. Wake Forest (Tobac. Bowl - Ric., VA)	6	<u>6</u>	@ Richmond	
			35	@ Richmond	0	35	6 @ N.C. State	28	81	Totals	18
1942	2			DIXIE BOWL (Birmingham, AL)		20) @ Richmond	14			
	Southern Conference Champions		<u>19</u>	Arkansas	<u>21</u>	20) @ Pennsylvania	12	1956	5	
	ord: 9-1-1		320	Totals	87	28	3	7		ord: 0-9-1	
	ch: Carl M. Voyles					14		13		h: Jack Freeman	
27	vs. Hampden-Sydney (Norfolk, VA)	0				0	@ Virginia	<u>46</u>	0	Wake Forest	3
3	@ Navy	0				17	72 Totals	220	14	@ Navy	3
21	@ Virginia Tech	7							18	Boston University	1
7	@ Harvard	7							7	@ Virginia Tech	3
61	George Washington	0							13	West Virginia	2
35	Dartmouth	14							14	@ George Washington	1
40	Randolph-Macon	0							6	vs. VMI (Lynchburg, VA)	2
27	vs. VMI (Norfolk, VA)	6							6	@ Army	3
0	N.C. Pre-Flight @ Richmond	14							6 0	@ Rutgers @ Richmond	2
10 <u>14</u>	@ Oklahoma	7							<u>u</u> 84	@ KICHMONG Totals	24
_	Totals	55							04	ividia	24
	3 - no team	,,									
						1					

1957			1962			1966			1970	
Record: 4-6			1	ord: 4-5-1			Southern Conference Champions		Southern Conference Champions	
Coach: Milt Drew		_	1	h: Milt Drewer			ord: 5-4-1		TANGERINE BOWL	
O George Was	nington	7	3	Virginia Tech	0		h: Marv Levy	,	Record: 5-7	
6 @ Navy 13 Virginia Tacl		33	7	Virginia	19	7	East Carolina	7	Coach: Lou Holtz	42
13 Virginia Tecl		7	16	@ Navy	20	13	@ West Virginia	24	7 @ West Virginia	43
13 @ Penn Sta	ie .	21	29	@ The Citadel	23	10	@ George Washington	3	14 @ Miami (Fla.)	36
13 VMI		14	7	@ Davidson	7	34	Villanova	14	10 Cincinnati	17
0 @ West Virg		19	21	Furman	7	24	The Citadel	6	33 Ohio Wesleyan	29
14 @ The Citad		12	0	@ VMI	6	0	@ Navy	21	7 The Citadel	16
7 @ N.C. State		6	13	@ West Virginia	28	22	@VMI	15	24 @ VMI	10
38 Rutgers	4	7	10	George Washington	6	13	@ Boston College	15	6 @ Virginia 14 Virginia Tech	33
7 @ Richmon	u	12	3	@ Richmond	15 121	18	Virginia Tech @ Richmond	20	-	35 15
111 Totals		138	109	Totals	131	35 176	Totals	<u>19</u> 144	28 Connecticut 29 @ Davidson	15 28
1958			1963			170	lotais	144	34 @ Richmond	33
Record: 2-6-1			1	ord: 4-6		1967	7		TANGERINE BOWL	33
Coach: Milt Drew	ar.		1	:h: Milt Drewer			ord: 5-4-1		12 Toledo	<u>40</u>
O @ Navy	.1	14	7	@ The Citadel	0		:h: Marv Levy		218 Totals	335
15 @ Virginia T	ach	27	0	@ Navy	28	38	Quantico	7	210 10tais	333
6 vs. VMI (<i>Blu</i>		6	27	@ Furman	17	7	East Carolina	27	1971	
13 N.C. State	cheid, vvv)	6	16	West Virginia	20	7	@ Virginia Tech	31	Record: 5-6	
0 @ George W	achinaton	7	13	@ Virginia Tech	28	12	@ Vanderbilt	14	Coach: Lou Holtz	
7 @ Boston U		33	14	George Washington	32	33	vs. VMI (Tobacco Bowl - Richmond, VA)	28	35 @ The Citadel	28
7 Davidson	iliversity	16	6	VMI	26	25	@ Ohio	22	28 @ East Carolina	10
6 West Virgini	ia	55	7	@ Virginia	9	27	@ Navy	16	40 Davidson	14
18 @ Richmon		15	34	Davidson	5	24	@ The Citadel	0	14 @ Tulane	3
72 Totals	u	179	29	@ Richmond	<u>6</u>	16	West Virginia	16	23 West Virginia	28
72 10(01)		'''		Totals	171	7	Richmond	16	30 @ Virginia Tech	41
1959			155	iotais	., .		Totals	177	12 VMI	7
Record: 4-6			1964	1		170	iotais	'''	35 @ North Carolina	36
Coach: Milt Drew	-r		1	ord: 4-6		1968	3		29 @ Wake Forest	36
37 @ Virginia	-	0	1	:h: Marv Levy			ord: 3-7		13 @ Temple	17
2 @ Navy		29	14	@ VMI	12		h: Marv Levy		19 Richmond	21
- /	Tech (Roanoke, VA)	20	6	@ Navy	35	14	@ East Carolina	0	278 Totals	2 <u>41</u>
7 Furman	,	8	7	@ Pittsburgh	34	0	Virginia Tech	12		
	ter Bowl - Norfolk, VA)	26	21	Furman	14	3	@ Pittsburgh	14	1972	
14 George Was		7	10	The Citadel	0	0	Ohio	41	Record: 5-6	
13 The Citadel	9.0	38	0	@ George Washington	21	0	vs. West Virginia (Tob. Bowl - Ric., VA)	20	Coach: Jim Root	
25 @ Davidson		7	20	Virginia Tech	27	20	@ VMI	10	31 Furman	7
9 @ Florida St	ate	0	13	Virginia	14	33	Villanova	12	9 @ Navy	13
12 @ Richmon		20	14	@ West Virginia	24	0	@ Syracuse	31	17 @ Villanova	20
140 Totals		155	33	@ Richmond	13	21	The Citadel	24	31 The Citadel	12
				Totals	194	<u>6</u>	@ Richmond	31	34 @ West Virginia	49
1960						97	Totals	195	17 Vanderbilt	21
Record: 2-8			1965	5					31 @ VMI	3
Coach: Milt Drew	er			ord: 6-4		1969)		17 vs. Virginia Tech (Tob. Bowl - Ric., VA)	16
21 VMI		33	Coac	h: Marv Levy		Reco	ord: 3-7		56 @ Davidson	9
	Oyster Bowl - Norfolk, VA)	21	32	VMI	21	Coac	h: Lou Holtz		15 East Carolina	21
19 George Was	hington	9	14	West Virginia	34	18	@ Cincinnati	26	3_ @ Richmond	<u>20</u>
23 @ Furman	-	25	7	@ Virginia Tech	9	7	@ Temple	6		191
0 Virginia Tecl	i	27	14	@ Navy	42	15	Virginia	28		
0 @ Florida St	ate	22	41	@ Davidson	7	21	@ The Citadel	14	1973	
8 @ Tulane		40	28	George Washington	14	15	Davidson	17	Record: 6-5	
0 @ The Citad	el	14	3	vs. So. Miss. (Oyster Bowl - Nor., VA)	0	25	VMI	17	Coach: Jim Root	
8 @ Vanderbi	t	22	20	@ The Citadel	6	7	vs. Virginia Tech (Roanoke, VA)	48	31 @ Virginia Tech	24
0 @ Richmon	d	<u>19</u>	17	@ Boston College	30	0	West Virginia	31	27 @ North Carolina	34
120 Totals		232	<u>21</u>	Richmond	<u>0</u>	21	@ Villanova	35	15 @ Wake Forest	14
			197	Totals	163	<u>17</u>	Richmond	<u>28</u>	24 @ The Citadel	12
1961						146	Totals	250	33 Villanova	21
Record: 1-9									7 @ Vanderbilt	20
Coach: Milt Drew	er								51 Davidson	35
6 vs. Virginia [*]	Tech (Roanoke, VA)	20							45 VMI	14
6 @ Virginia		21							3 @ East Carolina	34
6 @ Navy		44							42 Colgate	49
19 Furman		6							<u>0</u> Richmond	<u>31</u>
8 The Citadel		10							278 Totals	288
12 @ George W	ashington/	49								
7 VMI		14								
30 Davidson		31								
13 @ Army		48								
<u>18</u> @ Richmon	d	<u>36</u>								
125 Totals		279								

1974			1978	3		1982	2		1986
Reco	rd: 4-7		Reco	ord: 5-5-1		Reco	ord: 3-8		NCAA PLAYOFFS
Coacl	n: Jim Root		Coac	h: Jim Root		Coac	h: Jimmye Laycock		Record: 9-3
7	@ Mississippi State	49	10	VMI	3	17	@ Miami	35	Coach: Jimmye Laycock
17	@ Wake Forest	6	27	@ Connecticut	3	24	VMI	12	42 Colgate 21
28	@ Virginia	38	21	@ Villanova	17	3	@ Virginia Tech	47	37 VMI 22
0	@ Furman	10	19	@ Virginia Tech	22	17	@ Rutgers	27	30 @ Bucknell 13
16	The Citadel	12	22	Temple	22	24	Dartmouth	16	24 Harvard 0
16	@ Boston College	31	32	James Madison	7	3	@ Navy	39	44 @ Lehigh 34
28	Rutgers	15	0	@ Navy	9	18	@ James Madison	24	24 @ Delaware 18
20	@ VMI	31	21	@ Louisville	33	21	@ Delaware	62	33 @ James Madison 42
15	Virginia Tech	34 31	12 3	The Citadel	8 20	22 27	Brown	23 31	41 @ Virginia 37 32 Princeton 14
10	East Carolina @ Richmond	12	3 3	@ East Carolina @ Richmond	20 <u>17</u>	28	East Carolina @ Richmond	17	32 Princeton 14 7 Holy Cross 31
<u>54</u> 211	Totals	269		Totals	161	_	Totals	333	21 @ Richmond 14
211	lotais	209	170	lotais	101	204	lotais	333	17 * Delaware 51
1975			1979	a		1983	3		352 Totals 297
	rd: 2-9			ord: 4-7			ord: 6-5		332 lotais 237
	n: Jim Root			:h: Jim Root			:h: Jimmye Laycock		1987
7	@ North Carolina	33	3	@ VMI	7	28	@VMI	14	Record: 5-6
0	@ East Carolina	20	28	Colgate	15	13	Delaware	30	Coach: Jimmye Laycock
0	@ Pittsburgh	47	14	@ Virginia Tech	35	20	@ North Carolina	51	25 @ E. Tennessee State 49
6	@ The Citadel	21	7	@ Georgia Tech	33	26	vs. Yale (Oyster Bowl - Norfolk, VA)	14	27 @ Navy 17
8	Ohio	22	33	James Madison	0	21	@ Dartmouth	17	7 @ Colgate 19
0	@ Rutgers	24	7	vs. Navy (Oyster Bowl - Norfolk, VA)	24	24	James Madison	21	28 Lehigh 27
6	Furman	21	0	Rutgers	24	28	Rutgers	35	34 @ Yale 40
7	vs. Virginia Tech (Oys. Bowl - Nor., VA)	24	0	@ Delaware	40	21	@ Virginia Tech	59	14 Delaware 38
13	@VMI	7	9	@ Appalachian State	0	48	@ Marshall	24	22 James Madison 28
17	Colgate	21	24	Richmond	10	6	@ East Carolina	40	17 vs. VMI (Oyster Bowl - Norfolk, VA) 6
<u>31</u>	Richmond	<u>21</u>	<u>14</u>	East Carolina	<u>38</u>	<u>24</u>	Richmond	<u>15</u>	31 Bucknell 6
95	Totals	261	139	Totals	226	259	Totals	320	7 @ Holy Cross 40
									<u>20</u> Richmond <u>7</u>
1976			1980			1984			232 Totals 272
Reco	rd: 7-4		Reco	ord: 2-9		Reco	ord: 6-5		
	n: Jim Root		Coac	:h: Jimmye Laycock		Coac	:h: Jimmye Laycock		1988
34	VMI	20	0	@ N.C. State	42	24	VMI	13	EPSON IVY BOWL
14	@ Virginia	0	10	VMI	13	23	@ Delaware	21	Record: 6-4-1
19	East Carolina	20	3	@ Virginia Tech	7	18	@ Penn State	56	Coach: Jimmye Laycock
27	@ Virginia Tech	15	6	@ Navy	45	20	@ James Madison	10	23 @ Virginia 31
13	Delaware	15	7	Wake Forest	27	14	Temple	28	30 VMI 7
21	@ Navy	13	17	Dartmouth	14	24	Boston University	3	14 Lehigh 6
20	@ Ohio	0	21	@ Rutgers	18	14	@ Virginia Tech	38	10 @ James Madison 3
7	@ Furman	23	3	Delaware	7	21	@ Wake Forest	34	35 @ Delaware 38
23 22	Appalachian State The Citadel	22	23 13	@ East Carolina @ Harvard	31 24	24 48	Lehigh @ Colgate	10 39	33 New Hampshire 31 14 Villanova 14
10	@ Richmond	21	14	@ Richmond	26	31	@ Richmond	<u>33</u>	24 @ Georgia 59
_	Totals	149	_	Totals	254		Totals	285	30 Wofford 14
210	lotais	ן לדו	117	iotais	234	201	iotais	203	28 Colgate 3
1977			1981	1		1985	5		19 @ Richmond 24
	rd: 6-5			ord: 5-6			ord: 7-4		73 * Japan All-Stars 3
	n: Jim Root			h: Jimmye Laycock			h: Jimmye Laycock		260 Totals 230
27	Norfolk State	13	0	@ Temple	42	23	@ Wake Forest	30	
13	@ VMI	23	14	Miami (Ohio)	33	28	Norfolk State	15	1989
6	@ Pittsburgh	28	3	@ Virginia Tech	47	17	Delaware	16	NCAA PLAYOFFS
21	@ Louisville	7	14	@VMI	31	31	James Madison	14	Record: 8-3-1
28	Villanova	8	12	@ Dartmouth	7	21	@ Harvard	14	Coach: Jimmye Laycock
8	vs. Virginia Tech (Tob. Bowl - Ric., VA)	17	38	Marshall	7	10	@ Virginia Tech	40	17 Colgate 13
17	@ Navy	42	0	@ Navy	27	16	@ Temple	45	24 @ VMI 17
21	Rutgers	22	31	James Madison	19	38	@ VMI	39	31 @ Princeton 31
14	@ The Citadel	13	14	Harvard	23	31	@ Lehigh	29	12 @ Virginia 24
	vs. East Carolina (Oys. Bowl - Nor., VA)	17	31	@ East Carolina	21	33	@ Princeton	28	27 Delaware 24
<u>29</u>	Richmond	13	<u>35</u>	Richmond	<u>21</u>	28	Richmond	<u>17</u>	13 vs. Boston U (Oyster Bowl - Norfolk, VA) 10
205	Totals	203	192	Totals	278	2/6	Totals	287	17 @ Villanova 20
									55 @ Lehigh 39
									34 East Tennessee State 28
									24 James Madison 21
									22 Richmond 10 10 * Furman 24
									<u>10</u> * Furman <u>24</u> 286 Totals 261
									201
		- 1							

1990		1994		1998		2002	
NCAA PLAYOFFS		Record: 8-3		Record: 7-4		Record: 6-5	
Record: 10-3		Yankee Record: 6-2		A-10 Record: 4-4		A-10 Record: 5-4	
Coach: Jimmye Laycock		Coach: Jimmye Laycock	4.	Coach: Jimmye Laycock	4.5	Coach: Jimmye Laycock	
31 @ The Citadel	34	38 @ Rhode Island	17	21 @ Rhode Island	13	17 @ Indiana University	25
37 Villanova 24 Connecticut	14 7	31 Delaware 28 @ Furman	7 26	49 VMI 24 Northeastern	0 21	14 @ #11 Maine 62 VMI	27 31
35 @ Virginia	63	45 VMI	7	28 @ #4 Villanova	45	45 Delaware	42
22 @ Delaware	12	3 @ Virginia	37	45 @ Temple	38	16 @ Hofstra	3
59 vs. VMI (Oyster Bowl - Norfolk, VA)	47	17 Northeastern	12	52 #6 Delaware	45	34 @ New Hampshire	27
45 Bucknell	17	14 Massachusetts	23	24 @ James Madison	12	30 #15 Northeastern	13
38 Lehigh	17	7 @ James Madison	33	19 New Hampshire	31	20 @ #11 Villanova	41
38 Furman	28	53 @ Villanova	28	41 @ #2 Hampton	34	44 Rhode Island	6
31 @ James Madison	21	17 Maine	0	26 #13 Connecticut	34	31 @ James Madison (OT)	34
31 @ Richmond 38 * Massachusetts	10 0	21 @ Richmond 274 Totals	<u>20</u> 210	17 @ #8 Richmond 346 Totals	<u>42</u> 315	13 Richmond 326 Totals	<u>35</u> 284
38 * @ Central Florida	<u>52</u>	2/4 lotais	210	340 lotais	313	320 10(8)3	204
467 Totals	322	1995		1999		2003	
		Record: 7-4		Record: 6-5		Record: 5-5	
1991		Yankee Record: 5-3		A-10 Record: 5-3		A-10 Record: 4-4	
Record: 5-6		Coach: Jimmye Laycock		Coach: Jimmye Laycock		Coach: Jimmye Laycock	
Coach: Jimmye Laycock		16 @ Virginia	40	27 @ #11 Delaware (2 OT)	34	24 @ Western Michigan	56
48 @ Boston University	22	17 #7 James Madison	24	9 @ NC State	38	34 @ VMI	24
21 Delaware 26 @ Navy	28 21	32 @ Northeastern 39 @ New Hampshire	0 0	6 Furman 42 @ Northeastern	52 30	14 @ #4 Northeastern Maine (Cancelled)	48
28 James Madison	29	27 @ VMI	7	45 #19 Villanova	10	27 @ #4 Delaware	41
36 @ North Carolina	59	23 Rhode Island	14	20 #13 James Madison	30	14 #7 Massachusetts	24
40 @ VMI	26	48 #22 Pennsylvania	34	35 @VMI	14	17 James Madison	24
24 The Citadel	17	9 @ Massachusetts	20	37 Maine	13	37 @ Rhode Island	24
21 @ Villanova	35	18 Villanova	15	24 @ Rhode Island	6	23 Hofstra	9
37 @ Lehigh	41	20 @ #5 Delaware	23	16 Massachusetts	25	38 New Hampshire	28
13 Samford	35	27 #16 Richmond	7	34 @Richmond	<u>14</u>	59 @ Richmond	<u>21</u>
49 Richmond 343 Totals	<u>7</u> 320	276 Totals	184	295 Totals	266	287 Totals	299
Jay Totals	320	1996		2000		2004	
		1					
1992		Yankee Conference Champions	5	Record: 5-6		Atlantic 10 Champions	
1992 EPSON IVY BOWL		Yankee Conference Champions NCAA PLAYOFFS	S	Record: 5-6 A-10 Record: 4-4		Atlantic 10 Champions NCAA SEMIFINALS	
EPSON IVY BOWL Record: 9-2		NCAA PLAYOFFS Record: 10-3	5	A-10 Record: 4-4 Coach: Jimmye Laycock		NCAA SEMIFINALS Record: 11-3	
EPSON IVY BOWL Record: 9-2 Coach: Jimmye Laycock		NCAA PLAYOFFS Record: 10-3 Yankee Record: 7-1	5	A-10 Record: 4-4 Coach: Jimmye Laycock 16 @ #2 Massachusetts	36	NCAA SEMIFINALS Record: 11-3 A-10 Record: 7-1	
EPSON IVY BOWL Record: 9-2 Coach: Jimmye Laycock 21 VMI	16	NCAA PLAYOFFS Record: 10-3 Yankee Record: 7-1 Coach: Jimmye Laycock		A-10 Record: 4-4 Coach: Jimmye Laycock 16 @ #2 Massachusetts 55 VMI	15	NCAA SEMIFINALS Record: 11-3 A-10 Record: 7-1 Coach: Jimmye Laycock	40
EPSON IVY BOWL Record: 9-2 Coach: Jimmye Laycock 21 VMI 31 Boston University	21	NCAA PLAYOFFS Record: 10-3 Yankee Record: 7-1 Coach: Jimmye Laycock 33 @ Central Florida	39	A-10 Record: 4-4 Coach: Jimmye Laycock 16 @ #2 Massachusetts 55 VMI 10 @ #8 Furman	15 34	NCAA SEMIFINALS Record: 11-3 A-10 Record: 7-1 Coach: Jimmye Laycock 38 @ North Carolina	49
EPSON IVY BOWL Record: 9-2 Coach: Jimmye Laycock 21 VMI 31 Boston University 36 @ Harvard	21 16	NCAA PLAYOFFS Record: 10-3 Yankee Record: 7-1 Coach: Jimmye Laycock 33 @ Central Florida 23 @ #22 Rhode Island	39 16	A-10 Record: 4-4 Coach: Jimmye Laycock 16 @ #2 Massachusetts 55 VMI 10 @ #8 Furman 7 @ Central Florida	15 34 52	NCAA SEMIFINALS Record: 11-3 A-10 Record: 7-1 Coach: Jimmye Laycock 38 @ North Carolina 9 @ #10 New Hampshire	7
EPSON IVY BOWL Record: 9-2 Coach: Jimmye Laycock 21 VMI 31 Boston University 36 @ Harvard 51 Brown	21 16 6	NCAA PLAYOFFS Record: 10-3 Yankee Record: 7-1 Coach: Jimmye Laycock 33 @ Central Florida 23 @ #22 Rhode Island 40 VMI	39 16 21	A-10 Record: 4-4 Coach: Jimmye Laycock 16 @ #2 Massachusetts 55 VMI 10 @ #8 Furman 7 @ Central Florida 31 @ Maine	15 34 52 28	NCAA SEMIFINALS Record: 11-3 A-10 Record: 7-1 Coach: Jimmye Laycock 38 @ North Carolina 9 @ #10 New Hampshire 42 VMI	7 6
EPSON IVY BOWL Record: 9-2 Coach: Jimmye Laycock 21 VMI 31 Boston University 36 @ Harvard	21 16	NCAA PLAYOFFS Record: 10-3 Yankee Record: 7-1 Coach: Jimmye Laycock 33 @ Central Florida 23 @ #22 Rhode Island	39 16	A-10 Record: 4-4 Coach: Jimmye Laycock 16 @ #2 Massachusetts 55 VMI 10 @ #8 Furman 7 @ Central Florida	15 34 52	NCAA SEMIFINALS Record: 11-3 A-10 Record: 7-1 Coach: Jimmye Laycock 38 @ North Carolina 9 @ #10 New Hampshire	7
EPSON IVY BOWL Record: 9-2 Coach: Jimmye Laycock 21 VMI 31 Boston University 36 @ Harvard 51 Brown 21 @ Penn	21 16 6 19	NCAA PLAYOFFS Record: 10-3 Yankee Record: 7-1 Coach: Jimmye Laycock 33 @ Central Florida 23 @ #22 Rhode Island 40 VMI 47 @ Bucknell	39 16 21 0	A-10 Record: 4-4 Coach: Jimmye Laycock 16 @ #2 Massachusetts 55 VMI 10 @ #8 Furman 7 @ Central Florida 31 @ Maine 26 Rhode Island	15 34 52 28 16	NCAA SEMIFINALS Record: 11-3 A-10 Record: 7-1 Coach: Jimmye Laycock 38 @ North Carolina 9 @ #10 New Hampshire 42 VMI 38 #16 Northeastern (OT)	7 6 35
EPSON IVY BOWL Record: 9-2 Coach: Jimmye Laycock 21 VMI 31 Boston University 36 @ Harvard 51 Brown 21 @ Penn 43 Towson State 7 @ Virginia 14 @ James Madison	21 16 6 19 15 33 21	NCAA PLAYOFFS Record: 10-3 Yankee Record: 7-1 Coach: Jimmye Laycock 33 @ Central Florida 23 @ #22 Rhode Island 40 VMI 47 @ Bucknell 31 #20 New Hampshire 21 @ #17 James Madison 30 @ #9 Villanova	39 16 21 0 7 26 21	A-10 Record: 4-4 Coach: Jimmye Laycock 16 @#2 Massachusetts 55 VMI 10 @#8 Furman 7 @ Central Florida 31 @ Maine 26 Rhode Island 17 #4 Delaware 14 @#16 James Madison 26 Northeastern	15 34 52 28 16 28 28 15	NCAA SEMIFINALS Record: 11-3 A-10 Record: 7-1 Coach: Jimmye Laycock 38 @ North Carolina 9 @ #10 New Hampshire 42 VMI 38 #16 Northeastern (OT) 37 @ Liberty 31 Rhode Island 28 @ #3 Delaware	7 6 35 17 24 31
EPSON IVY BOWL Record: 9-2 Coach: Jimmye Laycock 21 VMI 31 Boston University 36 @ Harvard 51 Brown 21 @ Penn 43 Towson State 7 @ Virginia 14 @ James Madison 44 @ Colgate	21 16 6 19 15 33 21 26	NCAA PLAYOFFS Record: 10-3 Yankee Record: 7-1 Coach: Jimmye Laycock 33 @ Central Florida 23 @ #22 Rhode Island 40 VMI 47 @ Bucknell 31 #20 New Hampshire 21 @ #17 James Madison 30 @ #9 Villanova 21 Northeastern	39 16 21 0 7 26 21 14	A-10 Record: 4-4 Coach: Jimmye Laycock 16 @ #2 Massachusetts 55 VMI 10 @ #8 Furman 7 @ Central Florida 31 @ Maine 26 Rhode Island 17 #4 Delaware 14 @ #16 James Madison 26 Northeastern 48 @ Villanova (OT)	15 34 52 28 16 28 28 15 41	NCAA SEMIFINALS Record: 11-3 A-10 Record: 7-1 Coach: Jimmye Laycock 38 @ North Carolina 9 @ #10 New Hampshire 42 VMI 38 #16 Northeastern (OT) 37 @ Liberty 31 Rhode Island 28 @ #3 Delaware 41 @ Towson	7 6 35 17 24 31 16
EPSON IVY BOWL Record: 9-2 Coach: Jimmye Laycock 21 VMI 31 Boston University 36 @ Harvard 51 Brown 21 @ Penn 43 Towson State 7 @ Virginia 14 @ James Madison 44 @ Colgate 26 Lehigh	21 16 6 19 15 33 21 26	NCAA PLAYOFFS Record: 10-3 Yankee Record: 7-1 Coach: Jimmye Laycock 33 @ Central Florida 23 @ #22 Rhode Island 40 VMI 47 @ Bucknell 31 #20 New Hampshire 21 @ #17 James Madison 30 @ #9 Villanova 21 Northeastern 10 #6 Delaware (OT)	39 16 21 0 7 26 21 14 7	A-10 Record: 4-4 Coach: Jimmye Laycock 16 @ #2 Massachusetts 55 VMI 10 @ #8 Furman 7 @ Central Florida 31 @ Maine 26 Rhode Island 17 #4 Delaware 14 @ #16 James Madison 26 Northeastern 48 @ Villanova (OT) 18 #10 Richmond	15 34 52 28 16 28 28 15 41	NCAA SEMIFINALS Record: 11-3 A-10 Record: 7-1 Coach: Jimmye Laycock 38 @ North Carolina 9 @ #10 New Hampshire 42 VMI 38 #16 Northeastern (OT) 37 @ Liberty 31 Rhode Island 28 @ #3 Delaware 41 @ Towson 37 #19 Villanova	7 6 35 17 24 31 16 29
EPSON IVY BOWL Record: 9-2 Coach: Jimmye Laycock 21 VMI 31 Boston University 36 @ Harvard 51 Brown 21 @ Penn 43 Towson State 7 @ Virginia 14 @ James Madison 44 @ Colgate 26 Lehigh 34 @ Richmond	21 16 6 19 15 33 21 26 13	NCAA PLAYOFFS Record: 10-3 Yankee Record: 7-1 Coach: Jimmye Laycock 33 @ Central Florida 23 @ #22 Rhode Island 40 VMI 47 @ Bucknell 31 #20 New Hampshire 21 @ #17 James Madison 30 @ #9 Villanova 21 Northeastern 10 #6 Delaware (OT) 30 Massachusetts	39 16 21 0 7 26 21 14 7 6	A-10 Record: 4-4 Coach: Jimmye Laycock 16 @ #2 Massachusetts 55 VMI 10 @ #8 Furman 7 @ Central Florida 31 @ Maine 26 Rhode Island 17 #4 Delaware 14 @ #16 James Madison 26 Northeastern 48 @ Villanova (OT)	15 34 52 28 16 28 28 15 41	NCAA SEMIFINALS Record: 11-3 A-10 Record: 7-1 Coach: Jimmye Laycock 38 @ North Carolina 9 @ #10 New Hampshire 42 VMI 38 #16 Northeastern (OT) 37 @ Liberty 31 Rhode Island 28 @ #3 Delaware 41 @ Towson 37 #19 Villanova 27 @ #4 James Madison	7 6 35 17 24 31 16 29 24
EPSON IVY BOWL Record: 9-2 Coach: Jimmye Laycock 21 VMI 31 Boston University 36 @ Harvard 51 Brown 21 @ Penn 43 Towson State 7 @ Virginia 14 @ James Madison 44 @ Colgate 26 Lehigh 34 @ Richmond 35 * Nihon University	21 16 6 19 15 33 21 26 13 19	NCAA PLAYOFFS Record: 10-3 Yankee Record: 7-1 Coach: Jimmye Laycock 33 @ Central Florida 23 @ #22 Rhode Island 40 VMI 47 @ Bucknell 31 #20 New Hampshire 21 @ #17 James Madison 30 @ #9 Villanova 21 Northeastern 10 #6 Delaware (OT) 30 Massachusetts 28 @ Richmond	39 16 21 0 7 26 21 14 7 6	A-10 Record: 4-4 Coach: Jimmye Laycock 16 @ #2 Massachusetts 55 VMI 10 @ #8 Furman 7 @ Central Florida 31 @ Maine 26 Rhode Island 17 #4 Delaware 14 @ #16 James Madison 26 Northeastern 48 @ Villanova (OT) 18 #10 Richmond 268 Totals	15 34 52 28 16 28 28 15 41	NCAA SEMIFINALS Record: 11-3 A-10 Record: 7-1 Coach: Jimmye Laycock 38 @ North Carolina 9 @ #10 New Hampshire 42 VMI 38 #16 Northeastern (OT) 37 @ Liberty 31 Rhode Island 28 @ #3 Delaware 41 @ Towson 37 #19 Villanova 27 @ #4 James Madison 38 Richmond	7 6 35 17 24 31 16 29 24
EPSON IVY BOWL Record: 9-2 Coach: Jimmye Laycock 21 VMI 31 Boston University 36 @ Harvard 51 Brown 21 @ Penn 43 Towson State 7 @ Virginia 14 @ James Madison 44 @ Colgate 26 Lehigh 34 @ Richmond	21 16 6 19 15 33 21 26 13	NCAA PLAYOFFS Record: 10-3 Yankee Record: 7-1 Coach: Jimmye Laycock 33 @ Central Florida 23 @ #22 Rhode Island 40 VMI 47 @ Bucknell 31 #20 New Hampshire 21 @ #17 James Madison 30 @ #9 Villanova 21 Northeastern 10 #6 Delaware (OT) 30 Massachusetts	39 16 21 0 7 26 21 14 7 6	A-10 Record: 4-4 Coach: Jimmye Laycock 16 @ #2 Massachusetts 55 VMI 10 @ #8 Furman 7 @ Central Florida 31 @ Maine 26 Rhode Island 17 #4 Delaware 14 @ #16 James Madison 26 Northeastern 48 @ Villanova (OT) 18 #10 Richmond	15 34 52 28 16 28 28 15 41	NCAA SEMIFINALS Record: 11-3 A-10 Record: 7-1 Coach: Jimmye Laycock 38 @ North Carolina 9 @ #10 New Hampshire 42 VMI 38 #16 Northeastern (OT) 37 @ Liberty 31 Rhode Island 28 @ #3 Delaware 41 @ Towson 37 #19 Villanova 27 @ #4 James Madison	7 6 35 17 24 31 16 29 24
EPSON IVY BOWL Record: 9-2 Coach: Jimmye Laycock 21 VMI 31 Boston University 36 @ Harvard 51 Brown 21 @ Penn 43 Towson State 7 @ Virginia 14 @ James Madison 44 @ Colgate 26 Lehigh 34 @ Richmond 35 * Nihon University 328 Totals	21 16 6 19 15 33 21 26 13 19	NCAA PLAYOFFS Record: 10-3 Yankee Record: 7-1 Coach: Jimmye Laycock 33 @ Central Florida 23 @ #22 Rhode Island 40 VMI 47 @ Bucknell 31 #20 New Hampshire 21 @ #17 James Madison 30 @ #9 Villanova 21 Northeastern 10 #6 Delaware (OT) 30 Massachusetts 28 @ Richmond 45 *#8 Jackson State	39 16 21 0 7 26 21 14 7 6	A-10 Record: 4-4 Coach: Jimmye Laycock 16 @#2 Massachusetts 55 VMI 10 @#8 Furman 7 @ Central Florida 31 @ Maine 26 Rhode Island 17 #4 Delaware 14 @#16 James Madison 26 Northeastern 48 @ Villanova (OT) 18 #10 Richmond 268 Totals	15 34 52 28 16 28 28 15 41	NCAA SEMIFINALS Record: 11-3 A-10 Record: 7-1 Coach: Jimmye Laycock 38 @ North Carolina 9 @ #10 New Hampshire 42 VMI 38 #16 Northeastern (OT) 37 @ Liberty 31 Rhode Island 28 @ #3 Delaware 41 @ Towson 37 #19 Villanova 27 @ #4 James Madison 38 Richmond 42 *#11 Hampton	7 6 35 17 24 31 16 29 24 14
EPSON IVY BOWL Record: 9-2 Coach: Jimmye Laycock 21 VMI 31 Boston University 36 @ Harvard 51 Brown 21 @ Penn 43 Towson State 7 @ Virginia 14 @ James Madison 44 @ Colgate 26 Lehigh 34 @ Richmond 35 * Nihon University 328 Totals	21 16 6 19 15 33 21 26 13 19	NCAA PLAYOFFS Record: 10-3 Yankee Record: 7-1 Coach: Jimmye Laycock 33 @ Central Florida 23 @ #22 Rhode Island 40 VMI 47 @ Bucknell 31 #20 New Hampshire 21 @ #17 James Madison 30 @ #9 Villanova 21 Northeastern 10 #6 Delaware (OT) 30 Massachusetts 28 @ Richmond 45 *#8 Jackson State 35 *@ #3 Northern Iowa 394 Totals	39 16 21 0 7 26 21 14 7 6 13 6 38	A-10 Record: 4-4 Coach: Jimmye Laycock 16 @ #2 Massachusetts 55 VMI 10 @ #8 Furman 7 @ Central Florida 31 @ Maine 26 Rhode Island 17 #4 Delaware 14 @ #16 James Madison 26 Northeastern 48 @ Villanova (OT) 18 #10 Richmond 268 Totals 2001 Atlantic 10 Champions NCAA PLAYOFFS Record: 8-4	15 34 52 28 16 28 28 15 41	NCAA SEMIFINALS Record: 11-3 A-10 Record: 7-1 Coach: Jimmye Laycock 38 @ North Carolina 9 @ #10 New Hampshire 42 VMI 38 #16 Northeastern (OT) 37 @ Liberty 31 Rhode Island 28 @ #3 Delaware 41 @ Towson 37 #19 Villanova 27 @ #4 James Madison 38 Richmond 42 *#11 Hampton 44 *#10 Delaware (2 OT)	7 6 35 17 24 31 16 29 24 14 35 38
EPSON IVY BOWL Record: 9-2 Coach: Jimmye Laycock 21 VMI 31 Boston University 36 @ Harvard 51 Brown 21 @ Penn 43 Towson State 7 @ Virginia 14 @ James Madison 44 @ Colgate 26 Lehigh 34 @ Richmond 35 * Nihon University 328 Totals 1993 NCAA PLAYOFFS Record: 9-3	21 16 6 19 15 33 21 26 13 19	NCAA PLAYOFFS Record: 10-3 Yankee Record: 7-1 Coach: Jimmye Laycock 33 @ Central Florida 23 @#22 Rhode Island 40 VMI 47 @ Bucknell 31 #20 New Hampshire 21 @#17 James Madison 30 @#9 Villanova 21 Northeastern 10 #6 Delaware (OT) 30 Massachusetts 28 @ Richmond 45 *#8 Jackson State 35 *@#3 Northern Iowa 394 Totals	39 16 21 0 7 26 21 14 7 6 13 6 38	A-10 Record: 4-4 Coach: Jimmye Laycock 16 @ #2 Massachusetts 55 VMI 10 @ #8 Furman 7 @ Central Florida 31 @ Maine 26 Rhode Island 17 #4 Delaware 14 @ #16 James Madison 26 Northeastern 48 @ Villanova (OT) 18 #10 Richmond 268 Totals 2001 Atlantic 10 Champions NCAA PLAYOFFS Record: 8-4 A-10 Record: 7-2	15 34 52 28 16 28 28 15 41	NCAA SEMIFINALS Record: 11-3 A-10 Record: 7-1 Coach: Jimmye Laycock 38 @ North Carolina 9 @#10 New Hampshire 42 VMI 38 #16 Northeastern (OT) 37 @ Liberty 31 Rhode Island 28 @#3 Delaware 41 @ Towson 37 #19 Villanova 27 @#4 James Madison 38 Richmond 42 *#11 Hampton 44 *#10 Delaware (2 OT) 34 *#8 James Madison Totals	7 6 35 17 24 31 16 29 24 14 35 38 48
EPSON IVY BOWL Record: 9-2 Coach: Jimmye Laycock 21 VMI 31 Boston University 36 @ Harvard 51 Brown 21 @ Penn 43 Towson State 7 @ Virginia 14 @ James Madison 44 @ Colgate 26 Lehigh 34 @ Richmond 35 * Nihon University 328 Totals 1993 NCAA PLAYOFFS Record: 9-3 Yankee Record: 7-1	21 16 6 19 15 33 21 26 13 19	NCAA PLAYOFFS Record: 10-3 Yankee Record: 7-1 Coach: Jimmye Laycock 33 @ Central Florida 23 @ #22 Rhode Island 40 VMI 47 @ Bucknell 31 #20 New Hampshire 21 @ #17 James Madison 30 @ #9 Villanova 21 Northeastern 10 #6 Delaware (OT) 30 Massachusetts 28 @ Richmond 45 *#8 Jackson State 35 *@ #3 Northern Iowa 394 Totals	39 16 21 0 7 26 21 14 7 6 13 6 38	A-10 Record: 4-4 Coach: Jimmye Laycock 16 @ #2 Massachusetts 55 VMI 10 @ #8 Furman 7 @ Central Florida 31 @ Maine 26 Rhode Island 17 #4 Delaware 14 @ #16 James Madison 26 Northeastern 48 @ Villanova (OT) 18 #10 Richmond 268 Totals 2001 Atlantic 10 Champions NCAA PLAYOFFS Record: 8-4 A-10 Record: 7-2 Coach: Jimmye Laycock	15 34 52 28 16 28 28 15 41 21 314	NCAA SEMIFINALS Record: 11-3 A-10 Record: 7-1 Coach: Jimmye Laycock 38 @ North Carolina 9 @#10 New Hampshire 42 VMI 38 #16 Northeastern (OT) 37 @ Liberty 31 Rhode Island 28 @#3 Delaware 41 @Towson 37 #19 Villanova 27 @#4 James Madison 38 Richmond 42 *#11 Hampton 44 *#10 Delaware (2 OT) 34 *#8 James Madison 486 Totals	7 6 35 17 24 31 16 29 24 14 35 38 48
EPSON IVY BOWL Record: 9-2 Coach: Jimmye Laycock 21 VMI 31 Boston University 36 @ Harvard 51 Brown 21 @ Penn 43 Towson State 7 @ Virginia 14 @ James Madison 44 @ Colgate 26 Lehigh 34 @ Richmond 35 * Nihon University 328 Totals 1993 NCAA PLAYOFFS Record: 9-3 Yankee Record: 7-1 Coach: Jimmye Laycock	21 16 6 19 15 33 21 26 13 19 19 205	NCAA PLAYOFFS Record: 10-3 Yankee Record: 7-1 Coach: Jimmye Laycock 33 @ Central Florida 23 @ #22 Rhode Island 40 VMI 47 @ Bucknell 31 #20 New Hampshire 21 @ #17 James Madison 30 @ #9 Villanova 21 Northeastern 10 #6 Delaware (OT) 30 Massachusetts 28 @ Richmond 45 *#8 Jackson State 35 *@ #3 Northern Iowa 394 Totals 1997 Record: 7-4 A-10 Record: 4-4	39 16 21 0 7 26 21 14 7 6 13 6 38	A-10 Record: 4-4 Coach: Jimmye Laycock 16 @ #2 Massachusetts 55 VMI 10 @ #8 Furman 7 @ Central Florida 31 @ Maine 26 Rhode Island 17 #4 Delaware 14 @ #16 James Madison 26 Northeastern 48 @ Villanova (OT) 18 #10 Richmond 268 Totals 2001 Atlantic 10 Champions NCAA PLAYOFFS Record: 8-4 A-10 Record: 7-2 Coach: Jimmye Laycock 31 @ #21 Massachusetts	15 34 52 28 16 28 28 15 41 21 314	NCAA SEMIFINALS Record: 11-3 A-10 Record: 7-1 Coach: Jimmye Laycock 38 @ North Carolina 9 @#10 New Hampshire 42 VMI 38 #16 Northeastern (OT) 37 @ Liberty 31 Rhode Island 28 @#3 Delaware 41 @Towson 37 #19 Villanova 27 @#4 James Madison 38 Richmond 42 *#11 Hampton 44 *#10 Delaware (2 OT) 34 *#8 James Madison 486 Totals 2005 Record: 5-6	7 6 35 17 24 31 16 29 24 14 35 38 48
EPSON IVY BOWL Record: 9-2 Coach: Jimmye Laycock 21 VMI 31 Boston University 36 @ Harvard 51 Brown 21 @ Penn 43 Towson State 7 @ Virginia 14 @ James Madison 44 @ Colgate 26 Lehigh 34 @ Richmond 35 * Nihon University 328 Totals 1993 NCAA PLAYOFFS Record: 9-3 Yankee Record: 7-1 Coach: Jimmye Laycock 27 New Hampshire	21 16 6 19 15 33 21 26 13 19 19 205	NCAA PLAYOFFS Record: 10-3 Yankee Record: 7-1 Coach: Jimmye Laycock 33 @ Eentral Florida 23 @ #22 Rhode Island 40 VMI 47 @ Bucknell 31 #20 New Hampshire 21 @ #17 James Madison 30 @ #9 Villanova 21 Northeastern 10 #6 Delaware (OT) 30 Massachusetts 28 @ Richmond 45 *#8 Jackson State 35 *@ #3 Northern Iowa 394 Totals 1997 Record: 7-4 A-10 Record: 4-4 Coach: Jimmye Laycock	39 16 21 0 7 26 21 14 7 6 13 6 38 214	A-10 Record: 4-4 Coach: Jimmye Laycock 16 @#2 Massachusetts 55 VMI 10 @#8 Furman 7 @ Central Florida 31 @ Maine 26 Rhode Island 17 #4 Delaware 14 @#16 James Madison 26 Northeastern 48 @ Villanova (OT) 18 #10 Richmond 268 Totals 2001 Atlantic 10 Champions NCAA PLAYOFFS Record: 8-4 A-10 Record: 7-2 Coach: Jimmye Laycock 31 @#21 Massachusetts 34 @ VMI	15 34 52 28 16 28 28 15 41 21 314	NCAA SEMIFINALS Record: 11-3 A-10 Record: 7-1 Coach: Jimmye Laycock 38 @ North Carolina 9 @ #10 New Hampshire 42 VMI 38 #16 Northeastern (OT) 37 @ Liberty 31 Rhode Island 28 @ #3 Delaware 41 @ Towson 37 #19 Villanova 27 @ #4 James Madison 38 Richmond 42 *#11 Hampton 44 *#10 Delaware (2 OT) 34 *#8 James Madison 486 Totals 2005 Record: 5-6 A-10 Record: 3-5	7 6 35 17 24 31 16 29 24 14 35 38 48
EPSON IVY BOWL Record: 9-2 Coach: Jimmye Laycock 21 VMI 31 Boston University 36 @ Harvard 51 Brown 21 @ Penn 43 Towson State 7 @ Virginia 14 @ James Madison 44 @ Colgate 26 Lehigh 34 @ Richmond 35 * Nihon University 328 Totals 1993 NCAA PLAYOFFS Record: 9-3 Yankee Record: 7-1 Coach: Jimmye Laycock	21 16 6 19 15 33 21 26 13 19 19 205	NCAA PLAYOFFS Record: 10-3 Yankee Record: 7-1 Coach: Jimmye Laycock 33 @ Central Florida 23 @ #22 Rhode Island 40 VMI 47 @ Bucknell 31 #20 New Hampshire 21 @ #17 James Madison 30 @ #9 Villanova 21 Northeastern 10 #6 Delaware (OT) 30 Massachusetts 28 @ Richmond 45 *#8 Jackson State 35 *@ #3 Northern Iowa 394 Totals 1997 Record: 7-4 A-10 Record: 4-4	39 16 21 0 7 26 21 14 7 6 13 6 38 214	A-10 Record: 4-4 Coach: Jimmye Laycock 16 @#2 Massachusetts 55 VMI 10 @#8 Furman 7 @ Central Florida 31 @ Maine 26 Rhode Island 17 #4 Delaware 14 @#16 James Madison 26 Northeastern 48 @VIllanova (OT) 18 #10 Richmond 268 Totals 2001 Atlantic 10 Champions NCAA PLAYOFFS Record: 8-4 A-10 Record: 7-2 Coach: Jimmye Laycock 31 @#21 Massachusetts 34 @VMI 23 @ East Carolina	15 34 52 28 16 28 28 15 41 21 314	NCAA SEMIFINALS Record: 11-3 A-10 Record: 7-1 Coach: Jimmye Laycock 38 @ North Carolina 9 @#10 New Hampshire 42 VMI 38 #16 Northeastern (OT) 37 @ Liberty 31 Rhode Island 28 @#3 Delaware 41 @Towson 37 #19 Villanova 27 @#4 James Madison 38 Richmond 42 *#11 Hampton 44 *#10 Delaware (2 OT) 34 *#8 James Madison 486 Totals 2005 Record: 5-6	7 6 35 17 24 31 16 29 24 14 35 38 48 373
EPSON IVY BOWL Record: 9-2 Coach: Jimmye Laycock 21 VMI 31 Boston University 36 @ Harvard 51 Brown 21 @ Penn 43 Towson State 7 @ Virginia 14 @ James Madison 44 @ Colgate 26 Lehigh 34 @ Richmond 35 * Nihon University 328 Totals 1993 NCAA PLAYOFFS Record: 9-3 Yankee Record: 7-1 Coach: Jimmye Laycock 27 New Hampshire 35 @ Delaware	21 16 6 19 15 33 21 26 13 19 19 205	NCAA PLAYOFFS Record: 10-3 Yankee Record: 7-1 Coach: Jimmye Laycock 33 @ Eentral Florida 23 @ #22 Rhode Island 40 VMI 47 @ Bucknell 31 #20 New Hampshire 21 @ #17 James Madison 30 @ #9 Villanova 21 Northeastern 10 #6 Delaware (OT) 30 Massachusetts 28 @ Richmond 45 *#8 Jackson State 35 *@ #3 Northern Iowa 394 Totals 1997 Record: 7-4 A-10 Record: 4-4 Coach: Jimmye Laycock 31 Hampton	39 16 21 0 7 26 21 14 7 6 13 6 38 214	A-10 Record: 4-4 Coach: Jimmye Laycock 16 @#2 Massachusetts 55 VMI 10 @#8 Furman 7 @ Central Florida 31 @ Maine 26 Rhode Island 17 #4 Delaware 14 @#16 James Madison 26 Northeastern 48 @Villanova (OT) 18 #10 Richmond 268 Totals 2001 Atlantic 10 Champions NCAA PLAYOFFS Record: 8-4 A-10 Record: 7-2 Coach: Jimmye Laycock 31 @#21 Massachusetts 34 @VMI 23 @ East Carolina	15 34 52 28 16 28 28 15 41 21 314	NCAA SEMIFINALS Record: 11-3 A-10 Record: 7-1 Coach: Jimmye Laycock 38 @ North Carolina 9 @ #10 New Hampshire 42 VMI 38 #16 Northeastern (OT) 37 @ Liberty 31 Rhode Island 28 @ #3 Delaware 41 @ Towson 37 #19 Villanova 27 @ #4 James Madison 38 Richmond 42 *#11 Hampton 44 *#10 Delaware (2 OT) 34 *#8 James Madison 486 Totals 2005 Record: 5-6 A-10 Record: 3-5 Coach: Jimmye Laycock	7 6 35 17 24 31 16 29 24 14 35 38 48
EPSON IVY BOWL Record: 9-2 Coach: Jimmye Laycock 21 VMI 31 Boston University 36 @ Harvard 51 Brown 21 @ Penn 43 Towson State 7 @ Virginia 14 @ James Madison 44 @ Colgate 26 Lehigh 34 @ Richmond 35 * Nihon University 328 Totals 1993 NCAA PLAYOFFS Record: 9-3 Yankee Record: 7-1 Coach: Jimmye Laycock 27 New Hampshire 35 @ Delaware 0 @ Tulane 45 Harvard 49 vs. VMI (Norfolk, VA - Oyster Bowl)	21 16 6 19 15 33 21 26 13 19 19 205	NCAA PLAYOFFS Record: 10-3 Yankee Record: 7-1 Coach: Jimmye Laycock 33 @ Central Florida 23 @ #22 Rhode Island 40 VMI 47 @ Bucknell 31 #20 New Hampshire 21 @ #17 James Madison 30 @ #9 Villanova 21 Northeastern 10 #6 Delaware (OT) 30 Massachusetts 28 @ Richmond 45 *#8 Jackson State 35 *@ #3 Northern Iowa 394 Totals 1997 Record: 7-4 A-10 Record: 4-4 Coach: Jimmye Laycock 31 Hampton 29 @ #23 Georgia Southern 41 @ VMI 22 @ New Hampshire	39 16 21 0 7 26 21 14 7 6 13 6 38 214	A-10 Record: 4-4 Coach: Jimmye Laycock 16 @#2 Massachusetts 55 VMI 10 @#8 Furman 7 @ Central Florida 31 @ Maine 26 Rhode Island 17 #4 Delaware 14 @#16 James Madison 26 Northeastern 48 @Villanova (OT) 18 #10 Richmond 268 Totals 2001 Atlantic 10 Champions NCAA PLAYOFFS Record: 8-4 A-10 Record: 7-2 Coach: Jimmye Laycock 31 @#21 Massachusetts 34 @VMI 23 @ East Carolina 38 #20 New Hampshire 28 #12 Hofstra 31 @#4 Rhode Island	15 34 52 28 16 28 28 15 41 21 314	NCAA SEMIFINALS Record: 11-3 A-10 Record: 7-1 Coach: Jimmye Laycock 38 @ North Carolina 9 @#10 New Hampshire 42 VMI 38 #16 Northeastern (OT) 37 @ Liberty 31 Rhode Island 28 @#3 Delaware 41 @ Towson 37 #19 Villanova 27 @#4 James Madison 38 Richmond 42 *#11 Hampton 44 *#10 Delaware (2 OT) 34 *#8 James Madison 486 Totals 2005 Record: 5-6 A-10 Record: 3-5 Coach: Jimmye Laycock 24 @ Marshall 41 @ VMI 29 @ Rhode Island	7 6 35 17 24 31 16 29 24 14 35 38 48 373
EPSON IVY BOWL Record: 9-2 Coach: Jimmye Laycock 21 VMI 31 Boston University 36 @ Harvard 51 Brown 21 @ Penn 43 Towson State 7 @ Virginia 14 @ James Madison 44 @ Colgate 26 Lehigh 34 @ Richmond 35 * Nihon University 328 Totals 1993 NCAA PLAYOFFS Record: 9-3 Yankee Record: 7-1 Coach: Jimmye Laycock 27 New Hampshire 35 @ Delaware 0 @ Tulane 45 Harvard 49 vs. VMI (Norfolk, VA - Oyster Bowl) 53 @ Northeastern	21 16 6 19 15 33 21 26 13 19 19 205	NCAA PLAYOFFS Record: 10-3 Yankee Record: 7-1 Coach: Jimmye Laycock 33 @ Central Florida 23 @#22 Rhode Island 40 VMI 47 @ Bucknell 31 #20 New Hampshire 21 @#17 James Madison 30 @#9 Villanova 21 Northeastern 10 #6 Delaware (OT) 30 Massachusetts 28 @ Richmond 45 *#8 Jackson State 35 *@#3 Northern Iowa 394 Totals 1997 Record: 7-4 A-10 Record: 4-4 Coach: Jimmye Laycock 31 Hampton 29 @#23 Georgia Southern 41 @VMI 22 @ New Hampshire 20 Boston U.	39 16 21 0 7 26 21 14 7 6 38 214	A-10 Record: 4-4 Coach: Jimmye Laycock 16 @#2 Massachusetts 55 VMI 10 @#8 Furman 7 @ Central Florida 31 @ Maine 26 Rhode Island 17 #4 Delaware 14 @#16 James Madison 26 Northeastern 48 @Villanova (OT) 18 #10 Richmond 268 Totals 2001 Atlantic 10 Champions NCAA PLAYOFFS Record: 8-4 A-10 Record: 7-2 Coach: Jimmye Laycock 31 @#21 Massachusetts 34 @VMI 23 @ East Carolina 38 #20 New Hampshire 28 #12 Hofstra 31 @#4 Rhode Island 21 @ Delaware	15 34 52 28 16 28 28 15 41 21 314 10 0 38 28 34 34 17	NCAA SEMIFINALS Record: 11-3 A-10 Record: 7-1 Coach: Jimmye Laycock 38 @ North Carolina 9 @#10 New Hampshire 42 VMI 38 #16 Northeastern (OT) 37 @ Liberty 31 Rhode Island 28 @#3 Delaware 41 @Towson 37 #19 Villanova 27 @#4 James Madison 38 Richmond 42 *#11 Hampton 44 *#10 Delaware (2 OT) 34 *#8 James Madison 486 Totals 2005 Record: 5-6 A-10 Record: 3-5 Coach: Jimmye Laycock 24 @ Marshall 41 @ VMI 29 @ Rhode Island 56 Liberty	7 6 35 17 24 31 16 29 24 14 35 38 48 373
EPSON IVY BOWL Record: 9-2 Coach: Jimmye Laycock 21 VMI 31 Boston University 36 @ Harvard 51 Brown 21 @ Penn 43 Towson State 7 @ Virginia 14 @ James Madison 44 @ Colgate 26 Lehigh 34 @ Richmond 35 * Nihon University 328 Totals 1993 NCAA PLAYOFFS Record: 9-3 Yankee Record: 7-1 Coach: Jimmye Laycock 27 New Hampshire 35 @ Delaware 0 @ Tulane 45 Harvard 49 vs. VMI (Norfolk, VA - Oyster Bowl) 53 @ Northeastern 51 Villanova	21 16 6 19 15 33 21 26 13 19 19 205	NCAA PLAYOFFS Record: 10-3 Yankee Record: 7-1 Coach: Jimmye Laycock 33 @ Central Florida 23 @#22 Rhode Island 40 VMI 47 @ Bucknell 31 #20 New Hampshire 21 @#17 James Madison 30 @#9 Villanova 21 Northeastern 10 #6 Delaware (OT) 30 Massachusetts 28 @ Richmond 45 *#8 Jackson State 35 *@#3 Northern Iowa 394 Totals 1997 Record: 7-4 A-10 Record: 4-4 Coach: Jimmye Laycock 31 Hampton 29 @#23 Georgia Southern 41 @VMI 22 @ New Hampshire 20 Boston U. 12 @ Northeastern	39 16 21 0 7 26 21 14 7 6 13 6 38 214	A-10 Record: 4-4 Coach: Jimmye Laycock 16 @#2 Massachusetts 55 VMI 10 @#8 Furman 7 @ Central Florida 31 @ Maine 26 Rhode Island 17 #4 Delaware 14 @#16 James Madison 26 Northeastern 48 @ Villanova (OT) 18 #10 Richmond 268 Totals 2001 Atlantic 10 Champions NCAA PLAYOFFS Record: 8-4 A-10 Record: 7-2 Coach: Jimmye Laycock 31 @#21 Massachusetts 34 @ VMI 23 @ East Carolina 38 #20 New Hampshire 28 #12 Hofstra 31 @#4 Rhode Island 21 @ Delaware 42 #18 Maine	15 34 52 28 16 28 28 15 41 21 314 10 0 38 28 34 34 17 20	NCAA SEMIFINALS Record: 11-3 A-10 Record: 7-1 Coach: Jimmye Laycock 38 @ North Carolina 9 @#10 New Hampshire 42 VMI 38 #16 Northeastern (OT) 37 @ Liberty 31 Rhode Island 28 @#3 Delaware 41 @Towson 37 #19 Villanova 27 @#4 James Madison 38 Richmond 42 *#11 Hampton 44 *#10 Delaware (2 OT) 34 *#8 James Madison 486 Totals 2005 Record: 5-6 A-10 Record: 3-5 Coach: Jimmye Laycock 24 @ Marshall 41 @ VMI 29 @ Rhode Island 56 Liberty 42 #1 New Hampshire	7 6 35 17 24 31 16 29 24 14 35 38 48 373
EPSON IVY BOWL Record: 9-2 Coach: Jimmye Laycock 21 VMI 31 Boston University 36 @ Harvard 51 Brown 21 @ Penn 43 Towson State 7 @ Virginia 14 @ James Madison 44 @ Colgate 26 Lehigh 34 @ Richmond 35 * Nihon University 328 Totals 1993 NCAA PLAYOFFS Record: 9-3 Yankee Record: 7-1 Coach: Jimmye Laycock 27 New Hampshire 35 @ Delaware 0 @ Tulane 45 Harvard 49 vs. VMI (Norfolk, VA - Oyster Bowl) 53 @ Northeastern 51 Villanova 31 James Madison	21 16 6 19 15 33 21 26 13 19 19 205	NCAA PLAYOFFS Record: 10-3 Yankee Record: 7-1 Coach: Jimmye Laycock 33 @ Eentral Florida 23 @ #22 Rhode Island 40 VMI 47 @ Bucknell 31 #20 New Hampshire 21 @ #17 James Madison 30 @ #9 Villanova 21 Northeastern 10 #6 Delaware (OT) 30 Massachusetts 28 @ Richmond 45 *#8 Jackson State 35 *@ #3 Northern Iowa 394 Totals 1997 Record: 7-4 A-10 Record: 4-4 Coach: Jimmye Laycock 31 Hampton 29 @ #23 Georgia Southern 41 @ VMI 22 @ New Hampshire 20 Boston U. 12 @ Northeastern 38 James Madison	39 16 21 0 7 26 21 14 7 6 13 6 38 214	A-10 Record: 4-4 Coach: Jimmye Laycock 16 @#2 Massachusetts 55 VMI 10 @#8 Furman 7 @ Central Florida 31 @ Maine 26 Rhode Island 17 #4 Delaware 14 @#16 James Madison 26 Northeastern 48 @Villanova (OT) 18 #10 Richmond 268 Totals 2001 Atlantic 10 Champions NCAA PLAYOFFS Record: 8-4 A-10 Record: 7-2 Coach: Jimmye Laycock 31 @#21 Massachusetts 34 @VMI 23 @ East Carolina 38 #20 New Hampshire 28 #12 Hofstra 31 @#4 Rhode Island 21 @ Delaware 42 #18 Maine 17 James Madison	15 34 52 28 16 28 28 15 41 21 314 10 0 38 28 34 34 17 20 10	NCAA SEMIFINALS Record: 11-3 A-10 Record: 7-1 Coach: Jimmye Laycock 38 @ North Carolina 9 @ #10 New Hampshire 42 VMI 38 #16 Northeastern (OT) 37 @ Liberty 31 Rhode Island 28 @ #3 Delaware 41 @ Towson 37 #19 Villanova 27 @ #4 James Madison 38 Richmond 42 *#11 Hampton 44 *#10 Delaware (2 OT) 34 *#8 James Madison 486 Totals 2005 Record: 5-6 A-10 Record: 3-5 Coach: Jimmye Laycock 24 @ Marshall 41 @ VMI 29 @ Rhode Island 56 Liberty 42 #1 New Hampshire 44 @ Northeastern (2 OT)	7 6 35 17 24 31 16 29 24 14 35 38 48 373
EPSON IVY BOWL Record: 9-2 Coach: Jimmye Laycock 21 VMI 31 Boston University 36 @ Harvard 51 Brown 21 @ Penn 43 Towson State 7 @ Virginia 14 @ James Madison 44 @ Colgate 26 Lehigh 34 @ Richmond 35 * Nihon University 328 Totals 1993 NCAA PLAYOFFS Record: 9-3 Yankee Record: 7-1 Coach: Jimmye Laycock 27 New Hampshire 35 @ Delaware 0 @ Tulane 45 Harvard 49 vs. VMI (Norfolk, VA - Oyster Bowl) 53 @ Northeastern 51 Villanova 31 James Madison 47 @ Maine	21 16 6 19 15 33 21 26 13 19 19 205	NCAA PLAYOFFS Record: 10-3 Yankee Record: 7-1 Coach: Jimmye Laycock 33 @ Eentral Florida 23 @ #22 Rhode Island 40 VMI 47 @ Bucknell 31 #20 New Hampshire 21 @ #17 James Madison 30 @ #9 Villanova 21 Northeastern 10 #6 Delaware (OT) 30 Massachusetts 28 @ Richmond 45 *#8 Jackson State 35 *@ #3 Northern Iowa 394 Totals 1997 Record: 7-4 A-10 Record: 4-4 Coach: Jimmye Laycock 31 Hampton 29 @ #23 Georgia Southern 41 @ VMI 22 @ New Hampshire 20 Boston U. 12 @ Northeastern 38 James Madison 38 @ Connecticut	39 16 21 0 7 26 21 14 7 6 13 6 38 214	A-10 Record: 4-4 Coach: Jimmye Laycock 16 @#2 Massachusetts 55 VMI 10 @#8 Furman 7 @ Central Florida 31 @ Maine 26 Rhode Island 17 #4 Delaware 14 @#16 James Madison 26 Northeastern 48 @Villanova (OT) 18 #10 Richmond 268 Totals 2001 Atlantic 10 Champions NCAA PLAYOFFS Record: 8-4 A-10 Record: 7-2 Coach: Jimmye Laycock 31 @#21 Massachusetts 34 @VMI 23 @ East Carolina 38 #20 New Hampshire 28 #12 Hofstra 31 @#4 Rhode Island 21 @ Delaware 42 #18 Maine 17 James Madison 23 @ Richmond	15 34 52 28 16 28 28 15 41 21 314 10 0 38 28 34 34 17 20 10 20	NCAA SEMIFINALS Record: 11-3 A-10 Record: 7-1 Coach: Jimmye Laycock 38 @ North Carolina 9 @ #10 New Hampshire 42 VMI 38 #16 Northeastern (OT) 37 @ Liberty 31 Rhode Island 28 @ #3 Delaware 41 @ Towson 37 #19 Villanova 27 @ #4 James Madison 38 Richmond 42 *#11 Hampton 44 *#10 Delaware (2 OT) 34 *#8 James Madison 486 Totals 2005 Record: 5-6 A-10 Record: 3-5 Coach: Jimmye Laycock 24 @ Marshall 41 @ VMI 29 @ Rhode Island 56 Liberty 42 #1 New Hampshire 44 @ Northeastern (2 OT) 44 Towson	7 6 35 17 24 31 16 29 24 14 35 38 48 373
EPSON IVY BOWL Record: 9-2 Coach: Jimmye Laycock 21 VMI 31 Boston University 36 @ Harvard 51 Brown 21 @ Penn 43 Towson State 7 @ Virginia 14 @ James Madison 44 @ Colgate 26 Lehigh 34 @ Richmond 35 * Nihon University 328 Totals 1993 NCAA PLAYOFFS Record: 9-3 Yankee Record: 7-1 Coach: Jimmye Laycock 27 New Hampshire 35 @ Delaware 0 @ Tulane 45 Harvard 49 vs. VMI (Norfolk, VA - Oyster Bowl) 53 @ Northeastern 51 Villanova 31 James Madison 47 @ Maine 45 @ Massachusetts	21 16 6 19 15 33 21 26 13 19 19 205	NCAA PLAYOFFS Record: 10-3 Yankee Record: 7-1 Coach: Jimmye Laycock 33 @ Eentral Florida 23 @ #22 Rhode Island 40 VMI 47 @ Bucknell 31 #20 New Hampshire 21 @ #17 James Madison 30 @ #9 Villanova 21 Northeastern 10 #6 Delaware (OT) 30 Massachusetts 28 @ Richmond 45 *#8 Jackson State 35 *@ #3 Northern Iowa 394 Totals 1997 Record: 7-4 A-10 Record: 4-4 Coach: Jimmye Laycock 31 Hampton 29 @ #23 Georgia Southern 41 @ VMI 22 @ New Hampshire 20 Boston U. 12 @ Northeastern 38 James Madison 38 @ Connecticut 13 #1 Villanova	39 16 21 0 7 26 21 14 7 6 13 6 38 214	A-10 Record: 4-4 Coach: Jimmye Laycock 16 @#2 Massachusetts 55 VMI 10 @#8 Furman 7 @ Central Florida 31 @ Maine 26 Rhode Island 17 #4 Delaware 14 @#16 James Madison 26 Northeastern 48 @Villanova (OT) 18 #10 Richmond 268 Totals 2001 Atlantic 10 Champions NCAA PLAYOFFS Record: 8-4 A-10 Record: 7-2 Coach: Jimmye Laycock 31 @#21 Massachusetts 34 @VMI 23 @ East Carolina 38 #20 New Hampshire 28 #12 Hofstra 31 @#4 Rhode Island 21 @ Delaware 42 #18 Maine 17 James Madison 23 @ Richmond 47 #15 Villanova	15 34 52 28 16 28 28 15 41 21 314 10 0 38 28 34 34 17 20 10 20 44	NCAA SEMIFINALS Record: 11-3 A-10 Record: 7-1 Coach: Jimmye Laycock 38 @ North Carolina 9 @ #10 New Hampshire 42 VMI 38 #16 Northeastern (OT) 37 @ Liberty 31 Rhode Island 28 @ #3 Delaware 41 @ Towson 37 #19 Villanova 27 @ #4 James Madison 38 Richmond 42 *#11 Hampton 44 *#10 Delaware (2 OT) 34 *#8 James Madison 36 Totals 2005 Record: 5-6 A-10 Record: 3-5 Coach: Jimmye Laycock 24 @ Marshall 41 @ VMI 29 @ Rhode Island 56 Liberty 42 #1 New Hampshire 44 @ Northeastern (2 OT) 44 Towson 21 @Villanova	7 6 35 17 24 31 16 29 24 14 35 38 48 373
EPSON IVY BOWL Record: 9-2 Coach: Jimmye Laycock 21 VMI 31 Boston University 36 @ Harvard 51 Brown 21 @ Penn 43 Towson State 7 @ Virginia 14 @ James Madison 44 @ Colgate 26 Lehigh 34 @ Richmond 35 * Nihon University 328 Totals 1993 NCAA PLAYOFFS Record: 9-3 Yankee Record: 7-1 Coach: Jimmye Laycock 27 New Hampshire 35 @ Delaware 0 @ Tulane 45 Harvard 49 vs. VMI (Norfolk, VA - Oyster Bowl) 53 @ Northeastern 51 Villanova 31 James Madison 47 @ Maine	21 16 6 19 15 33 21 26 13 19 19 205	NCAA PLAYOFFS Record: 10-3 Yankee Record: 7-1 Coach: Jimmye Laycock 33 @ Eentral Florida 23 @ #22 Rhode Island 40 VMI 47 @ Bucknell 31 #20 New Hampshire 21 @ #17 James Madison 30 @ #9 Villanova 21 Northeastern 10 #6 Delaware (OT) 30 Massachusetts 28 @ Richmond 45 *#8 Jackson State 35 *@ #3 Northern Iowa 394 Totals 1997 Record: 7-4 A-10 Record: 4-4 Coach: Jimmye Laycock 31 Hampton 29 @ #23 Georgia Southern 41 @ VMI 22 @ New Hampshire 20 Boston U. 12 @ Northeastern 38 James Madison 38 @ Connecticut 13 #1 Villanova	39 16 21 0 7 26 21 14 7 6 13 6 38 214	A-10 Record: 4-4 Coach: Jimmye Laycock 16 @#2 Massachusetts 55 VMI 10 @#8 Furman 7 @ Central Florida 31 @ Maine 26 Rhode Island 17 #4 Delaware 14 @#16 James Madison 26 Northeastern 48 @Villanova (OT) 18 #10 Richmond 268 Totals 2001 Atlantic 10 Champions NCAA PLAYOFFS Record: 8-4 A-10 Record: 7-2 Coach: Jimmye Laycock 31 @#21 Massachusetts 34 @VMI 23 @ East Carolina 38 #20 New Hampshire 28 #12 Hofstra 31 @#4 Rhode Island 21 @ Delaware 42 #18 Maine 17 James Madison 23 @ Richmond	15 34 52 28 16 28 28 15 41 21 314 10 0 38 28 34 17 20 10 20	NCAA SEMIFINALS Record: 11-3 A-10 Record: 7-1 Coach: Jimmye Laycock 38 @ North Carolina 9 @ #10 New Hampshire 42 VMI 38 #16 Northeastern (OT) 37 @ Liberty 31 Rhode Island 28 @ #3 Delaware 41 @ Towson 37 #19 Villanova 27 @ #4 James Madison 38 Richmond 42 *#11 Hampton 44 *#10 Delaware (2 OT) 34 *#8 James Madison 36 Totals 2005 Record: 5-6 A-10 Record: 3-5 Coach: Jimmye Laycock 24 @ Marshall 41 @ VMI 29 @ Rhode Island 56 Liberty 42 #1 New Hampshire 44 @ Northeastern (2 OT) 44 Towson 21 @Villanova	7 6 35 17 24 31 16 29 24 14 35 38 48 373
EPSON IVY BOWL Record: 9-2 Coach: Jimmye Laycock 21 VMI 31 Boston University 36 @ Harvard 51 Brown 21 @ Penn 43 Towson State 7 @ Virginia 14 @ James Madison 44 @ Colgate 26 Lehigh 34 @ Richmond 35 * Nihon University 328 Totals 1993 NCAA PLAYOFFS Record: 9-3 Yankee Record: 7-1 Coach: Jimmye Laycock 27 New Hampshire 35 @ Delaware 0 @ Tulane 45 Harvard 49 vs. VMI (Norfolk, VA - Oyster Bowl) 53 @ Northeastern 51 Villanova 31 James Madison 47 @ Maine 45 @ Massachusetts 31 Richmond	21 16 6 19 15 33 21 26 13 19 19 205	NCAA PLAYOFFS Record: 10-3 Yankee Record: 7-1 Coach: Jimmye Laycock 33 @ Central Florida 23 @ #22 Rhode Island 40 VMI 47 @ Bucknell 31 #20 New Hampshire 21 @ #17 James Madison 30 @ #9 Villanova 21 Northeastern 10 #6 Delaware (OT) 30 Massachusetts 28 @ Richmond 45 * #8 Jackson State 35 * @ #3 Northern Iowa 394 Totals 1997 Record: 7-4 A-10 Record: 4-4 Coach: Jimmye Laycock 31 Hampton 29 @ #23 Georgia Southern 41 @ VMI 22 @ New Hampshire 20 Boston U. 12 @ Northeastern 38 James Madison 38 @ Connecticut 13 #1 Villanova 0 @ #3 Delaware	39 16 21 0 7 26 21 14 7 6 13 6 38 214	A-10 Record: 4-4 Coach: Jimmye Laycock 16 @#2 Massachusetts 55 VMI 10 @#8 Furman 7 @ Central Florida 31 @ Maine 26 Rhode Island 17 #4 Delaware 14 @#16 James Madison 26 Northeastern 48 @Villanova (OT) 18 #10 Richmond 268 Totals 2001 Atlantic 10 Champions NCAA PLAYOFFS Record: 8-4 A-10 Record: 7-2 Coach: Jimmye Laycock 31 @#21 Massachusetts 34 @VMI 23 @ East Carolina 38 #20 New Hampshire 28 #12 Hofstra 31 @#4 Rhode Island 21 @ Delaware 42 #18 Maine 17 James Madison 23 @ Richmond 47 #15 Villanova 27 *@#8 Appalachian State	15 34 52 28 16 28 28 15 41 21 314 10 0 38 28 34 34 17 20 10 20 44 40	NCAA SEMIFINALS Record: 11-3 A-10 Record: 7-1 Coach: Jimmye Laycock 38 @ North Carolina 9 @#10 New Hampshire 42 VMI 38 #16 Northeastern (OT) 37 @ Liberty 31 Rhode Island 28 @#3 Delaware 41 @Towson 37 #19 Villanova 27 @#4 James Madison 38 Richmond 42 *#11 Hampton 44 *#10 Delaware (2 OT) 34 *#8 James Madison 486 Totals 2005 Record: 5-6 A-10 Record: 3-5 Coach: Jimmye Laycock 24 @ Marshall 41 @ VMI 29 @ Rhode Island 56 Liberty 42 #1 New Hampshire 44 @ Northeastern (2 OT) 44 Towson 21 @Villanova 29 James Madison	7 6 35 17 24 31 16 29 24 14 35 38 48 373
EPSON IVY BOWL Record: 9-2 Coach: Jimmye Laycock 21 VMI 31 Boston University 36 @ Harvard 51 Brown 21 @ Penn 43 Towson State 7 @ Virginia 14 @ James Madison 44 @ Colgate 26 Lehigh 34 @ Richmond 35 * Nihon University 328 Totals 1993 NCAA PLAYOFFS Record: 9-3 Yankee Record: 7-1 Coach: Jimmye Laycock 27 New Hampshire 35 @ Delaware 0 @ Tulane 45 Harvard 49 vs. VMI (Norfolk, VA - Oyster Bowl) 53 @ Northeastern 51 Villanova 31 James Madison 47 @ Maine 45 @ Massachusetts 31 Richmond 28 *@ McNeese St.	21 16 6 19 15 33 21 26 13 19 19 205 14 42 10 17 6 6 17 26 23 28 17 34	NCAA PLAYOFFS Record: 10-3 Yankee Record: 7-1 Coach: Jimmye Laycock 33 @ Central Florida 23 @ #22 Rhode Island 40 VMI 47 @ Bucknell 31 #20 New Hampshire 21 @ #17 James Madison 30 @ #9 Villanova 21 Northeastern 10 #6 Delaware (OT) 30 Massachusetts 28 @ Richmond 45 *#8 Jackson State 35 *@ #3 Northern Iowa 394 Totals 1997 Record: 7-4 A-10 Record: 4-4 Coach: Jimmye Laycock 31 Hampton 29 @ #23 Georgia Southern 41 @ VMI 22 @ New Hampshire 20 Boston U. 12 @ Northeastern 38 James Madison 38 @ Connecticut 13 #1 Villanova 0 @ #3 Delaware 10 Richmond	39 16 21 0 7 26 21 14 7 6 13 6 38 214	A-10 Record: 4-4 Coach: Jimmye Laycock 16 @#2 Massachusetts 55 VMI 10 @#8 Furman 7 @ Central Florida 31 @ Maine 26 Rhode Island 17 #4 Delaware 14 @#16 James Madison 26 Northeastern 48 @Villanova (OT) 18 #10 Richmond 268 Totals 2001 Atlantic 10 Champions NCAA PLAYOFFS Record: 8-4 A-10 Record: 7-2 Coach: Jimmye Laycock 31 @#21 Massachusetts 34 @VMI 23 @ East Carolina 38 #20 New Hampshire 28 #12 Hofstra 31 @#4 Rhode Island 21 @ Delaware 42 #18 Maine 17 James Madison 23 @ Richmond 47 #15 Villanova 27 *@#8 Appalachian State	15 34 52 28 16 28 28 15 41 21 314 10 0 38 28 34 34 17 20 10 20 44 40	NCAA SEMIFINALS Record: 11-3 A-10 Record: 7-1 Coach: Jimmye Laycock 38 @ North Carolina 9 @#10 New Hampshire 42 VMI 38 #16 Northeastern (OT) 37 @ Liberty 31 Rhode Island 28 @#3 Delaware 41 @ Towson 37 #19 Villanova 27 @#4 James Madison 38 Richmond 42 *#11 Hampton 44 *#10 Delaware (2 OT) 34 *#8 James Madison 36 Totals 2005 Record: 5-6 A-10 Record: 3-5 Coach: Jimmye Laycock 24 @ Marshall 41 @ VMI 29 @ Rhode Island 56 Liberty 42 #1 New Hampshire 44 @ Northeastern (2 OT) 44 Towson 21 @Villanova 29 James Madison 21 Delaware	7 6 35 17 24 31 16 29 24 14 35 38 48 373
EPSON IVY BOWL Record: 9-2 Coach: Jimmye Laycock 21 VMI 31 Boston University 36 @ Harvard 51 Brown 21 @ Penn 43 Towson State 7 @ Virginia 14 @ James Madison 44 @ Colgate 26 Lehigh 34 @ Richmond 35 * Nihon University 328 Totals 1993 NCAA PLAYOFFS Record: 9-3 Yankee Record: 7-1 Coach: Jimmye Laycock 27 New Hampshire 35 @ Delaware 0 @ Tulane 45 Harvard 49 vs. VMI (Norfolk, VA - Oyster Bowl) 53 @ Northeastern 51 Villanova 31 James Madison 47 @ Maine 45 @ Massachusetts 31 Richmond 28 *@ McNeese St.	21 16 6 19 15 33 21 26 13 19 19 205 14 42 10 17 6 6 17 26 23 28 17 34	NCAA PLAYOFFS Record: 10-3 Yankee Record: 7-1 Coach: Jimmye Laycock 33 @ Central Florida 23 @ #22 Rhode Island 40 VMI 47 @ Bucknell 31 #20 New Hampshire 21 @ #17 James Madison 30 @ #9 Villanova 21 Northeastern 10 #6 Delaware (OT) 30 Massachusetts 28 @ Richmond 45 *#8 Jackson State 35 *@ #3 Northern Iowa 394 Totals 1997 Record: 7-4 A-10 Record: 4-4 Coach: Jimmye Laycock 31 Hampton 29 @ #23 Georgia Southern 41 @ VMI 22 @ New Hampshire 20 Boston U. 12 @ Northeastern 38 James Madison 38 @ Connecticut 13 #1 Villanova 0 @ #3 Delaware 10 Richmond	39 16 21 0 7 26 21 14 7 6 13 6 38 214	A-10 Record: 4-4 Coach: Jimmye Laycock 16 @#2 Massachusetts 55 VMI 10 @#8 Furman 7 @ Central Florida 31 @ Maine 26 Rhode Island 17 #4 Delaware 14 @#16 James Madison 26 Northeastern 48 @Villanova (OT) 18 #10 Richmond 268 Totals 2001 Atlantic 10 Champions NCAA PLAYOFFS Record: 8-4 A-10 Record: 7-2 Coach: Jimmye Laycock 31 @#21 Massachusetts 34 @VMI 23 @ East Carolina 38 #20 New Hampshire 28 #12 Hofstra 31 @#4 Rhode Island 21 @ Delaware 42 #18 Maine 17 James Madison 23 @ Richmond 47 #15 Villanova 27 *@#8 Appalachian State	15 34 52 28 16 28 28 15 41 21 314 10 0 38 28 34 34 17 20 10 20 44 40	NCAA SEMIFINALS Record: 11-3 A-10 Record: 7-1 Coach: Jimmye Laycock 38 @ North Carolina 9 @#10 New Hampshire 42 VMI 38 #16 Northeastern (OT) 37 @ Liberty 31 Rhode Island 28 @#3 Delaware 41 @ Towson 37 #19 Villanova 27 @#4 James Madison 38 Richmond 42 *#11 Hampton 44 *#10 Delaware (2 OT) 34 *#8 James Madison 486 Totals 2005 Record: 5-6 A-10 Record: 3-5 Coach: Jimmye Laycock 24 @ Marshall 41 @ VMI 29 @ Rhode Island 56 Liberty 42 #1 New Hampshire 44 @ Northeastern (2 OT) 44 Towson 21 @Villanova 29 James Madison 21 Delaware 7 @#17 Richmond	7 6 35 17 24 31 16 29 24 14 35 38 48 373 36 7 48 0 10 41 13 35 30 22 41

	rd: 3-8		All-Time Overtime Contests Overall Record: 6-3
	Record: 1-7		CAA Record: 5-3
Coac	h: Jimmye Laycock		Playoff Record: 1-0
14	@ Maryland	27	Home Record: 4-1
17	Maine	20	Away Record: 2-2
38	VMI	6	Vs. Ranked Teams: 3-2
14	Hofstra	16	
7	@ #10 Massachusetts	48	10 #6 Delaware (10/19/96)
14	@ Liberty	13	27 @ #11 Delaware (2 OT - 9/2/99) 3
17	@ #8 James Madison	31	48 @ Villanova (11/11/00) 4
31	Villanova	35	31 @ James Madison (11/16/02) 3-
29	@ #21 Towson	28	38 #16 Northeastern (10/2/04) 3:
14	@ Delaware	28	44 *#10 Delaware (2 OT - 12/4/04) 3
14	Richmond	31	44 @ Northeastern (2 OT - 10/15/05) 4
_	Totals	283	48 Liberty (2 0T - 9/15/07) 4
20)	lotais	203	20 #6 Richmond (11/22/08) 2
2007	7		310 Totals 29
	rd: 4-7		250 Iolais 250
	Record: 2-6		
	h: Jimmye Laycock	40	
31	#19 Delaware	49	
63	@VMI	16	
48	Liberty (2 OT)	41	
3	@ #17 Virginia Tech	44	
27	Towson	22	
24	@ Villanova	63	
21	@ Maine	20	
34	#4 Massachusetts	48	
14	@ #20 Hofstra	38	
34	#16 James Madison	55	
<u> 20</u>	@ #7 Richmond	<u>31</u>	
319	Totals	427	
CAA	rd: 7-4 Record: 5-3 h: Jimmye Laycock		
24	@ N.C. State	34	
52	VMI	17	
42	Norfolk State	12	
28	#14 Villanova	38	
38	@ #4 New Hampshire	34	
27	@ Delaware	3	
34	Rhode Island	24	
34	@ Towson	14	
38	Northeastern	17	
24	@ #1 James Madison	48	
20	#6 Richmond (OT)	23	
	Totals	264	
		• •	
	A SEMIFINALS		
	rd: 11-3		
	Record: 6-2		
	h: Jimmye Laycock		
26	@ Virginia	14	
33	Central Connecticut State	14	
27	@ Norfolk State	15	
30	Delaware	20	
17	@ #2 Villanova	28	
34	@ Northeastern	14	
	James Madison	3	
24	@ Rhode Island	14	
24 39		0	
24 39 31	Towson		
24 39	Towson #7 New Hampshire	17	
24 39 31 20 10	#7 New Hampshire @ #4 Richmond	13	
24 39 31 20	#7 New Hampshire @ #4 Richmond *#15 Weber State		
24 39 31 20 10	#7 New Hampshire @ #4 Richmond	13	
24 39 31 20 10 38	#7 New Hampshire @ #4 Richmond *#15 Weber State	13 0	
24 39 31 20 10 38 24 <u>13</u>	#7 New Hampshire @ #4 Richmond *#15 Weber State *#1 Southern Illinois	13 0 3	





PETE
Clawson
Assistant A.D.
Media Relations

Pete Clawson, now in his 16th year at the College, was promoted to Assistant Athletics Director for Media Relations during the summer of 2006.

Clawson, a 1990 graduate of the University of Pittsburgh, had spent the previous 12 years working in the College's sports information office, including six as the Sports Information Director.

In his current position, Clawson oversees all workings of the Media Relations Department and is the primary contact for the Tribe's nationally-recognized football and men's gymnastics programs.

Prior to his stint at W&M, Clawson was an assistant at Fresno State. Clawson has also spent time as an assistant at his alma mater and at the University of Florida.

A native of Dillsburg, Pa., Clawson and his wife, Catherine, were married on July 19, 2003 and reside in Williamsburg. The couple has a 2-year-old son, Charlie, and is expecting their second child this November.

William and Mary Sports Information (757) 221-3344 (757) 221-2989 (fax)



ROB TURNER Associate Sports Information Director



Sears
Associate Sports
Information Director



Skipper
Associate Sports
Information Director



SCOTT
BUINS
Assistant Sports
Information Director



JULIA

Martin

Assistant Director

Media Relations

Sports Information Student Assistants:

Alex Farina, Aaron Gregory, Jack Lambert, Wes Stukenbroker

Athletics/SID Directory — All Area Codes are 757

221-3400
221-3337
221-3340
221-3353
221-3350
221-3355
221-3407
221-3372
221-3414

Pete Clawson	221-3369
Rob Turner	pmclaw@wm.edu 221-3370
	rrturn@wm.edu
Kris Sears	
Jacob Skipper	221-3344
Scott Burns	221-3344
Julia Martin	sburns@wm.edu
Julia Martin	jrmar2@wm.edu

Game Credentials

Please make all press and photo requests at least one week in advance. Tickets and parking passes can be mailed with one week's notice. If not, tickets can be picked up, with proper credentials, at the Will Call Window at Zable Stadium on the morning of the game.

Press Parking

Parking for members of the working press is available just southeast of Zable Stadium in front of the University Center. Space is limited in the lot, please arrive early. For directions to Zable Stadium, visit TribeAthletics.com and click on the Facilities and Directions link.

Photographers

Please observe the NCAA rules, which prohibit photographers between the 25 yard lines.

Press Box Services

Located atop the East grandstand of Zable Stadium, the press box officially opens two hours prior to kickoff. Pregame notes, flip cards and programs will be available prior to the start. Complete halftime statistics, as well as final team and individual statistics, and quotes are available immediately following the game.

Radio

Visiting radio lines may be rented by non-conference opponents through the Sports Information Office at a cost of \$75 per line. The radio booth for the visiting team is located at the south end of the press box on the lower level. Radio stations should make arrangements at least a month in advance. Requests for the line will be honored on a first-come, first-served basis.

Visiting Film Crews

Space will be allotted in the West Press Box for film and video crews of visiting teams' coaches' shows. We will provide two spots per team. The press box is open air, please plan and accordingly.

Post-Game Procedure

Head coach Jimmye Laycock and the visiting coach will be available about 10 minutes after the game in an interview area located in the Laycock Football Center. Individual W&M players' names should be given to Pete Clawson during the fourth quarter, and they will be made available in the interview room.

Interviews

All requests for interviews must be directed through the Sports Information Office. Players are available Monday morning until noon Thursday.

Weekly Press Conference

A press conference with head coach Jimmye Laycock will be held every Tuesday at noon at the Hospitality House in Williamsburg. Interviews with selected players will follow the luncheon. Please confirm your attendance with Pete Clawson in the Sports Information Office at least 24 hours in advance at (757) 221-3369 or pmclaw@wm.edu.

Tribe Football

National Semifinalists • 2004 & 2009

Print

Daily Press

7505 Warwick Boulevard, Newport News, VA 23607 (0) 757-247-4630; (F) 757-247-9420; sports@dailypress.com Nick Mathews, Sports Editor 757-247-4962; nmathews@dailypress.com Melinda Waldrop, Beat Writer 757-247-4637; mwaldrop@dailypress.com

Richmond Times-Dispatch

P.O. Box 85333, Richmond, VA 23293 (0) 804-649-6554; (F) 804-775-8085; tdsports@timesdispatch.com
Steve Trosky, Sports Editor (804) 649-6456; strosky@timesdispatch.com
Tim Pearrell, Beat Writer (804) 649-6965; tpearrell@timesdispatch.com

Virginia Gazette

216 Ironbound Road, Williamsburg, VA 23188 (0) 757-220-1736; (F) 757-220-1665 John Harvey, Sports Editor 757-345-2352; jharvey@vagazette.com

Virginian Pilot

150 West Brambleton Ave., Norfolk, VA 23510 (0) 757-446-2366 Colleen McDaniel, College Sports Editor 757-446-2369; colleen.mcdaniel@pilotonline.com Rich Radford, Beat Writer 757-446-2463; rich.radford@pilotonline.com

Williamsburg Yorktown Daily

5000 New Point Rd., Suite 2201, Williamsburg, VA 23188 (0) 757-565-1079; (F) 757-565-7094
Jeff Patterson, Sports Editor jeff@wydaily.com
Kim Lez, Editor kim@wydaily.com

Associated Press (Richmond)

600 E. Main St., Suite 1250, Richmond, VA 23219 (0) 800-552-9935; (F) 804-643-6223 Hank Kurz, College Sports hkurz@ap.org

Television WTKR (CBS - Norfolk) Channel 3

720 Boush Street, Norfolk, VA 23510 (0) 757-446-1361; (F) 757-446-1376 Ted Alexander, Sports Director - ted.alexander@wtkr.com

WTVR (CBS - Richmond) Channel 6

3301 West Broad Street, Richmond, VA 23230 (0) 804-254-3645; (F) 804-254-3697 Lane Casadonte, Sports Director - Icasadonte@wtvr.com Sean Robertson, Sports Anchor - srobertson@wtvr.com

WRIC (ABC - Richmond) Channel 8

301 Arboretum Place, Richmond, VA 23236 (0) 804-330-8829; (F) 804-330-8883 Chip Tarkenton, Sports Director - ctarkenton@wric.com

WAVY (NBC - Virginia Beach) Channel 10

300 Wavy Street, Portsmouth, VA 23704
(0) 757-673-5440; (F) 757-397-8279
Bruce Rader, Sports Director - wavy.sports@lintv.com
Chris Reckling, Sports Anchor - chris.reckling@wavy.com

WWBT (NBC - Richmond) Channel 12

5710 Midlothian Turnpike, Richmond, VA 23225 (0) 804-230-2614; (F) 804-230-2789 Joe Sullivan, Sports Director - jsullivan@nbc12.com

WVEC (ABC - Hampton Roads) Channel 13

613 Woodis Avenue, Norfolk, VA 23510 (0) 757-628-6217/6215; (F) 757-628-5855 Scott Cash, Sports Director - scash@wvec.com Brian Smith, Sports Anchor - bsmith@wvec.com

Radio

The Tide (92.3 FM) and WBACH (107.9 AM) - Williamsburg

Tom Davis - President, General Manager 5000 New Point Rd., Suite 2201, Williamsburg, VA 23188 (0) 757-565-1079; (F) 757-565-7094 tom@tideradio.com/www.tideradio.com

Jay Colley

7 Forest Hill Drive, Williamsburg, VA 23185 jaycolley@williamewood.com (0) 757-229-0550

Bob Sheeran

118 The Colony, Williamsburg, VA, 23185 wm67voice@aol.com (0) 757-645-4443

Weekly CAA Football Coaches Call

The CAA Football coaches will hold a weekly teleconference for the media beginning Monday, Aug. 30. The call will take place each Monday throughout the 2010 regular season and postseason. The scheduled calls will come to an end when the . final CAA Football team completes its season in the 2010 NCAA Division I National Championships. Coaches and a selected student-athlete will participate in the postseason calls if their teams are still alive in Championship play. The teleconference will open with the release of the selected player of the week winners, a recap of the weekend and a preview of the upcoming week. CAA Football coaches will be available to answer questions beginning at 10:10 a.m. (ET). The weekly lineup is listed below. Beginning Sept. 6 and continuing throughout the 2010 season, a featured student-athlete will conclude the call with a 10-minute interview segment at 11:50 a.m. Media representatives wishing to participate in the teleconference should contact Scott Meyer (804-754-1616 x20) at the CAA Football office for the phone number and password. Audio files from each of the weekly teleconferences will be archived on The CAA Football Pressbox website shortly after the individual calls are complete.

10:00 a.m.	CAA Football Update
10:10 a.m.	Latrell Scott, Richmond
10:20 a.m.	Jimmye Laycock, William and Mary
10:30 a.m.	Andy Talley, Villanova
10:40 a.m.	Mickey Matthews, James Madison
10:50 a.m.	Jack Cosgrove, Maine
11:00 a.m.	Kevin Morris, Massachusetts
11:10 a.m.	Joe Trainer, Rhode Island
11:20 a.m.	K.C. Keeler, Delaware
11:30 a.m.	Sean McDonnell, New Hampshire
11:40 a.m.	Rob Ambrose, Towson
11:50 a.m.	Selected Student-Athlete

Weekly Football Press Luncheon

Every Tuesday afternoon during the regular season, members of the media are encouraged to join coach Laycock and various Tribe players for the W&M weekly football press luncheon, starting at noon at the Hospitality House on Richmond Road across from Zable Stadium.

Lunch is served at noon, followed by opening statements by Laycock and a question-and-answer session for members of the media. Student-athletes are available for one-on-one interviews following the luncheon.

The date of the first luncheon will be announced in August. Please confirm your attendance with Pete Clawson in the sports information office.

The William and Mary Radio Network



All W&M radio broadcasts can be heard via a live simultaneous web stream online at TribeAthletics.com, the official Internet home of Tribe sports. Click the Live Audio link at the top of page for more information.

The broadcast team of Jay Colley and Bob Sheeran will once again relay the excitement of Tribe football over the airwaves. Play-by-play chief Colley also covers the Tribe basketball squad. A mass communications graduate of Middle Tennessee State University, Colley has been a fixture of the Tribe's sports broadcasts for more than 20 years. In 2002, Colley was granted honorary alumnus status by William and Mary.

Bob Sheeran has never drifted far from the beat of W&M sports. A 1967 graduate of the College, Sheeran served as W&M's sports information director for 16 years before entering private business in 1985. He has teamed up with Colley for the last 25 years as part of the football broadcasts and has also served as an integral part of all W&M Quarterback Club booster functions since his graduation. A testament to his dedication to the College was witnessed in 2003 as an endowment was organized in his name by HEYFARL (a W&M football booster organization) to provide scholarship support for a Tribe walk-on football player.

William and Mary Radio Network Affiliates
"The Tide" 92.3 FM Williamsburg

WBACH 107.9 FM Williamsburg Stretch Internet TribeAthletics.com





	UMass	IWA	Old Dominion	Maine	Villanova	Rhode Island	Delaware	North Carolina	New Hampshire	James Madison	Richmond
				ALBANY		at Buffalo	WEST CHESTER				
					at Temple						
1	W&W	LOCK HAVEN	JACKSONVILLE					vs. LSU	CENTRAL CONNECTICUT ST.	MOREHEAD STATE	at Virginia
l	HOLY CROSS	at W &M	at Campbell	at Monmouth	at Lehigh	at Fordham	SOUTH DAKOTA ST.		at Pittsburgh	at Virginia Tech	
,,,	at Michigan		W&M	at Syracuse	TOWSON	New Hampshire	DUQUESNE	GEORGIA TECH	at Rhode Island		ELON
	at Stony Brook	at Virginia	at Monmouth	W&W	PENN		at Richmond	at Rutgers	ГЕНІСН	LIBERTY	DELAWARE
	at Towson	PRESBYTERIAN COLLEGE	GARDNER- WEBB	NEW HAMPSHIRE	at W &M	BROWN	at James Madison	EAST CAROLINA	at Maine	DELAWARE	COASTAL CAROLINA
		at Stony Brook	CAL-POLY	at Delaware		at W &M	MAINE	CLEMSON	RICHMOND	atTowson	at New Hampshire
	RICHMOND	LIBERTY		VILLANOVA	at Maine	at Delaware	RHODE ISLAND	at Virginia	at James Madison	NEW HAMPSHIRE	at UMass
	at New Hampshire	at Charleston Southern	GEORGIA STATE	at Rhode Island	JAMES MADISON	MAINE	at W & M	at Miami	UMass	at Villanova	TOWSON
	at James Madison	at Army	at Hampton		RICHMOND	at Towson		W&M		UMass	at Villanova
	MAINE	COASTAL CAROLINA	SAVANNAH STATE	at UMass	at Rhode Island	VILLANOVA	TOWSON	at Florida State	W&W	at Richmond	JAMES MADISON
	DELAWARE	at Old Dominion	VMI	at Towson	NEW HAMPSHIRE	at Richmond	at UMass	VIRGINIA TECH	at Villanova	W&M	RHODE ISLAND
	at Rhode Island	at Gardner Webb	at UNC Central	JAMES MADISON	at Delaware	UMASS	VILLANOVA	NORTH CAROLINA ST.	TOWSON	at Maine	atW♂M
								at Duke			
1											